

#### **2022 BASEBALL GAME NOTES**

	2022 Schedule						
FEBRU/	FEBRUARY (6-1)						
18	at Nicholls State	W, 12-1 (7)					
19	at Nicholls State	W, 14-2 [7]					
20	at Nicholls State	L, 8-9					
21	at Nicholls State	W, 7-4					
23	at Southern	W, 19-8					
25	at Louisiana-Monroe	W, 4-3					
26	at Louisiana-Monroe	Canceled					
27	at Louisiana-Monroe	W, 4-2					

#### MARCH (9-6)

11/1/11/10/11	(0 0)	
4	TARLETON STATE	W, 6-5
5	TARLETON STATE	W, 9-1
6	TARLETON STATE	W, 11-6
9	GONZAGA	L, 5-10
12	vs. San Fransisco	W, 4-1
13	at Arizona State	W, 6-4
15	SAINT LOUIS	W, 18-4 [7]
18	at Vanderbilt*	L, 2-15
19	at Vanderbilt*	L, 0-6
20	at Vanderbilt*	L, 4-7
25	ARKANSAS*	L, 5-7
26	ARKANSAS*	W, 7-5
27	ARKANSAS*	L, 6-4
<i>2</i> 9	vs. Illinois (Sauget, III.)	W, 11-7
30	SIUE	W, 12-2 (7)

#### APRIL (2-1)

/ 11 1111111111111111111111111111111111	- ')	
1	SOUTH CAROLINA*	L, 1-4
2	SOUTH CAROLINA*	W, 8-7
3	SOUTH CAROLINA*	W, 10-3
6	KANSAS	7 PM
8	at Tennessee*	5:30 PM
9	at Tennessee*	6 PM
10	at Tennessee*	12 PM
12	WESTERN ILLINOIS	6 PM
14	KENTUCKY*	7 PM
15	KENTUCKY*	6 PM
16	KENTUCKY*	1 PM
19	MISSOURI STATE	6 PM
22	at LSU*	7 PM
23	at LSU*	6:30 PM
24	at LSU*	1 PM
26	at Missouri State	6:30 PM
29	MISSISSIPPI STATE*	6 PM
30	MISSISSIPPI STATE*	2 PM

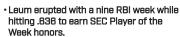
### MAY (0-0)

טן ואוייו	Uj	
1	MISSISSIPPI STATE*	2 PM
3	SEMO .	6 PM
6	at Ole Miss*	6:30 PM
7	at Ole Miss*	6 PM
8	at Ole Miss*	1 PM
13	FLORIDA*	6 PM
14	FLORIDA*	2 PM
15	FLORIDA*	1 PM
17	at Kansas	6 PM
19	at Georgia*	5:30 PM
20	at Georgia*	5:30 PM
21	at Georgia*	1 PM

SEC BASEBALL TOURNAMENT 24-29 Hoover Ala

#### TIGER TALES

FOX LEUM || DH || Excelsior, Minn.



 The lefty had an RBI in all four games he played while posting an OPS of 1.870.



April 6 •	Taylor	Stadium ·	· Columbia, Mo.
-----------	--------	-----------	-----------------

MIS	SOURI	K	ANSAS
TII	GERS	JAY	HAWKS
Record	17-8, 3-6 SEC	Record	10-16, 1-5 BIG 12
Head Coach	Steve Bieser	Head Coach	Ritch Price
Record at MU	147-116-1 (6th)	School Record	571-539 (20th)
Career Record	285-213-1 (9th)	Career Record	788-767 (18th)

#### WATCH

# **SEC Network**

Matt Schick Lance Cormier

#### LISTEN

Matt Michaels

KTGR | 105.1 & 100.5 FM | 1580 AM Tex Little

ALL-TIME 216-129-2 IN LAWRENCE 68-52 84-32-1 IN COLUMBIA LAST MEETING L, 8-9 | 5/18/21

SERIES

### PITCHING PROBABLES

MIZ | LHP Nathan Landry 26.1 IP, 2-2, 4.10 ERA

KAN | RHP Jake Adams 22.0 IP, 2-0, 4.50 ERA

### **LEADING OFF**

#### SERIES BUSINESS

- · Mizzou and Kansas meet for the 348th time on Wednesday night. The Tigers lead the all-time series 216-129-2.
- The Tigers are 84-32-1 at home against the Jayhawks.
- · Mizzou is looking to avenge a pair of one-run losses from a year ago.
- The series between the Tigers and Jayhawks dates back 121 years to 1901. Mizzou won a pair of meetings, 6-3 and 13-4, to start the series.

#### LAST TIME OUT

- · Mizzou earned a series victory over South Carolina, taking wins on Saturday and Sunday at Taylor Stadium.
- · The Tigers got their best starting pitching of the season over the weekend, with Spencer Miles working 7.2 innings, Tony Neubeck 5.0 innings and Austin Marozas 6.2 innings. All were career highs.
- · Fox Leum and Luke Mann teamed up to drive the Tigers at the plate, with Leum going 6-for-8 with six RBI in the final two games of the series. Mann launched three homers over the final two games and produced four RBI in the finale.

### OUT(FOX)ED

- · Graduate Fox Leum earned SEC Player of the Week honors with a 7-for-11 week, two home runs and nine RBI in his four games played. The Tigers were 4-0 with Leum in the lineup.
- In the Braggin' Rights matchup against Illinois on Tuesday, Leum put the Tigers ahead for good with a monstrous tworun home run which left the ballpark.
- Against South Carolina, Leum went 3-for-4 with three RBI in both the Saturday and Sunday contests. He had the goahead two-run single in the fifth of Sunday's series clincher.

								PROB	ABLE	STA	ARTE	RS
NO.	NAME (B/T)	POS	HT	WT	YR	HOMETOWN	OPS	GP-GS	R	н	RBI	SB
3	Tre Morris (R/R)	С	5-10	190	Sr.	Columbia, Mo.	.616	19-18	9	19	12	2-2
26	Torin Montgomery (R/R)	1B	6-3	230	Jr.	Kirkland, Wash.	1.003	24-24	23	31	20	3-3
19	Nander De Sedas (S/R)	2B	6-2	200	Jr.	Panama City, Pan.	1.034	19-14	12	16	17	3-3
5	Josh Day (R/R)	SS	6-2	200	Sr.	Natchez, Miss.	1.036	25-25	27	33	18	4-6
11	Luke Mann (L/R)	3B	6-2	200	R-Jr.	St. Louis, Mo.	.846	24-24	26	20	18	4-4
7	Ross Lovich (L/L)	LF	6-0	170	So.	Overland Park, Kan	764	24-24	18	22	14	9-10
9	Ty Wilmsmeyer (R/R)	CF	6-1	185	Jr.	Springfield, Mo.	.721	25-25	13	29	11	5-6
27	Carlos Peña (L/R)	RF	6-2	215	Fr.	Bayside, N.Y.	.670	23-20	13	19	19	3-4
42	Fox Leum (L/L)	DH	6-2	230	Gr.	Excelsior, Minn.	1.028	16-11	9	14	12	2-2



Mizzou Athletics is celebrating its 10th season as member of the SEC in 2021-22.



The 2022 season represents Missouri's 129th season of collegiate baseball. The Tigers' program officially began in 1891 but baseball at Mizzou can be traced back to as early as 1868.

### **MEDIA INFORMATION**

#### **CREDENTIALS**

Media credentials will be issued to members of the working media only. Children, spouses and other nonworkers are prohibited. Media members should request credentials by emailing Jacob Bell at least one calendar day prior to each midweek game or weekend series. All credentials will be available for pickup at the main gate to Taylor Stadium.

#### **INTERVIEW POLICY**

2022 Mizzou baseball media availabilities and postgame press conference. Missouri head coach Steve Bieser and select player(s) will be made available to the media following each home game at Taylor Stadium.

Postgame Interviews will be conducted in the team video room, located in the indoor facility down the left field line. Media members should meet a member of the Mizzou communications staff at the indoor facility entrance behind the left field concourse.

#### INTERNET/WIFI

High speed wireless Internet is available throughout Taylor Stadium. Ethernet lines are provided for visiting radio broadcasts. WiFi login information is available in the Taylor Stadium pressbox.

#### STATS/ROSTERS/NOTES

Mizzou baseball information, including stats, box scores, team rosters and game notes are available at MUTigers. com/BaseNotes. In an effort to limit our waste, hard copies **WILL NOT** be distributed to media in attendance.

Starting lineups and live stats are available through Mizzou.Statbroadcast.com.

#### **MIZZOU COMMUNICATIONS**

#### Jacob Bell

Assistant Director of Strategic Communications

Office Phone: 573-884-8519 **Cell Phone:** 573-825-6937 Email: j.bell@missouri.edu

**Vince Lewis** 

Student Assistant

### **FOLLOW THE TIGERS**

#### Website

MUTigers.com

@MizzouBaseball

## IG

@Missouri\_Baseball

### Facebook

MizzouBaseball

#### **2022 MIZZOU BASEBALL ROSTER**

No.	Name	Pos.	В/Т	Ht.	Wt.	Yr.	Hometown / Last School
1	Juju Stevens	OF	6-0	180	R/R	Fr.	Woodbridge, Conn. / Amity HS
2	Mike Coletta	С	5-11	200	R/R	Sr.	Flushing, N.Y. / Connors State CC
3	Tre Morris	С	5-10	190	R/R	Sr.	Columbia, Mo. / Battle HS
4	Nander De Sedas	INF	6-2	200	S/R	Jr.	Panama City, Panama / Florida State
5	Josh Day	INF	6-2	200	R/R	Sr.	Natchez, Miss. / Copiah Lincoln CC
6	Dexter Swims	INF	5-10	180	R/R	Jr.	St. Louis, Mo. / Missouri Southern
7	Ross Lovich	OF	6-0	170	L/L	So.	Overland Park, Kan. / Blue Valley West HS
8	Spencer Miles	RHP	6-3	180	R/R	Jr.	Columbia, Mo. / Rock Bridge HS
9	Ty Wilmsmeyer	OF	6-1	185	R/R	Jr.	Springfield, Mo. / Glendale HS
10	Jackson Beaman	OF	6-1	205	R/R	So.	Lincoln, Mo. / Lincoln HS
11	Luke Mann	INF	6-2	200	L/R	RS-Jr.	St. Louis, Mo. / Vianney HS
12	Justin Colon	INF	6-3	170	R/R	Fr.	Carolina, Puerto Rico / Montverde Academy
13	Garrett Rice	INF	6-2	240	R/R	So.	Willard, Mo. / Willard HS
14	Isaiah Frost	OF	5-11	190	L/L	Fr.	Lee's Summit, Mo. / Blue Springs South
17	Ben Pedersen	RHP	6-6	227	R/R	Jr.	Duluth, Minn. / Duluth Marshall HS
18	Shea McGahan	С	6-0	185	R/R	Fr.	St. Louis, Mo. / Lindbergh HS
19	Trevor Austin	INF	5-10	188	R/R	So.	Jefferson City, Mo. / Helias HS
20	Jacob Kush	RHP	5-10	175	R/R	Sr.	Guelph, Ontario, Canada / Northwest Florida State
23	lan Lohse	LHP	6-0	182	L/L	So.	St. Louis, Mo. / Marquette HS
24	Hector Mangual	INF	6-4	180	R/R	Fr.	Rio Grande, Puerto Rico / TXNL Academy
25	Austin Troesser	RHP	6-3	160	R/R	So.	Loose Creek, Mo. / Fatima HS
26	Torin Montgomery	INF	6-3	230	R/R	Jr.	Kirkland, Wash. / Boise State
27	Carlos Peña	OF	6-2	215	L/R	Fr.	Bayside, N.Y. / Salisbury HS
28	Garrison Bennett	С	5-8	162	R/R	Jr.	Green Oaks, III. / Libertyville HS
30	Carter Rustad	RHP	6-4	180	R/R	So.	Kansas City, Mo. / San Diego
32	Drew Garrett	RHP	6-6	205	R/R	Sr.	Columbia, Mo. / Johnson County CC
35	Nathan Landry	LHP	6-2	200	L/L	Jr.	Quebec, Canada / Mineral Area College
36	Parker Wright	RHP	6-3	208	R/R	RS-Fr.	Columbia, Mo. / Rock Bridge HS
37	Holden Phelps	RHP	6-5	217	R/R	So.	Crystal Lake, III. / Prairie Ridge HS
39	Shane Wilhelm	RHP	5-10	190	R/R	Jr.	Columbia, III. / Columbia HS
41	Zach Hise	RHP	6-5	210	R/R	So.	Joliet, III. / Joliet Catholic HS
42	Fox Leum	INF	6-2	230	L/R	Gr.	Excelsior, Minn. / Coastal Carolina
43	Austin Marozas	RHP	6-8	230	R/R	Jr.	Plainfield, III. / Charlotte
44	Kyle Brown	RHP	5-10	180	R/R	So.	Columbia, Mo. / Parkland College
45	Christian Wall	LHP	6-6	230	L/L	Gr.	Wentzville, Mo. / Columbia College
47	Kyle Potthoff	RHP	6-5	190	R/R	RS-So.	Chesterfield, Mo. / Marquette HS
48	Trae Robertson	LHP	6-5	190	L/L	Sr.	Columbia, Mo. / Hickman HS
49	Tony Neubeck	LHP	6-2	240	L/L	Fr.	Hugo, Minn. / Mahtomedi HS
51	Brenner Maloney	LHP	6-2	215	L/L	Jr.	Liberty, Mo. / Liberty North HS
52	Camden Careswell	INF	6-2	220	L/L	Fr.	Lee's Summit, Mo. / Lee's Summit West HS
55	Austin Cheeley	RHP	6-8	250	R/R	Sr.	St. Louis, Mo. / MTSU
56	Ray Schroeder	RHP	6-3	185	R/R	Fr.	Columbia, Mo. / Hickman HS
57	Sam Bryan	RHP	6-0	175	R/R	Fr.	St. Louis, Mo. / Kirkwood HS

Head Coach: Steve Bieser (6th season)

Hitting Coach: Jason Hagerty (2nd season) Pitching Coach: Mitch Plassmever (1st season)

Assistant Coach in memoriam: Brian DeLunas (1st season)

Volunteer Assistant Coach: Tyler Packanik (2nd season)

Director of Operations: Alex Barton (1st season)

Director of Player Development: Breckin Williams (1st season)

Athletic Trainer: Kalie Swain (1st season)

#### **PRONUNCIATIONS**

4	Nander De Sedas	Nann-der de Say-das
7	Ross Lovich	Low-vitch
23	Ian Lohse	Low-see
24	Hector Mangual	Mane-gwal
30	Carter Rustad	Rew-stadd

40	Austin Troesser	Truss-er
43	Austin Marozas	Muh-row-zuhs
49	Tony Neubeck	New-beck
55	Austin Cheeley	Chee-lee
56	Ray Schroeder	Shrōw-der
HC	Steve Bieser	BEE-zer

#### **ROSTER BY POSITION**

RHP	10
INF	11
LHP	6
OF	6
С	4

#### **ROSTER BY CLASS**

Freshmen	10
Redshirt Freshmen	1
Sophomores	
Redshirt Sophomores	1
Juniors	
Redshirt Junior	1
Seniors	7
Graduates	

#### DOSTED BY STATE

NOOTEN DI CINTE	
Missouri	24
Illinois	
Minnesota	3
New York	2
Connecticut	1
Kansas	1
Mississippi	1
Washington	1

#### ROSTER BY COUNTRY

Canada	2
Panama	
Puerto Rico	2
United States	



#### **QUICK FACTS**

GENERAL	
Name of School:	University of Missouri
City/Zip:	Columbia, Mo., 65205
Founded:	1839
Enrollment:	30,849 (fall 2020)
Nickname / Colors:	Tigers / Black & Gold
Stadium:	_Taylor Stadium at Simmons Field
Capacity:	3,031
Affiliation / Conference: _	NCAA Division I / Southeastern
President / Chancellor:	Mun Y. Choi
Faculty Athletics Rep.:	Pamela Bruzina
Director of Athletics:	Desiree Reed-Francois
Baseball Sport Administrat	tor: TBA
Athletic Dept. Phone:	(573) 882-6501
Ticket Office Phone: _1-80	10-CAT-PAWS or (573) 884-PAWS

HISTORY	
First Year of Baseball:	1891
All-Time Record (129 years):2,37	5-1,654-21 (.589)
All-Time SEC Record (Nine years):	81-158-1 (.340)
NCAA Tournament Appearances:	15
Last NCAA Tournament Appearance:	2012
College World Series Appearances:	6
Last College World Series Appearance: _	1964
Regular Season Conference Titles:	15
Last Conference Title:	_ 1996 (Big Eight)
Conference Tournament Titles:	3
Last Conference Tournament Title:	2012 (Big 12)

COACHING / SUPPORT STAFF	
Head Coach:	Steve Bieser
Alma Mater:	Southeast Missouri, '89
Record at Mizzou / Years:	147-116-1 (.556) / Sixth
Overall Record / Years:	285-213-1 (.571) / 10th
Assistant Coach / Pitching:	Mitch Plassmeyer
Alma Mater:	Bradley, '19
Assistant Coach / Hitting:	Jason Hagerty
Alma Mater:	Miami (Fla.), '09
Volunteer Assistant Coach:	Tyler Packanik
Alma Mater:	Marietta College, '16
Director of Baseball Operations:	Alex Barton
Alma Mater:	Mizzou, '19

	,
TEAM INFORMATION	
2021 Record:	15-36
SEC Record / Finish	8-22 / 7th-east
Letterwinners Returning / Lost:	18 / 18
Starters Returning / Lost:	5/4
Pitchers Returning / Lost:	12 / 7
Newcomers:	19
True Freshmen / Transfers:	10 / 9

MIZZ	OU IN	THE	POLL	S		
wĸ	RPI	<b>D</b> 1	ВА	USA	NCBWA	СВ
Pre	-	-	-	-	-	-
2/28	-	-	-	RV	-	-
3/7	18	-	-	RV	RV	-
3/14	33	-	-	RV	RV	-
3/21	19	-	-	-	-	-
3/28	13	-	-	-	-	-
4/4	21	-	-	-	-	-

																	MAT	CH.	ΕŪ	UP
BATTING	AVG	OPS	GP-GS	АВ	R	н	2B	3В	HR	RBI	ТВ	SLG%	ВВ	нвр	SO	GDP	OB%	SF	SH	SB-A
Missouri	.294	.831	22-22	746	172	219	41	2	19	160	321	.430	108	36	177	7	.401	16	2	40-44
Kansas	.249	.724	26-26	905	140	225	52	7	19	126	348	.385	103	23	221	9	.339	3	5	25-32

PITCHING	ERA WI	IIP W	V-L	A-S	CG	SH	sv	IP	Н	R	ER	ВВ	SO	2B	3B	HR	AB	AVG	WP	НВР	ВК	SFA	SHA
Missouri	4.74 1.4	42 15	5-7	80-22	0	0	8	186.0	171	115	98	93	194	27	7	23	708	.242	18	17	2	6	8
Kansas	6.49 1.5	57 10	)-16	98-16	0	0	5	224.2	246	181	162	107	205	45	6	35	891	.276	29	31	4	14	11

#### DO IT FOR DELUNAS

- Mizzou baseball and the larger baseball community as a whole suffered a great loss when pitching coach Brian DeLunas passed away on the night of Jan. 16 after an extended battle with kidney disease.
- DeLunas was set to return for his second stint with the Tigers after serving as a volunteer assistant in the 2007-09 seasons. He called the Mizzou pitching coach spot his "dream job."
- Mizzou will honor coach DeLunas this season with memorial patches on jersey sleeves along with helmet stickers
- DeLunas' No. 40 jersey will also hang in the Tigers' dugout throughout the season.
- His impact is spread wide across baseball, having spent four seasons in the majors and the better part of two decades mentoring pitchers across all levels of baseball.
- While undoubtedly one of the brightest pitching minds in the sport, those who knew coach DeLunas will remember his genuine and caring nature, always focused on the person more than the game.

#### SUPER MANN TAKES FLIGHT

- Third baseman Luke Mann roared to life at the plate last weekend against South Carolina, homering three times over the final two games.
- Sunday's performance was a two-homer game for the junior with four RBI and four runs scored.
- Saturday's blast was a mammoth 443-foot shot at 108 mph off the bat.
- The trio of homers moved Mann into a tie for the team lead with six on the season.

#### DE SEDAS DELIVERING

- Veteran Nander De Sedas found his groove at the plate over the weekend with Arkansas, going 4-for-9 with a pair of doubles and three walks.
- He added a 2-for-4 night on Tuesday in Braggin' Rights along with his 10th RBI of the year.
- A day later, De Sedas produced three RBI in a 1-for-2 night to help the Tigers to a 12-2 win over SIUE.
- De Sedas continued his clutch streak with a three-run home run in the eighth inning of Saturday's come-frombehind win to put the Tigers on top.
- The second baseman has produced RBI in four of the past five games.

#### IT TAKES TWO (OUTS)

- Mizzou has been deadly with two outs at the plate this season, posting 63 two-out RBI through 22 games.
- Ross Lovich leads the Tigers with nine two-out RBI while Josh Day, Torin Montgomery and Carlos Peña have eight apiece.
- In all of 2021, Mizzou had 90 two-out RBI, meaning the 63 two-out RBI of this season are already 70 percent of last year's total.

#### MONTY MASH

- Junior first baseman Torin Montgomery enters the week seventh in the SEC in hitting with a .378 average.
- Montgomery has driven in a team-leading 20 runs with 10 of those coming in the first inning.
- · The cleanup has a team-leading eight doubles.
- The first baseman has scored 23 times on the year, the second most on the club.

#### PITCHING PROGRESS

- Mizzou's weekend rotation had its best series of the season against South Carolina with all three Tigers working a career-high in innings pitched.
- Spencer Miles took the loss on Friday night, working 7.2
   IP with 4 ER. He entered the eighth with just two runs on the ledger but was unable to escape the inning.
- Freshman Tony Neubeck worked 5.0 IP while allowing just a pair of runs on Saturday. He surrendered just two hits in the outing.
- Austin Marozas tossed a dominant 6.2 IP with two runs on two hits. He fanned a career-high 10 batters in earning the win.

#### TIGERS TURNING TWO

- Mizzou ranks second in the SEC and 35th nationally with 22 double plays on the season.
- 10 of the Tigers' twin killings have come in SEC play, a mark that leads the conference.
- Nander De Sedas has taken part in 9-of-10 double plays in conference play and 16-of-22 on the season.
- Mizzou turned four double plays over the weekend against South Carolina.

#### **CAPITALIZING CATS**

- Mizzou has certainly made the most of its scoring opportunities this season, driving home runs in 69 of 85 chances with a runner on third and less than two outs.
- Montgomery leads the black 6 gold with a 10-for-11 mark in scoring runners from third with less than two down.
- De Sedas is a perfect 7-for-7 in scoring the runner from third.
- As a team, the .812 success rate far outpaces that of the Tigers' opponents who score just 50 percent of the time in the same situation.
- Mizzou has also excelled with runners in scoring position in general, hitting .332 as a team.

### FIRST INNING FIRESTARTER

- Torin Montgomery did it again in Mizzou's win over No.
   3 Arkansas, producing a first inning RBI in the ninth different game this season.
- The cleanup hitter has 10 total first-inning RBI and is slugging .900 in the opening frame.
- Montgomery is 6-for-10 in the first inning with three doubles and a OPS of 1.525.

#### DRIVEN BY DAY

- Shortstop Josh Day has served as the table setter and more for the Tigers in the leadoff spot.
- The senior is hitting .340 and has scored a teamleading 27 runs on the season.
- Day also leads the team with a .588 slugging percentage and is tied atop the HR leaderboard with six.

#### SHARE THE LOAD

- Mizzou's production has come from every part of the lineup this season with 20 different players recording an RBI.
- Among the Tiger regulars, eight have double digit RBI totals, led by Torin Montgomery and Carlos Peña with 19 each
- Nander De Sedas has come on strong, recording 11 of his 13 RBI in the last 10 games.



### SEC STANDINGS

020 01/114	-11111	_			
EAST					
SCHOOL	SEC	SEC%	OVERALL	Н	Α
Tennessee	9-0	1.000	27-1	19-0	6-0
Georgia	6-3	.667	22-6	17-2	3-2
Vanderbilt	4-5	.444	20-7	14-5	5-2
Missouri	3-6	.333	17-8	9-4	8-4
Florida	3-6	.333	18-10	11-5	6-5
Kentucky	3-6	.333	18-11	15-7	3-4
South Carolina	3-6	.333	13-14	11-6	1-7

WEST					
SCHOOL	SEC	SEC%	OVERALL	Н	Α
Arkansas	7-2	.778	21-5	17-3	2-1
Auburn	5-4	.556	19-9	11-6	4-2
Ole Miss	4-5	.444	19-8	13-4	6-4
LSU	4-5	.444	19-9	16-5	2-2
Texas A&M	4-5	.444	16-11	10-6	5-3
Alabama	4-5	.444	17-12	16-5	1-7
Mississippi State	4-5	.444	17-12	12-4	4-6

#### **SCOUTING THE JAYHAWKS**

- Kansas heads to CoMo with a record of 10-16 on the season and 1-5 in Big 12 play.
- · The Jayhawks hit just .249 as a team, but do feature star SS Maui Ahuna who leads the club at .443 with 29 RBI and 17 extra-base hits.
- On the mound, Kansas owns a 6.49 ERA as a club.
- The Jayhawks will send Jake Adams to the mound on Wednesday. The RHP is 2-0 on the season with a 4.50 ERA in seven appearances.

#### LANDRY IN THE MIDWEEK

- After spending his first two collegiate seasons at Mineral Area College in southeast Missouri, LHP Nathan Landry has been a key find for the Tigers in 2022.
- Landry has tossed 26.1 innings, the third most on the team. He's shown the ability to work both as a starter and in middle relief as a versatile arm.
- The southness also pounds the strike zone leading the club with 34 strikeouts while walking just four batters on the season.
- · Landry has made three starts in the midweek for the Tigers and owns a 2.53 ERA over 10.2 IP in those nutinas

#### NEUBECK MOVES TO ROTATION

- Freshman Tony Neubeck has continued his impressive start to his collegiate career, moving into a starting role last weekend against No. 3 Arkansas.
- Neubeck, who burst onto the scene over the fall, had established himself as one of the Tigers' most reliable relievers in the non-conference schedule with a 2.79 ERA through five appearances.
- In his first start, the lefty went 4.0 IP and allowed four runs in four, three earned, but all four followed a 2-out pop up which was lost in the sun.

#### PEÑA'S PRODUCTION

- Freshman Carlos Peña recorded a hit and RBI in all three games of the Tigers' series vs. No. 3 Arkansas.
- Peña finished the weekend 5-for-13 (.385) with four RBI and a pair of runs scored.
- The rookie has produced an RBI in each of the last five games entering the weekend.
- On the season, Peña has 19 RBI, the most by a Tiger freshman since Kameron Misner and Chris Cornelius posted 34 and 31 in 2017, respectively.
- Peña's 19 RBI are tied for the team lead and included eight two-out RBI as the rookie has delivered in pressure situations.

#### PRESIDENT CARTER

- Newcomer Carter Rustad has found his home in the Missouri bullpen and produced excellent results over the past four outings.
- Rustad owns a 1.29 ERA in 7.0 IP in SEC play. Opponents are hitting just .130 off the righty who has struck out six while walking just one in league action.
- Rustad earned the save in Mizzou's Sunday win over South Carolina, entering with runners at the corners and no outs in a 6-2 game and limiting the damage with a double play and strikeout.

#### IMMACULATE NEUBECK

- Freshman southpaw Tony Neubeck awed on Friday night at ULM with an immaculate seventh inning.
- The Tiger torched ULM's batters with nine-straight strikes for the rare feat. He then one-upped the immaculate frame with a 3-pitch K to the first batter of the eighth
- Spanning the 6th, 7th & 8th, Neubeck fired 18-straight strikes

#### CHEELEY IN THE CLUTCH

- Senior Austin Cheeley made his Mizzou debut on Monday, working the final three innings to earn the win for the Tigers.
- A Mizzou fan since age 10, the St. Louis native transferred home to the Tigers to join his uncle and pitching coach Brian DeLunas.
- The win came in Cheeley's first appearance as a Tiger and the first since the passing of coach DeLunas. Cheeley also had several family members in attendance over the opening weekend, supporting him and the Tigers while honoring coach DeLunas.
- Cheeley's four saves lead the SEC and rank 39th in the
- The veteran right-hander has moved into a fireman role for the Tiger bullpen alongside Ian Lohse as the pair split closing duties.

#### RECORD-TYING DAY (PLUS ONE)

- When Mizzou faced Southern on Wednesday night, the Tigers matched a 59-year-old record with 20 strikeouts as a pitching staff.
- The record harkens back to the infancy of the Big Eight, when the Tigers won a 21-7 game against Colorado on
- Nathan Landry was stellar in earning the win at Southern, fanning 10 Jaguars in 4.1 innings of relief.
- Two days later, the Tigers made it back-to-back games with strikeout totals unseen since 1963, as Mizzou punched 19 against ULM.

- Mizzou Athletics generated \$319.1 million in economic impact over the last fiscal year.
- Mizzou Athletics has generated \$15.9 million in state
  - and local taxes

#### MIZZOU RECORD WHEN...

at Taylor Stadium:	8-4
Away:	7-4
Neutral Site:	2-0
Day Games:	9-5
Night Games:	8-3
vs. LHP starter:	7-3
vs. RHP starter:	10-5
Mizzou scores first:	12-3
Opponent scores first:	5-5
Mizzou scores 0-2 runs:	0-3
Mizzou scores 3-5 runs:	3-4
Mizzou scores 6-9 runs:	6-1
Mizzou scores 10+ runs:	8-0
Opponent scores 0-2 runs:	6-0
Opponent scores 3-5 runs:	7-1
Opponent scores 6-9 runs:	4-5
Opponent scores 10+ runs:	0-2
Leading after 6 innings:	12-2
Tied after 6 innings:	0-1
Trailing after 6 innings:	5-5
Leading after 7 innings:	11-1
Tied after 7 innings:	1-1
Trailing after 7 innings:	1-6
Leading after 8 innings:	13-0
Tied after 8 innings:	0-0
Trailing after 8 innings:	0-8
Mizzou hits a HR:	10-3
Mizzou doesn't hit a HR:	7-5
1-run games:	3-1
Walk-offs:	1-0
Extra innings (home):	0-0
Extra innings (away/neutral):	0-0
Series openers:	3-3
Series finales:	4-2
Come-from-behind wins:	6
Monday:	1_0
Tuesday:	
Wednesday:	
Thursday:	
Friday:	
Saturday:	
Sunday:	
ourludy	3-44

#### #MIZZOUMADE PROS

Max Scherzer	New York Mets
Kyle Gibson	Philadelphia Phillies
Pete Fairbanks	Tampa Bay Rays
Tanner Houck	Boston Red Sox

#### IN THE MINORS

Ian Bedell	Peoria Chiefs (Cardinals)
Trey Harris	Mississippi Braves
Peter Zimmermann	FCL Astros
Kameron Misner	Montgomery Biscuits (Rays)
Reggie McClain	SWB Railriders (Yankees)
Michael Plassmeyer	Richmond Flying Squirrels (Giants)
Josh Lester	Toledo Mud Hens (Tigers)
Chris Cornelius	Readinkylg Fightin' Phils (Phillies)
Bryce Montes de Oca.	Binghamton Rumble Ponies (Mets)
TJ Sikkema	Tampa Tarpons (Yankees)
Robbie Glendinning	NW Arkansas Naturals (Royals)
Jacob Cantleberry	Great Lakes Loons (Dodgers)

## A HUB FOR MID-MISSOURI

- The University of Missouri generates \$5 billion in economic impact for the state of Missouri.
- The larger University of Missouri System, comprised of four universities, generated \$6.5 billion in economic impact on the Show Me State.
- The University of Missouri supports nearly 50,000 direct and indirect jobs, both full and part time, in the
- The Tigers support and sustain 3,591 jobs annually.



Game 26 • The Border Showdown	· April 6
MIZZOU INDIVIDUAL HITTER	
	mann / Cornelius / Vierling at Texas A&M (March 30, 2019)
o at pats	
5+ rune conrad:	
	6, Jacob Priday vs. Texas (April 11, 2008)
0+ Turis Scoreu	
4+ hito	
O+ III(S	6, Jeff Terrell vs. Iowa State (May 5, 1995)
2+ doubles:	
4+ uuunies	4, W. I. HUUVEI VS. DI duley [May 14, 1999]
3+ triples	2. Erio Caraio va Tayan Tooh (May 12, 2011)
a+ triples:	
0. h	C. Lules Manner Court Courting (April C. 2000)
	2, Luke Mann vs. South Carolina (April 3, 2022)
4+ nome runs:	Jacob Priday vs. Texas (April 11, 2008)
	Shea McGahan at Southern (Feb. 23, 2022)
Pinch-hit grand slam:	Shea McGahan at Southern (Feb. 23, 2022)
	5, Austin James, vs. Southeast Missouri (May 1, 2019)
	9, Brian Sharp vs. Northeastern (Feb. 24, 2018)
	9, Brian Sharp vs. Northeastern (Feb. 24, 2018)
9+ RBI:	9, Brian Sharp vs. Northeastern (Feb. 24, 2018)
	2, Andrew Keefer at Kansas (March 30, 2021)
3+ stolen bases:	Ross Lovich, at Nicholls State (Feb. 19, 2022)
4+ stolen base:	4, Conner Mach vs. La Moyne (March 12, 2011)
Stole home:	Ross Lovich, at Nicholls State (Feb. 19, 2022)
Stole home (straight steal):	Brandt Belk, at Alabama (May 2, 2021)
Led off game with home run:	Mark Vierling at South Carolina (April 11, 2021)
Pinch hit home run:	Shea McGahan at Southern (Feb. 23, 2022)
Inside-the-park home run:	Greg Folgia vs. Kansas (May 8, 2009)
Walk-off home run:	Kameron Misner vs. UIC (March 5, 2017)
Walk-off hit (non home run):	Clayton Peterson vs. Northern Illinois (March 11, 2020)
Walk-off sacrifice fly:	Mark Vierling vs. Mississippi State (March 26, 2018)
Walk-off walk drawn:	Chad McDaniel vs. Saint Louis (April 2, 2019)
	w winning run:vs. Chicago State (March 15, 2017)
7, 111	
MIZZOU INDIVIDUAL PITCHER	
Tossed a 7-inning complete game:	Nick Tepesch vs. Texas Tech (April 26, 2009)
	Michael Plassmeyer vs. Alabama (April 7, 2018)
3 1, 3,	
Tossed a 7-inning complete game s	shutout: Max Scherzer vs. Oklahoma (May 26, 2006)
	shutout: Michael Plassmeyer
	Alabama (April 7, 2018)
	/ Nabarna (/ 1911 /, E010)
Tossed a 1-hitter (team):	Sikkema / Ash / Dillard vs. South Carolina (April 27, 2019)
	Bryce Montes De Oca / Giovanni Lopez / Nolan Gromacki
aaaaaa (taarii)	vs. UMBC (March 2, 2018)
Tossed a no-hitter (solo):	Jim Maddock vs. Nebraska (May 3, 1981)
100000 0 110 111(101 (0010)	
Tossed a perfect game:	Never
1000eu a perieut yaille	INEVE
Tossed an immaculate inning:	Tony Neubeck vs, Louisiana-Monroe (Feb. 25, 2022)
_	
Tallied 10-plus strikeouts:	10, Austin Marozas vs. South Carolina (April 3, 2022)
Tallied 11-plus strikeouts:	12, Ian Bedell vs. Western Illinois (March 6, 2020)
	12, Ian Bedell vs. Western Illinois (March 6, 2020)
	13, Michael Plassmeyer vs. Northeastern (Feb. 24, 2018)
Talliad 14-plue etrikopute:	14 Tappor House ve Vandarbilt (March 26, 2016)

BOLD denotes 2022 season

#### MIZZOU TEAM OFFENSE PRODUCED

	18, vs Saint Louis (Mar. 15, 202
20+ runs scored:	21, vs. Southeast Missouri (May 1, 201
25+ runs scored:	27, vs. Eastern Michigan (Feb. 18, 201
30+ runs scored:	31, vs. Texas (April 11, 200
15+ hite:	15, vs Arkansas (Mar. 25, 202
	21. vs. Southeast Missouri (May 1, 201
	21, vs. 3000116831 Missouri (May 1, 201 26, vs. Texas (April 11, 200
S. daublas	7, at Southern (Feb. 23, 202
	7, at Southern (Feb. 23, 202)
	8, vs. Missouri State (April 24, 201
	10, vs. Rockhurst (March 28, 199
IU+ doubles:	10, vs. Rockhurst (March 28, 199
3+ triplae	vs. Florida (April 21, 201
The state of the s	vs. Chicago State (March 21, 200
	vs. Baylor (April 19, 200
o+ (riples:	vs. Baylor (April 19, 200
4+ home runs:	4, at No. 3 Mississippi State (May 15, 202
	5, vs. Kentucky (April 15, 201
	7, vs. Texas (April 11, 200
/+ nome runs:	7, vs. Texas (April 11, 200
10+ walks:	10, vs Tarleton State (March 6, 202
	16, vs. SIUE (March 30, 202
	4, at Louisiana-Monroe (Feb. 27, 202
	6, at Missouri State (April 16, 201
6+ hit by pitches:	6, at Missouri State (April 16, 201
	5, vs. South Carolina (April 26, 201
	6, at Nicholls (Feb. 19, 202
	7, vs. Arkansas State (March 12, 201
8+ stolen bases:	10, vs. Arkansas State (March 21, 201
7 runs spared in an inning	7, vs. SIUE (March 30, 202
8 runs scored in an inning:	8, vs. Saint Louis (March 15, 202
<b>8 runs scored in an inning:</b> 9+ runs scored in an inning:	
<b>8 runs scored in an inning:</b> 9+ runs scored in an inning:	
<b>8 runs scored in an inning:</b> 9+ runs scored in an inning:	
8 runs scored in an inning:	
8 runs scored in an inning:	
8 runs scored in an inning:	
8 runs scored in an inning:	
8 runs scored in an inning:	
8 runs scored in an inning:	
8 runs scored in an inning:	
8 runs scored in an inning:	
8 runs scored in an inning:	
8 runs scored in an inning:	
8 runs scored in an inning:	
8 runs scored in an inning:	
8 runs scored in an inning:	
8 runs scored in an inning:	
8 runs scored in an inning:	
8 runs scored in an inning:	
8 runs scored in an inning: 9+ runs scored in an inning: 10+ runs scored in an inning: MIZZOU TEAM PITCHING PRODUCED Shutout an opponent: Shutout an SEC opponent: Back to back shutouts: 10 strikeouts: 11 strikeouts: 12 strikeouts: 13 strikeouts: 14 strikeouts: 15 strikeouts: 16 strikeouts: 17 strikeouts: 18 strikeouts: 19 strikeouts:	
8 runs scored in an inning:	
8 runs scored in an inning: 9+ runs scored in an inning: 10+ runs scored in an inning: 10+ runs scored in an inning: MIZZOU TEAM PITCHING PRODUCED Shutout an opponent: Shutout an SEC opponent: Back to back shutouts: 10 strikeouts: 11 strikeouts: 12 strikeouts: 13 strikeouts: 14 strikeouts: 15 strikeouts: 16 strikeouts: 17 strikeouts: 18 strikeouts: 19 strikeouts: 19 strikeouts: 19 strikeouts: 20+ strikeouts:	
8 runs scored in an inning:	
8 runs scored in an inning:	
8 runs scored in an inning:	
8 runs scored in an inning: 9+ runs scored in an inning: 10+ runs scored in an inning: 10+ runs scored in an inning: 10+ runs scored in an inning: MIZZOU TEAM PITCHING PRODUCED Shutout an opponent: Shutout an SEC opponent: Back to back shutouts: 10 strikeouts: 11 strikeouts: 12 strikeouts: 13 strikeouts: 15 strikeouts: 16 strikeouts: 17 strikeouts: 18 strikeouts: 19 strikeouts: 19 strikeouts: 19 strikeouts: 19 strikeouts: 19 strikeouts: 11 strikeouts: 11 strikeouts: 12 strikeouts: 13 strikeouts: 14 strikeouts: 15 strikeouts: 16 strikeouts: 17 strikeouts: 18 strikeouts: 19 strikeouts:	
8 runs scored in an inning: 9+ runs scored in an inning: 10+ runs scored in an inning: 10+ runs scored in an inning: MIZZOU TEAM PITCHING PRODUCED Shutout an opponent: Shutout an SEC opponent: Back to back shutouts: 10 strikeouts: 11 strikeouts: 12 strikeouts: 13 strikeouts: 14 strikeouts: 15 strikeouts: 16 strikeouts: 17 strikeouts: 18 strikeouts: 19 strikeouts: 10 strikeouts: 11 strikeouts: 12 strikeouts: 13 strikeouts: 14 strikeouts: 15 strikeouts: 16 strikeouts: 17 strikeouts: 18 strikeouts: 19 strikeouts: 19 strikeouts: 19 strikeouts: 10 strikeouts: 10 strikeouts: 11 strikeouts: 12 strikeouts: 13 strikeouts: 14 strikeouts: 15 strikeouts: 16 strikeouts: 17 strikeouts: 18 strikeouts: 19 strikeouts: 19 strikeouts: 19 strikeouts: 10 strikeouts: 10 strikeouts: 11 strikeouts: 12 strikeouts: 13 strikeouts: 14 strikeouts: 15 strikeouts: 16 strikeouts: 17 strikeouts: 18 strikeouts: 19 strikeouts: 19 strikeouts: 10 strikeouts: 11 strikeouts: 12 strikeouts: 13 strikeouts: 14 strikeouts: 15 strikeouts: 16 strikeouts: 16 strikeouts: 17 strikeouts: 18 strikeouts: 19 strikeouts: 19 strikeouts: 10 strikeouts: 10 strikeouts: 11 strikeouts: 11 strikeouts: 12 strikeouts: 13 strikeouts: 14 strikeouts: 15 strikeouts: 16 strikeouts: 16 strikeouts: 17 strikeouts: 18 strikeouts: 19 strikeouts: 19 strikeouts: 10 strikeouts: 11 strikeouts: 12 strikeouts: 13 strikeouts: 14 strikeouts: 15 strikeouts: 16 strikeouts: 16 strikeouts: 17 strikeouts: 18 strikeouts: 19 strikeouts: 19 strikeouts: 10 strikeouts:	
8 runs scored in an inning: 9+ runs scored in an inning: 10+ runs scored in an inning: 10+ runs scored in an inning: MIZZOU TEAM PITCHING PRODUCED Shutout an opponent: Shutout an SEC opponent: Back to back shutouts: 10 strikeouts: 11 strikeouts: 12 strikeouts: 13 strikeouts: 14 strikeouts: 15 strikeouts: 16 strikeouts: 17 strikeouts: 18 strikeouts: 19 strikeouts: 10 strikeouts: 11 strikeouts: 12 strikeouts: 13 strikeouts: 14 strikeouts: 15 strikeouts: 16 strikeouts: 17 strikeouts: 18 strikeouts: 19 strikeouts: 19 strikeouts: 19 strikeouts: 10 strikeouts: 10 strikeouts: 11 strikeouts: 12 strikeouts: 13 strikeouts: 14 strikeouts: 15 strikeouts: 16 strikeouts: 17 strikeouts: 18 strikeouts: 19 strikeouts: 19 strikeouts: 19 strikeouts: 10 strikeouts: 10 strikeouts: 11 strikeouts: 12 strikeouts: 13 strikeouts: 14 strikeouts: 15 strikeouts: 16 strikeouts: 17 strikeouts: 18 strikeouts: 19 strikeouts: 19 strikeouts: 10 strikeouts: 11 strikeouts: 12 strikeouts: 13 strikeouts: 14 strikeouts: 15 strikeouts: 16 strikeouts: 16 strikeouts: 17 strikeouts: 18 strikeouts: 19 strikeouts: 19 strikeouts: 10 strikeouts: 10 strikeouts: 11 strikeouts: 11 strikeouts: 12 strikeouts: 13 strikeouts: 14 strikeouts: 15 strikeouts: 16 strikeouts: 16 strikeouts: 17 strikeouts: 18 strikeouts: 19 strikeouts: 19 strikeouts: 10 strikeouts: 11 strikeouts: 12 strikeouts: 13 strikeouts: 14 strikeouts: 15 strikeouts: 16 strikeouts: 16 strikeouts: 17 strikeouts: 18 strikeouts: 19 strikeouts: 19 strikeouts: 10 strikeouts:	
8 runs scored in an inning: 9+ runs scored in an inning: 10+ runs scored in an inning: 10+ runs scored in an inning: MIZZOU TEAM PITCHING PRODUCED Shutout an opponent: Shutout an SEC opponent: Back to back shutouts: 10 strikeouts: 11 strikeouts: 12 strikeouts: 13 strikeouts: 15 strikeouts: 16 strikeouts: 17 strikeouts: 18 strikeouts: 19 strikeouts: 10 strikeouts: 11 strikeouts: 11 strikeouts: 12 strikeouts: 14 strikeouts: 15 strikeouts: 16 strikeouts: 17 strikeouts: 18 strikeouts: 19 strikeouts: 19 strikeouts: 10 strikeouts: 10 strikeouts: 11 strikeouts: 12 strikeouts: 13 strikeouts: 14 strikeouts: 15 strikeouts: 16 strikeouts: 17 strikeouts: 18 strikeouts: 19 strikeouts: 10 strikeouts: 10 strikeouts: 11 strikeouts: 12 strikeouts: 13 strikeouts: 14 strikeouts: 15 strikeouts: 16 strikeouts: 17 strikeouts: 18 strikeouts: 19 strikeouts: 19 strikeouts: 10 strikeouts: 10 strikeouts: 10 strikeouts: 11 strikeouts: 11 strikeouts: 12 strikeouts: 13 strikeouts: 14 strikeouts: 15 strikeouts: 16 strikeouts: 17 strikeouts: 18 strikeouts: 19 strikeouts: 19 strikeouts: 10 strikeouts: 10 strikeouts: 10 strikeouts: 10 strikeouts: 10 strikeouts: 10 strikeouts: 11 strikeouts: 12 strikeouts: 13 strikeouts: 14 strikeouts: 15 strikeouts: 16 strikeouts: 16 strikeouts: 17 strikeouts: 18 strikeouts: 19 strikeouts: 10 strikeouts: 11 strikeouts: 12 strikeouts: 13 strikeouts: 14 strikeouts: 15 strikeouts: 16 strikeouts: 17 strikeouts: 18 strikeouts: 18 strikeouts: 19 strikeouts: 19 strikeouts: 10 strikeouts:	
8 runs scored in an inning:	
8 runs scored in an inning: 9+ runs scored in an inning: 10+ runs scored in an inning: 10+ runs scored in an inning: MIZZOU TEAM PITCHING PRODUCED Shutout an opponent: Shutout an SEC opponent: Back to back shutouts: 10 strikeouts: 11 strikeouts: 12 strikeouts: 13 strikeouts: 15 strikeouts: 16 strikeouts: 17 strikeouts: 18 strikeouts: 19 strikeouts: 20+ strikeouts: Had a rain delay: Had a rain delay: Had a game canceled: Had a game canceled: Had an extra-inning game: Tallied three-game series sweep: Tallied three-game series sweep: Tallied three-game series sweep:	
8 runs scored in an inning: 9+ runs scored in an inning: 10+ runs scored in an inning: 10+ runs scored in an inning: MIZZOU TEAM PITCHING PRODUCED Shutout an opponent: Shutout an SEC opponent: Back to back shutouts: 10 strikeouts: 11 strikeouts: 12 strikeouts: 13 strikeouts: 14 strikeouts: 15 strikeouts: 16 strikeouts: 17 strikeouts: 19 strikeouts: 19 strikeouts: 20+ strikeouts: 19 atrikeouts: 19 strikeouts: 10 strikeouts:	
8 runs scored in an inning: 9+ runs scored in an inning: 10+ runs scored in an inning: 10+ runs scored in an inning: MIZZOU TEAM PITCHING PRODUCED Shutout an opponent: Shutout an SEC opponent: Back to back shutouts: 10 strikeouts: 11 strikeouts: 12 strikeouts: 13 strikeouts: 14 strikeouts: 15 strikeouts: 16 strikeouts: 17 strikeouts: 18 strikeouts: 19 strikeouts: 19 strikeouts: 19 strikeouts: 20+ strikeouts: Had a rain delay: Had a game canceled: Had a game postponed: Had an extra-inning game: Tallied three-game series sweep: Tallied thour-game series sweep: Tallied doubleheader sweep: Tallied doubleheader sweep:	
B runs scored in an inning:  8+ runs scored in an inning:  10+ runs scored in an inning:  10+ runs scored in an inning:  MIZZOU TEAM PITCHING PRODUCED  Shutout an opponent:  Shutout an SEC opponent:  Back to back shutouts:  10 strikeouts:  11 strikeouts:  12 strikeouts:  13 strikeouts:  15 strikeouts:  16 strikeouts:  17 strikeouts:  18 strikeouts:  19 strikeouts:  19 strikeouts:  10 strikeouts:  11 strikeouts:  11 strikeouts:  12 strikeouts:  13 strikeouts:  14 strikeouts:  15 strikeouts:  16 strikeouts:  17 strikeouts:  18 strikeouts:  19 strikeouts:  19 strikeouts:  10 strikeouts:  11 strikeouts:  11 strikeouts:  12 strikeouts:  13 strikeouts:  14 strikeouts:  15 strikeouts:  16 strikeouts:  17 strikeouts:  18 strikeouts:  19 strikeouts:  10 strikeouts:  11 strikeouts:  11 strikeouts:  12 strikeouts:  13 strikeouts:  14 strikeouts:  15 strikeouts:  16 strikeouts:  17 strikeouts:  18 strikeouts:  19 strikeouts:  10 strikeouts:  10 strikeouts:  11 strikeouts:  12 strikeouts:  13 strikeouts:  14 strikeouts:  15 strikeouts:  16 strikeouts:  17 strikeouts:  18 strikeouts:  19 strikeouts:  10 strikeouts:	
8 runs scored in an inning: 9+ runs scored in an inning: 10+ runs scored in an inning: 10+ runs scored in an inning: 10+ runs scored in an inning: MIZZOU TEAM PITCHING PRODUCED Shutout an opponent: Shutout an SEC opponent: Back to back shutouts: 10 strikeouts: 11 strikeouts: 12 strikeouts: 13 strikeouts: 15 strikeouts: 16 strikeouts: 17 strikeouts: 18 strikeouts: 19 strikeouts: 19 strikeouts: 19 strikeouts: 19 strikeouts: 19 strikeouts: 11 strikeouts: 11 strikeouts: 12 strikeouts: 15 strikeouts: 16 strikeouts: 17 strikeouts: 18 strikeouts: 19 strikeouts: 19 strikeouts: 19 strikeouts: 11 strikeouts: 12 strikeouts: 15 strikeouts: 16 strikeouts: 17 strikeouts: 18 strikeouts: 19 strikeouts: 11 strikeouts: 11 strikeouts: 12 strikeouts: 13 strikeouts: 14 strikeouts: 15 strikeouts: 16 strikeouts: 17 strikeouts: 18 strikeouts: 18 strikeouts: 18 strikeouts: 19 strikeouts: 10 strikeouts:	
8 runs scored in an inning: 9+ runs scored in an inning: 9+ runs scored in an inning: 10+ runs scored in an inning: 10+ runs scored in an inning: MIZZOU TEAM PITCHING PRODUCED Shutout an opponent: Shutout an SEC opponent: Back to back shutouts: 10 strikeouts: 11 strikeouts: 12 strikeouts: 13 strikeouts: 14 strikeouts: 15 strikeouts: 16 strikeouts: 17 strikeouts: 18 strikeouts: 19 strikeouts: 20+ strikeouts: Had a rain delay: Had a rain delay: Had a game canceled: Had a game postponed: Had an extra-inning game: Tallied three-game series sweep: Tallied four-game series sweep: Tallied doubleheader sweep: Series win over top-5 team: Tallied run-rule victory: Recorded a triple play:	
8 runs scored in an inning: 9+ runs scored in an inning: 10+ runs scored in an inning: 10+ runs scored in an inning: MIZZOU TEAM PITCHING PRODUCED Shutout an opponent: Shutout an SEC opponent: Back to back shutouts: 10 strikeouts: 11 strikeouts: 12 strikeouts: 13 strikeouts: 14 strikeouts: 15 strikeouts: 16 strikeouts: 17 strikeouts: 19 strikeouts: 20+ strikeouts: 9 strikeouts: 19 strikeouts: 19 strikeouts: 11 strikeouts: 11 strikeouts: 12 strikeouts: 13 strikeouts: 14 strikeouts: 15 strikeouts: 16 strikeouts: 17 strikeouts: 18 strikeouts: 19 strikeouts: 19 strikeouts: 19 strikeouts: 19 strikeouts: 10 strikeouts: 10 strikeouts: 11 strikeouts: 12 strikeouts: 13 strikeouts: 14 strikeouts: 15 strikeouts: 16 strikeouts: 17 strikeouts: 18 strikeouts: 19 strikeouts: 19 strikeouts: 10 strikeouts:	

Hit 3+ home runs in an inning: vs. Arkansas (March 25, 2017)

Back to back home runs: Ross Lovich / Josh Day, at ULM (Feb. 27, 2022)



п	Ι Λ			п	nı.	ICTI	
	_^	<b>.</b>	 154				

	_	_		_	
MULTIPLE HIT GAMES	2	3	4	5+	TOTAL
Josh Day	9	2	-	-	11
Ty Wilmsymeyer	7	2	-	-	9
Torin Montgomery	3	3	2	-	8
Ross Lovich	5	-	1	-	6
Tre Morris	5	1	-	-	6
Nander De Sedas	5	-	-	-	5
Luke Mann	5	-	-	-	5
Carlos Peña	3	1	-	-	4
Mike Coletta	3	-	-	-	3
Fox Leum	1	2	-	-	3
Trevor Austin	3	-	-	-	3
Juju Stevens	2	-	-	-	2
Three players	1	-	-	-	3
TEAM	53	12	3	-	68
MULTIPLE RBI GAMES	2	3	4	5+	TOTAL
MULTIPLE RBI GAMES Josh Day	<b>2</b>	<b>3</b>	4	5+ -	TOTAL 5
				<b>5+</b> - -	
Josh Day	4	1	-	5+ - -	5
Josh Day Carlos Peña	4 4	1	-	<b>5+</b>	5 5
Josh Day Carlos Peña Torin Montgomery	4 4 2	1	-	5+ - - - -	5 5 4
Josh Day Carlos Peña Torin Montgomery Ross Lovich	4 4 2 4	1 1 1 -	- - 1	5+ - - - - -	5 5 4 4
Josh Day Carlos Peña Torin Montgomery Ross Lovich Nander De Sedas	4 4 2 4 1	1 1 1 -	- - 1 -	5+ - - - - -	5 5 4 4 4
Josh Day Carlos Peña Torin Montgomery Ross Lovich Nander De Sedas Fox Leum	4 4 2 4 1	1 1 1 - 2 3	- 1 - 1 -	5+ - - - - - -	5 5 4 4 4 4
Josh Day Carlos Peña Torin Montgomery Ross Lovich Nander De Sedas Fox Leum Luke Mann	4 4 2 4 1 1	1 1 1 - 2 3	- 1 - 1 -	5+ - - - - - - -	5 5 4 4 4 4 4
Josh Day Carlos Peña Torin Montgomery Ross Lovich Nander De Sedas Fox Leum Luke Mann Tre Morris	4 4 2 4 1 1 2 3	1 1 1 - 2 3 1	- 1 - 1 -	5+	5 5 4 4 4 4 4 4 3

HITTING STREAKS	LONGEST	CURRENT
Ty Wilmsmeyer	11	2
Joshua Day	7	5
Tre Morris	7	1
Torin Montgomery	6	-
Ross Lovich	6	-
Luke Mann	5	2
Carlos Peña	5	-
Nander De Sedas	4	2
Fox Leum	3	2
Mike Coletta	3	1
Juju Stevens	3	1

1 A	-	_		
НΔ	ы		-	

TOP EXIT VELOCITIES	GAME	EV
Torin Montgomery	Gonzaga - 3/9	114.1
Torin Montgomery	South Carolina - 4/1	112.3
Luke Mann	SLU - 3/15	112.1
Torin Montgomery	South Carolina - 4/2	109.6
Luke Mann	South Carolina - 4/2	108.1
Torin Montgomery	Tarleton - 3/5	107.9
Luke Mann	Vandy - 3/18	107.8
Josh Day	SLU - 3/15	107.5
Luke Mann	Gonzaga - 3/9	107.6
Luke Mann	South Carolina - 4/3	107.6

PLAYER	MAX EV	AVG EV
Trevor Austin	100.6	87.5
Cam Careswell	99.0	87.4
Mike Coletta	100.6	84.4
Josh Day	107.5	89.7
Nander De Sedas	105.8	88.1
Fox Leum	106.6	89.6
Ross Lovich	98.2	83.8
Luke Mann	112.1	92.8
Torin Montgomery	112.3	89.9
Tre Morris	100.2	82.3
Carlos Peña	104.4	89.0
Juju Stevens	94.1	73.5
Ty Wilmsmeyer	96.7	82.2

<sup>\*</sup>Velo data from home games only outside SEC play

## HOME RUN TRACKER

No.	Name	Date	Opponent	On-Base	Inn	Outs	Count	Exit Velo	Launch	Distance
1.	Trevor Austin	Feb. 18	@ Nicholls	1	2	0	3-1	-	-	-
2.	Luke Mann	Feb. 18	@ Nicholls	0	4	0	1-1	-	-	-
3.	Ty Wilmsmeyer	Feb. 18	@ Nicholls	1	4	2	1-1	-	-	-
4.	Josh Day	Feb. 19	@ Nicholls	1	6	2	2-0	-	-	-
5.	Nander De Sedas	Feb. 19	@ Nicholls	1	7	2	2-0	-	-	-
6.	Josh Day	Feb. 23	@ Southern	1	3	0	0-1	-	-	-
7.	Carlos Peña	Feb. 23	@ Southern	2	5	1	0-0	-	-	-
8.	Shea McGahan	Feb. 23	@ Southern	3	9	1	0-2	-	-	-
9.	Ross Lovich	Feb. 27	@ ULM	0	5	1	2-1	-	-	-
10.	Josh Day	Feb. 27	@ ULM	0	5	1	0-0	-	-	-
11.	Ross Lovich	March 5	Tarleton State	0	8	1	3-2	92.3	29	362'
12.	Josh Day	March 12	@ Arizona State	0	3	0	0-0	-	-	-
13.	Carlos Peña	March 13	@ Arizona State	0	4	1	1-1	-	-	-
14.	Jackson Beaman	March 15	Saint Louis	2	6	0	1-2	99.5	29	376'
15.	Luke Mann	March 18	@ Vanderbilt	0	4	2	3-2	107.8	22	399'
16.	Josh Day	March 18	@ Vanderbilt	0	6	2	0-0	103.3	25	404'
17.	Luke Mann	March 27	Arkansas	1	2	2	1-2	106.1	21	375'
18.	Fox Leum	March 29	vs. Illinois	1	2	1	3-1	-	-	-
19.	Torin Montgomery	March 29	vs. Illinois	2	6	2	0-0	-	-	-
20.	Josh Day	April 1	South Carolina	1	2	0	3-1	99.2	29	399'
21.	Fox Leum	April 2	South Carolina	0	2	1	1-0	97.2	23	379'
22.	Luke Mann	April 2	South Carolina	0	6	1	1-0	108.1	32	443'
23.	Nander De Sedas	April 2	South Carolina	2	8	1	2-0			
24.	Luke Mann	April 3	South Carolina	0	1	2	0-0	102.7	26	364'
25.	Luke Mann	April 3	South Carolina	1	8	0	0-0	107.6	32	354'

17-8



Mizzou Baseball head coach Steve Bieser enters his sixth season at the helm of the program (2017-present). In his first three years in Mid-Missouri (2017-19). Bieser's 104 wins were the most-ever by any Mizzou Baseball coach in his first three campaigns (Gene McArtor: 91 wins (1974-76) // Tim Jamieson: 89 wins (1995-97)). Additionally, his 104 victories marked the winningest three-year stretch by the Tigers since 2008-10 (103 victories). Bieser produced 39 wins in Southeastern Conference play from 2017-19, marking Mizzou's top three-year stretch in league play since joining its new conference in 2013. Additionally, it stands as the Tigers' top three-year conference record since 2007-09.

In five seasons thus far at Mizzou, Bieser has helped guide 18 players to the MLB Draft (one - 2021, one - 2020, five - 2019, six - 2018, five - 2017). In 2021, pitcher Seth Halvorsen's selection made it 26-straight years with a Tiger selected in the MLB Draft. In 2020. RHP Ian Bedell (fourth round - St. Louis Cardinals) became Mizzou's 11th pitcher to be selected among the opening five rounds of the MLB Draft since 2006. In 2019, OF Kameron Misner (35th overall - Miami Marlins) and LHP TJ Sikkema (38th overall - New York Yankees) became Mizzou's eighth and ninth all-time first-round selections. Misner became only the Tigers' second-ever position player to garner first-round accolades, joining C Steve Patchin in 1971. Sikkema became the first Tiger hurler to be selected in the first round since RHP Tanner Houck did so in 2017. In 2018, LHP Michael Plassmeyer was selected in the fourth round (118th overall - Seattle Mariners), marking the third-highest drafted lefty hurler in program history.

Despite a COVID-19 pandemic shortened 2020 season, Bieser and Mizzou still produced a strong campaign with an 11-5 record. The Tigers ended their brief schedule with seven-straight victories, marking the SEC's second-longest winning streak before the season abruptly ended. Mizzou's impressive streak was highlighted by taking two of three at the premier Shriners Hospitals for Children College Classic in Houston, Texas. The Tigers closed their road trip at Minute Maid Park with back to back wins over No. 22 Oklahoma and Texas.

During the 2019 campaign, Mizzou produced five series victories in SEC play, including an impressive 4-1 mark at Taylor Stadium. Two of those series triumphs in Mid-Missouri occurred against nationally ranked foes, highlighted by the program's first-ever series win versus LSU. The five SEC series victories were the most by a Mizzou squad since 2015.

Following a three-game SEC series sweep vs. South Carolina (April 26-28, 2019), Bieser earned his 100th career win at the helm of Mizzou. He produced victory No. 100 in his 161st game in Columbia, becoming the second-fastest head coach in program history to reach 100 wins. He trailed only John "Hi" Simmons, who produced win No. 100 in his 139th career game at Mizzou.

Bieser was named Mizzou's 14th head coach and just the fourth since 1937 on June 30, 2016. Bieser came to Mizzou after an extremely successful career at Southeast Missouri, where he became the only coach ever to win three consecutive Ohio Valley Conference championships and guided the Redhawks to a 2016 NCAA Regional appearance, their first NCAA bid since 2002.

A two-time OVC Coach of the Year Rieser won 35 or more

games in each of his last three seasons at Southeast Missouri, a feat that had been accomplished just once before he took over the program in 2013. Bieser turned in a .587 winning percentage in his time with the Redhawks, marking the best total among any coach in program history.

Bieser turned in a banner year in 2016, as he earned his 100th career victory and opened OVC play with a perfect 12-0 record, the best start in program history. The season culminated in a regular season OVC championship, an OVC Tournament title and the school's first NCAA Regional since 2002, qualifying for the Starkville Regional at SEC champion Mississinni State

After a successful playing career at Southeast Missouri, Bieser was drafted in the 32nd round of the 1989 MLB Draft by the Philadelphia Phillies. He played 13 years as a professional with nine of those years coming at Triple-A or higher. He made his Major League debut on April 1, 1997, with the New York Mets and played 60 career MLB games between the Mets and the Pittsburgh Pirates, compiling a .250 career average and a .351 career on-base percentage. Bieser made his Major League debut as a catcher, but his versatility led him to play a variety of positions over his career. He closed out his professional career with the Memphis Redbirds (St. Louis Cardinals Triple-A affiliate), where he guided the team to a Triple-A World Series in 2000. He played every position on the field during his professional career.

Bieser, a native of Saint Genevieve, Missouri, went to Southeast Missouri after a very successful tenure as head coach at St. John Vianney High School in Kirkwood, Missouri. In seven seasons leading the Griffins, his team won two state championships in 2004 and 2006, as he compiled a career record of 137-51 (.729).

Bieser and his wife, Diahann, have a son Cole and three daughters, Whitley, Briley and Carley.

#### **HONORS**

- 2016 OVC Coach of the Year
- 2014 OVC Coach of the Year

Mizznu

at Mizzou:

2022

#### YEAR-BY-YEAR RECORD

LULL	1*11ZZUU	17 0
2021	Mizzou	15-36
2020	Mizzou	11-5
2019	Mizzou	34-22-1
2018	Mizzou	34-22
2017	Mizzou	36-23
6 Years	Totals	145-112-1
at Southeast M	issouri:	
2016	Southeast Missouri	39-21
2015	Southeast Missouri	36-23
2014	Southeast Missouri	37-20
2013	Southeast Missouri	26-33
4 Years	Totals	138-97
Overall:		
9 Years	Totals	285-213-1

### **COACHING EXPERIENCE**

Head Coach

- Mizzou (2017-present)
- Southeast Missouri (2013-16)
- Vianney High School St. Louis (2004-10)
- Assistant Coach
  - Southeast Missouri (2011-12)

### **PLAYING EXPERIENCE**

- 13 total seasons of professional baseball with nine at Triple-A or higher
- 1998
  - Pittsburgh Pirates
- 1997
- MLB debut with New York Mets 1989
  - Drafted in 32nd round by Philadelphia

### Phillies

1988-89

- Collegiately at Southeast Missouri





OF FR 6-0 180 R/R

HOMETOWN | WOODBRIDGE, CONN. PREVIOUS SCHOOL | AMITY HS

SINGLE-GAME HIGHS

Hits: 2, twice, MR at Vanderbilt (3/19/22)

Doubles: N/A Triples: N/A Home runs: N/A

RBI: 2, vs. Tarleton State (3/6/22) Runs scored: 2, vs Saint Louis (3/15/22) Walks: 1, vs. Tarleton State (3/6/22) Stolen bases: 1, vs Saint Louis (3/15/22)

						G	AMI	E-BY	/-GA	ME	STAT	rist	ics									
DATE	OPPONENT	GS	AB	R	Н	RBI	2B	38	HR	ВВ	IBB	SB	CS	НВР	SAC	SF	GDP	K	PO	Α	Е	AVG
3/5	TARLETON	0	1	0	0	0	0	0	0	0	0	0	0	0	0	0	0	0	0	0	0	.000
3/6	TARLETON	1	3	0	1	2	0	0	0	1	0	0	0	0	0	0	0	2	2	0	0	.250
3/9	GONZAGA	1	2	0	1	1	0	0	0	0	0	0	0	0	0	0	0	0	1	0	0	.333
3/15	SAINT LOUIS	0	2	2	2	1	0	0	0	0	0	1	0	0	0	0	0	0	0	0	0	.500
3/18	AT VANDY	0	1	0	0	0	0	0	0	0	0	0	0	0	0	0	0	0	0	0	0	.444
3/19	ΑΤ ΜΑΝΠΥ	1	3	П	2	П	П	n	n	П	П	П	n	Π	Π	П	П	П	1	П	П	500

YEAR	AVG	GP-GS	AB	R	Н	2B	3B
2022	500	6-3	12	2	ĥ	Π	П

YEAR	AVG	GP-GS	AB	R	Н	2B	3B	HR	RBI	ТВ	SLG%	BB	HBP	SO	GDP	OB%	SF	SH	SB-ATT	PO	Α	E	FLD%
2022	.500	6-3	12	2	6	0	0	0	4	6	.500	1	0	2	0	.538	0	0	1	4	0	0	1.000
TOTAL	.500	6-3	12	2	6	0	0	0	4	6	.500	1	0	2	0	.538	0	0	1	4	0	0	1.000

CAREER STATISTICS

HITTER PROFILES



POS YR HT WT B/T
C SR 5-11 200 R/R

HOMETOWN | FLUSHING, N.Y.
PREVIOUS SCHOOL | CONNORS ST.

SINGLE-GAME HIGHS

**Hits:** 2, 7 times, MR vs. South Carolina [4/2/22]

**Doubles:** 1, twice, MR at Arizona State [3/13/22]

Triples: N/A

**Home runs:** 1, vs. Omaha (2/27/21) **RBI:** 3, at Illinois State (3/14/21)

Runs scored: 2, 3 times, MR vs Texas A&M

[4/2/21]

**Walks:** 2, three times, MR vs SIUE (3/30/22) **Stolen bases:** 1, twice, MR at Illinois State (3/14/21)

						G	AMI	E-BY	/-GA	ME	STAT	IST	ICS									
DATE	OPPONENT	GS	AB	R	Н	RBI	2B	3B	HR	ВВ	IBB	SB	CS	НВР	SAC	SF	GDP	K	PO	Α	Е	AVG
2/21	AT NICHOLLS	1	2	0	0	0	0	0	0	0	0	0	0	0	0	0	0	1	5	1	0	.000
2/23	AT SOUTHERN	10	1	0	0	0	0	0	0	0	0	0	0	0	0	0	0	1	8	0	0	.000
3/5	TARLETON	0	0	0	0	0	0	0	0	0	0	0	0	0	0	0	0	0	2	0	0	.000
3/6	TARLETON	1	2	0	2	2	0	0	0	2	0	0	0	0	0	0	0	0	9	2	0	.400
3/12	VS USF	0	0	0	0	0	0	0	0	0	0	0	0	0	0	0	0	0	2	0	0	.000
3/13	AT ASU	1	4	1	1	0	1	0	0	0	0	0	0	0	0	0	0	0	6	0	0	.333
3/15	SAINT LOUIS	0	1	0	1	1	0	0	0	0	0	0	0	0	0	0	0	0	1	0	1	.400
3/19	AT VANDY	1	3	0	0	0	0	0	0	0	0	0	0	0	0	0	0	2	7	1	0	.308
3/20	AT VANDY	1	3	0	2	2	0	0	0	1	0	0	0	0	0	0	0	0	11	0	0	.375
3/25	ARKANSAS	1	5	1	1	0	0	0	0	0	0	0	0	0	0	0	0	3	11	2	0	.333
3/26	ARKANSAS	1	4	1	1	0	0	0	0	0	0	0	0	0	0	0	0	1	12	1	0	.320
3/30	SIUE	1	2	1	0	1	0	0	0	2	0	0	0	0	0	0	0	0	4	0	0	.296
4/1	SCAR	1	4	0	0	0	0	0	0	0	0	0	0	0	0	0	0	0	7	0	0	.258
4/2	SCAR	1	4	0	2	1	0	0	0	1	0	0	0	0	0	0	0	1	11	0	0	.286

# CAREER STATISTICS

YEAR	AVG	GP-GS	AB	R	Н	2B	3B	HR	RBI	ТВ	SLG%	ВВ	HBP	SO	GDP	<b>OB</b> %	SF	SH	SB-ATT	PO	Α	E	FLD%
2021	.204	32-27	93	12	19	1	0	1	10	23	.247	8	1	33	1	.272	1	0	2	232	34	1	.996
2022	.286	14-10	35	4	10	1	0	0	7	11	.314	6	0	9	0	.390	0	0	0	96	7	1	.990
TOTAL	.227	46-37	128	16	29	2	0	1	17	34	.266	14	1	42	1	.306	1	0	2	328	41	2	.995





POS YR HT WT B/T
C SR 5-10 190 R/R

HOMETOWN | <mark>COLUMBIA, MO.</mark> PREVIOUS SCHOOL | BATTLE HS

SINGLE-GAME HIGHS **Hits:** 3, at Monroe [2/25/22]

**Doubles:** 1, 11 times, MR vs Arkansas (3/27/19)

**Triples:** 1, at SIUE, 4/9/19]

**Home runs:** 1, twice, MR vs. Georgia (4/23/21) **RBI:** 2, 5 times, MR vs. Tarleton State (3/5/22)

Runs scored: 3, vs Saint Louis (3/15/22)

**Walks:** 2, at SIUE [4/9/19]

**Stolen bases:** 1, twice, MR vs. Tarleton State

[3/4/22]

						G	АМІ	E-BY	-GA	ME	STAT	IST	ics									
DATE	OPPONENT	GS	АВ	R	Н	RBI	2B	3B	HR	ВВ	IBB	SB	CS	НВР	SAC	SF	GDP	K	PO	Α	Е	AVG
2/18	AT NICHOLLS	1	4	0	1	2	0	0	0	0	0	1	0	0	0	0	0	0	1	0	0	.250
2/19	AT NICHOLLS	1	4	0	0	0	0	0	0	0	0	0	0	0	0	0	0	0	6	1	0	.125
2/20	AT NICHOLLS	1	5	0	0	0	0	0	0	0	0	0	0	0	0	0	0	0	7	3	0	.077
2/21	AT NICHOLLS	0	3	0	0	0	0	0	0	0	0	0	0	0	0	0	0	0	2	1	0	.063
2/23	AT SOUTHERN	11	2	1	0	0	0	0	0	1	0	0	0	0	0	0	0	0	8	0	0	.056
2/25	AT MONROE	1	5	0	3	2	1	0	0	0	0	0	0	0	0	0	0	0	19	1	0	.174
2/27	AT MONROE	1	5	0	2	0	0	0	0	0	0	0	0	0	0	0	0	0	11	0	0	.214
3/4	TARLETON	1	3	0	1	1	0	0	0	0	0	1	0	1	0	0	0	1	13	0	0	.226
3/5	TARLETON	1	4	0	1	2	1	0	0	0	0	0	0	0	0	0	0	0	2	1	0	.229
3/9	GONZAGA	1	5	1	2	1	1	0	0	0	0	0	0	0	0	0	1	0	6	0	0	.250
3/12	VS USF	1	4	0	1	0	0	0	0	0	0	0	0	0	0	0	0	1	10	1	0	.250
3/15	SAINT LOUIS	1	3	3	2	1	0	0	0	1	0	0	0	0	0	0	0	0	8	1	0	.277
3/18	AT VANDY	1	3	0	0	0	0	0	0	0	0	0	0	0	0	0	0	1	7	0	0	.260
3/25	ARKANSAS	1	5	0	2	0	1	0	0	0	0	0	0	0	0	0	0	1	0	0	0	.273
3/26	ARKANSAS	1	4	2	1	0	0	0	0	1	0	0	0	0	0	0	0	0	0	0	0	.271
3/27	ARKANSAS	1	4	0	2	1	1	0	0	0	0	0	0	0	0	0	1	0	6	0	0	.286
3/29	VS ILLINOIS	1	4	1	0	1	0	0	0	1	0	0	0	0	0	0	0	1	5	1	0	.269
4/1	SCAR	1	4	0	0	0	0	0	0	0	0	0	0	0	0	0	1	0	0	0	0	.254
4/2	SCAR	1	4	1	1	1	0	0	0	0	0	0	0	0	0	1	0	0	4	0	0	.253

CARE	ER ST	ATISTIC	S																				
YEAR	AVG	GP-GS	AB	R	Н	2B	3B	HR	RBI	TB	SLG%	ВВ	HBP	SO	GDP	0B%	SF	SH	SB-ATT	PO	Α	E	FLD%
2019	.429	10-1	7	4	3	0	1	0	2	5	.714	3	0	2	0	.600	0	0	0-0	25	3	1	.966
2020	.353	5-4	17	1	6	1	0	0	3	7	.412	1	0	2	0	.389	0	0	0-0	38	9	0	1.000
2021	.258	37-32	120	12	31	4	0	2	17	41	.342	7	2	16	2	.308	1	2	2-4	163	16	3	.984
2022	.253	19-18	75	9	19	5	0	0	12	24	.320	4	1	5	3	.296	1	0	2	115	10	0	1.000
TOTAL	.269	71-55	219	26	59	10	1	2	34	77	.352	15	3	25	5	.322	2	2	4	341	38	4	.990

HITTER PROFILES



INF JR 6-2 200 S/R

HOMETOWN | PANAMA CITY, PAN. PREVIOUS SCHOOL | FLORIDA ST.

#### SINGLE-GAME HIGHS

Hits: 3, 4 times, MR vs. Stetson (4/27/21) **Doubles:** 2, twice, MR vs Arkansas (3/26/22) Triples: 1, four times, MR vs SLU (3/15/22) Home runs: 1, 13 times, MR vs South Carolina [4/2/22]

**RBI:** 4, three times, MR vs SLU (3/15/22) Runs scored: 3, 3 times, MR vs. Tarleton State [3/6/22]

Walks: 3, twice, MR at Nicholls (2/21/22) **Stolen bases:** 2, vs SIUE (3/30/22)

						G	AMI	E-BY	/-GA	ME	STAT	rist	ICS									
DATE	OPPONENT	GS	AB	R	Н	RBI	2B	3B	HR	ВВ	IBB	SB	CS	НВР	SAC	SF	GDP	K	PO	Α	Е	AVG
2/19	AT NICHOLLS	0	1	1	1	2	0	0	1	0	0	0	0	0	0	0	0	0	0	0	0	1.000
2/21	2/21 AT NICHOLLS 1 2 1 0 0 0 0 3 0 1 0 0 0 0 1 3 1 3															.333						
2/23	2/23 AT SOUTHERN 0 3 1 0 0 0 0 0 1 0 0 0 0 0 0 1 0 1 0 .:															.167						
3/5	·															.286						
3/6	TARLETON	1	3	3	2	0	1	0	0	2	0	0	0	0	0	0	0	0	1	0	0	.400
3/12	VS USF	0	0	0	0	0	0	0	0	0	0	0	0	0	0	0	0	0	0	0	0	.000
3/13	AT ASU	1	3	0	1	1	0	0	0	0	0	0	0	0	0	1	0	0	1	4	0	.385
3/15	SAINT LOUIS	1	3	2	2	4	0	1	0	0	0	0	0	0	0	1	0	1	1	1	1	.438
3/18	AT VANDY	1	3	0	0	0	0	0	0	0	0	0	0	0	0	0	0	1	1	3	0	.368
3/20	AT VANDY	1	3	0	0	1	0	0	0	0	0	0	0	0	0	1	0	1	0	3	1	.318
3/25	ARKANSAS	1	4	0	2	1	0	0	0	0	0	0	0	0	0	0	0	2	2	4	0	.346
3/26	ARKANSAS	1	3	0	2	0	2	0	0	1	0	0	0	0	0	0	0	1	2	2	0	.379
3/27	ARKANSAS	1	2	1	0	0	0	0	0	2	0	0	0	0	0	0	0	2	1	4	0	.355
3/29	VS ILLINOIS	1	4	0	2	1	0	0	0	0	0	0	0	0	0	0	0	0	5	3	0	.371
3/30	SIUE	1	2	2	1	3	0	0	0	2	0	2	0	0	0	0	0	1	0	4	0	.378
4/1	SCAR	1	3	0	0	0	0	0	0	0	0	0	0	0	0	0	0	2	1	3	0	.350
4/2	SCAR	1	4	1	1	3	0	0	1	0	0	0	0	0	0	0	0	1	2	5	1	.341
4/3	SCAR	1	3	0	1	1	0	0	0	1	0	0	0	1	0	0	0	0	1	2	0	.340

## CAREER STATISTICS

YEAR	AVG	GP-GS	AB	R	Н	2B	3B	HR	RBI	ТВ	SLG%	ВВ	HBP	SO	GDP	OB%	SF	SH	SB	PO	Α	E	FLD%
2019*	.231	62-62	208	38	48	8	1	4	32	70	.337	29	12	61	-	.353	3	1	3	92	125	18	.923
2020*	.150	17-17	60	9	9	0	0	0	7	9	.150	12	2	22	-	.307	1	0	2	22	35	8	.877
2021*	.196	52-52	179	34	35	7	1	7	18	65	.363	17	11	59	-	.303	1	0	0	77	104	17	.914
2022	.340	19-14	47	12	16	3	1	2	17	27	.574	12	1	13	0	.460	3	0	3	20	42	4	.939
TOTAL	.219	150-145	494	93	108	18	3	13	74	171	.346	70	26	155	3	.341	8	1	8	211	306	47	.917





INF SR 6-2 200 R/R

HOMETOWN | NATCHEZ, MISS. PREVIOUS SCHOOL | COPIAH LINCOLN

SINGLE-GAME HIGHS

Hits: 3, three times, MR vs Arkansas [3/26/22]

**Doubles:** 2, twice, MR at Southern (2/23/22)

Triples: N/A

Home runs: 1, eight times, MR vs South Caro-

lina (4/1<sup>1</sup>/22)

**RBI:** 3, at Southern (2/23/22)

Runs scored: 3, twice, MR vs. Tarleton State

[3/6/22]

Walks: 3, twice, MR at Nicholls (2/18/22)

**Stolen bases:** 1, 11 times, MR vs SLU (3/15/22)

						G	ΔΜΕ	-RY	-GΔ	ME	STAT	IST	ICS									
DATE	OPPONENT	GS	АВ	R	Н	RBI	2B	3B	HR	ВВ	IBB	SB	CS	НВР	SAC	SF	GDP	K	PO	Α	E	AVG
2/18	AT NICHOLLS	1	2	1	1	0	0	0	0	3	0	0	0	0	0	0	0	0	0	3	1	.500
2/19	AT NICHOLLS	1	3	1	1	2	0	0	1	1	0	0	0	0	0	0	0	0	0	1	0	.400
2/20																.400						
2/21	2/21 AT NICHOLLS 1 3 3 1 0 0 0 0 1 0 1 0 1 0 0 0 4 4 0 .38															.385						
2/23	2/23 AT SOUTHERN 1 5 2 3 3 2 0 1 0 0 0 0 0 0 0 2 0 0 .4-															.444						
2/25	2/25 ATMONROE 1 4 2 2 0 0 0 0 1 0 1 0 0 0 0 0 1 0 .4:															.455						
2/27	•															.444						
3/4	TARLETON	1	5	0	0	0	0	0	0	0	0	0	0	0	0	0	0	3	0	1	0	.375
3/5	TARLETON	1	3	1	2	1	1	0	0	0	0	0	1	1	0	0	0	0	2	1	1	.400
3/6	TARLETON	1	3	3	1	0	1	0	0	2	0	0	0	0	0	0	0	0	2	0	0	.395
3/9	GONZAGA	1	5	1	2	1	0	0	0	0	0	0	0	0	0	0	0	1	1	2	1	.395
3/12	VS USF	1	4	0	0	0	0	0	0	0	0	0	0	1	0	0	0	1	3	0	0	.362
3/13	AT ASU	1	4	2	1	1	0	0	1	1	0	0	0	0	0	0	0	1	2	2	0	.353
3/15	SAINT LOUIS	1	4	1	2	1	1	0	0	0	0	1	0	0	0	0	0	1	0	2	0	.364
3/18	AT VANDY	1	3	1	1	1	0	0	1	0	0	0	0	0	0	0	0	2	1	0	0	.362
3/19	AT VANDY	1	3	0	0	0	0	0	0	0	0	0	0	1	0	0	0	2	0	2	0	.344
3/20	AT VANDY	1	4	0	0	0	0	0	0	0	0	0	0	1	0	0	0	1	2	3	0	.323
3/25	ARKANSAS	1	4	0	2	2	0	0	0	0	0	0	1	1	0	0	0	1	1	4	0	.333
3/26	ARKANSAS	1	5	1	3	2	1	0	0	0	0	0	0	0	0	0	0	2	0	1	1	.351
3/27	ARKANSAS	1	3	1	0	0	0	0	0	0	0	0	0	1	0	0	0	0	3	3	0	.338
3/29	VS ILLINOIS	1	4	2	2	0	0	0	0	0	0	0	0	1	0	0	0	1	1	4	0	.346
3/30	SIUE	1	3	1	1	0	0	0	0	1	0	0	0	0	0	0	0	2	0	0	0	.345
4/1	SCAR	1	4	1	2	1	0	0	1	0	0	0	0	0	0	0	0	0	0	3	0	.352
4/2	SCAR	1	4	1	1	0	0	0	0	1	0	0	0	0	0	0	0	1	3	3	0	.348
4/3	SCAR	1	5	1	1	0	0	0	0	0	0	0	0	0	0	0	0	4	0	2	0	.340

YEAR	AVG	GP-GS	AB	R	Н
•		ATISTIC			

YEAR	AVG	GP-GS	AB	R	Н	2B	3B	HR	RBI	TB	SLG%	ВВ	HBP	SO	GDP	OB%	SF	SH	SB	PO	Α	Е	FLD%
2021	.250	44-43	152	18	38	4	0	2	21	48	.316	25	5	37	3	.374	0	2	7	60	84	4	.973
2022	.340	25-25	97	27	33	6	0	6	18	57	.588	11	8	28	0	.448	0	0	4	28	42	4	.946
TOTAL	.285	69-68	249	45	71	10	0	8	39	105	.422	36	13	65	3	.403	0	2	11	88	126	8	.964

HITTER PROFILES



INF JR 5-10 180 R/R

HOMETOWN | ST. LOUIS, MO. PREVIOUS SCHOOL | MO. SOUTHERN

SINGLE-GAME HIGHS Hits: 1, at Southern (2/23/22)

Doubles: N/A Triples: N/A Home runs: N/A

**RBI:** 3, at Southern [2/23/22] Runs scored: 2, at Southern (2/23/22) **Walks:** 1, at Southern (2/23/22)

Stolen bases: N/A

														•								
						G	АМІ	E-B\	/-GA	ME	STAT	rist	ICS									
DATE	OPPONENT	GS	AB	R	Н	RBI	2B	3B	HR	ВВ	IBB	SB	CS	НВР	SAC	SF	GDP	K	PO	Α	Е	AVG
2/23	AT SOUTHERN	U 0	1	2	1	3	0	0	0	1	0	0	0	0	0	1	0	0	0	0	0	1.000
3/6	TARLETON	0	1	0	0	0	0	0	0	0	0	0	0	0	0	0	0	0	1	0	0	.500
3/15	SAINT LOUIS	0	1	0	0	0	0	0	0	0	0	0	0	0	0	0	0	0	1	0	0	.333

CARE	ER ST	ATISTIC	S																				
YEAR	AVG	GP-GS	AB	R	Н	2B	3B	HR	RBI	ТВ	SLG%	ВВ	HBP	S0	GDP	0B%	SF	SH	SB-ATT	PO	Α	E	FLD%
2022	.333	3-0	3	2	1	0	0	0	3	1	.333	1	0	0	0	.400	1	0	0	2	0	0	1.000
TOTAL	.333	3-0	3	2	1	0	0	0	3	1	.333	1	0	0	0	.400	1	0	0	2	0	0	1.000





OF SO 6-0 170 L/L

HOMETOWN | OVERLAND PARK, KAN. PREVIOUS SCHOOL | BLUE VALLEY WEST

SINGLE-GAME HIGHS

Hits: 4, vs. San Francisco (3/12/22) **Doubles:** 1, three times, MR at Arizona State [3/13/22]

**Triples:** 1, vs. Omaha (2/27/21) Home runs: 1, twice, MR vs. Tarleton State

[3/5/22]

**RBI:** 2, four times, MR vs. SIUE (3/30/22) Runs scored: 3, at Nicholls (2/19/22) Walks: 2, twice, MR vs. Illinois (3/29/22) Stolen bases: 3, at Nicholls (2/19/22)

GAME-BY-GAME STATISTICS																						
						G	АМІ	E-BY	/-GA	ME	STAT	IST	ICS									
DATE	OPPONENT	GS	AB	R	Н	RBI	2B	3B	HR	ВВ	IBB	SB	CS	НВР	SAC	SF	GDP	K	PO	Α	Е	AVG
2/18	at NICHOLLS	1	3	1	2	1	1	0	0	1	0	0	0	0	0	0	0	0	1	0	0	.667
2/19	at NICHOLLS	1	4	3	2	2	0	0	0	0	0	3	0	0	0	0	0	1	3	0	0	.571
2/20	at NICHOLLS	1	2	0	1	2	0	0	0	2	0	0	0	0	0	0	0	0	1	0	0	.556
2/21	at NICHOLLS	1	4	0	0	0	0	0	0	0	0	1	0	1	0	0	0	0	1	0	0	.385
2/23	at SOUTHERN	1	4	1	1	0	0	0	0	0	0	0	0	0	0	0	0	0	0	0	0	.353
2/25	at MONROE	1	4	0	1	0	0	0	0	0	0	0	0	0	0	0	0	0	1	0	0	.333
2/27	at MONROE	1	4	2	2	1	0	0	1	0	0	0	0	0	0	0	0	1	3	0	0	.360
3/4	TARLETON	1	4	0	0	0	0	0	0	0	0	0	0	0	0	0	0	1	2	0	0	.310
3/5	TARLETON	1	3	2	1	1	0	0	1	0	0	0	0	1	0	0	1	1	4	0	0	.313
3/6	TARLETON	1	4	1	1	0	0	0	0	0	0	0	0	0	0	0	0	0	2	0	1	.308
3/9	GONZAGA	1	4	0	2	1	0	0	0	0	0	1	0	0	0	0	0	0	3	1	1	.325
3/12	VS USF	1	4	0	4	2	1	0	0	0	0	0	1	0	0	0	0	0	1	0	0	.386
3/13	AT ASU	1	5	1	2	1	1	0	0	0	0	0	0	0	0	0	0	0	3	0	0	.388
3/15	SAINT LOUIS	1	2	2	1	0	0	0	0	1	0	1	0	1	0	0	0	0	2	0	0	.392
3/18	AT VANDY	1	2	0	0	0	0	0	0	1	0	0	0	0	0	0	0	1	1	0	0	.377
3/19	AT VANDY	1	3	0	0	0	0	0	0	0	0	0	0	0	0	0	0	1	2	0	0	.357
3/20	AT VANDY	1	4	1	1	1	0	0	0	0	0	0	0	0	0	0	0	2	2	0	0	.350
3/25	ARKANSAS	1	4	1	0	0	0	0	0	1	0	1	0	0	0	0	0	2	0	0	0	.328
3/26	ARKANSAS	1	4	0	0	0	0	0	0	0	0	0	0	1	0	0	0	2	4	0	0	.309
3/27	ARKANSAS	1	3	0	0	0	0	0	0	1	0	0	0	0	0	0	0	2	3	0	0	.296
3/29	vs ILLINOIS	1	2	1	0	0	0	0	0	2	0	1	0	0	0	0	0	0	0	0	0	.288
3/30	SIUE	1	2	1	1	2	0	0	0	1	0	1	0	0	0	1	0	1	1	0	0	.293
4/1	SCAR	1	3	0	0	0	0	0	0	0	0	0	0	0	0	0	0	0	1	0	0	.282
4/2	SCAR	1	3	1	0	0	0	0	0	1	0	0	0	0	0	0	0	2	1	0	0	.272
	·																					

YFAR	ΔVG	GP-GS	
CARE	ER STA	ATISTIC	S
• · · · · · · · · · · · · · · · · · · ·			

YEAR	AVG	GP-GS	AB	R	Н	2B	3B	HR	RBI	ТВ	SLG%	ВВ	HBP	SO	GDP	OB%	SF	SH	SB	PO	Α	Ε	FLD%
2021	.205	25-11	39	9	8	1	1	0	2	11	.282	4	4	10	0	.340	0	0	3	32	0	0	1.000
2022	.272	24-24	81	18	22	3	0	2	14	31	.383	11	4	17	1	.381	1	0	9	42	1	2	.956
TOTAL	.250	49-35	120	27	30	4	1	2	16	42	.350	15	8	27	1	.368	1	0	12	74	1	2	.974

HITTER PROFILES



POS YR HT WT B/T
UT JR 6-1 185 R/R

HOMETOWN | <mark>SPRINGFIELD, MO.</mark> PREVIOUS SCHOOL | **GLENDALE HS** 

SINGLE-GAME HIGHS

**Hits:** 3, twice, MR at Vanderbilt (3/20/22) **Doubles:** 1, three times, MR vs. San Francisco (3/14/22)

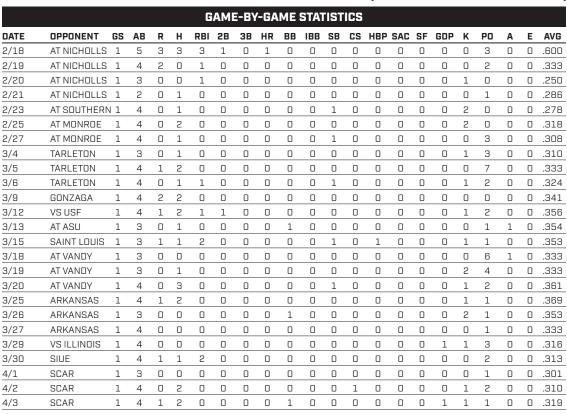
Triples: N/A

Home runs: 1, at Nicholls (2/18/22)
RBI: 3, at Nicholls (2/18/22)
Runs scored: 3, at Nicholls (2/18/22)
Walks: 1, 8 times, MR vs South Carolina

[4/2/22]

Stolen bases: 1, eight times, MR at Vanderbilt

(3/20/22)



CARE	ER ST	ATISTIC	S																				
YEAR	AVG	GP-GS	AB	R	Н	2B	3B	HR	RBI	ТВ	SLG%	ВВ	HBP	SO	GDP	OB%	SF	SH	SB-ATT	PO	Α	Ε	FLD%
2020	.000	1-0	1	0	0	0	0	0	0	0	.000	0	0	0	0	.000	0	0	0-0	0	1	1	.500
2021	.244	31-17	45	13	11	1	0	0	5	12	.267	12	2	19	1	.424	0	1	4-6	43	1	0	1.000
2022	.319	25-25	91	13	29	2	0	1	11	34	.374	3	1	18	2	.347	0	0	5	49	2	0	1.000
TOTAL	.292	60-42	137	26	40	3	0	1	16	46	.336	15	3	37	3	.374	0	1	9	92	4	1	.990





INF SO 6-1 205 R/R

HOMETOWN | LINCOLN, MO. PREVIOUS SCHOOL | LINCOLN HS

SINGLE-GAME HIGHS

**Hits:** 1, vs Saint Louis (3/15/22)

Doubles: N/A Triples: N/A

**Home runs:** 1, vs Saint Louis (3/15/22) **RBI:** 3, vs Saint Louis (3/15/22) Runs scored: 1, vs Saint Louis (3/15/22)

**Walks:** 1, at Southern (2/23/22)

Stolen bases: N/A

						G	AME	E-BY	'-GA	ME	STAT	rist	ICS									
DATE	OPPONENT	GS	АВ	R	Н	RBI	2B	3B	HR	ВВ	IBB	SB	CS	НВР	SAC	SF	GDP	K	PO	Α	Е	AVG
2/18	AT NICHOLLS	0	1	0	0	0	0	0	0	0	0	0	0	0	0	0	0	0	0	0	0	.000
2/21	AT NICHOLLS	1	2	0	0	0	0	0	0	0	0	0	0	0	0	0	0	1	0	0	0	.000
2/23	AT SOUTHERN	0	1	0	0	0	0	0	0	1	0	0	0	0	0	0	0	0	0	0	0	.000
3/6	TARLETON	0	1	0	0	0	0	0	0	0	0	0	0	0	0	0	0	1	0	0	0	.000
3/15	SAINT LOUIS	0	1	1	1	3	0	0	1	0	0	0	0	0	0	0	0	0	0	0	0	.167
3/29	VS ILLINOIS	0	2	0	0	0	0	0	0	0	0	0	0	0	0	0	0	0	0	0	0	.125

CARE	ER ST	ATISTIC	S																				
YEAR	AVG	GP-GS	AB	R	Н	2B	3B	HR	RBI	ТВ	SLG%	ВВ	HBP	S0	GDP	0B%	SF	SH	SB-ATT	PO	Α	E	FLD%
2022	.125	6-1	8	1	1	0	0	1	3	4	.500	1	0	2	0	.222	0	0	0	1	0	0	1.000
TOTAL	.125	6-1	8	1	1	0	0	1	3	4	.500	1	0	2	0	.222	0	0	0	1	0	0	1.000

HITTER PROFILES



INF R-JR 6-2 200 L/R

HOMETOWN | ST. LOUIS, MO. PREVIOUS SCHOOL | VIANNEY HS

SINGLE-GAME HIGHS

Hits: 3, vs. Northwestern (3/10/19) Doubles: 1, 12 times, MR vs Illinois (3/29/22)

**Triples:** 1, vs. Omaha (2/26/21)

**Home runs:** 2, twice, MR vs SIUE (3/29/22)

**RBI:** 4, three times, MR vs South Carolina [4/3/22]

Runs scored: 4, twice, MR vs South Carolina 4/3/22]

**Walks:** 4, vs. Rhode Island (2/23/19) Stolen bases: 1, 5x, MR vs. Tarleton State [3/5/22]

GAME-BY-GAME STATISTICS  DATE OPPONENT GS AB R H RBI 2B 3B HR BB IBB SB CS HBP SAC SF GDP K PO A E AVE																						
DATE	OPPONENT	GS	AB	R	Н	RBI	2B	3B	HR	ВВ	IBB	SB	CS	НВР	SAC	SF	GDP	K	PO	Α	Е	AVG
2/18	AT NICHOLLS	1	3	1	1	1	0	0	1	1	0	0	0	1	0	0	0	1	1	2	0	.333
2/19	AT NICHOLLS	1	5	0	1	0	0	0	0	0	0	1	0	0	0	0	0	2	1	1	0	.250
2/20	AT NICHOLLS	1	5	1	1	0	0	0	0	0	0	0	0	0	0	0	1	0	2	0	0	.231
2/21	AT NICHOLLS	1	4	0	2	3	1	0	0	0	0	0	0	1	0	0	0	0	1	2	0	.294
2/23	AT SOUTHERN	11	3	4	1	0	0	0	0	2	0	0	0	1	0	0	0	2	2	1	0	.300
2/25	AT MONROE	1	2	1	0	0	0	0	0	2	0	1	0	1	0	0	0	1	0	0	0	.273
2/27	AT MONROE	1	5	0	1	0	1	0	0	0	0	0	0	0	0	0	0	0	1	0	0	.259
3/4	TARLETON	1	5	2	2	0	0	0	0	0	0	1	0	0	0	0	0	0	0	3	1	.281
3/5	TARLETON	1	2	1	0	1	0	0	0	1	0	1	0	1	0	0	0	0	1	4	0	.265
3/6	TARLETON	1	2	2	1	2	0	0	0	2	0	0	0	0	0	1	0	1	0	1	0	.278
3/9	GONZAGA	1	4	0	0	0	0	0	0	1	0	0	0	0	0	0	0	2	0	2	0	.250
3/12	VS USF	1	4	1	1	0	0	0	0	0	0	0	0	0	0	0	0	1	0	1	0	.250
3/13	AT ASU	1	3	0	0	0	0	0	0	2	0	0	0	0	0	0	0	1	1	2	0	.234
3/15	SAINT LOUIS	1	3	1	2	1	0	0	0	0	0	0	0	0	0	1	0	0	0	0	0	.260
3/18	AT VANDY	1	3	1	1	1	0	0	1	0	0	0	0	0	0	0	0	1	0	1	0	.264
3/19	AT VANDY	1	4	0	0	0	0	0	0	0	0	0	0	0	0	0	0	2	0	1	0	.246
3/20	AT VANDY	1	4	1	0	0	0	0	0	1	0	0	0	0	0	0	0	2	1	0	0	.230
3/25	ARKANSAS	1	5	0	0	0	0	0	0	0	0	0	0	0	0	0	0	3	0	1	0	.212
3/27	ARKANSAS	1	4	1	1	2	0	0	1	0	0	0	0	0	0	0	0	3	8	1	1	.214
3/29	VS ILLINOIS	1	4	3	2	1	1	0	0	1	0	0	0	0	0	0	0	0	1	5	0	.230
3/30	SIUE	1	2	1	0	1	0	0	0	2	0	0	0	0	0	1	0	0	2	4	0	.224
4/1	SCAR	1	3	0	0	0	0	0	0	0	0	0	0	1	0	0	0	2	1	4	0	.215
4/2	SCAR	1	4	1	1	1	0	0	1	0	0	0	0	0	1	0	0	0	1	3	0	.217
4/3	SCAR	1	4	4	2	4	0	0	2	1	0	0	0	0	0	0	0	0	1	5	0	.230

CAREER STATISTICS
-------------------

YEAR	AVG	GP-GS	AB	R	Н	2B	3B	HR	RBI	TB	SLG%	ВВ	HBP	SO	GDP	OB%	SF	SH	SB-ATT	PO	Α	E	FLD%
2019	.250	15-14	44	16	11	3	0	2	8	20	.455	16	1	17	1	.459	0	0	0-0	2	5	0	1.000
2020	.200	15-10	40	4	8	2	0	1	7	13	.325	6	3	21	0	.340	1	0	1-1	8	20	3	.903
2021	.224	44-38	134	25	30	4	1	8	29	60	.448	17	3	60	0	.321	2	1	2-2	28	68	6	.941
2022	.230	24-24	87	26	20	3	0	6	18	41	.471	16	6	24	1	.375	3	1	4	25	44	2	.972
TOTAL	.226	99-87	305	71	69	12	1	17	62	134	.439	55	13	122	2	.361	6	2	7	63	137	11	.948





INF FR 6-3 170 R/R HOMETOWN | CAROLINA, PUERTO RICO PREVIOUS SCHOOL | MONTVERDE (FL)

SINGLE-GAME HIGHS Hits: 2, vs Arkansas (3/26/22) Doubles: 1, at Southern (2/23/22)

Triples: N/A Home runs: N/A

**RBI:** 2, vs Arkansas [3/26/22]

Runs scored: 1, five times, MR vs South Caro-

lina (4/2/22)

Walks: 1, twice, MR vs SIUE (3/30/22) Stolen bases: 1, at Southern (2/23/22)

						G	AMI	E-B\	/-GA	ME	STAT	rist	ICS									
DATE	OPPONENT	GS	AB	R	Н	RBI	2B	3B	HR	ВВ	IBB	SB	CS	НВР	SAC	SF	GDP	K	PO	Α	Е	AVG
2/18	AT NICHOLLS	0	2	0	0	0	0	0	0	0	0	0	0	0	0	0	0	0	1	2	0	.000
2/23	AT SOUTHERN	10	2	1	1	0	1	0	0	0	0	1	0	0	0	0	0	0	1	0	0	.250
3/5	TARLETON	0	1	0	0	0	0	0	0	0	0	0	0	0	0	0	0	0	0	0	0	.200
3/6	TARLETON	0	0	0	0	0	0	0	0	0	0	0	0	0	0	0	0	0	1	0	0	.000
3/15	SAINT LOUIS	0	0	1	0	0	0	0	0	1	0	0	0	0	0	0	0	0	1	0	0	.200
3/18	AT VANDY	0	1	0	0	0	0	0	0	0	0	0	0	0	0	0	0	1	0	0	0	.167
3/26	ARKANSAS	1	4	1	2	2	0	0	0	0	0	0	0	0	0	0	0	0	0	4	1	.300
3/27	ARKANSAS	1	3	0	0	0	0	0	0	0	0	0	0	0	0	0	0	1	1	3	1	.231
3/30	SIUE	0	0	1	0	0	0	0	0	1	0	0	0	0	0	0	0	0	0	1	0	.231
4/2	SCAR	0	0	1	0	0	0	0	0	0	0	0	0	0	0	0	0	0	0	0	0	.231

•			
CARE	ER ST	ATISTIC	S
VFΔR	ΔVG	GP-GS	-

YEAR	AVG	GP-GS	AB	R	Н	2B	3B	HR	RBI	ТВ	SLG%	ВВ	НВР	SO	GDP	OB%	SF	SH	SB-ATT	PO	Α	Е	FLD%
2022	.231	10-2	13	5	3	1	0	0	2	4	.308	2	0	2	0	.333	0	0	1	5	10	2	.882
TOTAL	.231	10-2	13	5	3	1	0	0	2	4	.308	2	0	2	0	.333	0	0	1	5	10	2	.882





INF SO 6-2 240 R/R

HOMETOWN | WILLARD, MO. PREVIOUS SCHOOL | WILLARD HS

SINGLE-GAME HIGHS

Hits: 2, twice, MR at Southern (2/23/22) Doubles: 1, 4 times, MR at Southern (2/23/22)

Triples: N/A Home runs: N/A

RBI: 3, twice, MR at Southern (2/23/22) Runs scored: 1, three times, MR vs. Tarleton

State (3/6/22)

Walks: 2, at Illinois State (3/13/21)

Stolen bases: N/A

														• · · · · · ·								
						G	АМІ	E-BY	-GA	ME	STAT	IST	ICS									
DATE	OPPONENT	GS	AB	R	Н	RBI	2B	3B	HR	ВВ	IBB	SB	CS	НВР	SAC	SF	GDP	K	PO	Α	Е	AVG
2/23	AT SOUTHERN	N 1	3	0	2	3	1	0	0	0	0	0	0	0	0	0	0	0	0	0	0	.667
2/25	AT MONROE	1	2	0	0	0	0	0	0	0	0	0	0	0	0	0	0	0	2	1	0	.400
3/6	TARLETON	1	2	1	1	0	0	0	0	1	0	0	0	1	0	0	0	0	0	0	0	.286
3/9	GONZAGA	1	1	0	0	0	0	0	0	1	0	0	0	0	0	0	0	0	0	0	0	.375
3/15	SAINT LOUIS	0	0	0	0	0	0	0	0	1	0	0	0	0	0	0	0	0	0	0	0	.375
3/18	AT VANDY	0	1	0	0	0	0	0	0	0	0	0	0	0	0	0	0	1	0	0	0	.333
3/20	AT VANDY	1	2	0	0	0	0	0	0	0	0	0	0	0	0	0	0	0	0	0	0	.273

CARE	ER ST	ATISTIC	S																				
YEAR	AVG	GP-GS	AB	R	Н	2B	3B	HR	RBI	ТВ	SLG%	ВВ	HBP	SO	GDP	OB%	SF	SH	SB-ATT	PO	Α	Ε	FLD%
2021	.171	16-10	41	4	7	3	0	0	4	10	.244	6	0	18	0	.277	0	0	1-1	1	0	0	1.000
2022	.273	7-5	11	1	3	1	0	0	3	4	.364	3	1	1	0	.467	0	0	0	2	1	0	1.000
TOTAL	.192	23-15	52	5	10	4	0	0	7	14	.269	9	1	19	0	.323	0	0	1	3	1	0	1.000





OF FR 5-11 190 L/L HOMETOWN | LEE'S SUMMIT, MO. PREVIOUS SCHOOL | BLUE SPRINGS SOUTH

SINGLE-GAME HIGHS

Hits: N/A Doubles: N/A Triples: N/A Home runs: N/A RBI: N/A

Runs scored: 1, three times, MR vs Saint Louis

(3/15/22)

Walks: 1, twice, MR at Southern (2/23/22)

Stolen bases: N/A

						G	АМІ	E-BY	/-GA	ME	STAT	IST	ics									
DATE	OPPONENT	GS	AB	R	Н	RBI	2B	3B	HR	ВВ	IBB	SB	CS	НВР	SAC	SF	GDP	K	PO	Α	Е	AVG
2/18	at NICHOLLS	0	1	0	0	0	0	0	0	0	0	0	0	0	0	0	0	0	1	0	0	.000
2/19	at NICHOLLS	0	0	1	0	0	0	0	0	0	0	0	0	0	0	0	0	0	0	0	0	.000
2/20	at NICHOLLS	0	1	1	0	0	0	0	0	1	0	0	0	0	0	0	0	1	0	0	0	.000
2/21	at NICHOLLS	0	1	0	0	0	0	0	0	0	0	0	0	0	0	0	0	0	1	0	0	.000
2/23	at SOUTHERN	0	0	0	0	0	0	0	0	1	0	0	0	0	0	0	0	0	0	0	0	.000
3/4	TARLETON	0	1	0	0	0	0	0	0	0	0	0	0	0	0	0	0	1	1	0	0	.000
3/6	TARLETON	0	1	0	0	0	0	0	0	0	0	0	0	0	0	0	0	1	0	0	0	.000
3/15	SAINT LOUIS	0	1	1	0	0	0	0	0	0	0	0	0	0	0	0	0	0	0	0	0	.000

CARE	ER ST	ATISTIC	S																				
YEAR	AVG	GP-GS	AB	R	Н	2B	3B	HR	RBI	ТВ	SLG%	ВВ	HBP	SO	GDP	0B%	SF	SH	SB-ATT	PO	Α	E	FLD%
2022	.000	8-0	6	3	0	0	0	0	0	0	.000	2	0	3	0	.250	0	0	0	3	0	0	1.000
TOTAL	.000	8-0	6	3	П					П	.000	2		3		.250			П	3		0	1.000

HITTER PROFILES



C FR 6-0 185 R/R

HOMETOWN | ST. LOUIS, MO. PREVIOUS SCHOOL | LINDBERGH HS

SINGLE-GAME HIGHS

Hits: 1, twice, MR at Southern (2/23/22)

Doubles: N/A Triples: N/A

Home runs: 1, at Southern (2/23/22) **RBI:** 4, at Southern [2/23/22]

Runs scored: 1, at Southern (2/23/22)

Walks: N/A Stolen bases: N/A

														•								
						G	АМІ	E-B\	/-GA	ME	STAT	rist	ics									
DATE	OPPONENT	GS	AB	R	Н	RBI	2B	3B	HR	ВВ	IBB	SB	CS	НВР	SAC	SF	GDP	K	PO	Α	Е	AVG
2/19	AT NICHOLLS	0	1	0	1	0	0	0	0	0	0	0	0	0	0	0	0	0	1	0	0	1.000
2/23	AT SOUTHERN	0	1	1	1	4	0	0	1	0	0	0	0	0	0	0	0	0	0	0	0	1.000
3/6	TARLETON	0	1	0	0	0	0	0	0	0	0	0	0	0	0	0	0	1	1	0	0	.667

CAREER STATISTICS
-------------------

YEAR	AVG	GP-GS	AB	R	Н	2B	3B	HR	RBI	ТВ	SLG%	ВВ	НВР	SO	GDP	OB%	SF	SH	SB-ATT	PO	Α	Е	FLD%
2022	.667	3-0	3	1	2	0	0	1	4	5	1.667	0	0	1	0	.667	0	0	0	2	0	0	1.000
TOTAL	.667	3-0	3	1	2	0	0	1	4	5	1.667	0	0	1	0	.667	0	0	0	2	0	0	1.000





INF SO 5-10 188 R/R

HOMETOWN | JEFFERSON CITY, MO. PREVIOUS SCHOOL | HELIAS HS

SINGLE-GAME HIGHS

Hits: 2, four times, MR vs South Carolina [4/3/22]

**Doubles:** 1, three times, MR vs South Carolina [4/3/22]

Triples: N/A

Home runs: 1, three times, MR at Nicholls [2/18/21]

**RBI:** 2, at Nicholls (2/18/22)

Runs scored: 3, at Nicholls (2/19/22) **Walks:** 2, at Nicholls (2/21/22)

**Stolen bases:** 1, three times, MR at Monroe

[2/27/22]

						G	AMI	E-BY	/-GA	ME	STAT	IST	ics									
DATE	OPPONENT	GS	AB	R	Н	RBI	2B	3B	HR	ВВ	IBB	SB	CS	НВР	SAC	SF	GDP	K	PO	Α	Е	AVG
2/18	AT NICHOLLS	1	3	2	2	2	1	0	1	0	0	0	0	0	0	0	0	0	1	0	0	.667
2/19	AT NICHOLLS	1	3	3	2	1	0	0	0	1	0	1	0	0	0	0	0	0	2	2	1	.667
2/20	AT NICHOLLS	1	1	1	0	1	0	0	0	0	0	1	0	3	1	0	0	1	2	5	1	.571
2/21	AT NICHOLLS	1	3	2	1	0	0	0	0	2	0	0	0	0	0	0	1	0	0	0	0	.500
2/23	AT SOUTHERN	11	3	0	0	0	0	0	0	0	0	0	0	0	0	0	0	1	0	0	0	.385
2/25	AT MONROE	1	4	1	1	0	0	0	0	1	0	0	0	0	0	0	0	2	2	1	0	.353
2/27	AT MONROE	1	1	1	0	1	0	0	0	0	0	1	0	3	0	1	0	0	0	0	0	.333
3/4	TARLETON	1	3	2	0	0	0	0	0	0	0	0	0	2	0	0	0	1	0	1	0	.286
3/5	TARLETON	1	3	1	1	1	0	0	0	0	0	0	0	0	0	1	0	2	1	1	0	.292
3/9	GONZAGA	1	5	0	1	0	0	0	0	0	0	0	0	0	0	0	0	0	2	3	0	.276
3/12	VS USF	1	4	0	0	0	0	0	0	0	0	0	0	0	0	0	0	3	3	0	0	.242
3/15	SAINT LOUIS	0	1	0	0	0	0	0	0	0	0	0	0	0	0	0	0	0	0	0	0	.235
3/18	AT VANDY	0	1	0	0	0	0	0	0	0	0	0	0	0	0	0	0	0	0	0	0	.229
3/19	AT VANDY	1	3	0	0	0	0	0	0	0	0	0	0	1	0	0	0	2	3	1	2	.211
3/20	AT VANDY	1	2	0	0	0	0	0	0	0	0	0	0	0	0	0	0	1	0	0	0	.200
4/3	SCAR	1	3	2	2	0	1	0	0	1	0	0	0	0	1	0	0	0	.233			

CARE	ER ST	ATISTIC	S																				
YEAR	AVG	GP-GS	AB	R	Н	2B	3B	HR	RBI	ТВ	SLG%	ВВ	HBP	SO	GDP	0B%	SF	SH	SB-ATT	PO	Α	Ε	FLD%
2021	.188	21-9	32	7	6	1	0	2	2	13	.406	7	1	15	0	.350	0	2	0-0	13	18	1	.969
2022	.233	16-14	43	15	10	2	0	1	6	15	.349	5	9	13	1	.407	2	2	3	15	15	2	.938
TOTAL	.213	37-23	75	22	16	3	0	3	8	28	.373	12	10	28	1	.384	2	4	3	28	33	3	.953

HITTER PROFILES



INF FR 6-4 180 R/R HOMETOWN | RIO GRANDE, P.R.

PREVIOUS SCHOOL | TXNL ACADEMY

SINGLE-GAME HIGHS

Hits: 1, three times, MR vs. Tarleton State

[3/5/22]

Doubles: 1, at Southern (2/23/22)

Triples: N/A Home runs: N/A

RBI: 1, twice, MR at Southern (2/23/22) Runs scored: 2, at Southern (2/23/22) Walks: 1, three times, MR at Vanderbilt [3/18/22]

Stolen bases: N/A

						G	AMI	E-BY	/-GA	ME	STAT	IST	ICS									
DATE	OPPONENT	GS	AB	R	Н	RBI	2B	3B	HR	ВВ	IBB	SB	CS	НВР	SAC	SF	GDP	K	PO	Α	Е	AVG
2/18	AT NICHOLLS	0	2	0	1	1	0	0	0	0	0	0	0	0	0	0	0	0	0	0	0	.500
2/23	AT SOUTHERN	10	1	2	1	1	1	0	0	1	0	0	0	0	0	0	0	0	1	0	0	.667
2/25	AT MONROE	1	5	0	0	0	0	0	0	0	0	0	0	0	0	0	0	2	0	0	0	.250
3/5	TARLETON	0	1	0	1	0	0	0	0	0	0	0	0	0	0	0	0	0	0	0	0	.333
3/15	SAINT LOUIS	0	0	1	0	0	0	0	0	1	0	0	0	0	0	0	0	0	0	0	0	.333
3/18	AT VANDY	0	0	0	0	0	0	0	0	1	0	0	0	0	0	0	0	0	0	.333		
3/19	AT VANDY	1	3	0	0	0	0	0	0	0	0	0	0	0	0	0	0	0	0	.250		

•			
CARE	ER ST	ATISTIC	S
VFΔR	ΔVG	GP-GS	-

YEAR	AVG	GP-GS	AB	R	Н	2B	3B	HR	RBI	ТВ	SLG%	ВВ	HBP	SO	GDP	<b>OB</b> %	SF	SH	SB-ATT	PO	Α	Е	FLD%
2022	.250	7-2	12	3	3	1	0	0	2	4	.333	3	0	2	0	.400	0	0	0	1	0	0	1.000
TOTAL	.250	7-2	12	3	3	1	0	0	2	4	.333	3	0	2	0	.400	0	0	0	1	0	0	1.000





INF JR 6-3 230 R/R

HOMETOWN | KIRKLAND, WASH.

SINGLE-GAME HIGHS

Hits: 4, three times, MR vs Illinois (3/29/22) **Doubles:** 2, twice, MR at Southern (2/23/22)

Triples: N/A

Home runs: 1, 7 times, MR vs Illinois (3/29/22)

**RBI:** 4, vs Illinois (3/29/22)

Runs scored: 3, twice, MR at Nicholls

(2/20/22)


**Walks:** 3, at Monroe (2/27/22)

Stolen bases: 2, vs. Dallas Baptist (3/4/21)

						G	AMI	E-BY	/-GA	ME	STAT	rist	ICS									
DATE	OPPONENT	GS	AB	R	Н	RBI	2B	3B	HR	ВВ	IBB	SB	CS	НВР	SAC	SF	GDP	K	PO	Α	Е	AVG
2/18	AT NICHOLLS	1	4	0	1	1	0	0	0	1	0	0	0	0	0	0	0	0	8	0	0	.250
2/19	AT NICHOLLS	1	3	1	1	0	0	0	0	1	0	0	0	0	0	0	0	0	4	0	0	.286
2/20	AT NICHOLLS	1	5	3	4	0	1	0	0	0	0	0	0	0	0	0	0	0	10	0	0	.500
2/21	AT NICHOLLS	1	4	1	1	2	0	0	0	0	0	0	0	0	0	1	0	1	11	1	0	.438
2/23	AT SOUTHERN	۱1	2	1	2	1	2	0	0	0	0	0	0	1	0	1	0	0	3	0	0	.500
2/27	AT MONROE	1	2	0	0	0	0	0	0	3	0	0	0	0	0	0	0	0	3	0	0	.450
3/4	TARLETON	1	3	1	1	1	1	0	0	1	0	0	0	0	0	0	0	0	8	1	2	.435
3/5	TARLETON	1	3	2	1	2	1	0	0	1	0	0	0	0	0	0	0	1	4	0	1	.423
3/6	TARLETON	1	2	1	1	3	0	0	0	0	0	0	0	1	0	2	0	0	6	0	0	.429
3/9	GONZAGA	1	5	1	3	1	0	0	0	0	0	1	0	0	0	0	0	1	8	1	0	.455
3/12	VS USF	1	4	1	2	1	0	0	0	0	0	1	0	0	0	0	0	1	4	1	0	.459
3/13	AT ASU	1	5	0	1	1	1	0	0	0	0	0	0	0	0	0	1	1	10	3	0	.429
3/15	SAINT LOUIS	1	3	1	0	1	0	0	0	0	0	0	0	1	0	0	0	0	5	0	0	.400
3/18	AT VANDY	1	3	0	0	0	0	0	0	0	0	0	0	0	0	0	0	2	3	0	0	.375
3/19	AT VANDY	1	3	0	0	0	0	0	0	1	0	0	0	0	0	0	0	2	8	0	0	.353
3/20	AT VANDY	1	4	2	2	0	1	0	0	1	0	1	0	0	0	0	0	2	6	0	0	.364
3/25	ARKANSAS	1	5	1	3	1	0	0	0	0	0	0	0	0	0	0	0	2	10	0	0	.383
3/26	ARKANSAS	1	3	2	0	0	0	0	0	2	0	0	0	0	0	0	0	0	8	0	0	.365
3/27	ARKANSAS	1	2	0	0	0	0	0	0	0	0	0	0	2	0	0	0	0	0	0	0	.354
3/29	VS ILLINOIS	1	4	2	4	4	0	0	1	0	0	0	0	1	0	0	0	0	10	0	0	.391
3/30	SIUE	1	3	1	0	0	0	0	0	2	1	0	0	0	0	0	0	0	10	1	0	.375
4/1	SCAR	1	4	0	3	0	1	0	0	0	0	0	0	0	0	0	0	0	12	2	0	.395
4/2	SCAR	1	3	1	1	0	0	0	0	0	0	0	0	1	0	0	0	0	13	0	0	.392
4/3	SCAR	1	3	1	0	1	0	0	0	0	0	0	0	2	0	0	1	1	11	0	0	.378

CARE	ER ST	ATISTIC	S																				
YEAR	AVG	GP-GS	AB	R	Н	2B	3B	HR	RBI	ТВ	SLG%	ВВ	HBP	SO	GDP	OB%	SF	SH	SB-ATT	PO	Α	Ε	FLD%
2021	.278	47-42	158	30	44	9	0	5	30	68	.430	23	2	44	0	.373	2	0	4-4	317	24	5	.986
2022	.378	24-24	82	23	31	8	0	1	20	42	.512	13	9	14	2	.491	4	0	3	174	10	3	.984
TOTAL	.313	71-66	240	53	75	17	0	6	50	110	.458	36	11	58	2	.416	6	0	7	491	34	8	.985





OF FR 6-2 215 L/R

HOMETOWN | BAYSIDE, N.Y.. PREVIOUS SCHOOL | SALISBURY

SINGLE-GAME HIGHS

Hits: 3, vs Arkansas (3/25/22)

**Doubles:** 1, three times, MR at Arizona State [3/13/22]

Triples: 1, at Nicholls (2/21/21

**Home runs:** 1, twice, MR at Arizona State

[3/13/22]

**RBI:** 3, at Southern (2/23/22)

Runs scored: 2, three times, MR at Arizona

State (3/13/22)

**Walks:** 3, vs SIUE (3/30/22)

**Stolen bases:** 1, three times, MR vs Arkansas

[3/25/22]

						G	AMI	E-BY	-GA	ME	STAT	IST	ICS									
DATE	OPPONENT	GS	АВ	R	Н	RBI	2B	3B	HR	ВВ	IBB	SB	CS	НВР	SAC	SF	GDP	K	PO	Α	Е	AVG
2/18	AT NICHOLLS	1	4	1	1	1	0	0	0	0	0	0	0	0	0	0	0	0	1	0	0	.250
2/19	AT NICHOLLS	1	4	2	2	2	1	0	0	0	0	1	0	0	0	0	0	1	2	0	0	.375
2/20	AT NICHOLLS	1	4	1	0	2	0	0	0	0	0	0	0	0	0	1	0	1	0	0	0	.250
2/21	AT NICHOLLS	0	3	0	2	1	0	1	0	0	0	0	0	0	0	0	0	0	2	1	0	.333
2/23	AT SOUTHERN	1	4	2	1	3	0	0	1	1	0	0	0	0	0	0	0	2	1	0	0	.316
2/25	AT MONROE	1	5	0	0	0	0	0	0	0	0	0	0	0	0	0	0	5	1	0	0	.250
2/27	AT MONROE	1	4	0	0	0	0	0	0	0	0	0	0	0	0	0	0	1	6	0	0	.214
3/4	TARLETON	1	2	0	1	1	1	0	0	2	0	0	0	0	0	0	0	1	0	0	0	.233
3/5	TARLETON	1	3	0	1	1	0	0	0	0	0	0	0	0	0	0	0	1	3	0	0	.242
3/9	GONZAGA	0	2	0	0	0	0	0	0	0	0	0	0	0	0	0	0	1	5	0	0	.229
3/12	VS USF	1	3	1	0	0	0	0	0	1	0	0	0	0	0	0	0	0	1	0	0	.211
3/13	AT ASU	1	3	2	2	1	1	0	1	1	0	0	0	0	0	0	0	0	0	0	0	.244
3/15	SAINT LOUIS	1	2	0	1	0	0	0	0	0	0	0	1	0	0	0	0	0	1	0	0	.256
3/18	AT VANDY	1	3	0	0	0	0	0	0	0	0	0	0	0	0	0	0	2	4	0	0	.239
3/20	AT VANDY	0	3	0	1	0	0	0	0	0	0	1	0	0	0	0	0	1	0	0	0	.245
3/25	ARKANSAS	1	5	1	3	1	0	0	0	0	0	1	0	0	0	0	0	2	2	0	1	.278
3/26	ARKANSAS	1	4	0	1	2	0	0	0	1	0	0	0	0	0	0	0	1	0	0	0	.276
3/27	ARKANSAS	1	4	1	1	1	0	0	0	0	0	0	0	0	0	0	0	2	3	0	0	.274
3/29	VS ILLINOIS	1	5	1	1	1	0	0	0	0	0	0	0	0	0	0	0	1	2	0	0	.269
3/30	SIUE	1	2	1	0	2	0	0	0	3	0	0	0	0	0	0	0	0	1	0	0	.261
4/1	SCAR	1	4	0	0	0	0	0	0	0	0	0	0	0	0	0	0	1	2	0	0	.247
4/2	SCAR	1	4	0	1	0	0	0	0	0	0	0	0	0	0	0	0	1	1	0	0	.247
4/3	SCAR	1	5	0	0	0	0	0	0	0	0	0	0	0	0	0	0	3	1	0	0	.232

# CAREER STATISTICS

YEAR	AVG	GP-GS	AB	R	Н	2B	3B	HR	RBI	ТВ	SLG%	ВВ	НВР	SO	GDP	OB%	SF	SH	SB-ATT	PO	Α	E	FLD%
2022	.232	23-20	82	13	19	3	1	2	19	30	.366	9	0	27	0	.304	1	0	3	38	1	1	.975
TOTAL	.232	23-20	82	13	19	3	1	2	19	30	.366	9	0	27	0	.304	1	0	3	38	1	1	.975

HITTER PROFILES



INF GR 6-2 230 L/R

HOMETOWN | EXCELSIOR, MINN. PREVIOUS SCHOOL | COASTAL CAR.

SINGLE-GAME HIGHS

Hits: 3, twice, MR vs. South Carolina (4/3/22) **Doubles:** 1, at Nicholls (2/19/22)

Triples: N/A

Home runs: 1, three times, MR vs. South Carolina (4/2/22)

RBI: 3, four times, MR vs. South Carolina [4/3/22]

Runs scored: 2, four times, MR vs SIUE (3/30/22)

Walks: 2, 7 times, MR vs SIUE (3/30/22)


**Stolen bases:** 1, twice, MR vs SIUE (3/30/22)

						G.	AME	E-BY	-GA	ME	STAT	rist	ICS									
DATE	OPPONENT	GS	AB	R	Н	RBI	2B	3B	HR	ВВ	IBB	SB	CS	НВР	SAC	SF	GDP	K	PO	Α	Е	AVG
2/18	AT NICHOLLS	1	2	2	1	0	1	0	0	1	0	0	0	0	0	0	0	1	0	0	0	.500
2/19	AT NICHOLLS	1	4	0	1	0	0	0	0	0	0	0	0	0	0	0	0	3	0	0	0	.333
2/20	AT NICHOLLS	1	3	1	1	0	0	0	0	2	0	0	0	0	0	0	0	0	0	0	0	.333
2/21	AT NICHOLLS	0	1	0	0	0	0	0	0	0	0	0	0	0	0	0	0	0	0	0	0	.300
2/23	AT SOUTHERN	0	0	0	0	0	0	0	0	1	0	0	0	0	0	0	0	0	0	0	0	.300
2/25	AT MONROE	0	2	0	1	0	0	0	0	1	0	1	0	0	0	0	0	0	0	0	0	.333
2/27	AT MONROE	1	4	0	0	0	0	0	0	0	0	0	0	1	0	0	0	1	0	0	0	.250
3/5	TARLETON	0	1	0	0	0	0	0	0	0	0	0	0	0	0	0	0	0	0	0	0	.235
3/12	VS USF	0	1	0	0	0	0	0	0	0	0	0	0	0	0	0	0	0	0	0	0	.235
3/13	AT ASU	1	4	0	0	0	0	0	0	0	0	0	0	0	0	0	0	2	0	0	0	.190
3/15	SAINT LOUIS	1	3	1	2	3	0	0	0	1	0	0	0	0	0	0	0	0	0	0	0	.250
3/18	AT VANDY	1	3	0	1	0	0	0	0	0	0	0	0	0	0	0	0	1	0	0	0	.259
3/27	ARKANSAS	0	1	0	0	0	0	0	0	0	0	0	0	0	0	0	0	0	1	0	0	.250
3/29	VS ILLINOIS	1	2	1	1	2	0	0	1	1	0	0	0	0	0	0	0	0	0	0	0	.267
3/30	SIUE	1	1	2	0	1	0	0	0	2	0	1	0	0	1	1	0	0	0	0	0	.258
4/2	SCAR	1	4	1	3	3	0	0	1	0	0	0	0	0	0	0	0	0	0	0	0	.314
4/3	SCAR	1	4	1	3	3	0	0	0	1	0	0	0	0	0	0	0	0	0	0	0	.359

## CAREER STATISTICS

YEAR	AVG	GP	GS	AB	R	Н	2B	3B	HR	RBI	SLG%	ВВ	HBP	SO	GDP	OB%	SF	SH	SB	PO	Α	Е	FLD%
2020	.250	15	14	36	9	9	0	0	1	10	.333	12	0	14	0	.420	2	1	0	20	3	0	1.000
2021	.063	12	5	16	2	1	0	0	0	0	.063	5	1	10	0	.318	0	0	0	15	0	0	1.000
2022	.359	16	11	39	9	14	1	0	2	12	.538	10	1	8	0	.490	1	1	2	1	0	0	1.000
TOTAL	.203	35	23	70	14	14	1	0	3	22	.261	22	2	29	0	.400	2	1	1	36	3	0	1.000

HITTER PROFILES



INF FR 6-2 220 L/L HOMETOWN | LEE'S SUMMIT, MO.

PREVIOUS SCHOOL | LEE'S SUMMIT WEST

SINGLE-GAME HIGHS

Hits: 3, vs. Tarleton State (3/4/22) Doubles: 2, vs. Tarleton State (3/4/22)

Triples: N/A Home runs: N/A

RBI: 3, vs. Tarleton State (3/9/22)

Runs scored: 1, twice, MR vs. Tarleton State

Walks: 1, twice, MR at Vanderbilt (3/20/22)

Stolen bases: N/A

														•								
						G	AMI	E-B\	/-GA	ME	STAT	IST	ICS									
DATE	OPPONENT	GS	АВ	R	Н	RBI	2B	3B	HR	ВВ	IBB	SB	CS	НВР	SAC	SF	GDP	K	PO	Α	Е	AVG
2/23	AT SOUTHER	N D	1	0	0	0	0	0	0	0	0	0	0	0	0	0	0	0	0	0	0	.000
3/4	TARLETON	1	4	1	3	3	2	0	0	0	0	0	0	0	0	0	0	1	0	0	0	.600
3/5	TARLETON	1	3	1	1	0	1	0	0	1	0	0	0	0	0	0	0	1	0	0	0	.500
3/6	TARLETON	0	1	0	0	0	0	0	0	0	0	0	0	0	0	0	0	0	0	0	0	.444
3/9	GONZAGA	0	3	0	1	0	0	0	0	0	0	0	0	0	0	0	0	2	0	0	0	.417
3/13	AT ASU	1	4	0	0	0	0	0	0	0	0	0	0	0	0	0	0	2	0	0	0	.313
3/19	AT VANDY	0	1	0	0	0	0	0	0	0	0	0	0	0	0	0	0	1	0	0	0	.294
3/20	AT VANDY	0	2	0	0	0	0	0	0	1	0	0	0	0	0	0	0	2	0	0	0	.263

#### CAREER STATISTICS EAR AVG GP-GS HR RBI SLG% ВВ HBP SO GDP **OB**% SH SB-ATT PO FLD% AΒ R Н 2B 3B TB SF Ε 2022 .263 8-3 19 2 5 3 0 0 3 8 .421 2 0 9 0 .333 0 0 0 0 0 0 .000 TOTAL .263 8-3 19 2 5 3 0 0 3 8 .421 2 0 9 0 .333 0 0 0 0 0 0 .000





**GAME-BY-GAME STATISTICS** WP BK HBP DATE OPPONENT IΡ н R ER ВВ SO 2B **3B** HR IBB SCORE W sv **ERA** 2/18 AT NICHOLLS 4.0 4 0 0 0 0 0 0 12-1 0 0 2.25 0 2/25 AT MONROE 5.1 6 3 2 0 0 0 0 0 4-3 0 0 0 3.38 1 11 1 1 3/4 TARLETON 5.0 3 0 0 5 2 0 0 0 0 0 0 6-5 0 0 0.00 1 1 1 3/18 3.0 4 2 2 0 0 21.00 AT VANDY 0 0 2-15 0 0 1 1 1 3/25 ARKANSAS 5.0 8 5 5 3 5 0 0 0 0 1 0 5-7 0 0 0 9.00 4/1 SCAR 7.2 6 4 4 1 5 0 0 2 0 0 0 0 1-4 0 1 0 4.70

SO 6-0 170 R/R HOMETOWN | COLUMBIA, MO.

PREVIOUS SCHOOL | ROCK BRIDGE

SINGLE-GAME HIGHS

**IP:** 7.2, vs. South Carolina (4/1/22) WALKS: 4, twice, MR at Vanderbilt (3/18/22) **STRIKEOUTS:** 11, at Monroe [2/25/22]

•	ER ST		TICS																					
YEAR	ERA	W	L	APP	GS	CG	SHO	SV	IP	Н	R	ER	ВВ	SO	2B	3B	HR	BF	B/AVG	WP	НВР	ВК	SFA	SHA
2020	3.60	1	0	4	2	0	0	1	15.0	15	6	6	2	11	1	0	1	61	.268	1	1	0	1	1
2021	7.01	2	6	16	10	0	0	1	60.1	76	52	47	22	44	10	3	6	284	.298	2	3	1	2	1
2022	5.70	2	2	6	6	0	0	0	30.0	34	20	19	11	29	6	1	3	133	.286	0	1	0	2	0
TOTAL	6.15	5	8	26	18	0	0	2	105.1	125	78	72	35	84	17	4	10	478	.291	3	5	1	5	2



**GAME-BY-GAME STATISTICS** BB SO HR WP BK HBP IBB SCORE **ERA** DATE OPPONENT GS IΡ Н R ER 2B 3B W L SV 2/21 AT NICHOLLS 3 4 4 4 3 0 0 0 7-4 0 0 0 21.60 1 3/9 GONZAGA 1.0 1 0 0 0 0 0 0 0 0 0 5-10 0 0 0 0.00 0 3/15 SAINT LOUIS 1 3.1 1 1 3 0 0 1 0 0 0 0 18-4 1 0 0 2.70 11-7 3/29 VS ILLINOIS 0 2.0 3 2 2 2 1 0 0 0 0 0 0 0 9.00 1 1

RHP SR 5-10 175 PREVIOUS SCHOOL | NW FLORIDA ST

SINGLE-GAME HIGHS IP: 3.1, twice, MR vs SLU (3/15/22) **WALKS:** 4, at Nicholls [2/21/22] **STRIKEOUTS:** 5, vs. Texas A&M [4/3/21]

ΤΠΤΔΙ	5 68	4	-	17	3	п	п	п	38	36	20	24	24	41	8		E	179	250	3	5	1	-	4
2022	7.88	2	0	4	1	0	0	0	8.0	8	7	7	7	7	0	0	3	38	.276	1	1	0	0	1
2021	5.10	2	3	13	2	0	0	0	30.0	28	21	17	17	34	8	0	2	141	.243	2	4	1	2	3
YEAR	ERA	W	L	APP	GS	CG	SHO	SV	IP	Н	R	ER	BB	SO	2B	3B	HR	BF	B/AVG	WP	HBP	BK	SFA	SHA
CARE	ER ST	ATIS	TICS	;																				

#### **PITCHER PROFILES**

HBP

1

BK

0

SFA

0

SHA

0



**GAME-BY-GAME STATISTICS** OPPONENT DATE IΡ ВВ SO 2B 3B HR WP BK HBP IBB SCORE SV ERA 3/6 TARLETON 0 1.0 0 0 0 1 2 0 0 0 0 0 0 0 11-6 0 0 0 0.00 3/9 0 0 0 0 0 0 40.50 GONZAGA 0 0.2 1 3 3 2 1 0 0 5-10 0 1 3/13 AT ASU 0 1.0 0 0 0 2 1 0 0 0 0 0 0 0 6-4 0 0 1 0.00 3/20 0 0 0 4-7 0 0 AT VANDY 1.0 0 1 0 0.00 0 0 0 0 3/26 ARKANSAS 0 2.1 1 0 1 4 0 0 0 0 7-5 1 0 0 0.00 4/2 SCAR 0 0.2 1 2 3 0 0 0 0 1 0 0 8-7 0 0 27.00

LHP SO 6-0 182 L/L HOMETOWN | ST. LOUIS, MO. PREVIOUS SCHOOL | MARQUETTE HS

SINGLE-GAME HIGHS IP: 4.0, vs. Omaha (2/27/21)

WALKS: 3, twice, MR vs. South Carolina (4/2/22)

STRIKEOUTS: 7. at Saint Louis (2/10/21)

CARE	ER ST	AHS	HUS			
YFAR	ERA	W	- 1	APP	GS	C

YEAR	ERA	W	L	APP	GS	CG	SHO	SV	ΙP	Н	R	ER	BB	SO	2B	3B	HR	BF	B/AVG	WP	HBP	BK	SFA	SHA
2021	3.27	1	2	9	0	0	0	2	22.0	12	10	8	12	31	2	0	1	92	.160	1	3	0	1	1
2022	6.75	1	1	6	0	0	0	1	6.2	3	5	5	9	9	0	0	0	31	.136	1	0	0	0	0
TOTAL	4.08	2	3	15	0	0	0	3	28.2	15	15	13	21	40	2	0	1	123	.155	2	3	0	1	1



						GA	ME-	·BY-I	GAM	E ST	ATIS	STIC	S							
DATE	OPPONENT	GS	IP	Н	R	ER	ВВ	SO	2B	3B	HR	WP	BK	НВР	IBB	SCORE	W	L	sv	ERA
2/19	AT NICHOLLS	1	4.0	3	2	2	0	6	1	0	1	1	0	1	0	14-2	1	0	0	4.50
2/27	AT MONROE	1	5.0	3	1	1	1	4	0	0	0	0	0	1	0	4-2	1	0	0	1.80
3/5	TARLETON	1	5.0	3	1	1	2	2	0	0	1	1	0	0	0	9-1	1	0	0	1.80
3/12	VS USF	1	4.1	3	1	1	2	3	0	0	0	0	1	0	0	4-1	0	0	0	2.08
3/19	AT VANDY	1	2.0	1	0	0	2	2	0	0	0	0	0	0	0	0-6	0	0	0	0.00
3/27	ARKANSAS	0	3.0	3	0	0	0	2	1	0	0	1	1	0	0	4-6	0	0	0	0.00

RHP SO 6-3 160 R/R HOMETOWN | LOOSE CREEK, MO. PREVIOUS SCHOOL | FATIMA HS

SINGLE-GAME HIGHS

IP: 5.0, twice, MR vs. Tarleton State (3/5/22)


**WALKS:** 6, at Nicholls (2/19/22) STRIKEOUTS: 6, at Nicholls (2/19/22)

CAREER STATISTICS

LAKE		AIIG	ت با ۱۱	)																	
YEAR	ERA	W	L	APP	GS	CG	SHO	SV	IP	Н	R	ER	BB	SO	2B	3B	HR	BF	B/AVG	WP	
2021	27.00	0	0	2	0	0	0	0	2.1	5	7	7	2	1	1	0	0	15	.417	1	
2022	1.93	3	0	6	5	0	0	0	23.1	16	5	5	7	19	2	0	2	94	.190	3	

2 2 0 1 TOTAL 4.21 8 25.2 21 109 .219 3 0 12 12 20





**GAME-BY-GAME STATISTICS** HR WP BK HBP SCORE DATE OPPONENT IΡ н R ER ВВ SO 2B 3B IBB W S۷ **ERA** 2/20 AT NICHOLLS 4.0 8-9 13.50 2/27 AT MONROE 3.0 4-2 0.00 3/6 TARLETON 4.1 8.31 11-6 4.0 6.75 3/13 AT ASU 6-4 3/20 AT VANDY 1.0 4-7 0.00 3/26 ARKANSAS 2.2 7-5 3.37 4/1 SCAR 1.1 1-4 0.00 2.0 4/3 SCAR 10-3 0.00

RHP SO 6-4 180 R/R HOMETOWN | KANSAS CITY, MO.

SINGLE-GAME HIGHS **IP:** 9.0, vs. Gonzaga (5/28/21) WALKS: 4, vs. Seattle [2/22/20] STRIKEOUTS: 9, at Indiana (3/7/20)

•																								
CARE	ER ST	ATIS	TICS	)																				
YEAR	ERA	W	L	APP	GS	CG	SHO	SV	ΙP	Н	R	ER	BB	SO	2B	3B	HR	BF	B/AVG	WP	HBP	BK	SFA	SHA
2020*	0.84	4	0	4	4	0	0	0	21.1	5	2	2	8	24	1	0	1	77	.074	2	1	0	0	0
2021*	4.70	5	1	15	9	1	1	0	53.2	61	31	28	20	46	10	1	4	243	.289	8	8	0	3	1
2022	5.64	2	0	8	1	0	0	1	22.1	20	15	14	6	20	4	1	3	93	.241	3	3	0	0	1
TOTAL	4.07	11	1	27	14	1	1	1	97.1	86	48	44	34	90	15	2	8	381	.225	13	12	0	3	2



RHP SR 6-6 205 R/R HOMETOWN | COLUMBIA, MO. PREVIOUS SCHOOL JOHNSON COUNTY

SINGLE-GAME HIGHS IP: 2.1, vs. Vanderbilt (3/26/21) WALKS: 3, three times, MR at Vandy (3/18/22) STRIKEOUTS: 3, vs. Vanderbilt (3/26/21)

						66	MAIE-	BY-	BAIM	E 21	Alls	1116	9							
DATE	OPPONENT	GS	IP	Н	R	ER	ВВ	SO	2B	3B	HR	WP	BK	НВР	IBB	SCORE	W	L	sv	ERA
2/23	AT SOUTHERN	N 1	1.0	2	2	2	2	1	1	0	0	0	0	0	0	19-8	0	0	0	18.00
3/5	TARLETON	0	1.0	0	0	0	1	1	0	0	0	1	0	0	0	9-1	0	0	0	0.00
3/15	SAINT LOUIS	0	0.2	0	1	0	1	2	0	0	0	2	0	1	0	18-4	0	0	0	0.00
3/18	AT VANDY	0	2.0	3	4	3	3	2	0	0	0	3	0	0	0	2-15	0	0	0	13.50

## CAREER STATISTICS

TOTAL	9.00	0	0	12	1	0	0	0	15	16	18	15	22	15	4	0	1	85	.271	11	1	0	3	0
2022	9.64	0	0	4	1	0	0	0	4.2	5	7	5	7	6	1	0	0	28	.278	6	1	0	2	0
2021	8.71	0	0	8	0	0	0	0	10.1	11	11	10	15	9	3	0	1	57	.268	5	0	0	1	0
YEAR	ERA	W	L	APP	GS	CG	SHO	SV	ΙP	Н	R	ER	ВВ	SO	2B	3B	HR	BF	B/AVG	WP	HBP	BK	SFA	SHA

PITCHER PROFILES



													•							
						GA	ME-	BY-I	GAM	E ST	ATIS	STICS	S							
DATE	OPPONENT	GS	IP	Н	R	ER	ВВ	SO	2B	3B	HR	WP	BK	НВР	IBB	SCORE	W	L	sv	ERA
2/19	AT NICHOLLS	0	3.0	2	0	0	1	1	1	0	0	0	0	0	0	14-2	0	0	1	0.00
2/23	AT SOUTHERN	10	4.1	2	1	1	0	10	0	1	0	0	0	0	0	19-8	1	0	0	2.08
3/4	TARLETON	0	2.2	4	3	3	0	4	1	0	3	0	0	0	0	6-5	0	0	0	10.12
3/9	GONZAGA	0	5.0	4	3	0	0	3	0	0	0	0	0	0	0	5-10	0	0	0	0.00
3/15	SAINT LOUIS	0	1.2	2	2	2	2	3	0	0	1	0	0	1	0	18-4	0	0	0	10.80
3/20	AT VANDY	0	2.2	3	3	3	0	4	1	0	2	1	0	0	0	4-7	0	1	0	10.12
3/25	ARKANSAS	0	2.0	3	2	2	0	5	0	0	1	1	0	1	0	5-7	0	1	0	9.00
3/29	VS ILLINOIS	1	4.0	3	1	1	1	3	0	0	0	0	0	0	0	11-7	0	0	0	2.25
4/2	SCAR	0	1.0	1	0	0	0	1	1	0	0	0	0	0	0	8-7	1	0	0	0.00

LHP JR 6-2 200 L/L HOMETOWN | VICTORIAVILLE, QUE. PREVIOUS SCHOOL | MINERAL AREA

SINGLE-GAME HIGHS **IP:** 5.0, vs Gonzaga (3/9/22) **WALKS:** 2, vs Saint Louis (3/15/22) STRIKEOUTS: 10, at Southern (2/23/22)

TOTAL	4.10	2	2	9	3	0	0	1	26.1	24	15	12	4	34	4	1	7	109	.235	2	2	0	0	1
2022	4.10	2	2	9	3	0	0	1	26.1	24	15	12	4	34	4	1	7	109	.235	2	2	0	0	1
YEAR	ERA	W	L	APP	GS	CG	SHO	SV	ΙP	Н	R	ER	BB	SO	2B	3B	HR	BF	B/AVG	WP	HBP	BK	SFA	SHA
•	ER ST																							



RHP SO 6-3 208 R/R HOMETOWN | COLUMBIA, MO.

PREVIOUS SCHOOL | ROCK BRIDGE

SINGLE-GAME HIGHS

WALKS: STRIKEOUTS:

						GA	MIE-	ът-	JAIM	E 91	Alle	ШЬ	•							
DATE	OPPONENT	GS	IP	Н	R	ER	ВВ	SO	2B	3B	HR	WP	BK	НВР	IBB	SCORE	W	L	sv	ERA

CAREER STATISTICS

YEAR ERA W L APP GS CG SHO SV IΡ R ER BB SO 2B 3B HR BF B/AVG HBP SFA SHA BK

## PITCHER PROFILES



**GAME-BY-GAME STATISTICS** DATE OPPONENT R ER BB SO 2B 3B HR WP BK HBP IBB SCORE ERA IΡ н S۷ 2/23 AT SOUTHERN O 1.0 0 0 3 0 0 0 0 0 0 19-8 0 0 0 0.00 3/15 SAINT LOUIS 0 0 2 0 0 0 18-4 0 0.00 1.0 1 0 1 0 0 0 0 0 

RHP SO 6-5 217 R/R HOMETOWN | CRYSTAL LAKE, ILL. PREVIOUS SCHOOL | PRAIRIE RIDGE HS

SINGLE-GAME HIGHS IP: 3.1, vs. Texas A&M (4/1/21) WALKS: 1, three times, MR vs SLU (3/15/22) **STRIKEOUTS:** 5 vs. Texas A&M [4/1/21]

TOTAL	8.59	0	1	12	1	0	0	0	14.2	22	16	14	8	17	6	0	1	81	.324	2	3	0	1	0
2022	0.00	0	0	2	0	0	0	0	2.0	1	1	0	2	5	0	0	0	13	.100	0	1	0	0	0
2021	9.95	0	1	10	1	0	0	0	12.2	21	15	14	6	12	6	0	1	68	.362	2	2	0	1	0
YEAR	ERA	W	L	APP	GS	CG	SHO	SV	ΙP	Н	R	ER	BB	SO	2B	3B	HR	BF	B/AVG	WP	HBP	BK	SFA	SHA
CARE	ER ST	ATIS																						



RHP JR 5-10 190 R/R

HOMETOWN | COLUMBIA, ILL. PREVIOUS SCHOOL | COLUMBIA HS

SINGLE-GAME HIGHS **IP:** 1.0, vs. Vanderbilt (3/25/21) **WALKS:** 2, vs. Vanderbilt (3/25/21) STRIKEOUTS: N/A

						GA	ME-	BY-	GAM	E ST	ATIS	STICS	S							
DATE	OPPONENT	GS	IP	Н	R	ER	ВВ	SO	2B	3B	HR	WP	вк	НВР	IBB	SCORE	W	L	sv	ERA

YEAR	ERA	W	L	APP	GS	CG	SHO	SV	IP	Н	R	ER	ВВ	SO	2B	3B	HR	BF	B/AVG	WP	HBP	BK	SFA	SHA
2020	5.23	1	0	4	1	0	0	0	10.1	8	6	6	7	5	1	0	1	47	.200	2	0	0	0	0
2021	10.80	0	0	3	0	0	0	0	1.2	0	2	2	4	0	0	0	0	9	.000	0	0	0	0	0
TOTAL	6.00	1	0	7	1	0	0	0	12	8	8	8	11	5	1	0	1	56	.178	2	0	0	0	0

**PITCHER PROFILES** 



**GAME-BY-GAME STATISTICS** 

DATE OPPONENT ER BB SO 2B 3B HR WP BK HBP IBB SCORE W L SV ERA

RHP SO 6-5 210 R/R

HOMETOWN | JOLIET, ILL. PREVIOUS SCHOOL | JOLIET CATHOLIC

SINGLE-GAME HIGHS

IP: 7.0, at Alabama (5/2/21)

WALKS: 4, twice, MR at South Carolina (4/11/21)

STRIKEOUTS: 6, twice, MR at Alabama (5/2/21)

TOTAL	6.98	П	7	16	11	П	П	2	58	69	45	45	28	47	21	2	10	270	.299	6	4	2	4	3
2021	6.98	0	7	16	11	0	0	2	58.0	69	45	45	28	47	21	2	10	270	.299	6	4	2	4	3
YEAR	ERA	W	L	APP	GS	CG	SHO	SV	ΙP	Н	R	ER	BB	SO	2B	3B	HR	BF	B/AVG	WP	HBP	BK	SFA	SHA



DATE	OPPONENT	GS	IP	Н	R	ER	ВВ	SO	2B	3B	HR	WP	BK	HBP	IBB	SCORE	W	L	sv	ERA
3/6	TARLETON	1	1.0	1	1	1	2	1	0	0	0	0	0	0	0	11-6	0	0	0	9.00
3/13	AT ASU	1	4.0	2	1	1	1	2	0	1	0	0	0	0	0	6-4	0	0	0	2.25
3/20	AT VANDY	1	3.1	6	3	3	1	5	0	0	2	0	0	0	0	4-7	0	0	0	8.10
3/27	ARKANSAS	1	5.0	4	2	2	4	2	0	0	0	0	0	1	0	4-6	0	0	0	3.60
4/3	SCAR	1	6.2	2	2	2	2	10	0	0	1	0	0	2	0	10-3	1	0	0	2.70

**GAME-BY-GAME STATISTICS** 

RHP JR 6-8 230 R/R HOMETOWN | PLAINFIELD, ILL. PREVIOUS SCHOOL | CHARLOTTE

SINGLE-GAME HIGHS

IP: 6.2, vs. South Carolina (4/3/22)


**WALKS:** 4, vs. Arkansas [3/27/22]

STRIKEOUTS: 10, vs. South Carolina (4/3/22)

CAREEF	STAT	ISTICS
--------	------	--------

2021*     5.44     5     3     16     8     0     0     2     51.1     51     39     31     22       2022     4.05     1     0     5     5     0     0     0     20.0     15     9     9     10	42     13     0     5     236     .260     2     11     1     1     6       20     0     1     3     85     .214     0     3     0     1     1
	42 13 0 5 236 .260 2 11 1 1 6
12.11. 2.11. 1. 2. 71.1 30 30 31.0 37 11 11 11 11 21 22	
YEAR ERA W L APP GS CG SHO SV IP H R ER BB	SO 2B 3B HR BF B/AVG WP HBP BK SFA SH.





**GAME-BY-GAME STATISTICS** HR WP BK HBP DATE OPPONENT GS ΙP Н R ER ВВ SO 2B 3B IBB SCORE W SV ERA 2/21 AT NICHOLLS 0 4.1 0 0 0 0 0 0 0 0 7-4 0 0 0.00 0 3/6 TARLETON 0 0.2 1 0 0 0 0 0 0 0 0 0 0 0 0 0 0.00 11-6 1 3/25 ARKANSAS 0 1.0 0 0 0 0 1 0 0 0 0 0 0 0 5-7 0 0 0 0.00 3/29 2 2 2 0 0 18.00 VS ILLINOIS 0 1.0 0 0 0 0 0 0 1 11-7 0 0 0

RHP SO 5-10 180 R/R

HOMETOWN | COLUMBIA, MO. PREVIOUS SCHOOL | PARKLAND COLL.

SINGLE-GAME HIGHS IP: 4.1, at Nicholls (2/21/22) **WALKS:** 1. at Nicholls [2/21/22]

STRIKEOUTS: 1. twice. MR vs Ark (3/25/22)

CARE	ER ST	ATIS	HUS										
YEAR	ERA	W	L	APP	GS	CG	SHO	SV	ΙP	Н	R	ER	

TOTAL	2.57	0	0	4	0	0	0	0	7	5	2	2	1	2	2	0	0	24	.227	0	1	0	0	
2022	2.57	0	0	4	0	0	0	0	7.0	5	2	2	1	2	2	0	0	24	.227	0	1	0	0	0
YEAR	ERA	W	L	APP	GS	CG	SHO	SV	IP	Н	R	ER	BB	SO	2B	3B	HR	BF	B/AVG	WP	HBP	BK	SFA	SHA



**GAME-BY-GAME STATISTICS** DATE OPPONENT GS ΙP н R ER ВВ SO 2B 38 HR WP BK HBP IBB SCORE W L sv **ERA** AT NICHOLLS 2/20 2.1 2 2 2 0 0 0 0 7.71 0 3 0 8-9 0 3/5 **TARLETON** 2.0 2 0 0 0.00 0 0 0 1 0 0 0 0 0 0 9-1 0 0 3/12 VS USF 0 2.2 2 0 0 1 5 0 0 0 0 0 0 0 4-1 1 0 0 0.00 3/19 AT VANDY 0 0.1 3 0 0 0 0 0 0 0-6 0 0 27.00 2 3/27 ARKANSAS 0 1.0 4 0 2 0 0 0 0 0 0 0 4-6 0 0 0.00 1 1 3/30 SIUE 3.0 1 3 0 0 0 0 0 0 12-2 0 0 3.00 1 1 1 1 1 1 SCAR 27.00 4/3 0 0 0 0 0 0.1 0 0 10-3 0 0 0

RHP GR 6-6 230 L/L HOMETOWN | WENTZVILLE, MO. PREVIOUS SCHOOL | COLUMBIA COLL.

SINGLE-GAME HIGHS **IP:** 3.0, vs. SIUE (4/3/22) WALKS: 3, at Vanderbilt (3/19/22)

STRIKEOUTS: 5, vs. San Francisco (3/12/22)

TOTAL	4.50	1	2	7	1	0	0	0	10	10	9	5	13	10	2	0	1	54	.256	0	0	0	0	2
2022	4.50	1	2	7	1	0	0	0	10.0	10	9	5	13	10	2	0	1	54	.256	0	0	0	0	2
YEAR	ERA	W	L	APP	GS	CG	SHO	SV	IP	Н	R	ER	ВВ	SO	2B	3B	HR	BF	B/AVG	WP	HBP	BK	SFA	SHA
CARE	ER ST	ATIS	TICS	;																				

PITCHER PROFILES



						GΔ	MF-	RV-	GΔM	F ST	ΔΤΙ	STICS	s							
DATE	OPPONENT	GS	IP	Н	R	ER	ВВ	so	2B	3В	HR	WP	BK	НВР	IBB	SCORE	W	L	sv	ERA
2/18	AT NICHOLLS	0	3.0	2	0	0	0	2	0	0	0	0	0	0	0	12-1	0	0	1	0.00
2/23	AT SOUTHERN	10	2.0	4	3	3	0	4	0	1	1	0	0	0	0	19-8	0	0	0	13.50
3/6	TARLETON	0	1.0	1	0	0	0	2	0	0	0	0	0	0	0	11-6	0	0	0	0.00
3/30	SIUE	0	4.0	2	1	1	1	1	1	0	0	0	0	0	0	12-2	0	0	1	2.25

RHP R-SO 6-5 190 R/R HOMETOWN | CHESTERFIELD, MO. PREVIOUS SCHOOL | MARQUETTE HS

SINGLE-GAME HIGHS **IP:** 4.0, vs. SIUE (3/30/22) WALKS: 1, vs. SIUE (3/30/22) STRIKEOUTS: 4, at Southern (2/23/22)

CARE	ER ST	ATIS	TICS	)																				•
YEAR	ERA	W	L	APP	GS	CG	SHO	SV	IP	Н	R	ER	BB	SO	2B	3B	HR	BF	B/AVG	WP	HBP	BK	SFA	SHA
2022	3.60	0	0	4	0	0	0	2	10.0	9	4	4	1	9	1	1	1	40	.231	0	0	0	0	0
TOTAL	3.60	0	0	4	0	0	0	2	10	9	4	4	1	9	1	1	1	40	.231	0	0	0	0	0



4		ROBI	ERT	SON
POS LHP	YR SR	HT <b>6-5</b>	WT <b>190</b>	B/T <b>R/R</b>
		<mark>COLUM</mark> CHOOL   I		

SINGLE-GAME HIGHS IP: 4.0, vs. Dallas Baptist (3/5/21) **WALKS:** 5, x2, MR vs. Vanderbilt (3/25/21)

STRIKEOUTS: 6, vs. Dallas Baptist (3/5/21)

					<b>6</b> /4	MAIE-	- Y O	5/AIM	E 91	Alle	ШЬ	9							
OPPONENT	GS	IP	Н	R	ER	ВВ	SO	2B	3B	HR	WP	BK	НВР	IBB	SCORE	W	L	sv	ERA
TARLETON	0	1.0	0	0	0	1	1	0	0	0	0	0	0	0	9-1	0	0	0	0.00
SAINT LOUIS	0	0.1	0	0	0	0	0	0	0	0	0	0	0	0	18-4	0	0	0	0.00
AT VANDY	0	3.0	3	4	4	2	2	2	1	0	0	0	2	0	2-15	0	0	0	12.00
VS ILLINOIS	0	1.0	1	2	2	1	2	0	0	1	0	0	0	0	11-7	0	0	0	18.00
	TARLETON SAINT LOUIS AT VANDY	TARLETON 0 SAINT LOUIS 0 AT VANDY 0	TARLETON 0 1.0 SAINT LOUIS 0 0.1 AT VANDY 0 3.0	TARLETON         0         1.0         0           SAINT LOUIS         0         0.1         0           AT VANDY         0         3.0         3	TARLETON         0         1.0         0         0           SAINT LOUIS         0         0.1         0         0           AT VANDY         0         3.0         3         4	OPPONENT         GS         IP         H         R         ER           TARLETON         0         1.0         0         0         0           SAINT LOUIS         0         0.1         0         0         0           AT VANDY         0         3.0         3         4         4	OPPONENT         GS         IP         H         R         ER         BB           TARLETON         0         1.0         0         0         0         1           SAINT LOUIS         0         0.1         0         0         0         0           AT VANDY         0         3.0         3         4         4         2	OPPONENT         GS         IP         H         R         ER         BB         SO           TARLETON         0         1.0         0         0         0         1         1           SAINT LOUIS         0         0.1         0         0         0         0         0         0           AT VANDY         0         3.0         3         4         4         2         2	OPPONENT         GS         IP         H         R         ER         BB         SO         2B           TARLETON         0         1.0         0         0         0         1         1         0           SAINT LOUIS         0         0.1         0         0         0         0         0         0         0           AT VANDY         0         3.0         3         4         4         2         2         2	OPPONENT         GS         IP         H         R         ER         BB         SO         2B         3B           TARLETON         0         1.0         0         0         0         1         1         0         0           SAINT LOUIS         0         0.1         0	OPPONENT         GS         IP         H         R         ER         BB         SO         2B         3B         HR           TARLETON         0         1.0         0         0         0         1         1         0         0         0           SAINT LOUIS         0         0.1         0	OPPONENT         GS         IP         H         R         ER         BB         SO         2B         3B         HR         WP           TARLETON         0         1.0         0         0         1         1         0         0         0         0           SAINT LOUIS         0         0.1         0	OPPONENT         GS         IP         H         R         ER         BB         SO         2B         3B         HR         WP         BK           TARLETON         0         1.0         0         0         0         1         1         0         0         0         0           SAINT LOUIS         0         0.1         0	OPPONENT         GS         IP         H         R         ER         BB         SO         2B         3B         HR         WP         BK         HBP           TARLETON         0         1.0         0         0         0         1         1         0         0         0         0         0           SAINT LOUIS         0         0.1         0	TARLETON         0         1.0         0         0         1         1         0         0         0         0         0           SAINT LOUIS         0         0.1         0	OPPONENT         GS         IP         H         R         ER         BB         SO         2B         HR         WP         BK         HBP         IBB         SCORE           TARLETON         0         1.0         0         0         0         1         1         0         0         0         0         9-1           SAINT LOUIS         0         0.1         0         0         0         0         0         0         0         0         18-4           AT VANDY         0         3.0         3         4         4         2         2         2         1         0         0         0         2         0         2-15	OPPONENT         GS         IP         H         R         ER         BB         SO         2B         3B         HR         WP         BK         HBP         IBB         SCORE         W           TARLETON         0         1.0         0         0         1         1         1         0         0         0         0         9-1         0           SAINT LOUIS         0         0.1         0         0         0         0         0         0         0         0         0         0         18-4         0           AT VANDY         0         3.0         3         4         4         2         2         2         1         0         0         0         2         0         2-15         0	OPPONENT         GS         IP         H         R         ER         BB         SO         2B         3B         HR         WP         BK         HBP         IBB         SCORE         W         L           TARLETON         0         1.0         0         0         1         1         1         0	OPPONENT         GS         IP         H         R         ER         BB         SO         2B         3B         HR         WP         BK         HBP         IBB         SCORE         W         L         SV           TARLETON         0         1.0         0         0         1         1         1         0

ΤΠΤΔΙ	8 37	3	3	29	6	п	п	п	471	46	45	11	45	51	10	2	1	2/1	251	6		1	4	1
2022	10.12	0	0	4	0	0	0	0	5.1	4	6	6	4	5	2	1	1	26	.222	0	2	0	2	0
2021	12.09	0	3	11	3	0	0	0	22.1	31	31	30	27	25	5	1	3	127	.326	4	2	1	2	1
2020	0.00	1	0	2	0	0	0	0	2.0	0	0	0	1	4	0	0	0	8	.000	0	0	0	0	0
2019	4.08	2	0	12	3	0	0	0	17.2	11	8	8	13	17	3	0	0	80	.175	2	4	0	0	0
YEAR	ERA	W	L	APP	GS	CG	SHO	SV	ΙP	Н	R	ER	BB	SO	2B	3B	HR	BF	B/AVG	WP	HBP	BK	SFA	SHA
CARE	EER ST	ATIS	TICS	3																				






**GAME-BY-GAME STATISTICS** HR WP BK HBP IBB DATE OPPONENT GS ΙP Н R ER BB SO 2B 3B SCORE W SV ERA 2/20 AT NICHOLLS 0 0 3 0 0 0 0 8-9 0 0.00 1.2 0 0 0 1 2/25 AT MONROE 0 2.2 0 0 0 3 7 0 0 0 0 0 1 0 4-3 0 0 0.00 1 3/4 TARLETON 0 0.2 0 2 1 0 0 0 0 0 0 0 0 0 13.50 1 1 1 6-5 3/9 GONZAGA 2.0 2 2 2 0 0 0 0 0 5-10 0 0 9.00 0 1 1 0 0 3/12 VS USF 2.2 0 0 1 0 0 0 0 0 0 4-1 0 0 0.00 3/19 AT VANDY 4.1 5 4 4 2 5 0 0 2 1 0 0 0 0-6 0 0 0 8.31 3/26 ARKANSAS 1 4.0 3 4 3 3 5 2 0 0 0 0 0 7-5 0 0 0 6.75 4/2 SCAR 1 5.0 2 2 2 4 2 0 0 1 0 0 0 0 8-7 0 0 0 3.60

RHP FR 6-2 215 L/L HOMETOWN | HUGO, MINN.

PREVIOUS SCHOOL | MAHTOMEDI HS

SINGLE-GAME HIGHS IP: 5.0, vs South Carolina (4/2/22) WALKS: 4, vs. South Carolina (4/2/22) **STRIKEOUTS:** 7, at Monroe (2/25/22)

•																								• • • • • • • • • • • • • • • • • • • •
CARE	ER ST	ATIS	TICS	3																				
YEAR	ERA	W	L	APP	GS	CG	SHO	SV	ΙP	Н	R	ER	ВВ	SO	2B	3B	HR	BF	B/AVG	WP	HBP	BK	SFA	SHA
2022	4.70	2	1	8	2	0	0	0	23.0	16	15	12	16	29	2	1	3	105	.184	1	2	0	0	0
TOTAL	4.70	2	1	8	2	0	0	0	23	16	15	12	16	29	2	1	3	105	.184	1	2	0	0	0



**GAME-BY-GAME STATISTICS** DATE OPPONENT GS IΡ н R ER BB SO 2B 3B HR WP BK HBP IBB SCORE W L sv ERA 2/23 AT SOUTHERN O 0.2 0 1 0 2 2 0 0 0 19-8 0 0 0 0.00 0 0 0 0

IP: 1.0, 3 times, MR vs. Oklahoma (3/6/21) WALKS: 2, twice, MR at Southern [2/23/22]

SINGLE-GAME HIGHS

STRIKEOUTS: 2, twice, MR at Southern (2/23/22)

YEAR 2021	27.00	W	L	APP 4	GS	CG O	SHO		1P 3.0	H 5	R	ER	BB	SO 2	2B 1	3B n	HR 1	BF 20	.357	WP 1	HBP 1	BK n	SFA	SHA
2022	0.00	0	0	1	0		0	0			1						0		.000	0	0	0	0	
TOTAL	22.13	0	0	5	0	0	0	0	3.2	5	10	9	7	4	1	0	1	25	.294	1	1	0	0	0

**PITCHER PROFILES** 



**GAME-BY-GAME STATISTICS** BK HBP IBB SCORE DATE OPPONENT GS ΙP Н R ER ВВ SO 2B 3B HR WP W SV ERA 2/21 AT NICHOLLS 0 3.0 2 0 0 0 0 0 0 0 0 0 7-4 0 0 0.00 2/25 AT MONROE 0 1.0 0 0 0 0 1 0 0 0 0 0 0 0 4-3 0 0 1 0.00 2/27 AT MONROE 0 1.0 2 1 1 0 1 0 0 0 0 0 0 4-2 0 0 9.00 1 1 0.00 3/4 **TARLETON** 0.2 0 0 0 0 0 0 0 0 6-5 0 0 1 1 1 3/6 TARLETON 1.0 2 1 0 0 0 0 2 0 0 11-6 0 0 0 9.00 3/12 VS USF 1.0 1 0 0 0 0 0 0 0 0 0 0 4-1 0 0 1 0.00 3/19 AT VANDY 1.1 1 0 0 0 0 0 0 0 0-6 0 0 0 6.75 3/25 ARKANSAS 0 1.0 1 0 0 0 2 0 0 0 0 0 0 0 5-7 0 0 0 0.00 3/29 **VS ILLINOIS** 0 1.0 1 0 0 2 0 0 0 0 0 0 0 0 11-7 0 0 0 0.00 4/2 2.1 2 SCAR 0 3 3 3 0 0 0 0 0 8-7 0 0 0 11.57

RHP SR 6-8 250 R/R

HOMETOWN | ST. LOUIS, MO. PREVIOUS SCHOOL | MIDDLE TENN.

SINGLE-GAME HIGHS IP: 4.2, at North Carolina (2/16/20)

**WALKS:** 3, at UAB [3/26/21] **STRIKEOUTS:** 4, vs. FIU (5/16/21)

2022	4.61	1	0	11	0	0	0	4	13.2	18	8	7	4	10	2	0	2	63	.316	2	1	0	0	1
2021*	5.91	1	1	13	0	0	0	1	21.1	20	16	14	8	19	2	0	4	95	.241	4	3	1	0	1
2020*	7.45	0	1	5	0	0	0	0	9.2	10	8	8	4	5	2	0	2	44	.294	1	3	0	1	2
YEAR	ERA	W	L	APP	GS	CG	SHO	SV	IP	Н	R	ER	BB	SO	2B	3B	HR	BF	B/AVG	WP	HBP	BK	SFA	SHA
-	ER ST																							•



PREVIOUS SCHOOL | HICKMAN HS

DATE OPPONENT GS ΙP н R ER BB SO 2B 3B HR WP BK HBP IBB SCORE W SV ERA

**GAME-BY-GAME STATISTICS** 

SINGLE-GAME HIGHS

IP: WALKS:

STRIKEOUTS:

YEAR ERA APP SHO SV ΙP Н R ER ВВ SO 2B 3B HR BF B/AVG WP HBP SFA W GS CG BK SHA PITCHER PROFILES



HOMETOWN | ST. LOUIS, MO. PREVIOUS SCHOOL | KIRKWOOD HS

RHP FR 6-0 175 R/R

SINGLE-GAME HIGHS

WALKS:

STRIKEOUTS:

**GAME-BY-GAME STATISTICS** 

DATE OPPONENT GS IP H R ER BB SO 2B 3B HR WP BK HBP IBB SCORE W L SV ERA

CAREER STATISTICS

YEAR ERA W L APP GS CG SHO SV IP H R ER BB SO 2B 3B HR BF B/AVG WP HBP BK SFA SHA



### **2022 RECORD:** 17-8 [HOME: 8-4; ROAD: 7-4; SEC: 3-6; NEUTRAL: 2-0]

DATE	OPPONENT	SCORE	INNS	OVERALL	SEC	PITCHER OF RECORD	ATTEND	TIME
FEB 18, 2022	AT NICHOLLS	W 12-1	7	1-0-0	0-0-0	MILES (W 1-0)	344	2:52
FEB 19. 2022	AT NICHOLLS	W 14-2	7	2-0-0	0-0-0	TROESSER (W 1-0)	301	2:38
FEB 20, 2022	AT NICHOLLS	L 8-9	9	2-1-0	0-0-0	NEUBECK (L O-1)	401	3:22
FEB 21, 2022	AT NICHOLLS	W 7-4	9	3-1-0	0-0-0	CHEELEY (W 1-0)	278	3:31
FEB 23, 2022	AT SOUTHERN	W 19-8	9	4-1-0	0-0-0	LANDRY (W 1-0)	376	3:52
FEB 25, 2022	AT LOUISIANA-MONROE	W, 4-3	9	5-1-0	0-0-0	NEUBECK (W 1-1)	1072	3:18
FEB 27, 2022	AT LOUISIANA-MONROE	W, 4-2	9	6-1-0	0-0-0	TROESSER (W 2-0)	1013	2:40
MAR 4, 2022	TARLETON STATE	W, 6-5	9	7-1-0	0-0-0	MILES (W 2-0)	1210	3:12
MAR 5, 2022	TARLETON STATE	W, 9-1	9	8-1-0	0-0-0	TROESSER (W, 3-0)	871	3:05
MAR 6, 2022	TARLETON STATE	W, 11-6	9	9-1-0	0-0-0	RUSTAD (W 1-0)	636	3:25
MAR 7, 2022	GONZAGA	L, 5-10	9	9-2-0	0-0-0	LOHSE (L, O-1)	474	3:03
MAR 12, 2022	VS SAN FRANCISCO	W, 4-1	9	10-2-0	0-0-0	NEUBECK (W, 2-1)	5256	2:50
MAR 13, 2022	AT ARIZONA STATE	W, 6-4	9	11-2-0	0-0-0	RUSTAD (W, 2-0)	4942	2:40
MAR 15, 2022	SAINT LOUIS	W, 18-4	7	12-2-0	0-0-0	KUSH (W, 1-0)	847	2:55
MAR 18, 2022	AT VANDERBILT	L, 2-15	9	12-3-0	0-1-0	MILES (L, 2-1)	3802	2:48
MAR 19, 2022	AT VANDERBILT	L, 0-6	9	12-4-0	0-2-0	WALL (L, O-1)	3802	2:48
MAR 20, 2022	AT VANDERBILT	L, 4-7	9	12-5-0	0-3-0	LANDRY (L, 1-1)	3802	3:13
MAR 25, 2022	ARKANSAS	L, 5-7	9	12-6-0	0-4-0	LANDRY (L, 1-2)	852	3:47
MAR 26, 2022	ARKANSAS	W, 7-5	9	13-6-0	1-4-0	LOHSE (W, 1-1)	907	3:18
MAR 27, 2022	ARKANSAS	L, 4-6	9	13-7-0	1-5-0	WALL (L, 0-2)	1127	2:58
MAR 29, 2022	VS ILLINOIS	W, 11-7	9	14-7-0	1-5-0	KUSH (W, 2-0)	4681	3:22
MAR 30, 2022	SIUE	W, 12-2	7	15-7-0	1-5-0	WALL (W, 1-2)	212	2:19
APR 1, 2022	SOUTH CAROLINA	L, 1-4	9	15-8-0	1-6-0	MILES (L, 2-2)	821	2:11
APR 2, 2022	SOUTH CAROLINA	W, 8-7	9	16-8-0	2-6-0	LANDRY (W, 2-2)	1237	3:05
APR 3, 2022	SOUTH CAROLINA	W, 10-3	9	17-8-0	3-6-0	MAROZAS (W, 1-0)	1064	3:02

Record: 17-8 Home: 8-4 Away: 7-4 Neutral: 2-0 SEC: 3-6

Player	340	gp-gs	ab		h	2b	3 h	hr	rbi	tb	slg%	bb	hn	50	qdp	ob%	cf	ch	sb-att	ро	а	e fld	10/2
26 Montgomery, Torin	.378		82	23	31	8	0	1	20	42	.512	13	9	14	<del>уир</del> 2	.491	4	0	3-3	174	10		984
42 Leum, Fox		16-11	39	9	14	1	0	2	12	21	.538	10	1	8	0	.490	1	1	2-2	1	0	0 1.0	
4 De Sedas, Nander	.340		47	12	16	3	1	2	17	27	.574	12	1	13	0	.460	3	0	3-3	20	42		939
5 Day, Josh	.340		97	27	33	6	0	6	18	57	.588	11	8	28	0	.448	0	0	4-6	28	42	4 .9	
9 Wilmsmeyer, Ty	.319	25-25	91	13	29	2	0	1	11	34	.374	3	1	18	2	.347	0	0	5-6	49	2	0 1.0	
7 Lovich, Ross	.272	24-24	81	18	22	3	0	2	14	31	.383	11	4	17	1	.381	1	0	9-10	42	1	2 .9	
3 Morris, Tre	.253	19-18	75	9	19	5	0	0	12	24	.320	4	1	5	3	.296	1	0	2-2	115	10	0 1.0	000
19 Austin, Trevor	.233	16-14	43	15	10	2	0	1	6	15	.349	5	9	13	1	.407	2	2	3-3	15	15	2 .9	938
27 Peña, Carlos	.232	23-20	82	13	19	3	1	2	19	30	.366	9	0	27	0	.304	1	0	3-4	38	1	1 .9	975
11 Mann, Luke	.230	24-24	87	26	20	3	0	6	18	41	.471	16	6	24	1	.375	3	1	4-4	25	44	2 .9	<del>)</del> 72
28 Bennett, Garrison	1.000	2-0	1	2	1	0	0	0	1	1	1.000	1	0	0	0	1.000	0	0	0-0	5	0	0 1.0	000
18 McGahan, Shea	.667	3-0	3	1	2	0	0	1	4	5	1.667	0	0	1	0	.667	0	0	0-0	2	0	0 1.0	000
1 Stevens, Juju	.500	6-3	12	2	6	0	0	0	4	6	.500	1	0	2	0	.538	0	0	1-1	4	0	0 1.0	000
6 Swims, Dexter	.333	3-0	3	2	1	0	0	0	3	1	.333	1	0	0	0	.400	1	0	0-0	2	0	0 1.0	000
2 Coletta, Mike	.286	14-10	35	4	10	1	0	0	7	11	.314	6	0	9	0	.390	0	0	0-0	96	7	1 .9	990
13 Rice, Garrett	.273	7-5	11	1	3	1	0	0	3	4	.364	3	1	1	0	.467	0	0	0-0	2	1	0 1.0	000
52 Careswell, Cam	.263	8-3	19	2	5	3	0	0	3	8	.421	2	0	9	0	.333	0	0	0-0	0	0	0.0	000
24 Mangual, Hector	.250	7-2	12	3	3	1	0	0	2	4	.333	3	0	2	0	.400	0	0	0-0	1	0	0 1.0	000
12 Colon, Justin	.231	10-2	13	5	3	1	0	0	2	4	.308	2	0	2	0	.333	0	0	1-1	5	10	2 .8	382
10 Beaman, Jackson	.125	6-1	8	1	1	0	0	1	3	4	.500	1	0	2	0	.222	0	0	0-0	1	0	0 1.0	000
14 Frost, Isaiah	.000	8-0	6	3	0	0	0	0	0	0	.000	2	0	3	0	.250	0	0	0-0	3	0	0 1.0	000
Totals	.293	25	847	191	248	43	2	25	179	370	.437	116	41	198	10	.397	17	4	40-45	639	215	26 .9	970
Opponents	.234	25	802	129	188	28	7	29	117	317	.395	104	20	216	20	.334	7	8	18-24	628	234	24 .9	973

LOB - Team (206), Opp (173). DPs turned - Team (22), Opp (10). IBB - Team (1), Montgomery 1, Opp (1). Picked off - De Sedas

### (All games Sorted by Earned run avg)

Player	era	w-l	app gs	cg	sho	sv	ip	h	r	er	bb	so	2b	3b	hr	b/avg	wp	hp	bk s	sfa s	sha
35 Landry, Nathan	4.10	2-2	9 3		0/0	1	26.1	24	15	12	4	34	4	1	7	.235	2	2	0	0	1
8 Miles, Spencer	5.70	2-2	6 6	0	0/0	0	30.0	34	20	19	11	29	6	1	3	.286	0	1	0	2	0
												·									
37 Phelps, Holden	0.00	0-0	2 0	0	0/0	0	2.0	1	1	0	2	5	0	0	0	.100	0	1	0	0	0
51 Maloney, Brenner	0.00	0-0	1 0	0	0/0	0	0.2	0	1	0	2	2	0	0	0	.000	0	0	0	0	0
25 Troesser, Austin	1.93	3-0	6 5	0	0/0	0	23.1	16	5	5	7	19	2	0	2	.190	3	2	2	0	1
44 Brown, Kyle	2.57	0-0	4 0	0	0/0	0	7.0	5	2	2	1	2	2	0	0	.227	0	1	0	0	0
47 Potthoff, Kyle	3.60	0-0	4 0	0	0/0	2	10.0	9	4	4	1	9	1	1	1	.231	0	0	0	0	0
43 Marozas, Austin	4.05	1-0	5 5	0	0/0	0	20.0	15	9	9	10	20	0	1	3	.214	0	3	0	1	1
45 Wall, Christian	4.50	1-2	7 1	0	0/0	0	10.0	10	9	5	13	10	2	0	1	.256	0	0	0	0	2
55 Cheeley, Austin	4.61	1-0	11 0	0	0/0	4	13.2	18	8	7	4	10	2	0	2	.316	2	1	0	0	1
49 Neubeck, Tony	4.70	2-1	8 2	0	0/0	0	23.0	16	15	12	16	29	2	1	3	.184	1	2	0	0	0
30 Rustad, Carter	5.64	2-0	8 1	0	0/0	1	22.1	20	15	14	6	20	4	1	3	.241	3	3	0	0	1
23 Lohse, Ian	6.75	1-1	6 0	0	0/0	1	6.2	3	5	5	9	9	0	0	0	.136	1	0	0	0	0
20 Kush, Jacob	7.88	2-0	4 1	0	0/0	0	8.0	8	7	7	7	7	0	0	3	.276	1	1	0	0	1
32 Garrett, Drew	9.64	0-0	4 1	0	0/0	0	4.2	5	7	5	7	6	1	0	0	.278	6	1	0	2	0
48 Robertson, Trae	10.12	0-0	4 0	0	0/0	0	5.1	4	6	6	4	5	2	1	1	.222	0	2	0	2	0
Totals	4.73	17-8	25 25	0	0/0	9	213.0	188	129	112	104	216	28	7	29	.234	19	20	2	7	8
Opponents	7.05	8-17	25 25	0	1/1	4	209.1	248	191	164	116	198	43	2	25	.293	38	41	4	17	4

PB - Team (11), Morris 8, Coletta 2, Bennett 1, Opp (3). Pickoffs - Team (2), Potthoff 1, Morris 1, Opp (1). SBA/ATT - Morris (8-13), Coletta (10-11), Marozas (6-7), Cheeley (3-3), Landry (2-2), Miles (1-2), Wall (2-2), Troesser (0-2), Maloney (1-1), Rustad (0-1), Brown (0-1), Neubeck (1-1), Kush (1-1), Phelps (1-1).



BATTING (ALL GAMES)

DATE	OPPONENT	AB	R	Н	RBI	2B	3B	HR	ВВ	IBB	SB	CS	НВР	SAC	SF	GDP	K	PO	Α	Е	AVG
2/18/22	@ Nicholls	36	12	14	12	4	0	3	8	0	1	0	1	0	0	0	2	21	8	1	.389
2/19/22	@ Nicholls	36	14	12	10	1	0	2	3		6	0	0	0	0	0	7	21	5	1	.361
2/20/22	@ Nicholls	34	8	9	8	1	0	0	5	0	1	0	3	1	1	1	6	24	11	1	.330
2/21/22	@ Nicholls	34	7	8	6	1	1	0	6	0	3	0	3	0	1	1	3	27	13	1	.307
2/23/22	@ Southern	42	19	16	19	7	0	3	10	0	2	0	2		2	0	11	27	3	2	.381
2/25/22	@ Monroe	37	4	10	2	1	0	0	5	0	3	0	1		0	0	12	27	3	0	.315
2/27/22	@ Monroe	34	4	8	3	1	0	2	3	0	3	0	4	0	1	0	4	27	2	0	.304
3/4/22	TARLETON STATE	22	6	9	6	4	0	0	3	0	2	0	3	0	0	0	10	27	9	3	.301
3/5/22	TARLETON STATE	33	9	12	9	4	0	1	3	0	1	1	3	0	1	1	6	27	7	2	.307
3/6/22	TARLETON STATE	30	11	10	10	2	0	0	10	0	1	0	2	0	3	0	7	27	6	1	.309
3/9/22	GONZAGA	40	5	14	5	1	0	0	2	0	2	0	0	0	0	1	7	27	11	3	.316
3/12/22	vs San Francisco	35	4	10	4	2	0	0	1	0	1	1	1	0	0	0	10	27	4	1	.314
3/13/22	@ Arizona State	34	6	9	5	4	0	2	5	0	0	0	0	0	1	1	5	27	12	0	.310
3/15/22	SAINT LOUIS	33	18	17	18	1	1	1	6	0	4	1	3	0	2	0	3	21	5	2	.324
3/18/22	Vanderbilt	30	2	3	2	0	0	2	2	0	0	0	0	0	0	0	13	24	5	0	.311
3/19/22	@ Vanderbilt	29	0	3	0	0	0	0	1	0	0	0	2	0	0	0	14	24	8	0	.300
3/20/22	@ Vanderbilt	35	4	9	4	1	0	0	4	0	3	0	1	0	1	0	13	24	7	2	.297
3/25/22	ARKANSAS	41	5	15	5	1	0	0	1	0	2	1	1	0	0	0	17	27	12	1	.366
3/26/22	ARKANSAS	34	7	10	6	3	0	0	6	0	0	0	1	0	0	0	9	27	11	2	.294
3/27/22	ARKANSAS	30	4	4	4	1	0	1	3	0	0	0	3	0	0	1	10	27	11	2	.133
3/29/22	vs Illinois	35	11	12	10	1	0	2	5	0	1	0	2	0	0	1	4	27	15	0	.343
3/30/22	SIUE	21	12	4	12	0	0	0	16	1	4	0	0	1	3	0	4	21	10	0	.190
4/1/22	SOUTH CAROLINA	32	1	5	1	1	0	1	0	0	0	0	1	0	0	1	5	27	14	0	.288
4/2/22	SOUTH CAROLINA	34	8	11	8	0	0	3	2	0	0	1	1	1	1	0	6	27	11	1	.289
4/3/22	SOUTH CAROLINA	35	10	13	10	1	0	2	6	0	0	0	3	1	0	2	10	27	12	0	.293
	TOTALS	847	191	248	179	43	2	25	116	1	40	5	41	4	17	10	198	639	215	26	.293

2021 TEAM GAME-BY-GAME

Game 26 • The Border Showdown • April 6



PITCHING	(ALL	GAMES)	
----------	------	--------	--

DATE	OPPONENT	IP	Н	R	ER	ВВ	SO	2B	3B	HR	WP	BK	HBP	DP	IBB	SCORE	W	L	sv	ERA
2/18/22	@ Nicholls	7.0	6	1	1	1	3	1	0	0	0	0	0	1	0	12-1	1	0	1	1.29
2/19/22	@ Nicholls	7.0	5	2	2	1	7	2	0	1	1	0	1	0	0	14-2	2	0	2	1.93
2/20/22	@ Nicholls	8.0	11	9	8	5	7	1	1	1	0	0	1	1	0	8-9	2	1	2	4.50
2/21/22	@ Nicholls	9.0	7	4	4	6	6	1	0	1	1	0	1	2	0	7-4	3	1	2	4.35
2/23/22	@ Southern	9.0	8	8	6	5	20	1	2	1	0	0	1	0	0	19-8	4	1	2	4.72
2/25/22	@ Monroe	9.0	6	3	2	4	19	0	1	0	0	0	1	0	0	4-3	5	1	3	4.22
2/27/22	@ Monroe	9.0	6	2	2	1	9	1	0	0	0	0	1	0	0	4-2	6	1	4	3.88
3/4/22	TARLETON	9.0	8	5	4	2	10	4	0	3	0	0	1	0	0	6-5	7	1	5	3.90
3/5/22	TARLETON	9.0	5	1	1	5	4	1	0	1	2	0	0	2	0	9-1	8	1	5	3.55
3/6/22	TARLETON	9.0	10	6	6	5	11	2	1	1	3	0	0	0	0	11-6	9	1	5	3.81
3/9/22	GONZAGA	9.0	12	10	6	3	5	0	0	0	0	0	1	1	0	5-10	9	2	5	4.02
3/12/22	vs San Fran.	9.0	6	1	1	6	12	0	0	0	0	1	0	0	0	4-1	10	2	6	3.76
3/13/22	@ ASU	9.0	7	4	4	4	5	2	1	1	1	0	0	1	0	6-4	11	2	7	3.78
3/15/22	SAINT LOUIS	7.0	4	4	3	5	10	0	0	2	2	0	2	1	0	18-4	12	2	7	3.78
3/18/22	@ Vanderbilt	8.0	13	15	14	9	6	4	1	1	3	0	2	1	0	2-15	12	3	7	4.54
3/19/22	@ Vanderbilt	8.0	8	6	6	8	8	0	0	2	1	0	0	0	1	0-6	12	4	7	4.67
3/20/22	@ Vanderbilt	8.0	10	7	6	2	11	2	0	4	2	0	0	1	0	4-7	12	5	7	4.78
3/25/22	ARKANSAS	9.0	12	7	7	3	13	1	0	1	1	0	2	1	0	5-7	12	6	7	4.91
3/26/22	ARKANSAS	9.0	6	5	4	4	12	2	0	0	0	0	1	1	0	7-5	13	6	7	4.86
3/27/22	ARKANSAS	9.0	8	6	2	6	6	1	0	0	1	1	1	2	0	4-6	13	7	7	4.71
3/29/22	vs Illinois	9.0	10	7	7	6	6	0	0	2	0	0	1	3	0	11-7	14	7	7	4.83
3/30/22	SIUE	7.0	3	2	2	2	4	1	0	1	0	0	0	0	0	12-2	15	7	8	4.74
4/1/22	SCAR	9.0	6	4	4	1	7	0	0	2	0	0	0	1	0	1-4	15	8	8	4.71
4/2/22	SCAR	9.0	7	7	7	7	4	1	0	3	1	0	0	2	0	8-7	16	8	8	4.81
4/3/22	SCAR	9.0	4	3	3	3	11	0	0	1	0	0	3	1	0	10-3	17	8	9	4.73
	Totals	213.0	188	129	112	104	216	28	7	29	19	2	20	22	1	191-129	17	8	9	4.73

- /		7		
- /		A 1		
	- 1 '	77	,	

### 2022 **GAME NOTES**

		2	3	4	5	6	7	Game 26 · The Border Showdown · April 6			
INNING-BY-INNING	1							8	9	EX	TOTAL
Mizzou	24	32	20	15	19	26	27	18	10	=	191
Opponents	18	18	12	11	11	9	22	18	10	-	129
WHEN MIZZOU SCORES	0	1	2	3	4	5	6	7	8	9	10+
W-L	0-1	0-1	0-1	0-0	3-2	0-2	2-0	2-0	1-1	1-0	8-0
WHEN OPP SCORES	0	1	2	3	4	5	6	7	8	9	10+
W-L	0-0	3-0	3-0	2-0	3-1	2-0	1-2	2-2	1-0	0-1	0-2
	_	_	_	_	_	_	_	_			

WHEN LEADING AFTER	R 1	2	3	4	5	6	7	8
W-L	7-1	9-3	10-2	11-2	11-2	12-2	11-1	13-0
WHEN TRAILING AFTE	R 1	2	3	4	5	6	7	8
W-L	2-3	4-2	4-5	5-5	5-5	5-5	1-6	0-8
WHEN TIED AFTER	1	2	3	4	5	6	7	8
W-L	8-4	4-3	3-1	1-1	1-1	0-1	1-1	0-0

		CAMELUOUS
2022	21EAM	GAME HIGHS
BATTING		
At bats:	42	at Southern (2/23/22)
Runs scored:	19	at Southern (2/23/22)
Hits:	17	Saint Louis (3/15/22)
RBIs:	19	at Southern (2/23/22)
Doubles:	7	at Southern (2/23/22)
Triples:	1	at Nicholls (2/21/22)
	1	Saint Louis (3/15/22)
Home runs:	3	(three games)
Total bases:	32	at Southern (2/23/22)
Walks:	16	SIUE (3/29/22)
Strikeouts:	17	Arkansas (3/25/22)
Sac hits:	1	(four games)
Sac flies:	3	Tarleton State (3/6/22)
	3	SIUE (3/29/22)
Stolen bases:	6	at Nicholls (2/19/22)
Hit by pitch:	4	at Monroe (2/27/22)
Caught stealing:	1	(five times)
Runners LOB:	12	at Nicholls (2/18/22)
	12	at Monroe (2/25/22)
Hit into DP:	2	South Carolina (4/3/22)
FIELDING		
Putouts:	27	(17 games)
Assists:	15	vs Illinois (3/29/22)
Errors:	3	Tarleton State (3/4/22)
	3	Gonzaga (3/9/22)
Passed balls:	3	at Vanderbilt (3/18/22)
DPs turned:	3	vs Illinois (3/29/22)
PITCHING		
Innings pitched:	9.0	(17 games)
Runs allowed:	15	at Vanderbilt (3/18/22)
Earned runs:	14	at Vanderbilt (3/18/22)
Walks allowed:	9	at Vanderbilt (3/18/22)
Strikeouts:	20	at Southern (2/23/22)
Hits allowed:	13	at Vanderbilt (3/18/22)
Doubles allowed:	4	Tarleton State (3/4/22)
	4	at Vanderbilt (3/18/22)
Triples allowed:	2	at Southern (2/23/22)
Homers allowed:	4	at Vanderbilt (3/20/22)

	2022	INDIVIDUAL GAME HIGHS
Runs scored:	4	MANN, Luke at Southern (2/23/22)
	4	MANN, Luke vs South Carolina (4/3/22)
Hits:	4	MONTGOMERY, Torin at Nicholls (2/20/22)
	4	LOVICH, Ross vs San Francisco (3/12/22)
	4	MONTGOMERY, Torin vs Illinois (3/29/22)
RBIs:	4	(four times)
Doubles:	2	(four times)
Triples:	1	PEÑA, Carlos at Nicholls (2/21/22)
	1	DE SEDAS, Nander vs Saint Louis (3/15/22)
Home runs:	2	MANN, Luke vs South Carolina (4/3/22)
Total bases:	8	DAY, Josh at Southern (2/23/22)
	8	MANN, Luke vs South Carolina (4/3/22)
Walks:	3	(four times)
Strikeouts:	5	PEÑA, Carlos at Monroe (2/25/22)
Sac hits:	1	(four times)
Sac flies:	2	MONTGOMERY, Torin vs Tarleton (3/6/22)
Stolen bases:	3	LOVICH, Ross at Nicholls (2/19/22)
Hit by pitch:	3	AUSTIN, Trevor at Nicholls (2/20/22)
	3	AUSTIN, Trevor at Monroe (2/27/22)
Caught stealing:	1	(five times)
Runners LOB:	5	DAY, Josh vs South Carolina (4/3/22)
FIELDING		
Putouts:	19	MORRIS, Tre at Monroe (2/25/22)
Assists:	5	(four times)
Errors:	2	MONTGOMERY, Torin vs Tarleton (3/4/22)
Passed Balls:	3	MORRIS, Tre at Vanderbilt (3/18/22)
PITCHING		
Innings pitched:	7.2	MILES, Spencer vs South Carolina (4/1/22)
Runs allowed:	7	MILES, Spencer at Vanderbilt (3/18/22)
Earned runs:	7	MILES, Spencer at Vanderbilt (3/18/22)
Walks allowed:	4	(four times)
Strikeouts:	11	MILES, Spencer at Monroe (2/25/22)
Hits allowed:	8	MILES, Spencer vs Arkansas (3/25/22)
Doubles allowed:	2	(five times)
Triples allowed:	1	(seven times)
Homers allowed:	3	LANDRY, Nathan vs Tarleton (3/4/22)
Wild pitches:	3	DREW, Garrett at Vanderbilt (3/18/22)
Hit batters:	2	ROBERTSON, Trae at Vanderbilt (3/18/22)
	2	MAROZAS, Austin vs South Carolina (4/3/22)

SUPERSTITION IS THE WAY	
THREADS	
in White	. 3-2
In Black	.7-1
In Gold	. 1-3
in Gray	. 4-1
HATS	
Gold bill	
Black bill1	15-7
WEATHER	
Sunny	. 6-1
Night	.7-2
Cloudy	. 2-4
Rain delay	
> 80	. 2-0
70-79	. 2-1
60-69	. 3-0
50-59	. 6-3
< 50	. 2-3

#### BATTING

Wild pitches:

Hit batters:

At bats: 5 (30 times)

3

3

3

Tarleton State (3/6/22)

at Vanderbilt (3/18/22) South Carolina (3/3/22)



**JUJU STEVENS** OF • R/R • Woodbridge, Conn.



MIKE COLETTA C • R/R • Flushing, N.Y.



TRE MORRIS C · R/R · Columbia, Mo.



NANDER DE SEDAS INF • B/R • Panama City, Panama




JOSH DAY INF · R/R · Natchez, Miss



DEXTER SWIMS INF • R/R • St. Louis. Mo



ROSS LOVICH OF · L/L · Overland Park, Kan.



SPENCER MILES RHP • R/R • Columbia, Mo.



TY WILMSMEYER



JACKSON BEAMAN



LUKE MANN



JUSTIN COLON



**GARRETT RICE** 



ISAIAH FROST



**BEN PEDERSEN** 



SHEA MCGAHAN



TREVOR AUSTIN INF · R/R · Jefferson City, Mo.



JACOB KUSH RHP • R/R • Guelph, Ontario



IAN LOHSE LHP • L/L • St. Louis, Mo.



HECTOR MANGUAL INF • R/R • Rio Grande, Puerto Rico



AUSTIN TROESSER RHP · R/R · Loose Creek, Mo.



TORIN MONTGOMERY INF • R/R • Kirkland, Wash.



CARLOS PEÑA OF · L/R · Bayside, N.Y.



GARRISON BENNETT C · R/R · Green Daks, III.







**DREW GARRETT** RHP • R/R • Columbia, Mo.



NATHAN LANDRY



PARKER WRIGHT RHP • R/R • Columbia, Mo.



HOLDEN PHELPS RHP • R/R • Crystal Lake, III



SHANE WILHELM



ZACH HISE RHP • R/R • Joliet, III.



FOX LEUM INF • L/R • Excelsior, Minn.



AUSTIN MAROZAS RHP • R/R • Plainfield, III.



KYLE BROWN RHP • R/R • Columbia, Mo.



CHRISTIAN WALL LHP · L/L · Wentzville, Mo.



KYLE POTTHOFF RHP • R/R • Chesterfield, Mo.



TRAE ROBERTSON LHP • L/L • Columbia, Mo.



TONY NEUBECK LHP • L/L • Hugo, Minn.



**BRENNER MALONEY** LHP • L/L • Liberty, Mo.



**CAM CARESWELL** INF · L/L · Lee's Summit, Mo.



AUSTIN CHEELEY RHP • R/R • St. Louis, Mo.



RAY SCHROEDER RHP • R/R • Columbia, Mo.



SAM BRYAN RHP • R/R • St. Louis, Mo.



STEVE BIESER HEAD COACH • 6TH SEASON



JASON HAGERTY HITTING COACH



MITCH PLASSMEYER PITCHING COACH



**TYLER PACKANIK** VOLUNTEER / INFIELDERS