# U FOOTRA GAME 4 | BYU at Kansas | Saturday, Sept. 23 | 2:30 p.m. CT | Lawrence, KS | David Booth Kansas Memorial Stadium | ESPN | BYU Radio | www.BYUCougars.com

# KANSAS JAYHAWKS 3-0 OVEDALL 0-0 RIG 12 (2-0 HOME 1-0 AWAY 0-0 NELITEAL)

U U VERALL U U DIO IZ (Z U HUIVIE, I U AWAT, U U NEU I NAL)		
Head Coach	Lance Leipold (3rd year)	
Alma Mater	. Wisconsin-Whitewater (1987)	
Career Record		
Record at Kansas	<b>.</b>	
Leipold vs. BYU	First meeting	

KU		BYU
37.7	Scoring Offense	31.0
21.3 Scoring Defense		15.7
26.0	First Downs	15.7
216.7	Rushing Offense	78.3
121.0	Rushing Defense	99.7
283.7	Passing Offense	232.3
152.7	Passing Defense	218.7
500.3	Total Offense	310.7
273.7	Total Defense	318.3
25.5	Kickoff Return	27.3
-2.0	Punt Return	4.1
40.7	Penalties (YPG)	45.3
39.0	Net Punting	43.3
34:06	Time of Possession	28:21
62.9	3rd Down %	30.0
33.3	4th Down %	60.0
9-41	Sacks-Yards	5-37
4-29 Sacks Allowed		3-18
93.8	Red Zone %	100.0
KANSAS	HISTORICAL	BYU
1890	First Year of Football	1922
600	Wins	614
4	10-Win Seasons	18
13	Bowl Games	40
5	Conference Titles	23
-	National Titles	1
111	Weeks in AP Poll	279
-	- Weeks at No. 1	
5 Consensus All-Americans		14
-	- Heisman Winners	
169	NFL Draft Picks	152
9	First Round Picks	12

# **EXECUTE** BIG 12

Entering its 28th year, the Big 12 is comprised of 14 institutions after welcoming BYU, UCF, Cincinnati and Houston on July 1, 2023. TCU and West Virginia were the first new additions since inception when they joined the league on July 1, 2012. Baylor, Iowa State, Kansas, Kansas State, Oklahoma, Oklahoma State, Texas and Texas Tech are legacy members.

# **X GAME NOTES TWITTER**

For a live feed of in-game notes follow @BYUGameNotes on X (Twitter) throughout gameday. Track milestones, news, notes and more.



# 🔳 GO DIGITAL



This document is "interactive", featuring clickable links throughout. BYU Football Game Notes iare available in a digital format on the go, along with additional gameday info by scanning the available in a digital format on the go, along QR code to the left.

# 🛱 BROADCAST INFO

Kickoff
Mark Jones (play-by-play), Louis Riddick (analyst),
Quint Kessenich (sideline)
Radio BYUradio SiriusXM 143/BYURadio.org,
BYU Radio App/KSL 1160 AM/102.7 FM,
Greg Wrubell (play-by-play), Hans Olsen (analyst),
Mitchell Juergens (sideline)
Radio start
Pregame show

# 🛃 STORYLINES

THE SERIES. BYU and Kansas are meeting for the second time overall after matching up in the 1992 Aloha Bowl. The Jayhawks beat the Cougars 23-20. ON THE ROAD AGAIN. After starting with two home games for the first time since 2012, BYU will play its second of two road games in as many as weeks. The Cougars beat Arkansas last week on the road 38-31 and will look to continue their road streak. WELCOME TO THE BIG 12. BYU and Kansas will be the Cougars' first official Big 12 league game. BYU embarks on its inaugural season as a member of the Big 12 Conference after 12 years as an independent program. The Cougars finished the

Independence Era with a record of 99-56. The 99 wins tied for No. 18 in college football. **CONFERENCE DEBUT.** The Cougars are playing a league game for the first time since Nov. 27, 2010 (Utah). It will be the fifth time BYU plays a "first" conference game in its history. BYU won its most recent debut in a conference, beating No. 23 Colorado State 34-13 on Sept. 16, 1999, to open up its tenure in the Mountain West Conference. BYU began in the Rocky Mountain Faculty Athletic Conference (1922-37), later known as the RMAC, then the Mountain States/Skyline Conference (1938-61), was a founding member of the Western Athletic Conference (1961-98) and then the Mountain West (1999-2010).

LASSITER AND KANSAS. BYU receiver Darius Lassiter has multiple family ties to Kansas. His father, the late Kwamie Lassiter, played football for the Jayhawks prior to an NFL career with the Arizona Cardinals, St. Louis Rams and San Diego Chargers. Darius's brother, Kwamie II, played receiver at Kansas while another brother, Kwinton, currently plays cornerback for the Jayhawks.

# ☆<sup>A</sup> TABLE OF CONTENTS

Media Information	2
Opponent Info	6
About the Program	3
Faith, Football & Missions	4
Big 12/Polls	5
Opponent Info	6
Roster/Pronunciation	6 3 4 5 6 7
Depth Chart	8 9
Scoring Drives/Superlatives	
Stat Rankings/By the Numbers	10
Offensive Player Notes	11-14
Defensive Player Notes	15-18
Kalani Sitake	19
Coaching Staff	20
The Last Time	21-22
Box Scores	23-25
2023 Season Stats	26-50

# BYU COUGARS 3-0 OVERALL O-O BIG 12 (2-0 HOME, 1-0 AWAY, O-O NEUTRAL)

Alma Mater . . . . . . . . . . . 

Career Record	
Record at BYU	Same same
Sitake vs. Kansas	

# **2023 SCHEDULE** (local times)

DATE	OPPONENT	TIME/RESULT	TV
9/2	Sam Houston	W 14-0	FS1

BYU shutout the Bearkats 14-0 in a season opener highlighed by Jakob Robinson and the defense. Robinson had two interceptions and Eddie Robinson grabbed another. Quarterback Kedon Slovis rushed for two touchdowns in his Cougar debut.

9/9 Southern Utah W 41-16 ESPI
--------------------------------

Kedon Slovis threw for 348 yards and four touchdowns along with running for another to lead a 41-16 win over Southern Utah. Tight end Isaac Rex had four receptions for 112 yards and a score in the victory.

9/16	at Arkans	as		6:30 p.m	. ESPN2
Despite g	going down	14-0 in the	first five	minutes, B	YU battled

back to win 38-31 on the road at Arkansas. The Razorbacks scored the first 14, then BYU scored 21 straight, Arkansas came back with 17 consecutive and BYU closed it out with 17 in a row.

#### 9/23 2:30 p.m. ESPN at Kansas

In it's first Big 12 league game, BYU will make its first trip to Lawrence in football on Sept. 23. The Cougars and Jayhawks have only met one other time in football, the 1992 Aloha Bowl. Kansas edged BYU 23-20.

#### 9/29 Cincinnati 8:15 p.m. ESPN In a Friday night special, BYU hosts the Cincinnati Bearcats in

the first Big 12 contest at LaVell Edwards Stadium. BYU holds a 2-0 advantage over Cincinnati, winning on the road in 2016 and in Provo in 2015.

TBA TE	SA
	FBA TE

After a bye week, BYU will renew an old Mountain West rivalry with now Big 12 foe. TCU. The two schools have met 11 times previously, with 6 coming as members of the MW. The Horned Frogs have a 6-5 advantage in the series.

#### 10/21 Texas Tech (Homecoming) TBA TBA

The Cougars' first Homecoming game of the Big 12 era will feature the visiting Texas Tech Red Raiders. BYU and Texas Tech have only met one time in football, way back in 1940. The Red Raiders won a close one 21-20.

#### 10/28 at Texas TBA TBA

Texas last go around in the Big 12 will put BYU, a recent foe back on its schedule. The Cougars have had the Longhorns number the last two meetings, thanks to Taysom Hill. Former BYU QB Steve Sarkisian leads Texas in its final Big 12 year.

#### 11/4at West Virginia TRΔ TRΔ

Its longest road trip of the year, BYU takes on West Virginia and Milan Puskar Field to start November. The Cougars and Mountaineers met previously at FedEx Field in Washington in 2016 where West Virginia held on for a 35-32 win.

#### 11/11 Iowa State TBA TBA

The Cougars return home to host Iowa State. The two schools will match up for the first time in about a half century with BYU looking for its first win after a four-game series from 1968-1974

#### 11/18 Oklahoma TBA

Senior night will have a different feel in 2023 with Oklahoma coming to Provo for the first time ever. The Cougars own a 2-0 record against the Sooners, with the most recent win in 2009 at Dallas Cowboys Stadium

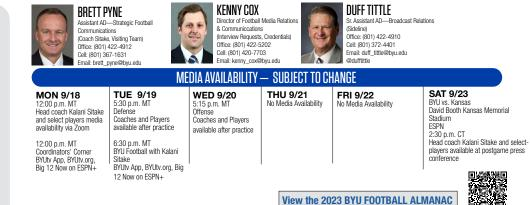
TBA

#### 11/25 at Oklahoma State TBA TBA

BYU will end the regular season after Thanksgiving by heading to Boone Pickens Stadium to face Oklahoma State. The Cougars played the Cowboys in BYU's first bowl game and again in 1976, dropping both contests to Oklahoma State.

# **MEDIA INFORMATION - 2**





## WEEKLY GAME NOTES

Thank you for your coverage of BYU football for the 2023 season. These game notes have been designed to provide local, regional and national media with useful information about the BYU football program, specific to this week's game. Additional information on BYU's history and tradition, along with much more in-depth team information can be found at BYUCougars.com. Should you need additional information such as photographs, video or other inquiries, please contact a member of the BYU Athletic Communications staff.

### SOCIAL MEDIA

BYU AthleticsTwitter : @BYUcougars

BYU Football Twitter: @BYUFootball

BYU Game Notes Twitter: @BYUgamenotes (Follow this account for the most up-to-date notes and milestones during games)

BYU Athletic Communications: @BYUCougarsPR (Follow this account for news and press releases)

Instagram: BYUcougars, BYUfootball

Facebook: BYU Football

Head coach Kalani Sitake: @kalanifsitake Use the hashtags: #BYUFootball #GoCougs

## BYUCOUGARS.COM

Please visit byucougars.com for press releases, updated player and coach bios, statistics, game notes, press conference transcripts and schedules. In addition, the site features numerous video highlights, interviews and features posted daily.

### COLLEGE PRESS BOX

Collegepressbox.com is the official media website for BYU football and all FBS schools. Users may access and download weekly game notes, quotes, statistics, media guides, headshots, logos and more for BYU and other FBS schools. Login information will be distributed to accredited media or you can apply for a password by sending an email to password@collegepressbox.com.

## LIVE RADIO AND STREAMING

Listen to Greg Wrubell, Hans Olsen and Mitchell Juergens as they present radio play-by-play on BYU Radio. Broadcasts can be heard via BYU Radio SiriusXM 143/KSL Newsradio 1160 AM/102.7 FM and network affiliates in Utah and Idaho. Live audio is also streamed at BYURadio.org and on the BYU Radio App.

## BYUTV PREGAME AND POSTGAME SHOWS

Watch the football pregame show Countdown to Kickoff two hours before every kickoff and after the game tune into BYU Football Postgame on BYUtv and byutv.org.

## MEDIA AVAILABILITY

If you have a specific interview request for the week's availability sessions for defense and offense send to Kenny Cox (kenny cox@byu.edu) no later than 24 hours before each media availability session. The requests help determine the interviews for the week in the general zoom or smaller group or individual Zoom depending on the requests and the player/coach availability.

## ATHLETIC STAFF INTERVIEWS

Interview requests for director of athletics Tom Holmoe or any other member of the athletic administration should be directed to associate director of athletics for communications Jon McBride at jonathanmcbride@byu.edu.

## POSTGAME MEDIA AVAILABILITY

After home games, postgame press conference will be conducted in person at LaVell Edwards Stadium. At the discretion of the visiting team, opponent interviews will be conducted in person in the visiting media room. Coach Sitake and select players will be available following the NCAA mandatory cooling off period. A direct video feed will also be sent to the press box from the BYU postgame press conference. A basic transcript of Sitake's comments from the postgame press conference will be provided with additional player quotes upon availability. For road games, BYU will conduct interviews in-person as directed by site host.

## POLICY REMINDERS

Other than during the recognized interview times indicated, interviews and information inquiries must be initiated and arranged through the Athletic Communications office prior to being conducted. Media members should not contact directly BYU players, coaches, support staff or other athletic department personnel for any reason. Some players may not be available depending on circumstances such as classes, exams or other obligations. We sup-port and maintain the philosophy that reports submitted via blog, Twitter or any other form of social media or mass communication should maintain the same standards of professional conduct, judgment and ethics as would any reports broadcast or published by your organization under the scrutiny of standard professional editorial guidelines and principles. We request your cooperation in our efforts to maintain a professional environment.






# **ABOUT THE PROGRAM - 3**

## THIS IS COUGAR COUNTRY

- Entering 2023, the Cougars rank No. 8 in total wins over the past 50 seasons, winning 431 games. Only Ohio State, Oklahoma, Alabama, Georgia, Nebraska, Michigan and Penn State have won more. Over the past 11 seasons during BYU's run as an independent, the Cougars went 99-56, ranking No. 18 in college football in total wins the last 11 years.
- After attending its 40th bowl game last season, BYU ranks No. 20 in bowl invitations.
- The Cougars have also spent 266 weeks in the Associated Press Top 25, ranking No. 36 overall in college football.
- BYU boasts 23 total conference championships in its history, which ranks No. 15 in college football history.
- Players at BYU have won the Heisman Trophy, Maxwell Award, Doak Walker Award, Outland Trophy, Sammy Baugh and Davey O'Brien Awards.
- BYU has had 14 consensus All-Americans and touts seven College Football Hall of Fame members, including legendary head coach LaVell Edwards.
- BYU won the 1984 National Championship, one of just 42 schools to claim a title.



## REMEMBERING LAVELL EDWARDS

Legendary BYU head football coach LaVell Edwards passed away Dec. 29, 2016 at the age of 86 surrounded by his wife Patti and their family.

Edwards, a coaching icon in college football, led the Cougars for 29 seasons from 1972 to 2000. He amassed 257 victories, which ranks eighth in NCAA Division I history. In addition, Edwards led BYU to the 1984 National Championship and was inducted into the College Football Hall of Fame in 2004. Before Edwards, BYU had won just 173 games in over 49 seasons and had never been to a bowl game. Since Edwards, the Cougars have won 438 games and attended 40 bowl games.

Known for his stoic sideline demeanor and quick-witted humor, Edwards was once labeled by USA Today as a "national coaching treasure." Beloved not only in coaching circles and all of Cougar Nation, but especially by the many hundreds of players under his tutelage, including current head coach Kalani Sitake who was a fullback and team captain for the Cougars.

## POLYNESIAN PIPELINE

The Polynesian Islands have become a hotbed for recruiting in recent years, but BYU has been one of the pioneers in bringing these players from Tonga, Samoa, the Hawaiian Islands and all of Polynesia to the forefront of college football since the early 1950s. About 40 members of the current roster are of Polynesian descent.

Kalani Sitake was named BYU's 14th head coach on Dec. 19, 2015, becoming the first Tongan head football coach in the NCAA. His staff includes Polynesians Fesi Sitake Harvey Unga, Justin Ena, Jack Damuni, Al Pupunu and Vince Feula.

## FORMER PLAYERS ON STAFF

There are 17 former BYU football players on the football and athletic administration staff. Members of the staff were part of Cougar teams that won the 1980 "Miracle Bowl," the 1984 National Championship, 1996 Cotton Bowl along with many other accolades.

Tom Holmoe	DB DB	1978-82	Athletic Director
Kalani Sitake	RB/FB	1994, 97-00	Head Football Coach
Chad Lewis	TE	1993-96	Associate AD/Development
Lee Johnson	Р	1980-84	Assistant Development Director
Robbie Bosco	QB	1981-85	Varsity Club/Development
Fui Vakapuna	RB	2002-03, 06-08	Assistant to the AD
Aaron Roderick	WR	1996-98	Pass Game Coordinator/Quarterbacks
Jernaro Gilford	DB	1999-03	Cornerbacks
Justin Ena	LB	1997-01	Linebackers
Kelly Poppinga	LB	2006-07	Special Teams Coordinator/DE
Harvey Unga	RB	2006-09	Running backs
Jack Damuni	DB	1993-94	Director of Football Relations
Vince Feula	DL	2004-05	Director of Recruiting
Jan Jorgensen	DL	2005-2009	Football Analyst
Gavin Fowler	DB	2011, 14-18	Football Analyst
Coleby Clawson	LB	2008-09	Director of FB Athletic Performance
Terrance Motley	OL	2011	Director of FB Rehabilitation



## LAVELL EDWARDS STADIUM

LaVell Edwards Stadium with its 63,470-seat capacity is home to BYU football. Originally Cougar Stadium, it was built in 1964 and seated 30,000. It was expanded in 1982 to seat 65,000 permanent seats before official capacity became 63,470 after various refurbishments. It was renamed LaVell Edwards Stadium in 2000 at Coach Edwards' final home game of his career. *Stadium record: 258-83 (.757)* 2023: 2-0

# FAMILY AFFAIR

# FATHERS AND SONS

BYU has a family legacy unique to many other institutions. This year's squad features 12 players with fathers who		BROTHERS IN ARMS BYU also has five sets of brothers on the current roster		
	also played football at		Daley	Michael and John Henry
	Raider Damuni, S	Jack Damuni S (1993-94)	Moa Rehkow	Aisea and Sione Ryan and Landon
	Cade Fennegen, QB	Garth Fennegan DB (1990-93)	Rex Riggs	Isaac and Preston Austin and Dalton
	Brayden Keim, OL	Mike Keim OL (1987-90)	MARRIED PLAY	
	Marcus McKenzie, C	RB (1996-97)		nembers of the team ed and 10 have children.
	Hobbs Nyberg, WR	Brent Nyberg WR (1989-90)		
	Connor Pay, OL	Garry Pay, OL (1986, 89-92)	21.7 years old	ge of BYU's player is entering the 2023
	Bentley Redden, TE	Matt Redden DE (1989-92095)	during fall carr	youngest player was 17 np and turned 18 just be-
	Isaac, Preston Rex,	Byron Rex TE (1986, 89-92)		n started while its oldest ring the season.
	Quenton Rice, DB	Rodney Rice DB (1986-88)		
	Chase Roberts, WR	Kyle Roberts DB (1987, 90-93)		
	Petey Tuipulotu, S	Peter Tuipulotu RB (1987-91)		

# HONORING SIONE VEIKOSO

BYU offensive lineman Sione Veikoso passed away Dec. 30, 2022 in a tragic construction accident in his hometown of Kailua., Hawai'i. Sione, a 6-foot-7, 305-pound offensive lineman, played in one game in 2022 as a redshirt freshman after transferring from Arizona State. He played in one game for the Sun Devils during a redshirt 2021 season. Sione, 22 years old, prepped at Kailua High School in Hawai'i, and later served a full-time mission for The Church of Jesus Christ of Latter-day Saints in Manaus, Brazil, from 2018-20. The team honors him for the 2023 season with a special "72" helmet sticker, a flag carried by a member of the team each game and with a "72" jersey graphic on the lower wall of the stands in the southeast corner of LaVell Edwards Stadium by the BYU tunnel to the locker room. The team will also keep his locker open, with his name and equipment in it for the 2023 season.

# FAITH, FOOTBALL, MISSIONS - 4

## THE CHURCH OF JESUS CHRIST OF LATTER-DAY SAINTS

The Church of Jesus Christ of Latter-day Saints is a worldwide faith of over 17 million members centered on the belief that everyone on earth is a son or daughter of a loving God and that His Son, Jesus Christ, saved the world from sin and death. Jesus Christ invites all of God's children to come unto, follow, and become more like Him. The Church has over 30,000 congregations in more than 160 countries and territories.

## BYU'S HISTORY

The establishment of the Brigham Young Academy in 1875 offered an academically stimulating and gospel-oriented education to 29 students. The one-acre school grounds presided over by Karl G. Maeser have since developed into nearly 600 acres and more than 300 buildings. Today, BYU provides an outstanding education in an atmosphere consistent with the standards and principles of its sponsor, The Church of Jesus Christ of Latter-day Saints. The University is widely recognized for its deep commitments to inspired religious values and rigorous intellectual learning.

## MISSIONS

Missionary service has been a staple within the BYU football program since its inception. Nearly half of all current BYU football players have served full-time, voluntary missions for The Church of Jesus Christ of Latter-day Saints. That is routinely the case. While those within the Church understand the details of what a mission entails, they can be foreign to those not of the faith.

The Church's missionary program is one of its most recognized characteristics. Latter-day Saint missionaries can be seen on the streets of hundreds of major cities in the world as well as in thousands of smaller communities. Missions last 18 months to two years. They are voluntary and self-funded. BYU student-athletes who chose to serve missions do so out of a love for Jesus Christ and a desire to serve others. Some BYU student-athletes elect to fulfill their missionary service after they graduate high school and defer their enrollment to BYU. Others take a break from studying and competing at BYU and perform their missionary service partway through their time as a student-athlete. Missionaries receive their assignment from Church headquarters and are sent to countries all throughout the world where governments allow the Church to operate. Missionaries do not request their area of assignment and do not know beforehand whether they will be required to learn a language. Due in part to the many international missionary service experiences among BYU students, more than 60 percent of the BYU student body speaks a second language.

- 65 players on the current roster served missions
- They served in 29 different countries
- They speak 16 different languages
- 54 players speak a language other than English

We request that those referring to missions use terms such as as "serving a mission," "full-time mission," "two-year mission," "missionary service," "Latter-day Saint mission," and "a mission for The Church of Jesus Christ of Latter-day Saints." We request that those referring to missions do not refer to missions as "mission trips," "Mormon missions" or "LDS missions." More information about using the full name of The Church of Jesus Christ of Latter-day Saints in the Church's style guide.

## HONOR CODE

The Honor Code helps maintain this learning environment. Initiated by students in 1949, the Honor Code helps accomplish the mission to build disciples of Jesus Christ. As faculty, administration, staff, and students voluntarily commit to conduct their lives in accordance with the principles of the gospel of Jesus Christ, they strive to maintain the highest standards in their personal conduct regarding honor, integrity, morality, and consideration of others.



Wide receiver Koa Eldredge served in Milwaukee, Wisconsin, but served in a Hmong community learning the language and culture



Running back Enoch Nawahine spent his service in Zambia (Africa) and learned to speak Chichewa.



Linebacker Ace Kaufusi served in San Jose, California, speaking English.



Linebacker Max Tooley went to the London, England mission but served among the Chinese, learning the language.

# Players on the 2023 team who have served missions

Chaz Ah You	Rancho Cucamonga, California		
Talan Alfrey	Uruguay - Spanish		
Tyler Batty	Madrid, Spain - Spanish		
Jacob Boren	Pittsburgh, Pennsylvania		
Ty Burke	Neuquen, Argentina - Spanish		
Ben Bywater	Guatamala City - Spanish		
John Henry Daley	Brasilia, Brazil - Portuguese		
Michael Daley	Montevideo, Uruguay - Spanish		
Raider Damuni	Oakland, California - Tongan		
	apore and Malaysia - Malay and Chinese		
Wyatt Dawe	Birmingham, Alabama		
Devin Downing	Eugene, Oregon		
Matthias Dunn	Cordoba, Argentina - Spanish Milwaukee, Wisconsin - Hmong		
Koa Eldridge Ethan Erickson	, 0		
Mason Fakahua	Tokyo, Japan - Japanese Auckland New Zealand - Tongan		
Cade Fennegan	Rosario, Argentina - Spanish		
Will Ferrin	Vancouver, Canada		
Lucky Finau	Birmingham, Alabama		
Isaiah Glasker	Montevideo, Uruguay - Spanish		
Talmage Gunther	Harare, Zimbabwe - Shona and Ndebele		
Jake Griffin	Durban, South Africa		
Cole Hagen	Washington, DC - Spanish		
Ammon Hanneman			
Caden Haws	St. George, Utah		
Nukuluve Helu	Fresno, California - Tongan		
Weston Jones	San Diego, California - Spanish		
Ace Kaufusi	San Jose, California		
Brayden Keim	Scotland and Ireland		
Kasen Krebs	Boston, Massachusetts - Portuguese		
David Latu	San Jose, California		
Tyler Little	Conception, Chile - Spanish		
Logan Lutui	Auckland, New Zealand - Tongan		
Atunaisa Mahe	Nuku'alofa, Tonga - Tongan		
Sonny Makasini	Nuku'alofa, Tonga - Tongan		
Marcus McKenzie	Little Rock, Arkansas		
Bruce Mitchell	Seattle, Washington		
Sione Moa	Kingston, Jamaica - Patwa		
Simi Moala	Nuku'alofa, Tonga - Tongan		
Kade Moore	Phnom Penh, Cambodia - Cambodian		
Enoch Nawahine	Lusaka, Zambia - Chichewa		
Connor Pay Ray Paulo	Washington, DC Atlanta, Georgia		
Morgan Pyper	Milan, Italy - Italian		
Bentley Redden	Tokyo, Japan - Japanese		
Landon Rehkow	Las Vegas, Nevada		
Ryan Rehkow	London, England		
Isaac Rex	Samoa - Samoan		
Preston Rex	Osorno, Chile - Spanish		
Austin Riggs	Zimbabwe - Ndeble, Xhosa and Shona		
Dalton Riggs	Nuku'alofa, Tonga - Tongan		
Chase Roberts	Calgary, Canada - Tagalog		
Hinckley Ropati	Quezon City, Phillippines - Tagalog		
Bodie Schoonover	Cape Town, South Africa		
Nuuletau Sellesin	Houston, Texas - Spanish		
Ethan Slade	Santiago, Chile - Spanish		
Justen Smith	Buenos Aires, Argentina - Spanish		
Mata'ava Ta'ase	Tokyo, Japan - Japanese		
Malae Tanuvasa	Reno, Nevada		
Max Tooley	London, England - Cantonese		
Petey Tuipulotu	San José, Costa Rica - Spanish		
Tanner Wall	Maceio, Brazil - Portuguese		
Crew Wakely	Dallas, Texas		
Ben Ward	Cordoba, Argentina - Spanish		
Coaches who have served missions			
Kalani Sitake	Oakland, California		

Kalani Sitake
Jay Hill
Aaron Roderick
Fesi Sitake
Kelly Popinga
Sione Po'uha
Steve Clark

261 160 11119910119
Oakland, California
Puerto Rico - Spanish
Bogata, Colombia - Spanish
Riverside, California
Ecuador - Spanish
Pittsburgh, Pennsylvania
Lima, Peru - Spanish

# THE BIG 12 CONFERENCE/POLLS – 5

	BIG 12 STANDINGS											
TEAM	BIG 12	PCT.	HOME	AWAY	NEUTRAL	STREAK	OVERALL	PCT.	HOME	AWAY	NEUTRAL	STREAK
TCU	1-0	1.000	0-0	1-0	0-0	W1	2-1	.667	1-1	1-0	0-0	W2
BYU	0-0	.000	0-0	0-0	0-0		3-0	1.000	2-0	1-0	0-0	W3
Kansas	0-0	.000	0-0	0-0	0-0		3-0	1.000	2-0	1-0	0-0	W3
Oklahoma	0-0	.000	0-0	0-0	0-0		3-0	1.000	2-0	1-0	0-0	W3
Texas	0-0	.000	0-0	0-0	0-0		3-0	1.000	2-0	1-0	0-0	W3
UCF	0-0	.000	0-0	0-0	0-0		3-0	1.000	2-0	1-0	0-0	W3
Cincinnati	0-0	.000	0-0	0-0	0-0		2-1	.667	1-1	1-0	0-0	L1
Kansas State	0-0	.000	0-0	0-0	0-0		2-1	.667	2-0	0-1	0-0	L1
Oklahoma State	0-0	.000	0-0	0-0	0-0		2-1	.667	1-1	1-0	0-0	L1
West Virginia	0-0	.000	0-0	0-0	0-0		2-1	.667	2-0	0-1	0-0	W2
Baylor	0-0	.000	0-0	0-0	0-0		1-2	.333	1-2	0-0	0-0	W1
Iowa State	0-0	.000	0-0	0-0	0-0		1-2	.333	1-1	0-1	0-0	L2
Texas Tech	0-0	.000	0-0	0-0	0-0		1-2	.333	1-1	0-1	0-0	W1
Houston	0-1	.000	0-1	0-0	0-0	L1	1-2	.333	1-1	0-1	0-0	L2

## FIRST YEAR IN THE BIG 12 CONFERENCE

BYU embarks on its inaugural season as a member of the Big 12 Conference after 12 years as an independent program. The Cougars finished the Independence Era with a record of 99-56. The 99 wins tied for No. 18 in college football over those 11 seasons. The Cougars enter the league, along with newcomers Cincinnati, Houston and UCF, looking to make an immediate competitive impact. BYU has faced every member of the current Big 12 makeup, with an all-time record of 24-23 against members of the conference.

## **BIG 12 BIOGRAPHY**

The Big 12 enters its 28th year as one of the nation's premier athletic conferences under the direction of Commissioner Brett Yormark. In his brief time at the helm, Yormark has elevated the Conference to new heights, placing an emphasis on marketing, brand building and storytelling that has resonated across the college athletics landscape. The Big 12 is comprised of 14 institutions after welcoming BYU, UCF, Cincinnati and Houston on July 1, 2023. TCU and West Virginia were the first new additions since inception when they joined the league on July 1, 2012. Baylor, Iowa State, Kansas, Kansas State, Oklahoma, Oklahoma State, Texas and Texas Tech are legacy members. In 2024, the Big 12 will add Utah, Colorado, Arizona and Arizona State as Texas and Oklahoma will depart for the SEC, giving the Big 12 a total of 16 member institutions for the 2024 season.

The 2022-23 academic year saw the Conference reach new frontiers with TCU becoming the first league school to reach the College Football Playoff National Championship game. Texas captured the NCAA Women's Volleyball title as well as the Women's Outdoor Track & Field national championship. Oklahoma earned its second straight NCAA Women's Gymnastics trophy and was crowned Women's College World Series champions for the third consecutive season. NCAA Championship runner-up finishes were notched by Oklahoma State Men's Cross Country, Texas Women's Swimming & Diving and UT Women's Indoor Track & Field. NCAA individual titles were collected by 23 student-athletes. The Big 12 tied its own record as the only league to place 70 percent of men's basketball teams in the NCAA Championship and 80 percent of football squads in bowl games in the same academic year, also accomplishing the feat in 2017-18.

				BI	G 12 C(	OMPO	SITE S(	CHEDU	LE					
	9/02	9/09	9/16	9/23	9/30	10/07	10/14	10/21	10/28	11/04	11/11	11/18	11/25	12/02
剧	æ	벙	1	$\mathbf{Y}$	U.	T	BYE	Ë	s 🔤	H	a)	TCU	*	
	S.			<b>é</b>	<b>ٿ</b> (۳n)	BYE	TCU	T	¥	≽	STATE	ð		
Upp	(Thus)	¢	V	હિ	围	\$	BYE	Ð	*	Ë	<u>#\$7</u>	M	Ч	DRI
Ë	<u>EKU</u>	Pat	M	Ð	(Fri)	BYE		Ð	<u>eş</u> t	U.S.F	ч	≽	<b>\$</b>	PEPPER
H	*	R	TCU	S.H	Ŧ	BYE	(Thuri)	<b>`</b>	5	Ð	Ë	<u>eş</u>	j.	
STATE	***			<u></u>	Ð	TCU	Ë	BYE	野	\$	•••	$\mathbf{Y}$	ß	BIG 12
<b>\$</b>	(Thurs)	I	***		$\mathbf{Y}$	U.F	<u>eş</u>	BYE	Q	s	T	3	<u> </u>	
5	<b>Repu</b>	T		U.F	BYE	(FT)	Ŧ	TCU	Ч	<b>*</b>	剧	\$	STATE	FOOTBALL
Q	۲	•	Tulsa	<u>Ĉ</u>	STATE	(Dallas)	BYE	UZF	s	<u>eş</u> a	*		TCU	
<b>L</b>	6	¥		1	BYE	<b>6</b> 00	\$	❤	<b>Ë</b>	Ð	Tr-	H		HAME
TCU	P	*	Ч	4	*		٢	3	BYE	(Thurs)	$\mathbf{Y}$	P	e E	CHAMPIONSHIP
$\mathbf{\tilde{\mathbf{A}}}$	R	0	*	Ð	\$	(Dafas)	BYE	ч		€.	TCU	*	<b>T</b> (P1)	SHIP
T	-	0	<b>\$</b>	≯	ч	野	k	V	BYE	TCU (Thuri)	\$	U.S.	e e	
*	٢	b	Patt	T	TCU	BYE	(Thurn)	<u>#\$7</u>	U.S.		Ð	<u>Ĉ</u>	Ð	

RK	TEAN	1	REC	PTS	TREND
1	G	Georgia (57)	3-0	1566	-
2	M	Michigan (2)	3-0	1481	-
3	¥	Texas (3)	3-0	1380	<b>↑</b> 1
4	0	Florida State (1)	3-0	1378	↓1
5	돈	USC	3-0	1296	
6		Ohio State	3-0	1291	
7	0	Penn State	3-0	1217	-
3	w	Washington	3-0	1194	-
)	棘	Notre Dame	4-0	1066	
10	0	Oregon	3-0	942	13
11	ΨJ	Utah	3-0	921	↑1
12	LSU	LSU	2-1	805	<b>↑</b> 2
13	A	Alabama	2-1	796	43
14		Oregon State	3-0	715	↑2
15	-	Ole Miss	3-0	657	<b>†</b> 2
16	Ð	Oklahoma	3-0	606	↑3
17	63	North Carolina	3-0	567	↑3
18	D	Duke	3-0	530	13
19	P	Colorado	3-0	509	↓1
20	U	Miami	3-0	359	<b>↑</b> 2
21	A.	Washington State	3-0	278	<b>†</b> 2
22	Ucla	UCLA	3-0	204	↑2
23	т	Tennessee	2-1	198	↓ 12
24	-	Iowa	3-0	125	1
25		Florida	2-1	103	NR

Others receiving votes: Clemson 76, Missouri 72, Kansas State 54, TCU 21, Fresno State 17, Kansas 15, Tulane 13, Kentucky 10, Maryland 4, BYU 3, Wisconsin 2, Syracuse 2, Louisville 1, Auburn 1

Dropped from rankings: Kansas State 15

### **AFCA Coaches Poll**

RK	TEAN	4	REC	PTS	TREND
1	G	Georgia (62)	3-0	1598	-
2	M	Michigan (1)	3-0	1514	-
3	3	Florida State	3-0	1396	1.5
4	101	Ohio State (1)	3-0	1394	-
5	÷	USC	3-0	1325	-
6	Y	Texas	3-0	1312	-
7	۲	Penn State	3-0	1224	-
8	w	Washington	3-0	1164	
9	*	Notre Dame	4-0	1044	<b>↑</b> 2
10	屻	Utah	3-0	967	↑2
11	0	Oregon	3-0	946	<b>↑</b> 2
12	A	Alabama	2-1	886	↓2
13	LSU	LSU	2-1	808	个1
14	Ð	Oklahoma	3-0	683	<b>↑</b> 2
15		Oregon State	3-0	660	<b>↑</b> 2
16	-	Ole Miss	3-0	602	13
17	63	North Carolina	3-0	592	<b>†</b> 1
18	П	Duke	3-0	469	↑2
19	P	Colorado	3-0	435	<b>↑</b> 2
20	Т	Tennessee	2-1	362	↓11
21	U	Miami	3-0	298	↑2
22	•	Iowa	3-0	206	<b>1</b> 2
23	-	Clemson	2-1	193	↓1
24	sr.	Washington State	3-0	160	NR
25	Ucla	UCLA	3-0	156	-

Others receiving votes: Kansas State 114. Missouri 44. Fresno State 43. Ones receiving votes: Kansa's state 114, Missouri 44, Presito state 46, Forida 41, Kentucky 28, TCU 26, Maryland 19, Kansas 17, Auburn 16, Texas A&M 11, Syracuse 10, Air Force 9, Tulane 7, UCF 5, Wyoming 3, James Madison 3, Ohio 3, Wake Forest 2, Louisville 2, BYU 1, Memphis 1, Arkansas

Dropped from rankings: Kansas State 15









# Saturday, Sept. 23 | ESPN David Booth Kansas Memorial Stadium (47,233) | Lawrence, KS

**GENERAL INFO** 

University Established: 1866 Enrollment: 27,619

2022 Season: 6-7 (3-6, 7th in the Big 12) – The Jayhawks rode a 5-0 start to finish bowl eligible for the first time since 2008. Despite losing to Arkansas in the AutoZone Liberty Bowl and losing six of its last seven regular season games, Kansas registered memorable wins over West Virginia, Iowa State and No. 18 Oklahoma State. Conference Championships: 5

National Championships: none Bowl Game appearances: 13 All-Time Record: 600-675-58

# COACHING STAFF

Head Coach: Lance Leipold • Third (2021-, 8-17) • Buffalo head coach (2015-21) • Wisconsin-Whitewater head coach (2007-14) • Omaha head coach (2004-06) Played guarterback at Wisconsin-Whitewater (1983-86) Defensive Coordinator: Brian Borland Associate Head Coach/Offensive Coordinator: Andy Kotelnicki Offensive Line: Scott Fuchs Defensive Ends/Special Teams: Taiwo Onatolu Defensive Tackles: Jim Panagos Defensive Backs: Jordan Peterson Wide Receivers: Terrence Samuel Linebackers: Chris Simpson Running Backs: Jonathan Wallace Quarterbacks: Jim Zebrowski

# **BYU-Kansas Series**

All-Time Series: 1-0 (Kansas leads) First Meeting: Kansas 23, No. 25 BYU 20 (Dec. 25, 1992 – Aloha Bowl)

## Did you know?

BYU receiver Darius Lassiter has multiple family ties to Kansas. Darius's father, the late Kwamie Lassiter, played football for the Jayhawks prior to an NFL career with the Arizona Cardinals, St. Louis Rams and San Diego Chargers. Darius's brother, Kwamie II, played receiver at Kansas while another brother, Kwinton, currently plays cornerback for the Jayhawks.

Statistic	National Con		Value	
	Rank	Rank		
3rd Down Conversion Pct (130 ranked)	3	2	0.629	
3rd Down Conversion Pct Defense (130 ranked)	49	9	0.353	
4th Down Conversion Pct (120 ranked)	96	13	0.333	
4th Down Conversion Pct Defense (122 ranked)	56	6	0.500	
Blocked Kicks (11 ranked)				
Blocked Kicks Allowed (126 ranked)	1	1	0	
Blocked Punts (2 ranked)				
Blocked Punts Allowed (118 ranked)	1	1	0	
Completion Percentage (130 ranked)	7	2	0.762	
Defensive TDs (13 ranked)				
Fewest Penalties (130 ranked)	27	2	14	
Fewest Penalties Per Game (130 ranked)	29	2	4.67	
Fewest Penalty Yards (130 ranked)	32	3	122	
Fewest Penalty Yards Per Game (129 ranked)	32	3	40.67	
First Downs Defense (130 ranked)	14	1	43	
First Downs Offense (129 ranked)	22	6	78	
Fumbles Lost (129 ranked)	103	13	3	
Fullibles Lost (129 failled)	105	15	5	
Fumbles Recovered (70 ranked)				
Kickoff Return Defense (130 ranked)	111	11	24.00	
Kickoff Returns (129 ranked)	26	5	25.50	
Net Punting (130 ranked)	70	11	39.00	
Passes Had Intercepted (130 ranked)	14	3	39.00	
Denses Intercented (00 centred)	25	6	4	
Passes Intercepted (99 ranked)	32	6		
Passing Offense (130 ranked) Passing Yards Allowed (130 ranked)	10	2	283.7	
	45	7		
Passing Yards per Completion (130 ranked)		2	13.30	
Punt Return Defense (129 ranked)	8		0.00	
Punt Returns (130 ranked)	129	14	-2.00	
Red Zone Defense (130 ranked)	109	9	1.000	
Red Zone Offense (129 ranked)	23	4	0.938	
Rushing Defense (130 ranked)	59	10	121.0	
Rushing Offense (130 ranked)	15	3	216.7	
Sacks Allowed (130 ranked)	41	6	1.33	
Scoring Defense (130 ranked)	57	9	21.3	
Scoring Offense (130 ranked)	35	6	37.7	
Tackles for Loss Allowed (130 ranked)	20	1	4.00	
Team Passing Efficiency (130 ranked)	17	2	174.62	
Team Passing Efficiency Defense (130 ranked)	47	7	119.82	
Team Sacks (128 ranked)	27	5	3.00	
Team Tackles for Loss (130 ranked)	6	1	9.3	
Time of Possession (130 ranked)	11	2	34:06	
Total Defense (130 ranked)	20	2	273.7	
Total Offense (130 ranked)	17	5	500.3	
Turnover Margin (130 ranked)	58	7	0.00	
Turnovers Gained (123 ranked)	63	9	4	
Turnovers Lost (130 ranked)	60	9	4	
Winning Percentage (125 ranked)	1	1	1.000	

KANSAS	2023 SCHEDULE	
Date	Opponent	<b>Result/Location</b>
Aug. 31	vs. Missouri State	Lawrence, Ks.
Sept. 9	vs. Illinois	Lawrence, Ks.
Sept. 16	at Nevada	Reno, Nev.
Sept. 23	vs. BYU	Lawrence, Ks.
Sept. 30	at Texas	Austin, Texas
Oct. 7	vs. UCF	Lawrence, Ks.
Oct. 14	at Oklahoma State	Stillwater, Okla.
Oct. 28	vs. Oklahoma	Lawrence, Ks.
Nov. 4	at Iowa State	Ames, Iowa
Nov. 11	vs. Texas Tech	Lawrence, Ks.
Nov. 18	vs. Kansas State	Lawrence, Ks.
Nov. 25	at Cincinnati	Cincinnati, Ohio

# **ROSTER/PRONUNCIATION - 7**

NUL	
No.	
0	Epps, Kody Robinson, Jakob Harper, Micah
1	Hill Keanu
2	Bywater, Ben
1 2 2 3 3 4 4 5 5 7 7	Bywater, Ben Roberts, Chase Ah You, Chaz
3 4	Bonnins Aldan
4	Davis, Miles Heckard, Eddie
5	Christensen, Caleb Davis, Miles Heckard, Eddie Lassiter, Darius Garrett, Kamden Ropati, Hinckley
7	Lassiter, Darius Garrett, Kamden Ropati, Hinckley Slovis, Kedon
10 10	Garrett, Kamden Ropati, Hinckley Slovis, Kedon Vongphachanh, AJ Fennegan, Cade Taggart, Harrison Moore, Malik Retzlaff, Jake Bagnah, Isaiah Phillips, Jojo
11 11	Fennegan, Cade
12	Moore, Malik
12 12 13 13	Retzlaff, Jake Bagnah, Isaiah
13 15	Phillips, Jojo Billoups, Nick
15	Ebunoha, Chika
16 16	Ebunoha, Chika Glasker, Isaiah Hagen, Cole Marion, Keelan
17 17	Marion, Keelan Rex, Preston
18	
18 19 19	Kaufusi, Ace Bamba, Mory Bowers, Jackson Boren, Jacob Smith, Deion
19 20	Bowers, Jackson
20	Smith, Deion
21 21 22	Flowers, Dylan Nawahine, Enoch Fakahua, Mason
22	Fakahua, Mason Hannemann, Ammon
23	Nyberg, Hobbs
24 25	Renkow, Ryan Alfrey, Talan
26 27	Slade, Ethan
27 28	Wall, Tanner
29 29	Fakahua, Mason Hannemann, Ammon Nyberg, Hobbs Rehkow, Ryan Alfrey, Talan Slade, Ethan Martin, LJ Wall, Tanner Dunlap, Jayden Hill, Jake Hall, Miles Helu, Nukuluve
30	Hall, Miles Helu, Nukuluve
30 30	Helu, Nukuluve Rice, Quenton Doe, Kevin Tooley, Max
31	Doe, Kevin Tooley, Max
32 32	McKenzie, Marcus Burke, Ty Damuni, Raider Kaufusi, Maika
33 34	Damuni, Raider
25	AIICH, ZIUH
35 36	Redden, Bentley Gunther, Talmage
30	JOHNSON, EVAN
37 37 38	Kapisi, Jordan Tanuvasa, Malae Wakley, Crew
38 39	Wakley, Crew Rehkow, Landon
41	Moa. Sione
42 42	Paulo, Ray Tuipulotu, Petey
43 44	Danielson, Naseri Ferrin, Will
45 46	Daley, Michael
47	Ferrin, Will Daley, Michael Daley, John Henry Riggs, Dalton Schoonover, Bodie
48 49	Coleman Nason
49 50	Finau, Lucky Krebs, Kason Makasini, Sonny
51 52	Makasini, Sonny
53	Ward, Ben Jackson, Fisher
54 54	Jackson, Fisher Esera, Siale Maile, Paul Paulo, Joseph Eichera, Iako
55 56	Paulo, Joseph
56	Eichorn, Jake Sellesin, Nuuletau
58 59	Moa, Aisea Lutui, Logan
60 61	Lutui, Logan Little, Tyler Lapuaho, Weylin
62	Mahe, Atunaisa Keim, Brayden
64 65	Fitzgerald, lan
68 69	Fitzgerald, lan Falaniko, Peter Moala, Simi
70	Pay, Connor
70 73 74	Pay, Connor Jones, Weston Ostler, Trevin Dawe, Sam Etienne, Caleb Griffin, Jake Suamataia, Kingsley Chidester, Kaden Eidredge, Koa Kingston, Parker Rex, Isaac Riggs, Austin
75 76	Dawe, Sam Etienne, Caleb
77 78	Griffin, Jake
79	Chidester, Kaden
80 82	Eldredge, Koa Kingston, Parker
83 84	Rex, Isaac
85	Olsen, Anthony
86 87	Frickson, Ethan
88	Downing, Devin Moore Kade
89 90	Latu, David
91 92	Hex, Isaac Riggs, Austin Olsen, Anthony Henry, Dom Erickson, Ethan Downing, Devin Moore, Kade Latu, David Cravens, Jackson Batty, Tyler Mangelson, Blake
93 94	Mangelson, Blake Nelson, John
95	Nelson, John Haws, Caden Mitchell, Bruce
96 97	Dunn, Matthias
98 99	Mitchell, Bruce Dunn, Matthias Dawe, Wyatt Singh, Joshua Ta'ase, Mata'ava
99	Ta'ase, Mata'ava

Р	os.	<b>#</b> 3	NAME Ah You, Chaz	POS. LB	<b>НТ.</b> 6-2	<b>WT.</b> 220	<b>YR.</b> R-Sr.	HOMETOWN/LAST SCHOOL Saratoga Springs, UT/Westlake HS
W	'R	25 35	Alfrey, Talan Allen, Zion	S CB	6-2 6-1	205 160	R-So. R-Fr.	Auburn, WA / Auburn Mountainview H Stockton, CA / Manteca HS
S		13	Bagnah, Isaiah	DE	6-4	235	R-Jr.	Lethbridge, Can. / Boise State
W		19 92	Bamba, Mory Batty, Tyler	CB DE	6-3 6-5	185 270	R-Jr. Jr.	Menomonee Falls, WI / Tyler JC Payson, UT / Payson HS
W	′R	15	Billoups, Nick	QB	6-1	200	R-So.	San Clemente, CA / San Clemente HS
LE		20 19	Boren, Jacob Bowers, Jackson	CB TE	5-9 6-5	175 245	Sr. Fr.	Salt Lake City, UT / Highland HS Mesa, AZ / Mountainview HS
CI	B	32 18	Burke, Ty Burton, Burdon	S QB	6-1 6-2	180 205	Fr. Fr.	Syracuse, UT / Syracuse HS Springville, UT / Springville HS
CI	B	2 79	Burton, Ryder Bywater, Ben	LB	6-3	235	R-Jr.	Salt Lake City, UT / Olympus HS Richfield, UT / Richfield HS
W		$\frac{79}{4}$	Chidester, Kaden Christensen, Caleb	OL CB	6-8 5-10	300 183	Fr. Jr.	Richfield, UT / Richfield HS Smithfield, UT / Sky View HS
R	B	49	Coleman, Nason	TE	6-2	225	Fr.	Chandler, AZ / Chandler HS
QI Le		91 46	Cravens, Jackson Daley, John Henry	DT DE	6-2 6-5	305 230	R-Sr. Fr.	Provo, UT / Boise State Alpine, UT / Lone Peak HS
QI	B	45	Daley, Michael	DE	6-2	235	R-So.	Alpine, UT / Lone Peak HS
S		33 43	Damuni, Raider Danielson, Naseri	S LB	6-1 6-0	210 205	Fr. Fr.	Provo, UT / Timpview HS Stockton, CA / St. Mary's HS
QI DI		4 75	Davis, Miles	RB OL	6-0 6-3	215 305	R-So. R-Fr.	Las Vegas, NV / Las Vegas HS
W	′R	98	Dawe, Sam Dawe, Wyatt	DL	6-0	295	So.	Spanish Fork, UT /Spanish Fork HS Pleasant Grove, UT / Southern Utah
QI S		31 88	Doe, Kevin Downing, Devin	WR WR	6-3 6-1	190 190	Fr. Fr.	Salt Lake City, UT / East HS American Fork, UT / American Fork H
LE		29 97	Dunlap, Jayden	CB	6-0	173	Jr.	Carson, CA / Cerritos College
W		15	Dunn, Matthias Ebunoha, Chika	K S	6-0 6-0	200 185	Fr. R-Fr.	Heber City, UT/ Wasatch HS Tucson, AZ / Marana HS
S QI	в	56 80	Eichorn, Jake Eldredge, Koa	OL WR	6-5 5-11	295 195	R-So. Fr.	Beaver, UT / Weber State Honolulu, HI / Punahou HS
LE	3	0	Epps, Řody	WR	5-11	187	R-So.	Los Angeles, CA / Mater Dei HS
CI Te		87 54	Erickson, Ethan Esera, Siale	TE LB	6-5 6-3	235 245	R-So. Fr.	Laie, HI / Kahuku HS Provo, UT / Timpview HS
CI	B	76	Etienne, Caleb	OL	6-8	330	R-Jr.	New Orleans, LA / Oklahoma State
CI	B	22 68	Fakahua, Mason Falaniko, Peter	TE OL	6-2 6-3	240 315	Jr. R-Fr.	Cedar City, UT / Cedar City HS St. George, UT / Pine View HS
TE	B	11	Fennegan, Cade	QB	6-2	190	R-So.	St. George, UT / Pine View HS Dallas, TX / Woodrow Wilson HS
LE	3	44 49	Ferrin, Will Finau, Lucky	K LB	6-3 5-11	175 225	R-So. Fr.	Kaysville, UT / Boise State Sandy, UT / Alta HS
W P/	κ κ	65	Fitzgerald, lan Flowers, Dylan	OL CB	6-6 5-11	305 180	R-Sr. R-So.	Hawthorn Woods, IL / Missouri State
S S		21 7	Garrett, Kamden	CB	5-11	185	Sr.	Playa Del Ray, CA / Southern Utah Las Vegas, NV / Weber State
R	В	16 77	Glasker, Isaiah Griffin, Jake	LB OL	6-5 6-5	220 285	R-Fr. Fr.	South Jordan, UT/Bingham HS Mesa, AZ / Red Mountain HS
S Cl	в	36	Gunther, Talmage	WR	5-11	190	R-Jr.	Highland, UT / Lone Peak HS
W	'R	16 30	Hagen, Cole Hall, Miles	QB LB	6-1 6-1	185 205	Fr. Fr.	Draper, UT / Corner Canyon HS St. George, UT / Skyline HS
LE RE		22	Hannemann, Ammon	LB	6-2	218	R-Jr.	Highland, UT / Lone Peak HS
CI		1 95	Harper, Micah Haws, Caden	S DT	5-10 6-2	192 310	R-So. R-Jr.	Chandler, AZ / Basha HS Little Rock, AR / Pulaski Academy
LE	3	5 30	Heckard, Eddie	CB RB	5-10 6-1	190 215	R-Sr. Fr.	Las Vegas, NV / Weber State Tooele, UT / Tooele HS
CI S	В	86	Helu, Nukuluve Henry, Dom	WR	5-11	175	R-Fr.	St. Augustine, FL / Nease HS
S		29 1	Hill, Jake Hill, Keanu	WR WR	6-2 6-4	190 215	Fr. R-Jr.	St. George, UT / Snow Canyon HS Euless, TX / Trinity HS
LE CI		53	Jackson, Fisher	LB	6-5	230	Jr.	South Jordan, UT / Herriman HS
TE W	E IR	36 73	Johnson, Evan Jones, Weston	CB OL	6-0 6-5	175 285	R-Fr. Fr.	Monterey, CA / Stevenson HS Romeo, MI / Romeo HS
CI		37	Kapisi, Jordan	K	6-0	190	Fr.	Honolulu, HI / Punahou HS
K S S		18 34	Kaufusi, Ace Kaufusi, Maika	LB LB	6-4 6-3	218 215	Fr. Fr.	Kahuku, HI / Kahuku HS Cottonwood Heights, UT / Alta HS
Š P/	N	64 82	Keim, Brayden Kingston, Parker	OL WR	6-9 5-11	310 180	R-Jr. R-Fr.	Sandy, UT / Alta HS Layton, UT / Roy HS
LE	3	50	Krebs, Kason	LB	6-0	210	R-Fr.	Sunset Beach, HI / Southern Utah
TE S		61 5	Lapuaho, Weylin Lassiter, Darius	OL WR	6-4 6-3	305 210	So. R-Sr.	South Jordan, UT / Utah State Chandler, AZ / Eastern Michigan
LE	3	90	Latu, David	DT	6-4	300	So.	Bountiful, UT / Snow College
K DI		60 59	Little, Tyler Lutui, Logan	OL DE	6-6 6-2	295 250	R-So. R-Jr.	Gridley, CA / Gridley HS / Butte Colleg West Valley City, UT / Weber State/Hu
DI	E	62	Mahe, Atunaisa	DT	6-1	315	R-Sr.	West Valley City, UT / Weber State/Hu West Jordan, UT / West Jordan HS
LS DI		54 51	Maile, Paul Makasini, Sonny	OL OL	6-2 6-3	300 320	R-Sr. R-Fr.	Salt Lake City, UT / Utah Provo, UT /Timpview HS
TE		93 17	Mangelson, Blake Marion, Keelan	DE WR	6-5 6-0	260 200	Jr. R-So.	Nephi, UT / Juab HS Atlanta, GA / Uconn
LE	3	27	Martin, LJ	RB	6-2	205	Fr.	El Paso, TX / Canutillo HS
01	L	32 96	McKenzie, Marcus Mitchell, Bruce	CB DT	5-11 6-4	172 300	Fr. So.	St. George, UT / Pine View HS Kamas, UT/South Summit HS
LE	3	58	Moa, Aisea	DE	6-2	245	R-Fr.	North Ogden, UT/Weber HS
LE	L	41 69	Moa, Sione Moala, Simi	LB OL	6-1 6-7	230 310	R-So. R-Sr.	North Ogden, UT/Weber HS Inglewood, CA / Utah
01		89 12	Moore, Kade	WR S	5-11 6-0	185 195	R-So.	Lehi, UT / Lehi HS
DI	E	21	Moore, Malik Nawahine, Enoch	RB	5-11	210	R-Sr. R-So.	San Diego, CA / Point Loma HS Kahuku, HI / Utah State
DI DI		94 23	Nelson, John Nyberg, Hobbs	DT WR	6-4 5-10	280 195	Jr. Jr.	Salem, UT / Salem Hills HS Dixie, UT / Dixie HS
0	L	85	Olsen, Anthony	TE	6-4	235	R-Fr.	Salt Lake City, UT / Olympus HS
0I D	T	74 55	Ostler, Trevin Paulo, Joseph	OL OL	6-4 6-8	310 330	R-Fr. Jr.	Bountiful, UT / Bountiful HS San Mateo, CA / College of San Mate
0		42	Paulo, Ray	TE	6-3	330 255	R-Jr.	Pago Pago, Samoa / Allan Hancock C Highland, UT / Lone Peak HS
0	L	70 13	Pay, Connor Phillips, Jojo	OL WR	6-5 6-5	305 195	Jr. Fr.	Lancaster, CA / Sierra Canyon HS
0		35 39	Redden, Bentley	TE P/K	6-5	225 178	Fr.	San Clemente, CA / San Clemente HS Veradale, WA / Central Valley HS
0	L	24	Rehkow, Landon Rehkow, Ryan	P/K	6-1 6-5	235	Fr. Jr.	Spokane, WA / Central Valley HS
01 01	L	12 83	Retzlaff, Jake Rex, Isaac	QB TE	6-1 6-6	205 255	Jr. R-Jr.	Corona, CA / Riverside City College San Clemente, CA / San Clemente HS
01		17	Rex, Preston	S	6-0	193	R-Fr.	San Clemente, CA / San Clemente HS Las Vegas, NV / Faith Lutheran HS
0	L	30 84	Rice, Quenton Riggs, Austin	CB	6-1 6-4	195 230	R-So. Jr.	Las Vegas, NV / Faith Lutheran HS Eagle, ID / Eagle HS
0 W		47	Riggs, Dalton	LS	6-3	230 225	R-Fr.	Eagle, ID / Eagle HS
W	'R	3 2 0	Robbins, Aidan Roberts, Chase	RB WR	6-3 6-4	240 205	R-Jr. R-So.	Louisville, KY / UNLV Highland, UT / American Fork HS
TE	S	0	Robinson, Jakob	CB	5-11	170	Jr.	Orem, UT / Orem HS / Utah State
TE		7 48	Ropati, Hinckley Schoonover, Bodie	RB DE	5-9 6-3	215 250	Sr. R-Fr.	Downey, CA / Cerritos College American Fork, UT / American Fork H
TE	-	56 90	Sellesin, Nuuletau	DE DT	6-1 6-0	247 275	R-So. R-So.	Woods Cross, UT / Weber State Orem, UT / Orem HS
W	'R	26	Singh, Joshua Slade, Ethan	S	6-0	190	R-So.	Orem, UT / Orem HS
D	T	10	Slovis, Kedon Smith, Deion	QB RB	6-3 6-0	215 200	R-Sr. R-Sr.	Scottsdale, AZ / USC/Pittsburgh Houston, TX / Colorado
D' Di		20 78	Suamataia, Kingsley	OL	6-6	325 255	R-So.	Orem, UT/Orem HS
D	E	99 11	Ta'ase, Mata'ava Taggart, Harrison	TE LB	6-3 6-1	255 235	Jr. R-Fr.	Mesa, AZ / Southern Utah Draper, UT / Oregon
D	Т	37	Tanuvasa, Malae	S	6-0	180	Fr.	Highland, UT / Skyridge High School
D. K	Т	31 42	Tooley, Max Tuipulotu, Petey	LB S	6-2 6-3	225 197	R-Sr. R-Fr.	Bountiful, UT / Bountiful HS Fort Mill, SC / Nation Ford HS
DI	L	10 38	Vongphachanh, AJ	LB	6-3	235 200	R-Sr. R-So.	Pasco, WA / Utah State
D' Te		28	Wakley, Crew Wall, Tanner	S S	6-0 6-1	200	R-So.	Sandy, Utah / Utah State Arlington, VA / Yorktown HS
		52	Ward, Ben	OL	6-4	290	R-Jr.	Washington D.C./ Dallastown HS

AST SCHOOL ngs, UT/Westlake HS Auburn Mountainview HS 'Manteca HS	
Auburn Mountainview HS	
Manteca HS	- <b>26</b> -25
alls, WL / Tyler JC	- 22672
Manteca HS in. / Boise State alls, Wi / Tyler JC ayson HS , CA / San Clemente HS UT / Highland HS	
, CA / San Clemente HS	
of / highland hS ountainview HS 'Syracuse HS / Springville HS UT / Olympus HS Richfield HS	
Syracuse HS	Chaz Ah You
UT / Olympus HS	Talan Alfrey
Richfield HS	Isaiah Bagnah
/ SKy VIEW FIS	Mory Bamba
ise State	
one Peak HS	Nick Billoups
npview HS	Daley
St. Mary's HS	Raider Damuni
UT /Spanish Fork HS	Chika Ebunoha
e, UT / Southern Utah	Jake Eichorn
UT / East HS	Siale Esera
Chandler HS sies State one Peak HS one Peak HS one Peak HS moview HS 'St. Mary's HS 'J Las Vegas HS UT /Spanish Fork HS or UT /Southern Utah UT / East HS UT / American Fork HS Zerritos College /Wasatch HS Marana HS	Caleb Etienne
/ Wasatch HS Marana HS	Mason Fakahua
leber State Punahou HS	Peter Falaniko
Punahou HS	Cade Fennegan
CA / Mater Dei HS iku HS	Lucky Finau
npview HS	Ammon Hannemar
LA / Oklahoma State / Cedar City HS	Nukuluve Helu
7 Pine View HS	Ace Kaufusi
IAU IIS pyview HS LA / Oklahoma State / Cedar City HS oddrow Wilson HS Boise State b HS	Maika Kaufusi
	Brayden Keim
ds, IL / Missouri State CA / Southern Utah / Weber State	Weylin Lapuaho
VA / Southern Utan	David Latu
UT/Bingham HS	
d Mountain HS	Logan Lutui
orner Canyon HS	Atunaisa Mahe
/ Skyline HS	
/ Weber State UT/Bingham HS d Mountain HS Lone Peak HS orner Canyon HS / Skyline HS Lone Peak HS Basha HS / Pulask Academy	Sonny Makasini
/ Pulaski Academy	Blake Mangelsor
/ Weber State	Keelan Marion
Basha HS / Vulaski Academy / Weber State poele HS FL / Nease HS / Snow Canyon HS inity HS UT / Herriman HS / Stevenson HS omeo HS	Aisea Moa
/ Snow Canyon HS	Simi Moala
UT / Herriman HS	Malik Moore
/ Stevenson HS	Enoch Nawahine
iomeo HS Punahou HS ahuku HS eights, UT / Alta HS ta HS	Hobbs Nyberg
ahuku HS	
eignts, UT / Alta HS ta HS	Paulo
oy HS	Morgan Pyper
HI / Southern Utah	Ryan Rehkow
Eastern Michigan	Jake Retzlaff
ta HS oy HS HT / Southern Utah UT / Utah State Eastern Michigan Snow College Gidley HS / Butte College didley HS / Butte College didley HS / Butte College UT / Web or State/Hunter HS UT / Web or State/Hunter HS UT / Utah Duriew HS	Aidan Robbins
ty, UT / Weber State/Hunter HS	Hinckley Ropati
ÚT / West Jordan HS	Bodie Schoonove
pview HS	Dule Schoolow
ab HS	Nuuletau Sellesir
ICONN	Joshua Singh
Canutillo HS 7 Pine View HS	Kedon Slovis
uth Summit HS	Kingsley Suamat
7 Pine view HS uth Summit HS UT/Weber HS UT/Weber HS	Malae Tanuvasa
/ Utah i HS i / Point Loma HS	Mata'ava Ta'ase
/ Point Loma HS	
tah State alem Hills HS	Petey Tuipulotu
alem Hills HS ie HS	AJ Vongphachan
ie HS UT / Olympus HS Bountiful HS	Crew Wakley
Bountful HS A/ College of San Mateo immoa / Allan Hancock College Lone Peak HS / Sierra Caryon HS / CA / San Clemente HS / Central Valley HS Werside City College , CA / San Clemente HS / CA / San Clemente HS / Faith Lutheran HS ie HS	Kalani Sitake
amoa / Allan Hancock College	Fesi Sitake
Lone Peak HS	Justin Ena
, CA / San Clemente HS	
/ Central Valley HS	Jernaro Gilford
/ Central Valley HS Riverside City College	Sione Po'uha
, CA / San Clemente HS	Harvey Unga
, CA / San Clemente HS	
le HS	
jle HS	
American Fork HS	BYU will feature e
em HS / Utah State	by a "C" on the je
Cerritos College	men Connor Pay
American Fork HS em HS / Utah State Cerritos College s, UT / American Fork HS UT / Weber State em HS em HS cullSC/Eltsburgh	,
em HS	linebackers Ben E
em HS 7 USC/Pittsburgh	Tyler Batty and co
Colorado	by their teammate
m HS uthern Utah	
regon Skyridge High School	In addition to the e
Skyridge High School	

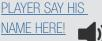


Hannemann

Awe-You Tal-an AL-free BAN-Yah More-ee BOM-bah **Bill-ups** Day-lee Dah-MOO-nee Eye-corn See-all-ay Es-air-uh Ee-tee-en FAH-ka-HOO-ah Fah-la-nee-koh Fenn-uh-gan Fee-now Amm-un Hann-uh-man Kah-foo-see Kah-foo-see Lah-too Loo-TOO-ee AH-too-Nye-suh Ma-hay Mah-kah-see-nee

Makasini Vangelson Main-gull-son Keel-an Marry-an EYE-say-uh Mo-uh See-mee Mo-all-uh Mah-leek Nawahine Ny (like eye)-berg Powl-oo Piper Ree-co Retz-Loff A-Den ROH-pah-tee Schoonover Skoo-nover tau Sellesin Sing KEE-den SLOH-vis ev Suamataia Soo-uh-mah-tah-ee-uh Tanuvasa ava Ta'ase ngphachan Vong-pa-chon Wake-lee FES-ee see-tah-kay FN-Uh Jer-nar-oh See-oh-nay Po-00-ha Oong-ah

# **FEN TO EACH**



Chee-kah Eb-oo-no-hah Noo-koo-loo-vay Hell-oo Kime (Like Dime with a K) Way-lin Lah-poo-ah-ho Ee-nock Nah-wah-hee-nay Noo-oo-leh-tau Sell-eh-sin Mah-lie Tah-noo-vah-suh Mah-TAH-vah Tah-say T00-ee-Poo-loh-too kah-lah-nee see-tah-kay

## CAPTAINS

Il feature eight captains for the 2023 season designated " on the jersey. Quarterback Kedon Slovis, offensive lineonnor Pay and Kingsley Suamataia, tight end Isaac Rex, kers Ben Bywater and AJ Vongphachanh, defensive end Tyler Batty and cornerback Eddie Heckard were all voted captains by their teammates.

In addition to the eight captains, there will be 10 co-captains, including wideouts Kody Epps, Keanu Hill and Chase Roberts, offensive lineman Paul Maile, running back Aidan Robbins, defensive tackle Atunaisa Mahe, linebacker Max Tooley, safety Malik Moore, cornerback Jakob Robinson and punter Ryan Rehkow

# **DEPTH CHART - 8**

QB	10 12 11	<b>OFFEN</b> Kedon Slovis Jake Retzlaff Cade Fennegan	6-3 6-1 6-2	215 205 190	R-Sr. Jr. R-So.	SE
<b>RB</b> -or-	27 3 20	LJ Martin Aidan Robbins Deion Smith	6-2 6-3 6-0	205 240 200	Fr. R-Jr. R-Sr.	<b>N</b> -or-
<b>WR</b> -or- -or-	5 0 82	Darius Lassiter Kody Epps Parker Kingston	6-3 5-11 5-11	200 187 180	R-Sr. R-So. R-Fr.	T
<b>WR</b> -or-	2 13	Chase Roberts Jojo Phillips	6-4 6-5	205 210	R-So. R-Sr.	0E
<b>WR</b> -or-	1 17	Keanu Hill Keelan Marion	6-4 6-0	215 200	R-Jr. R-So.	-or- SAM
TE	83 99 19	Isaac Rex Mata'ava Ta'ase Jackson Bowers	6-6 6-3 6-5	255 255 240	R-Jr. Jr. Fr.	-or- MACK
FB	22 42	Mason Fakahua Ray Paulo	6-2 6-3	240 255	Jr. R-Jr.	
LT	78 69	Kingsley Suamataia Simi Moala	6-6 6-7	325 310	R-So. R-Sr.	-or-
LG	61 65	Weylin Lapuaho Ian Fitzgerald	6-4 6-6	305 305	So. R-Sr.	SS
C	54 70	Paul Maile Connor Pay	6-2 6-5	300 305	R-Sr Jr.	-or- FS
RG	70 60	Connor Pay Tyler Little	6-5 6-6	305 295	Jr. R-So.	-0r- -0r-
RT	76 64	Caleb Etienne Brayden Keim	6-8 6-9	330 310	R-Jr. R-Jr.	CB
		2				СВ
						СВ

Ryan Rehkow Landon Rehkow

Will Ferrin

Will Ferrin

Matthias Dunn

Matthias Dunn

6-5

6-1

6-3

6-0

6-3

6-0

235

178

175

200

175

200

Ρ

K0

PK

24

39

44

97

44

97

-Sr. r. -So.	SE	92 93 48	DEFE Tyler Batty Blake Mangelso Bodie Schoonov	6 n 6	-5 -5 -3	270 260 250	Jr. Jr. R-Fr.
r. -Jr. -Sr.	N -or-	62 95 99	Atunaisa Mahe Caden Haws Joshua Singh	6	-1 -2 -0	315 310 275	R-Sr. R-Jr. R-So.
-Sr. -So. -Fr.	т	91 94 90	Jackson Craven John Nelson David Latu	6	-2 -4 -4	305 280 300	R-Sr. Jr. So.
-So. -Sr. -Jr.	<b>0E</b> -or-	13 45 56	lsaiah Bagnah Michael Daley Nuuletau Selles	6	-4 -2 -1	235 235 247	R-Jr. R-So. R-So.
-So. -Jr.	SAM -or-	10 16 53	AJ Vongphacha Isaiah Glasker Fisher Jackson	6	-3 -5 -5	235 220 230	R-Sr. R-Fr. Jr.
r. r. -Jr.	MACK	X 2 11 54	Ben Bywater Harrison Taggar Siale Esera	t 6	-3 -1 -3	235 235 245	R-Jr. R-Fr. Fr.
-S0. -Sr.	<b>ROVEI</b> -or-	<b>R</b> 31 3 18	Max Tooley Chaz Ah You Ace Kaufusi	6	-2 -2 -4	225 220 218	R-Sr. R-Sr. Fr.
o. -Sr. -Sr	<b>SS</b> -or-	26 38 33	Ethan Slade Crew Wakley Raider Damuni	6	-0 -0 -1	190 200 210	R-So. R-So. Fr.
r. r. -So.	<b>FS</b> -or- -or-	28 12 15 17	Tanner Wall Malik Moore Chika Ebunoha Preston Rex	6 6	-1 -0 -0 -0	200 195 185 193	R-So. R-Sr. R-Fr. R-Fr.
-Jr. -Jr.	CB	7 4	Kamden Garrett Caleb Christens		-11 -10	185 183	Sr. Jr.
	CB	0 36	Jakob Robinson Evan Johnson		-11 -0	170 175	Jr. R-Fr.
	CB	5 19 27	Eddie Heckard Mory Bamba Marcus McKenz	6	-10 -3 -11	190 185 172	R-Sr. R-Jr. Fr.
<b>SPECIALI</b> Jr. Fr.	STS H	24 39	Ryan Rehkow Landon Rehkow	6-5 6-1	235 178		Jr. Fr.
R-So Fr.	LS	84 47	Austin Riggs Dalton Riggs	6-4 6-3	23( 22:		Jr. R-Fr.
R-So Fr.	RET	23 82 36 17	Hobbs Nyberg Parker Kingston Talmage Gunther Keelan Marion	5-10 5-11 5-11 6-0	199 180 190 200	) I ) I	Jr. R-Fr. R-Jr. R-So.



# **SCORING DRIVES & SUPERLATIVES - 9**



		2023 SCORING DRIVES	
<b>QTR</b>	OPP.	SCORING PLAY	PLAYS-YDS-TOP
1	SAM HOUSTON	Kedon Slovis 5-yard run (Will Ferrin kick)	8-50-2:54
4	SAM HOUSTON	Kedon Slovis 1-yard run (Will Ferrin kick)	11-55-4:56
1	Southern Utah	Isaac Rex 20-yard pass from Kedon Slovis (Will Ferrin kick missed)	9-85-4:23
2	Southern Utah	Keanu Hill 8-yard pass from Kedon Slovis (Will Ferrin kick)	5-36-2:12
2	Southern Utah	Darius Lassiter 42-yard pass from Kedon Slovis (Will Ferrin kick)	8-78-4:22
2	Southern Utah	Deion Smith 2-yard run (Will Ferrin kick)	3-70-0:37
3	Southern Utah	Kedon Slovis 6-yard run (Will Ferrin kick)	7-72-3:25
4	Southern Utah	Chase Roberts 39-yard pass from Kedon Slovis (Will Ferrin kick)	1-39-0:09
1	Arkansas	Deion Smith 37-yard pass from Parker Kingsston (Will Ferrin kick)	2-53-0:53
1	Arkansas	LJ Martin 45-yard run (Will Ferrin kick)	1-45-0:10
2	Arkansas	LJ Martin 1-yard (Will Ferrin kick)	10-70-3:20
3	Arkansas	Will Ferrin 43-yard field goal	6-24-2:31
3	Arkansas	Parker Kingston 20-yard pass from Kedon Slovis (Will Ferrin kick)	1-10-0:10
4	Arkansas	Chase Roberts 7-yard pass from Kedon Slovis (Will Ferrin kick)	9-69-4:46

MOST PLAYS IN A SCORING DRIVE: 11 (Sam Houston)	
MOST YARDS IN SCORING DRIVE: 85 (Southern Utah)	
MOST TIME ELAPSED IN A SCORING DRIVE: 4:56 (Sam Houston)	
FEWEST PLAYS IN A SCORING DRIVE: 1 (Southern Utah)	
FEWEST YARDS IN SCORING DRIVE: 36 (Southern Utah)	
LEAST TIME ELAPSED IN SCORING DRIVE: 0:09 (Southern Utah)	

Scoring by quarter	1st	2nd	3rd	4th	OT	Total
BYU	13	21	7	14	0	55
Opponents	3	0	7	6	0	16

2023 BYU SUPERLATIVES	0.0
Overall record	3-0
Current streak	Won 7
Home record Current home streak	2-0
Road record	Won 3 1-0
Current road streak	Won 3
Neutral record	0-0
Current neutral streak	Won 1
	1-0
Day games Current day streak	Won 2
Night games	2-0
Current night streak	Won 5
Thursday games	0-0
Current Thursday streak	Won 1
Friday games	0-0
Current Friday streak	Lost 1
BYU wins toss	1-0
BYU loses toss	2-0
BYU scores first	1-0
Opp. scores first	2-0
BYU leads after 1Q	2-0
BYU trails after 1Q	0-0
Tied after 1Q	1-0
BYU leads at half	2-0
BYU trails at half	1-0
Tied at the half	0-0
BYU leads after 3Q	2-0
BYU trails after 3Q	0-0
Tied after 3Q	1-0
OT Games	0-0
BYU has more yards	2-0
Opp. has more yards	1-0
Yards even	0-0
BYU has more turnovers	0-0
Opp. has more turnovers	3-0
Turnovers are equal	0-0
Record in August	0-0
Streak	-
Record in September	3-0
Streak	Won 4
Record in October	0-0
Streak	Lost 4
Record in November	0-0
Streak	Won 8
Vs. top-25 teams	0-0
Streak	Lost 1
Vs. non-ranked teams	3-0
Streak	Won 7
On ESPN	0-0
On ESPN2	1-0
On ESPNU	0-0
On ESPN3	0-0
On ESPNWS	0-0
On ESPN+	1-0
On ABC	0-0
On NBC	0-0
On FOX	0-0
On FS1	1-0
On FS2	0-0
On CBS Sports	0-0
On SEC Network	0-0
On BYUtv	0-0
Royal Jersey/White Pants/Royal Helmet	1-0
Navy Jersey/Navy pants/Navy Helmet	1-0
White Jersey/Royal Pants/Royal Helmet	1-0

# **STATISTICAL RANKINGS/BY THE NUMBERS - 10**

Statistic		Conference	Value
	Rank	Rank	
3rd Down Conversion Pct (130 ranked)	121	13	0.300
3rd Down Conversion Pct Defense (130 ranked)	14	1	0.279
4th Down Conversion Pct (120 ranked)	54	8	0.600
4th Down Conversion Pct Defense (122 ranked) Blocked Kicks (11 ranked)	24	4	0.333
Blocked Kicks Allowed (126 ranked)	1	1	0
Blocked Punts (2 ranked)	2	1	1
Blocked Punts (2 ranked) Blocked Punts Allowed (118 ranked)	1	1	0
Completion Percentage (130 ranked)	70	9	0.615
Defensive TDs (13 ranked)	70	9	0.015
Fewest Penalties (130 ranked)	63	9	18
	68	9	6.00
Fewest Penalties Per Game (130 ranked)	42	5	136
Fewest Penalty Yards (130 ranked)	42		
Fewest Penalty Yards Per Game (129 ranked)	43	5	45.33 47
First Downs Defense (130 ranked)	24	4	47
First Downs Offense (129 ranked)	120	13	47
Fumbles Lost (129 ranked)	24	4	1
Fumbles Recovered (70 ranked)	34	2	2
Kickoff Return Defense (130 ranked)	39	4	16.33
Kickoff Returns (129 ranked)	19	2	27.33
Net Punting (130 ranked)	18	6	43.05
Passes Had Intercepted (130 ranked)	14	3	1
Passes Intercepted (99 ranked)	11	2	5
Passing Offense (130 ranked)	75	11	232.3
Passing Yards Allowed (130 ranked)	77	10	218.7
Passing Yards per Completion (130 ranked)	64	9	12.45
Punt Return Defense (129 ranked)	92	12	9.82
Punt Returns (130 ranked) Red Zone Defense (130 ranked)	96 27	13 1	4.12 0.714
Red Zone Offense (129 ranked)	1	1	1.000
* *			
Rushing Defense (130 ranked)	37	6	99.7
Rushing Offense (130 ranked)	124	14	78.3
Sacks Allowed (130 ranked)	20	3	1.00
Scoring Defense (130 ranked)	31	6	15.7
Scoring Offense (130 ranked)	61	9	31.0
Tackles for Loss Allowed (130 ranked)	69	11	5.67
Team Passing Efficiency (130 ranked)	53	8	149.06
Team Passing Efficiency Defense (130 ranked)	25	4	109.61
Team Sacks (128 ranked)	91	12	1.67
Team Tackles for Loss (130 ranked)	79	13	5.3
Time of Possession (130 ranked)	97	10	28:21
Total Defense (130 ranked)	50	9	318.3
Total Offense (130 ranked)	116	13	310.7
Turnover Margin (130 ranked)	8	2	1.67
Turnovers Gained (123 ranked)	11	2	7
Turnovers Lost (130 ranked)	10		2

Statistic	Player	National Rank	Conference Rank	Value
All Purpose (199 ranked)	Parker Kingston	138		82.6
Blocked Kicks (1 ranked)				
Combined Kick Returns (197 ranked)	Parker Kingston	24	4	16
Completion Percentage (112 ranked)	Hobbs Nyberg Kedon Slovis	176	25	0.61
Completion Per Game (99 ranked)	Kedon Slovis	46	6	18.3
Field Goal Percentage (97 ranked)	Redon Glovia	40		10.5
Field Goals Per Game (124 ranked)	Will Ferrin	105	13	0.3
Forced Fumbles (25 ranked)	Tyler Batty Eddie Heckard	25 25	3	0.3
Fumbles Recovered (12 ranked)	Tyler Batty Marcus McKenzie	12	1	0.0
Interceptions Per Game (49 ranked)	Jakob Robinson	9	3	0.
interceptions for Game (45 fanked)	Kamden Garrett	49		0.
	Eddie Heckard	49		0.
	Max Tooley	49	9	0.
Kickoff Return TDs (1 ranked)	Doskos Kinanta		4	07
Kickoff Returns (66 ranked) Passes Defended (54 ranked)	Parker Kingston	15	4	27.
Passes Defended (54 ranked) Passing Efficiency (112 ranked)	Kedon Slovis	60	7	142.
Passing Eliciency (112 failed) Passing TDs (69 ranked)	Kedon Slovis	37	6	142.
Passing Yards (130 ranked)	Kedon Slovis	65	-	66
Passing Yards Per Game (130 ranked)	Kedon Slovis	63	8	220.
Passing Yards per Completion (112 ranked)	Kedon Slovis	61	7	12.0
Points Responsible For (196 ranked)	Kedon Slovis	22	5	5
Points Responsible For Per Game (200 ranked	d) Kedon Slovis	21	5	18.
Punt Return TDs (1 ranked)				
Punt Returns (62 ranked)	Hobbs Nyberg	51	8	4.
Punting (72 ranked)	Ryan Rehkow	3	2	49.
Receiving TDs (58 ranked)	Chase Roberts	58	8	
Receiving Yards (197 ranked)	Isaac Rex	99		18
Receiving Yards Per Game (198 ranked)	Isaac Rex	95		61.
Den (100 - 101)	Chase Roberts	198	32	46.
Receptions Per Game (188 ranked)	Chase Roberts Isaac Rex	96		4. 3.
Rush Yards Per Carry (128 ranked)	LJ Martin	91	11	4.3
Rushing TDs (35 ranked)	Kedon Slovis	35	4	
Rushing Yards (200 ranked)	LJ Martin	83	10	19
Rushing Yards Per Game (199 ranked)	LJ Martin	77	10	65.
Sacks (135 ranked)	Tyler Batty	29	-	0.8
Scoring (136 ranked) Solo Tackles (33 ranked)	Kedon Slovis	136	16	6.
Tackles For Loss (66 ranked) Total Interceptions (49 ranked)	Jakob Robinson	8	3	
termine approve (remined)	Kamden Garrett	49		
	Eddie Heckard	49	9	
	Max Tooley Kedon Slovis	49	9	219.
Total Offense (200 ranked)	LJ Martin	200		219. 65.
Total Points Scored (144 ranked)	Kedon Slovis	144	16	1
Total Tackles (468 ranked)	Ben Bywater	80		7.
	Max Tooley	187	17	6.
	Jakob Robinson Tyler Batty	225 225	21 21	5. 5.
	Ethan Slade	225	21	5.
	AJ Vongphachanh			5.
Total Touchdowns (142 ranked)	Kedon Slovis LJ Martin	63 142		
	LJ Martin Chase Roberts	142	18	
	Deion Smith	142	18	
Yards per Pass Attempt (112 ranked)	Kedon Slovis	69	7	7.3
Yards per Reception (199 ranked)	Isaac Rex	59	7	18.4

# **BYU BY THE NUMBERS**

- **1.0** BYU is No. 19 in sacks allowed per game, giving 1.0 per contest. The Cougars kept Kedon Slovis clean the first two games but suffered three sacks from an eager Arkansas defense last Saturday.
- **18.0** Quarterback Kedon Slovis is responsible for 18.0 points per game, ranking No. 21 nationally. He has run for three touchdowns and thrown for six touchdowns through three games.
  - 8 Eight different receivers caught passes against Southern Utah, with four catching touchdown passes. All four of the players catching touchdown passes had at least three receptions in the game.
- **300** Kedon Slovis threw for 348 yards, his first 300-yard game as a Cougar and 14th in his college career. He had 2 at Pittsburgh and 11 at USC. He set the USC single-game record with 515 against UCLA in 2019.
- **10-10** The Cougars are 10 of 10 on scoring opportunities inside the red zone. They are one of 18 teams still getting points on every trip inside the 20-yard line. BYU has scored touchdowns on 9 of 10 trips inside the red zone, ranking No. 6 with a 90 percent TD rate in the red zone.

- **200+** BYU's starting linebackers all have more than 200 career tackles. Utah State transfer senior AJ Vongphachanh has 240 career tackles while senior Max Tooley and redshirt junior Ben Bywater both have 237 takedowns. Bywater has led BYU in tackles each of the past two seasons.
  - 11 BYU ranks No. 11 in that nation with five intercetions in 2023. Corners Jakob Robinson (2), Eddie Heckard (1), Kamden Garrett (1) and LB Max Tooley (1) each have a pick. Robinson's two picks ranks No. 8 nationally. Tooley's pick dropping in zone coverage last week at Arkansas helped BYU earn a 38-31 win over the Razorbacks of the SEC.
  - 29 DE Tyler Batty ranks 29th in sacks/game at just under one per game (0.83). He had 1.5 sacks at Arkansas with a forced fumble and fumble recovery last week to help pressure star Razorback QB KJ Jefferson. Batty also tops BYU with 3.5 TFL and 3 QB hurries.
  - **50+** Punter Ryan Rehkow has booted 11 of his 21 punts this year more than 50 yards and has had seven kicks downed inside the 20-yard line. Gunner Marcus McKenzie has played a significant role in downing returners on Rehkow's long punts. His speed has already helped him quickly take down punt returners at the 6-yard line and 2-yard line on punts of 65 and 64 yards this year.



# **OFFENSIVE PLAYER NOTES - 11**

|--|

				OFFEN	SIVE P	LAYER	NOTA	BLES (F	BY POSITION/ALPHABETICAL ORDER)
QL	ARTERBACK				Career GP	Career GS	2023 GP	2023 GS	Notes
15	Billoups, Nick	6-1	200	R-So.	-	-	-	-	Transfer from Utah and a scout team quarterback for two seasons
11	Fennegan, Cade	6-2	190	R-So.	4	-	1	-	Transfer from Boise State after 2020 season, played against BYU in 2020
12	Retzlaff, Jake	6-1	205	Jr.	25	25	-	-	No. 1 rated JC quarterback in 2023 class, threw for 4,596 yards and 44 TDs in 2022
10	Slovis, Kedon	6-3	215	R-Sr.	41	40	3	3	Has thrown for more than 10,000 yards and has 74 passing TDs in collegiate career
RL	INNING BACK								
4	Davis, Miles	6-0	215	R-So.	14	-	-	-	Career-best 13 carries for 131 yards and one touchdown against Wyoming in 2022
27	Martin, LJ	6-2	205	Fr.	3	1	3	1	First start against Arkansas and ran for 2 touchdowns, including a 45-yard score
3	Robbins, Aidan	6-3	240	R-Jr.	25	13	2	2	Led UNLV with 209 carries for 1,011 yards and 9 TDs in 2022
20	Smith, Deion	6-0	200	R-Sr.	37	5	3	-	Led Colorado in rushing in 2022 with 393 yards and two touchdowns
W	DE RECEIVERS								
0	Epps, Kody	5-11	187	R-So.	15	4	1	-	39 catches, 459 yards and 6 TDs in 2022, Freshman All-America honorable mention
36	Gunther, Talmage	5-11	190	R-Jr.	40	-	3	-	Mostly a special teamer, has 3 career KR and 8 career PR
1	Hill, Keanu	6-4	215	R-Jr.	39	13	2	2	Led BYU with 7 touchdowns last year, posted 36 receptions, 572 yards
82	Kingston, Parker	5-11	180	R-Fr.	4	-	3	-	Threw a 37-yard TD pass and caught a 20-yard TD against Arkansas
5	Lassiter, Darius	6-3	205	R-Sr.	16	3	3	3	Posted 40 receptions for 471 yards and four touchdowns after transferring (Eastern Mi.)
17	Marion, Keelan	6-0	200	R-So.	20	13	3	1	Led UConn in receiving in 2021 with 474 yards on 28 catches, scoring 5 touchdowns
23	Nyberg, Hobbs	5-11	195	Jr.	38	-	3	-	Averaged 12.8 yards per punt last season and 22.8 yards per kick return
13	Phillips, Jojo	6-5	190	Fr.	1	-	1	-	Posted 586 yards and five touchdowns as a senior, helping Sierra Canyon to a CIF
2	Roberts, Chase	6-4	205	R-So.	14	6	3	3	No. 1 play on ESPN's SportsCenter with one-handed TD grab at Arkansas
TI	GHT END/FULLBACK								
22	Fakahua, Mason	6-2	240	Jr.	24	-	3	-	Moving into increased fullback/TE role after being a special teamer in 2022
42	Paulo, Ray	6-3	255	Jr	12	-	1	-	Recorded 26 receptions for 379 yards and four touchdowns in 11 games at Allan
83	Rex, Isaac	6-6	255	R-Jr.	43	34	3	3	Has 22 career receiving touchdowns, tied with Gordon Hudson for most by TE at BYU
99	Ta'ase, Mata'ave	6-3	255	Jr.	19	-	3	-	Posted first reception at BYU at Arkansas (4 yards)
OF	FENSIVE LINE								
68	Falaniko, Peter	6-3	315	R-Fr.	-	-	-	-	Prepped at Pine View HS in St. George and was a member of the scout team last year
65	Fitzgerald, Ian	6-6	305	R-Sr.	37	34	3	-	Started 34 games for Missouri State at tackle before transferring to BYU
76	Etienne, Caleb	6-8	330	R-Jr.	19	16	3	3	Started all 13 games for Oklahoma State at left tackle in 2022
64	Keim, Brayden	6-8	310	R-Jr.	19	2	3	-	Played most of the second half at right tackle against Arkansas
61	Lapuaho, Weylin	6-4	305	So.	16	16	3	3	Started all 13 games at guard for Utah State as a true freshman in 2022
60	Little, Tyler	6-6	295	R-So.	3	-	-	-	Appeared in two games in 2022 on the defensive line, switched from OL to DL back to
54	Maile, Paul	6-2	300	R-Sr.	32	20	3	3	Started at center and guard for Utah, Pac-12 Academic Honor Roll recipient
69	Moala, Simi	6-7	310	R-Sr.	24	18	3	-	Played in 21 games at Utah (2018-21), starting 18
70	Pay, Connor	6-5	305	Jr.	36	25	3	3	Has started at center for the past two seasons, and every game at guard in 2023
78	Suamataia, Kingsley	6-6	320	R-So.	16	15	15	15	Started 12 games at right tackle in 2022 as a redshirt freshman transfer from Oregon

	OFFENSIVE GAME-BY-GAME STARTERS												
GAME	QB	RB/WR	RB/WR/TE	WR/TE	WR/TE	WR/TE	LT	LG	С	RG	RT		
Sam Houston	Slovis	Robbins	Rex	Roberts	Lassiter	Marion	Suamataia	Lapuaho	Maile	Pay	Etienne		
Southern Utah	Slovis	Robbins	Rex	Roberts	Lassiter	Hill	Suamataia	Lapuaho	Maile	Pay	Etienne		
Arkansas	Slovis	Martin	Rex	Roberts	Lassiter	Hill	Suamataia	Lapuaho	Maile	Pay	Etienne		
Cincinnati													
Kansas													
TCU													
Texas Tech													
Texas													
West Virginia													
Iowa State													
Oklahoma													
Oklahoma St.													



# #10 | KEDON SLOVIS | QB | 6-3 | 215 | R-SR. | SCOTTSDALE, AZ | PITT/USC



- Parents are Max and Lisa
- Has played in 40 games, starting 39 over five seasons
- Went over 10,000 collegiate passing yards in season opener against Sam Houston
- Scored first two rushing touchdowns of his career against the Bearkats in 2023.
- Went 184-of-315 (58%) for 2,397 yards and 10 touchdowns to nine interceptions with Pitt in 2022
- 58 career touchdown passes for USC ranks No. 5 in school history while five 400-yard passing games at USC are a Trojan record
- As a freshman at USC in 2019, he completed 282-of-392 passes (72%) for 3,502 yards and 30 touchdowns to nine interceptions

"He's so ultra-talented that he will try anything. If he can stay away from mistakes and manage what's there, then I think BYU's going to have production at the quarterback position and they're going to be a team to be reckoned with in the Big 12."

- Heisman Trophy winner and ESPN Analyst Andre Ware

GP	CMP	ATT	CMP%	YDS	YDS/AT	TD	INT	LNG	RTG
3	55	90	61.1	660	7.3	6	1	65	142.5

# MARTIN | RB | 6-2 | 205 | FR. | EL PASO, TX | CANUTILLO HS

- Parents are Genevieve & John Marti and has one sibling
- Hopes to major in biomechanics
- Father, John, played basketball at Western New Mexico
- Mother, Genevieve, played softball at Western New Mexico
- Speaks Spanish
- Ran for 2,137 yards and 23 touchdowns as a senior (2022)
- Led Canutillo to Texas 5A Division II Regional Semifinal (2021)
- Rushed for 2,737 yards and 29 touchdowns, caught 15 passes for 376 yards and six touchdowns, completed two passes for 31 vards and a touchdown and returned a kickoff for a touchdown as a junior at Canutillo (2021)



GP	CAR	YDS	AVG	TD	LNG	REC	YDS	AVG	TD	LNG	FUM	LST
3	45	195	4.3	2	45	3	16	5.3	0	11	0	0

# ISAAC REX | TE | 6-6 | 255 | R-JR. | SAN CLEMENTE, CA | SAN CLEMENTE HS

- Parents are Byron and Amy
- Father, Byron, was an All-American tight end and two-time All-WAC selection at BYU (1986, 1989-1992) while his brother, Preston, is currently a safety at BYU
- Served mission for The Church of Jesus Christ of Latter-day Saints in Samoa (2017-19)
- Married to Lexi since 2022 and has a son, Luka
- Tied with Gordon Hudson for most TD receptions by a tight end in BYU history (22)
- Started 12 of 13 games in 2022, recording 22 grabs for 320 yards and six touchdowns
- Tied for No. 1 in the nation with All-American Kyle Pitts (Florida) with 12 receiving touchdowns and 72 points scored his freshman year (2020)

"He's a great kid, It was so much fun to work with him this offseason, It's been fun for me. He's probably going to catch a ton of touchdowns this year. I'm proud of him." - Former BYU tight end Dennis Pitta

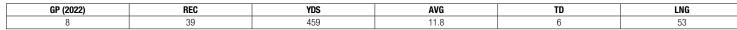
GP	REC	YDS	AVG	TD	LNG
3	10	184	18.4	1	65

# EPPS | WR | 5-11 | 187 | R-SO. | LOS ANGELES, CA | MATER DEI, CA

- Parents are Brooke Williams and Norman Epps and has one brother/sister.
  - Despite missing last five games with injury, finished the season with the team's second-most receptions, hauling in 39 passes for 459 yards and six touchdowns at 11.8 yards per grab and 57.4 yards per game.
  - Named to Phil Steele All-Independent Second Team
  - First BYU freshman receiver to ever record consecutive games of 100+ receiving yards (100 vs. Notre Dame, 125 vs. Arkansas)
  - Named Honorable Mention Freshman All-American by College Football News
  - Named to 2022 mid-season Freshman All-American Team by College Football News

1	é.		
	1	-	
N.			P
1			









# #1 | KEANU HILL | WR | 6-4 | 215 | R-JR. | BEDFORD, TX | TRINITY HS

- Parents are Lloyd and Hannah
  Major: Exercise and Wellness
  - Fluent in ASL
  - Father was an All-American at Texas Tech and played for the Chicago Bears
- Uncle Roy Williams played for Dallas Cowboys
- Recorded 36 receptions for 572 yards (15.9 per catch) and seven touchdowns as the Cougars' second-leading receiver in 2022.
- Career-high in receptions (six) and touchdowns (three) in 52-26 win over Utah Tech in 2022.
- Career-high 160 receiving yards in 38-24 win over Wyoming in 2022.

GP	REC	YDS	AVG	TD	LNG
2	3	41	13.7	1	25

# #2 | CHASE ROBERTS | WR | 6-4 | 205 | R-SO. | AMERICAN FORK, UT | AMERICAN FORK HS

- Parents are Kyle and Jessica
  - Dad, Kyle, played football at BYU as a defensive back (1987, 1990-93)
  - Served mission for The Church of Jesus Christ of Latter-day Saints in Calgary, Alberta (2019-21)
  - Fluent in Tagalog
  - Has played in 13 career games for the Cougars, starting five
  - Became the sixth BYU freshman and first since Cody Hoffman (2010) to record a 100-yard receiving game with 122 yards and a touchdown reception in BYU's 26-20 (20T) win over No. 9 Baylor
  - Became only the second freshman in BYU history to record 100+ receiving yards and a touchdown against an AP Top 10 team. The other is tight end Daniel Coats (eight receptions, 114 yards and a touchdown at No. 4 USC in 2003).

GP	REC	YDS	AVG	TD	LNG
3	13	138	10.6	2	39

# #78 | KINGSLEY SUAMATAIA | OT | 6-6 | 325 | R-SO. | OREM, UT | OREGON

- Parents are Leroy and Tamara
- Fluent in Samoan
- Preseason All-Big 12 media selection
- Named to the Phil Steele Preseason All-Big 12 Team (fourth-team offense)
- Has started 14 games with BYU
- In 2022, named Second Team Freshman All-American by The Athletic, College Football Network All-Independent First Team, Phil Steele All-Independent Second Team and Midseason Freshman All-American Second Team offense by College Football News

"He is an awesome kid. I think he's a top 10 offensive tackle in the country. This year he's moving to left tackle from right tackle. He looked great
 last year and I loved watching him in pass protection. He has that mentality ... He fired me up in our interview. He's a phenomenal kid and I think
 he's by far BYU's best player heading into this season." - Max Chadwick, host of CFB The Preferred Walk-on

# #70 | CONNOR PAY | OG/C | 6-5 | 305 | JR. | HIGHLAND, UT | LONE PEAK HS

- Parents are Jeana and Garry
- His father, Garry, played offensive line at BYU (1986, 1989-92)
- Served a full-time mission for The Church of Jesus Christ of Latter-day Saints in Washington, D.C. (2018-20)
- Has played in 35 games, starting 24, for the Cougars (2020-22)
- Played in and started 12 games at center in 2022
- Named to College Network All-Independent First Team in 2022
- Moved to guard for the 2023 season after playing mostly center the past two seasons
- Named to PFF Preseason All-Big 12 Third Team at center













# CHART TOPPERS (CARFER AT RVII)

CHART TOPPERS (CAREER AT BYU)
Passing Yards
1. Ty Detmer
2. Max Hall
*Kedon Slovis
*Slovis career stats include all NCAA stats at Pitt/USC
to see where he would rank, but only 2023 will count
towards BYU records
Passing Completions
1. Ty Detmer
2. Max Hall
*Kedon Slovis
Passing Attempts
1. Ty Demter
2. John Beck
3. Max Hall
*Kedon Slovis 1,358
Passing Touchdowns
1. Ty Detmer
2. Max Hall
3. Jim McMahon
*Kedon Slovis
Rushing Yards
31. Scott Phillips
32. Fui Vakapuna         1,117           33. Bryan Kariya         1,101
^Aidan Robbins 1,091
^Robbins career stats include all NCAA stats at UNLV/
Louisville to see where he would rank, but only 2023 will
count towards BYU records
Rushing Attempts
38. Marc Wilson
39. Casey Tiumalu
40. Riley Nelson
^Aidan Robbins226
Rushing Touchdowns
24.7 tied14
31.4 tied
35. 5 tied
^Aidan Robbins10
^Aidan Robbins10
^Aidan Robbins10 Receptions
^Aidan Robbins         10           Receptions         93           46. Talon Shumway/Toby Christensen         93           48. Three tied         91           51. Micah Simon         90
^Aidan Robbins         10           Receptions         46. Talon Shumway/Toby Christensen         93           48. Three tied         91
^Aidan Robbins       10         Receptions       93         46. Talon Shumway/Toby Christensen       93         48. Three tied       91         51. Micah Simon       90         52. Isaac Rex/Clay Brown.       88
^Aidan Robbins       10         Receptions       46. Talon Shumway/Toby Christensen       93         48. Three tied       91         51. Micah Simon       90         52. Isaac Rex/Clay Brown.       88         Receiving Yards       80
^Aidan Robbins       10         Receptions       46. Talon Shumway/Toby Christensen       93         48. Three tied       91         51. Micah Simon       90         52. Isaac Rex/Clay Brown       88         Receiving Yards       50. Byron Rex       1,209
^Aidan Robbins       10         Receptions       46. Talon Shumway/Toby Christensen       93         48. Three tied       91         51. Micah Simon       90         52. Isaac Rex/Clay Brown.       88         Receiving Yards       50. Byron Rex       1,209         51. Talon Shumway       1,204
^Aidan Robbins       10         Receptions       46. Talon Shumway/Toby Christensen       93         48. Three tied       91         51. Micah Simon       90         52. Isaac Rex/Clay Brown.       88         Receiving Yards       50. Byron Rex       1,209         51. Talon Shumway       1,204
^Aidan Robbins       10         Receptions       46. Talon Shumway/Toby Christensen       93         48. Three tied       91         51. Micah Simon       90         52. Isaac Rex/Clay Brown.       88         Receiving Yards       50. Byron Rex       1,209         51. Talon Shumway       1,204         52. Jonathan Pittman.       1,169
^Aidan Robbins       10         Receptions       46. Talon Shumway/Toby Christensen       93         48. Three tied       91         51. Micah Simon       90         52. Isaac Rex/Clay Brown.       88         Receiving Yards       50. Byron Rex       1,209         51. Talon Shumway       1,204         52. Jonathan Pittman.       1,169         53. Kirk Pendleton       1,153
^Aidan Robbins       10         Receptions       46. Talon Shumway/Toby Christensen       93         48. Three tied       91         51. Micah Simon       90         52. Isaac Rex/Clay Brown.       88         Receiving Yards       50. Byron Rex       1,209         51. Talon Shumway       1,204         52. Jonathan Pittman.       1,169         53. Kirk Pendleton       1,153         54. Isaac Rex.       1,147         67. Keanu Hill       1,071
^Aidan Robbins       10         Receptions       46. Talon Shumway/Toby Christensen       93         48. Three tied       91         51. Micah Simon       90         52. Isaac Rex/Clay Brown.       88         Receiving Yards       50. Byron Rex       1,209         51. Talon Shumway       1,204         52. Jonathan Pittman.       1,169         53. Kirk Pendleton       1,153         54. Isaac Rex.       1,147         67. Keanu Hill       1,071         Receiving Touchdowns       1
^Aidan Robbins       10         Receptions       46. Talon Shumway/Toby Christensen       93         48. Three tied       91         51. Micah Simon       90         52. Isaac Rex/Clay Brown.       88         Receiving Yards       50. Byron Rex       1,209         51. Talon Shumway       1,204         52. Jonathan Pittman.       1,169         53. Kirk Pendleton       1,153         54. Isaac Rex.       1,147         67. Keanu Hill       1,071         Receiving Touchdowns       4. Phil Odle       25
^Aidan Robbins       10         Receptions       46. Talon Shumway/Toby Christensen       93         48. Three tied       91         51. Micah Simon       90         52. Isaac Rex/Clay Brown.       88         Receiving Yards       50. Byron Rex       1,209         51. Talon Shumway       1,204         52. Jonathan Pittman.       1,169         53. Kirk Pendleton       1,153         54. Isaac Rex.       1,147         67. Keanu Hill       1,071         Receiving Touchdowns       25         4. Phil Odle       25         55. Mitch Mathews       24
^Aidan Robbins       10         Receptions       46. Talon Shumway/Toby Christensen       93         48. Three tied       91         51. Micah Simon       90         52. Isaac Rex/Clay Brown.       88         Receiving Yards       50. Byron Rex       1,209         51. Talon Shumway       1,204         52. Jonathan Pittman.       1,169         53. Kirk Pendleton       1,153         54. Isaac Rex.       1,147         67. Keanu Hill       1,071         Receiving Touchdowns       4. Phil Odle       25

# NSIVE PLAYERS 2023 SEASON/CAREER HIGH (@BYU)

-/9, Arkansas (22) Rec.

-/125, Arkansas (22) Rec. Yds

	NOTEABLE OFFENSIVE PLAYERS 20
Rec. Rec. Yds Rec. TD Long Rec.	<b>#0 KODY EPPS, WR</b> -/9, Arkansas (22) -/125, Arkansas (22) -/2, Notre Dame (22) -/53, Notre Dame (22)
Rec. Rec. Yds Rec. TD Long Rec.	<b>#1 KEANU HILL, WR</b> 3, SUU/6, UTU (22) 41, SUU/160, Wyoming (22) 1, SUU/3, UTU (22) 25, SUU/68, Wyoming (22)
Rec. Rec. Yds Rec. TD Long Rec.	#2 CHASE ROBERTS, WR 6, SUU/8, Baylor (22) 84, SUU/122, Baylor (22) 1, twice /1, five times 39, SUU/59, UTU (22)
Rec. Rec. Yds Rec. TD Long Rec. Rush Rush yards Rush TD Long Rush	<b>#3 AIDAN ROBBINS, RB</b> 1, Sam Houston/same 1, Sam Houston/same -/- 7, Sam Houston/same 23 Sam Houston/same -/- 10 Sam Houston/same
Rec. Rec. Yds Rec. TD Long Rec.	<b>#5 DARIUS LASSITER, WR</b> 5, SUU/same 73, SUU/same 1, SUU/same 42, SUU/same
Passing attempts Passing completions Passing TD Long pass Rush att Rush yds Rush TD Long rush	#10 KEDON SLOVIS, QB 33, Sam Houston/same 22, SUU/same 348, SUU/same 4, SUU/same 5, Sam Houston/same 6, SUU/same 2, Sam Houston/same 8, Arkansas/same
Rec. Rec. Yds Rec. TD Long Rec.	<b>#17 KEELAN MARION, WR</b> 1, three times/same 37, Arkansase/same -/- 37, Arkansas/same

Rec Rec. Yds Rec. TD Long Rec. Rush Rush yards Rush TD Long Rush

Rec. Rec. Yds Rec. TD Long Rec.

-/2. Notre Dame (22) Rec. TD -/53, Notre Dame (22) Long Rec. Rush KEANU HILL, WR Rush yards 3, SUU/6, UTU (22) Rush TD SUU/160, Wyoming (22) Long Rush 1, SUU/3, UTU (22) SUU/68, Wyoming (22) Rec. E ROBERTS, WR Rec. Yds 6, SUU/8, Baylor (22) Rec. TD , SUU/122, Baylor (22) Long Rec. 1, twice /1, five times 39, SUU/59, UTU (22) Rec. AN ROBBINS, RB Rec. Yds 1, Sam Houston/same Rec. TD 1, Sam Houston/same Long Rec. -/--/-7, Sam Houston/same Rec.

23 Sam Houston/same Rec. Yds -/- Rec. TD 10 Sam Houston/same Long Rec.

### #27 LJ MARTIN, RB 2. Arkansassame

11, Arkansas/same -/-7, Arkansas/same 23, Arkansas/same 91, Sam Houston/same 2, Arkansas/same 45, Arkansas/same

### #82 PARKER KINGSTON, WR

3, Arkansas/same 46, Arkansas/same 1, Arkansas/same 20, Arkansas/same

## #83 ISAAC REX, TE

4, twice/5, three times 112, SUU/same 1, SUU/2, seven times 65, SUU/same

### #99 MATA'AVE TA'ASE, TE

1, Arkansas/same 4, Arkansas/same -/-4, Arkansas/same

### AN MARION, WR

### #20 DEION SMITH, RB

1, twice/same 37, Arkansas/same -/-37, Arkansasn/-7, SUU/same

16. SUU/same 1, SUU/same 7, SUU/same

## **#22 MASON FAKAHUA**

4, Sam Houston/same 27, Sam Houston/same -/-11, Sam Houston/same

# **DEFENSIVE PLAYER NOTES - 15**



				DEEEN	ISIVF P	OI AVFR		RI FS (	BY POSITION/ALPHABETICAL ORDER)
DE	FENSIVE ENDS					Career GS		2023 GS	Notes
13	Bagnah, Isaiah	6-4	235	R-Jr.	28	11	3	3	Boise St transfer had 59 tackles & 10 sacks at BSU. Had 6 tackles last week at Arkansas
92	Batty, Tyler	6-5	270	Jr.	31	23	3	3	Has 12 career sacks and 125 total tackles, coming off career-best 9 tackes at Arkansas
45	Daley, Michael	6-2	235	R-So.	3	-	3	-	A member of the scout team in 2022 has seen playing time in all three games in 2023
93	Mangelson, Blake	6-5	260	Jr.	19	1	3	-	Had 13 tackles last year; this year 9 already; last week 3 tkls, 0.5 sacks, 1 QBH at ARK
48	Schoonover, Bodie	6-3	250	R-Fr.	2	-	1	-	Played in 1 game in 2022 in redshirt year; saw action last week vs. SUU, with 1 tackle
56	Sellesin, Nuuletau	6-1	247	R-So.	13	-	2	-	Had 4 sacks for Weber State last season; recorded first tackle at BYU vs. SUU in week 2
	FENSIVE TACKLES					l			
91	Cravens, Jackson	6-2	305	R-Sr.	29	16	3	3	2-time Academic All-MWC, w/70 tckls at Boise St; 2023: 5 tkls, 0.5 TFL, 1 QBH, 2 PBU
95	Haws, Caden	6-2	310	R-Jr.	41	22	3	1	Started all 13 games in 2022, w/40 tackles, 2 TFL, 1 sack; In 2023: 5 tkls & 1.5 TFL
90	Latu, David	6-4	300	R-So.	12	9	3	-	23 total tackles, 4 TFL, 1.5 sacks and a fumble recovery as a freshman at Snow College
62	Mahe, Atunaisa	6-1	315	R-Sr.	37	8	3	2	13 total tackles last season with 1.5 TFL, has 3 career sacks; this year 1 tackle, 0.5 TFL
96	Mitchell, Bruce	6-4	300	So.	7	-	-	-	Made 3 total tackles last season, including 1 TFL; has not played in 2023
94	Nelson, John	6-4	280	Jr.	29	11	3	-	Registered 28 tackles last season w/6 TFL & 3 sacks at end; playing on interior this year
99	Singh, Joshua	6-0	275	R-So.	10	-	1	-	Appeared in 8 games in 2022, mostly on special teams, made 1 tackle
	NEBACKERS		2.0		1.0		<u> </u>		
3	Ah You, Chaz	6-2	220	R-Sr.	31	11	2		Career 84 total tackles in 31 games, 7.5 TFL and 2 career interceptions
2	Bywater, Ben	6-3	235	R-Jr.	35	23	3	3	Top tackler past two seasons with 98 last year and 102 in 2021; Leads with 22 this year
16	Glasker, Isaiah	6-5	220	R-Fr.	2	-	2	-	A member of the scout team in 2022, prepped at Bingham HS; tall, athletic defender
22	Hannemann, Ammon	6-2	220	R-Jr.	22	8	2	-	Started four games at safety in 2022, totaled 30 tackles last year
53	Jackson, Fisher	6-5	230	Jr.	26	-	3		Posted 20 tackles last season, mostly as a linebacker with one tackle for loss
11	Taggart, Harrison	6-1	235	R-Fr.	6	-	3		Transfer played in 3 games at Oregon after signing as a 4-star recruit Corner Canyon HS
31	Tooley, Max	6-2	235	R-Sr.	51	23	3	2	4 career picks, w/ 2 for TDs last year; Last week 1 INT, 1 BPU, 1 Sack, 1.5 TFL, 4 tckls
10	Vongphachanh, AJ	6-3	235	R-Sr.	43	36	3	3	Utah St.'s top tackler in 2022,came to BYU w/233 tackles; had 10 at ARK last week
	RNERBACKS	0-5	200	n-oi.	43	50	5		
19	Bamba, Mory	6-3	180	R-Jr.	6	_	1		Played in 4 regular season games and in the bowl game in 2022; saw action last week
7	Garrett, Kamden	5-11	185	Sr.	40	16	3	2	Transfer earned All Big Sky honorable mention in 2022; 2023 has 9 tckls, 1 TFL, 1 INT
5	Heckard, Eddie	5-10	190	R-Sr.	52	44	3	2	2022 First-Team All-America at Weber St.; Last week had 5 tkls, strip sack for FF, 2 TFL
36	Johnson, Evan	6-1	175	R-Fr.	3		1	2	Appeared in two games last season; saw first action in 2023 last week vs. SUU
32	McKenzie, Marcus	5-11	172	Fr.	3	-	3	-	Coverage gunner already w/4 simultaneous tackles, inlcuding fumble recovery vs. SUU
0	Robinson, Jakob	5-11	172	Jr.	32	- 14	3	3	6 career picks, including 2 in season opener vs. Sam Houston; Had 10 tckls at Arkansas
-	FETIES	J-11	170	JI.	52	14	5	5	
<b>Эн</b> 25	Alfrey, Talan	6-2	205	R-So.	14	9		1	Had 41 tackles, 2 pass breakups and 1 interception last year; out with injury currently
25 33		6-1	205	Fr.	3	9	- 3	-	
	Damuni, Raider Ebunoha, Chika				7	-	2	-	Utah 5A MVP out of Timpview HS where he was a two-time All-State First-Team honoree
15	,	6-0	185	R-Fr.				-	Played in 5 games last season; has played in the last two games
12	Moore, Malik	6-0	195	R-Sr.	50	22	3	1	Back after last year started the first 4 games at safety before season-ending injury
26	Slade, Ethan	6-0	190	R-So.	16	3	3	3	Last year had 17 tackles, 3 PBU, 1 TFL; this year as starter has 17 tkls, 2 PBU in 3 gms
38	Wakley, Crew	6-0	203	R-So.	7	- -	3	1	Played in 4 games at Utah State in 2021; started at Arkansas but injured on first play
28	Wall, Tanner	6-1	200	R-So.	16	1	3	1	Moved from WR to S after the 2022 season; made first career start vs. SUU
	ECIALISTS	0.0	005						
97	Dunn, Mathias (K)	6-0	205	Fr.	-	-	-	-	5A First Team All-State at Wasatch HS in 2018
24	Rehkow, Ryan (P)	6-5	235	Jr.	41	-	3	-	Week 1 National Ray Guy Punter of Week, BIg 12 POW; Averaging 49.1 yards per punt
44	Ferrin, Will (K)	6-3	175	R-So.	13	-	3	-	Kickoff specialist at Boise St (61.2 yards/kick w/20 TBs); first career FG at Ark (43 yards)
84	Riggs, Austin (LS)	6-4	230	Jr.	31	-	3	-	Served as primary long snapper for the last three seasons

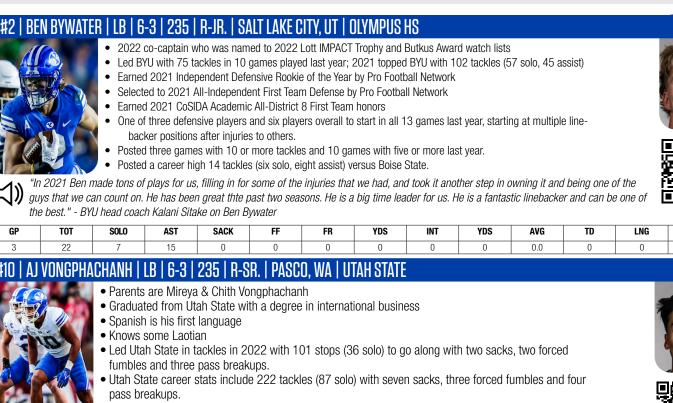
# **DEFENSIVE GAME-BY-GAME STARTERS**

GAME	SE	N		OE	SLB	MLB	RLB/NICKEL	CB	FS	SS	CB	
Sam Houston	Batty	Mahe	Cravens	Bagnah	Vongphachanh	Bywater	Heckard (CB)	Garrett	M. Moore	Slade	Robinson	
Southern Utah	Batty	Mahe	Cravens	Bagnah	Vongphachanh	Bywater	Tooley (RLB)	Garrett	Wall	Slade	Robinson	
at Arkansas	Batty	Haws	Cravens	Bagnah	Vongphachanh	Bywater	Tooley (RLB)	Heckard	Wakley	Slade	Robinson	
at Kansas												
Cincinnati												
at TCU												
Texas Tech												
at Texas												
at West Virginai												
Iowa State												
Oklahoma												
at Okalahoma State												

# **DEFENSIVE PLAYER NOTES - 16**

3

**#**1N



- Career-high 17 tackles at Nevada (2020).
- Five-career games with 10 or more tackles, including 10 last week at Arkansas (leading with Robinson) • Named Honorable Mention All-Mountain West in 2020.

GP	TOT	SOLO	AST	SACK	FF	FR	YDS	INT	YDS	AVG	TD	LNG	PD
3	17	5	12	0	0	0	0	0	0	0.0	0	0	0

# TYLER BATTY | DE | 6-5 | 270 | JR. | PAYSON. UT | PAYSON HS

- · Parents are Peg and Layne and has two brothers and four sisters
- Married to Alaina since 2021
- Started an equine therapy nonprofit, Edward's Hands, with teammate Austin Riggs
- Served a mission for The Church of Jesus Christ of Latter-day Saints in Malaga and Madrid Spain
- Entered this season having played in 28 games, starting 19, for the Cougars (2020-22)
- Played in and started 12 games in 2022
- Finished last season as BYU's fifth-leading tackler with 52 (29 solo), seven tackles-for-loss, two sacks, four guarterback hurries and a fumble recovery



"Tyler Batty is a throwback to the 80s and 90s, which BYU fans love...when BYU had greats like Jason Buck, Shawn Knight and Jim Hermann." - ESPN960's Brandon Gurney

GP	TOT	SOLO	AST	SACK	FF	FR	YDS	INT	YDS	AVG	TD	LNG	PD
3	14	7	7	2.5	1	1	0	0	0	0.0	0	0	0

# H BAGNAH | DE | 6-4 | 235 | R-JR. | CALGARY, AB| BOISE STATE

- Parents are Tracy Thomann & Albert Bagnah
  - Major: Sociology
  - Business Administration degree from Boise State
- Grew up playing six different instruments (piano, trumpet, drums, bass, electric and acoustic guitar) Speaks French
- Played in 25 games over four seasons at Boise State
- Played defensive end and linebacker at Boise State
- Recorded 59 tackles (32 solo) with 10 sacks and a forced fumble during Boise State career
- Made 10 tackles (five solo) and a sack four games played (2022)
- Made 36 tackles (22 solo) with six sacks and a forced fumble (2021)

												-	
GP	TOT	SOLO	AST	SACK	FF	FR	YDS	INT	YDS	AVG	TD	LNG	PD
3	8	2	6	0	0	0	0	0	0	0.0	0	0	0

















# #5 | EDDIE HECKARD | CB | 5-10 | 190 | R-SR. | LAS VEGAS, NV | WEBER STATE

- Mother is Morrissa Trimble and has five siblings
  - Double majored at Weber State in professional sales and mechanical engineering
  - Enters 2023 season with third-highest Pro Football Focus grade among returning Big 12 corners.
  - Recorded 68 tackles (50 solo), two interceptions, seven pass breakups and a sack for Weber State in 2022.
  - Career stats at Weber State include 218 tackles (13 for loss), four sacks, seven interceptions, six
  - forced fumbles and 30 pass breakups.
    - Second all-time at Weber State in career pass breakups

"Eddie has been outstanding. He brings such a toughness and tenacity that it took only one or two practices in the spring for players to realize why I brought him in. He does things the right way. He's intimidating on the football field, he's disciplined, and he's tough"

					- BYO defensive coordinator Jay Hill on Edule Heckard									
GP	TOT	SOLO	AST	SACK	FF	FR	YDS	INT	YDS	AVG	TD	LNG	PD	
3	11	7	4	1	1	0	0	1	0	0.0	0	0	1	

# #0 | JAKOB ROBINSON | CB | 5-11 | 170 | JR. | OREM, UT | UTAH STATE

- Parents are Eric and Janee and has five brothers and one sister
  Had 2 picks vs. Sam Houston in week 1, his second multiple INT game of his career
  Became the first BYU player with multiple interceptions in a game (Nov. 20, 2021 at Georgia Southern) since Dayan Ghanwoluku did so in 2017
  - Tied for the team lead in interceptions (3) in 2021
  - In 2022, totaled 51 tackles, 1.5 tackles-for-loss, five pass breakups, a quarterback hurry, 1 INT
  - Made game-sealing stop with tackle of SMU quarterback Tanner Mordecai on 2-point conversion attempt in 2022 New Mexico Bowl
  - Named Second-Team Freshman All-America by The Athletic (2021).
  - Transferred to BYU for the 2021 season, playing in 12 games and starting five

GP	TOT	SOLO	AST	SACK	FF	FR	YDS	INT	YDS	AVG	TD	LNG	PD
3	17	8	9	0	0	0	0	2	0	0.0	0	0	1

# #12 | MALIK MOORE | S | 6-0 | 195 | R-SR. | SAN DIEGO, CA | POINT LOMA HS

- Parents are Kizzy and Nyere
- Graduated from BYU in 2022 with degree in Family Life.
- Played in and started four games in 2022 prior to season-ending injury.
- Career stats include 64 tackles (41 solo)
- Also has five interceptions and four pass breakups.
- Tied for the team lead with three interceptions in 2021.
- Career-high seven tackles in 38-24 loss at Baylor in 2021.
- Pro Football Network All-Independent First Team Defense
- Phil Steele All-Independent Second Team Defense
- Part of Pro Football Network All-Independent Defensive Secondary of the Year

ſ	GP	тот	SOLO	AST	SACK	FF	FR	YDS	INT	YDS	AVG	TD	LNG	PD
	3	3	1	2	0	0	0	0	0	0	0.0	0	0	1

# 24 | RYAN REHKOW | P | 6-5 | 235 | JR. | SPOKANE, WA | CENTRAL VALLEY HS

- Parents are Kim and Freddie and has three brothers,
- Brother Austin played in the NFL as a kicker with the Buffalo Bills, New York Giants, and Indianapolis Colts
- Younger brother Landon is also a punter on the team
- Married to Hadlee since 2022
- Served a mission for The Church of Jesus Christ of Latter-day Saints in London, England
- Three-time Ray Guy Award Watch List honoree; Ray Guy National Punter of the Week in Week 1 in 2023
- Has played in 38 games, including all games for the past three consecutive seasons (2020-22)
- Played in all 13 games in 2022, posting 12 punts of over 50 yards and 16 placed inside the 20
- Three-time All-Independent selection
- College Football Network All-Independent First Team (2022)

GP	PUNTS	AVG	LNG	YDS	ТВ	TB%	IN20	IN20%	ATT	YDS	AVG	NET
3	21	49.1	65	1,032	1	4.76	7	33.33	0	0	0.0	42.6



















## DEFENSIVE RECORDS SINCE 2000

(Only defensive statistics since 2000 are officially recognized by the NCAA)

	1 - C	, , , ,
<b>1.</b> 2.	<b>30</b> 27 26	
In	dividua	al Career Forced Fumbles
1.		Kyle Van Noy (2010-13)
2.		Andrew Rich (2008-10)
۷.	6	Aaron Francisco (2001-04)
3.		Bronson Kaufusi (2012-2015)
4.		Four players tied with 4
4.	4	Four players lieu with 4
1	ام از ام	al Career Fumble Recoveries
1.	7	
2.		Dayan Ghanwoloku (2016-19) Jan Jorensen (2006-09)
۷.	6	
4.	5	Shawn Doman (2006-09) Spencer Hadley (2008, 11-13)
4.	5 5	
	Э	Fred Warner (2014-2017)
1	dividud	al Career Interceptions
1.		Kai Nacua (2013-16) *older brother of Puka
	10	
2.		Jernaro Gilford (1999, 2001-03)
э.	9	Jernaro Ginoru (1999, 2001-03)
1	dividud	al Career Pass Breakups
1.		Robertson Daniel (2013-14)
	23	
3.	<b>23</b> 21	
4.		
4. 5.		
5. 6.	17	Kaleb Hayes (2021-22
ю.	17	Michael Davis (2013-16)
In	dividua	al Career Total Tackles
1.		
		Cameron Jensen (2001-04)
2.	254	Cameron Jensen (2004-06) David Nixon (2003, 06-08)
4.	213	Paul Walkenhorst (2000-05)
4.	267	
0.	204	1160 Wallel (2014-2017)

## **BYU SPECIAL TEAMS BY THE NUMBERS**

Punt returner Hobbs Nyberg had a career high five punt retuerns in the season opener vs. Sam Houston. His long return was 14 yards. Last year he tied his career high was a 42-yard return vs. Notre Dame. He also had a 42 yards
five punt retuerns in the season opener vs.
Sam Houston. His long return was 14 yards.
Last year he tied his career high was a 42-yard
return vs. Notre Dame. He also had a 42 yards
return in 2021 vs. South Florida.

15 Redshirt freshman kick returner Parker Kingston is 15th in the nation averaging 27.3 yards per kick return. He had a season-best 46-yard return at Arkansas last week, following a 41yard return the week before vs. SUU.

Punter Ryan Rehkow is ranked No. 3 nationally 3 averaging 49.1 yards per punt. He was the Ray Guy Award National Punter of the Week and Big 12 Co-Special Teams Player of the Week in Week 1 and a Ray's 8 Punter honoree each of the first two weeks this season.

60+ Ryan Rehkow's has three kicks over 60 yars this year, 65 and 64 vs. Sam Houston and another 64-yarder vs. SUU last week. Last year his season-long punt was 71 yards vs. ECU. In 2021 against Arizona State, Rehkow set sail with an 83-yarder for a new school record.

# NOTEABLE DEFENSIVE PLAYERS 2023 GAMES/STARTS/SEASON/CAREER HIGH (@BYU)

### DEFENSE

#0	JAKOB ROBINSON DB		
Tackles	10, at Arkansas /same		
Solo	4, at Arkansas/5, vs. ECU, at	Tackles	- /8, Baylor ('22)
	Oregon (22)	Solo	-/3, at Boise St., Baylor('22)
Assisted	6, at Arkansas/same	Assisted	-/5, Baylor(-22)
TFL	-/1.5 at Oregon (22)	QBH	- /1, Boise St.('21)
QBH	1, SUU/ same	PBU	- /1, Boise St. ('21)
PBU	1, SUU/2, USU (22)		
INT	2, SH/ same, also 2, at GSU		#25 TALAN ALFREY S
ii Ni	('21)	Tackles	-/10, USU (22)
	(21)	Solo	-/5, USU (22)
		Assisted	-/5, USU (22)
	#2 BEN BYWATER LB	Fumble rec	covery -/1, USU (22)
Tackles	9, SH /14,Boise St. ('21)	INT	-/1, at Liberty (22)
Solo	3, SH /8, Arizona ('21)	PBU	1,Utah Tech, Arkansas (22)
Assisted	6, SH/9, twice		
TFL	1, SH /3, Utah State ('21)		#31 MAX TOOLEY LB
Sack	1,SH, BU/same (also Utah St	Tackles	9, SH/13, three times
	('21)	Solo	7, SH/9, at USC ('21)
QBH	1, SH, SUU /same also Boise	Assisted	3, SUU/6, four times
	St. ('21)	TFL	1.5 at Arkansas/2, USU
INT	-/1 three times	Sack	1, at Arkansas/same (3 times)
PBU	-/1, Utah Tech, at USF (22)	INT	1, at Arkansas/same (7 times)
		QBH	-/2, UCF ('20)
	5 EDDIE HECKARD, CB	PBU	1, at Arkansas/same (6 times)
	BYU stats	FF	-/1, Arkansas
Tackles	5, at Arkansas/-		
Solo	4, at Arkansas/-	#	91 JACKSON CRAVENS,
Assisted	2,SUU/-		BYU STATS
TFL	2, at Arkansas/-	Tackles	2, at ARK, SH/-
Sack	1, at Arkansas/-	Solo	
QBH	-/-	Assisted	2, at ARK, SH/-
FF			
FF INT	1, at Arkansas/-	TFL	0.5, SH/-
INT	1, at Arkansas/- 1, SH/-	TFL Sack	0.5, SH/- -/-
	1, at Arkansas/-	TFL Sack QBH	0.5, SH/- -/- -/-
int Pbu	1, at Arkansas/- 1, SH/- 1,SH/-	TFL Sack QBH INT	0.5, SH/- -/- -/- -/-
int Pbu	1, at Arkansas/- 1, SH/- 1,SH/- KAMDEN GARRETT, CB	TFL Sack QBH	0.5, SH/- -/- -/-
int Pbu <b>#7</b> I	1, at Arkansas/- 1, SH/- 1,SH/- XAMDEN GARRETT, CB BYU stats-	TFL Sack QBH INT	0.5, SH/- -/- -/- 1, at ARK, SUU/-
INT PBU <b>#7</b> I Tackles	1, at Arkansas/- 1, SH/- 1,SH/- <b>KAMDEN GARRETT, CB</b> BYU stats- 4,SH/-	TFL Sack QBH INT PBU	0.5, SH/- -/- -/- 1, at ARK, SUU/- <b>#92 TYLER BATTY DE</b>
INT PBU #7 I Tackles Solo	1, at Arkansas/- 1, SH/- 1,SH/- <b>KAMDEN GARRETT, CB</b> <b>BYU stats</b> - 4,SH/- 4,SH/-	TFL Sack QBH INT PBU Tackles	0.5, SH/- -/- -/- 1, at ARK, SUU/- <b>#92 TYLER BATTY DE</b> 9, at Arkansas/same
INT PBU #7 I Tackles Solo Assisted	1, at Arkansas/- 1, SH/- 1,SH/- <b>KAMDEN GARRETT, CB</b> <b>BYU stats</b> - 4,SH/- 4,SH/- 2, at Arkansas/-	TFL Sack QBH INT PBU	0.5, SH/- -/- -/- 1, at ARK, SUU/- <b>#92 TYLER BATTY DE</b> 9, at Arkansas/same 4, at ARK/5, twice,lastvs.UAB
INT PBU #7 I Tackles Solo Assisted TFL	1, at Arkansas/- 1, SH/- 1,SH/- <b>KAMDEN GARRETT, CB</b> <b>BYU stats</b> - 4,SH/- 4,SH/- 2, at Arkansas/- 1, SH/-	TFL Sack QBH INT PBU Tackles Solo	0.5, SH/- -/- -/- 1, at ARK, SUU/- <b>#92 TYLER BATTY DE</b> 9, at Arkansas/same 4, at ARK/5, twice,lastvs.UAB ('21)
INT PBU <b>#7</b> I Tackles Solo Assisted TFL Sack	1, at Arkansas/- 1, SH/- 1,SH/- <b>KAMDEN GARRETT, CB</b> BYU stats- 4,SH/- 4,SH/- 2, at Arkansas/- 1, SH/- -/-	TFL Sack QBH INT PBU Tackles Solo Assisted	0.5, SH/- -/- -/- 1, at ARK, SUU/- <b>#92 TYLER BATTY DE</b> 9, at Arkansas/same 4, at ARK/5, twice,lastsv.IAB ('21) 5, at Arkansas/same (3 times)
INT PBU #7 I Tackles Solo Assisted TFL Sack QBH	1, at Arkansas/- 1, SH/- 1, SH/- <b>KAMDEN GARRETT, CB</b> BYU stats- 4, SH/- 4, SH/- 2, at Arkansas/- 1, SH/- -/-	TFL Sack QBH INT PBU Tackles Solo Assisted Sack	0.5, SH/- -/- -/- 1, at ARK, SUU/- <b>#92 TYLER BATTY DE</b> 9, at Arkansas/same 4, at ARK/5, twice,lastvs.UAB (21) 5, at Arkansas/same (3 times) 1.5, at ARK/ 3, LA Tech ('20)
INT PBU Tackles Solo Assisted TFL Sack QBH INT	1, at Arkansas/- 1, SH/- 1, SH/- <b>KAMDEN GARRETT, CB</b> <b>BYU stats</b> - 4, SH/- 4, SH/- 2, at Arkansas/- 1, SH/- -/- -/- 1, SUU/-	TFL Sack QBH INT PBU Tackles Solo Assisted Sack TFL	0.5, SH/- -/- -/- 1, at ARK, SUU/- #92 TYLER BATTY DE 9, at Arkansas/same 4, at ARK/5, twice,lastvs. UAB (21) 5, at Arkansas/same (3 times) 1.5, at ARK/ 3, LA Tech ('20) 1.5, at ARK, SH/3, LA Tech ('20)
INT PBU #7 I Tackles Solo Assisted TFL Sack QBH	1, at Arkansas/- 1, SH/- 1, SH/- <b>KAMDEN GARRETT, CB</b> BYU stats- 4, SH/- 4, SH/- 2, at Arkansas/- 1, SH/- -/-	TFL Sack QBH INT PBU Tackles Solo Assisted Sack TFL QBH	0.5, SH/- -/- -/- 1, at ARK, SUU/- #92 TYLER BATTY DE 9, at Arkansas/same 4, at ARK/5, twice,lastvs.UAB (21) 5, at Arkansas/same (3 times) 1.5, at ARK/ 3, LA Tech ('20) 1.5, at ARK, SH/3, LA Tech ('20) 2, SH/twice
INT PBU Tackles Solo Assisted TFL Sack QBH INT PBU	1, at Arkansas/- 1, SH/- 1, SH/- <b>KAMDEN GARRETT, CB</b> <b>BYU stats</b> - 4, SH/- 4, SH/- 2, at Arkansas/- 1, SH/- -/- 1, SUU/ 1, SUU/	TFL Sack QBH INT PBU Tackles Solo Assisted Sack TFL QBH F. Fumble	0.5, SH/- -/- -/- 1, at ARK, SUU/- #92 TYLER BATTY DE 9, at Arkansas/same 4, at ARK/5, twice,lastvs.UAB ('21) 5, at Arkansas/same (3 times) 1.5, at ARK/ 3, LA Tech ('20) 1.5, at ARK, SH/3, LA Tech ('20) 2, SH/twice 1, at ARK /1, Utah St. ('21)
INT PBU Tackles Solo Assisted TFL Sack QBH INT PBU	1, at Arkansas/- 1, SH/- 1, SH/- <b>KAMDEN GARRETT, CB</b> <b>BYU stats</b> - 4, SH/- 4, SH/- 2, at Arkansas/- 1, SH/- -/- 1, SUU/- 1, SUU/- 1, SUU/- J VONGPHACHANH, LB	TFL Sack QBH INT PBU Tackles Solo Assisted Sack TFL QBH	0.5, SH/- -/- -/- 1, at ARK, SUU/- #92 TYLER BATTY DE 9, at Arkansas/same 4, at ARK/5, twice,lastvs.UAB (21) 5, at Arkansas/same (3 times) 1.5, at ARK/ 3, LA Tech ('20) 1.5, at ARK, SH/3, LA Tech ('20) 2, SH/twice
INT PBU Tackles Solo Assisted TFL Sack QBH INT PBU #10 A	1, at Arkansas/- 1, SH/- 1, SH/- <b>KAMDEN GARRETT, CB</b> <b>BYU stats</b> - 4, SH/- 4, SH/- 2, at Arkansas/- 1, SH/- -/- 1, SUU/- 1, SUU/- 1, SUU/- 1, SUU/- <b>J VONGPHACHANH, LB</b> <b>BYU stats</b>	TFL Sack QBH INT PBU Tackles Solo Assisted Sack TFL QBH F. Fumble	0.5, SH/- -/- -/- 1, at ARK, SUU/- #92 TYLER BATTY DE 9, at Arkansas/same 4, at ARK/5, twice,lastvs.UAB (21) 5, at Arkansas/same (3 times) 1.5, at ARK/ 3, LA Tech ('20) 1.5, at ARK, SH/3, LA Tech ('20) 2, SH/twice 1, at ARK /1, Utah St. ('21) 1, at ARK/1 at BSU (22)
INT PBU Tackles Solo Assisted TFL Sack QBH INT PBU #10 A Tackles	1, at Arkansas/- 1, SH/- 1, SH/- <b>KAMDEN GARRETT, CB</b> <b>BYU stats</b> - 4, SH/- 4, SH/- 2, at Arkansas/- 1, SUU/- 1, SUU/- 1, SUU/- 1, SUU/- <b>J VONGPHACHANH, LB</b> <b>BYU stats</b> 10, at Arkansas/-	TFL Sack QBH INT PBU Tackles Solo Assisted Sack TFL QBH F. Fumble FR	0.5, SH/- -/- -/- 1, at ARK, SUU/- #92 TYLER BATTY DE 9, at Arkansas/same 4, at ARK/5, twice,lastvs.UAB (21) 5, at Arkansas/same (3 times) 1.5, at ARK/ 3, LA Tech ('20) 1.5, at ARK, SH/3, LA Tech ('20) 2, SH/twice 1, at ARK /1, Utah St. ('21) 1, at ARK /1 at BSU (22) -#94 JOHN NESLON DT
INT PBU Tackles Solo Assisted TFL Sack QBH INT PBU #10 A. Tackles Solo	1, at Arkansas/- 1, SH/- 1, SH/- KAMDEN GARRETT, CB BYU stats- 4, SH/- 4, SH/- 2, at Arkansas/- 1, SUU/- 1,	TFL Sack QBH INT PBU Tackles Solo Assisted Sack TFL QBH F, Fumble FR Tackles	0.5, SH/- -/- -/- 1, at ARK, SUU/- #92 TYLER BATTY DE 9, at Arkansas/same 4, at ARK/5, twice,lastvs. UAB (21) 5, at Arkansas/same (3 times) 1.5, at ARK/ 3, LA Tech ('20) 1.5, at ARK, SH/3, LA Tech ('20) 2, SH/twice 1, at ARK /1, Utah St. ('21) 1, at ARK/1 at BSU (22) -#94 JOHN NESLON DT 1, SH/5, twice
INT PBU #7 I Tackles Solo Assisted TFL Sack QBH INT PBU #10 A Tackles Solo Assisted	1, at Arkansas/- 1, SH/- 1, SH/- KAMDEN GARRETT, CB BYU stats- 4, SH/- 4, SH/- 2, at Arkansas/- 1, SH/- -/- 1, SUU/- 1, SUU/-	TFL Sack QBH INT PBU Tackles Solo Assisted Sack TFL QBH F. Fumble FR Tackles Solo	0.5, SH/- -/- -/- 1, at ARK, SUU/- #92 TYLER BATTY DE 9, at Arkansas/same 4, at ARK/5, twice,lastvs.UAB (21) 5, at ArkAnsas/same (3 times) 1.5, at ARK/ 3, LA Tech ('20) 1.5, at ARK, SH/3, LA Tech ('20) 2, SH/twice 1, at ARK /1, Utah St. ('21) 1, at ARK /1, Utah St. ('21) 1, at ARK/1 at BSU (22) -#94 JOHN NESLON DT 1, SH/5, twice -/4, twice
INT PBU Tackles Solo Assisted TFL Sack QBH INT PBU #10 A. Tackles Solo Assisted TFL	1, at Arkansas/- 1, SH/- 1, SH/- <b>KAMDEN GARRETT, CB</b> <b>BYU stats</b> - 4, SH/- 4, SH/- 2, at Arkansas/- 1, SHU/- 1, SUU/ <b>J VONGPHACHANH, LB</b> <b>BYU stats</b> 10, at Arkansas/- 4, at Arkansas/- 6, at Arkansas/- 0.5, SH/-	TFL Sack QBH INT PBU Tackles Solo Assisted Sack TFL QBH F. Fumble FR Tackles Solo Assisted	0.5, SH/- -/- -/- 1, at ARK, SUU/- #92 TYLER BATTY DE 9, at Arkansas/same 4, at ARK/5, twice,lastvs.UAB ('21) 5, at ArkAnsas/same (3 times) 1.5, at ARK/3, LA Tech ('20) 1.5, at ARK/1, Utah St. ('21) 1, at ARK/1 at BSU (22) -#94 JOHN NESLON DT 1, SH/5, twice -/4, twice 1, SH/2, USU (22)
INT PBU Tackles Solo Assisted TFL Sack QBH INT PBU #10 A Assisted TFL Solo Assisted TFL Sack	1, at Arkansas/- 1, SH/- 1, SH/- KAMDEN GARRETT, CB BYU stats- 4, SH/- 4, SH/- 2, at Arkansas/- 1, SH/- -/- 1, SUU/- 1, SUU/-	TFL Sack QBH INT PBU Tackles Solo Assisted Sack TFL QBH F. Fumble FR Tackles Solo Assisted Sack	0.5, SH/- -/- -/- 1, at ARK, SUU/- #92 TYLER BATTY DE 9, at Arkansas/same 4, at ARK/5, twice,lastvs.UAB (°21) 5, at Arkansas/same (3 times) 1.5, at ARK/ 3, LA Tech (°20) 1.5, at ARK, SH/3, LA Tech (°20) 2, SH/twice 1, at ARK /1, Utah St. (°21) 1, at ARK /1, Utah St. (°22) -#94 JOHN NESLON DT 1, SH/2, USU (22) -/1, three times
INT PBU Tackles Solo Assisted TFL Sack QBH INT PBU #10 A. Tackles Solo Assisted TFL Sack QBH	1, at Arkansas/- 1, SH/- 1, SH/- 1, SH/- <b>KAMDEN GARRETT, CB</b> <b>BYU stats</b> - 4, SH/- 4, SH/- 2, at Arkansas/- 1, SUU/- 1, SUU/- 1, SUU/- <b>J VONGPHACHANH, LB</b> <b>BYU stats</b> 10, at Arkansas/- 4, at Arkansas/- 6, at Arkansas/- -/- 2, SUU/-	TFL Sack QBH INT PBU Tackles Solo Assisted Sack TFL QBH F. Fumble FR Tackles Solo Assisted Sack TFL	0.5, SH/- -/- -/- 1, at ARK, SUU/- #92 TYLER BATTY DE 9, at Arkansas/same 4, at ARK/5, twice,lastvs.UAB (21) 5, at ArkAnsas/same (3 times) 1.5, at ARK/5, twice, lastvs.UAB (21) 5, at ARK/5, twice, lastvs.UAB (21) 5, at ARK/5, twice, 21) 1.5, at ARK/1, Utah St. (22) 1.5, at ARK /1, Utah St. (21) 1, at ARK/1 at BSU (22) -#94 JOHN NESLON DT 1, SH/2, twice -/4, twice 1, SH/2, USU (22) -/1, three times 0.5, TFL/1 (6 times)
INT PBU Tackles Solo Assisted TFL Sack QBH INT PBU #10 A Assisted TFL Sack QBH INT	1, at Arkansas/- 1, SH/- 1, SH/- <b>KAMDEN GARRETT, CB</b> <b>BYU stats</b> - 4, SH/- 4, SH/- 2, at Arkansas/- 1, SUU/- 1, SUU/- 1, SUU/- 1, SUU/- <b>J VONGPHACHANH, LB</b> <b>BYU stats</b> 10, at Arkansas/- 4, at Arkansas/- 6, at Arkansas/- -/- 2, SUU/- -/- 2, SUU/- -/- 2, SUU/- -/-	TFL Sack QBH INT PBU Tackles Solo Assisted Sack TFL QBH F. Fumble FR Tackles Solo Assisted Sack TFL QBH	0.5, SH/- -/- -/- -/- 1, at ARK, SUU/- #92 TYLER BATTY DE 9, at Arkansas/same 4, at ARK/5, twice,lastvs.UAB (21) 5, at Arkansas/same (3 times) 1.5, at ARK/5, twice, lastvs.UAB (21) 5, at ARK/5, twice, lastvs.UAB (21) 5, at ARK/3, LA Tech ('20) 2, SH/twice 1, at ARK /1, Utah St. ('21) 1, at ARK /1, Utah St. ('21) 1, at ARK /1 at BSU (22) -#94 JOHN NESLON DT 1, SH/5, twice -/4, twice 1, SH/2, USU (22) -/1, three times 0.5, TFL/1 (6 times) 2, SH/2, Arkansas (22)
INT PBU Tackles Solo Assisted TFL Sack QBH INT PBU #10 A. Tackles Solo Assisted TFL Sack QBH	1, at Arkansas/- 1, SH/- 1, SH/- 1, SH/- <b>KAMDEN GARRETT, CB</b> <b>BYU stats</b> - 4, SH/- 4, SH/- 2, at Arkansas/- 1, SUU/- 1, SUU/- 1, SUU/- <b>J VONGPHACHANH, LB</b> <b>BYU stats</b> 10, at Arkansas/- 4, at Arkansas/- 6, at Arkansas/- -/- 2, SUU/-	TFL Sack QBH INT PBU Tackles Solo Assisted Sack TFL QBH F. Fumble FR Tackles Solo Assisted Sack TFL	0.5, SH/- -/- -/- 1, at ARK, SUU/- #92 TYLER BATTY DE 9, at Arkansas/same 4, at ARK/5, twice,lastvs.UAB (21) 5, at ArkAnsas/same (3 times) 1.5, at ARK/5, twice, lastvs.UAB (21) 5, at ARK/5, twice, lastvs.UAB (21) 5, at ARK/5, twice, 21) 1.5, at ARK/1, Utah St. (22) 1.5, at ARK /1, Utah St. (21) 1, at ARK/1 at BSU (22) -#94 JOHN NESLON DT 1, SH/2, twice -/4, twice 1, SH/2, USU (22) -/1, three times 0.5, TFL/1 (6 times)
INT PBU Tackles Solo Assisted TFL Sack QBH INT PBU <b>#10 A</b> Assisted TFL Sack QBH INT Sack QBH INT PBU	1, at Arkansas/- 1, SH/- 1, SH/- <b>KAMDEN GARRETT, CB</b> <b>BYU stats</b> - 4, SH/- 4, SH/- 2, at Arkansas/- 1, SUU/- 1, SUU/- 1, SUU/- 1, SUU/- <b>J VONGPHACHANH, LB</b> <b>BYU stats</b> 10, at Arkansas/- 4, at Arkansas/- 6, at Arkansas/- -/- 2, SUU/- -/- 2, SUU/- -/- 2, SUU/- -/-	TFL Sack QBH INT PBU Tackles Solo Assisted Sack TFL QBH F. Fumble FR Tackles Solo Assisted Sack TFL QBH	0.5, SH/- -/- -/- 1, at ARK, SUU/- #92 TYLER BATTY DE 9, at Arkansas/same 4, at ARK/5, twice,lastvs.UAB (21) 5, at Arkansas/same (3 times) 1.5, at ARK/5, twice, lastvs.UAB (21) 5, at ARK/5, twice, lastvs.UAB (21) 5, at ARK/3, LA Tech ('20) 1.5, at ARK/3, LA Tech ('20) 2, SH/twice 1, at ARK /1, Utah St. ('21) 1, at ARK /1, Utah St. ('21) 1, at ARK /1 at BSU ('22) -#94 JOHN NESLON DT 1, SH/5, twice -/4, twice 1, SH/2, USU ('22) -/1, three times 0.5, TFL/1 (6 times) 2, SH/2, Arkansas ('22)

	# IS ISAIAN DAGNAN, DE		
Tackles	6 at Arkansas/-		#95 CA
		Tackles	3, 3
Solo	1,SH/-	Solo	
Assisted	6, at Arkansas/-		0
TFL	-/-	Assisted	2
	1,	TFL	1. SL
Sack	-/-	Sack	.,
QBH	1,SH/-		
		QBH	
INT	-/-	PBU	
PBU	-/	100	
		FR	

ery	-/5, USU (22) -/1, USU (22) -/1, at Liberty (22)	K K
1,Utah	Tech, Arkansas (22)	L
	X TOOLEY LB	
- ,	SH/13, three times	
	, SH/9, at USC ('21)	
	3, SUU/6, four times	
15	at Arkanega /2 LICIT	

### #91 JACKSON CRAVENS, **BYU STATS**

_, ac, and on,
-/-
2, at ARK, SH/-
0.5, SH/-
-/-
-/-
-/-
1, at ARK, SUU/-

### -#94 JOHN NESLON DT

### ADEN HAWS DT

SUU/8, vs. UAB ('21)

#### Punt Ret. Yds - /1, Boise St.('21) Long Punt Ret - /1, Boise St. ('21) Kick Returns Kick Ret.Yards

SPECIALISTS

Punt Returns

**#23 HOBBS NYBERG PR/KR** 

**#82 PARKER KINGSTON KR** 

5, SH /4Same

14, SH/42, twice

-/42, Utah Tech

3, SUU/ same

87, SUU/ same

41, SUU/same

22, SH/51, USF ('21)

-/4, Utah Tech (22)

-/87. Utah Tech (22)

#25 TA	LAN ALFREY S -/10, USU (22) -/5, USU (22)	Long Kick Ret
erv	-/5, USU (22) -/1, USU (22)	<b>#82 PA</b> Kick Returns
Ciy	-/1, at Liberty (22)	Kick Ret. Yards

Long Kick Ret

### **#92 TYLER BATTY DE**

2, SUU/5, BU , SH/6, vs. UAB ('21) UU/same (four times) -/1, BU (22) - /1, Boise St. ('21) -/1, twice -/1, at Liberty

# **COACH SITAKE - 19**

# KALANI SITAKE - HEAD COACH

YEARS AT BYU: 8th year at BYU (59-34) YEARS OVERALL: 8th year as head coach, 23 years in coaching



Kalani Sitake (pronounced kah-lah-nee see-tah-kay) enters his eighth season overseeing the BYU football program in 2023.

In his 23rd overall season as a coach, Sitake leads the program he once played for under legendary Hall of Fame coach LaVell Edwards. A former Cougar running back (1994, 1997-2000), Sitake is the 14th head coach in BYU history and just the fourth since 1972, when Edwards took over the program. Sitake is the first former player under Edwards to be named head coach at BYU.

With a career record of 58-34, including a 29-9 resume over the past three seasons, Sitake and his program move from the ranks of FBS independents to join the Big 12 Conference in 2023.

During his tenure, Sitake has helped the Cougars achieve notable wins over Baylor, Wisconsin, Michigan State, Mississippi State, Tennessee, USC, Utah, Arizona, Arizona State, Washington State and Boise State, among others. He has also championed BYU's Built4Life career development and NIL program. Built4Life is designed to support BYU student-athletes in developing critical life skills, facilitating professional development opportunities and connecting classroom learning directly to relevant employment opportunities.

During his coaching career, Sitake has helped his teams to 14 bowl games, including last year's New Mexico Bowl victory over SMU. Sitake has been on the winning side 11 times in bowl appearances, including a 4-2 mark as a head coach.

Named BYU's head coach on December 19, 2015, Sitake returned to his alma mater from Oregon State, where he served as assistant head coach and defensive coordinator in 2015 under head coach Gary Andersen. Sitake took the helm at BYU after 15 years in the college coaching profession, which included seven seasons serving as a defensive coordinator and four years as an assistant head coach.

Prior to Oregon State, Sitake spent 10 seasons at the University of Utah under head coach Kyle Whittingham, also a former Cougar. Sitake started at Utah in 2005 as the linebackers coach and was promoted to defensive coordinator in 2009 before also being named assistant head coach in 2012. While at Utah, Sitake coached several Pac-12 and Mountain West Conference honorees, including Morris Trophy winners Star Lotulelei (2011) and Nate Orchard (2014).

During his career, Sitake has helped mentor 32 NFL Draft picks, including nine Cougars since taking over the program in 2016. Last year's draft saw running back Tyler Allgeier go to the Atlanta Falcons, where he set a Falcon's rushing record for a rookie with a 1,000-yard season. Allgeier followed the footsteps of other recent Cougar draft picks under Sitake, such as No. 2 overall pick Zach Wilson and offensive tackle Brady Christensen among five players drafted in the 2021, linebackers Sione Takitaki and Fred Warner in 2019 and 2018 and running back Jamaal Williams in 2017. Among their many accomplishments, Williams, BYU's all-time rushing leader, also rushed for more than 1,000 yards in 2022 while leading the NFL in rushing touchdowns, while Warner again earned All-Pro honors being widely regarded as one of the top linebackers in the NFL.

Sitake began his coaching career in 2001 as the defensive backs and special teams coach at Eastern Arizona before becoming a defensive graduate assistant at BYU in 2002 under Gary Crowton. Sitake then joined the staff at Southern Utah where he coached running backs, tight ends and offensive line during the 2003 and 2004 seasons.

He began his BYU playing career in 1994 prior to serving a two-year mission for The Church of Jesus Christ of Latter-day Saints to Oakland, California. After returning and redshirting in 1997, Sitake was a three-year starter at fullback for the Cougars from 1998-2000 under Edwards. A team captain as a senior, Sitake's last game as a player was also the last game coached by the legendary Edwards, who was a great mentor for Sitake.

Born in Nuku'alofa, Tonga, and raised in Laie, Hawai'i and Provo, Utah, Sitake is the nation's first FBS head football coach of Tongan descent. He graduated from BYU in 2000 with a bachelor's degree in English. Sitake and his wife Timberly have four children.

SITAKE	COACHING EX	PERIENCE
2016-	BYU	Head Coach
2015	Oregon State	Assistant HC/DC
2012-14	Utah	Assistant HC/DC/LB
2009-12	Utah	Def. Coordinator/LB
2005-08	Utah	Linebackers
2004	Southern Utah	Offensive Line/TE
2003	Southern Utah	Running Backs/TE
2002	BYU	GA-Defense
2001	Eastern Arizona	DB/Sp. Teams

# kah-lah-nee see-tah-kav

# NOTABLES

- 32 NFL Draft picks
- 12 bowl games
- 7 Freshman All-Americans

# NFL DRAFT PICKS

- Zach Wilson (1st Rd (2nd overall, New York)
- Star Lotulelei (1st Rd, Carolina)
- Koa Misi (2nd Rd, Miami)
- Eric Rowe (2nd Rd, Philadelphia)
- Nate Orchard (2nd Rd, Cleveland)
- Paul Kruger (2nd Rd, Baltimore)
- Sean Smith (2nd Rd, Miami)
- Eric Weddle (2nd Rd, San Diego)
- Brady Christensen (3rd Rd, Carolina)
- Fred Warner (3rd Rd, San Francisco)
- Jeremiah Poutasi (3rd Rd, Tennessee)
- Sione Takitaki (3rd Rd, Cleveland)
- Jamaal Williams (4th Rd, Green Bay)
- Keith McGill (4th Rd, Oakland)
- Paul Soliai (4th Rd, Miami)
- Blake Freeland (4th Rd, Indianapolis)
- Jaren Hall (5th Rd, Minnesota)
- Puka Nacua (5th Rd, LA Rams)
- Tyler Allgeier (5th Rd, Atlanta)
- Treston Decoud (5th Rd, Houston)
- Robert Johnson (5th Rd, Tennessee)
- Stevenson Sylvester (5th Rd, Pittsburgh)
- Brandon Burton (5th Rd, Minnesota)
- Spencer Toone (5th Rd, Tennessee)
- Brice McCain (6th Rd, Houston)
- Kaelin Clay (6th Rd, Tampa Bay)
- Khyiris Tonga (7th Rd, Chicago)
- Chris Wilcox (7th Rd, Tampa Bay)
- Dax Milne (7th Rd, Washington)
- R.J. Stanford (7th Rd, Carolina)
- Joe Kruger (7th Rd, Philadelphia)
- Trevor Reilly (7th Rd, New York Jets)

# PLAYING CAREER

- 1994, 1997-2000 BYU fullback
- Team captain 2000
- Signed with Cincinnati Bengals in 2001

# EDUCATION/FAMILY

- Bachelor of Arts English (2000)
- Married to Timberly Friddle
- 4 children: Skye, Sadie, Kelaokalani, Sylvia





# **COACHING STAFF - 20**



**AARON RODERICK** 

**STEVE CLARK** 

**JERNARO GILFORD** 

OC/QB

TE

CB

BYU, 2004

BYU, 1992

BYU. 1998



**JAY HILL** Associate HC/DC/S Utah. 2000



**KALANI SITAKE** Head Coach BYU. 2000



**KELLY POPPINGA** Special Teams/DE BYU, 2007



DARRELL FUNK Colorado State, 1988



RB BYU, 2012



**FESI SITAKE** PGC/WR Southern Utah, 2011



**JUSTIN ENA** LB BYU, 2001



SIONE PO'UHA DT Utah, 2016



#### Utah cornerbacks coach (2005-06; 2010-11 **OC/Quarterbacks** Aaron Roderick (Booth) BYU Offensive Coordinator (2018-present)

BYU Passing game coordinator (2018-present) Utah Co-offensive coordinator, quarterbacks (2015-16) Utah Passing game coordinator, quarterbacks (2014) Utah Passing game coordinator, wide receivers (2012-13) Utah Co-offensive coordinator, wide receivers (2010, Utah Wide receivers (2005-13)

Southern Utah, Offensive coordinator, quarterbacks, recruiting coordinator (2003-04) Snow College, Running backs (2002)

# BYU, Graduate assistant – linebackers (1999), receivers (2000-01, Special TMs Coord./DE Kelly Poppinga (Field)

BYU special teams coordinator and defensive ends (2022-present, Boise State co-special teams coordinator and edge position (2022) Virginia co-defensive coordinator and edge (2018-21) Virginia special teams coordinator (2016-17) Virginia outside linebacker coach(2016-20)

BYU special teams coordinator and outside linebackers (2013-15, BYU outside linebackers (2011-12)

BYU defensive graduate assistant and interim outside LB (2010, BYU defensive intern (2009)

#### Pass Game Coord./WR Fesi Sitake (Field)

BYU Passing game coordinator, wide receivers (2021-present) BYU Wide receivers (2018-2020) Weber State Offensive coordinator (2016-17) Weber State Passing game coordinator, wide receivers (2014-15) Southern Utah Passing game coordinator, wide receivers (2013) Southern Utah Wide receivers (2012) Southern Utah Student assistant - wide receivers (2011)

## Steve Clark (Booth)

BYU, Tight Ends Coach (2016-present) Weber State, Offensive Coordinator, Quarterbacks (2014-16) Southern Utah, Offensive Coordinator, Quarterbacks (2008-13) BYU. Graduate Assistant w/offensive line & special teams (2005-07) Utah. Defensive assistant (2004 St. Mary's, Passing Game Coordinator (2003) Utah. Director of Operations (2002)

Provo High School, Offensive coordinator (1997-2000), assistant (1994-1996. Linebackers Justin Ena (Booth)

BYU linebackers coach (2023-present) San Diego State defensive line (2022) Utah Tech (Dixie State) defensive coordinator and safeties (2021) Eastern Washington, linebackers (2021)

Utah State, inside linebackers coach (2019-20) and DC (2019) Utah, co-special teams coordinator (2016-18) and linebackers (2015-18) Weber State, defensive coordinator and linebackers (2014)

Southern Utah, defensive coordinator (2010-13) and SP Tms coord (2008-09)

#### **Defensive Tackles** Sione Po'uha (Field)

BYU defensive tackles (2022-present) Utah defensive tackles coach (2018-21) Navy defensive tackles coach (2018) Utah director of player development (2017) Utah student assistant (2015-16)

### **Offensive Line**

**Tight Ends** 

**Darrell Funk (Field)** BYU - Offensive Line Coach (2021-present UTSA – Offensive Line Coach (2018-2019) Indiana State - Run Game Coordinator/Offensive Line Coach (2017) Purdue – Offensive Line Coach (2016) Akron - Run Game Coordinator/Offensive Line Coach (2015) Michigan - Offensive Line Coach (2011-14) San Diego State - Offensive Line Coach (2009-10 Ball State - Offensive Line Coach (2008) Colorado Stat – Offensive Line Coach (2004-07) Colorado State - Special teams Coordinator/Tight End Coach 2003 Northern Illinois - Tight End Coach (2002) Rhode Island - Defensive Coordinator (2000-01) Rhode Island - Offensive Line Coach (1998-99) Mesa State College – Offensive Coordinator/Offensive Line Coach (1995-97) Mesa State College - Offensive Line Coach (1993-94) Muskingum College – Defensive Coordinator/Defensive Line Coach (1991-92) Muskingum College – Defensive Line Coach (1990) Illinois - Graduate Assistant Coach (1988-89) Colorado State - Student Assistant Coach (1987, Cornerbacks Jernaro Gilford (Field) BYU - Cornerbacks (2016-present, Southern Utah - Secondary Coach (2014-15) Whittier College - Graduate Assistant (Cornerbacks/Special Teams (2012-13), **Running Backs** Harvey Unga (Field) BYU, Running Backs (2020-present)

BYU, Graduate Assistant - RB/WR/OL (2016-19)





0L



**HARVEY UNGA** 



# THE LAST TIME . . . (OFFENSE) - 21

TEAM OFFENSE SCORED 70 POINTS OR MORE: BYU: 2015, vs. Wagner (W, 70-6) Opp: 2001, vs. Hawai'i (L, 72-45)

SCORED 60-69 POINTS: BYU: 2021, vs. Virginia (W, 66-49) Opp: 2001, Hawai'i (L, 72-45)

SCORED 50-59 POINTS: BYU: 2022, vs. Utah Tech (W, 52-26) Opp: 2022, Arkansas (L, 52-35)

SCORED DOUBLE-DIGITS EVERY QUARTER: BYU: 2020, 14, 28,14, 10 vs. North Alabama (W, 66-14) Opp: 2007, 14, 17, 14, 10 at Tulsa (L, 47-55)

**TOUCHDOWNS ON THE FIRST TWO DRIVES:** BYU: 2022, at USF (W, 50-21) Opp: 2023, Arkansas (W, 38-31)

TOUCHDOWNS ON FIRST MULTIPLE DRIVES: BYU: 2020, vs. North Alabama (W, 66-14)--on first 6 drives BYU: 2021, vs. Idaho State (W, 59-14)--on first 5 drives BYU: 2021, vs. Virginia (W, 66-49)--on first 4 drives BYU: 2022, at. USF (W 50-21)—on first 3 drives

TOUCHDOWNS EACH DRIVE OF 1ST HALF: BYU: 2020, vs. North Alabama (W 66-14)

DID NOT SCORE A TOUCHDOWN: BYU: 2019, at SDSU (L, 13-3) Opp: 2020, at Navy (W, 55-3)

TOTAL OFFENSE 700 YARDS OR MORE: BYU: 2021, 734, Virginia (W, 66-49)

TOTAL OFFENSE 600 YARDS OR MORE: BYU: 2022, 676, vs. Utah Tech (W, 52-26) Opp: 2022, 644, Arkansas (L, 52-35)

TOTAL OFFENSE 500-599 YARDS: BYU: 2022, 525, Wyoming (W, 38-24) Opp: 2022, 547, Liberty (L, 41-14)

TOTAL OFFENSE 200 YARDS OR LESS: BYU: 2018, 194, at Washington (L, 35-7) Opp: 2020. 185 vs. Sam Houston

PASSING 500 YARDS OR MORE: BYU: 2007, 537 at Tulsa (L, 47-55) Opp: 2016, 505 vs. Toledo (W, 55-53)

PASSING 400-499 YARDS: BYU: 2022, 456, vs. Utah Tech (W, 52-26) Opp: 2019, 493 vs Hawai'i (L, 38-34)

**PASSING 300-399 YARDS:** BYU: 2023, 348, vs. SUU (W, 41-16) Opp: 2022, 340, Utah Tech (W, 52-26)

PASSING 51-100 YARDS: BYU: 2016, 96 vs. Wyoming (W, 24-21) Opp: 2019, 72 at USF (L, 27-23)

PASSING 50 YARDS OR LESS: BYU: 2022, 47, vs. SMU (W 24-23) Opp: 2020, 30 at Navy (W, 55-3)

PASSING 10 COMPLETIONS OR LESS: BYU: 2022, 7, vs. SMU (W 24-23) Opp: 2020, 4 at Navy (W, 55-3)

PASSING 6 TOUCHDOWNS OR MORE: BYU: 2012, 6 at New Mexico State (W, 50-14)

PASSING 5 TOUCHDOWNS: BYU: 2022, 5, vs. Utah Tech (W, 52-26) BYU: 2021, 5 Idaho State (W, 59-14) BYU: 2020, 5 vs. North Alabama (W, 66-14) Opp: 2022, 5 Arkansas (L, 52-35)

PASSING 4 TOUCHDOWNS: BYU: 2023, 4 vs. SUU (W, 41-16) BYU: 2022, 4 vs. Wyoming (W, 38-24)

RUSHING 300 YARDS OR MORE: BYU: 2022, 314, at USF (W, 50-21) Opp: 2022, 300 Llberty (L, 41-14)

RUSHING 250-299 YARDS: BYU: 2020, 278 vs. North Alabama (W, 66-14) Opp: 2022, 277 Arkansas (L, 52-35)

**RUSHING 200-249 YARDS:** BYU: 2022, 209, vs. SMU (W 24-23) Opp: 2022, 238, ECU (L,27-24)

**RUSHING 51-100 YARDS:** BYU: 2023, 77, at Arkansas (W, 38-31) Opp: 2023, 84, SUU (W, 41-16)

RUSHING 50 YARDS OR LESS: BYU: 2023, 46 vs. SUU (W, 41-16) Opp: 2023, 38, vs. Sam Houston (W 14-0)

RUSHING ZERO YARDS OR LESS: BYU: 2017, minus-5 vs. LSU (L, 27-0) Opp: 2012, minus-5 vs. WSU (W, 30-6)

RUSHING 60 ATTEMPTS OR MORE: BYU: 2014, 62 vs Houston (W, 33-25 Opp: 2010, 65 at Air Force (L, 14-35)

RUSHING 50-59 ATTEMPTS: BYU: 2019, 56 at USF (L, 27-23) Opp: 2022, 50, vs. SMU (W 24-23)

RUSHING 4 TOUCHDOWNS OR MORE: BYU: 2021, 6 vs. Virginia (W, 66-49) BYU: 2020, 4 vs. LA Tech (W, 45-14) Opp: 2018, 4 at Washington (L, 35-7)

FIRST DOWNS 30 OR MORE: BYU: 2022, 30, vs. Utah Tech (W, 52-26) BYU: 2021, 36 vs. Virginia (W, 66-49) BYU: 2020, 30 vs. Texas State (W, 52-14) Opp: 2022, 34 Arkansas (L, 52-35)

FIRST DOWNS 10 OR LESS: BYU: 2018, 7 at Washington (L, 35-7) Opp: 2020, 10, Idaho State (W, 59-14)

THIRD-DOWN CONVERSION 70-74%: BYU: 2011, 71% (10/14) vs. New Mexico St (W, 42-7) Opp: 2005, 78% (7/9) at Wyoming (W, 35-21)

THIRD-DOWN CONVERSION 75-79%: BYU: 2011, 79% (11/14) at Oregon State (W, 38-28) Opp: 2018, 75% (9/12) at Washington (L, 35-7)

THIRD-DOWN CONVERSION 80% OR MORE: BYU: 2015, 89% vs. Wagner (W, 70-6) Opp: 2022, 80% (12-15) Arkansas (L, 52-35)

THIRD-DOWN CONVERSION 90% OR MORE: BYU: 2010, 92% (12/13) vs. Colorado State (W, 49-10)

INDIVIDUAL OFFENSE

ALL-PURPOSE 200-299 YARDS: BYU: 2021, T. Allgeier, 204, vs. UAB (Bowl) (L, 23-17) Opp: 2022, D. Hunter 244, Llberty (L, 41-14)

ALL-PURPOSE 300 YARDS OR MORE: BYU: 2007, A. Collie 366 at Tulsa (L, 47-55

ALL-PURPOSE 3 PLAYERS 100 YARDS OR MORE: BYU: 2022, C.Brooks, 147; K. Hill, 137; H. Nyberg, 113, Utah Tech (W, 52-26) BYU: 2021, T. Allgeier 201, P.Nacau 135, S.Nacau 114 vs. Virginia (W, 66-49)
 BYU: 2020, D. Milne 155, G. Romney 138, L. Katoa 111 vs. Troy (W, 48-7)
 Opp: 2022, B. Battle, 174, X.Weaver, 113, J. Horn Jr., 111 at USF (W, 50-21)

ALL-PURPOSE 2 PLAYERS 100 YARDS OR MORE: BYU: 2023, vs. SUU, I.Rex, 112, P,Kingston, 105 (W, 41-16) Opp: 2022, Notre Dame, M. Mayer, 118, A.Estime, 110 (L, 28-20)

TOUCHDOWNS SCORED 4 OR MORE IN QUARTER: BYU: 1952, D. Felt (4 rushing) at San Jose State (L, 44-27) NCAA Record

TOUCHDOWNS SCORED 3 IN QUARTER: BYU: 2022, K. Hill (3 receiving, 2Q) vs. Utah Tech (W, 52-26)

TOUCHDOWNS SCORED 4 OR MORE IN A HALF: BYU: 2010, L. Ashworth (4 receiving) at CSU (W, 49-10)

TOUCHDOWNS SCORED 3 IN A HALF: BYU: 2022, K. Hill (3 receiving, 1st Half) vs. Utah Tech (W, 52-26)

### INDIVIDUAL PASSING

PASSING 600 YARDS OR MORE: BYU: 1993, J. Walsh 619 at Utah State (L, 56-58) Opp: Never

PASSING 500-599 YARDS: BYU: 2007, M. Hall 537 at Tulsa (L, 55-47) Opp: 2016, L. Woodside 505 vs. Toledo (W, 55-53)

PASSING 400-499 YARDS: BYU: 2022, J. Hall, 456, vs. Utah Tech (W, 52-26) Opp: 2019, C. McDonald 493 vs. Hawai'i (L, 38-34)

PASSING NO TOUCHDOWNS: BYU: 2023, K. Slovis, vs. Sam Houston (W, 14-0) Opp: 2023, Sam Houston (W, 14-0)

PASSING 25-29 COMPLETIONS: BYU: 2022, J. Hall 29, at Boise State (W, 31-28) Opp: 2022, Tanner Mordecai 27, SMU (W 24-23)

PASSING 30-39 COMPLETIONS: BYU: 2020, Z. Wilson 35 at Houston (W, 43-26) Opp: 2021, G. Cruz 34 vs. Arizona (W, 24-16)

PASSING 40-49 COMPLETIONS: BYU: 2005, J. Beck 41 vs. Boston College (L, 3-20)

PASSING 50-59 ATTEMPTS: BYU: 2015, T. Mangum 53 vs. UConn (W, 30-13) Opp: 2022, V. Gabilis, 50, Utah Tech (W, 52-26)

PASSING 60 ATTEMPTS OR MORE: BYU: 2014. C. Stewart 63 vs. NEV (L. 42-35

PASSING 7 TOUCHDOWNS OR MORE: BYU: 2008, M. Hall 7 vs. UCLA (W, 59-0)

PASSING 6 TOUCHDOWNS: BYU: 2012, J. Lark 6 at New Mexico State (W, 50-14)

PASSING 5 TOUCHDOWNS: BYU: 2022, J. Hall, vs. Utah Tech (W, 52-26) BYU: 2014, C. Stewart, at California (W, 42-35) Opp: 2022, KJ Jefferson, Arkansas (L, 52-35)

PASSING 4 TOUCHDOWNS: BYU: 2022, K. Slovis vs. SUU (W, 41-16) BYU: 2022, J. Hall vs. Wyojming (W, 38-24) Opp: 2021, B. Armstrong, vs. Vriginia (W, 66-49)

PASSING 3 TOUCHDOWNS: BYU: 2021, J. Hall vs. Arkansas (L, 52-35) Opp: 2019, S. Calvert vs. Liberty (W, 31-24)

NON-QB PASSING TOUCHDOWN: BYU: 2022, C.Roberts 22 yards to J.Hall vs. No. 9 Baylor (W, 26-20) BYU: 2019, M. Simon 44-yards to M. Bushman vs. Liberty (W, 31-24)

INDIVIDUAL RECEIVING

RECEIVING 150-199 YARDS: BYU: 2022, P. Nacua 157 at Boise State (W, 31-28) Opp: 2019, J. Ward 159 vs. Hawai'i (L, 38-34)

**RECEIVING 200 YARDS OR MORE:** BYU: 2008, D. Pitta 213 vs. Northern Iowa (W, 41-17)

**RECEIVING 10-14 RECEPTIONS:** BYU: 2022, P. Nacua, 14 (for 157), at Boise State (W, 31-28) Opp: 2022, J. Hobert, 11 (for 100), Utah Tech (W, 52-26) Opp: 2022, M. Mayer, 11 (for 118), Notre Dame (L, 28-20)

**RECEIVING 15 RECEPTIONS OR MORE:** BYU: 2014, M. Mathews 16 vs. NEV (L, 42-35)

10 or MORE RECEIVERS WITH AT LEAST 1 CATCH: BYU: 2022, 10 at Oregon (L, 41-20) Opp: 2022, 10 Arkansas (L, 52-35)

**RECEIVING 3 TOUCHDOWNS:** BYU: 2022, K. Hill, vs. Utah Tech (W, 52-26) BYU: 2020, D. Milne at Houston (W, 43-26) Opp: 2022, M. Landers, Arkansas (L, 52-35)

**RECEIVING 4 TOUCHDOWNS OR MORE:** BYU: 2012. C. Hoffman 5 at New Mexico State (W. 50-14)

**RECEIVING 50-69 YARD TOUCHDOWN:** BYU: 2022, 59, K. Hill, vs. Utah Tech (W, 52-26) BYU: 2022, 53, K.Epps from J. Hall vs. Notre Dame (L, 28-20) Opp: 2020, S. Harris 66 yards from L. Anthony vs. LA Tech (W, 45-14)

RECEIVING 70-79 YARD TOUCHDOWN: BYU: 2020, D. Milne 78 at Houston (W, 43-26) Opp: 2021, D. Wicks, 70, Virginia (W, 66-49)

**RECEIVING 80-YARD or more TOUCHDOWN:** BYU: 2015, M. Juergens 84 vs. Boise State (W, 35-24) Opp: 2022, D. Osborne, 80, Utah Tech (W, 52-26)

**RECEIVING THREE 100-YARD RECEIVERS:** BYU: 2007, M.Reed 132, A.Collie 121, D.Pitta 113, vs. Tulsa (L, 55-47)

RECEIVING TWO 100-YARD RECEIVERS: BYU: 2022, P. Nacua 141, K. Epps 125, vs. Arkansas (L, 52-35) BYU: 2021, G. Romney 119, P. Nacua 102 vs. USF (W, 24-16) Opp: 2022, D. Osborne, 138; J. Hobert, 100, Utah Tech (W, 52-26)

### INDIVIDUAL RUSHING

**RUSHING 20-29 CARRIES:** BYU: 2023, Martin 22, at Arkansas (W, 38-31) Opp: 2022, Tyler Lavine, 23 vs. SMU (W, 24-23)

**RUSHING 30-34 CARRIES:** BYU: 2021, T. Allgeier 32 at Washington St. (W, 21-19) Opp: 2016, J. McNichols 20 @ Boise State (L, 28-27)

RUSHING 35 CARRIES OR MORE: BYU: 1976, J. Blanc 36 vs. Wyoming (L, 29-34) Opp: 2003, J. Jones 35 at Notre Dame (L, 33-14)

**RUSHING 100-149 YARDS:** BYU: 2022, C. Brooks, 102, vs. Utah Tech (W, 52-26) Opp: 2022, C. Lagas, 104 vs. Utah State (W, 38-26)

RUSHING 150-199 YARDS: BYU: 2021, T. Allgeier 191, at Washington St. (W, 21-19) Opp: 2022, K. Mitchell, 176, ECU (L, 27-24)



# THE LAST TIME . . . (DEFENSE, SPECIAL TEAMS, GENERAL) - 22

RUSHING 200 YARDS OR MORE: BYU: 2021, T. Allgeier, 266 vs. Virginia (W, 66-49) BYU: 2021, T. Allgeier, 218 at Utah State (W, 34-20) Opp: 2022, D. Hunter, 213, at Llberty (L, 41-14)

**RUSHING THREE 100-YARD RUSHERS:** BYU: 2001, L. Staley 142, B. Doman 116, B. McDonald 110; vs. Tulane (W, 70-35)

**RUSHING TWO 100-YARD RUSHERS:** BYU: 2016, J. Williams 170 & T. Hill 101 vs. West Virginia (L, 35-32) Opp: 2017, A. Williams 114 & N. Fitzgerald 103 at Miss. State (L, 35-10)

**RUSHING 5 TOUCHDOWNS OR MORE:** BYU: 2016, T. Allgeier, 5 vs. Virginia (W, 66-49) BYU: 2016, J. Williams 5 vs. Toledo (W, 55-53)

RUSHING 4 TOUCHDOWNS: BYU: 2018, Katoa 4 vs. New Mexico State (W 45-10) Opp: 2002, C. Harridge 4 Air Force (L, 52-9)

**RUSHING 3 TOUCHDOWNS:** BYU: 2021, T. Allgeier 3 vs. UAB (Bowl) (L, 23-17) Opp: 2014, P. Lynch 3 vs. Memphis (L, 55-48 20T)

**RUSHING 50-69-YARD TOUCHDOWN:** BYU: 2022, C. Brooks, 52 at USF (W, 50-21) Opp: 2022, R. Sanders, 64, Arkansas (L, 52-35)

RUSHING 70-YARD TOUCHDOWN OR MORE: BYU: 2022, M. Davis 70, Wyoming (W, 38-24) BYU: 2022, P. Nacua, 75, at USF (W, 50-21) Opp: 2022, D. Hunter, 80, at Liberty (L, 41-14) Opp: 2011, P. McCarty 82 yards vs. Idaho (W, 42-7)

### **TEAM DEFENSE**

TACKLES 90-99: BYU: 2022, 94, vs. SMU (W 24-23) Opp: 2016, 93 at Cincinnati (W, 20-3)

TACKLES 100 OR MORE: BYU: 2017, 107 at Mississippi State (L, 35-10) Opp: 2013, 117 at Houston (W, 47-46)

TACKLES 3 WITH DOUBLE-DIGITS: BYU: 2013, U. Unga 17, S. Hadley 12, A. Fua 12 vs. Boise State (W, 37-20) Opp: 2017, A. Ramseur 12, D. Sutton 10, J. Williams 10 at ECU (L, 33-17)

TACKLES 4 WITH DOUBLE-DIGITS: BYU: 2009, Denney 13, Johnson 11, Doman 11, Jorgensen 10 vs. Air Force (W, 38-21) Opp: 2013, Oliphant 16, Taylor 15, McDonald 13, Mathews 12, Stewart 10, McMillian 10 at HOU (W, 47-46)

**SACKS 5 OR MORE:** BYU: 2020, 5 at Navy (W, 55-3) Opp: 2021, 5 at Baylor (L, 38-24)

**TURNOVERS CAUSED 4-5:** BYU: 2019, 4 vs. No. 19 ASU (W, 27-17) Opp: 2019, 4 at SDSU (L, 13-3)

**TURNOVERS CAUSED 6 OR MORE:** BYU: 2016, 6 at Utah (L, 19-20) Opp: 2017, 7 at Utah State (L, 40-24)

INTERCEPTIONS 4 OR MORE: BYU: 2006, 4 vs. UNLV (W, 52-7) Opp: 2017, 4 vs. UMass (L, 16-10)

**FUMBLES RECOVERED 3-4:** BYU: 2017, 4 vs. San Jose State (W, 41-20) Opp: 2014, 3 at Boise State (L, 21-16)

FUMBLES RECOVERED 5 OR MORE: Opp: 2011, 6 vs. Utah (L, 54-10)

FUMBLES FORCED 5 OR MORE: BYU: 2008, 5 vs. Northern Iowa (W, 41-17) Opp: 2011, 7 vs. Utah (L, 54-10)

SCORED A DEFENSIVE TOUCHDOWN: BYU: 2022, INT vs. SMU (W 24-23) Opp: 2019, FR vs. Washington (L, 45-19)

SCORED TWO DEFENSIVE TOUCHDOWNS: BYU: 2016, 2 INT returns at Boise State (L, 27-27) Opp: 2019, 2 INT returns vs. Utah (L, 30-12)

RETURNED AN INT FOR A TOUCHDOWN: BYU: 2022, INT vs. SMU (W 24-23), Ben Bywater 76 yards Opp: 2019, vs. Utah (L, 30-12)

**RETURNED TWO INTS FOR TOUCHDOWNS:** BYU: 2016, Fred Warner & Dayan Lake at Boise State (L, 28-27) Opp: 2019, F. Bernard & J. Blackmon vs. Utah (L, 30-12)

FUMBLE RECOVERY/RETURN FOR TD: BYU: 2018, vs. Cal (L, 21-18) Opp: 2019, vs. Washington (L, 45-19)

SAFETY WAS SCORED: BYU: 2022, at USF, (W, 50-21) Opp: 2022, vs. Notre Dame (L, 28-20))

### INDIVIDUAL DEFENSE

TACKLES 15 OR MORE: BYU: 2021, K. Pili 17 vs. Arizona (W, 24-16) Opp: 2021, N. Jackson, 16 Virginia. (W, 66-49)

TACKLES FOR LOSS 4 OR MORE: BYU: 2015, B. Kaufusi 4 vs. Fresno State (W 52-10) Opp: 2014, T. Plummer 4.5 at UCF (L, 31-24)

SACKS 2: BYU: 2020, E. Tuioti-Mariner vs. N. Alabama (w, 66-14) Opp: 2019, A. Grier 2 at USF (L, 27-23)

SACKS 3: BYU: 2020, T. Batty 3 vs. LA Tech (W, 45-14) Opp: 2014, M. Brown 3 at Texas (W, 41-7)

SACKS 4 OR MORE: BYU: 1999, S. Gali 4 vs. New Mexico (W, 31-7) Opp: 2008, J. Hughes 4 vs. TCU (L, 32-7)

INTERCEPTION RETURNED FOR A TD: BYU: 2022, M. Tooley, vs. Utah State, (W, 38-26) (M. Tooley, 34 yards) Opp: 2019, J. Blackmon vs. Utah (L, 30-12)

**INTERCEPTIONS 2:** BYU: 2023, J. Robinson, vs. Sam Houston (W 14-0) Opp: 2019, K. Bethley vs Hawai'i (L, 38-34)

INTERCEPTIONS 3 OR MORE: BYU: 2015, K. Nacua vs. Boise State (W, 35-24) Opp: 2017, J. Davis at Utah State (L, 40-24)

FUMBLE WAS RETURNED FOR A TD: BYU: 2018, D. Ghanwoloku vs. Cal (L, 21-18) Opp: 2019, B. Wellington vs. Washington (L, 45-19)

FUMBLE FORCED 2: BYU: 2015, B. Kaufusi 2 at Missouri (L, 20-16) Opp: 2012, K. Smith 2 at San Jose State (L, 20-14)

FUMBLE RECOVERIES 3 OR MORE: BYU: 2005, J. Luettgerodt at Wyoming (W, 35-21)

### SPECIAL TEAMS

SCORED 15 OR MORE POINTS KICKING: BYU: 2013, J. Sorensen 16 vs. Texas (W, 40-21) Opp: 2014, I. Frye 15 vs. UVa (W, 41-33)

FIELD GOAL 40-49 YARDS: BYU: 2023, W. Ferrin, 43 at Arkansas (W, 38-31) Opp: 2021, C. Coles, 45 at Utah State (W, 34-20)

FIELD GOAL 50 YARDS OR MORE: BYU: 2020, J. Olydroyd 54 yards vs. Troy (W, 48-7) Opp: 2022, C. Coles, 50 vs. Utah State (W, 38-26)

FIELD GOAL 54 OR YARDS: BYU: 2020, J. Olydroyd 54 yards vs. Troy (W, 48-7)

FIELD GOAL BLOCK: BYU: 2018, C. Kaufusi vs McNeese (W 30-3) Opp: 2016, D. Grant, USF (vs. J. Smith, BYU) (W, 35-27)

FIELD GOAL BLOCKED FOR A TOUCHDOWN: BYU: 2001, R. Denney at SDSU (W, 59-21)

FIELD GOALS 4 OR MORE CONVERTED: BYU: 2018, S. Southam 4 vs. Arizona (W, 28-23) Opp: 2017, M. Gay 4 vs. Utah (L, 19-13)

FIELD GOAL GAME-WINNING: BYU: 2018, vs. Wisconsin (W, 24-21) Opp: 2022, vs. ECU (L, 27-24)

PAT 10 OR MORE CONVERTED: BYU: 2001, M. Payne 10 vs. Tulane (W, 70-35) 2015, T. Samson 10 vs. Wagner (W, 70-6)

BLOCKED A PAT: BYU: 2015, L. Taele, vs. Wagner (W 70-6) Opp: 2012, B. Yap vs. Hawaii (W, 47-0)

TWO-POINT CONVERSION SUCCESSFUL: BYU: 2022, P. Nacua run, vs. Arkansas (L, 52-35) Opp: 2021, G. Cruz pass to B. Casteel vs. Arizona (W, 24-16)

KICKOFF RETURN TEAM 150 YARDS OR MORE: BYU: 2011, 167 vs. TCU (L, 38-28) Opp: 2022, 239, at USF (W, 50-21) Opp: 2014, 166 vs. Memphis (L, 55-48, 2)T)

KICKOFF RETURN 100 TOTAL YARDS OR MORE: BYU: 2016, A. Hifo 148 vs. Toledo (W, 55-53) Opp: 2022, B. Battie, 150, at USF (W, 50-21)

KICKOFF RETURN 50-99 YARDS: BYU: 2016, A. Hifo 66 vs. Wyoming (W, 24-21) Opp: 2023, I. Sategna, 88, at Arkanas (W, 38-31)

KICKOFF RETURN 100 YARDS: BYU: 1996, J. Dye vs. UTEP (W, 40-18)

KICKOFF RETURN FOR A TOUCHDOWN: BYU: 2014, A. Hine vs. UVa (W, 41-33) Opp: 2022, J. Horn Jr., 89, at USF (W, 50-21) Opp: 2023, I. Sategna, 88, at Arkanas (W, 38-31

PUNT RETURN TEAM 100 YARDS OR MORE: BYU: 2013, 107 vs. Mid. Tenn. (W, 37-10)

PUNT RETURN PLAY BY PLAYER OF 40 YARDS +: BYU: 2022, Hobbs Nyberg, 42 vs. Notre Dame in Vegas (L, 28-20)

**PUNT RETURN FOR A TD:** BYU: 2013, J. Falslev vs. MTSU (W, 37-10) Opp: 2019, A. Fuller vs. Washington (L, 45-19)

PUNT WAS BLOCKED: BYU: 2022, by H.Taggart, vs. SUU (W, 41-10) Opp: 2015, by T. Hicks vs. ECU (W, 45-38)

PUNT BLOCKED FOR A TOUCHDOWN:

BYU: 2021, by K. Hill, Idaho State (W, 59-14) Opp: 2015, by T. Hicks (rec. by Y. Bowden for TD) vs. ECU (W, 45-38)

PUNT 60-69 YARDS: BYU: 2023, R. Rehkow 64, vs. SUU (W, 41-16) Opp: 2022, R. Bauer 62, Arkansas (L, 52-35)

PUNT 70-79 YARDS: BYU: 2022, R. Rehkow, 71, vs. ECU (L, 27-24). BYU: 2015, J. Linehan 77 at Nebraska (W, 33-28) Opp: 2011, T. Campbell 73 at Ole Miss (W, 14-13)

PUNT 80 YARDS OR MORE: BYU: 2021, R. Rehkow 83 vs. No. 19 ASU (W, 27-17) PUNT AVERAGE 50 OR MORE (min. 3): BYU: 2023, R. Rehkow 53.2 on 9 punts vs. Sam Houston (W, 14-0) Opp: 2021,J. Finn 53.7 vs. UVa (W, 66-39)

DID NOT PUNT DURING ENTIRE GAME:

BYU: 2015, vs. Wagner (W 70-6)

GENERAL

DEFEATED A RANKED OPPONENT: BYU: 2022, No. 21/25 BYU vs. No. 9/8 Baylor (W, 26-20) Opp: 2022, Notre Dame over No. 16 BYU (L, 28-20)

THE LAST TIME OVERTIME WAS PLAYED: BYU: 2022 vs Baylor (W 26-20) - 201

TEAM WAS AHEAD AT HALF AND LOST: BYU: 2019, at USF (ahead 16-7 and lost 27-23) Opp: 2022, at Arkansas (ahead 24-21 and lost 38-31)

SHUTOUT BY OPPONENT IN FIRST HALF:

BYU: 2018, at Washington (L, 35-7) Opp: 2023, vs. Sam Houston (W 14-0)

SHUTOUT BY OPPONENT IN SECOND HALF: BYU: 2022, at Liberty, (L, 41-14) Opp: 2023, vs. Sam Houston (W 14-0)

**SHUTOUT BY OPPONENT:** BYU: 2017, vs. LSU (L, 27-0) Opp: 2023, vs. Sam Houston (W 14-0)

PENALTIES 10 OR MORE: BYU: 2022, 11 (132 yds) vs. Utah Tech (W, 52-26) Opp: 2023, 14 at Arkansas (W38-31) Opp: 2022, 14 No. 8/9 Baylor (W, 26-20)

**PENALTY YARDS 100 OR MORE:** BYU: 2022, 132 yds, vs. Utah Tech (W, 52-26) Opp: 2023, 14 for 125 at Arkansas (W, 38-31)

PENALTIES 1 OR LESS: BYU: 2022, vs. Notre Dame, 1 (5 yards), (L, 28-20) Opp: 2022, vs. Notre Dame, 1 (10 yards), (L, 28-20)

NO TURNOVERS: BYU: 2023, vs. Sam Houston (W 14-0) Opp: 2022, Baylor vs. No. 21/25 BYU (W, 26-20)

4 TURNOVERS: BYU: 2021, Boise St. (L, 26-17)

TIME OF POSSESSION 40 MINUTES OR MORE:

BYU: 2020, 40.07 vs. Troy (W, 48-7) Opp: 2022, 40:55 vs. Notre Dame (L 28-20)





Score         0           FIRST DOWNS         11           RUSHES-YARDS (NET)         24-38         34-1           PASSING-YARDS (NET)         147         1           Passes Att-Comp-Int         33-18-3         33-20           TOTAL OFFENSE PLAYS-YARDS         57-185         67-22           Fumble Returns-Yards         0-0         0           Punt Returns-Yards         0-0         1           Interception Returns-Yards         0-0         1           Punts (Number-Avg)         10-42.5         10-55           Fumbles-Lost         0-0         0           Possession Time         28:27         31:           Third-Down Conversions         2-14         5           Fourth-Down Conversions         0-1         1			
FIRST DOWNS         11           RUSHES-YARDS (NET)         24-38         34-11           PASSING-YARDS (NET)         147         1           Passes Att-Comp-Int         33-18-3         33-20           TOTAL OFFENSE PLAYS-YARDS         57-185         67-22           Fumble Returns-Yards         0-0         0           Punt Returns-Yards         0-0         1           Interception Returns-Yards         0-0         1           Punts (Number-Avg)         10-42.5         10-55           Fumbles-Lost         0-0         0           Penalties-Yards         7-47         8           Possession Time         28:27         31:           Third-Down Conversions         2-14         5           Fourth-Down Conversions         0-1         1		SAM	BYU
RUSHES-YARDS (NET)         24-38         34-1           PASSING-YARDS (NET)         147         1           Passes Att-Comp-Int         33-18-3         33-20           TOTAL OFFENSE PLAYS-YARDS         57-185         67-2           Fumble Returns-Yards         0-0         0         0           Punt Returns-Yards         0-0         1         1           Interception Returns-Yards         0-0         1         1           Punts (Number-Avg)         10-42.5         10-55         10-55           Fumbles-Lost         0-0         0         0         1           Possession Time         28:27         31:         31:           Third-Down Conversions         2-14         55         5	Score	0	14
PASSING-YARDS (NET)         147         1           Passes Att-Comp-Int         33-18-3         33-20           TOTAL OFFENSE PLAYS-YARDS         57-185         67-2           Fumble Returns-Yards         0-0         0           Punt Returns-Yards         4-17         5-           Kickoff Returns-Yards         0-0         11           Interception Returns-Yards         0-0         12           Punts (Number-Avg)         10-42.5         10-55           Fumbles-Lost         0-0         0           Possession Time         28:27         31:           Third-Down Conversions         0-1         11	FIRST DOWNS	11	12
Passes Att-Comp-Int         33-18-3         33-20           TOTAL OFFENSE PLAYS-YARDS         57-185         67-2           Fumble Returns-Yards         0-0         00           Punt Returns-Yards         4-17         5-           Kickoff Returns-Yards         0-0         1-           Interception Returns-Yards         0-0         3           Punts (Number-Avg)         10-42.5         10-55           Fumbles-Lost         0-0         00           Penalties-Yards         7-47         8-           Possession Time         28:27         31-           Fourth-Down Conversions         0-1         14	RUSHES-YARDS (NET)	24-38	34-112
TOTAL OFFENSE PLAYS-YARDS         57-185         67-2           Fumble Returns-Yards         0-0         0           Punt Returns-Yards         4-17         5-           Kickoff Returns-Yards         0-0         1           Interception Returns-Yards         0-0         3           Punts (Number-Avg)         10-42.5         10-55           Fumbles-Lost         0-0         0           Possession Time         28:27         31:           Third-Down Conversions         2-14         5-           Fourth-Down Conversions         0-1         1	PASSING-YARDS (NET)	147	145
Fumble Returns-Yards         0-0         0           Punt Returns-Yards         4-17         5-           Kickoff Returns-Yards         0-0         1-           Interception Returns-Yards         0-0         3-           Punts (Number-Avg)         10-42.5         10-55           Fumbles-Lost         0-0         0           Penalties-Yards         7-47         8-           Possession Time         28:27         31:           Third-Down Conversions         2-14         5-           Fourth-Down Conversions         0-1         1	Passes Att-Comp-Int	33-18-3	33-20-0
Punt Returns-Yards         4-17         5-           Kickoff Returns-Yards         0-0         1-           Interception Returns-Yards         0-0         3-           Punts (Number-Avg)         10-42.5         10-55           Fumbles-Lost         0-0         0-0           Penalties-Yards         7-47         8-           Possession Time         28:27         31:           Third-Down Conversions         2-14         5-           Fourth-Down Conversions         0-1         11	TOTAL OFFENSE PLAYS-YARDS	57-185	67-257
Kickoff Returns-Yards         0-0         1-           Interception Returns-Yards         0-0         3           Punts (Number-Avg)         10-42.5         10-55           Fumbles-Lost         0-0         0           Penalties-Yards         7-47         8           Possession Time         28:27         31:           Third-Down Conversions         2-14         5-           Fourth-Down Conversions         0-1         1	Fumble Returns-Yards	0-0	0-0
Interception Returns-Yards         0-0         3           Punts (Number-Avg)         10-42.5         10-5           Fumbles-Lost         0-0         0           Penalties-Yards         7-47         8           Possession Time         28:27         31:           Third-Down Conversions         2-14         55           Fourth-Down Conversions         0-1         1	Punt Returns-Yards	4-17	5-22
Punts (Number-Avg)         10-42.5         10-52.5           Fumbles-Lost         0-0         0           Penalties-Yards         7-47         8-           Possession Time         28:27         31:           Third-Down Conversions         2-14         5-           Fourth-Down Conversions         0-1         1	Kickoff Returns-Yards	0-0	1-21
Fumbles-Lost         0-0         0           Penalties-Yards         7-47         8-           Possession Time         28:27         31:           Third-Down Conversions         2-14         5-           Fourth-Down Conversions         0-1         1	Interception Returns-Yards	0-0	3-0
Penalties-Yards         7-47         8-           Possession Time         28:27         31:           Third-Down Conversions         2-14         5-           Fourth-Down Conversions         0-1         1	Punts (Number-Avg)	10-42.5	10-53.2
Possession Time         28:27         31:           Third-Down Conversions         2-14         5-           Fourth-Down Conversions         0-1         1	Fumbles-Lost	0-0	0-0
Third-Down Conversions2-145-Fourth-Down Conversions0-11	Penalties-Yards	7-47	8-66
Fourth-Down Conversions 0-1 1	Possession Time	28:27	31:33
	Third-Down Conversions	2-14	5-17
Red-Zone Scores-Chances 0-1 2	Fourth-Down Conversions	0-1	1-3
	Red-Zone Scores-Chances	0-1	2-2

Sam Houston						
Rushing	N	o. Ga	in Los	s Net	TD Lg	Ava
Gentry, John				1 19		
Shoemaker, Keegan		6	25 12	2 13		2.2
Smith,Noah		1	5 (	) 5	05	5 5
Passing		C-A-I	Yds	TD	Long	Sack
Shoemaker, Keegan		18-33-3	147	0	24	1
Receiving		No.	Yards	TD	Long	Tgt
Smith,Noah		3 3 3 2	44	0	24	
Adeyi,Ife		3	28	0	22	6
Gentry, John		3	6	0	8	9 6 3 5
Johnson, Shane		2	14	0	13	5
Punting	No.	Yds	Avg	Long	In2	0 ТВ
Cardell, Jadon	10	425	42.5	60		3 1
Punt Returns		No.	Ya	ards	TD	Long
Smith,Noah		2		10	0	10
Fields, Trey		1		9	0	9
Hrbacek, Zach		1		-2	0	0
Kick Returns		No.	Ya	rds	TD	Long
Tackles		UA-A	Tot	al	Sacks	TFL
Williams, Trevor		5-8		13	0	1
Weaver, Ćaleb		1-4		5 5	0	0
Downes, Isaiah		3-2		5	0	0
Qtr Time Scoring	Diav					

BYU						
Rushing	No.	Gain	Loss	Net	TD L	g Av
Martin,LJ	16	91	0	91	02	
Robbins, Aidan	7	23	0	23	0 1	
Kingston,Parker	1	4	0	4	0 ·	4
Passing	C-A-I		Yds T	D	Long	Sac
Slovis,Kedon	20-33-0	)	145	0	18	
Receiving	P	lo.	Yards	TD	Long	g Tg
Roberts, Chase		5	42	0	10	
Lassiter, Darius		4	43	0	13	
Fakahua, Mason		4	27	0	1	1
Rex,Isaac		2	15	0	1.	2
Punting	No.	Yds	Avg	Long	g In	20 T
Rehkow, Ryan	9	479	53.2	6	5	4
Punt Returns		No.	Ya	ards	TD	Lon
Nyberg,Hobbs		5		22	0	1
Kick Returns		No.	v	ards	TD	Lon
Kingston,Parker	-	1		21	0	2
		1		21	0	2
Tackles	U	IA-A	Tot		Sacks	
Bywater,Ben		3-6		9	C	
		3-6 7-2 2-3		9 9 5		

V-H BYU - Slovis,Kedon 5 yd TD RUSH (PAT Kick by Ferrin,Will GOOD) 8-50 02:54 BYU - Slovis,Kedon 1 yd TD RUSH (PAT Kick by Ferrin,Will GOOD) 11-55 04:56 1st 10:39 0-7 4th 14:49 0-14



	SUU	BYU
Score	16	41
FIRST DOWNS	16	18
RUSHES-YARDS (NET)	27-84	23-46
PASSING-YARDS (NET)	262	348
Passes Att-Comp-Int	33-17-1	32-22-1
TOTAL OFFENSE PLAYS-YARDS	60-346	55-394
Fumble Returns-Yards	0-0	1-0
Punt Returns-Yards	3-2	216
Kickoff Returns-Yards	0-0	3-87
Interception Returns-Yards	1-0	1-0
Punts (Number-Avg)	6-34.2	6-45.0
Fumbles-Lost	2-1	0-0
Penalties-Yards	5-43	3-25
Possession Time	31:19	28:41
Third-Down Conversions	8-16	3-10
Fourth-Down Conversions	0-0	2-2
Red-Zone Scores-Chances	2-2	4-4

Rushir Lambso Wissler,	nern Uta ng on,Targhee ,Braedon n,Grady	h <u>No. Gain</u> 7 32 11 25 3 13	Loss Net 0 32 2 23 0 13	<b>TD Lg</b> 1 16 0 8 0 11	<b>Avg</b> 4.6 2.1 4.3	BYU <u>Rushing No</u> Martin,LJ Smith,Deion Robbins,Aidan	<b>b. Gain</b> 6 28 7 21 3 6	Loss Net 1 27 5 16 0 6	<b>TD Lg</b> 0 17 1 7 0 3	<b>Avg</b> 4.5 2.3 2
	ackson proke,Ethan n,Grady	<b>C-A-I</b> 0-1-0 1-1-0 0-1-0 16-30-1	Yds         TD           0         0           27         0           0         0           235         1	Long 0 27 0 33	<u>Sack</u> 0 0 0		2 <b>-A-I</b> 2-32-1	Yds         TD           348         4	<u>Long</u> 65	Sack 0
	l,Zach n,Isaiah on,Francisco	No. 7 6 2 2 2	YardsTD1350871240160	Long 30 33 18 11	<b>Tgt</b> 13 8 2 5	<b>Receiving</b> Roberts,Chase Lassiter,Darius Rex,Isaac Hill,Keanu	<b>No.</b> 6 5 4 3	Yards         TD           84         1           73         1           112         1           41         1	Long 39 42 65 25	<b>Tgt</b> 8 7 9 3
<b>Puntin</b> Miller,Ju Vigil,Aly TEAM	ustin	1 33	<b>vg Long</b> 33 33 41 49 8 8	<b>In20</b> 1 1 0	<b>TB</b> 0 0 0	Punting N Rehkow,Ryan	l <b>o. Yds</b> 5 225	<b>Avg Lon</b> 45 6		0 TB 2 0
	<b>leturns</b> proke,Ethan	<u>No.</u> 2	Yards 3	<b>TD</b>	Long 3	Punt Returns Nyberg,Hobbs	<b>No.</b>	Yards	<b>TD</b>	Long
Woode	n,Isaiah	1	-1	0	Õ	, .	-	Ū.	Ū	Ū
<u>Kick R</u>	eturns	No.	Yards	TD	Long	<u>Kick Returns</u> Kingston,Parker	<u>No.</u> 3	<u>Yards</u> 87	<b>TD</b> 0	Long 41
Tackle		UA	<u>A-A Total</u>	Sacks	TFL		UA-A	Total	Sacks	TFL
	allard,Tre nt-Johnson,	aCarea	5-2 7 2-4 6	0	1	Bywater,Ben Slade,Ethan	2-5 4-3	7 7	0	0.5 0
Nellem	s,Aubrey		0-5 5	ŏ	ŏ	Tooley,Max	2-3	5	ŏ	0.5
Qtr	Time	Scoring Play							v-	н
1st	07:17	SUU - Graham, Tyler 29 yd	FG 9-52 04:06						3-	·0
1st	01:03	BYU - Rex, Isaac 20 yd TD I							3-	
2nd	12:36					by Ferrin, Will GOOD) 5-36 02:12			3-:	
2nd	05:47					Kick by Ferrin, Will GOOD) 8-78 04:22			3-2	
2nd	00:30	BYU - Smith, Deion 2 yd TD							3-2	
3rd	11:00					Kick by Graham, Tyler GOOD) 7-75 04:00			10-	-27
3rd	00:36	BYU - Slovis, Kedon 6 yd TD							10-	
4th	09:39				on (PAT	Kick by Ferrin, Will GOOD) 1-39 00:09			10-	
4th	05:15	SUU - Lambson, Targhee 2	yd TD RUSH 8-	75 04:24					16-	41

BYU



	BYU	ARK
Score	38	31
FIRST DOWNS	17	21
RUSHES-YARDS (NET)	31-77	39-177
PASSING-YARDS (NET)	204	247
Passes Att-Comp-Int	26-14-0	35-24-1
TOTAL OFFENSE PLAYS-YARDS	57-281	74-424
Fumble Returns-Yards	1-0	1-1
Punt Returns-Yards	2-11	3-95
Kickoff Returns-Yards	2-56	3-49
Interception Returns-Yards	1-24	0-0
Punts (Number-Avg)	7-45.4	7-39.8
Fumbles-Lost	2-1	2-1
Penalties-Yards	7-45	14-125
Possession Time	24:50	33:15
Third-Down Conversions	4-13	2-13
Fourth-Down Conversions	0-0	1-2
Red-Zone Scores-Chances	4-4	3-3

Arkansas

								/						
Rushir		No.		Loss Ne			Avg	Rushing	No.	Gain	Loss I		TD Lg	Avg
L.Marti		23	92		72	2 45	3.3	A.Green	9	89	3	86	2 55	9.6
D.Smit		2	5	0	5 ( 3 (	) 5 ) 3	2.5	R.Dubinion	13	47	0	47	0 15	3.6
P.Kings	ton	1	3	0	3 (	) 3	3	K.Jefferson	13	40	19	21	0 19	1.6
Passin		C-A-I		ds TD	Lo	ong	Sack	Passing	C-A-		Yds TD	)	Long	Sack
K.Slovis		13-25-0		167 2		37	3	K.Jefferson	24-35	-1	247 1	L	30	4
P.Kings	ton	1-1-0		37 1		37	0							
Receiv	ving	No.	Yards		ong	Tgt	YAC	Receiving	No.	Yards		Long		YAC
I.Rex		4	57	0	26	8	35	A.Armstrong	9	98		21		41
P.Kings		3	46	1	20	3	34	L.Hasz	4	78		30		15
C.Robe L.Marti		2	12 11	1 0	7 11	4	5 32	I.TeSlaa J.Wilson	4	26 16	5 0 5 0	15 13	6 8 3	21 3
L.Maru	1	Ζ	11	0	11	Z	52	J.WIISON	Z	10	0	13	. J	5
<u>Puntin</u>		No.			ong	In20		Punting	No.			Long	In20	) ТВ
R.Rehk	ow	7	318 4	5.4	54	2	0	M.Fletcher	6	239	39.8	54	3	3 0
Punt R	leturns		No.	Yar	is T	D	Long	Punt Returns		No.	Ya	rds	TD	Long
H.Nybe	erg		2		1	0	7	I.Sategna		3		95	1	88
Kick R	eturns		No.	Yard	ls T	D	Long	Kick Returns		No.	Yaı	rds	TD	Long
P.Kings	ton		2	ŗ	6	0	46	I.Sategna		3		49	0	29
Tackle	S		UA-A	Tota	I	Sacks	TFL	Tackles	UA-A		Total		Sacks	TFL
J.Robin	son		4-6			0	0	J.Thomas		6-3	9		0	0
	phachanh		4-6			0	0	C.Paul Jr.		3-4	7		0	1.5
T.Batty			4-5	5	)	1.5	1.5	L.Jackson		4-1	5		1.5	3.5
Qtr	Time	Scoring Play											<b>v</b> -	н
1st	13:21	ARK - A.Green	1 55 yd TD I	RUSH (PAT	KICK by	y C.Little	GOOD)	4-75 1:39					0-	7
1st	11:29	ARK - I.Sategr	na 88 yd TE	PUNT RET	URN (P	AT KICK	by C.Lit	tle GOOD)					0-1	14
1st	08:28	BYU - D.Smith	37 yd TD I	PASS from F	Kingst	on (PAT	KICK by	W.Ferrin GOOD) 2-53 0:52					7-1	14
1st	02:24	BYU - L.Martir	45 vd TD	RUSH (PAT	KICK b	v W.Ferri	n GOOD	) 1-45 0:10					14-	14
2nd	12:54	BYU - L.Martir											21-	14
2nd	01:43							C.Little GOOD) 10-70 5:32					21-	
2nd	00:00	ARK - C.Little						0000, 10, 000E					21-	
3rd	11:41	ARK - A.Green			ICK by	C Little (	3000) 4	I-53 1·57					21-	
3rd	04:43	BYU - W.Ferrir	,	•	LOIV DY	CILICUC (							24-	-
3rd	01:52				K Slov	is (PAT		W.Ferrin GOOD) 1-20 0:10					31-	
4th	01.32							<i>I.</i> Ferrin GOOD) 9-69 4:46					38-	-
TUI	00.00	DIO - CIVODEI	us / yu ID		1.310415		CK Dy V						20-	1



# **Team Results**

Date	Opponent		Score	Overall	Conf	Time	Attend
09/02/2023	Sam Houston	W	14-0	1-0	0-0	3:20	59006
09/09/2023	Southern Utah	W	41-16	2-0	0-0	3:13	60834
09/16/2023	at Arkansas	W	38-31	3-0	0-0	3:40	74821





# Team Statistics

	BYU	OPP
Scoring	93	47
Points per game	31.0	15.7
Points Off Turnovers	28	3
First Downs	47	47
Rushing	11	13
Passing	32	31
Penalty	4	3
Rushing Yardage	235	299
Yards gained rushing	303	346
Yards lost rushing	68	47
Rushing attempts	88	90
Average per rush	2.7	3.3
Average per game	78.3	99.7
TDs Rushing	6	3
Passing Yardage	697	656
Comp-Att-Int	56-91-1	59-101-5
Average per pass	7.7	6.5
Average per catch	12.4	11.1
Average per game	232.3	218.7
TDs Passing	7	2
Total offense	932	955
Total plays	179	191
Average per play	5.2	5.0
Average per game	310.7	318.3
Kick returns: #-Yards	6-164	3-49
Punt returns: #-Yards	8-33	11-108
Int returns: #-Yards	5-24	1-0
Kick return average	27.3	16.3
Punt return average	4.1	9.8
Int return average	4.8	0.0
Fumbles-Lost	2-1	4-2
Penalties-Yards	18-136	26-215
Average per game	45.3	71.7
Punts-Yards	21-1032	22-869
Average per punt	49.1	39.5
Net punt average	43.3	36.7
Kickoffs-Yards	17-1076	10-636
Average per kick	63.3	63.6
Net kick average	39.3	37.2
Time of possession / game	28:21	31:39
3rd-down conversion	12/40	12/43
3rd-down pct	30%	28%
4rd-down conversion	3/5	1/3





# 2023-24 BYU Football Overall Team Statistics All games

	BYU	OPP
4rd-down pct	60%	33%
Sacks by-Yards	5-37	3-18
Misc Yards	0	0
Touchdowns scored	13	6
Field goals - attempts	1-2	2-4
On-Side kicks	0-0	0-0
Red-zone scores	(10-10) 100%	(5-7) 71%
Red-zone touchdowns	(9-10) 90%	(3-7) 43%
PAT-attempts	(12-13) 92%	(5-6) 83%
2-point conversion-attempts	(0-0) 0%	(0-0) 0%
Attendance	119840	74821
Games / Avg per game	2/59920	1/74821
Neutral site games	-	0/0

# **Score by Periods**

Team	1st	2nd	3rd	4th	ОТ	тот
BYU	27	28	17	21	0	93
Opponents	17	10	14	6	0	47





## **Team Results**

-					
	Date	Opponent		Score	Att.
Γ	09/02/2023	Sam Houston	W	14-0	59006
	09/09/2023	Southern Utah	W	41-16	60834
	09/16/2023	at Arkansas	W	38-31	74821

# Rushing

Player	gp	att	gain	loss	net	avg	td	lg	avg/g
LJ Martin	3	45	211	16	195	4.3	2	45	65.0
Aidan Robbins	2	10	29	0	29	2.9	0	10	14.5
Deion Smith	3	12	29	10	19	1.6	1	7	6.3
Parker Kingston	3	3	7	1	6	2.0	0	4	2.0
Kody Epps	1	1	2	0	2	2.0	0	2	2.0
Enoch Nawahine	3	1	1	0	1	1.0	0	1	0.3
Kedon Slovis	3	10	24	26	-2	-0.2	3	8	-0.7
Ryan Rehkow	3	1	0	5	-5	-5.0	0	0	-1.7
Cade Fennegan	1	2	0	5	-5	-2.5	0	0	-5.0
Team	3	3	0	5	-5	-1.7	0	0	-1.7
Total	3	88	303	68	235	2.7	6	45	78.3
Opponents	3	90	346	47	299	3.3	3	55	99.7

# Passing

Player	gp	effic	comp-att-int	pct	yds	td	lg	avg/g
Kedon Slovis	3	142.5	55-90-1	61.1	660	6	65	220.0
Parker Kingston	3	740.8	1-1-0	100.0	37	1	37	12.3
Total	3	149.1	56-91-1	61.5	697	7	65	232.3
Opponents	3	109.6	59-101-5	58.4	656	2	33	218.7

# Receiving

Player	gp	no.	yds	avg	td	lg	avg/g
Chase Roberts	3	13	138	10.6	2	39	46.0
Isaac Rex	3	10	184	18.4	1	65	61.3
Darius Lassiter	3	9	116	12.9	1	42	38.7
Parker Kingston	3	6	78	13.0	1	20	26.0
Mason Fakahua	3	5	30	6.0	0	11	10.0
Keanu Hill	2	3	41	13.7	1	25	20.5
Keelan Marion	3	3	51	17.0	0	37	17.0
LJ Martin	3	3	16	5.3	0	11	5.3
Deion Smith	3	2	38	19.0	1	37	12.7
Aidan Robbins	2	1	1	1.0	0	1	0.5
Mata'ava Ta'ase	3	1	4	4.0	0	4	1.3
Total	3	56	697	12.4	7	65	232.3
Opponents	3	59	656	11.1	2	33	218.7

## Game Records

Record	Overall	Home	Away	Neutral
ALL GAMES	3-0	2-0	1-0	0-0
CONFERENCE	0-0	0-0	0-0	0-0
NON-CONFERENCE	3-0	2-0	1-0	0-0

# **Team Statistics**

	BYU	OPP
First Downs	47	47
Rushing	11	13
Passing	32	31
Penalty	4	3
Rushing Yardage	235	299
Rushing attempts	88	90
Average per rush	2.7	3.3
Average per game	78.3	99.7
TDs Rushing	6	3
Passing Yardage	697	656
Comp-Att-Int	56-91-1	59-101-5
Average per pass	7.7	6.5
Average per catch	12.4	11.1
Average per game	232.3	218.7
TDs Passing	7	2
Total offense	932	955
Average per play	5.2	5.0
Average per game	310.7	318.3
Kick returns: #-Yards	6-164	3-49
Punt returns: #-Yards	8-33	11-108
Int returns: #-Yards	5-24	1-0
Fumbles-Lost	2-1	4-2
Penalties-Yards	18-136	26-215
Punts-Avg	21-49.1	22-39.5
Time of possession / game	28:21	31:39
3rd-down conversion	12/40	12/43
4rd-down conversion	3/5	1/3
PAT-attempts	(12-13) 92%	(5-6) 83%
2-point conversion-attempts	(0-0) 0%	(0-0) 0%

## Interceptions

Player	no.	yds	avg	td	lg						
Jakob Robinson	2	0	0.0	0	0						
Max Tooley	1	24	24.0	0	24						
Eddie Heckard	1	0	0.0	0	0						
Kamden Garrett	1	0	0.0	0	0						
Total	5	24	4.8	0	24						
Opponents	1	0	0.0	0	0						





# 2023-24 BYU Football Combined Team Statistics All games

### **Field Goals**

Player	fg	pct.	01-19	20-29	30-39	40-49	50-99	lg	blk
Will Ferrin	1-2	50.0	0-0	0-0	0-0	1-1	0-1	43	0
Opponents	2-4	50.0	0-0	2-2	0-0	0-2	0-0	29	0

Punting									
Player	no.	yds	avg	lg	tb	fc	i20	50+	blk
Ryan Rehkow	21	1032	49.1	65	1	4	7	11	0
Total	21	1032	49.1	65	1	4	7	11	0
Opponents	22	869	39.5	60	1	5	6	3	1

## Scoring

				PAT					
Player	td	fg	kick	rush	rcv	pass	dxp	saf	pts
Kedon Slovis	3	-	-	-	-	-	-	-	18
Will Ferrin	-	1-2	12-13	-	-	-	-	-	15
Deion Smith	2	-	-	-	-	-	-	-	12
Chase Roberts	2	-	-	-	-	-	-	-	12
LJ Martin	2	-	-	-	-	-	-	-	12
Keanu Hill	1	-	-	-	-	-	-	-	6
Isaac Rex	1	-	-	-	-	-	-	-	6
Darius Lassiter	1	-	-	-	-	-	-	-	6
Parker Kingston	1	-	-	-	-	-	-	-	6
Total	13	1-2	12-13	0	0	0	0	0	93
Opponents	6	2-4	5-6	0	0	0	0	0	47

### Score by Periods

Team	1st	2nd	3rd	4th	ОТ	тот
BYU	27	28	17	21	0	93
Opponents	17	10	14	6	0	47

Punt Returns											
Player	no.	yds	avg	td	lg						
Hobbs Nyberg	8	33	4.1	0	14						
Total	8	33	4.1	0	14						
Opponents	11	108	9.8	1	88						

## **Kick Returns**

Player	no.	yds	avg	td	lg
Parker Kingston	6	164	27.3	0	46
Total	6	164	27.3	0	46
Opponents	3	49	16.3	0	29

## All Purpose

Player	g	rush	rcv	pr	kr	ir	total	avg/g
Parker Kingston	3	6	78	0	164	0	248	82.7
LJ Martin	3	195	16	0	0	0	211	70.3
Isaac Rex	3	0	184	0	0	0	184	61.3
Chase Roberts	3	0	138	0	0	0	138	46.0
Darius Lassiter	3	0	116	0	0	0	116	38.7
Deion Smith	3	19	38	0	0	0	57	19.0
Keelan Marion	3	0	51	0	0	0	51	17.0
Keanu Hill	2	0	41	0	0	0	41	20.5
Hobbs Nyberg	3	0	0	33	0	0	33	11.0
Aidan Robbins	2	29	1	0	0	0	30	15.0
Mason Fakahua	3	0	30	0	0	0	30	10.0
Max Tooley	3	0	0	0	0	24	24	8.0
Mata'ava Ta'ase	3	0	4	0	0	0	4	1.3
Kody Epps	1	2	0	0	0	0	2	2.0
Enoch Nawahine	3	1	0	0	0	0	1	0.3
Kedon Slovis	3	-2	0	0	0	0	-2	-0.7
Ryan Rehkow	3	-5	0	0	0	0	-5	-1.7
Cade Fennegan	1	-5	0	0	0	0	-5	-5.0
Total	3	235	697	33	164	24	1153	384.3
Opponents	3	299	656	108	49	0	1112	370.7

## **Total Offense**

Player	g	plays	rush	pass	total	avg/g
Kedon Slovis	3	100	-2	660	658	219.3
LJ Martin	3	45	195	0	195	65.0
Parker Kingston	3	4	6	37	43	14.3
Aidan Robbins	2	10	29	0	29	14.5
Deion Smith	3	12	19	0	19	6.3
Kody Epps	1	1	2	0	2	2.0
Enoch Nawahine	3	1	1	0	1	0.3
Ryan Rehkow	3	1	-5	0	-5	-1.7
Cade Fennegan	1	2	-5	0	-5	-5.0
Total	3	179	235	697	932	310.7
Opponents	3	191	299	656	955	318.3

## **Team Defense**

			Tackles			Sacks	Pass defense			Fumble	es	blkd		
##	Player	gp	ua	а	tot	tfl/yds	no-yds	int-yds	brup	qbh	fr-yds	ff	kick	saf
2	Ben Bywater	3	6	16	22	1.5-5				2			•	





# 2023-24 BYU Football Combined Team Statistics All games

				Та	ckles		Sacks	Pass	defens	se	Fumble	blk	d	
##	Player	gp	ua	а	tot	tfl/yds	no-yds	int-yds	brup	qbh	fr-yds	ff	kick	saf
31	Max Tooley	3	10	8	18	2-10	1-7	1-24	1					
92	Tyler Batty	3	7	10	17	3.5-22	2.5-22			3	1-0	1		
10	AJ Vongphachanh	3	5	12	17	0.5-1				3				
0	Jakob Robinson	3	8	9	17			2-0	1					
26	Ethan Slade	3	7	10	17	1-1			2					
5	Eddie Heckard	3	7	4	11	2-6	1-4	1-0	1			1		
28	Tanner Wall	3	2	9	11									
7	Kamden Garrett	3	6	3	9	1-2		1-0	1					
93	Blake Mangelson	3	3	6	9	0.5-4	0.5-4			1				
13	Isaiah Bagnah	3	2	6	8					1				
91	Jackson Cravens	3		5	5	0.5-1			2					
95	Caden Haws	3	2	3	5	1.5-1								
32	Marcus McKenzie	3	4		4						1-0			
12	Malik Moore	3	1	2	3				1					
4	Caleb Christensen	2	3		3	1-1								
38	Crew Wakley	3	3		3					1				
62	Atunaisa Mahe	3		2	2	0.5-0			1					
20	Jacob Boren	3	2		2									
41	Sione Moa	1	2		2									
94	John Nelson	3		2	2	0.5-1				2				
11	Harrison Taggart	3		2	2					1			1	
3	Chaz Ah You	2	1		1				•	1				
84	Austin Riggs	3		1	1									
56	Nuu Sellesin	2		1	1									
82	Parker Kingston	3		1	1									
17	Preston Rex	2	1		1									
21	Enoch Nawahine	3	1		1									
48	Bodie Schoonover	1		1	1									
33	Raider Damuni	2	1		1									
16	Isaiah Glasker	2		1	1									
	Totals	3	84	114	198	16-55	5-37	5-24	10	15	2-0	2	1	0
	Opponents	3	91	82	173	17-55	3-18	1-0	11	16	1-1	2	0	0





# 2023-24 BYU Football Individual Statistics All games

# Rushing

Player	gp	att	gain	loss	net	avg	td	lg	avg/g
LJ Martin	3	45	211	16	195	4.3	2	45	65.0
Aidan Robbins	2	10	29	0	29	2.9	0	10	14.5
Deion Smith	3	12	29	10	19	1.6	1	7	6.3
Parker Kingston	3	3	7	1	6	2.0	0	4	2.0
Kody Epps	1	1	2	0	2	2.0	0	2	2.0
Enoch Nawahine	3	1	1	0	1	1.0	0	1	0.3
Kedon Slovis	3	10	24	26	-2	-0.2	3	8	-0.7
Ryan Rehkow	3	1	0	5	-5	-5.0	0	0	-1.7
Cade Fennegan	1	2	0	5	-5	-2.5	0	0	-5.0
Team	3	3	0	5	-5	-1.7	0	0	-1.7
Total	3	88	303	68	235	2.7	6	45	78.3
Opponents	3	90	346	47	299	3.3	3	55	99.7

# **Punt Returns**

Player	no.	yds	avg	td	lg
Hobbs Nyberg	8	33	4.1	0	14
Total	8	33	4.1	0	14
Opponents	11	108	9.8	1	88

# Interceptions

Player	no.	yds	avg	td	lg
Jakob Robinson	2	0	0.0	0	0
Max Tooley	1	24	24.0	0	24
Eddie Heckard	1	0	0.0	0	0
Kamden Garrett	1	0	0.0	0	0
Total	5	24	4.8	0	24
Opponents	1	0	0.0	0	0

# Passing

Player	gp	effic	comp-att-int	pct	yds	td	lg	avg/g
Kedon Slovis	3	142.5	55-90-1	61.1	660	6	65	220.0
Parker Kingston	3	740.8	1-1-0	100.0	37	1	37	12.3
Total	3	149.1	56-91-1	61.5	697	7	65	232.3
Opponents	3	109.6	59-101-5	58.4	656	2	33	218.7

# **Kick Returns**

Player	no.	yds	avg	td	lg
Parker Kingston	6	164	27.3	0	46
Total	6	164	27.3	0	46
Opponents	3	49	16.3	0	29

# Receiving

Player	gp	no.	yds	avg	td	lg	avg/g					
Chase Roberts	3	13	138	10.6	2	39	46.0					
Isaac Rex	3	10	184	18.4	1	65	61.3					
Darius Lassiter	3	9	116	12.9	1	42	38.7					
Parker Kingston	3	6	78	13.0	1	20	26.0					
Mason Fakahua	3	5	30	6.0	0	11	10.0					
Keanu Hill	2	3	41	13.7	1	25	20.5					
Keelan Marion	3	3	51	17.0	0	37	17.0					
LJ Martin	3	3	16	5.3	0	11	5.3					
Deion Smith	3	2	38	19.0	1	37	12.7					
Aidan Robbins	2	1	1	1.0	0	1	0.5					
Mata'ava Ta'ase	3	1	4	4.0	0	4	1.3					
Total	3	56	697	12.4	7	65	232.3					
Opponents	3	59	656	11.1	2	33	218.7					

# **Fumble Returns**

Player	no.	yds	avg	td	lg
Tyler Batty	1	0	0.0	0	0
Marcus McKenzie	1	0	0.0	0	0
Total	2	0	0.0	0	0
Opponents	1	1	1.0	0	1





# 2023-24 BYU Football Individual Statistics All games

**avg/g** 219.3 65.0 14.3 14.5 6.3 2.0 0.3 -1.7 -5.0 -1.7 **310.7 318.3** 

Scoring								Total Offense									
				PAT	•					Player	g	plays	rush	pass	total		
Player	td	fg	kick	rush	rcv	pass	dxp	saf	pts	Kedon Slovis	3	100	-2	660	658	A	
Kedon Slovis	3	-	-	-	-	-	-	-	18	LJ Martin	3	45	195	0	195		
Will Ferrin	-	1-2	12-13	-	-	-	-	-	15	Parker Kingston	3	4	6	37	43		
Deion Smith	2	-	-	-	-	-	-	-	12	Aidan Robbins	2	10	29	0	29		
Chase Roberts	2	-	-	-	-	-	-	-	12	Deion Smith	3	12	19	0	19		
LJ Martin	2	-	-	-	-	-	-	-	12	Kody Epps	1	1	2	0	2		
Keanu Hill	1	-	-	-	-	-	-	-	6	Enoch Nawahine	3	1	1	0	1		
lsaac Rex	1	-	-	-	-	-	-	-	6	Ryan Rehkow	3	1	-5	0	-5		
Darius Lassiter	1	-	-	-	-	-	-	-	6	Cade Fennegan	1	2	-5	0	-5		
Parker Kingston	1	-	-	-	-	-	-	-	6	Team	3	0	-5	0	-5		
Total	13	1-2	12-13	0	0	0	0	0	93	Total	3	179	235	697	932		
Opponents	6	2-4	5-6	0	0	0	0	0	47	Opponents	3	191	299	656	955		

# **Field Goals**

Player	fg	pct.	01-19	20-29	30-39	40-49	50-99	lg	blk
Will Ferrin	1-2	50.0	0-0	0-0	0-0	1-1	0-1	43	0
Opponents	2-4	50.0	0-0	2-2	0-0	0-2	0-0	29	0

P	u	n	tı	n	g	

Player	no.	yds	avg	lg	tb	fc	i20	50+	blk
Ryan Rehkow	21	1032	49.1	65	1	4	7	11	0
Total	21	1032	49.1	65	1	4	7	11	0
Opponents	22	869	39.5	60	1	5	6	3	1

## **FG Sequence**

Team Name	BYU	Opponents
Sam Houston		
Arkansas	(43),50	(26),49
Southern Utah		(29),45

Kickoffs								
Player	no.	yds	avg	tb	ob	retn	net	ydln
Will Ferrin	17	1076	63.3	13	1			
Total	17	1076	63.3	13	1	3	39.3	25
Opponents	10	636	63.6	4	0	6	37.2	27

Numbers in (parentheses) indicate field goal was made





# All Purpose

Player	g	rush	rcv	pr	kr	ir	total	avg/g
Parker Kingston	3	6	78	0	164	0	248	82.7
LJ Martin	3	195	16	0	0	0	211	70.3
Isaac Rex	3	0	184	0	0	0	184	61.3
Chase Roberts	3	0	138	0	0	0	138	46.0
Darius Lassiter	3	0	116	0	0	0	116	38.7
Deion Smith	3	19	38	0	0	0	57	19.0
Keelan Marion	3	0	51	0	0	0	51	17.0
Keanu Hill	2	0	41	0	0	0	41	20.5
Hobbs Nyberg	3	0	0	33	0	0	33	11.0
Aidan Robbins	2	29	1	0	0	0	30	15.0
Mason Fakahua	3	0	30	0	0	0	30	10.0
Max Tooley	3	0	0	0	0	24	24	8.0
Mata'ava Ta'ase	3	0	4	0	0	0	4	1.3
Kody Epps	1	2	0	0	0	0	2	2.0
Enoch Nawahine	3	1	0	0	0	0	1	0.3
Kedon Slovis	3	-2	0	0	0	0	-2	-0.7
Ryan Rehkow	3	-5	0	0	0	0	-5	-1.7
Cade Fennegan	1	-5	0	0	0	0	-5	-5.0
Team	3	-5	0	0	0	0	-5	-1.7
Total	3	235	697	33	164	24	1153	384.3
Opponents	3	299	656	108	49	0	1112	370.7





# 2023-24 BYU Football Overall Defense Statistics All games

# **Team Defense**

				Та	ckles		Sacks	Pass	defen	se	Fumbl	es	blk	d
##	Player	gp	ua	a	tot	tfl/yds	no-yds	int-yds	brup	qbh	fr-yds	ff	kick	saf
2	Ben Bywater	3	6	16	22	1.5-5				2				
31	Max Tooley	3	10	8	18	2-10	1-7	1-24	1					
92	Tyler Batty	3	7	10	17	3.5-22	2.5-22			3	1-0	1		
26	Ethan Slade	3	7	10	17	1-1			2					
10	AJ Vongphachanh	3	5	12	17	0.5-1				3				
0	Jakob Robinson	3	8	9	17			2-0	1					
5	Eddie Heckard	3	7	4	11	2-6	1-4	1-0	1			1		
28	Tanner Wall	3	2	9	11									
93	Blake Mangelson	3	3	6	9	0.5-4	0.5-4			1				
7	Kamden Garrett	3	6	3	9	1-2		1-0	1					
13	Isaiah Bagnah	3	2	6	8					1				
91	Jackson Cravens	3		5	5	0.5-1			2					
95	Caden Haws	3	2	3	5	1.5-1								
32	Marcus McKenzie	3	4		4						1-0			
38	Crew Wakley	3	3		3					1				
4	Caleb Christensen	2	3		3	1-1								
12	Malik Moore	3	1	2	3				1					
20	Jacob Boren	3	2		2									
11	Harrison Taggart	3		2	2					1			1	
41	Sione Moa	1	2		2									
62	Atunaisa Mahe	3		2	2	0.5-0			1					
94	John Nelson	3		2	2	0.5-1				2				
3	Chaz Ah You	2	1		1					1				
17	Preston Rex	2	1		1									
84	Austin Riggs	3		1	1									
21	Enoch Nawahine	3	1		1									
48	Bodie Schoonover	1		1	1									
82	Parker Kingston	3		1	1									
33	Raider Damuni	2	1		1									
56	Nuu Sellesin	2		1	1									
16	Isaiah Glasker	2		1	1									
	Totals	3	84	114	198	16-55	5-37	5-24	10	15	2-0	2	1	0
	Opponents	3	91		173	17-55	3-18	1-0			1-1	2	0	





# 2023-24 BYU Football Team Game-by-Game All games

			Rushi	ing		R	Receiving			Pass	sing			Kic	k Retu	ns	Pu	nt Re	turns	tot
Date	Opponent	no.	yds	td	lg	no.	yds	td	lg	cmp-att-int	yds	td	lg	no.	yds td	lg	no.	yds	td lg	off
09/02/2023	Sam Houston	34	112	2	21	20	145	0	18	20-33-0	145	0	18	1	21 0	21	5	22	0 14	257
09/09/2023	Southern Utah	23	46	2	17	22	348	4	65	22-32-1	348	4	65	3	87 0	41	1	0	0 0	394
09/16/2023	at Arkansas	31	77	2	45	14	204	3	37	14-26-0	204	3	37	2	56 0	46	2	11	0 7	281
BYU		88	235	6	45	56	697	7	65	56-91-1	697	7	65	6	164 0	46	8	33	0 14	932
Opponents		90	299	3	55	59	656	2	33	59-101-5	656	2	33	3	49 0	29	11	108	1 88	955

# **BYU Averages**

Games	Avg/ rush	Avg/ catch	Pass effic	KR avg	PR avg	All purpose avg/game	Total offense avg/game
3	2.7	12.4	149.1	27.3	4.1	384.3	310.7

			Т	ackle	s	Sacks	Fu	Imble	Pass I	Defe	nse	blkd	PAT a	ttem	ots		off	
Date	Opponent	ua	а	total	tfl-yds	no-yds	ff	fr-yds	int-yds	qbh	brup	kick	kick	rush	rcv	saf	t/o	pts
09/02/2023	Sam Houston	24	36	60	6.0-21	1-12	0	0-0	3-0	7	4	0	2-2	0	0	0	7	14
09/09/2023	Southern Utah	29	28	57	4.0-4	0-0	0	1-0	1-0	7	3	1	5-6	0	0	0	14	41
09/16/2023	at Arkansas	31	50	81	6.0-30	4-25	2	1-0	1-24	1	3	0	5-5	0	0	0	7	38
BYU		84	114	198	16.0-55	5-37	2	2-0	5-24	15	10	1	12-13	0	0	0	28	93
Opponents		91	82	173	17.0-55	3-18	2	1-1	1-0	16	11	0	5-6	0	0	0	3	47

					Punti	ing					Field	l Goa	ls		Kic	koffs		
Date	Opponent	no.	yds	avg	long	blkd	tb	fc	50+	i20	md-att	long	blkd	no.	yds	avg	tb	ob
09/02/2023	Sam Houston	9	479	53.2	65	0	1	2	7	4	0-0	0	0	3	194	64.7	2	1
09/09/2023	Southern Utah	5	235	47.0	64	0	0	0	1	2	0-0	0	0	7	455	65.0	7	0
09/16/2023	at Arkansas	7	318	45.4	54	0	0	2	3	1	1-2	43	0	7	427	61.0	4	0
BYU		21	1032	49.1	65	0	1	4	11	7	1-2	43	0	17	1076	63.3	13	1
Opponents		22	869	39.5	60	1	1	5	3	6	2-4	29	0	10	636	63.6	4	0





# 2023-24 BYU Football Opponents Game-by-Game All games

			Rush	ing		R	Receiving			Pass	sing			Kic	k Retu	rns	Pu	nt Re	turns	tot
Date	Opponent	no.	yds	td	lg	no.	yds	td	lg	cmp-att-int	yds	td	lg	no.	yds td	lg	no.	yds	td lg	off
09/02/2023	Sam Houston	24	38	0	8	18	147	0	24	18-33-3	147	0	24	0	0 0	0	4	17	0 10	185
09/09/2023	Southern Utah	27	84	1	16	17	262	1	33	17-33-1	262	1	33	0	0 0	0	4	-4	03	346
09/16/2023	at Arkansas	39	177	2	55	24	247	1	30	24-35-1	247	1	30	3	49 0	29	3	95	1 88	424
Opponents		90	299	3	55	59	656	2	33	59-101-5	656	2	33	3	49 0	29	11	108	1 88	955
BYU		88	235	6	45	56	697	7	65	56-91-1	697	7	65	6	164 0	46	8	33	0 14	932

# **Opponents Averages**

Games	Avg/ rush	Avg/ catch	Pass effic	KR avg	PR avg	All purpose avg/game	Total offense avg/game
3	3.3	11.1	109.6	16.3	9.8	370.7	318.3

	Tackles			Sacks	Fumble Pass Defense			blkd PAT attempts			off							
Date	Opponent	ua	а	total	tfl-yds	no-yds	ff	fr-yds	int-yds	qbh	brup	kick	kick	rush	rcv	saf	t/o	pts
09/02/2023	Sam Houston	38	28	66	3.0-10	0-0	0	0-0	0-0	3	5	0	0-0	0	0	0	0	0
09/09/2023	Southern Utah	21	30	51	5.0-12	0-0	0	0-0	1-0	9	1	0	1-2	0	0	0	0	16
09/16/2023	at Arkansas	32	24	56	9.0-33	3-18	2	1-1	0-0	4	5	0	4-4	0	0	0	3	31
Opponents		91	82	173	17.0-55	3-18	2	1-1	1-0	16	11	0	5-6	0	0	0	3	47
BYU		84	114	198	16.0-55	5-37	2	2-0	5-24	15	10	1	12-13	0	0	0	28	93

		Punting					Field Goals			Kickoffs								
Date	Opponent	no.	yds	avg	long	blkd	tb f	c 5	50+	i20	md-att	long	blkd	no.	yds	avg	tb	ob
09/02/2023	Sam Houston	10	425	42.5	60	0	1 2	2	1	3	0-0	0	0	1	65	65.0	0	0
09/09/2023	Southern Utah	6	205	34.2	49	1	0	1	0	2	1-2	29	0	4	257	64.3	1	0
09/16/2023	at Arkansas	6	239	39.8	54	0	0 2	2	2	1	1-2	26	0	5	314	62.8	3	0
Opponents		22	869	39.5	60	1	1 !	5	3	6	2-4	29	0	10	636	63.6	4	0
BYU		21	1032	49.1	65	0	14	1	11	7	1-2	43	0	17	1076	63.3	13	1



## BYU - Game Highs

RUSHES	34	Sam Houston (09/02/2023)
YARDS RUSHING	112	Sam Houston (09/02/2023)
YARDS PER RUSH	3.3	Sam Houston (09/02/2023)
TD RUSHES	2	at Arkansas (09/16/2023)
	2	Southern Utah (09/09/2023)
	2	Sam Houston (09/02/2023)
PASS ATTEMPTS	33	Sam Houston (09/02/2023)
PASS COMPLETIONS	22	Southern Utah (09/09/2023)
YARDS PASSING	348	Southern Utah (09/09/2023)
YARDS PER PASS	10.9	Southern Utah (09/09/2023)
TD PASSES	4	Southern Utah (09/09/2023)
TOTAL PLAYS	67	Sam Houston (09/02/2023)
TOTAL OFFENSE	394	Southern Utah (09/09/2023)
YARDS PER PLAY	7.2	Southern Utah (09/09/2023)
POINTS	41	Southern Utah (09/09/2023)
SACKS BY	4	at Arkansas (09/16/2023)
FIRST DOWNS	18	Southern Utah (09/09/2023)
PENALTIES	8	Sam Houston (09/02/2023)
PENALTY YARDS	66	Sam Houston (09/02/2023)
TURNOVERS	1	at Arkansas (09/16/2023)
	1	Southern Utah (09/09/2023)
PUNTS	9	Sam Houston (09/02/2023)
PUNTING AVG	53.2	Sam Houston (09/02/2023)
LONG PUNT	65	Sam Houston (09/02/2023)
PUNTS INSIDE 20	4	Sam Houston (09/02/2023)
LONG PUNT RETURN	14	Sam Houston (09/02/2023)





# 2023-24 BYU Football Opponent Match Highs All games

# **Opponent - Game Highs**

39	at Arkansas (09/16/2023)
177	at Arkansas (09/16/2023)
4.5	at Arkansas (09/16/2023)
2	at Arkansas (09/16/2023)
35	at Arkansas (09/16/2023)
24	at Arkansas (09/16/2023)
262	Southern Utah (09/09/2023)
7.9	Southern Utah (09/09/2023)
1	at Arkansas (09/16/2023)
1	Southern Utah (09/09/2023)
74	at Arkansas (09/16/2023)
424	at Arkansas (09/16/2023)
5.8	Southern Utah (09/09/2023)
31	at Arkansas (09/16/2023)
3	at Arkansas (09/16/2023)
21	at Arkansas (09/16/2023)
14	at Arkansas (09/16/2023)
125	at Arkansas (09/16/2023)
3	Sam Houston (09/02/2023)
10	Sam Houston (09/02/2023)
42.5	Sam Houston (09/02/2023)
60	Sam Houston (09/02/2023)
3	Sam Houston (09/02/2023)
88	at Arkansas (09/16/2023)
	177 4.5 2 35 24 262 7.9 1 1 1 74 424 5.8 31 3 21 14 125 3 10 42.5 60 3



## BYU - Game Lows

		r
RUSHES	23	Southern Utah (09/09/2023)
YARDS RUSHING	46	Southern Utah (09/09/2023)
YARDS PER RUSH	2.0	Southern Utah (09/09/2023)
TD RUSHES	2	at Arkansas (09/16/2023)
	2	Southern Utah (09/09/2023)
	2	Sam Houston (09/02/2023)
PASS ATTEMPTS	26	at Arkansas (09/16/2023)
PASS COMPLETIONS	14	at Arkansas (09/16/2023)
YARDS PASSING	145	Sam Houston (09/02/2023)
YARDS PER PASS	4.4	Sam Houston (09/02/2023)
TD PASSES	0	Sam Houston (09/02/2023)
TOTAL PLAYS	55	Southern Utah (09/09/2023)
TOTAL OFFENSE	257	Sam Houston (09/02/2023)
YARDS PER PLAY	3.8	Sam Houston (09/02/2023)
POINTS	14	Sam Houston (09/02/2023)
SACKS BY	0	Southern Utah (09/09/2023)
FIRST DOWNS	12	Sam Houston (09/02/2023)
PENALTIES	3	Southern Utah (09/09/2023)
PENALTY YARDS	25	Southern Utah (09/09/2023)
INTERCEPTIONS BY	1	at Arkansas (09/16/2023)
	1	Southern Utah (09/09/2023)
PUNTS	5	Southern Utah (09/09/2023)
PUNTING AVG	45.4	at Arkansas (09/16/2023)
LONG PUNT	54	at Arkansas (09/16/2023)
PUNTS INSIDE 20	1	at Arkansas (09/16/2023)
LONG PUNT RETURN	0	Southern Utah (09/09/2023)





# 2023-24 BYU Football Opponent Match Lows All games

## **Opponent - Game Lows**

RUSHES24Sam Houston (09/02/2023)YARDS RUSHING38Sam Houston (09/02/2023)YARDS PER RUSH1.6Sam Houston (09/02/2023)PASS ATTEMPTS0Sam Houston (09/02/2023)PASS COMPLETIONS17Southern Utah (09/09/2023)YARDS PER PASS147Sam Houston (09/02/2023)YARDS PER PASS4.5Sam Houston (09/02/2023)TD RUSHES0Sam Houston (09/02/2023)YARDS PER PASS4.5Sam Houston (09/02/2023)TD PASSES0Sam Houston (09/02/2023)TOTAL PLAYS57Sam Houston (09/02/2023)TOTAL OFFENSE185Sam Houston (09/02/2023)POINTS0Sam Houston (09/02/2023)POINTS0Sam Houston (09/02/2023)FIRST DOWNS10Sam Houston (09/02/2023)PENALTIES5Southern Utah (09/09/2023)PENALTIES5Southern Utah (09/02/2023)PUNTS10Sam Houston (09/02/2023)PUNTS6at Arkansas (09/16/2023)PUNTS6at Arkansas (09/16/2023)PUNTS6at Arkansas (09/16/2023)PUNTS6at Arkansas (09/16/2023)PUNTS INSIDE 201at Arkansas (09/16/2023)LONG PUNT RETURN3Southern Utah (09/09/2023)LONG PUNT RETURN3Southern Utah (09/09/2023)			
YARDS PER RUSH         1.6         Sam Houston (09/02/2023)           TD RUSHES         0         Sam Houston (09/02/2023)           PASS ATTEMPTS         33         Southern Utah (09/02/2023)           PASS COMPLETIONS         17         Southern Utah (09/02/2023)           YARDS PASSING         147         Sam Houston (09/02/2023)           YARDS PASSING         147         Sam Houston (09/02/2023)           YARDS PER PASS         4.5         Sam Houston (09/02/2023)           YARDS PER PASS         4.5         Sam Houston (09/02/2023)           TD PASSES         0         Sam Houston (09/02/2023)           TOTAL PLAYS         57         Sam Houston (09/02/2023)           TOTAL OFFENSE         185         Sam Houston (09/02/2023)           POINTS         0         Sam Houston (09/02/2023)           POINTS         0         Sam Houston (09/02/2023)           SACKS BY         0         Southern Utah (09/09/2023)           PENALTY YARDS         10         Sam Houston (09/02/2023)           FIRST DOWNS         10         Sam Houston (09/02/2023)           PENALTY YARDS         43         Southern Utah (09/09/2023)           PENALTY YARDS         43         Southern Utah (09/09/2023)           PUNTS <t< th=""><th>RUSHES</th><th>24</th><th>Sam Houston (09/02/2023)</th></t<>	RUSHES	24	Sam Houston (09/02/2023)
TD RUSHES         0         Sam Houston (09/02/2023)           PASS ATTEMPTS         33         Southern Utah (09/02/2023)           PASS COMPLETIONS         17         Southern Utah (09/02/2023)           YARDS PASSING         147         Sam Houston (09/02/2023)           YARDS PASSING         147         Sam Houston (09/02/2023)           YARDS PER PASS         4.5         Sam Houston (09/02/2023)           TD PASSES         0         Sam Houston (09/02/2023)           TOTAL PLAYS         57         Sam Houston (09/02/2023)           TOTAL OFFENSE         188         Sam Houston (09/02/2023)           YARDS PER PLAY         3.2         Sam Houston (09/02/2023)           YARDS PER PLAY         3.2         Sam Houston (09/02/2023)           YARDS PER PLAY         3.2         Sam Houston (09/02/2023)           YARDS PER PLAY         0         Sam Houston (09/02/2023)           SACKS BY         0         Sam Houston (09/02/2023)           FIRST DOWNS         10         Sam Houston (09/02/2023)           PENALTIES         5         Southern Utah (09/09/2023)           PENALTIES         5         Southern Utah (09/09/2023)           INTERCEPTIONS BY         0         at Arkansas (09/16/2023)           0	YARDS RUSHING	38	Sam Houston (09/02/2023)
PASS ATTEMPTS33Southern Utah (09/09/2023) Sam Houston (09/02/2023)PASS COMPLETIONS117Southern Utah (09/09/2023)YARDS PASSING147Sam Houston (09/02/2023)YARDS PER PASS4.5Sam Houston (09/02/2023)TD PASSES0Sam Houston (09/02/2023)TOTAL PLAYS57Sam Houston (09/02/2023)TOTAL OFFENSE185Sam Houston (09/02/2023)YARDS PER PLAY3.2Sam Houston (09/02/2023)POINTS0Sam Houston (09/02/2023)SACKS BY0Southern Utah (09/09/2023)FIRST DOWNS10Sam Houston (09/02/2023)PENALTIES5Southern Utah (09/09/2023)PENALTIES5Southern Utah (09/09/2023)PUNTS6at Arkansas (09/16/2023)PUNTS6at Arkansas (09/16/2023)PUNTS6at Arkansas (09/16/2023)PUNTING AVG34.2Southern Utah (09/09/2023)PUNTING AVG34.2Southern Utah (09/09/2023)PUNTS INSIDE 201at Arkansas (09/16/2023)	YARDS PER RUSH	1.6	Sam Houston (09/02/2023)
Basic Completions33Sam Houston (09/02/2023)PASS COMPLETIONS117Southern Utah (09/09/2023)YARDS PASSING147Sam Houston (09/02/2023)YARDS PER PASS4.5Sam Houston (09/02/2023)TD PASSES0Sam Houston (09/02/2023)TOTAL PLAYS57Sam Houston (09/02/2023)TOTAL OFFENSE185Sam Houston (09/02/2023)YARDS PER PLAY3.2Sam Houston (09/02/2023)POINTS0Sam Houston (09/02/2023)SACKS BY0Southern Utah (09/09/2023)FIRST DOWNS10Sam Houston (09/02/2023)PENALTIES5Southern Utah (09/09/2023)PENALTY YARDS43Southern Utah (09/09/2023)INTERCEPTIONS BY0at Arkansas (09/16/2023)PUNTS6at Arkansas (09/16/2023)PUNTING AVG34.2Southern Utah (09/09/2023)PUNTING AVG34.2Southern Utah (09/09/2023)PUNTS INSIDE 201at Arkansas (09/16/2023)	TD RUSHES	0	Sam Houston (09/02/2023)
PASS COMPLETIONS17Southern Utah (09/09/2023)YARDS PASSING147Sam Houston (09/02/2023)YARDS PER PASS4.5Sam Houston (09/02/2023)TD PASSES0Sam Houston (09/02/2023)TOTAL PLAYS57Sam Houston (09/02/2023)TOTAL OFFENSE185Sam Houston (09/02/2023)YARDS PER PLAY3.2Sam Houston (09/02/2023)POINTS0Sam Houston (09/02/2023)SACKS BY0Southern Utah (09/09/2023)FIRST DOWNS10Sam Houston (09/02/2023)PENALTIES5Southern Utah (09/09/2023)PENALTIES5Southern Utah (09/09/2023)PUNTS0at Arkansas (09/16/2023)PUNTS6at Arkansas (09/16/2023)PUNTING AVG34.2Southern Utah (09/09/2023)PUNTING AVG34.2Southern Utah (09/09/2023)PUNTS INSIDE 201at Arkansas (09/16/2023)	PASS ATTEMPTS	33	Southern Utah (09/09/2023)
YARDS PASSING       147       Sam Houston (09/02/2023)         YARDS PER PASS       4.5       Sam Houston (09/02/2023)         TD PASSES       0       Sam Houston (09/02/2023)         TOTAL PLAYS       57       Sam Houston (09/02/2023)         TOTAL OFFENSE       185       Sam Houston (09/02/2023)         YARDS PER PLAY       3.2       Sam Houston (09/02/2023)         POINTS       0       Sam Houston (09/02/2023)         SACKS BY       0       Southern Utah (09/09/2023)         SACKS BY       0       Southern Utah (09/09/2023)         FIRST DOWNS       10       Sam Houston (09/02/2023)         PENALTIES       5       Southern Utah (09/09/2023)         PENALTIES       5       Southern Utah (09/09/2023)         PENALTY YARDS       43       Southern Utah (09/09/2023)         INTERCEPTIONS BY       0       at Arkansas (09/16/2023)         PUNTS       6       at Arkansas (09/16/2023)         PUNTING AVG       34.2       Southern Utah (09/09/2023)         PUNTING AVG       34.2       Southern Utah (09/09/2023)         PUNTIS       6       at Arkansas (09/16/2023)         PUNTS       1       at Arkansas (09/16/2023)         PUNTS INSIDE 20       1		33	Sam Houston (09/02/2023)
YARDS PER PASS         4.5         Sam Houston (09/02/2023)           TD PASSES         0         Sam Houston (09/02/2023)           TOTAL PLAYS         57         Sam Houston (09/02/2023)           TOTAL OFFENSE         185         Sam Houston (09/02/2023)           YARDS PER PLAY         3.2         Sam Houston (09/02/2023)           POINTS         0         Sam Houston (09/02/2023)           SACKS BY         0         Southern Utah (09/09/2023)           Game Houston (09/02/2023)         Sam Houston (09/02/2023)           FIRST DOWNS         10         Sam Houston (09/02/2023)           PENALTIES         Southern Utah (09/09/2023)           PENALTY YARDS         10         Sam Houston (09/02/2023)           INTERCEPTIONS BY         0         at Arkansas (09/16/2023)           PUNTS         6         at Arkansas (09/16/2023)           PUNTS         6         at Arkansas (09/16/2023)           PUNTING AVG         34.2         Southern Utah (09/09/2023)           PUNTING AVG         34.2         Southern Utah (09/09/2023)           PUNTS INSIDE 20         1         at Arkansas (09/16/2023)	PASS COMPLETIONS	17	Southern Utah (09/09/2023)
TD PASSES0Sam Houston (09/02/2023)TOTAL PLAYS57Sam Houston (09/02/2023)TOTAL OFFENSE185Sam Houston (09/02/2023)YARDS PER PLAY3.2Sam Houston (09/02/2023)POINTS0Sam Houston (09/02/2023)SACKS BY0Southern Utah (09/09/2023)FIRST DOWNS10Sam Houston (09/02/2023)PENALTIES5Southern Utah (09/09/2023)PENALTIES5Southern Utah (09/09/2023)PENALTY YARDS43Southern Utah (09/09/2023)INTERCEPTIONS BY0at Arkansas (09/16/2023)PUNTS6at Arkansas (09/16/2023)PUNTING AVG34.2Southern Utah (09/09/2023)LONG PUNT49Southern Utah (09/09/2023)PUNTS INSIDE 201at Arkansas (09/16/2023)	YARDS PASSING	147	Sam Houston (09/02/2023)
TOTAL PLAYS57Sam Houston (09/02/2023)TOTAL OFFENSE185Sam Houston (09/02/2023)YARDS PER PLAY3.2Sam Houston (09/02/2023)POINTS0Sam Houston (09/02/2023)SACKS BY0Southern Utah (09/09/2023)FIRST DOWNS10Sam Houston (09/02/2023)PENALTIES5Southern Utah (09/09/2023)PENALTIES5Southern Utah (09/09/2023)PENALTY YARDS43Southern Utah (09/09/2023)INTERCEPTIONS BY0at Arkansas (09/16/2023)PUNTS6at Arkansas (09/16/2023)PUNTING AVG34.2Southern Utah (09/09/2023)PUNTS INSIDE 201at Arkansas (09/16/2023)	YARDS PER PASS	4.5	Sam Houston (09/02/2023)
TOTAL OFFENSE         185         Sam Houston (09/02/2023)           YARDS PER PLAY         3.2         Sam Houston (09/02/2023)           POINTS         0         Sam Houston (09/02/2023)           SACKS BY         0         Southern Utah (09/09/2023)           SACKS BY         0         Sam Houston (09/02/2023)           FIRST DOWNS         10         Sam Houston (09/02/2023)           PENALTIES         5         Southern Utah (09/09/2023)           PENALTY YARDS         43         Southern Utah (09/09/2023)           INTERCEPTIONS BY         0         at Arkansas (09/16/2023)           PUNTS         6         at Arkansas (09/16/2023)           PUNTS         6         southern Utah (09/09/2023)           PUNTING AVG         34.2         Southern Utah (09/09/2023)           PUNTS INSIDE 20         1         at Arkansas (09/16/2023)	TD PASSES	0	Sam Houston (09/02/2023)
YARDS PER PLAY3.2Sam Houston (09/02/2023)POINTS0Sam Houston (09/02/2023)SACKS BY0Southern Utah (09/09/2023)Gam Houston (09/02/2023)Sam Houston (09/02/2023)FIRST DOWNS10Sam Houston (09/02/2023)PENALTIES5Southern Utah (09/09/2023)PENALTY YARDS43Southern Utah (09/09/2023)INTERCEPTIONS BY0at Arkansas (09/16/2023)PUNTS6at Arkansas (09/16/2023)PUNTS6at Arkansas (09/16/2023)PUNTING AVG34.2Southern Utah (09/09/2023)PUNTS INSIDE 201at Arkansas (09/16/2023)	TOTAL PLAYS	57	Sam Houston (09/02/2023)
POINTS0Sam Houston (09/02/2023)SACKS BY0Southern Utah (09/09/2023)0Sam Houston (09/02/2023)FIRST DOWNS10Sam Houston (09/02/2023)PENALTIES5Southern Utah (09/09/2023)PENALTY YARDS43Southern Utah (09/09/2023)INTERCEPTIONS BY0at Arkansas (09/16/2023)PUNTS6at Arkansas (09/16/2023)PUNTS6southern Utah (09/09/2023)PUNTING AVG34.2Southern Utah (09/09/2023)PUNTS INSIDE 201at Arkansas (09/16/2023)	TOTAL OFFENSE	185	Sam Houston (09/02/2023)
SACKS BY         0         Southern Utah (09/09/2023)           FIRST DOWNS         0         Sam Houston (09/02/2023)           FIRST DOWNS         10         Sam Houston (09/02/2023)           PENALTIES         5         Southern Utah (09/09/2023)           PENALTY YARDS         43         Southern Utah (09/09/2023)           INTERCEPTIONS BY         0         at Arkansas (09/16/2023)           PUNTS         6         at Arkansas (09/16/2023)           PUNTS         6         at Arkansas (09/16/2023)           PUNTING AVG         34.2         Southern Utah (09/09/2023)           PUNTS INSIDE 20         1         at Arkansas (09/16/2023)	YARDS PER PLAY	3.2	Sam Houston (09/02/2023)
Image: Constant of the systemImage: Constant of the systemFIRST DOWNS10Sam Houston (09/02/2023)PENALTIES5Southern Utah (09/09/2023)PENALTY YARDS43Southern Utah (09/09/2023)INTERCEPTIONS BY0at Arkansas (09/16/2023)PUNTS6at Arkansas (09/16/2023)PUNTS6southern Utah (09/09/2023)PUNTING AVG34.2Southern Utah (09/09/2023)PUNTS INSIDE 201at Arkansas (09/16/2023)	POINTS	0	Sam Houston (09/02/2023)
FIRST DOWNS10Sam Houston (09/02/2023)PENALTIES5Southern Utah (09/09/2023)PENALTY YARDS43Southern Utah (09/09/2023)INTERCEPTIONS BY0at Arkansas (09/16/2023)PUNTS6at Arkansas (09/16/2023)PUNTS6at Arkansas (09/16/2023)PUNTING AVG34.2Southern Utah (09/09/2023)PUNTS INSIDE 201at Arkansas (09/16/2023)	SACKS BY	0	Southern Utah (09/09/2023)
PENALTIES5Southern Utah (09/09/2023)PENALTY YARDS43Southern Utah (09/09/2023)INTERCEPTIONS BY0at Arkansas (09/16/2023)PUNTS6at Arkansas (09/16/2023)PUNTS6at Arkansas (09/16/2023)PUNTING AVG34.2Southern Utah (09/09/2023)PUNTS INSIDE 201at Arkansas (09/16/2023)		0	Sam Houston (09/02/2023)
PENALTY YARDS         43         Southern Utah (09/09/2023)           INTERCEPTIONS BY         0         at Arkansas (09/16/2023)           0         Sam Houston (09/02/2023)           PUNTS         6         at Arkansas (09/16/2023)           6         Southern Utah (09/09/2023)           7         6         Southern Utah (09/09/2023)           9         Southern Utah (09/09/2023)           1         Southern Utah (09/09/2023)           1         at Arkansas (09/16/2023)	FIRST DOWNS	10	Sam Houston (09/02/2023)
INTERCEPTIONS BY         0         at Arkansas (09/16/2023)           0         Sam Houston (09/02/2023)           PUNTS         6         at Arkansas (09/16/2023)           6         Southern Utah (09/09/2023)           PUNTING AVG         34.2         Southern Utah (09/09/2023)           LONG PUNT         49         Southern Utah (09/09/2023)           PUNTS INSIDE 20         1         at Arkansas (09/16/2023)	PENALTIES	5	Southern Utah (09/09/2023)
Image: Constraint of the second sec	PENALTY YARDS	43	Southern Utah (09/09/2023)
PUNTS         6         at Arkansas (09/16/2023)           6         Southern Utah (09/09/2023)           PUNTING AVG         34.2         Southern Utah (09/09/2023)           LONG PUNT         49         Southern Utah (09/09/2023)           PUNTS INSIDE 20         1         at Arkansas (09/16/2023)	INTERCEPTIONS BY	0	at Arkansas (09/16/2023)
6         Southern Utah (09/09/2023)           PUNTING AVG         34.2         Southern Utah (09/09/2023)           LONG PUNT         49         Southern Utah (09/09/2023)           PUNTS INSIDE 20         1         at Arkansas (09/16/2023)		0	Sam Houston (09/02/2023)
PUNTING AVG         34.2         Southern Utah (09/09/2023)           LONG PUNT         49         Southern Utah (09/09/2023)           PUNTS INSIDE 20         1         at Arkansas (09/16/2023)	PUNTS	6	at Arkansas (09/16/2023)
LONG PUNT         49         Southern Utah (09/09/2023)           PUNTS INSIDE 20         1         at Arkansas (09/16/2023)		6	Southern Utah (09/09/2023)
PUNTS INSIDE 20         1         at Arkansas (09/16/2023)	PUNTING AVG	34.2	Southern Utah (09/09/2023)
	LONG PUNT	49	Southern Utah (09/09/2023)
LONG PUNT RETURN 3 Southern Utah (09/09/2023)	PUNTS INSIDE 20	1	at Arkansas (09/16/2023)
	LONG PUNT RETURN	3	Southern Utah (09/09/2023)



# **BYU - Individual Game Highs**

RUSHES	23	LI Martin at Arkansas (09/16/2023)
YARDS RUSHING		LJ Martin vs Sam Houston (09/02/2023)
TD RUSHES	2	LJ Martin at Arkansas (09/16/2023)
	2	Kedon Slovis vs Sam Houston (09/02/2023)
LONG RUSH	45	LJ Martin at Arkansas (09/16/2023)
PASS ATTEMPTS	33	Kedon Slovis vs Sam Houston (09/02/2023)
PASS COMPLETIONS	22	Kedon Slovis vs Southern Utah (09/09/2023)
YARDS PASSING	348	Kedon Slovis vs Southern Utah (09/09/2023)
TD PASSES	4	Kedon Slovis vs Southern Utah (09/09/2023)
LONG PASS	65	Kedon Slovis vs Southern Utah (09/09/2023)
RECEPTIONS	6	Chase Roberts vs Southern Utah (09/09/2023)
YARDS RECEIVING	112	Isaac Rex vs Southern Utah (09/09/2023)
TD RECEPTIONS	1	Deion Smith at Arkansas (09/16/2023)
	1	Parker Kingston at Arkansas (09/16/2023)
	1	Chase Roberts at Arkansas (09/16/2023)
	1	Keanu Hill vs Southern Utah (09/09/2023)
	1	Chase Roberts vs Southern Utah (09/09/2023)
	1	Darius Lassiter vs Southern Utah (09/09/2023)
	1	Isaac Rex vs Southern Utah (09/09/2023)
LONG RECEPTION	65	Isaac Rex vs Southern Utah (09/09/2023)
PUNTS	9	Ryan Rehkow vs Sam Houston (09/02/2023)
PUNTING AVG	53.2	Ryan Rehkow vs Sam Houston (09/02/2023)
LONG PUNT	65	Ryan Rehkow vs Sam Houston (09/02/2023)
PUNTS INSIDE 20	4	Ryan Rehkow vs Sam Houston (09/02/2023)
LONG PUNT RETURN	14	Hobbs Nyberg vs Sam Houston (09/02/2023)
LONG KICKOFF RETURN	46	Parker Kingston at Arkansas (09/16/2023)
TACKLES	10	AJ Vongphachanh at Arkansas (09/16/2023)
	10	Jakob Robinson at Arkansas (09/16/2023)
SACKS	1.5	Tyler Batty at Arkansas (09/16/2023)
TACKLES FOR LOSS	2	Eddie Heckard at Arkansas (09/16/2023)





# 2023-24 BYU Football Opponent Individual Match Highs All games

# **Opponent - Individual Game Highs**

	· · · · · · · · · · · · · · · · · · ·	
RUSHES	13	
	13	Rashod Dubinion at Arkansas (09/16/2023)
YARDS RUSHING	86	AJ Green at Arkansas (09/16/2023)
TD RUSHES	2	AJ Green at Arkansas (09/16/2023)
LONG RUSH	55	AJ Green at Arkansas (09/16/2023)
PASS ATTEMPTS	35	KJ Jefferson at Arkansas (09/16/2023)
PASS COMPLETIONS	24	KJ Jefferson at Arkansas (09/16/2023)
YARDS PASSING	247	KJ Jefferson at Arkansas (09/16/2023)
TD PASSES	1	KJ Jefferson at Arkansas (09/16/2023)
	1	Justin Miller vs Southern Utah (09/09/2023)
LONG PASS	33	Justin Miller vs Southern Utah (09/09/2023)
RECEPTIONS	9	Andrew Armstrong at Arkansas (09/16/2023)
YARDS RECEIVING	135	Zach Mitchell vs Southern Utah (09/09/2023)
TD RECEPTIONS	1	Luke Hasz at Arkansas (09/16/2023)
	1	Isaiah Wooden vs Southern Utah (09/09/2023)
LONG RECEPTION	33	Isaiah Wooden vs Southern Utah (09/09/2023)
FIELD GOALS	1	Cam Little at Arkansas (09/16/2023)
	1	Tyler Graham vs Southern Utah (09/09/2023)
LONG FIELD GOALS	29	Tyler Graham vs Southern Utah (09/09/2023)
PUNTS	10	Jadon Cardell vs Sam Houston (09/02/2023)
PUNTING AVG	42.5	Jadon Cardell vs Sam Houston (09/02/2023)
LONG PUNT	60	
PUNTS INSIDE 20	3	Jadon Cardell vs Sam Houston (09/02/2023)
LONG PUNT RETURN	88	Isaiah Sategna at Arkansas (09/16/2023)
LONG KICKOFF RETURN	29	Isaiah Sategna at Arkansas (09/16/2023)
TACKLES	13	Trevor Williams vs Sam Houston (09/02/2023)
SACKS	1.5	Landon Jackson at Arkansas (09/16/2023)
TACKLES FOR LOSS	3.5	Landon Jackson at Arkansas (09/16/2023)
INTERCEPTIONS	1	Quadir Lockett-Smith vs Southern Utah (09/09/2023)





# 2023-24 BYU Football Games Played All games

##	Player	GP-GS	SHSU	SUU	Ark
0	Kody Epps	1/0			XXX
0	Jakob Robinson	3/3	START	START	START
1	Keanu Hill	2/2		START	START
1	Micah Harper	0/0			
2	Ben Bywater	3/3	START	START	START
2	Chase Roberts	3/3	START	START	START
3	Chaz Ah You	2/0	ххх	ххх	
3	Aidan Robbins	2/2	START	START	
4	Miles Davis	0/0			
4	Caleb Christensen	2/0		XXX	XXX
5	Eddie Heckard	3/2	START	ххх	START
5	Darius Lassiter	3/3	START	START	START
7	Kamden Garrett	3/2	START	START	ххх
7	Hinckley Ropati	0/0			
10	Kedon Slovis	3/3	START	START	START
10	AJ Vongphachanh	3/3	START	START	START
11	Cade Fennegan	1/0		ххх	
11	Harrison Taggart	3/0	ХХХ	ХХХ	ххх
12	Malik Moore	3/1	START	ХХХ	ххх
12	Jake Retzlaff	0/0			
13	Isaiah Bagnah	3/3	START	START	START
13	Jojo Phillips	1/0		XXX	
15	Nick Billoups	0/0			
15	Chika Ebunoha	2/0		XXX	XXX
16	Cole Hagen	0/0			
16	Isaiah Glasker	2/0	XXX		XXX
17	Keelan Marion	3/1	START	XXX	XXX
17	Preston Rex	2/0	XXX	XXX	
18	Ryder Burton	0/0			
18	Ace Kaufusi	3/0	XXX	XXX	XXX
19	Mory Bamba	1/0		XXX	
19	Jackson Bowers	1/0		XXX	
20	Deion Smith	3/0	 XXX	XXX	 XXX
20	Jacob Boren	3/0	XXX	XXX	XXX
20	Dylan Flowers	0/0			
21	Enoch Nawahine	3/0	XXX	XXX	XXX
21	Ammon Hannemann	0/0			
22	Mason Fakahua	3/0	XXX	XXX	 XXX
22	Hobbs Nyberg	3/0	XXX	XXX	XXX
23	Ryan Rehkow	3/0	XXX	XXX	XXX
24	Talan Alfrey	0/0			
	Ethan Slade	3/3	 START	START	 START
				XXX	
	LJ Martin	3/1	XXX		START
28		3/1	XXX	START XXX	XXX
	Jayden Dunlap	1/0			
29		0/0			
30		0/0			
30	Nukuluve Helu	0/0			 CTADT
31		3/2	XXX	START	START
31	Kevin Doe	0/0			
32		0/0			
32	Marcus McKenzie	3/0	XXX	XXX	XXX
33	Raider Damuni	2/0	XXX		XXX
34	Maika Kaufusi	0/0			
35		0/0			
35	Bentley Redden	0/0			
36	Talmage Gunther	3/0	XXX	ХХХ	ХХХ
36	Evan Johnson	1/0		ХХХ	
37	Malae Tanuvasa	0/0			
37	Jordan Kapisi	0/0			





39         L           41         S           42         F           42         F           43         N           44         N           45         N           46         J           47         C           48         F           49         N           50         F           51         S           52         F           53         F	Crew Wakley Landon Rehkow Sione Moa Ray Paulo Peter Tuipulotu Naseri Danielson Will Ferrin Michael Daley ohn Henry Daley Dalton Riggs Bodie Schoonover Nason Coleman Lucky Finau Kason Krebs	3/1 1/0 1/0 0/0 0/0 3/0 3/0 0/0 0/0 1/0 0/0	XXX XXX   XXX XXX XXX  	XXX  XXX XXX  XXX XXX  	START    XXX XXX 
41       5         42       F         42       F         43       M         44       M         45       M         46       J         47       C         48       F         49       M         50       M         51       S         52       F         53       F	Sione Moa Ray Paulo Peter Tuipulotu Naseri Danielson Will Ferrin Michael Daley ohn Henry Daley Dalton Riggs Bodie Schoonover Nason Coleman Lucky Finau	1/0 1/0 0/0 3/0 3/0 0/0 0/0 1/0 0/0	··· ··· ··· XXX XXX ··· ···	XXX XXX  XXX XXX  	   XXX XXX
42       F         42       F         43       N         44       N         45       N         46       J         47       L         48       F         49       N         50       F         51       S         53       F	Ray Paulo Peter Tuipulotu Naseri Danielson Will Ferrin Michael Daley ohn Henry Daley Dalton Riggs Bodie Schoonover Nason Coleman Lucky Finau	1/0 1/0 0/0 3/0 3/0 0/0 0/0 1/0 0/0	  XXX XXX  	XXX XXX  XXX XXX  	   XXX XXX
42       F         43       N         44       N         45       N         46       J         47       L         48       F         49       N         50       F         51       S         52       F         53       F	Peter Tuipulotu Naseri Danielson Will Ferrin Michael Daley ohn Henry Daley Dalton Riggs Bodie Schoonover Nason Coleman Lucky Finau	1/0 0/0 3/0 3/0 0/0 0/0 1/0 0/0	  XXX XXX  	 XXX XXX  	  XXX XXX
42       F         43       N         44       N         45       N         46       J         47       L         48       E         49       N         50       H         51       S         52       E         53       F	Peter Tuipulotu Naseri Danielson Will Ferrin Michael Daley ohn Henry Daley Dalton Riggs Bodie Schoonover Nason Coleman Lucky Finau	0/0 0/0 3/0 3/0 0/0 0/0 1/0 0/0	 XXX XXX  	 XXX XXX 	 XXX XXX
<ul> <li>43</li> <li>44</li> <li>45</li> <li>46</li> <li>47</li> <li>48</li> <li>49</li> <li>49</li> <li>49</li> <li>49</li> <li>50</li> <li>49</li> <li>51</li> <li>52</li> <li>53</li> </ul>	Naseri Danielson Will Ferrin Michael Daley ohn Henry Daley Dalton Riggs Bodie Schoonover Nason Coleman Lucky Finau	0/0 3/0 3/0 0/0 0/0 1/0 0/0	 XXX XXX 	 XXX XXX 	 XXX XXX
<ul> <li>44</li> <li>45</li> <li>46</li> <li>47</li> <li>48</li> <li>49</li> <li>49</li> <li>49</li> <li>49</li> <li>50</li> <li>51</li> <li>52</li> <li>53</li> </ul>	Will Ferrin Michael Daley ohn Henry Daley Dalton Riggs Bodie Schoonover Nason Coleman Lucky Finau	3/0 3/0 0/0 0/0 1/0 0/0	XXX XXX 	XXX XXX 	XXX XXX
45 № 46 J 47 C 48 E 49 № 50 № 51 S 52 E 53 F	Michael Daley ohn Henry Daley Dalton Riggs Bodie Schoonover Nason Coleman Lucky Finau	3/0 0/0 0/0 1/0 0/0	XXX 	XXX 	ХХХ
<ul> <li>46</li> <li>47</li> <li>48</li> <li>49</li> <li>49</li> <li>49</li> <li>50</li> <li>49</li> <li>51</li> <li>52</li> <li>53</li> </ul>	ohn Henry Daley Dalton Riggs Bodie Schoonover Nason Coleman Lucky Finau	0/0 0/0 1/0 0/0			
47 [ 48 E 49 N 49 L 50 H 51 S 52 E 53 F	Dalton Riggs Bodie Schoonover Nason Coleman Lucky Finau	0/0 1/0 0/0			
48 E 49 N 49 L 50 H 51 S 52 E 53 F	Bodie Schoonover Nason Coleman Lucky Finau	1/0 0/0			
<ul> <li>49</li> <li>49</li> <li>50</li> <li>51</li> <li>52</li> <li>53</li> </ul>	Nason Coleman Lucky Finau	0/0		XXX	
49 L 50 H 51 S 52 E 53 F	Lucky Finau				
50 H 51 S 52 H 53 F					
51 9 52 E 53 F	ASUIT KIEDS	0/0 0/0			
52 E 53 F	Sonny Makacini				
53 F	Sonny Makasini	0/0			
	Ben Ward	0/0			
54 i F	Fisher Jackson	3/0	XXX	XXX	XXX
	Paul Maile	3/3	START	START	START
	Siale Esera	0/0			
1 1	oseph Paulo	0/0			
	Nuu Sellesin	2/0	XXX	XXX	
1 1	ake Eichorn	1/0		XXX	
58 A	Aisea Moa	1/0		XXX	
59 L	Logan Lutui	1/0			XXX
60 1	Tyler Little	0/0			
61 \	Weylin Lapuaho	3/3	START	START	START
62 A	Atunaisa Mahe	3/2	START	START	XXX
64 E	Braden Keim	3/0	XXX	XXX	XXX
65	an Fitzgerald	3/0	XXX	XXX	ХХХ
68 F	Peter Falaniko	0/0			
69 9	Simi Moala	2/0	XXX	XXX	
70 0	Connor Pay	2/2		START	START
73 \	Weston Jones	0/0			
74 1	Trevin Ostler	0/0			
75 9	Sam Dawe	0/0			
76 0	Caleb Etienne	2/2		START	START
	ake Griffin	0/0			
	Kingsley Suamataia	3/3	START	START	START
	Kaden Chidester	0/0			
	Koa Eldredge	1/0			XXX
	Parker Kingston	3/0	XXX	XXX	XXX
	saac Rex	3/3	START		START
	Austin Riggs	3/0	XXX	XXX	XXX
	Anthony Olsen	0/0			
	-				
	Dom Henry Ethan Erickson	0/0 3/0	 YYY	 YYY	 YYY
	Ethan Erickson	3/0	XXX	XXX	XXX
	Devin Downing	0/0			
	Kade Moore	0/0			 VVV
	David Latu	3/0	XXX	XXX	XXX
	ackson Cravens	3/3	START	START	START
	Tyler Batty	3/3	START	START	START
	Blake Mangelson	3/0	XXX	XXX	XXX
	ohn Nelson	3/0	XXX	XXX	XXX
	Caden Haws	3/1	XXX	XXX	START
	Bruce Mitchell	0/0			
97 I	Matthias Dunn	0/0			
98 N	Wyatt Dawe	0/0			
99 1	Mata'ava Ta'ase	3/0	XXX	XXX	XXX
99 J	oshua Singh	1/0		XXX	

