KANSAS FOTBALL



MEDIA GUIDE



2023 KANSAS FOOTBALL SCHEDULE

HOME AWAY













SEP. 8 SEP. 16

SEP. 23

SEP. 30



OCT. 14



OCT. 28 NOV. 4





NOV. 11





NOV. 25



INTRODUCTION		RECORD BOOK	
Table of Contents	1	Rushing Records	149
Quick Facts	2	Passing Records	153
Kansas Athletics Communications	3	Receiving Records	156
Jayhawk Radio Network	4	Total Offense Records	159
Director of Athletics, Travis Goff	5	All-Purpose Records	16
University Chancellor, Douglas Girod	6	Scoring Records	162
	<u></u>	Place Kicking Records	16.
THIS IS KANSAS FOOTBALL		Punting Records	164
Gameday at the Booth	12	Kick Return Records	165
Kansas Football Facilities	16	Punt Return Records	166
Anderson Family Football Complex	18	Tackle Records	167
Jayhawks in the NFL	20	Interception Records	169
Hall of Fame Jayhawks	22	Team Game Bests	17(
Media Exposure	24	Miscellaneous Team Records	17
Academic Support	26	Team Year-by-Year	172
Jayhawks Ascend	28	Team real by real	1/2
Jayhawks in the Community	30	HISTORY	
Kansas Athletics Facilities	32	AP All-Americans	17!
Kansas Traditions	34	National Honors	17.
The University of Kansas	36	All-Star Game Selections	178
Lawrence, Kansas	38	All-Conference Honors	179
Kansas City	39	Academic All-Conference Honors	18
runsus erry		NCAA Rankings	182
MEET THE JAYHAWKS		Conference Leaders	18.
2023 Roster	42	NFL Jayhawks	184
Player Bios	45	KU in the NFL Draft	186
103		vs. AP Ranked Opponents	18
COACHES/STAFF		KU in the Polls	188
Head Coach Lance Leipold	83	All-Time Bowl Summaries	189
Coaching Staff	86	Bowl Game Records	194
Football Staff	99	All-Time Lettermen	19!
OOLS GILL		Capsule History	20
2023 OPPONENTS		Year-by-Year Results	
Opponents	101	All-Time Coaching Records	
All-Time Series History		Season Results	203 21 <u>3</u> 214
2023-24 Bowl Schedule			
2022 IN REVIEW			
2021 Game Recaps	113 122	*	
	265+0 187-41		
10.0			
	TIME IS		
		THE PERSON NAMED IN COLUMN TWO IS NOT THE OWNER.	
			The H
	W-1807		T. A.
HOME OF THE	A A STATE OF THE PARTY OF		
			المالية المالية
KANSAS	HAT LENET	I DATIFICATES TOTAL TOTAL	
	ALL ALL AND A		
JAYHAWKS	re de la		
	1 2 1 1 2	. SERVICE STATE	



QUICK FACTS

COACHING STAFF

	• 17 (1)
Lance Leipold	Head Coach
Brian Borland	Defensive Coordinator
Andy Kotelnicki	Assoc. Head Coach/Offensive Coordinator
Scott Fuchs	Assistant Coach - Offensive Line
Taiwo Onatolu	Asst. Coach - Defensive Ends/Special Teams Coordinator
Jim Panagos	Assistant Coach - Defensive Tackles
Jordan Peterson	Asst. Coach - Defensive Backs/Defensive Pass Game Coordinator
Terrence Samuel	Assistant Coach - Wide Receivers
Chris Simpson	Assistant Coach - Linebackers
Jonathan Wallace	Assistant Coach - Running Backs
Jim Zebrowski	Assistant Coach - Quarterbacks
Matt Lubick	Senior Analyst - Offense
Mark DeLeone	Senior Analyst - Defense
Joe Dailey	Analyst - Offense
Bill Queisert	Analyst - Offense
Oscar Rodriguez	Analyst - Defense
Zac Barton	Analyst - Special Teams
Aaron Miller	Analyst - Special Teams
Brian Stoldt	Quality Control - Defense
Teril Boldiis	Graduate Assistant - Offense
Chris Labidou	Graduate Assistant - Offense
Quentin Carter	Graduate Assistant - Defense
Donavon Nathani	el Graduate Assistant - Defense

SUPPORT STAFF

Rob lanello	General Manager
Sean Snyder	Special Assistant to the Head Coach
Michael Painter	Director of Football Operations
Nadia Jackson	Asst. Director of Football Operations
Grant Murray	Director of Player Personnel
Billy Bonneau	Asst. Director of Player Personnel
Scott Aligo	Director of Scouting
Greg Svarczkopf	Director of Recruiting

LaChelle Stanley	Director of On-Campus Recruiting
Hayley Goldin	Asst. Director of On-Campus Recruiting
Darrell Stuckey I	I Director of Football Relations
Ashley Goodmai	n Director of Player Development
Jimmy Le	Director of Football Video
John Lintner	Assistant Director of Football Video
Tracey Dillon	Administrative Assistant, Head Coach
Emily Ellison	Admin. Assistant, Assistant Coaches
Trent Carter	Head Football Athletic Trainer
Madison Beene	Assistant Athletic Trainer
Cody Deardorff	Assistant Athletic Trainer
Jake Rosenfeldt	Assistant Athletic Trainer
Darren Hain A	ssoc. Director, Head Football Equip.Manager
Seth Holiday	Assistant Football Equipment Manager
Jason Ramirez	Facility Supervisor

LETERWINNERS RETURNING (47)

Offense	21
Defense	22
Special Teams	4

LETERWINNERS LOST (10)

Offense	1
Defense	8
Special Teams	1

STARTERS RETURNING (17)

Offense	10
Defense	7

STARTERS LOST (5)

Offense	
Defense	4

QUICK FACTS

Location	Lawrence, Kan.
School Founded	1866
Enrollment	27,638 (2022)
Nickname	Jayhawks
Colors Crimson (Pantone 186) an	d Blue (Pantone 293)
Conference	Big 12 Conference
Chancellor	Douglas A. Girod
(UC Davis, 1981; UC Sa	an Francisco, 1985)
Director of Athletics	Travis Goff
(Kansas, 20	002; Tulane, 2007)
Sport Administrator	
	Collin Sexton

Ticket Office Phone 800/34-HAWKS (2957)

STADIUM INFORMATION

Stadium Name	David Booth Kansas Memorial Stadium
Year Opened	1921
Capacity	47,233
Surface	Field Turf (Installed 2009)

FOOTBALL INFORMATION

6-7 (3-6 Big 12)
1890
566-675-58
6 (1968)
13 (2022)
6-6

HEAD COACH LANCE LEIPOLD

Alma Mater V	Visconsin-Whitewater (1987)
T	Wisconsin-Whitewater (1991)
Year in Coaching	17th
Record at Kansas	8-17
Career Record	154-56
FBS Bowl Games Recor	d 2-2

MEDIA

Football Twitter	@KU_Football
Football Instagram	@KUfootball
Football Facebook	/KansasFootball
Football TikTok	KU_Football
Website	KUathletics.com
Mobile App	Kansas Jayhawks Mobile App

ATHLETICS COMMUNICATIONS

CREDENTIALS

All credential requests can be made online at https://kuathletics.com/kansas-football-media-center/.

All credentials will be made available for pickup on game day at the entrance to the Mississippi Street Garage or by arranging pickup with the Kansas Athletics Communications office.

PHOTOGRAPHERS

Credentials for sideline photographers will be issued on the basis of circulation, with priority granted to agencies covering the participating schools on a regular basis.

PARKING

Media parking is located in the Mississippi Street Parking Garage just south of the Kansas Union on the southeast side of Memorial Stadium. The garage is approximately two blocks away from the stadium.

PRESSBOX AND GAMEDAY SERVICES

The Kivisto Field at David Booth Kansas Memorial Stadium pressbox is located on the west side of the stadium. Entrance is at the base of the elevator located just off of Maine Street. There is also a field-level media entrance at Gate 35. Level eight is reserved for the print media, home and visiting radio, home and visiting booths for coaches and athletics directors, along with game and scoreboard operations. Level nine serves as the photo deck and the location for television booths. Television monitors are also part of the fixtures in both home and visiting radio booths.

WIRELESS INTERNET

Complimentary access to wireless internet is available at Memorial Stadium and information about how to access it will be available in the pressbox.

TELEPHONES

Writers wanting phone lines at their seat locations should contact the KU Telecommunications Office at (785) 864-9300 regarding installation. For specific line location, please list Andy Eisch as the contact. Allow at least two weeks notice prior to the game.

WEEKLY NEWS CONFERENCE

Kansas head football coach Lance Leipold will conduct a weekly press conference each Monday during the season. The press conference will begin at 11:30 a.m. CT, and will be conducted in person inside the Anderson Family Football Complex. Press conference information will be provided at least 24 hours in advance. Requested players will be made available in person throughout the season. Requests for student-athletes to be included should be sent to aeisch@ku.edu by 12 p.m., on Sunday.

Offensive Coordinator Andy Kotelnicki and Defensive Coordinator Brian Borland will both be available on Tuesdays throughout the season at 11:30 a.m.

After the conclusion of games, Coach Leipold and requested players will be made available in person inside the Anderson Family Football Complex. Press conference information will be sent prior to kickoff. Player requests should be submitted prior to the fourth quarter.

INTERVIEWS

Contact the communications office for all player or coach interview requests. To request players, media should contact Andy Eisch (aeisch@ku.edu; 785-330-3698) or Doug Self (dself@ku.edu; 785-640-8471). Out-of-town media wishing to interview Kansas players should also contact the communications office with their requests.

Home and cell phone numbers for players will not be provided and players have been instructed not to accept calls from media without prior notice from the communications office. Please do not contact a player or coach without scheduling the interview through the communications office.

DIGITAL ASSETS

Head shots and selected video and audio elements will be made available throughout the season on the KU Athletics Media FTP: https://kuathne.ws/KUMediaShare.

MAILING ADDRESS

Kansas Athletics Communications: 1651 Naismith Drive 1400 Parrott Lawrence, Kan. 66045

Phone: 785.864.3417 Fax: 785.864.7944



The 2022 Kansas football media guide was voted No. 2 in the country by the College Sports Communicators (CSC).

CREDITS

The 2023 University of Kansas football media guide was produced by the Kansas Communications office and printed by Sun-Graphics.

Guide Layout and Design:

Andy Eisch

Editors:

Andy Eisch, Doug Self, Jack Gilligan

Cover Design:

Taylor Kryger, Parson Covington

Photography:

Kansas Athletics Archive, KU Student Housing, KU Marketing Communications, USA TODAY, Lawrence Convention and Visitor's Bureau, NFL Teams, Orange Bowl Committee.



DANIEL BERKAssociate AD - Public Relations and Strategic Communications dberk@ku.edu
785-312-2159



CHRIS THEISEN Assistant Athletics Director -Communications (MBB) theisen@ku.edu 785-864-3474



ANDY EISCH
Director of Football Communications
(FB, KUathletics.com, WTEN)
aeisch@ku.edu
785-330-3698



DOUG SELF Associate Communications Director (WBB, FB2, ROW) dself@ku.edu 785-393-4978



BRANDON PEREL Assistant Communications Director (BSB, SOC) bperel@ku.edu 785-840-6395



HANNAH LEAHY
Assistant Communications Director
(T&F, VB)
hleahy@ku.edu
785-312-1223



JACK GILLIGAN Graduate Assistant (SB, XC, WBB2) jackgilligan@ku.edu 702-813-2322



MAX AEBERSOLD Graduate Assistant (MGolf, WGolf, S&D, MBB2) max.aebersold@ku.edu 913-991-2711



BRIAN HANNIDirector of Broadcasting bhanni@ku.edu



JAYHAWK RADIO NETWORK

The Jayhawk Sports Network has a footprint stretching across the state of Kansas. The Jayhawk Sports Network provides a highly efficient way to reach multiple demographics and an attentive audience through a single partnership. The Jayhawks are able to offer both local and state-wide exposure during the official pre-game shows, play-by-play broadcast and post-game show.

For the 2023 season, fans anywhere will have several listening options:

- SiriusXM (includes both satellite, and streaming through their app)
- Tuneln App (going to subscription model for football and men's basketball, previously was free)
- Jayhawk Gameday App
- (NEW) The Varsity Network

The creation of The Varsity Network. The Varsity Network will launch with an app developed by SIDEARM that provides an intuitive experience for users to find, favorite, and listen to LEARFIELD driven gameday audio streams. In addition to

listening to audio streams, fans can opt to receive push notifications, reminding when a game is about to start, and/or reminders about upcoming audio broadcasts. We will also feature other LEARFIELD national programming within The Varsity app such as College Sports Now, the College Football Blitz and College Football Saturday Night.

HAWK TALK WITH LANCE LEIPOLD

Fans can listen to Hawk Talk with Kansas football head coach Lance Leipold, a weekly radio show where Leipold discusses previous games, future opponents & progress on the field.

CRIMSON & BLUE SHOW

A pre-game broadcast aired prior to all Kansas football games. The Crimson & Blue Show begins 90 minutes prior to kickoff.

POSTGAME SHOW

A post-game broadcast after each football game to provide fans analysis of the game, interviews with coaches & players.

COVERAGE AREA

Correyville	KGGF	ΗM	104.1
	KGGF	AM	690
Dodge City	KGNO	AM	1370
Wellington	KLEY	AM	1130
		FM	100.3
Goodland/Colby	KWGB	FM	97.9
Fort Scott	KMDO	AM	1600
	KOMB	FM	103.9
lola	KIOL	AM	1370
	K257GM	FM	99.3
Topeka	KWIC	FM	99.3
	KMAJ	AM	1440
Concordia	KNCK	FM	94.9
Emporia	KVOE	AM	1400
	trans	FM	96.9
Kansas City	WHB	AM	810
	KCTE	AM	1510
	KCTE	FM	99.3
Lawrence	KLWN	AM	1320
	K269GB	FM	101.7
	KKSW	FM	105.9
Liberal	KSCB	AM	1270
Wichita	ESPN Wichita	FM	92.3
Garden City	KBUF	AM	1030
Glen Elder	KZDY	FM	96.3
Great Bend	KBGL	FM	106.9
Hays	KAYS	AM	1400
	K232FJ	FM	94.3
Hutchinson	KSKU	FM	94.7
Marysville	KNDY	FM	95.5
Parsons	KLKC	FM	93.5
	KLKC	AM	1540
Russell	KRSL	FM	95.9
Salina/Abilene	KDJM	FM	101.7

1041



THE GOFF FILE

Position: Director of Athletics

Alma Mater:
University of Kansas, 2002; Tulane University, 2007

Wife: Nancy
Children: Ellie, Carly and Graham

EXPERIENCE

2021-present

(Membership Services Coordinator - Williams Educational Fund)

Kansas (Director of Athletics)

TRAVIS GOFF

DIRECTOR OF ATHLETICS

Focused on enhancing culture through value-based leadership, while emphasizing student-athlete wellness and the commitment to providing an inclusive environment, Travis Goff is in his third year as Athletic Director for the University of Kansas. He was appointed to the position by Chancellor Douglas Girod on April 5, 2021.

A Kansas graduate with deep roots in his home state, Goff had a memorable first year leading the Jayhawks. KU sent several teams to NCAA postseason competition during the 2021-22 academic year, highlighted by men's basketball claiming its sixth National Championship with a 72-69 victory over North Carolina at the Caesars Superdome in New Orleans.

Other 2021-22 postseason highlights included:

- Volleyball advancing to its first Sweet Sixteen since 2015
- Women's Basketball returning to the NCAA Tournament for the first time since 2013 under the leadership of 2022 Big 12 Coach of the Year Brandon Schneider
- Men's Golf finishing fifth at NCAA Regionals to advance to the NCAA Championships for the second time under coach Jamie Bermel
- Tennis reaching the NCAA Tournament for the fifth time under coach Todd Chapman.
- Swim & Dive finishing second at the Big 12 Championships and qualifying Kate Steward for the NCAA Championships in three events
- Track and Field earning three All-America honors at the NCAA Indoor Championships and nine at the NCAA Outdoor Championships,

including five first-team honors between the two events

Since arriving in Lawrence, Goff has hired three new head coaches. His first hire was head football coach Lance Leipold, a six-time National Champion and the fastest coach in NCAA history to reach 100 career wins. Leipold led the Jayhawks to their first Big 12 Conference road win since 2008 in his first year as coach. Goff has since added seven-time conference coach of the year Lindsay Kuhle as the head coach of women's golf and Dan Fitzgerald, an elite recruiter, player developer and coach to lead the baseball program.

In addition to bringing in dynamic new coaches, Goff secured some of the top leaders in Kansas Athletics as well, signing both Schneider and Bermel to contract extensions that will keep them in Lawrence for years to come. He also extended Track and Field head coach Stanley Redwine, who served as the head coach of Team USA at the 2022 World Track Championships, and Rowing head coach Carrie Cook-Callen.

Success has not been limited to competition as Kansas student-athletes recorded a combined grade point average of 3.20 or higher in both semesters of the 2021-22 academic year. Three teams set program records for GPA during the year and each KU athletic program had a cumulative team GPA of 3.00 or higher during the 2022 spring semester.

Under the leadership of Goff, Kansas Athletics took a thorough and comprehensive examination of the changing landscape in college athletics

5

2023 KANSAS FOOTBALL ROCK CHALK JAYHAWK

regarding Name, Image and Likeness. As a result, Kansas announced a partnership with Altius Sports Partners in June 2022 and launched its official NIL Marketplace through Opendorse in August 2022. The Altius partnership is designed to maintain KU Athletics' position on the cutting edge of the NIL with educational resources for coaches and staff while the Opendorse marketplace – one of the first of its kind in college sports – will maximize NIL support for student-athletes and promises to mobilize the KU fan base and local organizations to best support its student-athletes. Goff and the Jayhawks also created two full-time positions solely dedicated to NIL, adding a Director of NIL Strategy and a Director of NIL, Athlete Brand Development and Partnerships.

Goff, who was named a Next Up honoree by CollegeAD in 2018 and one of Sports Business Journal's "Power Players in College Sports" in 2019, came to Kansas as a seasoned college athletics administrator and program builder.

Goff returned to Kansas from Northwestern, where he served as Deputy Athletic Director/Assistant Vice President from 2012-21. Some of the Northwestern's notable accomplishments during his time as an administrative leader there include:

More than \$400 million in new and renovated facilities Total fundraising of \$460 million to Athletics Transformation of sports programs through budget growth and a commitment to passionate, committed

and high-character leaders as coaches Bolstering on-campus partnerships and exceptional engagement with alumni and fans

Setting new milestones for success in the classroom, in the community and in competition

A Dodge City native who grew up in a family of Jayhawks, Goff got his start in college athletics at KU

in the Williams Educational Fund as an undergraduate. Following his ascension to a fulltime role in the department, Goff was hired at Tulane, where he also received his Masters of Business Administration.

During his time in New Orleans, he was part of the team that rebuilt the athletics program following the devastating impact of Hurricane Katrina. His more than eight-year tenure was highlighted by his role as Associate Athletic Director for External Affairs where he was responsible for leading the \$70 million athletics fundraising campaign to raise funds to develop an on-campus football stadium. He also held oversight of marketing, ticket sales and operations, sponsorships and communications, and served on the department's executive staff.

Following his successful stay at Tulane, Goff accepted the position of Deputy Athletic Director for Development at Northwestern. In 2016, he added Assistant Vice President to his title.

As part of his role at Northwestern, Goff has been responsible for unprecedented fundraising success as he led all Athletics & Recreation's development efforts. During his time in Evanston, \$460 million was raised to support the department. Throughout his tenure, annual fundraising efforts increased from an average of \$6-8 million per year to an average of more than \$60 million annually. The department set a university record, raising \$97 million in one year alone.

On top of the fundraising efforts he led for the Wildcats, Goff served as the sports administrator for the football, volleyball and baseball programs. He also served on the leadership team for the university's Alumni Relations and Development staff as an Assistant Vice President. That dual role required

consistent engagement across the institution, and led to unmatched collaboration and efficiency with campus partners.

Goff's leadership in record-setting fundraising created a dramatic transformation of Wildcats facilities during his tenure. In 2018, Northwestern unveiled a \$270 million project alongside Lake Michigan, including the 100,000 square-foot Ryan Fieldhouse. an indoor practice space that has supported the preparation of all 19 Wildcats varsity programs and hosted competition for lacrosse and soccer, and Walter Athletics Center, the new hub of the student-athlete experience including state-of-the-art developmental amenities for academic, sports medicine, athletic training, nutrition, professional development and sports performance support.

He also led the fundraising effort for the \$110 million renovation of Welsh-Ryan Arena, the competitive home of Wildcats men's and women's basketball, volleyball and wrestling. Alongside the arena, Northwestern opened the \$25 million Trienens Performance Center, a new dedicated basketball and volleyball practice facility, and indoor training center for baseball and softball.

Goff received his Kansas degrees in Journalism and Sociology, and also holds an MBA from Tulane. He is married to the former Nancy Kockott, a 2005 Tulane alumna (MBA 2008) and former tennis standout for the Green Wave. Together they have two daughters, Ellie and Carly, and a son, Graham.





THE GIROD FILE

Position:	University Chancellor
Alma Mater:	UC Davis, 1981
Wife:	Susan

Douglas A. Girod began as the 18th chancellor of the University of Kansas in July 2017. In this role, Chancellor Girod leads KU's mission to educate leaders, build healthy communities and make discoveries that change the world.

Chancellor Girod has established a bold vision for the University of Kansas to be a destination for top scholars from across the world, an engine of economic growth for Kansas, and one of the nation's leading research universities. In pursuing this vision, Chancellor Girod seeks to elevate the university's national stature and enhance KU's membership in the Association of American Universities.

Under Chancellor Girod's leadership, KU has established a new budget model, recruited the most academically talented freshman classes in history, helped KU procure additional funding from the Kansas Legislature, and established Kansas Team Health, a groundbreaking new partnership that provides the best medical care possible

DOUGLAS GIROD

for KU student-athletes. In October 2021, Chancellor Girod was named to the AAU board of directors.

Before becoming chancellor, Dr. Girod served as executive vice chancellor at KU Medical Center, where he oversaw the educational, research, patient care and community engagement missions of the schools of Medicine, Nursing and Health Professions.

A head-and-neck surgeon, Girod first joined the KU Medical Center faculty in 1994 and quickly rose through the academic ranks, becoming chair of the Otolaryngology department in 2002. In that role, he was instrumental to the University of Kansas Health System being named in the U.S. News & World Report "Best Hospitals" national rankings. He also served as interim executive dean of the KU School of Medicine and as senior associate dean for clinical affairs at the medical center.

Chancellor Girod earned his bachelor's degree in chemistry from the University of California at Davis and his medical degree from the University of California at San Francisco. He completed his residency and an NIH research fellowship at the University of Washington in Seattle. Prior to joining the University of Kansas Medical Center, Girod served as vice chairman and research director in the Department of Otolaryngology at the Naval Medical Center in Oakland.

He served in the United States Navy Reserve from 1982 until 1997, rising to the rank of

lieutenant commander and earning the Meritorious Service Medal. He was honorably discharged in 1997.

UNIVERSITY CHANCELLOR

Committed to caring for patients throughout the world, Girod has led or participated in a dozen international medical missions in places such as Uganda, Guatemala, Mali, the Philippines and Mexico.

Girod has also been active within the community, serving on the board of the Civic Council of Kansas City and on boards of the chambers of commerce in Lawrence and Greater Kansas City, as well as MRI Global. He also serves on the board of directors at the Big 12 Conference. He is on the steering committee for the regional civic community effort known as KC Rising to develop long term economic prosperity for the Kansas City region. He was recognized with a Regional Leadership Award from the Mid America Regional Council in 2016 for his work with KC Rising.

Girod has served as president of the American Head and Neck Society, and vice president of the Triological Society, in addition to other national leadership roles. Of his numerous awards and honors, he is perhaps most proud of his 2006 Student Voice Award for Teaching on a Surgical Rotation, bestowed by students at the University of Kansas School of Medicine.

In his free time, Chancellor Girod enjoys spending time with his wife, Susan, and their three children, riding his motorcycle, attending Kansas Athletics events, serving as the advisor to the KU Car Club, and flyfishing.

7

2023 KANSAS FOOTBALL ROCK CHALK JAYHAWK









GAMEDAY AT THE BOOTH

RECOGNIZED AS THE FIRST STADIUM BUILT ON A COLLEGE CAMPUS WEST OF THE MISSISSIPPI RIVER

David Booth Kansas Memorial Stadium is the seventh oldest collegiate stadium in the nation as Kansas prepares for its 103rd season of football. Located at the north base of Mt. Oread at 11th and Maine streets in Lawrence, it has a capacity of 47,000.





THROUGH THE YEARS 1920

In the first game in Kansas Memorial Stadium, KU defeated Kansas State, 21-7 in front of 5,160 fans on Oct. 3, 1921. When the stadium was completed, the east and west stands had a capacity of 22,000.

Phog Allen, in his only season as football head coach, rallies his team from a 20-0 halftime deficit to a 20-20 tie against Nebraska. The following Monday, students and faculty gather to celebrate the comeback and more than \$200,000 is pledged over a three-day period to build a concrete stadium.

On Nov. 11, just prior to the KU-Nebraska game, Kansas Memorial Stadium was formally dedicated.

1921









The completion of a two-year, \$26 million, renovation project which included extensive infrastructure repairs, new concourse with improved concession stands and restrooms, new home locker room, a new press box with 36 scholarship suites and expanded facilities for radio, television and print media and a new elevator. In addition, the 1999 season marked the debut of a new video board in the south endzone.

1927

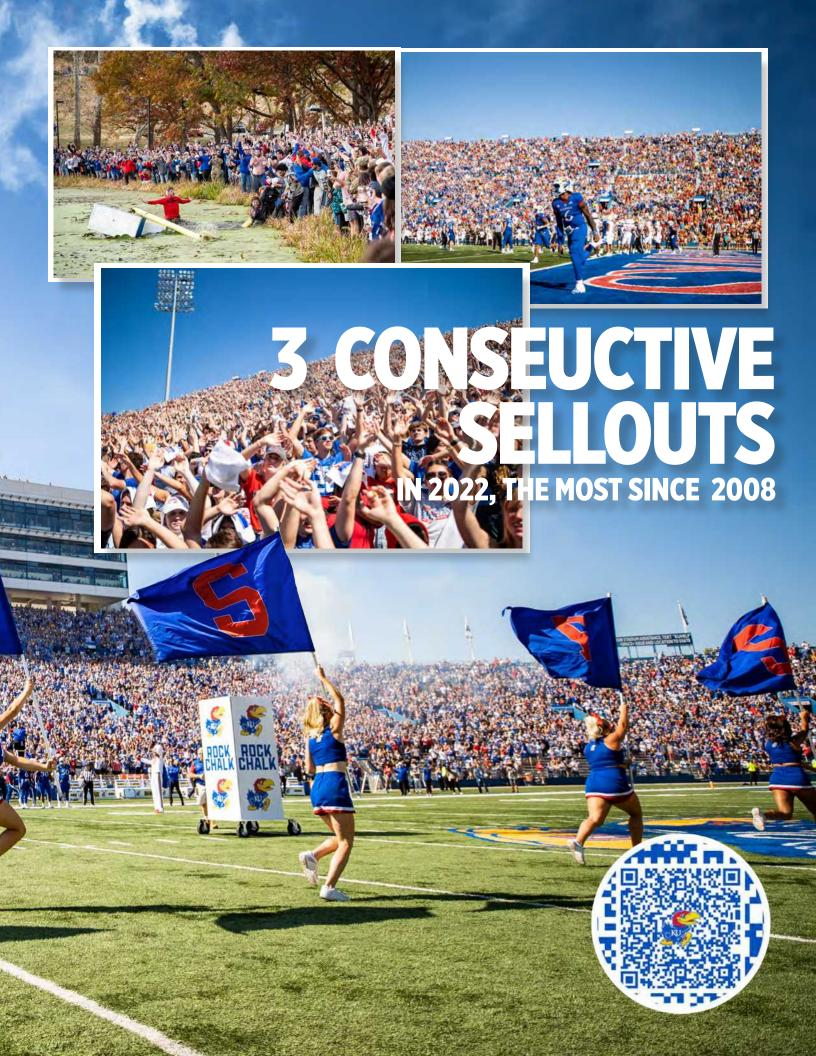
2021

Phog Allen's dream of a horseshoe-type stadium turns into reality as the north bowl is completed and the stadium capacity is increased to 35,000.

1999

Kansas football celebrated 100 years of David Booth Kansas Memorial Stadium throughout the 2021 season.









TURF PRACTICE FIELDS







MRKONIC FAMILY AUDITORIUM

INDOOR FOOTBALL PRACTICE FACILITY



ANDERSON FAMILY COMPLEX

NEWLY UPGRADED LOCKER ROOM AND WEIGHT ROOM
UNVEILED IN AUGUST OF 2023


LOCKER ROOM

- 8,000-square feet up from more than 6,000
- Equipped with 124 lockers, up from 110
 State-of-the-art lockers made by Longhorn lockers
- Lockers are equipped with extensive storage space for players, air flow equipment, pad storage, shoe storage and more.
- Added large-scale video board for presentations, team messaging, watching tv/games and hype videos Custom barber station
- New and improved audio system

WEIGHT ROOM

- Features state-of-the-art equipment that is customized for the pressure training needs of the team
- New artificial turf in the agility area
- Equipped with 24 platform weight racks, up from 12 in the previous weight room. Up to 15,000-square feet
- Features a major investment into sports science with more force plates and 1080Sprint, a portable resistance training and testing device for sprints and change of direction movements.





JAYHAWKS IN THE



STEVEN SIMS **WR | HOUSTON TEXANS**

DORANCE ARMSTRONG DE | DALLAS COWBOYS

133

KWAMIE LASSITER II

WR | CINCINNATI BENGALS

EARL BOSTICK JR. OT | DALLAS COWBOYS

LONNIE PHELPS JR. DE | CLEVELAND BROWNS



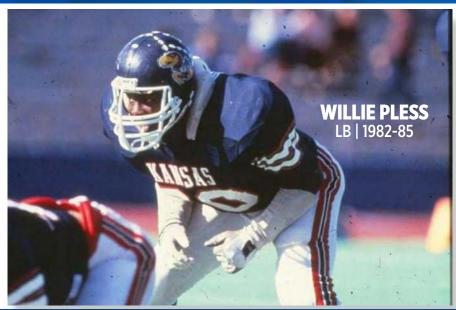
JAYHAWKS IN THE SUPER BOWL

PLAYER	TEAM	town.	GAMES
Hakeem Adeniji	Cincinnati	HOLE CONTRACTOR	LV
Jim Bailey	Indianapolis		V
Chris Banks	Denver		XXXIII [*]
Gilbert Brown	Green Bay		XXXI*, XXXI
Larry Brown	Pittsburgh		IX*, X*, XIII*, XIV
Isaac Byrd	Tennessee		XXXIV
Billy Campfield	Philadelphia		ΧV
Bert Coan	Kansas City		
Nolan Cromwell	Los Angeles		XIV
Don Davis	St. Louis		XXXV XXXVIII*, XXXIX
	New England		
Tom Dinkel	Cincinnati		XV
Paul Fairchild	New England		XX
Chris Harris Jr.	Denver		XLVIII, 50°
Justin Hartwig	Pittsburgh		XLIII'
Ron Jessie	Los Angeles		XIV
Bobby Johnson	New York Giants		XXI'
Steven Johnson	Denver		XLVII
Kyron Johnson	Philidelphia		
Rod Jones	St. Louis		XXXV
Steve Lawson	Minnesota		VIII, IX
Lindsey Mason	Oakland		XV [*]
Curtis McClinton	Kansas City		I, IV
Sean McDermott	New England		XXXVIII [*]
Robert Miller	Minnesota		XI
Mike Norseth	Cincinnati		XXII
Elvis Patterson	New York Giants		XXI ¹ XXVIII
	Dallas	Dallas	
John Riggins	Washington		XVII*, XVII
Dana Stubblefield	San Francisco	San Francisco	
Harry Sydney	San Francisco		XXIII*, XXIV ³
Aqib Talib	Denver		50°
	Los Angeles Rams	Los Angeles Rams	
David Verser	Cincinnati		
Alvin Walton	Washington		XXII*, XXVI
Ron Warner	Tampa Bay		XXXVII*
Bobby Whitten	Cincinnati		XV
Pooka Williams Jr.	Cincinnati		LV

HALL OF FAME JAYHAWKS

The Kansas Athletics Hall of Fame was established to formally recognize outstanding individuals and teams to preserve the heritage and tradition of the University's athletic program. The Hall of Fame is monitored by the Kansas Athletics Board.





KANSAS ATHLETICS HALL OF FAME

PLAYERS

James Bausch (FB, 1929-30) Anthony Collins (OL, 2005-07) Nolan Cromwell (QB, 1973-76) Bobby Douglass (QB, 1966-68) Ray Evans (RB, 1941-42, 46-47) John Hadl (RB/QB, 1959-61) Charles Hoag (RB, 1950-52) David Jaynes (QB, 1971-73) Tommy Johnson (QB, 1908-10) Bruce Kallmeyer (K, 1980-83) Curtis McClinton (RB, 1959-61) Mike McCormack (OT, 1948-50) George Mrkonic (OG/T, 1950-52) Dean Nesmith (T, 1933-35) John Outland (T, 1895) Harold Patterson (E, 1952-53) Willie Pless (LB. 1982-85) Gil Reich (QB, 1952) John Riggins (RB, 1968-70) Gale Sayers (RB, 1962-64) Otto Schnellbacher (E, 1942, 46-47) Oliver Spencer (OG/T, 1950-52) Aqib Talib (CB, 2005-07) John Zook (DE, 1966-68)

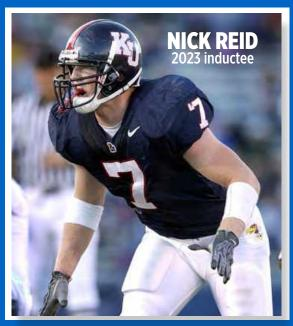
COACHES


Don Fambrough (1971-74, 79-82)
Mark Mangino (2002-09)
Glen Mason (1988-96)
Jack Mitchell (1958-66)
Bud Moore (1975-78)
Pepper Rodgers (1967-70)
George Sauer (1946-47)



KANSAS FOOTBALL RING OF HONOR


The names of those players honored in football at the University of Kansas are displayed at the top north bowl of David Booth Kansas Memorial Stadium as a tribute to their careers. In addition, the three players who have had their jerseys retired – Ray Evans (42), John Hadl (21) and Gale Sayers (48) – are also listed with their respective numbers. In 2023, Nick Reid and Tony Sands will join the Kansas Football Ring of Honor on Oct. 7 vs. UCF.






Gilbert Brown Larry Brown **Anthony Collins Nolan Cromwell Bobby Douglass** Ray Evans John Hadl Chris Harris Jr. **David Jaynes Bruce Kallmeyer Curtis McClinton** Mike McCormack George Mrkonic Willie Pless Gil Reich Nick Reid **Tony Sands** Gale Sayers Otto Schnellbacher **Oliver Spencer Darrell Stuckey** Aqib Talib **Todd Reesing John Riggins**


NATIONAL FOOTBALL LEAGUE HALL OF FAME



MIKE MCCORMACK Cleveland Browns Inducted in 1984



JOHN RIGGINS Washington Redskins Inducted in 1992




GALE SAYERS Chicago Bears Inducted in 1977

JAYHAWKS IN THE MEDIA

During the 2022 Kansas football season, all 12 games were broadcasted on the ESPN family of networks, FOX family of Networks or the Jayhawk IMG Television Network. Each season, all Big 12 Conference games will be televised on ABC, ESPN, FOX, FS1, FOX Sports Network regional, FOX College Sports or an institutional network. Each institution is allowed to televise one game on a school network.

Throughout the 2022 season, Kansas football was featured on ESPN College Gameday for the first time in program history, SportsCenter, FOX Big Noon Kickoff and more.



THEY'RE UP EARLY, THEY'RE READY TO

WAVE THE WHEAT

COLLEGE GAMEDAY

HAS ARRIVED AT KANSAS II



ACADEMIC SUPPORT

The Student-Athlete Support Services staff focuses all collective resources in support of the academic, personal and interpersonal development of each individual it serves. Jayhawk student-athletes have access to individual study rooms, 100+ tutors, a computer lab and offices for all Student-Athlete Support Services personnel.

- Tutoring is available to any studentathlete who needs academic assistance.
- Approximately 100 tutors work for Kansas Athletics, many of whom are instructors or teaching assistants at KU or retired educators. Some tutors are undergraduate students who have excelled in their respective subject areas.
- Kansas Athletics offers both individualized and small study group tutoring, based entirely upon the learning needs of each studentathlete.
- More than 1,500 tutoring sessions are scheduled each week.
- More than 300 student-athletes work with tutors each semester.







3.23

PROGRAM RECORD TEAM GPA
DURING THE 2023 SPRING
SEMESTER

30

JAYHAWKS ON THE ACADEMIC ALL-BIG 12 TEAMS IN 2022

3

ACADEMIC ALL-AMERICANS IN 2022, THE MOST IN PROGRAM HISTORY

8

ACADEMIC ALL-DISTRICT TEAM MEMBERS

1 of 65


AAU MEMBER UNIVERSITIES
ON THE LEADING EDGE OF
INNOVATION, SCHOLARSHIP, AND
SOLUTIONS THAT CONTRIBUTE TO
SCIENTIFIC PROGRESS, ECONOMIC
DEVELOPMENT, SECURITY, AND
WELL-BEING.



JAYHAWKS ASCEND

Continuously on the cutting edge in college athletics, Kansas Athletics has officially launched Jayhawks Ascend. At Kansas, we aim to empower and educate our student-athletes in all phases of NIL, brand development, and professional opportunities.







JAYHAWKS ASCEND WAS

1 of 8

FINALISTS FOR BEST INSTITUTIONAL NIL PROGRAM IN THE COUNTRY AT THE 2023 NIL AWARDS.

JALON DANIELS NAMED

NIL SCHOLAR ATHLETE OF THE YEAR

AT THE 2023 NIL AWARDS







1 opendorse[™]

Meritrust CREDIT UNION

ENGAGED NIL EDUCATION RESOURCES SUCH AS ALTIUS SPORTS PARTNERS, META, MERITRUST CREDIT UNION, OPENDORSE, ADIDAS AND MORE

ANNOUNCED FORMATION OF TWO FOR-CREDIT NIL COURSES AND CERTIFICATE IN NIL THROUGH KU'S SCHOOL OF SPORTS MANAGEMENT

JAYHAWK STUDENT ATHLETES HAVE WORKED WITH MAJOR BRANDS AND CHARITIES SUCH AS WENDY'S, ADIDAS, PEPSI, TOPPS, BOYS AND GIRLS CLUB, FAMILY PROMISE, AND MORE THROUGH NIL INITIATIVES.



504

HOURS DEDICATED TO COMMUNITY SERVICE DURING THE SUMMER OF 2023, A PROGRAM RECORD

EVERY THIRD

PLAYER ON THE KANSAS
FOOTBALL ROSTER PARTICIPATED
IN COMMUNITY SERVICE
INITIATIVES DURING THE SUMMER
OF 2022

CONSECUTIVE SUMMER THAT THE JAYHAWKS CONTRIBUTED MORE THAN 300 HOURS OF COMMUNITY SERVICE.







ATHLETICS FACILITIES



















1. ALLEN FIELDHOUSE

Allen Fieldhouse is labeled by many as one of the best places in America to watch a college basketball game; Hosts approximately 35 home basketball games (men and women combined) each year. Allen Fieldhouse is the largest basketball arena in the state of Kansas, the second largest in the Big 12 Conference and home to the 2021 NCAA Men's Basketball National Champions.

2. ANDERSON FAMILY FOOTBALL COMPLEX

The headquarters of Kansas football; Adjacent to David Booth Kansas Memorial Stadium, the two-level building includes offices, academic areas, a weight room, locker rooms, an audio-visual room, meeting rooms, a cardio room, a hydro-therapy room, a nutrition area and a display area; The stand-alone, 80,000 square-foot facility is the state-of-the-art centerpiece of a \$33 million project, which also includes two practice fields and additional parking.













3. ANDERSON STRENGTH CENTER

State-of-the-art weight room that helps KU compete with other universities for top student-athletes; \$8 million, 42,000-square-foot complex.

4. ANSCHUTZ PAVILLION

Indoor practice facility for many Jayhawk teams; 40,000-square-foot multi-purpose building.

5. ARROCHA BALLPARK AT ROCK CHALK PARK

Home of Kansas softball; 2015 was the first season at the current location, Arrocha Ballpark was originally located south of Allen Fieldhouse, but the name transferred to honor the \$2 million gift by Cheryl Womack in November 2002.

6. THE JAYHAWK CLUB

As the "home" to the University of Kansas men's and women's golf programs, The Jayhawk Club houses the teams' practice facility featuring all the essentials in a climate-controlled learning environment, as well as exclusive outdoor practice areas with a variety of grasses to the prepare the Jayhawks for any playing surface.

7. HOGLUND BALLPARK

Home of the Jayhawk baseball program; The entire field is covered in turf, with a different color and grade on the basepaths, at home plate and on the warning track.

8. HOREJSI FAMILY VOLLEYBALL ARENA

Home of Kansas volleyball since 1999; One of five volleyball-only facilities in the Big 12 Conference, the HFAC also houses a locker room and separate team room for pregame meetings and downtime between classes.

9. KU SOCCER COMPLEX AT ROCK CHALK PARK

Home of Kansas soccer; Opened in October 2014, this dedicated facility features a berm surrounding the playing surface and seats over 2,300 fans; Hosted the 2014 NCAA Tournament First Round

10. JAYHAWK TENNIS CENTER AT ROCK CHALK PARK

The \$9 million, indoor-outdoor, state-of-the-art facility opened the winter of 2016-17; It features six indoor and six outdoor courts, multiple locker rooms, meeting spaces, coaches' offices, a team lounge, a training room and a multi-purpose room in which to watch film; Stadium seating available, both indoor and outdoor, for great fan viewing of every court; The outdoor courts have lights for evening matches and every court has its own scoreboard. The Jayhawk Tennis Center have hosted the Big 12 Tennis Championships in 2019 and 2023.

11. DAVID BOOTH KANSAS MEMORIAL STADIUM

Recognized as the first stadium built on a college campus west of the Mississippi River, Memorial Stadium is the seventh-oldest collegiate stadium in the nation, as it opened in 1921; Located at the north base of Mt. Oread at 11th and Maine streets in Lawrence, it has a capacity of 47,233.

12. RIM ROCK FARM

Located northwest of Lawrence; Has been the home of the Jayhawks since the 1974 season; Hosted the 2020 Big 12 Conference and 2015 NCAA Midwest Regional Cross Country Championships.

13. ROBINSON NATATORIUM

Home of Kansas swimming and diving for more than 40 years; Current structure features a 25-meter, eight-lane competition pool, a 25yard, six-lane pool and a diving well.

14. ROWING BOATHOUSE

Home of Kansas rowing since 2009; Sits near the Kansas River in Lawrence's Burcham Park; 14,000-square-foot facility was dedicated on February 28, 2009.

15. KU TRACK COMPLEX AT ROCK CHALK PARK

Home of Kansas track & field; 87th annual Kansas Relays was the first meet to be held at the facility in April 2014; Recognized by the International Association of Athletics Federations (IAAF) as the fifth Class I Certified track on United States soil and one of only 105 in the entire world; Hosted the NCAA West Preliminary in 2016, the 2017 Big 12 Championship and the 2017 USATF Junior Olympics.



KANSAS TRADITIONS





1. THE NICKNAME: JAYHAWK

The University of Kansas is the home of the Jayhawk, a mythical bird with a fascinating history. Its origin is rooted in the historic struggles of Kansas settlers. The term "Jayhawk" was probably coined about 1848. Accounts of its use appeared from Illinois to Texas. The name combines two birds - the blue jay, a noisy, quarrelsome thing known to rob other nests, and the sparrow hawk, a stealthy hunter.

2. THE ALMA MATER

In 1891, professor George Barlow Penny searched for a school song for the Glee and Mandolin Club to sing on its tour through Kansas to Denver and back. No one responded with an original song in answer to his appeals. Just before departure, he thought of the Cornell song "Far Above Cayuga's Waters." Hastily changing a few words, he gave it to the glee club men to sing on the trip. He did not expect the song to be used after their return, but "Crimson and the Blue" still goes on. The music is not Cornell's but an old English folk tune, "Annie Lisle."

3. CAMPANILE HILL

Campanile Hill forms the picturesque backdrop for David Booth Kansas Memorial Stadium. On a sunny fall Saturday, the "Hill" is transformed into a congregating place for watching Jayhawk football, sunning and barbequing. Potter Lake, just to the southwest of David Booth Kansas Memorial Stadium and at the bottom of Campanile Hill, adds to the beauty of the Kansas campus.









4. THE KRING

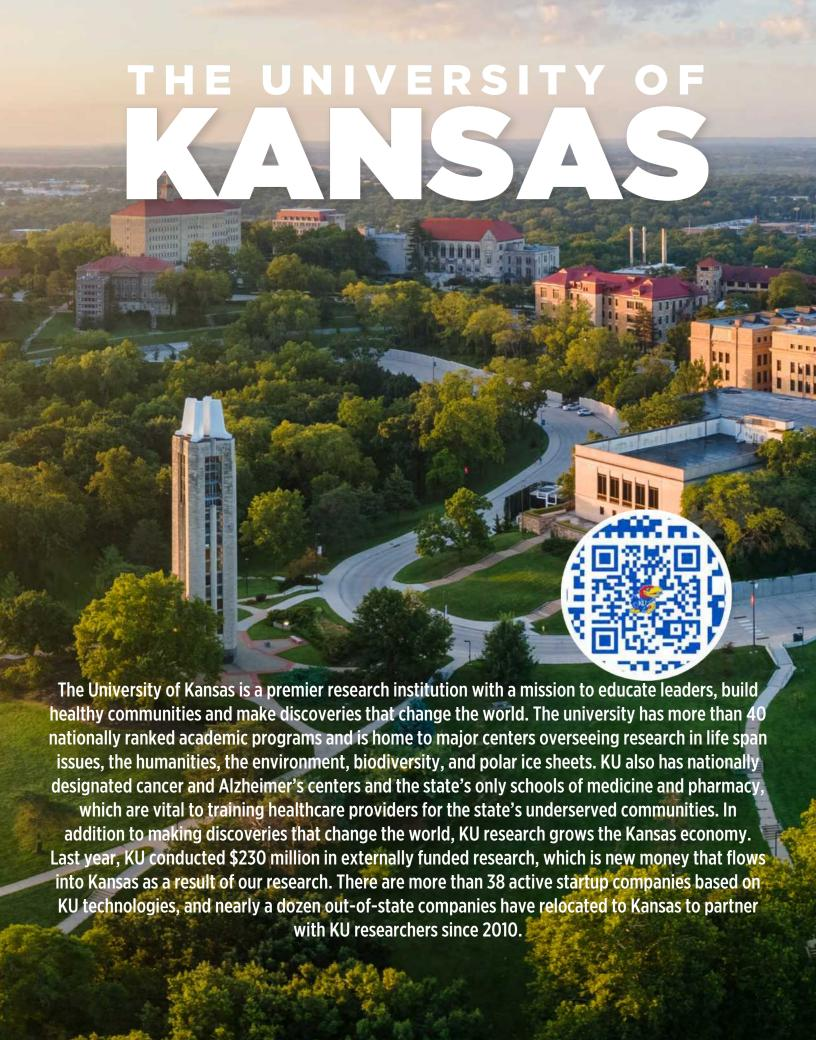
The K Ring symbolizes a uniquely shared experience between generations of varsity letterwinners at the University of Kansas. As a Jayhawk you are expected to uphold tradition and retain the characteristics of a champion while continuing to create your own legacy.

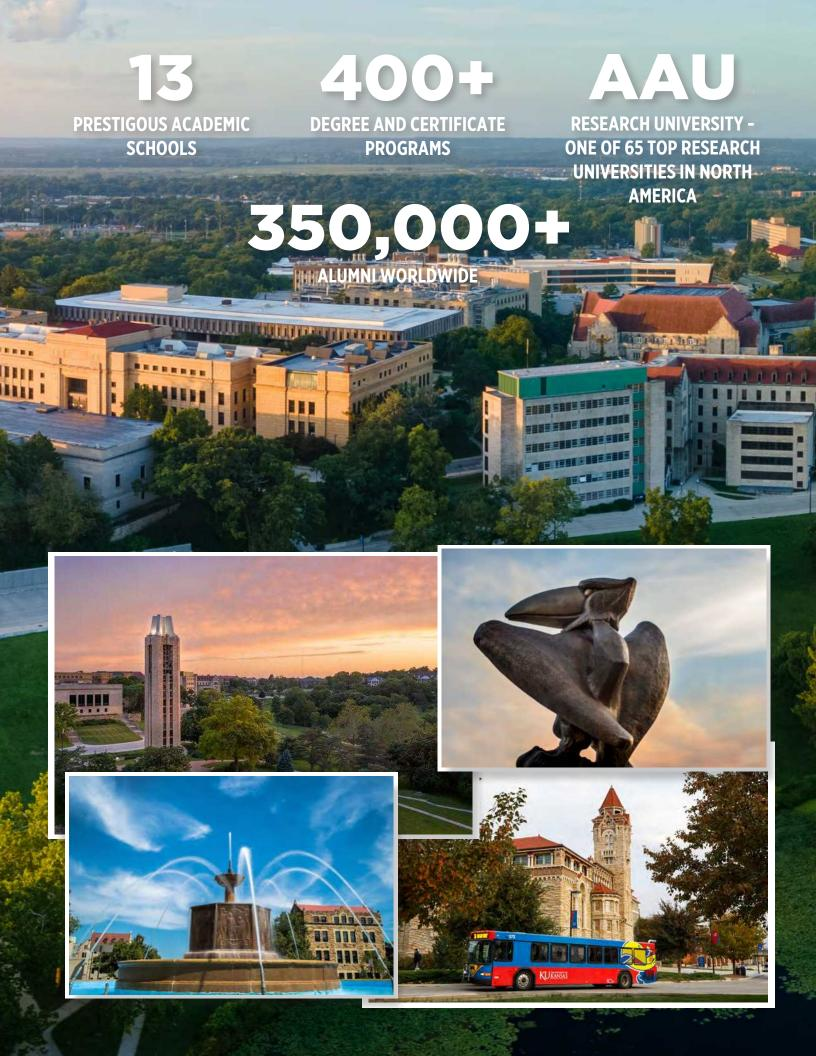
5. WAVING THE WHEAT

Since the early days of KU sports, it has been a ritual of Jayhawk fans to "wave the wheat" following every Kansas scoring drive in football. The tradition also extends to Allen Fieldhouse where fans "wave the wheat" when an opponent fouls out and at the conclusion of every Jayhawk victory. The ritual consists of fans waving their arms in the air, an activity which, when done by a large crowd, resembles a breezy Kansas wheat field.

6. THE ROCK CHALK CHANT

The Rock Chalk Chant has been the battle cry of KU fans for more than 80 years. This strange, traditional chant, which is among the most famous of all college cheers, was started by E.H.S. Bailey, a professor of chemistry. On May 21, 1886, Bailey submitted the cheer to his club.





LAWRENCE KANSAS



DOWNTOWN

Less than a mile from campus, downtown Lawrence provides a uniquely historic yet modern setting with world-class restaurants, dynamic arts and energetic nightlife.

MUSIC

Take a short walk on downtown's main thoroughfare, Massachusetts Street, and you'll be in the midst of what The New York Times called "the most vital music scene between Chicago and Denver."

SHOPPING

Iowa Street and 31st Street: Big box stores like Best Buy, Target, Walmart and others can all be found at this intersection in southwest Lawrence. Downtown: Trendy fashion, vintage bookstores and completely unique record stores.


DINING

Steaks, seafood, Mexican, Greek, Italian, Spanish, Chinese, sushi, gourmet burgers, fish & chips, Thai, barbecue, vegetarian — you name it – Lawrence has it!

OUTDOORS

The outdoor aguatic center downtown, Clinton State Park to the west and South Park on the east side provide a wide variety of opportunities for outdoor activities.

KANSAS CITY



CULTURE

Citing the Nelson Atkins, Kemper, and Nerman art museums as proof, Kansas City was selected by Travel & Leisure magazine as the fourthmost cultured city in America in April 2015.

TECHNOLOGY

Thanks to a \$15 million investment in infrastructure, Kansas City is set to become the largest "Smart City" in North America. The "Smart City" network is expected to use a public Wi-Fi system that would also be available to residents and visitors for free.

ARTS & ENTERTAINMENT

Opened in 2007, the \$276 million T-Mobile arena is located in Kansas City's Power & Light District, a nine block entertainment district with shopping, restaurants, a movie theatre and arts venues.

CUISINE

Famous for a dish called "Burnt Ends" many agree that Kansas City is home to the best barbeque in the world. KC original Joe's Kansas City was named the "manliest restaurant" in America by Men's Health magazine (November 2012).

SHOPPING

The Country Club Plaza is Kansas City's outdoor, upscale shopping district. Over 180 shops and dozens of restaurants ranging from five-star to laidback reside amidst the Spanish-inspired architecture.

SPORTS

The metro area is home to the 2022 Super Bowl Kansas City Chiefs, 2023 NFL Draft, Sporting KC, FC Kansas City and the 2015 World Series Champion Kansas City Royals.

TRANSPORTATION

In 2023, Kansas City unveiled the new single terminal at Kansas City International Airport (MCI). MCI represents a total transformation of Kansas City's passenger experience. Travelers arriving to and departing from the Heart of America will be met with upgraded technology, a long list of locally-inspired amenities and convenient gate access.

Allstate

save on auto insurance spend on Jayhawk merch

Safe driving and Drivewise® saves you 40%*

*INSURANCE FEATURE NOT AVAILABLE IN EVERY STATE. Countrywide average premium savings for customers with safe driving discounts and Drivewise vs. those without. Savings vary by state, based on driving behaviors & based on how you buy. Subject to terms, conditions & availability. In some states, through your participation in Drivewise, your driving data may be used for purposes of rating & your rate could increase with high-risk driving. Allstate Fire and Casualty Ins. Co. & affiliates. 3100 Sanders Rd, Northbrook, IL. © 2023 Allstate Insurance Co.

Marks are registered trademarks of their respective owners







No.	Name	Pos.	Ht.	Wt.	Yr.	Hometown (High School/Previous School
	Kenny Logan Jr.	S	6-0	205	Sr.	St. Augustine, Fla. (Menendez H
2	Lawrence Arnold	WR	6-3	200	Jr.	DeSoto, Texas (DeSoto H
2	Cobee Bryant	CB	6-0	175	Jr.	Evergreen, Ala. (Hillcrest H
3	Mello Dotson	CB	6-1	185	Jr.	Daytona Beach, Fla. (Mainland H
3	Tanaka Scott	WR	6-4	205	R-So.	Mobile, Ala. (Murphy H
1	Devin Neal	RB	5-11	210	Jr.	Lawrence, Kan. (Lawrence H
1	Marvin Grant	S	6-2	205	R-Jr.	Detroit, Mich. (Martin Luther King/Purdu
5	O.J. Burroughs	S	5-10	185	Jr.	Savannah, Ga. (IMG Academ
5	Doug Emilien	WR	6-1	190	R-So.	Fort Lauderdale, Fla. (American Heritage/Minnesot
<u> </u>	Taiwan Berryhill Jr.	LB	6-2	230	Jr.	New Orleans, La. (St. Augustine H
	Jalon Daniels	QB	6-0	215	Jr.	Lawndale, Calif. (Lawndale H
, 	Gage Keys	DL	6-5	280	R-So.	Hilliard, Ohio (Hilliard Davidson HS/Minnesot
, 	Trevor Wilson	WR	5-11	200	R-Jr.	Tallahassee, Fla. (Amos P. Godby H
}	Kwinton Lassiter	CB	5-11	190	Sr.	Chandler, Ariz. (Free State H
) 	Jason Bean	QB	6-3	195	R-Sr.	Mansfield, Texas (Lake Ridge HS/North Texa
)	Austin Booker	DL	6-6	245	R-So.	Greenwood, Ind. (Center Grove HS/MInnesot
0	Jayson Gilliom	LB	6-2	215	R-So.	Suwanee, Ga. (North Gwinnett H
1	Luke Grimm	WR	6-0 6-2	190	Jr.	Raymore, Mo. (Raymore-Peculiar H
2	Torry Locklin	RB		205	R-Jr.	Rockdale, Texas (Rockdale H
3 3	Dylan Brooks Keaton Kubecka	DE WR	6-4 6-2	232 198	R-So. Fr.	Roanoke, Ala. (Handley HS/Aubur Austin, Texas (Westlake H
3 4	Jalen Dye	S	6-0	195	R-So.	San Diego, Calif. (Cathedral Catholic HS/Palomar Colleg
4	Mikey Pauley	QB	6-3	195	R-Fr.	Overland Park, Kan. (Blue Valley NW HS/Nebrask
1 5	Cole Ballard	QB	6-2	210	Fr.	Westfield, Ind. (Westfield H
5 5	Craig Young	LB	6-3	225	R-Sr.	Fort Wayne, Ind. (Wayne HS/Ohio Stat
5 6	Logan Brantley	LB	6-2	211	Fr.	Denver, Colo. (Cherry Creek H
6	Ben Easters	QB	6-3	215	R-So.	Brownsburg, Ind. (Brownsburg H
7	Jaden Hamm	TE	6-6	245	Fr.	Eudora, Kan. (Eudora H
7	Akili Hubbard	S	6-2	205	Jr.	Bellflower, Calif. (Bellflower HS/Golden West College
8	Kalon Gervin	СВ	5-11	195	R-Sr.	Detroit, Mich. (Cass Technical HS/Michigan Stat
. 8	Jack Jackson	QB	6-3	190	R-So.	Dallas, Texas (Highland Park H
9	TJ Crews	QB	6-0	190	Fr.	Lenexa, Kan. (Chris Prep Academ
9	Tristian Fletcher	LB	6-0	225	R-So.	Cypress, Texas (Cy Ridge HS/Trinity Valley C
0	Donovan Gaines	LB	5-10	220	R-So.	Moore, Okla. (Southmoore H
0	Daniel Hishaw Jr.	RB	5-10	220	R-So.	Moore, Okla. (Moore H
2	Brian Dilworth	СВ	5-11	180	R-Fr.	Hollywood, Fla. (Chaminade-Madonna Pre
3	Mason Ellis	S	6-2	205	R-Fr.	Mulvane, Kan. (Mulvane H
4	Damarius McGhee	СВ	6-0	170	R-So.	Pensacola, Fla. (Pensacola Catholic HS/LS
4	Reis Vernon	Р	6-2	195	Jr.	Bixby, Okla. (Bixby H
5	Dylan McDuffie	RB	6-0	220	R-Sr.	Buffalo, N.Y. (Sweet Home HS/Buffalo/Georgia Tec
5	Kaleb Purdy	S	5-11	185	R-Fr.	St. Peters, Mo. (DeSmet Jesuit H
6	Krishawn Brown	LB	6-1	220	R-So.	Tulsa, Okla. (Booker T. Washington H
6	Johnny Thompson, Jr.	RB	5-11	186	Fr.	Canoga Park, Calif. (Oaks Christian Schoo
7	Taylor Davis	S	6-0	180	Fr.	Missouri City, Texas (Ridge Point H
8	JB Brown	LB	6-2	230	Jr.	Hughes, Ark. (Har-Ber HS/Bowling Gree
8	Sevion Morrison	RB	6-0	210	Jr.	Tulsa, Okla. (Edison HS/Nebrask
9	Jameel Croft	CB	6-0	177	<u>.Fr.</u>	Detroit, Mich. (Martin Luther King H
9	Reece Thomas	WR	5-10	178	R-So.	Lansing, Kan. (Lansing H
0	Rich Miller	LB	6-1	230	Sr.	Detroit, Mich. (Martin Luther King HS/Buffal
0	Carson Morgan	RB	6-0	200	Fr.	Bentonville, Ark. (Bentonville H
1	Landon Nelson	S	5-11	190	R-So.	Maui, Hawaii (Valley H
2	Dylan Downing	LB	6-1	235	R-Jr.	Kansas City, Kan. (Bishop Miege H
4	Owen Piepergerdes		6-6	260	R-So.	Kansas City, Mo. (Rockhurst H
4	Alex Raich	LB	6-3	215	Jr.	Chur, Switzerland (Quader Schulhaus/Golden West College
5	Billy Conaway	WR	6-2	220	R-Jr.	Kansas City, Kan. (Shawnee Mission North/Butler C
5	Tony Terry	DE	6-5	250	Fr.	Jackson, Mo. (Jackson H
6	Patrick Joyner Jr.	DE WR	6-3 6-0	250 191	R-Sr. Er	Miami, Fla. (South Dade HS/Utah Stat Shawnee Mission, Kan. (Bishop Miege H
6	Isaiah Coppage		6-0 5-11	191 220	Fr.	
7 7	Grayden Addison Hayden Hatcher	P DE	5-11 6-3	220 240	R-So. R-Sr.	Noblesville, Ind. (Noblesville H Council Bluffs, Iowa (Lewis Central H
				24U 17E		
8 a	Jack Schneider	CB	6-3	175	Fr.	Overland Park, Kan. (Blue Valley West H Lawrence, Kan. (Lawrence H
9 10	Cole Mondi Tabor Allen	LB K	5-10 6-1	220 190	R-So.	
10	Devin Phillips	n DL	6-2	325	Jr. R-Sr.	Mansfield, Texas (Mansfield Lakeridge H Monroe, La. (Neville HS/Colorado Stat
10 11	Hunter Luke		5-10			Westlake, Texas (Westlake H
!! !1	Ezra Vedral	WR LB		165 204	Fr. Fr.	
r I	Andrew Russell	S	6-2 6-2	204	R-Sr.	Omaha, Neb. (Creighton Prep H Victor, N.Y. (Victor HS/Michiga

ALPHABETICAL I	ROSTER	
Grayden Addison	P K	37
Tabor Allen		40
Lawrence Arnold	WR	2
Cole Ballard	QB	15
Lance Bassett	DL	98
Kobe Baynes	OL	70
Jason Bean	QB	9
Taiwan Berryhill Austin Booker	LB DL	6 9
Logan Brantley	LB	16
Jaydon Brittingham	DE	59
Dylan Brooks	DE	13
JB Brown Krishawn Brown	LB LB	28 26
Logan Brown	OL .	52
Cobee Bryant	СВ	2
Surahz Buncom	WR	86
OJ Burroughs	S	5
Bryce Cabeldue	OL	77
Kenean Caldwell	DL	97
Marcus Calvin	DL	56
Jared Casey	TE OL	47 75
Calvin Clements Isaiah Coppage	WR	75 36
Billy Conaway	RB	35
Quinton Conley	WR	81
TJ Crews IV	QB	19
Jameel Croft	QB	29
Jalon Daniels	QB	6
Jacoby Davis	CB	47
Taylor Davis	S	27
Brian Dilworth Mello Dotson	CB CB	22
Dylan Downing	LB	3 32
Emory Duggar	LS	51
Tommy Dunn Jr.	DL	92
Jalen Dye	S	14
Ben Easters	QB	16
Jake Eisenhauer	OL	63
Mason Ellis	S	23
Doug Emilien	WR	5
Mason Fairchild	TE	89
Kael Farkes	OL	58
Tristian Fletcher	LB	19
Michael Ford Jr.	OL	54
Donovan Gaines	LB	20
Kalon Gervin	CB	18
Jayson Gilliom	S	10
Nolan Gorczca Marvin Grant	OL S	59 4
Damon Greaves	S P	95
Luke Grimm	WR	11
H		
Jaden Hamm	TE	17
Hayden Hatcher Blake Herold	DE DL	37 94
Daniel Hishaw Jr.	RB	94 20
Luke Hosford	LS	60
Akili Hubbard	S	17
Will Huggins	TE	87
Jack Jackson	QB	18
Patrick Joyner Jr.	DE	36

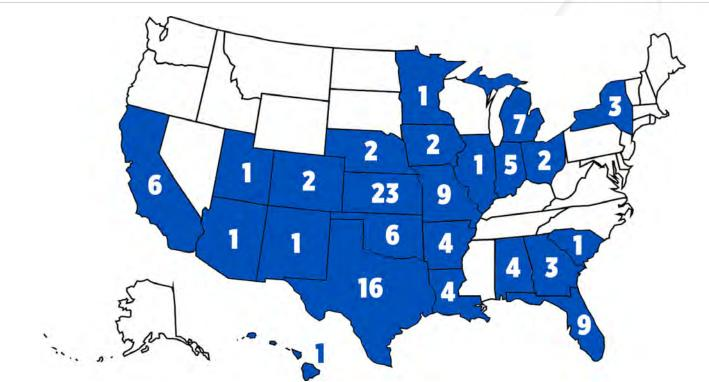
No.	Name	Pos.	Ht.	Wt.	Yr.	Hometown (High School/Previous School)
44	Cornell Wheeler	LB	6-0	225	Jr.	West Bloomfield, Mich. (West Bloomfield HS/Michigan)
45	Trevor Kardell	TE	6-5	255	Jr.	Lee's Summit, Mo. (Lee's Summit West HS)
45	Dean Miller	DE	6-5	220	R-So.	Los Angeles, Calif. (Cathedral HS/College of the Canyons)
46	Dillon Mong	TE	6-7	201	Fr.	Shawnee Mission, Kan. (Shawnee Mission East HS)
16	Davion Westmoreland	DE	6-3	250	R-So.	Griffin, Ga. (Griffin HS/Hutchinson CC)
17	Jared Casey	TE	6-0	255	Jr.	Plainville, Kan. (Plainville HS)
17	Jacoby Davis	СВ	5-10	165	Fr.	Houston, Texas (North Shore Senior HS)
9	Mack Moeller	TE	6-3	220	R-So.	Mission, Kan. (Bishop Miege HS)
0	Mike Novitsky	OL	6-5	305	R-Sr.	Victor, NY. (Victor HS/Buffalo)
1	Emory Duggar	LS	6-2	225	R-So.	Baton Rouge, La. (Catholic HS)
2	Logan Brown	OL	6-6	320	R-Jr.	Grand Rapids, Mich. (East Kentwood HS/Wisconsin)
2	D.J. Withers	DL	6-4	300	R-So.	Little Rock, Ark. (Joe T. Robinson HS)
3	Caleb Taylor	DL	6-4	300	Jr.	St. Louis, Mo. (Staley HS)
4	Michael Ford Jr.	OL	6-3	305	Jr.	Homewood, III. (Homewood-Flossmoor HS)
5	Ar'maj Reed-Adams		6-5	330	R-So.	DeSoto, Texas (DeSoto HS)
6	Marcus Calvin	DL	6-2	308	Fr.	St. Petersburg, Fla. (Gibbs HS)
	Hank Kelly	OL	6-4	305	R-So.	Fayetteville, Ark. (Fayetteville HS)
7						
8	Kael Farkes	OL	6-3	290	R-Fr.	Lenexa, Kan. (Shawnee Mission Northwest HS)
9	Jaydon Brittingham		6-3	235	Fr.	Lawrence, Kan. (Lawrence HS)
9	Nolan Gorczyca	OL	6-6	310	R-So.	Omaha, Neb. (Roncalli Catholic HS/Buffalo)
0	Luke Hosford	LS	6-2'	225	R-Jr.	Cuyahoga Falls, Ohio (Woodridge HS)
3	Jake Eisenhauer	OL	6-1	305	R-So.	Salina, Kan. (Salina Central HS)
57	Dominick Puni	OL	6-5	320		St. Charles, Mo. (Francis Howell Central HS/Central Missouri)
9	Joe Krause	OL	6-3	305	R-So.	Prairie Village, Kan. (Shawnee Mission East HS)
0	Kobe Baynes	OL	6-4	320	R-So.	Jacksonville, Fla. (Sandalwood HS/Louisville)
1	James Livingston	OL	6-7	305	R-Fr.	Dexter, Mich. (Dexter HS)
1	Grady Seyfert	DL	6-1	263	Fr.	Beloit, Kan. (Beloit HS)
2	Danny Robinson	OL	6-5	305	R-So.	Overland Park, Kan. (Blue Valley Northwest HS)
3	Dre Doiron	OL	6-4	305	R-So.	London, Ontario (Catholic Central/Buffalo)
4	De'Kedrick Sterns	OL	6-4	315	R-So.	Austin, Texas (Del Valle HS)
'5	Calvin Clements	OL	6-7	310	Fr.	Lawrence, Kan. (Lawrence Free State HS)
6	Spencer Lovell	OL	6-6	330	R-Jr.	Fort Collins, Colo. (Rocky Mountain HS/Arizona State/Cal)
7	Bryce Cabeldue	OL	6-6	300	Jr.	Clovis, N.M. (Clovis HS)
31	Quinton Conley	WR	6-6	220	R-Fr.	Kansas City, Mo. (Pembroke HS)
32	Israel Moses	WR	6-2	187	Fr.	Minneapolis, Minn. (De La Salle HS)
33	Quentin Skinner	WR	6-5	195	Jr.	Claremore, Okla. (Claremore HS)
34	Kevin Terry	WR	6-1	195	Sr.	Little Elm, Texas (Little Elm HS)
35	Jared Sample	WR	5-10	175	Fr.	Cypress, Texas (Cypress Ranch HS)
36	Surahz Buncom	WR	6-4	175	Fr.	Chula Vista, Calif. (Mater Dei Catholic)
37	Will Huggins	TE	6-7	245	R-So.	Lenexa, Kan. (Shawnee Mission South HS)
38	Tevita Noa	TE	6-4	245	R-Sr.	Salt Lake City, Utah (Highland HS/Snow College)
39	Mason Fairchild	TE	6-5	260	Sr.	Andale, Kan. (Andale HS)
90	Jereme Robinson	DL	6-3	260	Jr.	Montgomery, Ala. (Carver HS)
	Seth Keller				R-Sr.	Colleyville, Texas (Covenant Christian HS/Texas State)
91	Tommy Dunn Jr.	K DL	5-8 6-3	165		Garland, Texas (Naaman Forest HS)
)2				310	R-So.	Leawood, Kan. (Blue Valley HS/Nebraska)
93	Charlie Weinrich	K	5-11	205	R-Fr.	
94	Blake Herold	DL	6-3	255	Fr.	Shenandoah, Iowa (Shenandoah HS)
95	Damon Greaves	<u>P</u>	6-1	170	Fr.	Busselton, Australia
96	Cole Petrus	DE	6-4	235	R-So.	St. Louis, Mo. (Vianney HS)
97	Kenean Caldwell	DL	6-3	325	R-So.	Oak Grove, La. (Oak Grove HS)
98 99	Lance Bassett	DL	6-2	265	Fr.	Lawrence, Kan. (Lawrence HS)
	Ronald McGee	DL	6-3	285	R-Sr.	Sumter, S.C. (Sumter HS/Buffalo)

PRONUNCIATION GUIDE

Tanaka Scott	Tuh-nah-kuh
Doug Emilien	Ee-million
Taiwan Berryhill	Tie-wan
Jayson Gilliom	Gill-ee-um
Keaton Kubecka	
Akili Hubbard	Uh-key-lee
Kalon Gervin	Kay-len
Daniel Hishaw Jr.	High-shaw
Sevion Morrison	Say-vee-on
Owen Piepergerdes	Pe-pur-ger-des
Ezra Vedral	Vuh-drall
Trevor Kardell	Car-dell
Davion Westmoreland	Day-vee-on
Mike Novitsky	No-vit-ski

Emory Duggar	Dug-er
Ar'maj Reed-Adams	Ar-mah-jay
Kael Farkes	Far-kiss
Nolan Gorczyca	Gor-sik-uh
Dominick Puni	Poo-knee
Dre Doiron	Door-ee-in
Spencer Lovell	Love-ul
Surahz Buncom	Sir-ahz Bun-com
Tevita Ahoafi-Noa	Tuh-vee-tah Ah-ho-ah-fee Noah

14		
K Trevor Kardell	TE	45
Seth Keller	 K	43. 91
Hank Kelly	OL	57
Gage Keys	DL	7
Joe Krause	OL	69
Keaton Kubecka	WR	13
L		_
Kwinton Lassiter	CB	8
James Livingston	OL RB	71 12
Torry Locklin Kenny Logan Jr.	S	<u>IZ</u> 1
Spencer Lovell	OL	
Hunter Luke	WR	41
M		
Dylan McDuffie	RB	25
Ronald McGee	DL	99
Damarius McGhee	CB	24
Dean Miller	DE	45
Rich Miller Mack Moeller	LB TE	30 49
Cole Mondi	LB	39
Dillon Mong	TE	46
Carson Morgan	RB	30
Sevion Morrison	RB	28
Israel Moses	WR	82
N		
Devin Neal	RB	4
Landon Nelson	<u>S</u>	31
Tevita Noa	TE	88
Mike Novitsky	С	50
Mikey Pauley	QB	14
Cole Petrus	DE	96
Devin Phillips	DL	
Devin Phillips Owen Piepergerdes		40 34
Devin Phillips Owen Piepergerdes Dominick Puni	DL K OL	40 34 67
Devin Phillips Owen Piepergerdes Dominick Puni Kaleb Purdy	DL K	40 34
Devin Phillips Owen Piepergerdes Dominick Puni Kaleb Purdy	DL K OL S	40 34 67 25
Devin Phillips Owen Piepergerdes Dominick Puni Kaleb Purdy R Alex Raich	DL K OL S	40 34 67 25
Devin Phillips Owen Piepergerdes Dominick Puni Kaleb Purdy R Alex Raich Armaj Reed-Adams	DL K OL S LB OL	40 34 67 25 34 55
Devin Phillips Owen Piepergerdes Dominick Puni Kaleb Purdy R Alex Raich Armaj Reed-Adams Danny Robinson	DL K OL S LB OL OL	40 34 67 25 34 55 72
Devin Phillips Owen Piepergerdes Dominick Puni Kaleb Purdy R Alex Raich Armaj Reed-Adams Danny Robinson Jereme Robinson	DL K OL S LB OL OL DL	40 34 67 25 34 55 72 90
Devin Phillips Owen Piepergerdes Dominick Puni Kaleb Purdy R Alex Raich Armaj Reed-Adams Danny Robinson	DL K OL S LB OL OL	40 34 67 25 34 55 72
Devin Phillips Owen Piepergerdes Dominick Puni Kaleb Purdy R Alex Raich Armaj Reed-Adams Danny Robinson Jereme Robinson Andrew Russell	DL K OL S LB OL OL DL	40 34 67 25 34 55 72 90 43
Devin Phillips Owen Piepergerdes Dominick Puni Kaleb Purdy R Alex Raich Armaj Reed-Adams Danny Robinson Jereme Robinson Andrew Russell S Jared Sample Jack Schneider	DL K OL S LB OL OL DL S WR CB	40 34 67 25 34 55 72 90 43 85 38
Devin Phillips Owen Piepergerdes Dominick Puni Kaleb Purdy R Alex Raich Armaj Reed-Adams Danny Robinson Jereme Robinson Andrew Russell S Jared Sample Jack Schneider Tanaka Scott	DL K OL S LB OL OL DL S WR CB	40 34 67 25 34 55 72 90 43 85 38
Devin Phillips Owen Piepergerdes Dominick Puni Kaleb Purdy R Alex Raich Armaj Reed-Adams Danny Robinson Jereme Robinson Andrew Russell S Jared Sample Jack Schneider Tanaka Scott Grady Seyfert	DL K OL S LB OL OL DL S WR CB WR DL	40 34 67 25 34 55 72 90 43 85 38 3 71
Devin Phillips Owen Piepergerdes Dominick Puni Kaleb Purdy R Alex Raich Armaj Reed-Adams Danny Robinson Jereme Robinson Andrew Russell S Jared Sample Jack Schneider Tanaka Scott Grady Seyfert Quentin Skinner	DL K OL S LB OL OL DL S WR CB WR DL WR	40 34 67 25 34 55 72 90 43 85 38 3 71
Devin Phillips Owen Piepergerdes Dominick Puni Kaleb Purdy R Alex Raich Armaj Reed-Adams Danny Robinson Jereme Robinson Andrew Russell S Jared Sample Jack Schneider Tanaka Scott Grady Seyfert Quentin Skinner De'Kedrick Sterns	DL K OL S LB OL OL DL S WR CB WR DL	40 34 67 25 34 55 72 90 43 85 38 3 71
Devin Phillips Owen Piepergerdes Dominick Puni Kaleb Purdy R Alex Raich Armaj Reed-Adams Danny Robinson Jereme Robinson Andrew Russell S Jared Sample Jack Schneider Tanaka Scott Grady Seyfert Quentin Skinner De'Kedrick Sterns T	DL K OL S LB OL OL DL S WR CB WR DL WR OL	40 34 67 25 34 555 72 90 43 85 38 3 71 0 74
Devin Phillips Owen Piepergerdes Dominick Puni Kaleb Purdy R Alex Raich Armaj Reed-Adams Danny Robinson Jereme Robinson Andrew Russell S Jared Sample Jack Schneider Tanaka Scott Grady Seyfert Quentin Skinner De'Kedrick Sterns T Caleb Taylor	DL K OL S LB OL OL DL S WR CB WR DL WR OL DL DL	40 34 67 25 34 555 72 90 43 85 38 3 71 0 74
Devin Phillips Owen Piepergerdes Dominick Puni Kaleb Purdy R Alex Raich Armaj Reed-Adams Danny Robinson Jereme Robinson Andrew Russell S Jared Sample Jack Schneider Tanaka Scott Grady Seyfert Quentin Skinner De'Kedrick Sterns T	DL K OL S LB OL OL DL S WR CB WR DL WR OL	40 34 67 25 34 555 72 90 43 85 38 37 0 74 53 84
Devin Phillips Owen Piepergerdes Dominick Puni Kaleb Purdy R Alex Raich Armaj Reed-Adams Danny Robinson Jereme Robinson Andrew Russell S Jared Sample Jack Schneider Tanaka Scott Grady Seyfert Quentin Skinner De'Kedrick Sterns T Caleb Taylor Kevin Terry Tony Terry Reece Thomas	DL K OL S LB OL OL DL S WR CB WR DL WR OL DL WR OL DL WR DL WR DE WR	40 34 67 25 34 55 72 90 43 85 38 37 71 0 74 53 84 35 29
Devin Phillips Owen Piepergerdes Dominick Puni Kaleb Purdy R Alex Raich Armaj Reed-Adams Danny Robinson Jereme Robinson Andrew Russell S Jared Sample Jack Schneider Tanaka Scott Grady Seyfert Quentin Skinner De'Kedrick Sterns T Caleb Taylor Kevin Terry Tony Terry Reece Thomas Johnny Thompson Jr.	DL K OL S LB OL OL DL S WR CB WR DL WR OL DL WR OL DL WR DL WR DL	40 34 67 25 34 55 72 90 43 85 38 37 71 0 74 53 84 35
Devin Phillips Owen Piepergerdes Dominick Puni Kaleb Purdy R Alex Raich Armaj Reed-Adams Danny Robinson Jereme Robinson Andrew Russell S Jared Sample Jack Schneider Tanaka Scott Grady Seyfert Quentin Skinner De'Kedrick Sterns T Caleb Taylor Kevin Terry Tony Terry Reece Thomas Johnny Thompson Jr. V	DL K OL S LB OL OL DL S WR CB WR DL WR OL DL WR OL DL WR DE WR RB	40 34 67 25 34 55 72 90 43 85 38 37 0 74 53 84 35 29 26
Devin Phillips Owen Piepergerdes Dominick Puni Kaleb Purdy R Alex Raich Armaj Reed-Adams Danny Robinson Jereme Robinson Andrew Russell S Jared Sample Jack Schneider Tanaka Scott Grady Seyfert Quentin Skinner De'Kedrick Sterns T Caleb Taylor Kevin Terry Tony Terry Reece Thomas Johnny Thompson Jr. V Ezra Vedral	DL K OL S LB OL OL DL S WR CB WR OL DL WR DL WR DL WR DE WR RB	40 34 67 25 34 55 72 90 43 85 38 3 71 0 74 53 84 35 29 26
Devin Phillips Owen Piepergerdes Dominick Puni Kaleb Purdy R Alex Raich Armaj Reed-Adams Danny Robinson Jereme Robinson Andrew Russell S Jared Sample Jack Schneider Tanaka Scott Grady Seyfert Quentin Skinner De'Kedrick Sterns T Caleb Taylor Kevin Terry Tony Terry Reece Thomas Johnny Thompson Jr. V Ezra Vedral Reis Vernon	DL K OL S LB OL OL DL S WR CB WR DL WR OL DL WR OL DL WR DE WR RB	40 34 67 25 34 55 72 90 43 85 38 37 0 74 53 84 35 29 26
Devin Phillips Owen Piepergerdes Dominick Puni Kaleb Purdy R Alex Raich Armaj Reed-Adams Danny Robinson Jereme Robinson Andrew Russell S Jared Sample Jack Schneider Tanaka Scott Grady Seyfert Quentin Skinner De'Kedrick Sterns T Caleb Taylor Kevin Terry Tony Terry Reece Thomas Johnny Thompson Jr. V Ezra Vedral Reis Vernon	DL K OL S LB OL OL OL OL DL DL S WR CB WR DL WR OL DL WR OL DL WR DE	40 34 67 25 34 55 72 90 43 85 38 3 71 0 74 53 84 35 29 26 41 24
Devin Phillips Owen Piepergerdes Dominick Puni Kaleb Purdy R Alex Raich Armaj Reed-Adams Danny Robinson Jereme Robinson Andrew Russell S Jared Sample Jack Schneider Tanaka Scott Grady Seyfert Quentin Skinner De'Kedrick Sterns T Caleb Taylor Kevin Terry Tony Terry Reece Thomas Johnny Thompson Jr. V Ezra Vedral Reis Vernon W Charlie Weinrich	DL K OL S LB OL OL DL S WR CB WR OL DL WR DL WR DL WR DE WR RB	40 34 67 25 34 55 72 90 43 85 38 3 71 0 74 53 84 35 29 26
Devin Phillips Owen Piepergerdes Dominick Puni Kaleb Purdy R Alex Raich Armaj Reed-Adams Danny Robinson Jereme Robinson Andrew Russell S Jared Sample Jack Schneider Tanaka Scott Grady Seyfert Quentin Skinner De'Kedrick Sterns T Caleb Taylor Kevin Terry Tony Terry Tony Terry Reece Thomas Johnny Thompson Jr. V Ezra Vedral Reis Vernon W Charlie Weinrich Davion Westmoreland	DL K OL S LB OL OL DL DL WR OL DL WR DL WR DE WR RB LB P K DE	40 34 67 25 34 55 72 90 43 85 38 3 71 0 74 53 84 35 29 26 41 24
Devin Phillips Owen Piepergerdes Dominick Puni Kaleb Purdy R Alex Raich Armaj Reed-Adams Danny Robinson Jereme Robinson Andrew Russell S Jared Sample Jack Schneider Tanaka Scott Grady Seyfert Quentin Skinner De'Kedrick Sterns T Caleb Taylor Kevin Terry Tony Terry Reece Thomas Johnny Thompson Jr. V Ezra Vedral Reis Vernon W Charlie Weinrich Davion Westmoreland Cornell Wheeler Trevor Wilson	DL K OL S LB OL OL OL OL DL S WR CB WR DL WR OL DL WR DL WR DE	40 34 67 25 34 55 72 90 43 85 38 3 71 0 74 53 84 35 29 26 41 24 93 46 44 7
Devin Phillips Owen Piepergerdes Dominick Puni Kaleb Purdy R Alex Raich Armaj Reed-Adams Danny Robinson Jereme Robinson Andrew Russell S Jared Sample Jack Schneider Tanaka Scott Grady Seyfert Quentin Skinner De'Kedrick Sterns T Caleb Taylor Kevin Terry Tony Terry Reece Thomas Johnny Thompson Jr. V Ezra Vedral Reis Vernon W Charlie Weinrich Davion Westmoreland Cornell Wheeler Trevor Wilson DJ Withers	DL K OL S LB OL OL OL DL DL WR DL WR DL WR DE WR RB LB P K DE LB	40 34 67 25 34 55 72 90 43 85 38 3 71 0 74 53 84 35 29 26 41 24 93 46 44
Devin Phillips Owen Piepergerdes Dominick Puni Kaleb Purdy R Alex Raich Armaj Reed-Adams Danny Robinson Jereme Robinson Andrew Russell S Jared Sample Jack Schneider Tanaka Scott Grady Seyfert Quentin Skinner De'Kedrick Sterns T Caleb Taylor Kevin Terry Tony Terry Reece Thomas Johnny Thompson Jr. V Ezra Vedral Reis Vernon W Charlie Weinrich Davion Westmoreland Cornell Wheeler Trevor Wilson DJ Withers Y	DL K OL S LB OL OL DL S WR CB WR DL WR OL DL WR DE WR RB LB P K DE LB WR DE LB WR DE LB LB UB UB LB UB	40 34 67 25 34 555 72 90 43 85 38 3 71 0 74 53 84 35 29 26 41 24 93 46 44 7 52
Devin Phillips Owen Piepergerdes Dominick Puni Kaleb Purdy R Alex Raich Armaj Reed-Adams Danny Robinson Jereme Robinson Andrew Russell S Jared Sample Jack Schneider Tanaka Scott Grady Seyfert Quentin Skinner De'Kedrick Sterns T Caleb Taylor Kevin Terry Tony Terry Reece Thomas Johnny Thompson Jr. V Ezra Vedral Reis Vernon W Charlie Weinrich Davion Westmoreland Cornell Wheeler Trevor Wilson DJ Withers	DL K OL S LB OL OL DL DL WR DL WR DE WR RB LB P K DE LB WR	40 34 67 25 34 55 72 90 43 85 38 3 71 0 74 53 84 35 29 26 41 24 93 46 44 7



ALABAMA (4)	Fyorgroop
Cobee Bryant Tanaka Scott	Evergreen Mobile
Jereme Robinson	Montgomery
Dulan Proofe	Doanoko
Dylan Dioolo	ROdiloke
ARKANSAS (4)	
Carson Morgan	Bentonville
Hank Kelly	Fayetteville
JB Brown	Hughes
D.J. Withers	Little Řock
ARIZONA (1)	
Kwinton Lassiter	Chandler
TWIITOTI Ed331CI	Citaluci
CALIFORNIA (6)	
Akili Hubbard	Bellflower
Johnny Thompson Jr.	Canoga Park
Surahz Buncom	Chula Vista
Jalon Daniels	Lawndale
Dean Miller	Los Angeles
Jalen Dye	San Diego
COLORADO (2)	
Logan Brantley	Denver
Spencer Lovell	Fort Collins
FLORIDA (9)	
Mello Dotson	Daytona Beach
Doug Emilien	Fort Lauderdale
Brian Dilworth Kobe Baynes	Hollywood Jacksonville
Patrick Joyner Jr.	Miami
Damarius McGhee	Pensacola
Kenny Logan Jr.	St Augustine
Marcus Calvin	St. Petersburg
Trevor Wilson	Tallahassee
GEORGIA (3) Davion Westmoreland	Griffin
O.J. Burroughs	Savannah
Jayson Gilliom	Suwanee
July John Gilliotti	Sundice
HAWAI'I (1)	
Landon Nelson	Maui
III INOIS (1)	
ILLINOIS (1) Michael Ford Jr.	Homewood
ויונוומפו רטוע זו.	Homewood
INDIANA (5)	
Ben Easters	Brownsburg
Craig Young	Fort Wayne
Austin Booker	Greenwood
Grayden Addison	Noblesville
Cole Ballard	Westfield
IOWA (2)	
Havden Hatcher	Council Bluffs
Blake Herold	Shenandoah

KANSAS (23)	
Mason Fairchild	Andale
Grady Seyfert Jaden Hamm Billy Conaway	Beloit
laden Hamm	Eudora
Billy Conaway	Kansas City
Dylan Downing	Kansas City
Dylan Downing Reece Thomas	Lansing
Reece Thomas	Lawrence
Lance Bassett Calvin Clarente	Lawrence
Jayuun Brittiiigiidiii Calvin Clomonte	Lawrence
Calvin Clements Cole Mondi	Lawrence
K! N(
Charlie Weinrich	Leawood
TI Crowe IV	Lenexa
TJ Crews IV Kaol Farkes	Lenexa
Kael Farkes Will Huggins Mack Moeller	Lenexa
Mack Mooller	Mission
Mack Moeller Mason Ellis	Mulyand
T IUSOTT EITS	
Mikey Pauley Danny Robinson	Overland Park
Lack Schnoider	Overland Park
Jack Schneider Jared Casey	Plainville
Jared Casey Jake Eisenhauer Dillon Mong	Pidiliville
Jake Eiseililauer	SdIIIId
Dillon Mong	Shawnee Mission
Isaiah Coppage	Stidwilee Mission
LOUISIANA (4)	
Emory Duggar	Baton Rouge
Devin Phillips	Monroe
Taiwan Berryhill	
Kenean Caldwell	
MICHICAN (7)	
MICHIGAN (7)	Datual
Jameel Croft	
Kalon Gervin	Detroit
Marvin Grant	Detroit
Rich Miller James Livingston	Detroit
James Livingston	Dexter
Logan Brown	Grand Rapids
Logan Brown Cornell Wheeler	West Bloomfield
MINNESOTA (1)	
Israel Moses	Minneapolis
MISSOURI (9)	
Tony Terry	Jacksor
Quinton Conley	Kansas Clty
Quinton Conley Owen Piepergerdes	Kansas City
Trevor Kardell	Lee's Summit
Luke Grimm	Raymore
Dominick Puni	St Charles
Caleb Taylor	St. Louis
Kaleb Purdy	
NEBRASKA (2)	
Molan Gorczyca	Omaha
Fzra Vodral	Omaha
LZIU VCUIUI	Official

NEW MEXICO (1) Bryce Cabeldue	Clovis
NEW YORK (3)	
Dylan McDuffie	Buffalo
Mike Novitsky	\/ictor
Andrew Russell	Victor
OHIO (2)	
Luke Hosford	Cuyahoga Falls
Gage Keys	
OKLAHOMA (6)	
Reis Vernon	Bixby
Quentin Skinner	Claremore
Donovan Gaines	Moore
Daniel Hishaw Jr.	Moore
Krishawn Brown Sevion Morrison	Tulsa
Sevion Morrison	Tulsa
SOUTH CAROLINA (1)	
Ronald McGee	Sumter
TEXAS (16)	
Keaton Kubecka	Austin
Hunter Luke	Austin
	Austin
Seth Keller	
Seth Keller Tristian Fletcher	Cyrpess
	Dallas DeSoto
Jack Jackson Lawrence Arnold	DeSoto
Armai Rood-Adams	DeSoto
Tommy Dunn Jr.	Garland
Jacoby Davis	Garland Houston
Kevin Terry	LITTIE EIM
	riansneiu
Taylor Davis	Missouri City
Torry Locklin	Rockdale
UTAH (1)	
Tevita Noa	Salt Lake City
AUSTRALIA (1)	
P 6	Busselton
Damon Greaves	Dusselton
CANADA (1)	
Dre Doiron	London, Ontario
SWITZERLAND (1)	
Alex Raich	Chur

MEET THE JAYHAWKS



QUENTIN SKINNER

Wide Receiver | 6'5" | 195 | 2L | Junior Claremore, Okla. | Claremore HS

2022: Tennessee Tech: Caught one pass in season opener for 56 yards (game-long) ... at West Virginia: Caught three passes on five targets for 50 yards ... Secured the win for the Jayhawks with a TD catch in overtime ... at Houston: Saw action in win over the Cougars ... Rushed for 18 yards on one carry ... Duke: Caught two passes for 19 yards in win over the Blue Devils ... lowa State: Grabbed a catch for 10 yards in win over the Cyclones ... TCU: Caught four passes for 98 yards and two TDs ... Rushed the ball once for three yards ... Recorded a tackle (solo) ... at Oklahoma: Caught his only target for seven yards ... Rushed for 20 yards against the Sooners ... at Baylor: Caught four passes for 66 yards and a TD ... Oklahoma State: Caught one pass for four yards against the Cowboys ... at Texas Tech: Reeled in three catches for 29 yards and a TD ... Has five TDs on the season ... Texas: Caught four passes for 98 yards against the Longhorns, tying his career high in both receptions and yards ... Arkansas: Had one catch for four yards in the Liberty Bowl vs the Razorbacks.

2021: Contributed for the Jayhawks in 11 games as a redshirt freshman...Saw time at wide receiver and extensive time on special teams ... Recorded two solo tackles on the year, including one at Oklahoma State and one against in-state foe Kansas State.

2020): Did not see game action.

High School: Played at Claremore HS under Head Coach Blake Byars ... Amassed 59 catches for 759 receiving yards in his career at Claremore, scoring nine receiving touchdowns ... Only played in four games his senior season, hauling in nine receptions for 171 yards and three touchdowns before missing the rest of the season due to injury.

Personal: Son of Jamie Dillard and Reggie Skinner ... Plans to major in business.

Career Receiving Stats

Opponent	No.	Yds.	TD	Avg.
Tennessee Tech	1	56	0	56;0
at West Virginia	3	50	1	16.7
at Houston	1	-1	0	-1.0
Duke	2	19	0	9.5
Iowa State	1	10	0	10.0
TCU	4	98	2	24.5
at Oklahoma	1	7	0	7.0
at Baylor	4	66	1	16.5
Oklahoma State	1	4	0	4.0
at Texas Tech	3	29	1	9.7
Texas	4	98	0	24.5
vs. Arkansas	1	4	0	4.0
	26	440	5	16.9
<u> </u>	26	440	5	16.9
	Tennessee Tech at West Virginia at Houston Duke lowa State TCU at Oklahoma at Baylor Oklahoma State at Texas Tech Texas vs. Arkansas	Tennessee Tech 1 at West Virginia 3 at Houston 1 Duke 2 lowa State 1 TCU 4 at Oklahoma 1 at Baylor 4 Oklahoma State 1 at Texas Tech 3 Texas 4 vs. Arkansas 1 26 26	Tennessee Tech 1 56 at West Virginia 3 50 at Houston 1 -1 Duke 2 19 lowa State 1 10 TCU 4 98 at Oklahoma 1 7 at Baylor 4 66 Oklahoma State 1 4 at Texas Tech 3 29 Texas 4 98 vs. Arkansas 1 4 26 440 26 440	Tennessee Tech 1 56 0 at West Virginia 3 50 1 at Houston 1 -1 0 Duke 2 19 0 lowa State 1 10 0 TCU 4 98 2 at Oklahoma 1 7 0 at Baylor 4 66 1 Oklahoma State 1 4 0 at Texas Tech 3 29 1 Texas 4 98 0 vs. Arkansas 1 4 0 26 440 5

Career Highs: Receptions - 4 (Three Times, MR vs. Texas, 11-19-22), Yards - 98 (Two Times, MR vs. Texas, 11-19-22), Touchdowns - 2 (vs, TCU, 10-8-22).

Career Rushing Stats

Date	Opponent	No.	Yds.	TD	Avg.
9-17-22	at Houston	1	18	0	18.0
10-8-22	TCU	1	8	0	8.0
10-15-22	at Oklahoma	1	20	0	20.0
2022		3	46	0	15.3
Career		3	46	0	15.3
Career High	s: Rushes - 2 (at Oklahoma 11	-7-20) Yards - 12 (a	t Oklahoma 1	1-7-20)	



KENNY LOGAN JR.

Safety | 6'0" | 210 | 4L | Senior

St. Augustine, Fla. | Menendez HS

Career Honors: 2023: Preseason All-Big 12 First Team (Phil Steele), Preseason All-Big 12 Third Team (Athlon) ... 2022: All-Big 12 Honorable Mention (Coaches), Athlon Sports First Team Preseason All-Big 12 (Defense – Safety), 2022 Athlon Sports Fourth Team Preseason All-Big 12 (Special Teams – Kick Retuner), 2022 Phil Steele Preseason All-Big 12 First Team (Safety), 2022 Phil Steele Preseason All-Big 12 Fourth Team (Kick Return). 2021: All-Big 12 Second Team (PFF), All-Big 12 Second Team (Coaches), All-Big 12 (AP) 2020: All-Big 12 Honorable Mention (Returner).

2022: Tennessee Tech: Started on defense for the Jayhawks ... Recorded four total tackles ... One QB hurry ... at West Virginia: Recorded 10 tackles against the Mountaineers (three solo, seven assisted) ... Returned two kicks for 30 total yards ... Collected second most tackles recorded in the game ... at Houston: Compiled five tackles against the Cougars (three solo. two assisted) ... Grabbed first interception of the season and returned it for 26 yards ... Duke: Recorded four tackles in win over the Blue Devils (three solo, one assisted) ... Also broke up a pass attempt ... lowa State: Recorded four tackles (solo) in win over the Cyclones ... Broke up a pass as well ... TCU: Led both teams in tackles with 12 (eight solo, four assisted) ... Forced and recovered a fumble against the Horned Frogs ... Returned a kickoff for 21 yards ... at Oklahoma: Compiled a game-high 14 tackles (seven solo, seven assisted) ... Intercepted a pass for his second of the season ... Had a TFL of two yards ... Returned a kickoff for 31 yards ... at Baylor: Made eight tackles (five solo, three assisted) against the Baylor Bears ... Oklahoma State: Led the Jayhawks in tackles with eight (six solo, two assisted) ... Returned a kickoff for 15 yards against the Cowboys ... at Texas Tech: Led the game in tackles with 11 (eight solo, three assisted) ... Returned two kickoffs for 36 yards ... Texas: Led the game in tackles with 10 (nine solo, one assisted) ... Fourth time this season with game-high tackles ... Returned four kickoffs for 66 yards ... Longest kick return of the game was good for 34 yards ... at Kansas State: Made six tackles against the Wildcats (five solo, one assisted) ... Broke up a pass and assisted on a tackle-for-loss ... Arkansas: Was second in tackles for the game against the Razorbacks at ten (seven solo, three assisted) ... He also finished with a pass breakup.

2021: Led the Big 12 Conference with 113 tackles in 2021, the most by a Jayhawk since 2018 ... Logan's 113 tackles were the most by a safety in the NCAA ... Of Logan's 113 total tackles, 79 came unassisted, most in the Big 12 Conference and third nationally among all players ... He was the only player in the country to have at least 113 tackles, six pass breakups and multiple forced fumbles in the season ... Had five games with at least 10 tackles, including a career-high 15 tackles at TCU ... Against the Horned Frogs, he also recorded two tackles-for-loss, becoming the first Kansas defensive back to have 15 tackles and multipole tackles-for-loss in a game since Chris Harris in 2009 ... Along with his six pass breakups on the season, he recorded an interception against Texas Tech.

2020: All-Big 12 Honorable Mention (Returner) ... Started on defense for the Jayhawks in eight games, while playing in all nine on the year ... Tops among all Jayhawks in tackles with 58 total for the season (40 solo and 18 assisted) ... Had 1.0 TFL (of six yards) and well as 1.0 sack for a loss of six yards ... On pass defense, the sophomore cornerback registered one quarterback hurry, broke up three passes and made two interceptions, with a return of 12 yards, on the year ... Also forced one fumble ... On special teams, returned 13 kickoffs for a total of 345 yards, good for an average return of 26.5 yards ... His longest return of the season was against ISU, when he went 100 yards for a touchdown. Coastal Carolina: Set a new career high in tackles with seven, surpassing his previous best of three, set three times in 2019 ... Returned one kick for 24 yards against the Chanticleers ... at Baylor: Led KU's defense at Baylor with seven tackles, 1.0 sack and 1.0 TFL ... Tied his career high in tackles, surpassing his previous high of three set against K-State in 2019 ... In the fourth quarter, recorded his first-career sack on Baylor quarterback Charlie Brewer ... The sack was a loss of six yards, while Logan also stripped Brewer for his first-career forced fumble ... Oklahoma State: Again tops in tackles for the Jayhawks' defense with 12 total (eight solo, four assisted), a new career high ... Also broke up one Cowboy pass after earning his second-straight start at safety ... at West Virginia: Collected eight tackles (five solo, three assisted) in Morgantown and broke up a Mountaineer pass ... at Kansas State: One of three Jayhawk captains for the annual Dillons Sunflower Showdown ... Co-leader of the defensive effort in Manhattan, as he collected six solo tackles on the afternoon ... His season total of 40 tackles leads the team ... lowa State: Tallied his first-career interception in the fourth quarter, returning it 12 yards to the Kansas 30yard line ... Also made three solo tackles and broke up one ISU pass on the afternoon ... Leads the team with 43 total tackles on the season through six games ... The sophomore's 100-yard kick return for a touchdown in the third quarter was the first of his career and he finished

with 124 kickoff return yards in the game ... The 100-yard return is the longest return of the season and is tied for second in program history – tied with Greg Heaggans vs. Missouri State (Sept. 14, 2002), Eric Vann vs. Oklahoma (Oct. 5, 1996) and June Henley vs. Colorado (Nov. 13, 1993) ... at Oklahoma: One of three team captains for the Jayhawks in Norman ... Intercepted an OU pass in the first quarter, his second INT in as many games ... With his interceptions in back-to-back games, Logan became the first Jayhawk to accomplish such a feat since 2018, when Shakial Taylor recorded interceptions in consecutive games against Texas (11-17-2018) and Oklahoma (11-23-18) ... Also returned five kickoffs, a new career high, for 118 yards with a long return of 38 yards on the afternoon ... TCU: Recorded five tackles on the day (three solo, two assisted) and also registered a quarterback hurry against the Horned Frogs ... Returned four kickoffs for a total of 64 yards, with a long return of 27 yards on the afternoon ... at Texas Tech: Tallied three total tackles (two solo, one assisted) vs. the Red Raiders ... Made his eighth start of the season (at the safety position) while having played in all nine of KU's games ... On special teams, returned one kickoff for 15 yards.

2019: Saw playing time in all 12 of KU's games as a true freshman ... Contributed 14 total tackles to the Jayhawks' defensive effort throughout the season (11 solo and three assisted) ... The team's top punt returner on the year, totaling 28 yards on five returns ... That was good for an average of 5.6 yards per punt return with a long return of 14 yards ... Also saw action on special teams as a kick returner; returned nine kickoffs for 160 yards, an average of 16.7 yards per return, with a long return of 25 yards. Indiana State: Saw action in the return game in the season opener ... Returned one kick for 16 yards ... Coastal Carolina: Saw playing time vs. the Chanticleers ... Did not record any stats ... at Boston College: Made three solo tackles on special teams, a new career high, in the Jayhawks' win over the Eagles ... West Virginia: Did not record any statistics in his playing time against the Mountaineers ... at TCU: Compiled 40 yards on three kickoffs, with a long return of 16 yards against the Horned Frogs ... Oklahoma: Returned one kickoff for 24 yards ... at Texas: Made his first punt return as a Jayhawk, good for 14 yards ... Texas Tech: Tied his season and career high in tackles with three in KU's Homecoming victory over the Red Raiders ... Kansas State: Made three total tackles (two solo, one assisted) for the third time this season in the annual Dillons Sunflower Showdown ... at Oklahoma State: Tallied a pair of tackles (one solo, one assisted) against the nationally ranked Cowboys in Stillwater ... Returned a season and career-high two OSU punts for a total of six yards on special teams ... at Iowa State: Returned one Cyclone punt on the afternoon, good for eight yards ... Also made one solo tackle in Ames ... Baylor: Set new season and career highs in kickoffs returned with four, good for a total of 70 yards, with a long return of 25 yards ... Recorded a pair of solo tackles against the nationally ranked Bears ... Also had one punt return on the afternoon.

High School: Rated a three-star prospect by 247Sports.com and Rivals.com ... Played for head coach Kyle Skipper at Menendez HS ... Rushed for 1,202 yards with 18 touchdowns his senior season ... Helped lead his team to an 8-3 record ... Earned First Team All-St. John's County honors as an athlete ... Also lettered in basketball and track & field.

Personal: Son of Coretta Blount and Kenneth Logan ... Majoring in sports management, with a minor in business... Has one brother, Brandon James and one sister, Angelina Dejuese ... Brother, Brandon, played college football at Florida ... Chose Kansas over offers from USF, Auburn, Ole Miss, Nebraska, Iowa State, Miami (Fla.), Louisville, Minnesota, Pittsburgh, Purdue. UCF and others.

Career Defensive Stats

Date	Opponent	UA-At-TT	TFL	Sack	Int.	PD	FF/R
9-13-19	at Boston College	3-0-3	0-0	0-0	0	0	0/0
10-26-19	Texas Tech	2-1-3	0-0	0-0	0	0	0/0
11-2-19	K-State	2-1-3	0-0	0-0	0	0	0/0
11-16-19	at Oklahoma State	1-1-2	0-0	0-0	0	0	0/0
11-23-19	at Iowa State	1-0-1	0-0	0-0	0	0	0/0
11-30-19	Baylor	2-0-2	0-0	0-0	0	0	0/0
2019		11-3-14	0-0	0-0	0	0	0/0
9-12-20	Coastal Carolina	6-1-7	0-0	0-0	0	0	0/0
9-26-20	at Baylor	4-3-7	1.0-6	1.0-6	0	0	1/0
10-3-20	Oklahoma State	8-4-12	0-0	0-0	0	1	0/0
10-17-20	at West Virginia	5-3-8	0-0	0-0	0	1	0/0
10-24-20	at Kansas State	6-0-6	0-0	0-0	0	0	0/0
10-31-20	Iowa State	3-0-3	0-0	0-0	1	1	0/0
11-7-20	at Oklahoma State	3-4-7	0-0	0-0	1	0	0/0
11-28-20	TCU	3-2-5	0-0	0-0	0	0	0/0
12-5-20	at Texas Tech	2-1-3	0-0	0-0	0	0	0/0
2020		40-18-58	1.0-6	1.0-6	2	3	1/0
9-3-21	South Dakota	4-3-7	0-0	0-0	0	1	0/0
9-10-21	at Coastal Carolina	3-6-9	0-0	0-0	0	2	0/0
9-18-21	Baylor	7-2-9	0-0	0-0	0	1	1/1
9-25-21	at Duke	9-3-12	0-0	0-0	0	0	1/0
10-2-21	at Iowa State	1-1-2	0-0	0-0	0	0	0/0
10-16-21	Texas Tech	6-0-6	0-0	0-0	1	1	0/0
10-23-21	Oklahoma	10-4-14	0-0	0-0	0	0	0/0
10-30-21	at Oklahoma State	5-2-7	1.0-1	0-0	0	0	0/0

Career	her Tackles 15 (at TCLL)	195-86-281			5	18	4/2
2022		70-34-104		0-0	2	4	1/1
12-28-22	vs. Arkansas	7-3-10	0-0	0-0	0	1	0/0
11-26-22	at Kansas State	5-1-6	0.5-1	0-0	0	1	0/0
11-19-22	Texas	9-1-10	0-0	0-0	0	0	0/0
11-12-22	at Texas Tech	8-3-11	0-0	0-0	0	0	0/0
11-5-22	Oklahoma State	6-2-8	0-0	0-0	0	0	0/0
10-22-22	at Baylor	5-3-8	0-0	0-0	0	0	0/0
10-15-22	at Oklahoma	7-7-14	1.0-2	0-0	1	0	0/0
10-8-22	TCU	8-4-12	0-0	0-0	0	0	1/1
10-1-22	Iowa State	4-0-4	0-0	0-0	0	1	0/0
9-24-22	Duke	3-1-4	0-0	0-0	0	1	0/0
9-17-22	at Houston	3-2-5	0-0	0-0	1	0	0/0
9-10-22	at West Virginia	3-7-10	0-0	0-0	0	0	0/0
9-2-22	Tennessee Tech	4-0-4	0-0	0-0	0	0	0/0
2021		79-34-113	4.0-10	0.0	1	6	2/1
11-27-21	West Virginia	10-4-14	1.0-1	0-0	0	0	0/0
11-20-21	at TCU	8-7-15	2.0-8	0-0	0	0	0/0
11-13-21	at Texas	11-0-11	0-0	0-0	0	1	0/0
11-6-21	Kansas State	5-2-7	0-0	0-0	0	0	0/0

Career Highs: Tackles - 15 (at TCU, 11-20-21), Tackles for Loss - 2.0 (at TCU, 11-20-21), Sacks - 1.0 (vs. Oklahoma State, 10-3-20), Pass Deflections - 2 (at Coastal Carolina, 9-10-21), Forced Fumbles - 1 (Three Times, MR vs. TCU, 10-8-22), Fumble recoveries - 1 (Two Times, MR vs. TCU, 10-8-22) Interceptions - 1 (Five Times, MR at Oklahoma, 10-16-22).

Career Kick Return Stats

Date	Opponent	No.	Yds.	TD	Avg.
8-31-19	Indiana State	1	16	0	16.0
9-28-19	at TCU	3	40	0	13.3
10-5-19	Oklahoma	1	24	0	24.0
11-30-19	Baylor	4	70	0	17.5
2019		9	150	0	16.7
9-12-20	Coastal Carolina	1	24	0	24.0
9-31-20	Iowa State	2	124	1	62.0
11-7-20	at Oklahoma	5	118	0	23.6
11-28-20	TCU	4	65	0	16.0
12-5-20	at Texas Tech	1	15	0	15.0
2020		13	345	1	26.5
9-3-21	South Dakota	1	83	0	83.0
9-10-21	at Coastal Carolina	3	76	0	25.3
9-25-21	at Duke	4	72	0	18.2
10-23-21	Oklahoma	1	20	0	20.0
10-30-21	at Oklahoma State	1	18	0	18.0
11-6-21	Kansas State	2	43	0	21.5
11-20-21	at TCU	1	25	0	25.0
2021		13	337	0	25.9
9-2-22	Tennessee Tech	1	38	0	38.0
9-10-22	at West Virginia	2	30	0	15.0
10-8-22	TCU	1	21	0	21.0
10-15-22	at Oklahoma	1	31	0	31.0
11-5-22	Oklahoma State	1	15	0	15.0
11-12-22	at Texas Tech	2	36	0	18.0
11-19-22	Texas	4	66	0	16.5
2022	<u> </u>	12	237	0	19.8
Career		49	1,151	1	23.5

Career Highs: Kick Returns - 5 (at Oklahoma, 11-7-20), Yards - 124 (vs. Iowa State, 10-31-20), Touchdowns - 1 (vs. Iowa State, 10-31-20), Long - 100 (vs. Iowa State, 10-31-20).

Career Punt Return Stats

Date	Opponent	No.	Yds.	TD	Avg.
10-19-19	at Texas	1	14	0	14.0
11-16-19	at Oklahoma State	2	6	0	3.0
11-23-19	at Iowa State	1	8	0	8.0
11-30-19	Baylor	/ 1	0	0	0.0
Career		5	28	0	5.6

Career Highs: Punt Returns - 2 (at Oklahoma State, 11-16-19), Yards - 14 (at Texas, 10-19-19)



LAWRENCE ARNOLD

Wide Receiver | 6'3" | 200 | 3L | Junior DeSoto, Texas | DeSoto HS

Career Honors: 2023: Preseason All-Big 12 Fourth Team (Athlon, Phil Steele)

2022: Tennessee Tech: Made the start for KU at wide receiver ... Caught four catches for 56 yards on five targets ... at West Virginia: Grabbed three catches for 30 yards against the Mountaineers ... at Houston: Led the Jayhawks in receptions with three for 24 yards on five targets ... Duke: Made four catches on four targets, good for a team-high 84 yards ... Reeled in a TD reception in win over Duke ... lowa State: Did not record any stats ... TCU: Grabbed three catches on six targets for 41 yards ... Recorded 24 yards after the catch ... at Oklahoma: Recorded season-high 113 yards on five catches ... Also reeled in two TDs against the Sooners ... at Baylor: Logged 53 yards on three catches against the Bears ... Oklahoma State: Caught two passes for 18 yards and a TD against the Cowboys ... at Texas Tech: Brought in a game-high 110 yards on four catches for his second game of the season with 100+ receiving yards ... Texas: Caught his only target for a 42-yard gain ... at Kansas State: Finished with five catches for 26 yards vs the Wildcats ... Arkansas: Logged six catches for 119 yards and 53 yards after the catch making this game the third time of the season with 100+ receiving yards.

2021: Contributor for the Jayhawks that saw playing time in 11 out of 12 KU games, while starting 9 of those games ... Recorded 27 catches for 316 yards and three touchdowns ... good for an average of 11.7 yards per catch, with a long reception of 37 yards ... South Dakota: Caught his first two career touchdowns in the season opener, including the game-winner for a total of three catches and two touchdowns ... at Coastal Carolina: Saw playing time against the Chanticleers ... Had one reception of 37 yards (season high reception) and longest of his career ... at Duke: First start ... Made eight catches, good for 68 yards ... Texas Tech: Saw action against the Red Raiders ... Made one catch for 16 yards, including a touchdown ... Oklahoma: Compiled four catches for a season high of 73 yards ... Oklahoma State: Saw action against the Cowboys ... Recorded one catch for 14 yards ... Kansas State: Grabbed three catches for 21 yards ... at Texas: Started against the Longhorns ... Made four catches for 30 yards, contributing to the Jayhawks OT win ... at TCU: Recorded one catch for 14 yards and one solo tackle... West Virginia: Saw playing time ... Recorded one catch for 14 yards.

2020: Played in the first four games of the season, earning a start at Baylor ... Caught six passes for a total of 45 yards, good for an average of 7.5 yards per catch. Coastal Carolina: Made his Kansas debut in the Jayhawks' season opener ... Caught two passes for 18 yards against the Chanticleers ... at Baylor: Started his first-career game at wide receiver against the Bears ... Had one catch for seven yards ... Oklahoma State: Accumulated 20 yards against OSU on three receptions with a long catch of 11 yards ... at West Virginia: Saw playing time against the Mountaineers, but did not record any stats.

High School: Rated as a three star recruit by Rivals.com, 247 Sports and ESPN ... The No. 43 prospect out of the Lone Star State, according to the Dallas Morning News ... Ranked as the No. 81 recruit in the state of Texas according to Rivals ... Projected to be a Power-5 starter according to 247Sports.com ... Among the top-100 high school recruits in the state of Texas, according to the Waco Tribune-Herald ... In his senior season he recorded 53 receptions with 877 receiving yards, with 15 receiving touchdowns ... Earned first-team all-district honors as a junior ... Earned first-team all-district selection as a sophomore.

Personal: Son of Olinda Bates-Cain and Keenan Cain ... Plans to major in business management ... Chose Kansas over offers from Southern Miss, Cal, Northwestern, Kansas State and others.


Career Receiving Stats

curcer nece	iving stats				
Date	Opponent	No.	Yds.	TD	Avg.
9-12-20	Coastal Carolina	2	18	0	9.0
9-26-20	at Baylor	1	7	0	7.0
10-3-20	Oklahoma State	3	20	0	6.7
2020		6	45	0	7.5
9-3-21	South Dakota	3	33	2	11.0
9-10-21	at Coastal Carolina	1	37	0	37.0
9-25-21	at Duke	8	65	0	8.5
10-16-21	Texas Tech	1	16	1	16.0
10-23-21	Oklahoma	4	73	0	18.3
10-30-21	at Oklahoma State	1	14	0	14.0
11-6-21	Kansas State	3	21	0	7.0
11-13-21	at Texas	4	30	0	7.5
11-20-21	at TCU	1	14	0	14.0
2021		26	303	3	10.9

Career		65	848	7	13.0
2022		36	597	4	16.6
12-28-22	vs. Arkansas	8	119	0	14.9
11-26-22	at Kansas State	4	26	0	6.5
11-19-22	Texas	1	42	0	42.0
11-12-22	at Texas Tech	4	110	0	27.5
11-5-22	Oklahoma State	2	18	1	9.0
10-22-22	at Baylor	3	53	0	17.7
10-15-22	at Oklahoma	5	113	2	22.6
10-8-22	TCU	3	41	0	13.7
9-24-22	Duke	4	84	1	21.0
9-17-22	at Houston	3	24	0	8.0
9-10-22	at West Virginia	3	30	0	10.0
9-2-22	Tennessee Tech	4	56	0	14.0

Career Highs: Receptions - 8 (Two Times, MR vs. Arkansas, 12-28-22), Yards - 119 (vs. Arkansas, 12-28-22), Long - 60 (at Texas Tech, 11-12-22), Touchdowns - 2 (Two Times, MR at Oklahoma, 10-16-22)







Career Honors: 2023: Preseason All-Big 12 First Team (Big 12, Phil Steele), Lott IMPACT Preseason Watch List, Preseason All-Big 12 First Team (Athlon) ... 2022: All-Big 12 First Team (Coaches), All-Big 12 Second Team (AP)

2022: Tennessee Tech: Started on defense for Kansas at cornerback ... Recovered a blocked kick for a touchdown ... at West Virginia: Sealed the win for Kansas with an interception in OT ... Recorded four tackles (three solo, one assisted) and a pass breakup ... Named Big 12 Defensive Player of the Week ... at Houston: Recorded three tackles (solo) in win over the Cougars ... Duke: Secured four tackles (solo) in win over the Blue Devils ... lowa State: Logged six tackles (five solo, one assisted) ... Grabbed his second interception of the season against the Cyclones ... Also broke up a pass ... TCU: Recorded a solo tackle and broke up a pass against the Horned Frogs ... at Oklahoma: Compiled four tackles (three solo, one assisted) ... at Baylor: Did not play ... Oklahoma State: Logged six tackles (four solo, two assisted) ... at Baylor: Did not play in the first quarter against the Cowboys ... Broke-up two pass attempts ... at Texas Tech: Made three solo tackles and broke-up three pass attempts against the Red Raiders ... Texas: Made one solo tackle ... at Kansas State: Recorded one tackle, being a solo tackle ... Arkansas: Finished with four total tackles (three solo, one assisted) ... Also had a fumble recovery and a pass breakup in the Liberty Bowl vs the Razorbacks.

2021: Saw playing time in 11 out of 12 KU games as a true freshman, while starting seven of those games ... Made his first career start against Baylor ... Contributed 21 total tackles to the Jayhawks' defensive efforts (19 solo and two assisted) ... recorded a career high five tackles against TCU ... Had 1.0 TFL (for one yard) ... On pass defense, the freshman cornerback registered one quarterback hurry, as well as two interceptions, with a total return of 31 yards, on the year, including an interception return for a touchdown in the team's win over Texas ... South Dakota: Saw playing time vs. the Coyotes ... Did not record any stats ... at Coastal Carolina: Recorded two solo tackles against the Chanticleers ... Baylor: Made his first career start, rallied three solo tackles against the Bears ... Duke: Saw action on defense ... Did not record any stats ... at lowa State: Made a career high five tackles (solo) ... Texas Tech: Secured four tackles (three solo and one assisted) ... Oklahoma: Made fifth consecutive start ... one tackle (solo) against the Sooners ... Kansas State: Saw playing time against the Wildcats, recording one (solo) tackle ... at Texas: Started and made four tackles (three solo and one assisted) in the overtime win against the Longhorns ... at TCU: Saw playing time vs. the Horned Frogs ... recorded one tackle (solo) ... West Virginia: Started ... Did not record any stats.

High School: Rated a three star recruit and the No. 28 recruit in the state of Alabama by Rivals ... Coached by head coach Clinton Smith at Hillcrest HS ... Selected to play in the 2019 Mississippi-Alabama All-Star game ... Earned All-State First Team honors in 2018 and All-State Second Team honors in 2017 ... Helped lead the Jaguars to the 2017 Alabama Class 3A state championship ... Had a four touchdown game in 2018, scoring on a reception, a fumble recovery, a kickoff return and an interception return ... Recorded 38 tackles, including seven tackles for loss during his junior season, while forcing eight interceptions, five of which were returned for touchdowns ... Also lettered in basketball, baseball and track & field ... Picked up all-region honors in basketball in 2018 ... Named to the 2018 All-Defensive Team in basketball.

Personal: Son of Tammy Ingram and Jaycee Bryant ... Plans to major in computer design ... Chose Kansas over offers from Tennessee, Virginia Tech, Georgia Tech, Indiana, Kentucky, Ole Miss and more.

Career Defensive Stats

Date	Opponent	UA-At-TTd	TFL	Sack	Int.	PD	FF/R
9-10-21	at Coastal Carolina	2-0-2	0-0	0-0	0	0	0/0
9-18-21	Baylor	3-1-4	0-0	0-0	0	0	0/0
10-2-21	at Iowa State	5-0-5	1.0-0	0-0	0	0	0/0
10-16-21	Texas Tech	3-1-4	0-0	0-0	0	0	0/0
10-23-21	Oklahoma	1-0-1	0-0	0-0	0	0	0/0
11-6-21	Kansas State	1-0-1	0-0	0-0	0	0	0/0
11-13-21	at Texas	3-1-4	0-0	0-0	1	1	0/0
11-20-21	at TCU	1-0-1	0-0	0-0	1	0	0/0
2021		19-3-22	1.0-0	0-0	2	1	0/0
9-10-22	at West Virginia	3-1-4	0-0	0-0	1	1	0/0
9-17-22	at Houston	3-0-3	0-0	0-0	0	0	0/0
9-24-22	Duke	4-0-4	0-0	0-0	0	0	0/0
10-1-22	Iowa State	5-1-6	0-0	0-0	1	1	0/0
10-8-22	TCU	1-0-1	0-0	0-0	0	1	0/0
10-15-22	at Oklahoma	3-1-4	0-0	0-0	0	0	0/0

11-12-22 at Texas Tech 3-0-3 0-0 0-0 0 0 11-19-22 Texas 1-0-1 0-0 0-0 0 0 11-26-22 at Kansas State 1-0-1 0-0 0-0 0 0 12-18-22 vs. Arkansas 3-1-4 0-0 0-0 0 1	Career		48-7-55	1.5-1	0-0	5	10	0/1
11-12-22 at Texas Tech 3-0-3 0-0 0-0 0 3 11-19-22 Texas 1-0-1 0-0 0-0 0 0 11-26-22 at Kansas State 1-0-1 0-0 0-0 0 0	2022		29-5-34	0.5-1	0-0	3	9	0/1
11-12-22 at Texas Tech 3-0-3 0-0 0-0 0 3 11-19-22 Texas 1-0-1 0-0 0-0 0 0	2-18-22	vs. Arkansas	3-1-4	0-0	0-0	0	1	0/1
11-12-22 at Texas Tech 3-0-3 0-0 0-0 0 3	1-26-22	at Kansas State	1-0-1	0-0	0-0	0	0	0/0
	1-19-22	Texas	1-0-1	0-0	0-0	0	0	0/0
11-5-22 Oklahoma State 4-2-6 0.5-1 0-0 1 2	1-12-22	at Texas Tech	3-0-3	0-0	0-0	0	3	0/0
	1-5-22	Oklahoma State	4-2-6	0.5-1	0-0	1	2	0/0

Career Highs: Tackles - 6 (Two Times, MR vs. Oklahoma State, 11-5-22), Tackles for loss - 1 (at lowa State, 10-2-21), Interceptions - 1 (Five Times, MR vs. Oklahoma State, 11-5-22), Pass Deflections - 3 (at Texas Tech, 11-12-22).

	VELLO DOTGON	3
0 30	MELLO DOTSON	
	Cornerback 6'1" 185 2L Junior Daytona Beach, Fla. Mainland HS	
KANSAS	Daytona Deach, Fla. Plannanu 113	

Career Honors: 2021: Academic All-Big 12 Football First Team.

2022: Tennessee Tech: Made the start at cornerback for the Jayhawks ... Recorded a tackle and pass break-up ... at West Virginia: Registered four tackles (solo) in Jayhawks win ... at Houston: Compiled three tackles (solo) at cornerback for the Jayhawks ... Duke: Led the Jayhawks in tackles with nine (eight solo, one assisted) against the Blue Devils ... Broke-up two pass attempts and recorded a tackle-for-loss of two yards ... lowa State: Logged a teamhigh seven tackles (five solo, two assisted) in win over the Cyclones ... TCU: Recorded three tackles against the Horned Frogs (one solo, two assisted) ... at Oklahoma: Grabbed seven tackles (three solo, four assisted) and two pass breakups against the Sooners ... at Baylor: Intercepted his first pass of the season ... Made four tackles (three solo, one assisted) ... Oklahoma State: Recorded three tackles (solo) and an interception for 13 yards against the Cowboys ... at Texas Tech: Recorded five tackles (three solo, two assisted) ... Texas: Made two tackles against the Longhorns (one solo, one assisted) ... at Kansas State: Recorded two tackles, both being solo ... Arkansas: Finished with four tackles and one pass breakup in the Liberty Bowl vs the Razorbacks.

2021: Started on defense for the Jayhawks in eight games, while playing in all 12 on the year ... Had 24 total tackles (21 solo and three assisted) ... Made a career high and season high 65-yard interception return against Duke.

2020: Saw playing time in a third of the team's nine games as a true freshman ... Tallied a pair of tackles on defense in those three games, one each of the solo and assisted variety. Oklahoma State: Made his Jayhawk debut and registered a solo tackle against the Cowboys for the first start of his collegiate career ... at Kansas State: Saw playing time in the Dillons Sunflower Showdown without recording any statistics ... at Oklahoma: Assisted on a tackle against the Sooners to bring his total tackles on the season to two.

High School: Rated a three star prospect by ESPN ... Coached by head coach Scott Wilson at Mainland HS ... Collected 46 total tackles and five interceptions as a senior ... Registered 110 return yards on his five picks ... Also tallied five pass breakups in 2019.

Personal: Son of Chenette Lord and Meiko Dotson ... Brother, Meiko Dotson Jr., played at Garden City CC and is currently on the team at Florida Atlantic where he led the FBS in interceptions in 2019 with nine ... Undecided on a major.

Career Defensive Stats

Career Der	CHSIVE Stats						
Date	Opponent	UA-At-TT	TFL	Sack	Int.	PD	FF/R
10-3-20	Oklahoma State	1-0-1	0-0	0-0	0	0	0/0
11-7-20	Oklahoma	0-1-1	0-0	0-0	0	0	00
2020		1-1-2	0-0	0-0	0	0	0/0
9-3-21	South Dakota	1-0-1	0-0	0-0	0	0	0/0
9-10-21	at Coastal Carolina	1-0-1	0-0	0-0	0	0	0/0
9-18-21	Baylor	3-0-3	0-0	0-0	0	0	0/1
9-25-21	at Duke	3-1-4	0-0	0-0	1	1	0/0
10-2-21	at Iowa State	2-0-2	0-0	0-0	0	0	0/0
10-16-21	Texas Tech	2-1-3	0-0	0-0	0	1	1/0
10-23-21	Oklahoma	2-0-2	0-0	0-0	0	0	0/0
10-30-21	at Oklahoma State	2-0-2	0-0	0-0	0	0	0/0
11-6-21	Kansas State	2-0-2	0-0	0-0	0	0	0/0
11-13-21	at Texas	1-0-1	0-0	0-0	0	0	0/0
2021		20-2-22	0-0	0-0	1	2	1/1
9-2-22	Tennessee Tech	1-0-1	0-0	0-0	0	1	0/0
9-10-22	at West Virginia	4-0-4	0-0	0-0	0	0	0/0

Career		59-17-76	1.0-2	0-0	3	9	1/1
2022		37-13-50	1.0-2	0-0	2	7	0/0
12-28-22	vs. Arkansas	4-0-4	0-0	0-0	0	1	0/0
11-26-22	at Kansas State	2-0-2	0-0	0-0	0	0	0/0
11-19-22	Texas	1-1-2	0-0	0-0	0	0	0/0
11-12-22	at Texas Tech	3-2-5	0-0	0-0	0	0	0/0
11-5-22	Oklahoma State	3-0-3	0-0	0-0	1	1	0/0
10-22-22	at Baylor	3-1-4	0-0	0-0	1	1	0/0
10-15-22	at Oklahoma	3-4-7	0-0	0-0	0	2	0/0
10-8-22	TCU	1-2-3	0-0	0-0	0	0	0/0
10-1-22	Iowa State	5-2-7	0-0	0-0	0	0	0/0
9-24-22	Duke	8-1-9	1.0-2	0-0	0	2	0/0
9-17-22	at Houston	3-0-3	0-0	0-0	0	0	0/0

Career Highs: Tackles - 9 (vs. Duke, 9-24-22), Interceptions - 1 (Three Times, MR vs. Oklahoma State, 11-5-22), Forced Fumbles - 1 (Texas Tech, 10-16-21), Tackles for loss - 1 (vs. Texas Tech, 10-16-21), Pass Deflections - 2 (Two Times, MR at Oklahoma, 10-15-22)



TANAKA SCOTT

Wide Receiver | 6'4" | 205 | 1L | RS-Sophomore Mobile, Ala. | Murphy HS

2022: at West Virginia: Made season debut against the Mountaineers ... Recorded one catch on two targets for 11 yards ... at Houston: Grabbed a reception for eight yards in win over the Cougars ... Duke: Grabbed a catch for 13 yards against the Blue Devils ... lowa State: Recorded a catch for four yards in win over the Cyclones ... TCU: Grabbed a catch on his only target for a team-long 52 yards (46 YAC) ... at Oklahoma: Rushed the ball once for a yard against the Sooners ... at Baylor: Caught a pass for three yards ... Arkansas: Finished with one catch for 20 yards.

2021: Saw action in November against Kansas State and at Texas, while maintaining redshirt status.

High School: A Rivals.com and 247 Sports composite three-star recruit...Coached by Muskingum Barnes...Collected 20 passes for 265 yards and two touchdowns in the first nine games of the season as a senior...Nominee for AL.Com Player of the Week in September after accounting for three touchdowns in a game with a pair of touchdown receptions and a rushing score...Played defensive back and notched an interception against Daphne High...Helped team to a 5-3 league record as a junior.

Personal: Also drew interest from South Florida, Southern Miss, Coastal Carolina and others.

Career Receiving Stats

Date	Opponent	No.	Yds.	TD	Avg.
9-10-22	at West Virginia	1	11	0	11.0
9-17-22	at Houston	1	8	0	8.0
9-24-22	Duke	1	13	0	13.0
10-1-22	Iowa State	1	4	0	4.0
10-8-22	TCU	1	52	0	52.0
10-22-22	at Baylor	1	3	0	3.0
11-19-22	Texas	1	-2	0	-2.0
12-28-22	vs. Arkansas	1	20	0	20.0
2022		8	109	0	13.6
Career		8	109	0	13.6
Caroor High	Pacantians 1 (Fight Times	MD vs. Arkansas 1	20 22) Vard	to E2 (vo	TCII

Career Highs: Receptions - 1 (Eight Times, MR vs. Arkansas, 12-28-22), Yards - 52 (vs. TCU, 10-8-22), Long - 52 (vs. TCU, 10-8-22)

Career Rushing Stats

Date	Opponent	No.	Yds.	TD	Avg.
10-15-22	at Oklahoma	1	1	0	1.0
2022		1	1	0	1.0
Career		1	1	0	1.0

Career Highs: Rushes - 2 (at Oklahoma, 11-7-20), Yards - 12 (at Oklahoma, 11-7-20)

KANSAS

MARVIN GRANT

Safety | 6'2" | 205 | 1L | RS-Junior

Detroit, Mich. | Martin Luther King Jr. HS/Purdue

2022: Tennessee Tech: Recorded two solo tackles in season-opener ... at West Virginia: Compiled three tackles against the Mountaineers (two solo, one assisted) ... at Houston: Recorded a tackle (solo) against the Cougars ... Duke: Logged four tackles (three solo, one assisted) and a pass break-up in win over the Blue Devils ... Iowa State: Recorded four tackles (two solo, two assisted) in win over the Cyclones ... Grabbed two tackles against the Horned Frogs (one solo, one assisted) ... at Oklahoma: Compiled six tackles against the Sooners (three solo, three assisted) ... at Baylor: Led both sides with 11 tackles (seven solo, four assisted) for his season high ... Oklahoma State: Recorded two tackles (one solo, one assisted) against the Cowboys ... at Texas Tech: Made a solo tackle against the Red Raiders ... Texas: Logged six tackles (five solo, one assisted) ... One TFL for two yards ... at Kansas State: Had five total tackles (four solo, one assisted) vs the Wildcats ... Also had half a TFL ... Arkansas: Finished with five total tackles (two solo, three assisted) against the Razorbacks ... He also forced a fumble late in the game.

2021 (at Purdue): Started all 13 games for the Boilers in the secondary...Finished the season with 75 total tackles (52 solo, 23 assists)...Also contributed 2.5 TFLs and 3 passes defended... Posted a season-high nine tackles at Ohio State, including five solo stops...Finished with eight tackles apiece against Notre Dame, Illinois, Iowa and Northwestern...Picked up a tackle-forloss at UConn and at Notre Dame...Combined for a tackle-for-loss versus Wisconsin...Broke up one pass each against Oregon State, Iowa and Indiana.

2020 (at Purdue): Played in four games as a reserve safety...Finished with 14 tackles (13 solo) and three tackles-for-loss...Had a memorable performance at Illinois on Halloween, recording four tackles and forcing a fumble that led to a touchdown...Also forced a fumble against Northwestern...Earned Academic All-Big Ten honors.

2019 (Fr. at Purdue): Played in three games as a reserve, preserving redshirt status...Posted two tackles in the three games.

High School: Rated as a four-star defensive back by Rivals.com, 247 Sports and ESPN...Named 2018 Detroit Public Schools League Defensive Player of the Year...Earned All-Detroit Area as a senior...Named 2018 first-team Division 3-4 All-State by the Associated Press...Martin Luther King High School went 12-2 during Grant's senior year, capturing the Michigan Division 3 state championship...Teammates on the 2018 team with current Jayhawk linebacker Rich Miller.

Personal: Full name is Marvin LaMarison Grant Jr.

Career Defensive Stats

Date	Opponent	UA-At-TT	TFL	Sack	Int.	PD	FF/R
9-2-22	Tennessee Tech	2-0-2	0-0	0-0	0	0	0/0
9-10-22	at West Virginia	2-1-3	0-0	0-0	0	0	0/0
9-17-22	at Houston	1-0-1	0-0	0-0	0	0	0/0
9-24-22	Duke	3-1-4	0-0	0-0	0	1	0/0
10-1-22	Iowa State	2-2-4	0-0	0-0	0	0	0/0
10-8-22	TCU	1-1-2	0-0	0-0	0	0	0/0
10-15-22	at Oklahoma	3-3-6	0-0	0-0	0	0	0/0
10-22-22	at Baylor	7-4-11	0-0	0-0	0	0	0/0
11-5-22	Oklahoma State	1-1-2	0-0	0-0	0	0	0/0
11-12-22	at Texas Tech	1-0-1	0-0	0-0	0	0	0/0
11-19-22	Texas	5-1-6	1.0-2	0-0	0	0	0/0
11-26-22	at Kansas State	4-1-5	0.5-0	0-0	0	0	0/0
12-28-22	vs. Arkansas	2-3-5	0.5-0	0-0	0	0	1/0
2022		34-18-52	2.0-2	0-0	0	1	1/0
Career		34-18-52	2.0-2	0-0	0	1	1/0
Caraca High	Tackles 11 (at David	* 10 22 22) Fo	read Fumb	lac 1 (vo	A rlcan	cac 12	20 221

Career Highs: Tackles - 11 (at Baylor, 10-22-22), , Forced Fumbles - 1 (vs. Arkansas, 12-28-22), Tackles for loss - 1 (vs. Texas, 11-19-22), Pass Deflections - 1 (vs. Duke, 9-24-22)



DEVIN NEAL

Running Back | 5'11" | 210 | 2L | Junior Lawrence, Kan. | Lawrence HS

Career Honors: 2023: (Jr.) Preseason All-Big 12 First Team (Big 12, Athlon, Phil Steele) 2022: (So.) All-Big 12 Honorable Mention (RB, OPoY) (Coaches), Doak Walker Award National Running Back of the Week (11/5), Big 12 Offensive Player of the Week (11/5), Athlon Sports Second Preseason Team All-Big 12, Phil Steele Preseason All-Big 12 Third Team, Doak Walker Award Preseason Candidate List 2021: (Fr.) Co-Big 12 Newcomer of the Week (10/25), Big 12 Offensive Player of the Week (11/15), Honorable Mention All-Big 12.

2022: Tennessee Tech: Started in season-opener ... Attempted four rushes for 108 yards .. Scored two touchdowns on the ground ... Had one catch for 10 yards ... at West Virginia: Ran for 42 yards and two touchdowns on 10 carries ... Caught a 17 yard pass resulting in a touchdown ... at Houston: Rushed for 54 yards on 14 touches, averaging 3.9 yards per carry ... Duke: Carried the ball nine times for 54 yards, good for six yards/carry ... Caught a pass for four yards in win over the Blue Devils ... Iowa State: Led the Jayhawks with 75 rushing yards on 12 carries, averaging 6.2 yards/carry ... TCU: Led both teams in rushing with 88 yards on 15 touches, averaging 5.9 yards/carry ... at Oklahoma: Rushed for 84 yards on 12 carries against the Sooners ... Scored a touchdown for his fifth of the season ... Caught a pass for three yards ... at Baylor: Rushed for 32 yards and a TD on 10 carries ... Recorded a solo tackle against the Bears ... Oklahoma State: Had a career day against the Cowboys ... Rushed for 224 yards and a TD on 32 carries ... Caught six passes for 110 yards ... Tallied 334 total all-purpose yards ... First Jayhawk to put up 200+ rushing yards and 100+ receiving yards in a single game ... at Texas Tech: Rushed the ball 24 times for 190 yards ... Game-long rushing play of 63 yards ... Averaged 7.9 yards per carry ... Caught four passes for eight yards ... Led both teams in allpurpose yards for the second straight week with 198 yards ... Texas: Rushed for 51 yards on 13 touches ... Surpassed 1,000 rushing yards for the season against the Longhorns (1,002) ... Arkansas: Lead the Jayhawks with 29 yards on nine carries.

2021: First Kansas freshman to ever win the Big 12 Offensive Player of the Week ... Ran for 707 yards including eight TD's off 158 carries ... Averaged 4.2 yards per carry ... Also had seven receptions for 57 yards including a touchdown ... Started eight out of 12 games ... South Dakota: Saw playing time in the season opener win over the Coyotes ... at Coastal Carolina: Contributed 11 carries for 40 yards and one touchdown ... Baylor: Saw playing time against the Bears ... Ran 33 yards on 10 carries ... at Duke: Registered first career start for the Jayhawks ... Had 17 rushes for 107 yards and one touchdown ... Personal best average of 6.3 yards per carry ... at lowa St.: Had 15 rushes for 83 yards ... Texas Tech: Saw playing time against the Red Raiders ...had 15 carries for 54 yards and one reception for seven yards ... Oklahoma: Contributed 23 carries for 100 yards and two touchdowns against the Sooners ... at Oklahoma State: Had nine carries for 25 yards... Kansas State: Ran for 62 yards off of 19 carries ... Had two catches for 13 yards ... at Texas: Racked up a season high 143 yards off of 24 carries and two receptions for 26 yards and one touchdown in the overtime win against the Longhorns ... at TCU: Registered eighth consecutive start ... Had one catch for 13 yards ... Ran for 59 yards and one touchdown off 14 carries.

High School: A Rivals.com and 247 Sports composite three-star recruit...Ranked as a top 1,000 recruit nationally by 247 Sports at No. 415 and as the 24th best running back in the country by Rivals...Consensus No. 1 recruit in the state of Kansas...Played for Coach Steve Rampy, and helped lead team to a 9-1 record...Named to the 2020 All-State Football Top 11 by the Topeka Capital-Journal...Named First-Team Class 6A All-State by the Capital-Journal... Named First-Team All-State by the Wichita Eagle...Rushed for more than 1,300 yards and added 20 touchdowns as a senior for the Lions.

Personal: Son of Freda and Ryan McPhail...Has one sister, Embree...Also drew interest from Nebraska, Kansas State, Oklahoma State and others...Plans to major in physical therapy.

Career Rushing Stats

Date	Opponent	No.	Yds.	TD	Avg.
9-3-21	South Dakota	1	2	0	2.0
9-10-21	at Coastal Carolina	11	40	1	3.6
9-18-21	Baylor	10	33	0	3.3
9-25-21	at Duke	17	107	1	6.3
10-2-21	at Iowa State	15	83	0	5.5
10-16-21	Texas Tech	15	54	0	3.6
10-23-21	Oklahoma	23	100	2	4.3
10-30-21	at Oklahoma State	9	25	0	2.8
11-6-21	Kansas State	19	62	0	3.3
11-13-21	at Texas	24	143	3	6.0
11-20-21	at TCU	14	59	1	4.2

2021	/	158	707	8	4.2
9-2-22	Tennessee Tech	4	108	2	27.0
9-10-22	at West Virginia	10	42	2	4.2
9-17-22	at Houston	14	54	0	3.9
9-24-22	Duke	9	54	0	6.0
10-1-22	Iowa State	12	75	0	6.2
10-8-22	TCU	15	88	0	5.9
10-15-22	at Oklahoma	12	84	1	7.0
10-22-22	at Baylor	10	32	1	3.2
11-5-22	Oklahoma State	32	224	1	7.0
11-12-22	at Texas Tech	24	190	0	7.9
11-19-22	Texas	13	51	0	3.9
11-26-22	at Kansas State	16	59	2	3.7
12-28-22	vs. Arkansas	9	29	0	3.2
2022		180	1,080	9	6.0
Career		338	1,797	17	5.3

Career Highs: Rushes - 32 (vs. Oklahoma State, 11-5-22), Yards - 224 (vs. Oklahoma State, 11-5-22).

Touchdowns - 3 (at Texas, 11-13-21), Long - 80 (vs. Tennessee Tech, 9-2-22).

Career Receiving Stats

Date	Opponent	No.	Yds.	TD	Avg.
10-16-21	Texas Tech	1	7	0	7.0
10-30-21	at Oklahoma State	1	-2	0	-2.0
11-6-21	Kansas State	2	13	0	6.5
11-13-21	at Texas	2	26	1	13.0
11-20-21	at TCU	1	13	0	13.0
2021		7	57	1	8.1
9-2-22	Tennessee Tech	1	10	0	10.0
9-10-22	at West Virginia	1	17	1	17.0
9-24-22	Duke	1	4	0	4.0
10-8-22	TCU	1	1	0	1.0
10-15-22	at Oklahoma	1	3	0	3.0
10-22-22	at Baylor	1	-2	0	-2.0
11-5-22	Oklahoma State	6	110	0	18.3
11-12-22	at Texas Tech	4	8	0	2.0
11-19-22	Texas	1/	-1	0	-1.0
11-26-22	at Kansas State	2	10	0	5.0
12-28-22	vs. Arkansas	2	23	0	11.5
2022		21	183	1	8.7
Career		28	240	2	8.6

Career Highs: Receptions - 6 (vs. Oklahoma State, 11-5-22), Yards - 110 (vs. Oklahoma State, 11-5-22 Touchdowns - 1 (Two Time, MR at West Virginia, (9-10-22), Long - 53 (vs. Oklahoma State, 11-5-22)





O.J. BURROUGHS

Safety | 5'10" | 185 | 2L | Junior Savannah, Ga. | IMG Academy

2022: Tennessee Tech: Made the start safety to open the season ... Contributed to the Jayhawks win with a tackle ... at West Virginia: Recorded three tackles (solo) in win over the Mountaineers ... at Houston: Recorded a tackle (solo) for the Jayhawks at safety ... Duke: Contributed in the Jayhawks win over the Blue Devils by recording five tackles (solo) ... Returned two punts for a total of 20 yards (long of 16) ... lowa State: Recorded three tackles (solo) and a pass breakup in win over the Cyclones ... TCU: Intercepted a pass against the Horned Frogs ... Compiled five tackles (two solo, three assisted) ... Assisted on a sack for a loss of a yard ... at Oklahoma: Recorded season-high seven tackles against the Sooners (three solo, four assisted) ... at Baylor: Recorded three solo tackles and a pass break-up against the Bears ... Oklahoma State: Started at safety for the Jayhawks ... at Texas Tech: Broke-up one pass attempt and recorded three solo tackles ... Texas: Recorded six solo tackles against the Longhorns ... Forced a fumble for his first of the season ... at Kansas State: Finished with four tackles, all being solo vs the Wildcats ... Arkansas: Had an interception ... Finished with eight total tackles (four solo, four assisted) against the Razorbacks.

2021: Freshman safety played in all 12 games for the Jayhawks ... Finished the season with 26 tackles (22 solo and four assisted) ... Along with one interception, two pass break-ups, and one forced fumble ... South Dakota: Contributed in the Jayhawks win over the Coyotes by recording two solo tackles and one pass deflection ... at Coastal Carolina: Saw playing time ... Did not record any stats ... Baylor: Recorded a season high of five tackles (four solo and one assisted) ... at Duke: Received first career start ... Made three tackles at safety (two solo and one assisted) against the Blue Devils ... at lowa State: recorded one tackle against the Cyclones ... Texas Tech: Saw playing time against the Red Raiders ...Tallied a pair of tackles (two assisted) ... Oklahoma: Made two tackles (one solo, one assisted) ... at Oklahoma State: Contributed an assisted tackle against the Cowboys and a pass deflection ... Kansas State: Recorded four tackles (solo) in the Sunflower Showdown and one interception ... at Texas: Saw playing time ... Had third 4+ tackle (solo) game of the season in the Jayhawks overtime win against the Longhorns and an interception ... at TCU: Saw playing time and tallied two tackles (solo) ... WVU: Saw playing time ... Did not record any stats.

High School: A 247 Sports and Rivals three-star recruit...Coached by Bobby Acosta at IMG Academy...IMG ranked No. 1 in the MaxPreps High School Football Rankings after posting a perfect 8-0 record in 2020...Posted 37 tackles, two tackles-for-loss, four interceptions, five passes defended and two forced fumbles in six games as a senior...In 13 games as a sophomore at Savannah Christian HS in 2018, collected 89 tackles in 13 games with 10 interceptions and two forced fumbles...Picked off two passes as a freshman.

Personal: Son of Omar Burroughs and Tiffany Barnard...Step son of Kris Burroughs...Also drew interest from Georgia Tech, Tennessee, Coastal Carolina and others.

Career Defensive Stats	areer	Def	ensive	Stats
------------------------	-------	-----	--------	-------

Curcu Deic	HISTYC Stats						
Date	Opponent	UA-At-TT	TFL	Sack	Int.	PD	FF/R
9-3-21	South Dakota	2-0-2	0-0	0-0	0	1	0/0
9-18-21	Baylor	4-1-5	0-0	0-0	0	0	1/0
9-25-21	at Duke	2-1-3	0-0	0-0	0	0	0/0
10-2-21	at Iowa State	1-0-1	0-0	0-0	0	0	0/0
10-16-21	Texas Tech	2-0-2	0-0	0-0	0	0	0/0
10-23-21	Oklahoma	1-1-2	0-0	0-0	0	0	0/0
10-30-21	at Oklahoma State	0-1-1	0-0	0-0	0	0	0/0
11-6-21	Kansas State	4-0-4	0-0	0-0	0	1	0/0
11-13-21	at Texas	4-0-4	0-0	0-0	1	0	0/0
11-20-21	at TCU	2-0-2	0-0	0-0	0	0	0/0
2021		22-4-26	0-0	0-0	1	2	1/0
9-2-22	Tennessee Tech	1-0-1	0-0	0-0	0	0	0/0
9-10-22	at West Virginia	3-0-3	0-0	0-0	0	0	0/0
9-17-22	at Houston	1-0-1	0-0	0-0	0	0	0/0
9-24-22	Duke	5-0-5	0-0	0-0	0	0	0/0
10-1-22	Iowa State	3-0-3	0-0	0-0	0	1	0/0
10-8-22	TCU	2-3-5	0.5-1	0-0	1	1	0/0
10-15-22	at Oklahoma	3-3-6	0-0	0-0	0	0	0/0
10-22-22	at Baylor	3-0-3	0-0	0-0	0	1	0/0
11-12-22	at Texas Tech	3-0-3	0-0	0-0	0	1	0/0
11-19-22	Texas	6-0-6	0-0	0-0	0	0	1/0
11-26-22	at Kansas State	4-0-4	0-0	0-0	0	0	0/0
12-28-22	vs. Arkansas	4-4-8	0-0	0-0	1	1	0/0
2022		38-11-49	0.5-1	0-0	2	5	1/0
Career		60-15-75	0.5-1	0-0	3	8	2/0

Career Highs: Tackles - 8 (vs. Arkansas, 12-28-22), Forced Fumbles - 1 (Two Times, MR vs. Texas, 11-19-22), Pass deflections - 1 (Eight times, MR vs. Arkansas, 12-28-22), Interceptions - 1 (Three Times, MR vs. Arkansas, 12-28-22).



DOUG EMILIEN

Wide Receiver | 6'1" | 190 | 1L | RS-Sophomore Topeka, Kan. | Topeka HS/Minnesota

2022: Duke: Did not record any stats ... Iowa State: Caught a pass on one target for 11 yards in win over the Cyclones ... TCU: Did not record any stats ... at Oklahoma: Did not record any stats ... at Baylor: Did not record any stats ... Arkansas: Caught his only target for a 10 yard TD.

2021 (at Minnesota): Appeared in two games for the Golden Gophers...Made his debut at Colorado and also played at Northwestern...Earned Academic All-Big Ten honors.

2020 (at Minnesota): Redshirted and did not appear in a game.

High School: Rated as a three-star recruit by Rivals.com and 247 Sports...Was ranked as No. 51 recruit in the state of Florida and the 63rd best receiver in the country by 247 Sports... Prepped at American Heritage High School...As a senior, posted 36 catches for 595 yards and 12 touchdowns in 10 games...Finished his junior season with 602 yards and five touchdowns... Played for former NFL cornerback Patrick Surtain at American Heritage.

Personal: Son of Gesta Momprevil...Has one sibling.

Career Receiving Stats

Date	Opponent	No.	Yds.	TD	Avg.
10-1-22	Iowa State	1	11	0	11.0
12-28-22	vs. Arkansas	1	10	1	10.0
2022		2	21	1	10.5
Career		2	21	1	10.5

Career Highs: Receptions - 1 (Two Times, MR vs. Arkansas, 12-28-22), Yards - 11 (vs. Iowa State, 10-1-22), Touchdowns - 1 (vs. Arkansas, 12-28-22), Long - 11 (vs. Iowa State, 10-1-22)



51



Career Honors: 2023: Big 12 Preseason Offensive Player of the Year, Preseason All-Big 12 First Team (Big 12), Preseason All-Big 12 First Team (Athlon), Preseason All-Big 12 Second Team (Phil Steele) ... 2022: Academic All-America Second Team, All-Big 12 Second Team (Coaches), AllState Sugar Bowl Manning Award Star of the Week (11/16) ... 2021 Big 12 All-Academic First Team.

2022: Tennessee Tech: Started at quarterback for the Jayhawks ... Completed 15-of-18 passes for 189 yards and one TD ... Scrambled for 29 yards and a TD on three rush attempts ... Recorded the longest pass completion of the game for 56 yards ... at West Virginia: Completed 18-of-29 passes for 219 yards and three TDs ... Completed a pass to eight different receivers ... 40-yard pass and completion for the game-long for the Jayhawks ... Led the team with 85 rushing yards on 12 carries, averaging 7.1 yards per rush ... at Houston: Completed 14-of-23 passes for 158 yards and three TDs ... Led both teams in rushing with 123 yards and two TDs ... Averaged 10.2 yards per carry ... Tallied five total touchdowns against the Cougars ... Recorded longest rush for 37 yards and longest pass completion for 60 yards ... Completed a pass to 11 different Jayhawks ... Named Walter Camp National Offensive Player of the Week ... Duke: Completed 19 passes on 23 attempts for 324 yards ... Logged five total TDs (four in the air, one on the ground) ... Rushed the ball for 83 yards on 11 carries ... Completed a pass to eight different receivers ... Punted the ball 33 yards to stick it inside of the 20-yard-line ... lowa State: Completed seven passes on 14 attempts for 93 yards ... Rushed the ball for 9 yards and a TD in win over the Cyclones ... TCU: Threw for 89 yards on 5-of-10 passing ... Rushed seven times for six yards ... Texas: Made the start at QB for the Jayhawks ... Threw for 230 yards on 17-of-26 passing ... Compiled two TDs through the air ... Completed a pass to nine different receivers ... Rushed the ball twice for 12 yards ... at Kansas State: Threw for 168 yards and was 20-of-32 passing ... Rushed for eight times for 51 yards and a TD vs the Wildcats ... Arkansas: Went 37-of-55 passing for 544 yards, a new KU Football record ... He also had six total TDs which was a new Liberty Bowl record ... Rushed fourteen times for 21 yards and had a rushing touchdown.

2021: The sophomore played in six out of the Jayhawks 12 games, earning starts in the last three ... Completed 81-of-117 pass attempts, good for 860 yards with seven touchdowns, and a 69.2% completion rate ... Rushed for three TDs throughout the season for 83 yards ... at Coastal Carolina: Went 3-of-5 for 49 yards along with two carries for 11 yards ... Baylor: Saw little playing time and attempted one pass with no completions ... Kansas State: Completed 13-of-19 pass attempts for 105 yards and one TD while rushing for three yards on two carries ... at Texas: Made first start of the season and rallied the Jayhawks to an overtime win of 57-56 over the Longhorns ... Also completed 21-of-30 passes for 202 yards and three TDs ... While rushing for 45 yards and one TD on 11 carries ... at TCU: Set a new career high by completing 22-of-30 passes good for 255 yards, two TDs, and one interception ... Had six carries for 37 yards and one TD ... Completed his longest pass of the season for 44 yards ... West Virginia: Finished the season with another highly efficient game against the Mountaineers ... Threw 22-of-32 for 249 yards, one TD, and two interceptions.

2020: The true freshman played in seven of KU's nine games this season, earning starts at QB in six ... Completed 76-of-152 pass attempts, good for 718 yards through the air with one throwing touchdown and a 50.0% completion rate ... Rushed for three TDs throughout the season to be the team's leader in rushing attempts with 73 carries and rushing TDs with his three ... On special teams, punted once during the season, which went for 34 yards. Coastal Carolina: Made his debut as a Jayhawk in the season-opening game ... Completed 1-of-2 pass attempts for a total of 13 yards ... at Baylor: In his first-career start at quarterback, completed a career-high 19-of-33 passes for 159 yards ... On the first drive of his collegiate career, led the Jayhawks down the field on an eight-play, 79-yard drive that resulted in a Pooka Williams Jr., touchdown ... Oklahoma State: Made his second-career start at quarterback vs. the Cowboys ... Completed 3-of-5 passes for two yards ... at Kansas State: Started his third-career game in Manhattan, throwing for a career-high 207 yards on 22-of-39 passing ... Scored the first touchdown of his Kansas career with an eight-yard rush in the second quarter ... The touchdown was the fifth of the season for the Jayhawks ... Also rushed for a career-high 27 yards on 17 carries ... Recorded the first punt of his career in the third quarter, picking up 34 yards ... Iowa State: The freshman quarterback's 36-yard pass to Luke Grimm in the second quarter was the longest passing play of the season and the fifth-longest play of the season for the Kansas offense ... His 13-yard rush in the third quarter was a career high, topping his 11yard run vs. Baylor ... Made his first start as an 18-year old; his previous three starts were when he was still just 17 years of age ... at Oklahoma: Completed 11-of-31 passes to his receivers at Oklahoma for a total of 115 yards on the afternoon ... TCU: One of six true freshmen to start on offense for the Jayhawks, he at QB ... His 48-yard touchdown pass in the first quarter to Kwamie Lassiter II was the first of his career and KU's longest passing play of 2020.

High School: Labeled a three star recruit by ESPN and 247 Sports ... Played under head coach Travis Clark at Lawndale HS in Lawndale, California ... As a junior, he competed 136-of-237 passes for 2,351 yards and 26 touchdowns, while also rushing for 940 yards and 10 touchdowns on 96 attempts ... Helped Lawndale to a 14-2 record in 2018.

Personal: Son of Starkey and Tyrone Daniels ... Plans to major in computer engineering ... Chose Kansas over offers from Middle Tennessee, Army, Louisiana-Lafayette, Air Force and more

Career Passing Stats

Date	Opponent	CmpAtt.	Pct.	Yds.	TD	Int	Rate
9-12-20	Coastal Carolina	1-2	50.0	13	0	0	104.6
9-26-20	at Baylor	19-33	57.6	159	0	0	98.0
10-3-20	Oklahoma State	3-5	60.0	2	0	0	63.4
10-24-20	at Kansas State	22-39	56.4	207	0	1	95.9
10-31-20	Iowa State	16-29	55.2	165	0	1	96.1
11-7-20	at Oklahoma	11-31	35.5	115	0	2	53.7
11-28-20	TCU	4-13	30.8	57	1	0	93.0
2020		76-152	50.0	718	1	4	86.6
9-10-21	at Coastal Carolina	3-5	60.0	49	0	0	142.3
9-18-21	Baylor	0-1	0.0	0	0	0	0.0
11-6-21	Kansas State	13-19	68.4	105	1	0	132.2
11-13-21	at Texas	21-30	70.0	202	3	0	159.6
11-20-21	at TCU	22-30	73.3	255	2	1	160.1
11-27-21	West Virginia	22-32	68.8	249	1	2	131.9
2021		81-117	69.2	860	7	3	145.6
9-2-22	Tennessee Tech	15-18	83.3	189	1	1	178.8
9-10-22	at West Virginia	18-29	62.1	219	3	0	159.6
9-17-22	at Houston	14-23	60.9	158	3	0	161.6
9-24-22	Duke	19-23	82.6	324	4	0	258.3
10-1-22	Iowa State	7-14	50.0	93	0	0	105.8
10-8-22	TCU	5-10	50.0	89	0	0	124.8
11-19-22	Texas	17-26	65.4	230	2	1	157.4
11-26-22	at Kansas State	20-32	62.5	168	0	0	106.6
12-28-22	vs. Arkansas	37-55	67.3	544	5	2	173.1
2022		152-230	66.1	2,014	18	4	162.0
Career		309-499	61.9	3,592	26	11	135.2

Career Highs: Completions - 37 (vs. Arkansas, 12-28-22), Attempts - 55 (vs. Arkansas, 12-28-22), Yards - 544 (vs. Arkansas, 12-28-22, Touchdowns - 5 (vs. Arkansas, 12-28-22), Rating - 258.3 (vs. Arkansas, 12-28-22), Long - 73 (vs. Duke, 9-24-22).

Career Rushing Stats

Date	Opponent	No.	Yds.	TD	Avg.
9-12-20	Coastal Carolina	2	-7	0	-3.5
9-26-20	at Baylor	14	23	0	1.6
10-3-20	vs. Oklahoma State	4	4	0	1.0
10-24-20	at Kansas State	17	27	2	1.6
10-31-20	Iowa State	16	36	1	2.3
11-7-20	at Oklahoma	16	-43	0	-2.7
11-28-20	TCU	5	-16	0	-3.2
2020		74	24	3	0.3
9-10-21	at Coastal Carolina	2	-11	0	-5.5
11-6-21	Kansas State	2	3	0	1.5
11-13-21	at Texas	11	45	1	4.1
11-20-21	at TCU	6	37	1	6.2
2021		21	74	2	3.5
9-2-22	Tennessee Tech	3	29	1	9.7
9-10-22	at West Virginia	12	85	0	7.1
9-17-22	at Houston	12	123	2	10.2
9-24-22	Duke	11	89	1	8.1
10-1-22	Iowa State	8	9	1	1.1
10-8-22	TCU	7	6	0	0.9
11-19-22	Texas	2	12	0	6.0
11-26-22	at Kansas State	8	51	1	6.4
12-28-22	vs. Arkansas	14	21	1	1.5
2022		77	425	7	5.5
Career		183	528	13	2.9

Career Highs: Rushes - 17 (at Kansas State, 10-24-20), Yards - 123 (Houston, 9-17-22), Touchdowns - 2 (Two Times, MR at Houston, 9-17-22), Long - 37 (at Houston, 9-17-22).



TAIWAN BERRYHILL

Linebacker | 6'2" | 230 | 3L | Junior New Orleans, La. | St. Augustine HS

2022: Tennessee Tech: Recorded three solo tackles, one for a loss of two yards in season-opener ... at West Virginia: Logged three assisted tackles against the Mountaineers, one for a loss of three yards ... at Houston: Made three tackles (two solo, one assisted) in win over the Cougars ... Tallied a sack (solo) for a loss of three yards ... Duke: Did not record any stats ... lowa State: Recorded three tackles (two solo, one assisted) ... Sacked the Cyclones once for a loss of 10 yards ... TCU: Made three tackles (one solo, two assisted) ... at Oklahoma: Recorded six tackles against the Sooners (three solo, three assisted) ... at Baylor: Made three tackles (one solo, two assisted) ... Oklahoma State: Made a solo tackle ... at Texas Tech: Recorded eight tackles (seven solo, one assisted) ... Made a TFL for three yards ... Texas: Compiled four tackles (three solo, one assisted) ... Broke-up a pass attempt ... at Kansas State: Finished with two tackles, both being solo ... Also had a sack vs the Wildcats ... Arkansas: Finished with seven total tackles (two solo, five assisted)

2021: Saw playing time in all 12 of KU's games as a sophomore ... Started the first four games for the Jayhawks ... Tallied 31 tackles (14 solo, 17 assisted) ... South Dakota: Made two tackles (solo) ... at Coastal Carolina: Posted four tackles (two solo, two assisted) ... Baylor: Recorded three tackles (two solo, one assisted) against the Bears ... at Duke: Made season high six tackles (two solo, four assisted) ... at lowa State: Saw playing time ... Did not record any stats ... Texas Tech: Saw action against the Red Raiders making four tackles (one solo, three assisted) ... Oklahoma: Collected two tackles (two assisted) ... at Oklahoma State: Contributed four tackles (two solo, two assisted) against the Cowboys ... Kansas State: Made one solo tackle ... at Texas: Saw action ... Did not record any stats ... at TCU: Tallied four tackles (two solo, two assisted) against the Horned Frogs ... West Virginia: Made one assisted tackle.

2020: Played in the final five games of the season with one start at Texas Tech ... Collected five total tackles in his playing time, three of the solo variety and two assisted. at Kansas State: Made his Jayhawk debut in Manhattan during the Dillons Sunflower Showdown ... Iowa State: Recorded his first-career tackle (a solo) against the Cyclones ... at Oklahoma: Played in his third-straight game against the Sooners, assisting on one tackle ... TCU: Set career highs in both solo tackles and total tackles with two ... at Texas Tech: Earned his first start of the season in Lubbock, at the LB position ... One of 11 true freshmen who have now started a game throughout the season for KU ... Assisted on one tackle before having to leave the game early due to injury.

High School: Rated as a three star recruit by Rivals.com, 247 Sports and ESPN ... Ranked as the No. 39 recruit in the state of Louisiana, according to Rivals ... Played under head coach Kenneth Dorsey Jr., at St. Augustine HS ... Started at linebacker as a junior for St. Augustine HS, where he recorded 40 total tackles with three sacks and four tackles-for-loss ... Helped St. Augustine into the second round of the Division I playoffs in 2018.

Personal: Son of Maria Andrade and Taiwan Berryhill ... Plans to major in business ... Chose Kansas over offers from Arkansas, Colorado State, Indiana, Tennessee and Memphis, among others

Career Defensive Stats

							/-
Date	Opponent	UA-At-TT	TFL	Sack	Int.	PD	FF/R
10-31-20	Iowa State	1-0-1	0-0	0-0	0	0	0/0
11-7-20	at Oklahoma	0-1-1	0-0	0-0	0	0	0/0
11-28-20	TCU	2-0-2	0-0	0-0	0	0	0/0
12-5-20	at Texas Tech	0-1-1	0-0	0-0	0	0	0/0
2020		3-2-5	0-0	0-0	0	0	0/0
9-3-21	South Dakota	2-0-2	0-0	0-0	0	0	0/0
9-10-21	at Coastal Carolina	2-2-4	0-0	0-0	0	0	0/0
9-25-21	at Duke	2-4-6	0-0	0-0	0	0	0/0
10-16-21	Texas Tech	1-3-4	0-0	0-0	0	0	0/0
10-23-21	Oklahoma	0-2-2	0-0	0-0	0	0	0/0
10-30-21	at Oklahoma State	2-2-4	0-0	0-0	0	0	0/0
11-6-21	Kansas State	1-0-1	0-0	0-0	0	0	0/0
11-20-21	at TCU	2-2-4	0-0	0-0	0	0	0/0
2021		15-16-31	0-0	0-0	0	0	0/0
9-2-22	Tennessee Tech	3-0-3	1.0-2	0-0	0	0	0/0
9-10-22	at West Virginia	0-3-3	0.5-3	0-0	0	0	0/0
9-17-22	at Houston	2-1-3	1.0-3	1.0-3	0	0	0/0
10-1-22	Iowa State	2-1-3	1.0-10	1.0-10	0	0	0/0
10-8-22	TCU	1-2-3	0-0	0-0	0	0	0/0
10-15-22	at Oklahoma	3-3-6	0-0	0	0	0	0/0

Career		45-37-82	C 0 1F	2.0-13	0	1	0/0
2022		28-18-46	6.0-15	2.0-13	0	1	0/0
12-28-22	vs. Arkansas	2-5-7	0-0	0-0	0	0	0/0
11-26-22	at Kansas State	2-0-2	1.0-1	0-0	0	0	0/0
11-19-22	Texas	3-1-4	0-0	0-0	0	1	0/0
11-12-22	at Texas Tech	7-1-8	1.0-3	0-0	0	0	0/0
11-5-22	Oklahoma State	1-0-1	0-0	0-0	0	0	0/0
10-22-22	at Baylor	1-2-3	1.0-3	0-0	0	0	0/0

Career Highs: Tackles - 8 (at Texas Tech, 11-12-22), Tackles for loss - 1.0 (Five Times, MR at Kansas State, 11-26-22), Sacks - 1.0 (Two Times, MR vs. Iowa State (10-1-22), Pass Deflections - 1 (vs. Texas, 11-19-22).



TREVOR WILSON

Wide Receiver | 5'11" | 200 | 2L | RS-Junior Tallahassee, Fla. | Amos P. Godby HS

2022: at Baylor: Made season debut against the Bears ... Grabbed two catches for 52 yards ... Caught the game-long 47 yard play ... Returned a kickoff for two yards.

2021: Saw playing time in all 12 games for the Jayhawks, while starting seven of those ... With 426 all-purpose yards, he posted 27 receptions for 364 yards and one TD ... Rushed for 42 yards off of seven carries ... Returned a single kick for 20 yards ... Posted two tackles (one solo, one assisted) ... He also punted twice for 85 yards, with 43 yards being the longest ... South Dakota: Had five catches for 50 yards in the win against the Coyotes ... at Coastal Carolina: Started against the Chanticleers ... Had one reception for 39 yards ... Baylor: Caught first career TD for KU off of a 5-yard reception ... Had one rush for 14 yards ... at Duke: Set new season high and career high catching five passes for 122 yards ... at lowa State: Made three catches for 55 yards ... Texas Tech: Started for fifth consecutive game ...Tallied two receptions for 16 yards ... Also had one rush for four yards against the Red Raiders ... Oklahoma: Saw action against the Sooners recording two rushes for four yards ... at Oklahoma State: Contributed two rushes for four yards and one kick-off return for 20 yards ... Kansas State: Had four carries for 53 yards ... at Texas: Made two catches for 12 yards ... Also had one rush for three yards in the 57-56 overtime win against the Longhorns ... at TCU: Saw playing time for KU ... West Virginia: Made two receptions for eight yards ... Had two rushes for 17 yards.

2020 (at Buffalo): Saw action in seven games for the Bulls...Totaled 16 catches for 319 yards and three touchdowns on the season...Finished the season with three catches for 50+ yards... Posted a 100-yard effort against Miami (Ohio) with two catches for 103 yards, including a 78-yard touchdown catch...Also notched a touchdown against Akron...Posted a career-high six catches for 118 yards against Ball State.

2019 (at Buffalo): Redshirted. Did not see game action.

High School: Prepped at Amos P. Godby High School...Had 33 catches for 972 yards and 12 touchdowns as a senior...Named First-Team All-Big Bend...Helped guide his team to an 11-1 record and playoff appearance as a senior...Team advanced to the Class 5A Regional Semifinals.

Career Receiving Stats

Date	Opponent	No.	Yds.	TD	Avg.
9-3-21	South Dakota	5	50	0	10.0
9-10-21	at Coastal Carolina	1	39	0	39.0
9-18-21	Baylor	1	5	1	5.0
9-25-21	at Duke	5	122	0	24.4
10-2-21	at Iowa State	3	55	0	18.3
10-16-21	Texas Tech	2	16	0	8.0
10-30-21	at Oklahoma State	2	4	0	4.0
11-6-21	Kansas State	4	53	0	13.3
11-13-21	at Texas	2	12	0	6.0
2021		23	344	1	15.0
10-22-22	at Baylor	2	52	0	26.0
2022		2	52	0	26.0
Career		29	416	1	14.3

Career Highs: Receptions - 5 (Twice, MR at Duke, 9-25-21), Yards - 122 (at Duke, 9-25-21), Touchdowns - 1 (vs. Baylor, 9-18-21), Long - 45 (at Duke, 9-25-21).

53

Career Rushing Stats

Date	Opponent	No	o. Yds	s. TD	Avg.
9-18-21	Baylor	1	14	0	14.0
10-16-21	Texas Tech	1	4	0	4.0
10-23-21	Oklahoma	2	4	0	2.0
11-13-21	at Texas	1	3	0	3.0
2021		5	25	0	5.0
Career		5	25	0	5.0

Career Highs: Rushes - 1 (Two times, MR vs. Texas Tech, 10-16-21), Yards - 14 (vs. Baylor, 9-18-21)



GAGE KEYS

Defensive Line | 6'5" | 280 | TR | RS-Sophomore Hilliard, Ohio | Hilliard Davidson HS/Minnesota

Career Honors: 2021: Academic All-Big Ten

2022 (at Minnesota): Made his Minnesota debut and totaled one tackle against New Mexico State ... Competed against Western Illinois and Colorado ... Had one tackle at Michigan State ... Registered three tackles against Purdue ... Saw playing time at Illinois ... Saw action against lowa.

2021 (at Minnesota): Did not see any game action ... Was named Academic All-Big Ten.

2020 (at Minnesota): Did not see any game action.

High School: Played for Hilliard Davidson High School in Hilliard, Ohio ... Wore No. 2 for the Wildcats ... As a senior, recorded 60 tackles, including 20 tackles for loss ... 2019 Ohio Under Armour All-America Camp attendee ... Also competed in basketball ... Coached by Brian White ... Consensus three-star recruit ... No. 22 ranked recruit in Ohio and No. 34 ranked strong side defensive end in the country by 247Sports.

Personal: Son of Daric and Neeley Keys ... Has one sibling, Maci ... Father, Daric, played college basketball at Wake Forest, while mother, Neeley, played college softball at Indiana.





KWINTON LASSITER

Cornerback | 5'11" | 185 | RS | RS-Junior Chandler, Ariz. | Free State HS

2022: Tennessee Tech: Recorded a solo tackle against the Golden Eagles ... Duke: Did not record any stats ... Iowa State: Did not record any stats ... TCU: Did not record any stats ... Texas: Recorded a solo tackle against the Longhorns ... at Kansas State: Finished with one solo tackle vs the Wildcats.

2020-21: Played in two games during the 2021 season, recording four tackles ... Made his KU debut against South Dakota, recording one tackle ... Tallied a solo tackle on the road at Duke.

2019-20 (at Butler CC): Played in five games at Butler Community College, tallying four tackles and one interception.

2018-19 (at Butler CC): Played in four games as a freshman for Butler, recording four tackles, including one for loss.

Personal: Son of Ericka and the late Kwamie Lassiter ... Father, Kwamie, played at KU from 1992-94, helping lead the Jayhawks to a win in the 1992 Aloha Bowl ... Father played in the NFL for the Arizona Cardinals (1995–2002), San Diego Chargers (2003) and St. Louis Rams (2004) ... Has five brothers: Eric, KaVon, Darius, Kwamie and Kwincy ... Also has two sisters: Devon and Darian ... His brother, Kwamie, played for KU from 2016-21 and currently plays in the NFL for the Cincinnati Bengals.

Career Defensive Stats

Date	Opponent	UA-At-TT	TFL	Sack	Int.	PD	FF/R		
9-2-22	Tennessee Tech	1-0-1	0-0	0-0	0	0	0/0		
11-19-22	Texas	1-0-1	0-0	0-0	0	0	0/0		
11-26-22	at Kansas State	1-0-1	0-0	0-0	0	0	0/0		
2022		3-0-3	0-0	0-0	0	0	0/0		
Career		3-0-3	0-0	0-0	0	0	0/0		
Career High	Caraca Higher Tackles 1 (Three Times MD at Vancas State 11 26 22)								

Career Highs: Tackles - 1 (Three Times, MR at Kansas State, 11-26-22)



JASON BEAN

Quarterback | 6'3" | 195 | 2L | RS-Senior Mansfield, Texas | Lake Ridge HS

2022: Tennessee Tech: Rushed for 16 yards and a TD on two attempts ... Completed one pass on one attempt for 16 yards ... Duke: Rushed the ball one time for a yard in win over the Blue Devils ... Iowa State: Completed a pass for eight yards and rushed the ball for two yards in win over the Cyclones ... TCU: Played QB for the Jayhawks in the second half ... Threw for 262 yards on 16-of-24 passing with four TDs ... Rushed the ball for 34 yards on seven carries ... at Oklahoma: Threw for 265 yards and four TDs on 16-of-27 completions ... Completed a pass to seven different receivers ... Rushed the ball 10 times for 41 yards against the Sooners ... at Baylor: Completed 16-of-27 passes for 232 yards and a TD ... Rushed for 28 yards and a TD on eight carries ... Punted once for 41 yards and stuck it inside the 20 ... Oklahoma State: Threw for 18-of-23 with 203 yards and 2 TDs ... Rushed the ball for 93 yards and a TD on four carries ... Game-long 73-yard touchdown run ... Did not turn the ball over or allow a sack against the Cowboys ... at Texas Tech: Completed 17-of-28 passes for 270 yards and three TDs ... Recorded game-long pass completion of 66 yards on fourth down ... Kept the ball on the ground four times for 10 yards and a TD ... Has nine total TDs in the last three games ... Texas: Threw for 12 yards on one-of-three passing ... at Kansas State: 1-of-1 passing for a 12 yard gain and had a target.

2021: Started the first nine games for the Jayhawks ... Set career highs in passing yards, attempts and completions at Duke ... Completed 102-of-182 passes for 1,252 yards, six touchdowns, while rushing 92 times for 400 yards and two touchdowns ... South Dakota: Made first career start at KU ... Threw 17-26 for 163 yards and two touchdowns ... Rushed 15 times for 54 yards ... at Coastal: Completed 12-23 for 189 yards, while rushing 13 times for 102 yards and two touchdowns ... Baylor: Went 8-17 for 57 yards and one touchdown ... at Duke: Posted 19-32 passes for 323 yards and 2 touchdowns while rushing 15 times for 51 yards ... at lowa State: Made 10-20 passes for 120 yards and rushed 5 times for 19 yards ... Texas Tech: Completed 11-21 passes for 80 yards ... Oklahoma: Recorded 17-23 pass completions for 246 yards and one touchdown, while rushing 14 times for 59 yards ... at Oklahoma State: Completed 3-10 passes for 10 yards ... Kansas State: Threw 5-9 for 64 yards and rushed three

times for 13 yards ... at West Virginia: Saw playing time ... Did not record any stats.

2020 (at North Texas): Completed 79-145 passes for 1131 yards, 14 touchdowns and five interceptions while also rushing 56 times for 346 yards and five touchdowns while appearing in eight games and making seven starts...Completed 21-36 passes for 251 yards, two touchdowns and an interception while rushing 13 times for 10 yards in the Myrtle Beach Bowl vs. Appalachian State on 12/21...Named Conference USA Offensive Player of the Week, earned a spot on the Davey O'Brien Award Great 8 list was named a Manning Award Star of the Week and was named the Earl Campbell Tyler Rose Award Player of the Week after his week seven performance at Middle Tennessee.

2019 (at North Texas): Completed 22-35 passes for 176 yards, an average of 25.1 yards per game, three touchdowns, three interceptions and a 62.9 completion percentage in seven appearances, also added 80 yards rushing on 13 attempts, an average of 6.2 yards a carry.

2018 (at North Texas): Redshirted his first season on campus after appearing in just one game for the Mean Green during his first season on campus...Made his collegiate debut vs. Utah State in the New Mexico Bowl on 12/15, carrying four times for 14 yards and going 0-2 passing with an interception.

High School: Prepped at Lake Ridge HS... Rated a three-star prospect by 247Sports composite rankings and 247Sports...Passed for 1,682 yards and 20 touchdowns, and rushed for 694 yards and three touchdowns for a Class 5A Division I state quarterfinalist as a senior...Passed for 2,956 yards and 29 touchdowns, and rushed for 530 yards and seven touchdowns as a junior... Second-team all-district 10-5A selection as a junior.

Career Passing Stats

Date	Opponent	CmpAtt.	Pct.	Yds.	TD	Int	Rate
9-3-21	South Dakota	17-26	65.4	163	2	0	143.4
9-10-21	at Coastal Carolina	12-23	52.2	189	0	0	121.2
9-18-21	Baylor	8-17	47.1	57	1	0	94.6
9-25-21	at Duke	19-32	59.4	323	2	2	152.3
10-2-21	at Iowa State	10-20	50.0	120	0	1	90.4
10-16-21	Texas Tech	11-21	52.4	80	0	1	74.9
10-23-21	Oklahoma	17-23	73.9	246	1	0	178.1
10-30-21	at Oklahoma State	3-10	30.0	10	0	2	-1.6
11-6-21	Kansas State	5-9	55.6	64	0	0	115.3
2021		102-181	56.4	1,252	6	6	118.8
9-2-22	Tennessee Tech	1-1	100.0	16	0	0	234.4
10-1-22	Iowa State	1-1	100.0	8	0	0	167.2
10-8-22	TCU	16-24	66.7	262	4	1	205.0
10-15-22	at Oklahoma	16-27	59.3	265	4	2	175.8
10-22-22	at Baylor	16-27	59.3	232	1	0	143.7
11-5-22	Oklahoma State	18-23	78.3	203	2	0	181.1
11-12-22	at Texas Tech	17-28	60.7	270	3	1	169.9
11-19-22	Texas	1-3	33.3	12	0	0	66.9
11-26-22	at Kansas State	1-1	100.0	12	0	0	200.8
12-28-22	vs. Arkansas	0-1	00.0	0	0	0	0.00
2022		87-136	64.0	1,280	14	4	171.1
Career		189-318	59.4	2,532	20	10	139.6

Career Highs: Completions - 19 (at Duke, 9-25-21), Attempts - 32 (at Duke, 9-25-21), Yards - 323 (at Duke, 9-25-21), Touchdowns - 4 (Two times, MR at Oklahoma, 10-15-22), Rate -234.4 (vs. Tennessee Tech, 9-2-22).

Career Rushing Stats

Date	Opponent	No.	Yds.	TD	Avg.
9-3-2021	South Dakota	15	54	0	3.6
9-10-21	at Coastal Carolina	13	102	2	7.8
9-18-21	Baylor	12	62	0	5.2
9-25-21	at Duke	15	51	0	3.6
10-2-21	at Iowa State	Г	19	0	3.8
10-16-21	Texas Tech	5	14	0	2.8
10-21-21	Oklahoma	14	59	0	4.2
10-30-21	at Oklahoma State	0	24	0	2.7
11-6-21	Kansas State	3	13	0	4.3
11-20-21	at TCU	1	1	0	1.0
2021		92	402	2	4.4
9-2-22	Tennessee Tech	2	16	1	8.0
9-24-22	Duke	1	1	0	1.0
10-1-22	Iowa State	2	2	0	1.0
10-8-22	TCU	7	34	0	4.9
10-15-22	at Oklahoma	10	41	0	4.1
10-22-22	at Baylor	ρ	25	1	3.1
11-5-22	Oklahoma State	4	93	1	23.2
11-12-22	at Texas Tech	4	10	1	2.5
2022		38	222	4	5.8
Career		130	622	6	4.8
	he Pushos - 15 (Two times MP a				

Career Highs: Rushes - 15 (Two times, MR at Duke, 9-25-21), Yards - 102 (at Coastal Carolina, 9-10-21), Touchdowns - 2 (at Coastal Carolina, 9-10-21), Long - 73 (vs. Oklahoma State, 11-5-22).



AUSTIN BOOKER

Defensive Line | 6'6" | 245 | TR | RS-Sophomore Greenwood, Ind. | Center Grove HS

2022 (at Minnesota): Made his Minnesota debut against Colorado and had one tackle for loss ... Saw playing time against Rutgers ... Played at Nebraska ... Made one tackle against Northwestern ... Saw game action against lowa and at Wisconsin.

2021 (at Minnesota): Did not see game action.

High School: Attended Center Grove High School in Greenwood, Indiana ... Wore No. 94 for the Trojans ... Helped lead his team to the 2020 Class 6A Indiana state title ... As a junior, recorded 67 tackles and eight sacks ... Consensus three-star recruit ... Also played basketball ... Coached by Eric Moore ... Ranked as the No. 31 strong-side defensive end in the nation and the No. 9 overall recruit in Indiana by 247Sports.

Personal: Son of Duaine and Katie Booker ... Has two siblings, Ariana and Aubrie ... Father, Duaine, played college football at Liberty University and Taylor University ... Mother, Katie, played college basketball at Taylor University.



JAYSON GILLIOM

Safety | 6'2" | 215 | 1L | RS-Sophomore Suwanee, Ga. | North Gwinnett HS

2022: Did not see any game action, red-shirted.

2021: True Freshman who saw playing time in all 12 games for the Jayhawks, while starting three of those games ... Had 18 tackles (14 solo, four assisted) and one pass break up ... South Dakota: Saw his first playing time in the season opener, recording a season high two tackles (both solo) ... at Coastal Carolina: Saw action, did not record any stats ... Baylor: Posted one solo tackle against the Bears ... at Duke: Contributed against the Blue Devils, did not record any stats ... at lowa State: Made first start of the season against the Cyclones ... Madeonel solo tackle ... Texas Tech: Tallied two tackles (one solo, one assisted) ... Oklahoma: Saw action against the Sooners ... Made two tackles (one solo, one assisted) ... at Oklahoma State: Recorded two tackles (both solo) ... Kansas State: Posted a tackle (solo) against the Wildcats ... at Texas: Contributed to the Jayhawks 57-56 overtime win over the Longhorns ... Made one solo tackle ... at TCU: Recorded two tackles (solo) for the Jayhawks ... West Virginia: Saw action against the Mountaineers ... Tallied a new season high and career high of five tackles (three solo, two assisted).

High School: A 247 Sports composite three-star recruit...Helped lead North Gwinnett Bulldogs to 9-4 record in 2020 and a top 20 ranking in the state of Georgia...Totaled 31 tackles as a senior with a pair of tackles-for-loss...Had a 98-yard interception return for a touchdown against McEachern HS...Had 55 tackles and three tackles-for-loss as a junior in 2019 with 16 passes defended and one interception...Began his high school career at Alpharetta before transferring to North Gwinnett.

Personal: Son of Rob and Brienna Gilliom...Has one brother, Robby Jr.,...Also drew interest from Navy, California, Connecticut and others.

Career Defensive Stats

Date	Opponent	UA-At-TT	TFL	Sack	Int.	PD	FF/R
9-3-21	South Dakota	2-0-2	0-0	0-0	0	0	0/0
9-18-21	Baylor	1-0-1	0-0	0-0	0	0	0/0
10-2-21	at Iowa State	1-0-1	0-0	0-0	0	0	0/0
10-16-21	Texas Tech	1-1-2	0-0	0-0	0	0	0/0
10-23-21	Oklahoma	1-0-1	0-0	0-0	0	0	0/0
10-30-21	at Oklahoma State	2-0-2	0-0	0-0	0	0	0/0
11-6-21	Kansas State	1-0-1	0-0	0-0	0	0	0/0
11-13-21	at Texas	1-0-1	0-0	0-0	0	0	0/0
11-20-21	at TCU	2-0-2	0-0	0-0	0	0	0/0
2021		12-1-13	0-0	0-0	0	0	0/0
Career		12-1-13	0-0	0-0	0	0	0/0
Career High	Tackles 2 (Faur times	MD at TCU 11	20 21)				

55

Career Highs: Tackles - 2 (Four times, MR at TCU, 11-20-21).



Career Honors: 2021: Academic All-Big 12 Football First Team.

2022: Tennessee Tech: Was targeted twice for two catches and 27 yards in season debut ... at West Virginia: Led the Jayhawks with six catches on seven targets for 66 yards in win over the Mountaineers ... at Houston: Recorded two catches for six yards in win over the Cougars ... Grabbed a touchdown in the second quarter to give Kansas the lead ... Duke: Led Kansas in receptions with four on five targets for 63 yards and a TD ... Averaged 12.6 yards-per-catch ... lowa State: Led the Jayhawks in receptions with 46 yards on four catches ... TCU: Caught six passes on eight attempts for 73 yards and a TD ... Led the Jayhawks in receptions for third straight game ... at Oklahoma: Caught a pass for 19 yards against the Sooners ... Oklahoma State: Brought in seven catches on seven targets for 65 yards against the Cowboys ... at Texas Tech: Grabbed three catches on six targets for 29 yards and a TD ... Texas: Reeled in three catches for 22 yards and a TD ... at Kansas State: Finished with three catches for 48 yards ... Arkansas: Finished the game vs the Razorbacks with a team high ten catches for 167 yards and a TD.

2021: Saw playing time in 10 of KU's 12 games, while starting six of those games ... With 376 all-purpose yards, he had 22 receptions for 349 yards and three TDs ... South Dakota: Started against the Coyotes ... Collected 27 yards on a kick-return ... at Coastal Carolina: Saw action for the Jayhawks ... Set new season and career highs of five receptions for 75 yards ... Baylor: Made two catches for 25 yards ... at Duke: Contributed for KU, did not record any stats ... at lowa State: Made one catch for 22 yards ... Texas Tech: Posted three catches for 33 yards and one TD ... Oklahoma: Tallied three catches for 50 yards and one TD ... at Oklahoma State: Saw action against the Cowboys ... Did not record any stats ... Kansas State: Did not see game action ... at Texas: Did not see game action ... at Texas: Did not see game action ... at TCU: Recorded four catches for 39 yards and one TD ... West Virginia: Tallied four catches for 105 yards against the Mountaineers.

2020): Came on strong at the end of the season, making five of his six season appearances in the final five games of the year ... Earned two-consecutive starts at WR, at OU and vs. TCU . Third on the team with 19 receptions for the year and second among the KU receivers with 255 yards accumulated through the air ... Averaged 13.4 yards per catch, with a long reception of 37 yards ... In a three-way tie for the team lead in receiving touchdowns with two for the season ... On the ground, carried the ball three times for a net gain of 10 yards ... Contributed one solo tackle and forced a fumble to round out his season stats. Oklahoma State: Made his collegiate debut against OSU, but did not record any stats ... at Kansas State: Recorded his first statistics of the season in the Dillons Sunflower Showdown, catching one pass from fellow freshman quarterback, Jalon Daniels, for 28 yards ... It marked the Jayhawks' longest reception of the day ... Iowa State: Playing in his third game in the Crimson and Blue, set career highs in receiving yards with 53 and receptions with four ... His 36-yard reception in the second quarter was a season high, breaking the 28-yard reception he had at Kansas State ... at Oklahoma: Forced the first fumble of his career on an Oklahoma interception return, which Earl Bostick Jr., recovered for Kansas ... His forced fumble was the first by an offensive player since Josh Ford, a wide receiver, forced a fumble against Rice (9-8-2012) ... Set a career high with 61 receiving yards, besting his 53-yard performance vs. Iowa State on four receptions, while adding two rushing attempts for 12 yards ... TCU: One of six true freshmen to start on offense for KU against the Horned Frogs ... It was his second-straight start at WR for the Jayhawks ... Caught his first-career touchdown on a 14-yard pass from Miles Kendrick with 20 seconds left in the first half ... Hauled in his second touchdown of the game on another throw from Kendrick, becoming the first KU receiver with multiple touchdown receptions in a game this season and the first since Stephon Robinson Jr., caught two against Texas Tech in 2019 ... Tied a career high in receptions and set a career high receiving yards with four receptions for 72 yards ... His previous best came against OU last week when he put up 61 yards on four receptions ... at Texas Tech: Played in his sixth game of the season in Lubbock ... Set a career high in receptions with six, hauling in those six passes for 41 yards.

High School: Ranked as the No. 7 wide receiver in the state of Missouri, according to Max Preps ... Rated as a three star recruit by Rivals.com, 247 Sports and ESPN ... Chosen as a finalist for the Thomas A. Simone award (Most Outstanding high school football player in the Kansas City Metropolitan Area) and the Otis Taylor Award (Most Outstanding wide receiver/tight end in the Kansas City Metropolitan area) ... Played in 33 games as a wide receiver for Raymore-Peculiar High School in Peculiar, Missouri, where he recorded 853 receiving yards and 10 touchdowns in 2019... Had 2,443 career receiving yards and 559 career rushing yards in three seasons at Ray-Pec.

Personal: Son of Todd and Pepper Grimm ... Has one sister, Maddi.

Date Opponent No. Yds. TD Avg. 10-24-20 at Kansas State 1 28 0 28.0 10-31-20 lowa State 4 53 0 13.3 11-7-20 at Oklahoma 4 61 0 15.3 11-28-20 TCU 4 72 2 18.0 12-5-20 at Texas Tech 6 41 0 6.8 2020 19 255 2 13.4 9-10-21 at Coastal Carolina 5 75 0 15.0 9-18-21 Baylor 2 25 0 12.5 9-18-21 Baylor 2 25 0 12.5 0-18-21 Baylor 2 25 0 12.5 10-2-21 at lowa State 1 22 25 0 12.5 11-20-21 at TCU 4 39 1 9.8 24 3 13.6	Career Rece	iving Stats				
10-31-20 lowa State 4 53 0 13.3 11-7-20 at Oklahoma 4 61 0 15.3 11-28-20 TCU 4 72 2 18.0 12-5-20 at Texas Tech 6 41 0 6.8 2020 19 255 2 13.4 9-10-21 at Coastal Carolina 5 75 0 15.0 9-18-21 Baylor 2 25 0 12.5 10-2-21 at lowa State 1 22 0 22.0 10-16-21 Texas Tech 3 33 1 11.0 10-2-3-21 Oklahoma 3 50 1 16.7 11-20-21 at TCU 4 39 1 9.8 2021 18 244 3 13.6 9-2-2-22 Tennessee Tech 2 27 0 13.5 9-10-22 at West Virginia 6 66 <td< th=""><th>Date</th><th>Opponent</th><th>No.</th><th>Yds.</th><th>TD</th><th>Avg.</th></td<>	Date	Opponent	No.	Yds.	TD	Avg.
I1-7-20 at Oklahoma 4 61 0 15.3 I1-28-20 TCU 4 72 2 18.0 I2-5-20 at Texas Tech 6 41 0 6.8 2020 19 255 2 13.4 9-10-21 at Coastal Carolina 5 75 0 15.0 9-18-21 Baylor 2 25 0 12.5 10-2-21 at lowa State 1 22 0 22.0 10-16-21 Texas Tech 3 33 1 11.0 10-2-3-21 Oklahoma 3 50 1 16.7 11-20-21 at TCU 4 39 1 9.8 2021 Tennessee Tech 2 27 0 13.5 9-10-22 at West Virginia 6 66 0 11.0 9-17-22 at Houston 2 6 1 3.0 9-24-22 Duke 5 63<	10-24-20	at Kansas State	1	28	0	28.0
I1-28-20 TCU 4 72 2 18.0 I2-5-20 at Texas Tech 6 41 0 6.8 2020 19 255 2 13.4 9-10-21 at Coastal Carolina 5 75 0 15.0 9-18-21 Baylor 2 25 0 12.5 10-2-21 at lowa State 1 22 0 22.0 10-16-21 Texas Tech 3 33 1 11.0 10-23-21 Oklahoma 3 50 1 16.7 11-20-21 at TCU 4 39 1 9.8 2021 Tennessee Tech 2 27 0 13.5 9-2-22 Tennessee Tech 2 27 0 13.5 9-10-22 at West Virginia 6 66 0 11.0 9-17-22 at House 5 63 1 12.6 9-17-22 buke 5 63	10-31-20	Iowa State	4	53	0	13.3
12-5-20 at Texas Tech 6 41 0 6.8 2020 19 255 2 13.4 9-10-21 at Coastal Carolina 5 75 0 15.0 9-18-21 Baylor 2 25 0 12.5 10-2-21 at lowa State 1 22 0 22.0 10-16-21 Texas Tech 3 33 1 11.0 10-23-21 Oklahoma 3 50 1 16.7 11-20-21 at TCU 4 39 1 9.8 2021 Tennessee Tech 2 27 0 13.5 9-2-22 Tennessee Tech 2 27 0 13.5 9-10-22 at West Virginia 6 66 0 11.0 9-17-22 at Houston 2 6 1 3.0 9-24-22 Duke 5 63 1 12.6 10-1-22 lowa State 4	11-7-20	at Oklahoma	4	61	0	15.3
2020 19 255 2 13.4 9-10-21 at Coastal Carolina 5 75 0 15.0 9-18-21 Baylor 2 25 0 12.5 10-2-21 at lowa State 1 22 0 22.0 10-16-21 Texas Tech 3 33 1 11.0 10-23-21 Oklahoma 3 50 1 16.7 11-20-21 at TCU 4 39 1 9.8 2021 18 244 3 13.6 9-2-22 Tennessee Tech 2 27 0 13.5 9-10-22 at West Virginia 6 66 0 11.0 9-17-22 at Houston 2 6 1 3.0 9-24-22 Duke 5 63 1 12.6 10-1-22 lowa State 4 46 0 11.5 10-8-22 TCU 6 73 1	11-28-20	TCU	4	72	2	18.0
9-10-21 at Coastal Carolina 5 75 0 15.0 9-18-21 Baylor 2 25 0 12.5 10-2-21 at lowa State 1 22 0 22.0 10-16-21 Texas Tech 3 33 1 11.0 10-23-21 Oklahoma 3 50 1 16.7 11-20-21 at TCU 4 39 1 9.8 2021 18 244 3 13.6 9-2-22 Tennessee Tech 2 27 0 13.5 9-10-22 at West Virginia 6 66 0 11.0 9-10-22 at Houston 2 6 1 3.0 9-24-22 Duke 5 63 1 12.6 10-1-22 lowa State 4 46 0 11.5 10-8-22 TCU 6 73 1 12.2 10-15-22 at Oklahoma 1 19 </th <td>12-5-20</td> <td>at Texas Tech</td> <td>6</td> <td>41</td> <td>0</td> <td>6.8</td>	12-5-20	at Texas Tech	6	41	0	6.8
9-18-21 Baylor 2 25 0 12.5 10-2-21 at lowa State 1 22 0 22.0 10-16-21 Texas Tech 3 33 1 11.0 10-23-21 Oklahoma 3 50 1 16.7 11-20-21 at TCU 4 39 1 9.8 2021 18 244 3 13.6 9-2-22 Tennessee Tech 2 27 0 13.5 9-10-22 at West Virginia 6 66 0 11.0 9-17-22 at Houston 2 6 1 3.0 9-24-22 Duke 5 63 1 2.6 10-1-22 lowa State 4 46 0 11.5 10-8-22 TCU 6 73 1 12.2 10-15-22 at Oklahoma 1 19 0 19.0 11-5-22 Oklahoma State 7 65	2020		19	255	2	13.4
10-2-21 at lowa State 1 22 0 22.0 10-16-21 Texas Tech 3 33 1 11.0 10-23-21 Oklahoma 3 50 1 16.7 11-20-21 at TCU 4 39 1 9.8 2021 18 244 3 13.6 9-2-22 Tennessee Tech 2 27 0 13.5 9-10-22 at West Virginia 6 66 0 11.0 9-17-22 at Houston 2 6 1 3.0 9-24-22 Duke 5 63 1 12.6 10-1-22 lowa State 4 46 0 11.5 10-8-22 TCU 6 73 1 12.2 10-15-22 at Oklahoma 1 19 0 19.0 11-5-22 Oklahoma State 7 65 0 9.3 11-19-22 at Exas Tech 3 21<	9-10-21	at Coastal Carolina	5	75	0	15.0
10-16-21 Texas Tech 3 33 1 11.0 10-23-21 Oklahoma 3 50 1 16.7 11-20-21 at TCU 4 39 1 9.8 2021 18 244 3 13.6 9-2-22 Tennessee Tech 2 27 0 13.5 9-10-22 at West Virginia 6 66 0 11.0 9-17-22 at Houston 2 6 1 3.0 9-24-22 Duke 5 63 1 12.6 10-1-22 Iowa State 4 46 0 11.5 10-8-22 TCU 6 73 1 12.2 10-15-22 at Oklahoma 1 19 0 19.0 11-5-22 Oklahoma State 7 65 0 9.3 11-12-22 at Texas Tech 3 21 1 7.0 11-19-22 Texas 3 22 1 7.3 11-26-22 at Kansas State 3 48 <td< th=""><td>9-18-21</td><td>Baylor</td><td>2</td><td>25</td><td>0</td><td>12.5</td></td<>	9-18-21	Baylor	2	25	0	12.5
10-16-21 Texas Tech 3 33 1 11.0 10-23-21 Oklahoma 3 50 1 16.7 11-20-21 at TCU 4 39 1 9.8 2021 18 244 3 13.6 9-2-22 Tennessee Tech 2 27 0 13.5 9-10-22 at West Virginia 6 66 0 11.0 9-17-22 at Houston 2 6 1 3.0 9-24-22 Duke 5 63 1 12.6 10-1-22 Iowa State 4 46 0 11.5 10-8-22 TCU 6 73 1 12.2 10-15-22 at Oklahoma 1 19 0 19.0 11-5-22 Oklahoma State 7 65 0 9.3 11-12-22 at Texas Tech 3 21 1 7.0 11-19-22 Texas 3 22 1 7.3 11-26-22 at Kansas State 3 48 <td< th=""><td>10-2-21</td><td>at Iowa State</td><td>1</td><td>22</td><td>0</td><td>22.0</td></td<>	10-2-21	at Iowa State	1	22	0	22.0
I1-20-21 at TCU 4 39 1 9.8 2021 18 244 3 13.6 9-2-22 Tennessee Tech 2 27 0 13.5 9-10-22 at West Virginia 6 66 0 11.0 9-17-22 at Houston 2 6 1 3.0 9-24-22 Duke 5 63 1 12.6 10-1-22 Iowa State 4 46 0 11.5 10-8-22 TCU 6 73 1 12.2 10-15-22 at Oklahoma 1 19 0 19.0 11-5-22 Oklahoma State 7 65 0 9.3 11-12-22 at Texas Tech 3 21 1 7.0 11-19-22 Texas 3 22 1 7.3 11-26-22 at Kansas State 3 48 0 16.0 12-28-22 vs. Arkansas 10 1	10-16-21	Texas Tech	3	33	1	11.0
Poperation 18 244 3 13.6 9-2-22 Tennessee Tech 2 27 0 13.5 9-10-22 at West Virginia 6 66 0 11.0 9-17-22 at Houston 2 6 1 3.0 9-24-22 Duke 5 63 1 12.6 10-1-22 Iowa State 4 46 0 11.5 10-8-22 TCU 6 73 1 12.2 10-15-22 at Oklahoma 1 19 0 19.0 11-5-22 Oklahoma State 7 65 0 9.3 11-12-22 at Texas Tech 3 21 1 7.0 11-19-22 Texas 3 22 1 7.3 11-26-22 at Kansas State 3 48 0 16.0 12-28-22 vs. Arkansas 10 167 1 16.7 2022 5 623	10-23-21	Oklahoma	3	50	1	16.7
9-2-22 Tennessee Tech 2 27 0 13.5 9-10-22 at West Virginia 6 66 0 11.0 9-17-22 at Houston 2 6 1 3.0 9-24-22 Duke 5 63 1 12.6 10-1-22 Iowa State 4 46 0 11.5 10-8-22 TCU 6 73 1 12.2 10-15-22 at Oklahoma 1 19 0 19.0 11-5-22 Oklahoma State 7 65 0 9.3 11-12-22 at Texas Tech 3 21 1 7.0 11-19-22 Texas 3 22 1 7.3 11-26-22 at Kansas State 3 48 0 16.0 12-28-22 vs. Arkansas 10 167 1 16.7 2022 52 623 6 12.0	11-20-21	at TCU	4	39	1	9.8
9-10-22 at West Virginia 6 66 0 11.0 9-17-22 at Houston 2 6 1 3.0 9-24-22 Duke 5 63 1 12.6 10-1-22 Iowa State 4 46 0 11.5 10-8-22 TCU 6 73 1 12.2 10-15-22 at Oklahoma 1 19 0 19.0 11-5-22 Oklahoma State 7 65 0 9.3 11-12-22 at Texas Tech 3 21 1 7.0 11-19-22 Texas 3 22 1 7.3 11-26-22 at Kansas State 3 48 0 16.0 12-28-22 vs. Arkansas 10 167 1 16.7 2022 52 623 6 12.0	2021			244	3	13.6
9-17-22 at Houston 2 6 1 3.0 9-24-22 Duke 5 63 1 12.6 10-1-22 Iowa State 4 46 0 11.5 10-8-22 TCU 6 73 1 12.2 10-15-22 at Oklahoma 1 19 0 19.0 11-5-22 Oklahoma State 7 65 0 9.3 11-12-22 at Texas Tech 3 21 1 7.0 11-19-22 Texas 3 22 1 7.3 11-26-22 at Kansas State 3 48 0 16.0 12-28-22 vs. Arkansas 10 167 1 16.7 2022 52 623 6 12.0	9-2-22	Tennessee Tech	2	27	0	13.5
9-24-22 Duke 5 63 1 12.6 10-1-22 Iowa State 4 46 0 11.5 10-8-22 TCU 6 73 1 12.2 10-15-22 at Oklahoma 1 19 0 19.0 11-5-22 Oklahoma State 7 65 0 9.3 11-12-22 at Texas Tech 3 21 1 7.0 11-19-22 Texas 3 22 1 7.3 11-26-22 at Kansas State 3 48 0 16.0 12-28-22 vs. Arkansas 10 167 1 16.7 2022 52 623 6 12.0	9-10-22	at West Virginia	6	66	0	11.0
10-1-22 Iowa State 4 46 0 11.5 10-8-22 TCU 6 73 1 12.2 10-15-22 at Oklahoma 1 19 0 19.0 11-5-22 Oklahoma State 7 65 0 9.3 11-12-22 at Texas Tech 3 21 1 7.0 11-19-22 Texas 3 22 1 7.3 11-26-22 at Kansas State 3 48 0 16.0 12-28-22 vs. Arkansas 10 167 1 16.7 2022 52 623 6 12.0	9-17-22	at Houston	2	6	1	3.0
10-8-22 TCU 6 73 1 12.2 10-15-22 at Oklahoma 1 19 0 19.0 11-5-22 Oklahoma State 7 65 0 9.3 11-12-22 at Texas Tech 3 21 1 7.0 11-19-22 Texas 3 22 1 7.3 11-26-22 at Kansas State 3 48 0 16.0 12-28-22 vs. Arkansas 10 167 1 16.7 2022 52 623 6 12.0	9-24-22	Duke	5	63	1	12.6
10-15-22 at Oklahoma 1 19 0 19.0 11-5-22 Oklahoma State 7 65 0 9.3 11-12-22 at Texas Tech 3 21 1 7.0 11-19-22 Texas 3 22 1 7.3 11-26-22 at Kansas State 3 48 0 16.0 12-28-22 vs. Arkansas 10 167 1 16.7 2022 52 623 6 12.0	10-1-22	Iowa State	4	46	0	11.5
11-5-22 Oklahoma State 7 65 0 9.3 11-12-22 at Texas Tech 3 21 1 7.0 11-19-22 Texas 3 22 1 7.3 11-26-22 at Kansas State 3 48 0 16.0 12-28-22 vs. Arkansas 10 167 1 16.7 2022 52 623 6 12.0	10-8-22	TCU	6	73	1	12.2
11-12-22 at Texas Tech 3 21 1 7.0 11-19-22 Texas 3 22 1 7.3 11-26-22 at Kansas State 3 48 0 16.0 12-28-22 vs. Arkansas 10 167 1 16.7 2022 52 623 6 12.0	10-15-22	at Oklahoma	1	19	0	19.0
11-19-22 Texas 3 22 1 7.3 11-26-22 at Kansas State 3 48 0 16.0 12-28-22 vs. Arkansas 10 167 1 16.7 2022 52 623 6 12.0	11-5-22	Oklahoma State	7	65	0	9.3
11-26-22 at Kansas State 3 48 0 16.0 12-28-22 vs. Arkansas 10 167 1 16.7 2022 52 623 6 12.0	11-12-22	at Texas Tech	3	21	1	7.0
12-28-22 vs. Arkansas 10 167 1 16.7 2022 52 623 6 12.0	11-19-22	Texas	3	22	1	7.3
2022 52 623 6 12.0	11-26-22	at Kansas State	3	48	0	16.0
	12-28-22	vs. Arkansas	10	167	1	16.7
Career 93 1,227 11 13.2	2022		52	623	6	12.0
Carpor Highe: Pacantions - 10 (vs. Arkansas 12-28-22) Vards - 167 (vs. Arkansas 12-28-22)						

Career Highs: Receptions - 10 (vs. Arkansas, 12-28-22), Yards - 167 (vs. Arkansas, 12-28-22), Touchdowns - 2 (vs. TCU, 11-28-20), Long - 48 (vs. TCU, 11-28-20).

Career Rushing Stats

Date	Opponent	No.	Yds.	TD	Avg.
11-7-20	at Oklahoma	2	12	0	6.0
11-28-20	TCU	1	-2	0	-2.0
2020		3	10	0	33
Career		3	10	0	33
Career High	s: Rushes - 2 (at Oklahoma, 1)	1-7-20), Yards - 12 (at	Oklahoma, 11	I-7-20)	

Career Kick Return Stats

Date	Opponent	No.	Yds.	TD	Avg.
9-3-21	South Dakota	1	27	0	27.0
2021		1	27	0	27.0
Career		1	27	0	27.0

Career Highs: Returns - 1 (vs. South Dakota, 9-3-21), Yards - 27 (vs. South Dakota, 9-3-21).





TORRY LOCKLIN

Running Back | 6'2" | 205 | 2L | RS-Junior Rockdale, Texas | Rockdale HS

2022: at West Virginia: Recorded a tackle (solo) ... Recovered a fumble against the Mountaineers ... at Houston: Made an appearance against Houston ... Grabbed a catch on one target for a 60-yard touchdown play ... Led both teams with 60 yards receiving ... Also had the game-long play with his 60-yard touchdown reception ... lowa State: Recovered a fumble for his second of the season in win over the Cyclones ... TCU: Did not record any stats ... at Oklahoma: Caught a pass for eight yards against the Sooners ... at Baylor: Recorded a solo tackle ... Oklahoma State: Did not record any stats ... at Texas: Rushed the ball three times for 10 yards ... Caught a pass for 14 yards and a TD ... Made a solo tackle against the Longhorns ... at Kansas State: Rushed six times for 17 yards ... Reeled in both his targets for 23 yards ... Arkansas: Had three catches for 50 yards ... Made a solo tackle in the Liberty Bowl vs the Razorbacks.

2021: Played in nine out of 12 games for the Jayhawks ... With 141 all-purpose yards, he had three receptions for 24 yards and one touchdown ... Also had 36 carries for 117 yards and two touchdowns... Had season high games at Duke followed by Iowa State ... Recorded his first career TDs against the Blue Devils with a reception for 20 yards and seven carries for 47 yards ... Posted 12 rushes for 39 yards and one TD against the Cyclones.

2020: Played in three of the Jayhawks' nine games of the season ... Did not record any statistics for the year. Saw playing time in each of the first two games of the season (Coastal Carolina and at Baylor) but did not record any stats ... at West Virginia: Played for the Jayhawks in Morgantown without recording any statistics.

2019: Saw playing time in four of KU's games in the second half of the season as a true freshman... Carried the ball three times for the Jayhawks, gaining four yards on the ground. at Texas: Made his Jayhawk debut... Carried the ball twice for KU, gaining a yard on each attempt ... Texas Tech: Saw playing time in the Jayhawks' Homecoming victory over the Red Raiders, but did not record any stats ... Kansas State: Did not record any statistics while on the field for Kansas during the annual Dillons Sunflower Showdown ... at lowa State: Made his fourth appearance as a Jayhawk in Ames ... Carried the ball once on the day, which was good enough to tie his season and career high of two yards.

High School: Garnered a three-star rating by 247Sports and ESPN ... Lead Rockdale HS to a 13-3 record winning the Texas 3A state championship in 2017 ... Named TWSA 3A Offensive Player of the Year ... Passed for 2,536 yards with 27 touchdowns and rushed for 2,434 yards with 32 touchdowns ... Played under head coach Jeff Miller at Rockdale HS.

Personal: Son of Kelly and Kerry Locklin ... Plans to major in business ... Father, Kerry, played tight end at New Mexico State and then went on to play for the Los Angeles Rams and Denver Broncos of the NFL ... Kerry Locklin is currently a defensive line coach for the Toronoto Argonauts of the CFL, and has also coached at Utah, Morehead State, Eastern Michigan, Fresno State, New York Jets and his alma mater New Mexico State ... Chose Kansas over offers from New Mexico State and Iowa State.

Career Rushing Stats

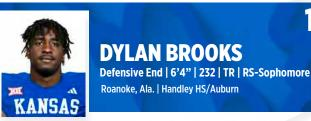
Date	Opponent	No.	Yds.	TD	Avg.
10-19-19	at Texas	2	2	0	1.0
11-23-19	at Iowa State	1	2	0	2.0
2019		3	4	0	1.3
9-3-21	South Dakota	5	8	0	1.6
9-10-21	at Coastal Carolina	3	11	0	3.7
9-18-21	Baylor	2	0	0	0.0
9-25-21	at Duke	7	47	1	6.7
10-2-21	at Iowa State	10	39	1	3.3
10-16-21	Texas Tech		8	0	2.7
10-23-21	Oklahoma	3	3	0	1.0
10-30-21	at Oklahoma State	1	1	0	1.0
2021		36	117	2	3.3
9-2-22	Tennessee Tech	1	3	0	3.0
9-24-22	Duke	2	2	0	1.0
11-19-22	Texas	3	10	0	3.3
11-26-22	at Kansas State	6	17	1	2.8
2022		12	32	1	2.7
Career	D 10 (0 10 0 0	51	153	3	1.8

Career Highs: Rushes - 12 (at Iowa State, 10-2-21), Yards - 47 (at Duke, 9-25-21), Touchdowns - 1 (Three times, MR at Kansas State, 11-26-22), Long - 36 (at Duke, 9-25-21).

Career Receiving Stats

	civing otato				
Date	Opponent	No.	Yds.	TD	Avg.
9-25-21	at Duke	1	20	1	20.0
10-2-21	at Iowa State	1	1	0	1.0
11-6-21	Kansas State	1	3	0	3.0
2021		3	24	1	8.0
9-17-22	at Houston	1	60	1	60.0
10-15-22	at Oklahoma	1	8	0	8.0
11-19-22	Texas	1	14	1	14.0
11-26-22	at Kansas State	2	23	0	11.5
12-28-22	vs. Arkansas	3	50	0	16.7
2022		8	155	2	19.4
Career		11	179	3	16.3

Career Highs: Receptions - 3 (vs. Arkansas, 12-28-22), Yards - 60 (at Houston, 9-17-22), Touchdowns - 1 (Three Times, MR vs. Texas, 11-19-22), Long - 60 (at Houston, 9-17-22).



2022 (at Auburn): Backup to Derick Hall at rush end ... played in nine games ... first tackle came against Mercer ... fumble recovery at Mississippi State ... sack against Western Kentucky

2021 (at Auburn): Did not see game action

High School: Explosive defender from Class 4A state champion Handley High ... totaled 51 tackles, 5.5 sacks and 16 caches for 212 yards and 4 TD as a tight end as a senior for Coach Larry Strain and the Tigers ... Alabama-Mississippi All-Star Game selection ... first team class 4A all-state as a junior and senior ... ASWA state lineman of the year finalist ... Under Armour All-American Game ... recorded 64 tackles, 14 TFL as a junior ... AL.com, AHSAA and MaxPreps all-state ... ESPN rates him the No. 1 prospect in Alabama, while 24/7 ranks him No. 2 ... Rivals and 24/7 have him third nationally at his position; ESPN rates him No. 4 nationally ... also a basketball letterman

Personal: Son of Stacey Brooks ... studying in the College of Liberal Arts



High School: A 247 Sports and Rivals 3-star recruit...Had a strong senior year with 53 catches for 828 yards and nine touchdowns in 15 games played...Helped team to a 14-1 record as a senior and a spot in the 6A state championship game...Member of the 2020 and 2021 state championship squads...Finished high school career with 99 catches for 1,654 yards and 23 touchdowns...Played for Coach Tony Salazar...High school had a 56-game winning streak.

Personal: Son of Lori and Mike Winkelmann...Hobbies include playing the guitar and playing basketball and golf.



JALEN DYE

Safety | 6'0" | 195 | TR | RS-Sophomore
San Diego, Calif. | Cathedral Catholic HS/Palomar College

Palomar College: Played one season at Palomar ... Earned first team all-conference honors and was named the defensive MVP of team's bowl game ... Finished with 52 tackles, four interceptions, four pass breakups and one forced fumble.

High School: Prepped at Cathedral Catholic High School...Advanced to state championship game as a senior ... Named Honor Bowl MVP ... Had 11 solo tackles as a senior in nine games ... Also played two seasons of baseball.

Personal: Parents are Jermaine and Tricia Dye ... Jermaine played 14 years of Major League Baseball, including five seasons with the Kansas City Royals ... Has two siblings, Devin and Tiara



MIKEY PAULEY
Quarterback | 6'5" | 220 | TR | RS-Freshman

Overland Park, Kan. | Blue Valley Northwest/Nebraska

2022 (at Nebraska): Did not play in a game in 2022.

High School: Pauley is on both the football and baseball rosters at Nebraska after being a three-sport standout at Blue Valley Northwest High School. Pauley was a four-year letterwinner in football, basketball and baseball ... On the gridiron, Pauley was an all-state quarterback. He completed 57 percent of his passes while throwing for 5,173 yards and 54 touchdowns in his career, according to MaxPreps ... Paulev also rushed for 2,326 yards and 38 touchdowns for the Huskies. He accumulated nearly 7,500 yards of total offense in his high school career with 88 total touchdowns ... As a senior, Pauley threw for 1,945 yards, rushed for 1,214 yards and accounted for 45 total touchdowns to help Blue Valley Northwest to a 12-1 record and the school's first state title. For his efforts, Pauley won the 2021 Thomas A. Simone Award, presented to the best high school football player in Kansas City and was the MaxPreps Kansas Player of the Year in 2022 ... Pauley had 1,369 passing yards, 571 rushing yards and 25 total touchdowns as a junior ... In his first season as the Huskies' starting quarterback, Pauley passed for 1,861 yards, rushed for 532 yards and accounted for 22 total touchdowns as a sophomore ... On the baseball diamond, Pauley hit .320 with eight home runs as a junior for Blue Valley Northwest. He was part of the Huskies program that won a regional championship in 2018 ... Pauley was ranked as the No. 1 catcher in Kansas by Perfect Game ... He was also part of Northwest's 6A state championship basketball team in 2018, a regional title in 2019, a sectional title in 2020 and a State Championship Runner-up in 2022 ... Pauley was a threestar football recruit ranked among the top 15 prospects in the state of Kansas. He signed his National Letter of Intent with the Nebraska baseball program, spurning multiple football scholarship offers.

Personal: Mikey was born on Oct. 27, 2003, and he is the son of Dale and Sabrina Pauley.



High School: Played at Westfield high school under head coach Jake Gilbert ... Was named to the 6A All-State Team ... Was named an All-Academic Player for the 2022 season in Indiana ... During the 2022 season he completed 133-of-210 passing for 1,654 yards and 11 touchdowns, while rushing for 655 yards and 13 touchdowns.

Personal: Son of Chris and Kristin Ballard ... Has one sibling, Jake Gilbert ... Father, Chris, is the General Manager for the Indianapolis Colts.



CRAIG YOUNG

Linebacker | 6'3" | 225 | 1L | RS-Senior Fort Wayne, Ind. | Wayne HS/Ohio State

Career Honors: 2023: Preseason All-Big 12 Fourth Team (Athlon, Phil Steele)

2022: Tennessee Tech: Started for Kansas at safety ... Recorded two tackles in season-opener (one solo, one assisted) ... at West Virginia: Logged seven tackles against the Mountaineers (two solo, five assisted) ... Recorded two pass breakups ... Duke: Compiled five tackles in win over the Blue Devils (four solo, one assisted) ... lowa State: Recorded five tackles (solo) against the Cyclones ... Sacked the QB for a loss of eight yards ... Also had a QBH in the Jayhawks' win ... TCU: Made five tackles (four solo, one assisted) ... Had a TFL for three yards and one QB hurry ... at Oklahoma: Recorded three tackles (two solo, one assisted) ... Compiled a sack for a six-yard loss ... at Baylor: Recorded first interception as a Jayhawk for 15 yards ... Made four tackles (two solo, two assisted) ... Oklahoma State: Assisted on a sack against the Cowboys to finish with five tackles (four solo, one assisted) ... at Texas Tech: Made four tackles (three solo, one assisted) ... Texas: Logged three tackles against the Longhorns (one solo, two assisted) ... at Kansas State: Led the Jayhawks in tackles with eight (seven solo, one assisted) ... Forced a fumble ... Had a sack for a loss of five yards ... Recorded a pass breakup and hurried the QB once ... Arkansas: Finished with two tackles, both being assisted, vs the Razorbacks in the AutoZone Liberty Bowl.

2021 (at Ohio State): Played in all 12 games for the Buckeyes with 15 total tackles and nine solo stops ... Had a 70-yard pick-six interception return against Maryland ... Posted a seasonhigh five tackles at Rutgers ... Had three stops in 56-7 win over No. 7 Michigan State.

2020 (at Ohio State): Had five tackles in four games ... Played in the first four games of the season ... Had four solo tackles in 49-27 win against Rutgers.

2019 (at Ohio State): Appeared in 10 games, mostly on special teams for the Buckeyes as a true freshman ... Had three tackles in win over Maryland and one tackle apiece against Northwestern and Miami (Ohio).

High School: Consensus three-star prospect ... Prepped at Wayne High School for coach Derrick Moore ... Played on both sides of the ball, catching 35 passes for 700 yards and 12 touchdowns as a receiver during his senior season ... Two-time member of the WANE-TV Fab 15 ... Three-sport athlete, who also played basketball and ran track ... Won the sectional 100-meter and 200-meter sprints during his junior season.

Personal: Parents are Antoinette and Shabaka Young.

Career Defensive Stats

Date	Opponent	UA-At-TT	TFL	Sack	Int.	PD	FF/R
9-2-22	Tennessee Tech	1-1-2	0-0	0-0	0	0	0/0
9-10-22	at West Virginia	2-5-7	0-0	0-0	0	2	0/0
9-17-22	at Houston	7-0-7	1.0-2	1.0-2	0	0	0/0
9-24-22	Duke	4-1-5	0-0	0-0	0	0	0/0
10-1-22	Iowa State	5-0-5	1.0-8	1.0-8	0	0	0/0
10-8-22	TCU	4-1-5	1.0-3	0-0	0	0	0/0
10-15-22	at Oklahoma	2-1-3	1.0-6	1.0-6	0	0	0/0
10-22-22	at Baylor	2-2-4	0-0	0-0	1	1	0/0
11-5-22	Oklahoma State	4-1-5	0.5-2	0.5-2	0	0	0/0
11-12-22	at Texas Tech	3-1-4	0-0	0-0	0	0	0/0
11-19-22	Texas	1-2-3	0-0	0-0	0	0	0/0
11-26-22	at Kansas State	7-1-8	1.0-5	1.0-5	0	1	1/0
12-28-22	vs. Arkansas	0-2-2	0-0	0-0	0	0	0/0
2022		42-18-60	5.5-26	4.5-23	1	4	1/0
Career		42-1-60	5.5-26	4.5-23	1	4	1/0

Career Highs: Tackles - 8 (at Kansas State, 11-26-22), Pass Deflections - 2 (at West Virginia, 9-10-22), Sacks - 1.0 (Four Times, MR at Kansas State, 11-26-22), Interceptions - 1 (at Baylor, 10-22-22), Forced fumbles - 1 (at Kansas State, 11-26-22)

58



LOGAN BRANTLEY

Linebacker | 6'2" | 211 | HS | Freshman Denver, Colo. | Cherry Creek HS

High School: A 247 Sports and Rivals three-star recruit ... Helped lead his team to a 5A state championship his senior year with a 24-17 win over Valor Christian ... Coached by former NFL receiver Dave Logan ... Totaled 53 tackles his senior season with 20 solo stops ... Posted six interceptions and six tackles-for-loss as a senior...Selected to the Denver Post's 2022 All-Colorado Football Team ... Named 2022 All-Centennial League First-Team.

Personal: Son of Wyndy Brantley ... Has three siblings, Carson, Davenport and Skyler ... Hobbies include video games and hanging with friends.



BEN EASTERS

Quarterback | 6'3" | 215 | RS | RS-Sophomore Brownsburg, Ind. | Brownsburg HS

2021: Did not see game action.

High School: A 247 Sports and Rivals three-star recruit ... Coached by John Hart ... Led team to 8-2 record in 2020 and a No. 5 ranking in the state of Indiana by MaxPreps...Threw for 1,842 yards and 13 touchdowns as a senior ... Had his best game of the year against Zionsville, where he completed 20 of 27 passes for 338 yards and five touchdowns to no interceptions...Threw for 1,816 yards and 23 touchdowns to just four interceptions as a junior at Brownsburg.

Personal: Son of Beth and Lloyd Easters ... Has one brother, Nick, and one sister, Julia ... Also drew interest from Bowling Green, Indiana and others...Plans to major in business.



JADEN HAMM Tight End | 6'6" | 245 | HS | Freshman Eudora, Kan. | Eudora HS

High School: Rated a three-star recruit by Rivals and 247Sports and a four-star by ESPN ... Rated as the fifth best player in Kansas and the 25th overall tight end in the country ... Named Class 4A All-State as a senior ... Had nine catches for 131 yards and four touchdowns as a tight end, while also tallying 41 tackles, 4.0 tackles-for-loss, 2 sacks, 1 forced fumble and 1 fumble recovery for a touchdown as a senior.



17

AKILI HUBBARD

Safety | 6'2" | 205 | TR | Junior

Bellflower, Calif. | Bellflower HS/Golden West College

Previous: Spent the 2022 season at Golden West College in Huntington Beach, California, coached by head coach Nick Mitchell ... Helped Golden West to a 9-2 record in 2022, as Golden West's defense led the country in interceptions with 25 ... Accumulated 18 tackles and four interceptions in his season with Golden West ... Played at Golden West with fellow Jayhawk Alex Raich.



KALON GERVIN

Cornerback | 5'11" | 195 | TR | RS-Junior Detroit, Mich. | Cass Technical HS/Michigan State

2022: Tennessee Tech: Recorded two tackles in season opener (one solo, one assisted) ... at West Virginia: Compiled four tackles against the Mountaineers (three solo, one assisted) ... at Houston: Saw action against the Cougars ... Broke-up a pass attempt ... Duke: Recorded three tackles (solo) in win over the Blue Devils ... lowa State: Grabbed three tackles (solo) in win over the Cyclones ... at Oklahoma: Made five tackles (three solo, two assisted) against the Sooners ... at Baylor: Recorded a solo tackle ... Oklahoma State: Recorded a solo tackle-forloss and broke-up a pass attempt ... at Texas Tech: Broke-up a pass attempt against the Red Raiders ... at Kansas State: Had one solo tackle vs the Wildcats ... Arkansas: Finished with one solo tackle in the Liberty Bowl vs the Razorbacks.

2021 (at Michigan State): Played in four games with two starts, before going in the transfer portal...Started against Northwestern and Youngstown State...Posted eight solo tackles at Northwestern...Had two solo stops against Miami (Fla.)...Finished Michigan State career with 22 career games and nine career starts at cornerback.

2020 (at Michigan State): Started six games for the Spartans ... Played the fifth-most snaps on the defense...named a Big Ten Distinguished Scholar ... Had four tackles apiece against Penn State, Ohio State, Northwestern, Iowa and Rutgers ... Broke up two passes at Michigan and had two tackles in 27-24 win over the 13th-ranked Wolverines ... Broke up a pass against No. 8 Northwestern in 29-20 win ... Broke up one pass at Penn State.

2019 (at Michigan State): Played in 10 games with one start...Finished with eight total tackles ... Had a season-high three tackles against Western Michigan in 51-17 win ... Posted two tackles at Michigan.

2018 (at Michigan State): Played in three games and utilized redshirt season ... Appeared against Northwestern, Rutgers and Oregon.

High School: Prepped at Cass Technical...Ranked as the top player in the state of Michigan by Rivals.com, ESPN.com and the Detroit Free Press ... Ranked as the 113th best player in the country by Rivals ... 247 Sports ranked him as the 260th best player in the country ... Selected to play in Under Armour All-America Game in Orlando...Named Associated Press Division I Player of the Year ... Named to Detroit Free Press and Detroit News Dream Team ... Chosen to USA Today's All-Michigan First Team.

Personal: Son of Djuna Baker ... Interned with Detroit PAL (Police Action League) during the summer of 2021.

Career Defensive Stats

Date	Opponent	UA-At-TT	TFL	Sack	Int.	PD	FF/R			
9-2-22	Tennessee Tech	1-1-2	0-0	0-0	0	0	0/0			
9-10-22	at West Virginia	3-1-4	0-0	0-0	0	0	0/0			
9-17-22	at Houston	0-0-0	0-0	0-0	0	1	0/0			
9-24-22	Duke	3-0-3	0-0	0-0	0	0	0/0			
10-1-22	Iowa State	3-0-3	0-0	0-0	0	0	0/0			
10-15-22	at Oklahoma	3-2-5	0-0	0-0	0	0	0/0			
10-22-22	at Baylor	1-0-1	0-0	0-0	0	0	0/0			
11-5-22	Oklahoma State	1-0-1	1.0-1	0-0	0	1	0/0			
11-12-22	at Texas Tech	0-0-0	0-0	0-0	0	1	0/0			
11-19-22	Texas	0-0-0	0-0	0-0	0	1	0/0			
11-26-22	at Kansas State	1-0-1	0-0	0-0	0	0	0/0			
12-28-22	vs. Arkansas	1-0-1	0-0	0-0	0	0	0/0			
2022		17-4-21	1.0-1	0-0	0	4	0/0			
Career		17-4-21	1.0-1	0-0	0	4	0/0			
	T 11 F (1 OII 1	6 HILL T. H. E. (1011) 10 15 200 D. D. (1 H. 175 A.D.								

Career Highs: Tackles - 5 (at Oklahoma, 10-15-22), Pass Deflections - 1 (Four Times, MR vs. Texas, 11-19-22), Tackles for loss - 1.0 (vs. Oklahoma State, 11-5-22).



JACK JACKSON

Quarterback | 6'3" | 195 | RS | RS-Sophomore Dallas, Texas | Highland Park HS

59



TJ CREWS IV

Quarterback | 6'0" | 190 | HS | Freshman Lenexa, Kan. | Christ Prep Academy

High School: Prepped at Christ Prep Academy in Lenexa, Kansas under head coach Tom Hurley ... Was named the offensive MVP for the team in 2022 ... Scored a team-high 15 touchdowns as a senior ... Helped Christ Prep to a 5-5 record in 2023 and was named to the National Home School Football All-Star Game in 2022.

Personal: Son of Ted and Michelle Crews ... Has two siblings, Olivia and Dean.



TRISTIAN FLETHCER

Linebacker | 6'0" | 225 | 1L | RS-Sophomore Cypress, Texas | Cy Ridge HS/Trinity Valley CC

2022: Tennessee Tech: Recorded a solo tackle against the Golden Eagles. at West Virginia: Did not record any stats ... at Texas Tech: Made a solo tackle.

Career Defensive Stats

Date	Opponent	UA-At-TT	TFL	Sack	Int.	PD	FF/R
11-12-22	at Texas Tech	1-0-1	0-0	0-0	0	0	0/0
2022		1-0-1	0-0	0-0	0	0	0/0
Career		1-0-1	0-0	0-0	0	0	0/0
Caroor High	he. Tackles - 1 (at Toyas	Toch 11-12-22)					



DONOVAN GAINES

Linebacker | 5'10" | 220 | 1L | RS-Sophomore Moore, Okla. | Southmoore HS

2022: Duke: Did not record any stats ... Iowa State: Did not record any stats ... TCU: Made a tackle (solo) against the Horned Frogs ... at Oklahoma: Recorded a solo tackle against the Sooners ... Texas: Recorded a solo tackle.

2021: Saw action in a pair of home games – Kansas State and West Virginia...Played on special teams

2020: Did not see game action.

High School: Played at Southmoore high school under head coach Jeremy Stark ... Also played on the school's baseball team ... Was named to the All-State first team on defense in 2019 ... Cousin, Daniel Hishaw Jr., also plays for the Jayhawks.

Personal: Son of David and Shiral Gaines ... Has two siblings, David and Mya ... Plans to major in Architecture

Career Defensive Stats

Date	Opponent	UA-At-TT	TFL	Sack	Int.	PD	FF/R
10-8-22	TCU	1-0-1	0-0	0-0	0	0	0/0
10-15-22	at Oklahoma	1-0-1	0-0	0-0	0	0	0/0
11-19-22	Texas	1-0-1	0-0	0-0	0	0	0/0
2022		3-0-3	0-0	0-0	0	0	0/0
Career		3-0-3	0-0	0-0	0	0	0/0
Career Highs: Tackles - 1 (Three Times, MR vs. Texas, 11-19-22).					1		



DANIEL HISHAW JR.

Running Back | 5'10" | 220 | 2L | RS-Sophomore Moore, Okla. | Moore HS

2022: Tennessee Tech: Rushed for 56 yards and a TD on five carries ... Targeted once for a five-yard reception ... at West Virginia: Rushed for 63 yards and two TDs against the Mountaineers ... Averaged 6.3 yards per carry on 10 rushes ... at Houston: Produced consistently for the Jayhawks in win over the Cougars ... Rushed for 51 yards and a TD on 11 carries ... Also caught a pass for 17 yards ... Averaged 4.6 yards per play on the ground ... Duke: Recorded career-long TD play on a 73-yard catch and run ... Rushed for 61 yards on 10 carries ... Led the Jayhawks in all-purpose yards with 134 ... Averaged 6.1 yards/carry ... lowa State: Carried the ball eight times for 28 yards and a TD for his sixth of the season.

2021: Did not see any game action.

2020: The team's second-leading rusher this fall, accumulating 229 net yards on 52 carries, good for an average of 4.4 yards per carry ... The freshman RB found the end zone twice in his first season donning the Crimson and Blue ... His long rush of the season went for 47 yards and he averaged 28.6 yards per game ... Through the air, he caught five passes for a total of 28 yards, good for an average of 5.6 yards per reception ... On kickoffs, returned four for 45 yards, good for an 11.2 average, with a long return of 19 yards. Coastal Carolina: Made his collegiate debut against the Chanticleers ... Carried the ball two times for two yards ... at Baylor: Rushed the ball once against the Bears in Waco ... Oklahoma State: Gained 51 yards on five carries, with a long rush of 15 yards, against OSU, new career bests in all categories ... at West Virginia: Saw playing time in Morgantown but did not record any statistics ... at Kansas State: In the starting lineup at running back for the first time this season and in his collegiate career ... Carried the ball six times for a total of 14 yards ... Has appeared in all 5 games this season, rushing a total of 14 times for 67 yards ... Iowa State: Scored his first-career touchdown as a Jayhawk in the second quarter against the Cyclones for KU's first touchdown of the game ... Has played in each of the team's first six games of the season, rushing a total of 20 times for 69 yards ... at Oklahoma: In the third quarter, recorded a 47-yard rush, a career long ... It was the second-longest rush by a Jayhawk this season and the longest rush that didn't result in a touchdown ... Also set new career highs in rushing yards (73) and attempts (10); his previous bests were six rushes (accomplished on two occasions) and 51 yards ... at Texas Tech: Made his third start (at RB) while playing in his eighth game of the season for the Jayhawks ... In the fourth quarter he found the end zone on a 12-yard touchdown run, the second of his career ... The TD gives him two in his last three games ... Registered a career high in rushing attempts and yards, carrying 22 times for 87 yards ... His previous high of 10 carries for 73 yards came at Oklahoma (11/7) ... Also caught three passes from QB Miles Kendrick for a gain of 21 yards through the air.

High School: Rated as a three star recruit by Rivals.com, 247 Sports and ESPN ... Ranked No. 25 in the state of Oklahoma, according to 247 Sports ... Played in 36 games for Moore HS for head coach Brad Hill, where he rushed for 1,099 yards in his senior season ... Recorded 2,544 career rushing yards and 45 touchdowns ... Averaged 91.6 yards per game and 6.4 yards per carry his senior year ... Named the overall or offensive player of the game six games in a row in 2019 ... Earned Most Valuable Player of District 6A-I-2 in 2019.

Personal: Son of Toddrick and Shirley Noel ... Has three siblings: one brother, Jawaun, and two sisters, Tiara and Brooklyn ... Has yet to decide upon a major ... His cousin, Donovan Gaines, also plays for the Jayhawks ... Chose Kansas over offers from Eastern Michigan, Nevada, North Texas, Southern Miss and others.

Career Rushing Stats

Date	Opponent	No.	Yds.	TD	Avg.
9-12-20	Coastal Carolina	2	2	0	1.0
9-26-20	at Baylor	1	0	0	0.0
10-3-20	Oklahoma State	5	51	0	10.2
10-24-20	at Kansas State	6	14	0	2.3
10-31-20	Iowa State	6	2	1	0.3
11-7-20	at Oklahoma	10	73	0	7.3
12-5-20	at Texas Tech	22	87	1	4.0
2020		55	229	2	4.4
9-2-22	Tennessee Tech	5	56	1	11.2
9-10-22	at West Virginia	10	63	2	6.3
9-17-22	at Houston	11	51	1	4.6
9-24-22	Duke	10	64	0	6.4
10-1-22	Iowa State	8	28	1	3.5
2022		44	262	5	6.0
Career		96	491	7	5.1

Career Highs: Rushes - 22 (at Texas Tech, 12-5-20), Yards - 87 (at Texas Tech, 12-5-20), Touchdowns - 2 (at West Virginia, 9-10-22), Long - 47 (at Oklahoma, 11-7-20).

Career Receiving Stats Date Opponent Yds. Avg. No. TD 10-24-20 at Kansas State 9.0 10-31-20 Iowa State -2.0 12-5-20 21 7.0 at Texas Tech 2020 28 0 5.6 Tennessee Tech 9-2-22 5 0 5.0 9-17-22 at Houston 17 0 17.0 73 9-24-22 73.0

Career Highs: Receptions - 3 (at Texas Tech, 12-5-20), Yards - 73 (vs. Duke, 9-24-22), Touchdowns - 1 (vs. Duke, 9-24-22), Long - 73 (vs. Duke, 9-24-22).



22

BRIAN DILWORTH

Cornerback | 5'11" | 180 | RS | RS-Freshman Hollywood, Fla. | Chaminade-Madonna Prep

2022: Arkansas: Finished the game vs the Razorbacks with one tackle.

High School: Rated as a three star by Rivals and 247 Sports out of Chaminade-Madonna Prep, where he is a three-sport athlete between football, volleyball and basketball ... Was named a Miami Herald 5A-Ind first-team selection in 2020 after helping Chaminade-Madonna reach the 3A championship ... Recorded seven interceptions, two pass breakups and 29 tackles, in 2020 ... In 2019, he started as a sophomore, leading the Lions to the 3A state title ... Recorded three interceptions and two forced fumbles as a sophomore ... Received offers from Auburn, Arkansas and Boston College, among others.

Career Defensive Stats

Date	Opponent	UA-At-TT	TFL	Sack	Int.	PD	FF/R
12-28-22	vs. Arkansas	0-1-1	0-0	0	0	0	0/0
2022		0-1-1	0-0	0	0	0	0/0
Career		0-1-1	0-0	0-0	0	0	0/0
Career High	s: Tackles - 1 (vs. Arkaı	nsas, 12-28-22).					

23

MASON ELLIS Safety | 6'2" | 205 | RS | RS-Freshman Mulvane, Kan. | Mulvane HS

2022: Did not see any game action, redshirted.

High School: A 247 Sports 3-star recruit...Rated as a 2-star recruit by Rivals.com...Prepped at Mulvane High School for Coach Daniel Myears...Sports in Kansas first-team all-state as a senior...First-team all-conference and county as a senior...As a senior, totaled 37.5 tackles, 12 pass breakups and four interceptions...Also played quarterback for Mulvane and threw for 1,569 yards and 13 touchdowns, while rushing for 1,152 yards and 21 touchdowns on 183 carries.

Personal: Son of Jeff and Shannon Ellis.



REIS VERNON

Punter | 6'2" | 195 | 3L | Junior Bixby, Okla. | Bixby HS

Career Honors: 2021: Academic All-Big 12 Football First Team.

2022: at West Virginia: Averaged 43 yards on three punt attempts ... Stuck one punt inside the 20-yard-line ... at Houston: Punted twice for an average of 43 yards per punt ... Long of the game was 53 yards ... One punt placed inside the 20-yard line ... Duke: Punted once for 45 yards and inside the 20-yard line in win over the Blue Devils ... Iowa State: Punted six times for a total of 239 yards, averaging 39.8 yards/punt ... Stuck three punts inside the 20-yard line ... TCU: Punted three times for 125 yards, averaging 41.7 yards/punt ... Punted one inside the 20-yard line ... at Oklahoma: Punted five times for 212 yards, averaging 42.4 yards/punt ... Stuck one inside the 20-yard line ... Also recorded a punt for 60 yards ... at Baylor: Punted twice for 63 total yards ... Averaged 31.5 yards/punt ... Oklahoma State: Punted three times for 94 yards ... Stuck one punt inside the 20-yard line ... at Texas Tech: Punted twice for 96 yards ... Averaged 48 yards/punt with one sticking inside the 20-yard line ... Texas: Punted three times, averaging 39.2 yards/punt.

2021: Posted 49 punts for 1,981 yards, averaging 40.4 yards per punt on the 12-game season for KU... South Dakota: Had a season-long punt of 59 yards and two touchbacks ... Baylor: Punted a season high of eight times for 376 yards against Baylor ... Tallied 16 fair catches and six punts of 50+ yards on the season, along with seven inside the 20-yard line.

2020: Took over the team's punting duties for the final five games of the season ... Punted 38 times for 1,438 yards for an average of 37.8 yards per punt ... His long punt of the year was good for 50 yards ... He had a single touchback ... Fair catches were called on 11 of his punts ... He landed four punts within the 20-yard line ... Punted the football 50 or more yards once on the year.at Kansas State: Punted for the first time of his college career during the Dillons Sunflower Showdown, registering a 32-yard punt in the second quarter ... His five total punts accumulated 173 yards, good for a 34.6 average ... His long punt of the day went 39 yards and one landed inside the 20-yard line ... lowa State: His 44-yard punt in the first quarter eclipsed his previous season-high 39-yard punt against Kansas State ... Later in the game, the freshman bested that mark on a 50-vard punt at the end of the first quarter against the Cyclones ... at Oklahoma: Set new career marks in punts (nine) and punt yards (331), besting his five kick and 258 yard performance vs. lowa State (10-31-20) ... He also tallied five punts at Kansas State (10-24-20) ... TCU: Set a career high in punts and punt yards with 11 punts for 408 yards on the afternoon, besting his game last week against Oklahoma when he punted nine times for 331 yards ... at Texas Tech: Punted seven times against the Red Raiders for a total of 268 yards, good for an average of 38.3 yards per punt ... His long punt of the game went for 44 yards and he dropped one punt within the 20-yard line.

High School: Adidas All-American out of Bixby HS under head coach Loren Montgomery ... Named First Team All-State by the Tulsa World and the Oklahoman ... Was Named District 6A-II-2 Special Teams Player of the Year and First Team All-District ... Three-time Academic All-State selection.

Personal: Son of Randa and Rowland Vernon ... Plans to major in accounting ... Chose Kansas over interest from Army, Air Force, Nebraska and Oklahoma State.

Career Punting Stats

Date	Opponent	No.	Yds.	Avg.
10-24-20	at Kansas State	5	173	34.6
10-31-20	Iowa State	5	258	43.0
11-7-20	at Oklahoma	9	331	36.8
11-28-20	TCU	11	408	37.1
12-5-20	at Texas Tech	7	268	38.3
2020		38	1,438	37.8
9-3-21	South Dakota	7	281	40.1
9-10-21	at Coastal Carolina	1	38	38.0
9-18-21	Baylor	8	376	47.0
9-25-21	at Duke	4	131	38.3
10-2-21	at Iowa State	5	208	41.6
10-16-21	Texas Tech	Λ	129	32.3
10-23-21	Oklahoma	1	36	36.0
10-30-21	at Oklahoma State	7	310	44.3
11-6-21	Kansas State	4	177	44.2
11-13-21	at Texas	4	153	38.2
11-20-21	at TCU	3	102	34.0
11-27-21	West Virginia	1	40	40.0
2021		49	1,981	40.4

Career	Dt. 11 (TCLL 11 20 20))		4,816	39.5
2022		35 122	1,397	39.9
11-26-22	at Kansas State	5	190	38.0
11-19-22	Texas	3	118	39.3
11-12-22	at Texas Tech	2	96	48.0
11-5-22	Oklahoma State	3	94	31.3
10-22-22	at Baylor	2	63	31.5
10-15-22	at Oklahoma	5	212	42.4
10-8-22	TCU	3	125	41.7
10-1-22	Iowa State	6	239	39.8
9-24-22	Duke	1	45	45.0
9-17-22	at Houston	2	86	43.0
9-10-22	at West Virginia	3	129	43.0

Career Highs: Punts - 11 (vs. TCU, 11-28-20), Yards - 408 (vs. TCU, 11-28-20), Game average - 48.0 (at Texas Tech, 11-12-22).



DAMARIUS MCGHEE

Cornerback | 6'0" | 170 | TR | RS-Sophomore Pensacola, Fla. | Pensacola HS/LSU

2022 (at LSU): Appeared in 1 game with no starts ... Pressed into action at cornerback in win over Auburn.

2021 (at LSU): Made 12 appearances as a rookie in 2021 ... Started at cornerback against Kansas State in the Texas Bowl ... Had his best game as a Tiger in that contest, recording 5 tackles ... Missed only the McNeese game in week 2.

High School: A four-star cornerback/athlete from Pensacola Catholic in the panhandle of Florida ... Rated with four-stars by ESPN, 247 Sports and Rivals ... 247 Sports Composite rankings has him rankings...24/7 Composite Rankings have him as ranked No. 185 nationally, No. 14 at his position and No. 28 in the state of Florida ... As a senior in 2020, recorded three interceptions and had six touchdowns ... In 2019 season he helped Pensacola Catholic post an 11-1 mark ... Named first team 3A All-State by FloridaHSFootball.com ... Selected for the Under Armour All American Game... Was also invited to the US Army All American Bowl.



25

DYLAN MCDUFFIE

Running Back | 6'0" | 220 | TR | RS-Senior Buffalo, N.Y. | Sweet Home HS/Georgia Tech



2

KALEB PURDY

Safety | 5'11" | 185 | RS | RS-Freshman St. Peters, Mo. | DeSmet Jesuit HS



KRISHAWN BROWN

Linebacker | 6'1" | 220 | 1L | RS-Sophomore Tulsa, Okla. | Booker T. Washington HS

2021: Saw game action on special teams for the Jayhawks in three games.

2020: Did not see game action.

High School: Rated as a three star recruit by Rivals.com, 247 Sports and ESPN ... Ranked as the No. 11 recruit in the state of Oklahoma according to Rivals and No. 58 in his position in the country ... Started as a linebacker for Booker T. Washington HS under head coach Brad Calip ... In the 2018 season he recorded 119 tackles with 93 solo and 14 sacks, which helped Booker T. reach the class 6A state semifinals.

Personal: Son of Kris Brown and Shea Green ... Has four siblings: one sister Journee, and three brothers, Khamani, Rjaa and Rhazjon ... Plans to major in physical therapy ... Chose Kansas over offers from Oklahoma State, Texas State, Memphis and others.



JOHNNY THOMPSON JR.

Running Back | 5'11" | 186 | HS | Freshman Canoga Park, Calif. | Oaks Christian School

High School: A 247 Sports and Rivals 3-star recruit...Ranked as the No. 83 prospect in the state of California by Rivals ... Rushed for 1,035 yards and 16 touchdowns on 152 carries as a senior ... Finished high school career with 1,964 rushing yards and 25 touchdowns ... Also had 37 catches for 263 yards in his career ... First-Team All-Marmonte League as a senior ... Named to the CIF Upper Division Team ... Finished his career with three-straight 100-yard contests ... Rushed for a season-high 180 yards against Calabasas.

Personal: Son of R'Shunda and Johnny Thompson Sr...Has three siblings, Amiya, Peyton and Morgan...Hobbies include drawing and listening to music.



TAYLOR DAVIS

Safety | 6'0" | 180 | HS | Freshman Missouri City, Texas | Ridge Point HS

High School: A 247 Sports and Rivals 3-star recruit ... Played for Coach Rick LaFavers at Ridge Point ... Touchdown Club of Houston 2022 Defensive Player of the Year finalist ... Totaled 45 tackles as a senior with three tackles-for-loss and two interceptions ... Finished his three-year varsity career with 191 tackles and nine interceptions...Helped his team to a 10-3 record and 8-0 district mark as a senior...Named to the District 20-6A First-Team as a junior...Named District 20-6A Defensive Newcomer of the Year as a sophomore in 2020 ... Also lettered in track and field.

Personal: Son of Rhonda and Tyrone Davis...Has two siblings, Tiana and Tiama...Hobbies include running and reading.



28

JB BROWN Linebacker | 6'2" | 230 | TR | Junior Hughes, Ark. | Har-Ber HS/Bowling Green

2022 (at Bowling Green): Played in all 13 of BGSU's games ... Made a career-high eight tackles in season opener at UCLA ... Notched six tackles and 1.0 sacks against Eastern Kentucky ... Recorded five tackles and forced two fumbles inside the BGSU's five-yard line against Marshall ... Made four tackles, 0.5 sack, forced a fumble and broke up a pass at Mississippi State ... Made three stops and recovered a fumble at Akron ... Notched three tackles in win over Miami (OH) ... Recorded three stops at Central Michigan ... Recorded three tackles in win over Western Michigan ... Made four stops and 1.5 TFLs against Kent State ... Notched eight tackles at Ohio ... Made three stops in the Quick Lane Bowl against New Mexico State.

2021 (at Bowling Green): Played in all 12 of BGSU's games ... Made 22 total tackles and 1.0 TFL ... Recovered a fumble at Tennessee ... Made three stops at Tennessee, vs. Murray State and at Minnesota ... Notched his lone TFL against Ohio.

2020 (at Bowling Green): Played all five games for the Falcons ... Posted his first career tackle at Akron.

High School: Played three years of varsity football for Chris Wood at Har-Ber High School ... 2019 all-state outside linebacker ... 2018 all-conference ... Earned Jonesboro Sun's "Best Under The Sun" recognition in 2018 ... 2017 defensive skill player of the year ... Named a team captain.

Personal: Son of Jarren Brown and Carolyn Jones ... Has three brothers, Jarren Brown Jr., Daruis McCustion and Tre Norton ... Major is sport management.



28

SEVION MORRISON Running Back | 6'0" | 210 | 1L | Junior

Tulsa, Okla. | Edison HS/Nebraska

2022: Tennessee Tech: Carried the ball eight times against the Golden Eagles for 70 yards and a TD ... Recorded a 30-yard run and averaged 8.8 yards a carry ... at West Virginia: Carried the ball once for seven yards against the Mountaineers ... at Houston: Broke away for a 30-yard rush against the Cougars ... Recorded a catch for 13 yards ... lowa State: Returned two kickoffs for a total of 58 yards in win over the Cyclones ... TCU: Rushed the ball once for a gamelong 40 yards ... at Oklahoma: Rushed for one yard on three carries against the Sooners ... at Baylor: Caught one pass for 12 yards ... Texas: Rushed for 11 yards on five touches against the Longhorns ... Returned three kicks for 63 yards, longest being a 34-yard return.

2021 (at Nebraska): Appeared in seven games, rushing 30 times for 116 yards and one touchdown...Made his Cornhusker debut against Fordham, rushing nine times for 31 yards and two touchdowns...Had three carries for 15 yards at No. 20 Michigan State...Also had a 14-yard reception against the Spartans...Had five carries for 26 yards against Northwestern, including a four-yard touchdown run...Had four carries for 19 yards at Minnesota...Named to Nebraska Scholar-Athlete Honor Roll in spring, 2021.

2020 (at Nebraska): Did not see game action.

High School: Prepped at Edison High School in Oklahoma, where he set school record for career rushing yards...Morrison broke the previous record (4,009), held by Spencer Tillman, who went on to be an All-American at Oklahoma and a Super Bowl champion...Morrison had 1,798 rushing yards as a senior, averaging nearly 10 yards per carry, while scoring 26 touchdowns...Also caught eight passes for 276 yards...Named district offensive player of the year, in addition to winning the Ford Award as the player of the year in Northeast Oklahoma... State's leading rusher as a junior with 2,728 yards...Also scored 39 total touchdowns and averaged 12.8 yards per carry...Tulsa World All-State First Team member...Consensus four-star recruit

Personal: Parents are Marco Morrison and Latoya Wilson.

Career Rushing Stats

	9				
Date	Opponent	No.	Yds.	TD	Avg.
9-2-22	Tennessee Tech	8	70	1	8;8
9-10-22	at West Virginia	1	7	0	7.0
9-17-22	at Houston	1	30	0	30.0
9-24-22	Duke	2	3	0	1.5
10-8-22	TCU	1	40	0	40.0
10-15-22	at Oklahoma	3	1	0	0.3
10-22-22	at Baylor	2	3	0	1.5
11-19-22	Texas	5	11	0	2.2
2022		23	165	1	7.2
Career		23	165	1	7.2

Career Highs: Rushes - 8 (vs. Tennessee Tech, 9-2-22), Yards - 70 (vs. Tennessee Tech, 9-2-22), Touchdowns - 1 (vs. Tennessee Tech, 9-2-22).

Career Receiving Stats

Date	Opponent	No.	Yds.	TD	Avg.
9-17-22	at Houston	1	13	0	13.0
10-8-22	TCU	1	1	0	1.0
10-22-22	at Baylor	1	12	0	12.0
2022		3	26	0	8.7
Career		3	26	0	8.7

Career Highs: Receptions - 1 (Three Times, MR at Baylor, 10-22-22), Yards - 13 (at Houston, 9-17-22).

Career Kick Return Stats

Date	Opponent	No.	Yds.	TD	Avg.
10-1-22	Iowa State	2	58	0	29.0
11-19-22	Texas	3	63	0	21.0
12-28-22	vs. Arkansas	1	7	0	7.0
2022		6	128	0	21.3
Career		6	128	0	21.3

Career Highs: Returns - 3 (vs. Texas, 11-19-22), Yards - 63 (vs. Texas, 11-19-22).



JAMEEL CROFT

Cornerback | 6'0" | 177 | HS | Freshman Detroit, Mich. | Martin Luther King HS

High School: A 247 Sports and Rivals 3-star recruit ... Ranked as the 11th best prospect in the state of Michigan by 247 and the 12th best by Rivals ... Named to the 2022 Michigan Associated Press Division 3-4 All-State Team ... Attended the same high school as current Jayhawks Rich Miller and Marvin Grant... Posted 13 solo tackles and three interceptions as a senior ... On the offensive side of the ball, had 18 catches for 345 yards and four touchdowns as a senior ... Helped lead his team to back-to-back state championships ... As a senior, MLK High School topped Muskegon 56-27 to claim the state title ... In 2021, MLK topped DeWitt 25-21 for the championship.

Personal: Son of Enyaw Vaughn and Jameel Croft.



70

REECE THOMAS

Wide Receiver | 5'10" | 178 | RS | RS-Sophomore Lansing, Kan. | Lansing HS

2023 KANSAS FOOTBALL



Career Honors: 2023: Preseason All-Big 12 Third Team (Athlon) ... 2021: Honorable Mention All-Big 12.

2022: Tennessee Tech: Started at linebacker for the Jayhawks ... Recorded six tackles in season opener (two solo, four assisted) ... at West Virginia: The sophomore led both teams with 12 tackles (seven solo, five assisted) ... Second career game with 10-plus tackles ... at Houston: Led both teams in tackles for second game in a row with nine against the Cougars (seven solo, two assisted) ... Recorded a TFL of seven yards ... Duke: Recorded four tackles (solo) in win over the Blue Devils ... lowa State: Logged seven tackles (two solo, five assisted) in win over the Cyclones ... Also assisted on a TFL of one yard ... TCU: Compiled nine tackles (five solo, four assisted), one being an assisted TFL of a yard ... at Oklahoma: Recorded nine tackles against the Sooners (four solo, five assisted) ... at Baylor: Made seven tackles (six solo, one assisted) ... Oklahoma State: Recorded six tackles against the Cowboys (five solo, one assisted) ... Logged a sack for a loss of four yards ... Grabbed an interception late in the game for a 37-yard return ... at Texas Tech: Made six tackles (four solo, two assisted) ... Texas: Compiled four tackles (three solo, one assisted) ... Hurried the QB once ... at Kansas State: Finished with four tackles, all being solo ... Arkansas: Lead the Jayhawks with eleven total tackles (three solo, 8 assisted) vs the razorbacks in the AutoZone Liberty Bowl.

2021: Saw action in all 12 games for KU, while starting in nine ... Made his KU debut against South Dakota ... Ranked 54th in the league and second on the Jayhawks with 79 total tackles on the season (57 solo, 22 assisted) ... Also contributed five tackles-for-loss and two sacks on the season...Had one forced fumble and one fumble recovery ... Duke: Recorded a career high 14 tackles against the Blue Devils with seven solo stops and seven assists....at lowa St.: Posted five tackles, including three solo tackles...Texas Tech: Finished with seven solo tackles and one sack against the Red Raiders...The seven solo tackles tied his career high....at Oklahoma St.: Posted nine tackles and one tackle-for-loss against the Cowboys...Had seven solo tackles and two assists...Kansas St.: Finished with a career-high eight solo tackles and one pass breakup... at Texas: Tied his career high with eight solo tackles, and picked up a tackle-for-loss and fumble recovery...West Virginia: Finished with nine tackles, two tackles-for-loss and one sack in the season finale against the Mountaineers.

2020 (at Buffalo): Appeared in seven games... Had 13 tackles, including a tackle for loss on the season... Named Academic All-MAC... Had five tackles and a tackle for loss at Northern Illinois (11/4)... Had two tackles against Miami (OH) (11/10)... Had three tackles against Bowling Green (11/17)... Also registered a tackle against Kent State (11/28), Akron (12/12) and Marshall (12/25).

2019 (at Buffalo): Saw action in all 13 games, primarily on special teams... Had nine tackles on the season... Had a season-best two tackles at Eastern Michigan (11/2).

High School: Linebacker from Martin Luther King High School in Detroit... Helped lead the Crusaders to a state championship in 2016 and 2018... Named Detroit News first-team All-State and MLive second-team All-State in 2018... Named first-team Detroit News All-Detroit his senior season.

Career Defensive Stats

Career Defensive Stats									
Date	Opponent	UA-At-TT	TFL	Sack	Int.	PD	FF/R		
9-3-21	South Dakota	1-0-1	0-0	0-0	0	0	0/0		
9-10-21	at Coastal Carolina	2-2-4	0-0	0-0	0	1	0/0		
9-18-21	Baylor	1-0-1	0-0	0-0	0	0	0/0		
9-25-21	at Duke	7-7-14	0-0	0-0	0	0	0/0		
10-2-21	at Iowa State	3-2-5	0-0	0-0	0	0	0/0		
10-16-21	Texas Tech	7-0-7	1.0-1	0-0	0	0	0/0		
10-23-21	Oklahoma	3-3-6	0-0	0-0	0	0	1/0		
10-30-21	at Oklahoma State	7-2-9	1.0-2	0-0	0	0	0/0		
11-6-21	Kansas State	8-0-8	0-0	0-0	0	1	0/0		
11-13-21	at Texas	8-0-8	1.0-1	0-0	0	0	0/1		
11-20-21	at TCU	3-4-7	0-0	0-0	0	0	0/0		
11-27-21	West Virginia	7-2-9	2.0-15	1.0-14	0	0	0/0		
2021	No.	57-22-79	5.0-19	1.0-14	0	2	1/1		
9-2-22	Tennessee Tech	2-4-6	0-0	0-0	0	0	0/0		
9-10-22	at West Virginia	7-5-12	0-0	0-0	0	0	0/0		
9-17-22	at Houston	7-2-9	1.0-7	0-0	0	0	0/0		
9-24-22	Duke	4-0-4	0-0	0-0	0	0	0/0		
10-1-22	Iowa State	2-5-7	0.5-1	0-0	0	0	0/0		

10-15-22 at Oklahoma 4-5-9 0-0 0-0 0 0 10-22-22 at Baylor 6-1-7 0-0 0-0 0 0 11-5-22 Oklahoma State 5-1-6 1.0-4 1.0-4 1 1 1 11-12-22 at Texas Tech 4-2-6 0-0 0-0 0 0 0 11-19-22 Texas 3-1-4 0-0 0-0 0 0 11-26-22 at Kansas State 4-0-4 0-0 0-0 0 0 12-28-22 vs. Arkansas 3-8-11 0-0 0-0 0 0	Career		113-60-173	8.0-32	2.0-18	1	3	1/1
10-15-22 at Oklahoma 4-5-9 0-0 0-0 0 0 10-22-22 at Baylor 6-1-7 0-0 0-0 0 0 11-5-22 Oklahoma State 5-1-6 1.0-4 1.0-4 1 1 1 11-12-22 at Texas Tech 4-2-6 0-0 0-0 0 0 0 11-19-22 Texas 3-1-4 0-0 0-0 0 0 11-26-22 at Kansas State 4-0-4 0-0 0-0 0 0	2022		56-38-94	3.0-13	1.0-4	1	1	0/0
10-15-22 at Oklahoma 4-5-9 0-0 0-0 0 0 10-22-22 at Baylor 6-1-7 0-0 0-0 0 0 11-5-22 Oklahoma State 5-1-6 1.0-4 1.0-4 1 1 1 11-12-22 at Texas Tech 4-2-6 0-0 0-0 0 0 0 11-19-22 Texas 3-1-4 0-0 0-0 0 0	12-28-22	vs. Arkansas	3-8-11	0-0	0-0	0	0	0/0
10-15-22 at Oklahoma 4-5-9 0-0 0-0 0 0 10-22-22 at Baylor 6-1-7 0-0 0-0 0 0 11-5-22 Oklahoma State 5-1-6 1.0-4 1.0-4 1 1 1 11-12-22 at Texas Tech 4-2-6 0-0 0-0 0 0 0	11-26-22	at Kansas State	4-0-4	0-0	0-0	0	0	0/0
10-15-22 at Oklahoma 4-5-9 0-0 0-0 0 0 10-22-22 at Baylor 6-1-7 0-0 0-0 0 0 11-5-22 Oklahoma State 5-1-6 1.0-4 1.0-4 1 1 0	11-19-22	Texas	3-1-4	0-0	0-0	0	0	0/0
10-15-22 at Oklahoma 4-5-9 0-0 0-0 0 0 10-22-22 at Baylor 6-1-7 0-0 0-0 0 0	11-12-22	at Texas Tech	4-2-6	0-0	0-0	0	0	0/0
10-15-22 at Oklahoma 4-5-9 0-0 0-0 0 0	11-5-22	Oklahoma State	5-1-6	1.0-4	1.0-4	1	1	0/0
	10-22-22	at Baylor	6-1-7	0-0	0-0	0	0	0/0
10-8-22 TCU 5-4-9 0.5-1 0-0 0 0	10-15-22	at Oklahoma	4-5-9	0-0	0-0	0	0	0/0
	10-8-22	TCU	5-4-9	0.5-1	0-0	0	0	0/0

Career Highs: Tackles - 12 (at West Virginia, 9-10-22), Tackles for Loss - 1 (Five times, MR vs. Oklahoma State, 11-5-22), Sacks - 1 (Two Times, MR vs. Oklahoma State, 11-5-22), Pass deflections - 1 (Three times, MR vs. Oklahoma State, 11-5-22), Forced Fumbles - 1 (vs. Oklahoma, 10-23-21), Fumble Recoveries - 1 (at Texas, 11-13-21), Interceptions - 1 (vs. Oklahoma State, 11-5-22.



CARSON MORGAN

Running Back | 6'0" | 200 | HS | Freshman Bentonville, Ark. | Bentonville HS

High School: Played at Bentonville high school, where he accumulated over 1,500 rushing yards and 700 career receiving yards ... Tallied 17 total touchdowns ... Was named Arkansas 7A West Second Team All-Conference ... Was named a team captain at Bentonville high school.



LANDON NELSON

Safety | 5'11" | 190 | 1L | RS-Sophomore Maui, Hawaii | Valley HS

2022: Texas: Saw the field for the first time this season ... Recorded a solo tackle late in the second half.

2021: Did not see game action.

High School: He was a two year varsity starter for San Luis Obispo High School before moving to lowa... He then was a varsity starter for his senior year at Valley High School in West Des Moines, IA... Finished his high school career with 255 tackles, 19 tackles-for-loss, 43 passes broken up, three interceptions and three forced fumbles...Earned All-League and All-State honors as a junior and senior.

Personal: Son of Janella and Cory Nelson.

Career Defensive Stats

Date	Opponent	UA-At-TT	TFL	Sack	Int.	PD	FF/R
11-19-22	Texas	1-0-1	0-0	0-0	0	0	0/0
2022		1-0-1	0-0	0-0	0	0	0/0
Career		1-0-1	0-0	0-0	0	0	0/0
Caroor High	he: Tacklos - 1 (vs. Tova	oc 11_10_22\					

Career Highs: Tackles - 1 (vs. Texas, 11-19-22).



DYLAN DOWNING

Linebacker | 6'1" | 235 | 1L | RS-Junior Kansas City, Kan. | Bishop Miege HS

2022: Duke: Saw playing time, did not record any stats ... Iowa State: Did not record any stats ... TCU: Recorded a tackle (solo) against the Horned Frogs ... at Texas Tech: Recorded a solo tackle against the Red Raiders ... at Kansas State: Finished the game vs the Wildcats with two tackles, both being solo.

2021: Contributed for the Jayhawks in nine games ... Did not record any stats.

2020: Contributed for the Jayhawks in nine games ... Did not record any stats.

High School: Played for Bishop Miege High School ... Helped lead the team to four-straight state championships, starting all four years ... Received Bobby Bell Award given to the top lineman/linebacker in small class football in the Kansas City metro area ... Recorded 131 total tackles his senior year of high school ... Junior year registered 142 tackles, three forced fumbles, one sack and two interceptions ... Sophomore year also recorded over 100 tackles with a total of 102 ... Also punted, averaging 45.7 yards per punt as a junior.

Career Defensive Stats

Date	Opponent	UA-At-TT	TFL	Sack	Int.	PD	FF/R
10-8-22	TCU	1-0-1	0-0	0-0	0	0	0/0
11-12-22	at Texas Tech	1-0-1	0-0	0-0	0	0	0/0
11-26-22	at Kansas State	2-0-2	0-0	0-0	0	0	0/0
2022		1-0-1	0-0	0-0	0	0	0/0
Career		1-0-1	0-0	0-0	0	0	0/0
Career Highs	s: Tackles - 2 (at Kansas	State, 11-26-22).					

xat KANSAŜ

34

OWEN PIEPERGERDES

Kicker | 6'6" | 260 | RS | RS-Sophomore Kansas City, Mo. | Rockhurst HS

2022: Texas: went 2-for-2 in PAT's ... Kansas State: made three PAT's in three attempts ... Arkansas: made his first career field goal, a 36-yarder. Also went 4-for-4 in point after attempts.

2021: Did not see game action.

High School: Played football and soccer at Rockhurst High School in Kansas City, Missouri.

Career Kicking Stats

Date	Opponent	FGM-A	Pct.	XPM-A	Pct.	Pts.
11-19-22	Texas	0-0	0.00	2-2	100.0	2
11-26-22	at Kansas State	0-0	0.00	3-3	100.0	3
12-28-22	vs. Arkansas	1-1	100.0	4-4	100.0	7
2022		1-1	100.0	9-9	100.0	12
Career		1-1	100.0	9-9	100.0	12

Career Highs: Long - 36 (vs. Arkansas, 12-28-22), Field Goals Made - 1 (vs. Arkansas, 12-28-22), Extra Points Made - 4 (vs. Arkansas, 12-28-22), Points - 7 (vs. Arkansas, 12-28-22).



3/

ALEX RAICH

Linebacker | 6'3" | 215 | TR | Junior Chur, Switzerland | Quader Schulhaus/Golden West College



BILLY CONAWAY

Running Back | 6'2" | 220 | TR | RS-Junior Kansas City, Kan. | Shawnee Mission North/Butler CC

2021 (at Butler CC): Did not record any stats.

2019 (at South Dakota): Spent his freshman season at South Dakota, playing in four games ... Caught two passes for 73 yards, including his first career touchdown against Northern lowa, which came on a 56-yard strike.

High School: Prepped at Shawnee Mission North High School ... Was selected to play in the 28th Kansas vs. Missouri All-Star Game, where he was the MVP with a 165-yard and one touchdown rushing performance.



TONY TERRY

Defensive End | 6'5" | 250 | HS | Freshman Jackson, Mo. | Jackson HS

High School: Attended Jackson High School in Jackson, Missouri, where he was named Class 5 All-Region and SEMO All-Conference honors ... Recorded 143 career tackles, 29 tackles-forloss, six socks and eight blocked kicks ... Was a part of a standout defense that recorded six shutouts over his last two seasons, allowing an average of 11.3 points per game during the span ... Was a finalist for the Derland Moore Award for the top defensive player in the SEMO Conference ... Began playing football in second grade and played tight end/wide receiver until reaching high school.



65



PATRICK JOYNER JR.

36

Defensive End | 6'3" | 250 | TR | RS-Senior Miami, Florida | South Dade HS/Miami/Utah State

2022 (at Utah State): Totaled 31 tackles during his junior season, recording 3.0 tackles-forloss, 1 sack and 1 pass break up ... Opened the season against UConn, recording 0.5 tackle-for-loss and an assisted tackle ... Assisted on a tackle in the loss to Alabama ... Assisted on a tackle-for-loss against Weber State ... Recorded three tackles against UNLV ... Tallied three tackles against BYU ... Recorded three tackles and an assisted tackle-for-loss against Air Force ... Added three tackles against Colorado State ... Had a season high four tackles against Wyoming, also added a pass break up ... Recorded three tackles and a sack against New Mexico ... Added two tackles against Hawaii ... Saw action against San Jose State Recorded two tackles against Boise State ... Finished off his season with 4 tackles and an assisted tackle-for-loss in the bowl game against Memphis.

2021 (at Utah State): Played in all 14 games, making eight starts... Finished the season with 29 tackles (18-solo, 11-assist), which included 3.5 sacks and 7.5 tackles for loss, to go along with one pass breakup and a safety... Had three tackles, including 1.0 sacks and a career-best 2.0 tackles for loss, and a safety at Washington State in the season opener... Had a career-high four tackles at Air Force... Had 1.5 tackles for loss as part of his career-high-tying four stops against Boise State ... Recorded a career-best 1.5 sacks at New Mexico State ... Had three tackles, to go along with his first-career pass breakup, at New Mexico ... Had two tackles, including 0.5 tackles for loss, at No. 19 San Diego State in the Mountain West Championship Game

2020 (at Miami): Saw action in four games...Made season debut in romp of Florida State ... Played in road win at Virginia Tech ... Competed in regular season finale against North Carolina ... Had one tackle in 2020 Cheez-It Bowl against Oklahoma State.

2019 (at Miami): Saw action in one game during regular season ... Missed most of season while recovering from offseason surgery.

2018 (at Miami): Saw action in four games in regular season ... Totaled five tackles...Made career debut in win over Savannah State, finishing with three tackles ... Posted career-high two tackles for loss against Tigers ... Had one tackle in win over FIU ... Lone tackle in regular season finale vs. Pittsburgh was half tackle for loss...Redshirted season.

High School: Four-star prospect by ESPN.com and earned a three-star rating from 247Sports. com and Rivals.com ... Rated as the 23rd-best prospect at his position by ESPN.com and No. 38 at his position by 247Sports.com ... Selected to the 2017 Miami Herald All-Dade First Team ... Helped guide South Dade High School in Homestead, Florida, to the Class 8A Regional Playoffs and a 9-2 record during his senior year, as he registered 87 total tackles and forced a pair of fumbles ... Was named to the 2016 Miami Herald All-Dade First Team as a junior while playing for Keys Gate HS ... Logged 63 tackles and registered 15 sacks during junior season.

Personal: Son of Patrick Joyner Sr. and Jamela Riggins ... Majoring in interdisciplinary studies.



High School: Played for Jon Holmes at Bishop Miege high school ... Was named the 2022 Otis Taylor Award Winner, awarded to the Kansas City Metro's best wide receiver/tight end ... Caught 84 passes for 1,309 yards and 17 touchdowns in 2022 ... Helped Bishop Miege to the Class 4A State Title in 2022 ... Was selected to play in the 2023 Kansas Shrine Bowl ... Received an invite to the Blue-Grey All-American Bowl.

Personal: Son of Shaunte and Jelani Coppage.



HAYDEN HATCHER

Defensive End | 6'3" | 240 | 3L | RS-Senior

Council Bluffs, Iowa | Lewis Central HS

2022: Tennessee Tech: Made three tackles in season opener (one solo, two assisted) ... Recorded a half-sack for a loss of two yards ... One-and-a-half TFL for five yards ... at West Virginia: Recorded two tackles (one solo, one assisted) in win over the Mountaineers ... at Houston: Listed four tackles (two solo, two assisted) against the Cougars ... Duke: Did not record any stats ... ICU: Recorded a tackle (assisted) ... at Oklahoma: Recorded a solo tackle and a QB hurry ... Recovered two fumbles against the Sooners ... at Baylor: Made two tackles (one solo, one assisted) ... Oklahoma State: Assisted on two tackles, one of them being a sack against the Cowboys ... at Texas Tech: Made a solo tackle ... Texas: Compiled two solo tackles against the Longhorns ... Arkansas: Finished with three tackles, all being assisted ... He also registered a pass breakup in the Liberty Bowl vs the Razorbacks.

2021): Contributed in three games for KU, before using a redshirt season...Had six tackles on the year (four solo, two assisted) ... at Coastal Carolina: Posted two solo tackles from his defensive end spot...at Duke: Recorded his first career fumble recovery and registered three tackles.

2020: Saw playing time in eight of KU's nine games this fall, missing only the season finale at Texas Tech ... Made seven tackles in those eight games, five solo and two assisted ... Also recorded 1.0 TFL (for a loss of a yard). Coastal Carolina: Saw playing time against the Chanticleers in the Jayhawks' season opener but did not record any stats ... at Baylor: Assisted on two tackles against the Bears for his first-career KU stats ... Oklahoma State: Made three solo tackles against OSU, one for a loss of a yard, the first TFL of his Kansas career ... at West Virginia: Played in his fourth-straight game of the season in Morgantown ... Did not record any stats ... at Kansas State: Played in his fifth-straight game of the season, making one solo tackle on the afternoon ... lowa State: Contributed a solo tackle against the Cyclones ... Has seen playing time in each of KU's first six games of the season ... at Oklahoma: Did not register any stats while playing in his seventh game of the season in Norman ... TCU: Again saw playing time for the Jayhawks without registering any stats.

2019: Made appearances in six games without recording any stats for the season. Indiana State: Saw playing time but did not record any stats ... West Virginia: Made his second appearance as a Jayhawk, but did not record any statistics against the Mountaineers ... Oklahoma: Took to the field against the Sooners, but did not record any stats ... at Texas: Saw playing time in Austin, but did not record any stats ... Saw playing time at home vs. both Texas Tech and Kansas State, but did not record any statistics ... at Oklahoma State: Did not play in Stillwater.

Career Defensive Stats

Date	Opponent	UA-At-TT	TFL	Sack	Int.	PD	FF/R
9-26-20	at Baylor	0-2-2	0.0	0-0	0	0	0/0
10-3-20	Oklahoma State	3-0-3	1.0-1	0-0	0	0	0/0
10-24-20	at Kansas State	1-0-1	0-0	0-0	0	0	0/0
10-31-20	Iowa State	1-0-1	0-0	0-0	0	0	0/0
2020		5-2-7	1.0-1	0.0	0	0	0/0
9-3-21	South Dakota	1-0-1	0-0	0-0	0	0	0/0
9-10-21	at Coastal Carolina	2-0-2	0-0	0-0	0	0	0/0
9-25-21	at Duke	1-2-3	0-0	0-0	0	0	0/1
2021		4-2-6	0-0	0-0	0	0	0/1
9-2-22	Tennessee Tech	1-2-3	1.5-5	0.5-2	0	0	0/0
9-10-22	at West Virginia	1-1-2	0-0	0-0	0	0	0/0
9-17-22	at Houston	2-2-4	0-0	0-0	0	0	0/0
10-8-22	TCU	0-1-1	0-0	0-0	0	0	0/0
10-15-22	at Oklahoma	1-0-1	0-0	0-0	0	0	0/0
10-22-22	at Baylor	1-1-2	0-0	0-0	0	0	0/0
11-5-22	Oklahoma State	0-2-2	0.5-0	0-0	0	0	0/0
11-12-22	at Texas Tech	1-0-1	0-0	0-0	0	0	0/0
11-19-22	Texas	2-0-2	0-0	0-0	0	0	0/0
12-28-22	vs. Arkansas	0-3-3	0-0	0-0	0	1	0/0
2022		9-9-18	2.0-5	0.5-2	0	1	0/0
Career	To dila a A Zakila waka	18-13-31	3.0-6	0.5-2	0	1	0/1

Career Highs: Tackles - 4 (at Houston, 9-17-22), Tackles for Loss - 1.5 (vs. Tennessee Tech, 9-2-22), Sacks - 0.5 (vs. Tennessee Tech, 9-2-22) Fumble recoveries - 1 (at Duke, 9-25-21).



GRAYDEN ADDISON

Punter | 5'11" | 220 | 1L | RS-Sophomore Noblesville, Ind. | Noblesville HS

2022: Texas: Made his Jayhawk debut against the Longhorns ... Punted once for 28 yards ... Arkansas: Punted four times in the Autozone Liberty Bowl for 158 yards and an average of 39.5.

2021: Did not see game action.

High School: Participated at the Kohl's National Scholarship Camp in July, 2020 ... Also earned an invite to the 2020 Kohl's National Underclassman Challenge and the 2019 Kohl's Winter Showcase Camp ... Averaged 43.1 yards per punt as a senior with a long of 78 yards ... First-Team All-Conference as a junior and senior ... MaxPreps First-Team All-State as a senior.

Personal: Son of Diane and Bradford Addison.

Career Punting Stats

Date	Opponent	No.	Yds.	Avg.
11-19-22	Texas	1	28	28.0
12-28-22	vs. Arkansas	4	158	39.5
2022		5	186	37.2
Career		5	186	37.2

Career highs: Punts - 4 (vs. Arkansas, 12-28-22), Yards - 158 (vs. Arkansas, 12-28-22), Game average - 39.5 (vs. Arkansas, 12-28-22).

KANSAS

38

JACK SCHNEIDER

Cornerback | 6'3" | 175 | HS | Freshman Overland Park, Kan. | Blue Valley West

High School: Prepped at Blue Valley West high school under head coach Josh Koerkenmeier ... Was named First Team All-State and First Team All-Conference as a defensive back in 2022 ... Was named Second Team all EKL as a wide receiver ... Selected to play in the 2023 Kansas Shrine Bowl ... Finished the 2023 season with 15.5 tackles, 3 pass deflections and an interception, while catching 31 passes for 551 yards and 8 touchdowns.

Personal: Son of Ryan and Jennifer Schneider.



COLE MONDI

Linebacker | 5'10" | 220 | 1L | RS-Sophomore Lawrence, Kan. | Lawrence HS

2022: Did not see game action, red-shirt season.

2021: Did not see game action.

High School: Four-year starter for Lawrence High, where he played for coach Steve Rampy... Helped his team go 17-3 during his junior and senior seasons...First-Team All-Metro, as selected by PrepsKC...First-Team All-State All Classes...Kansas High School Defensive Player of the Year finalist...First-Team All-Sunflower League.

Personal: Son of Kelly and Mike Mondi.



TABOR ALLEN
Kicker | 6'1" | 190 | 3L | Junior

Mansfield, Texas | Mansfield Lakeridge HS

Career Honors: 2021: Academic All-Big 12 Football First Team.

2022: Tennessee Tech: Kicked off for the Jayhawks nine times, seven of them resulting in a touchback ... Averaged 62.2 yards a kick ... at West Virginia: Kicked off seven times for a total of 440 yards, averaging 62.9 yards with three touchbacks ... at Houston: Totaled 561 yards on nine kickoffs against the Cougars ... Five kicks resulted in touchbacks ... Averaged 62.3 yards per kick ... Duke: Logged 383 yards on six kickoffs in win over the Blue Devils ... Three kickoffs resulted in a touchback ... Averaged 63.8 yards/kick ... lowa State: Kicked off three times for 195 yards and three touchbacks ... Averaged 65.0 yards/kick ... TCU: Logged 331 yards on six kickoffs ... Averaged 55.2 yards/kick against the Horned Frogs ... Recorded a tackle (solo) ... at Oklahoma: Kicked off 6 times against the Sooners, five resulting in a touchback ... Averaged 65.0 yards/kick on 390 yards ... at Baylor: Kicked off five times for 247 yards and two touchbacks, averaging 49.4 yards/kick ... Oklahoma State: Kicked off eight times for 452 yards and five touchbacks ... averaged 65.5 yards/kick ... at Texas Tech: Kicked off five times for 325 yards ... Averaged 65 yards/kick with four touchbacks ... Texas: Kicked off three times for 189 yards, averaging 63 yards/kick with two touchbacks ... Texas: Kicked off three times for 189 yards, averaging 63 yards/kick with two touchbacks.

2021: Saw action in all 12 games as one of the Jayhawks kickers ... Posted 52 kickoffs for 3177 yards, while averaging 61.1 yards per kick...Had 35 touchbacks ... Also kicked off five times at Texas, totaling 514 yards.

2020: Saw playing time for the Jayhawks in their last six games of the season ... Accumulated 943 yards on 18 kickoffs, good for an average of 52.4 yards ... Had six touchbacks on those 18 kickoffs. at West Virginia: Made his debut as a Jayhawk in Morgantown ... Kicked off four times for a total of 232 yards, good for an average of 58.0 yards with one touchback against the Mountaineers ... at Kansas State: Totaled 169 yards on three kickoffs, good for a 56.3 yard average on the day in Manhattan ... Iowa State: Totaled 105 yards on three kickoffs versus lowa State, a 35.0-yard average on the day ... at Oklahoma: Kicked off one time in Norman, which went for 40 yards, in making his fourth appearance of the season ... TCU: Accumulated 204 yards on four kickoffs, good for an average of 51.0 yards per kick on the day ... at Texas Tech: Averaged 64.3 yards per kickoff by totaling 193 yards on three kicks.

High School: Letterwinner in football and soccer at Mansfield Lakeridge High School, where he played under head coach Kirk Thor ... Team was district champions in 2018 ... He connected on 8-of-11 field goals while notching 42 touchbacks on kickoffs in 2020 ... Was named District 7-6A special teams MVP in 2020 ... Also named to Academy All-District all four years and was selected as Academy All-State in 2020 ... Was named honorable mention All-District in soccer from 2016-18, and academic All-District from 2017-19.

Personal: Son of David and Jennifer Allen ... Has one sibling, Caleb ... Plans to major in finance.

Career Kickoff Stats

Date	No.	Yds.	Avg.	TB	OB
2020	18	943	52.4	6	0
2021	43	2,705	62.9	29	1
2022	79	4,826	61.1	43	2
Career	140	8,474	60.5	78	3

67



DEVIN PHILLIPS

Defensive Line | 6'2" | 325 | TR | RS-Senior Monroe, La. | Neville HS/Colorado State

Career Honors: 2023: Preseason All-Big 12 Fourth Team (Phil Steele)

2021 (at Colorado State): Has started every game he's appeared in during his college career (36) ... Finished the season with 33 tackles, including 4.0 TFLs and 2.5 sacks ... Recorded a quarterback hurry and recovered one fumble on the season ... Had a season-best five tackles in a game three times (Vandy, at Wyoming, Air Force) ... Had sacks in back-to-back weeks at Toledo and at lowa ... Had a season-best three solo stops at Wyoming

2020 (at Colorado State): Appeared in two games, starting both ... Has started every game he's played in during his college career ... Finished the season with six tackles, two solo and one tackle for loss ... Lone TFL was a sack ... Added one pass defended

2019 (at Colorado State): First career sacks came vs. San Diego State, a game where he had a season-best five tackles ... Had two quarterback hurries vs. Western Illinois ... Tied for ninth on the team with 29 tackles ... Posted 7.5 tackles for loss and 3.5 sacks ... Finished with three quarterback hurries

2018 (at Colorado State): Started the first 10 games of the season before an injury kept him out of the final two ... finished the season with 26 tackles (6 solo), including 3.0 tackles for loss and 1.5 sacks, and added one pass breakup, three QB hurries and one forced fumble ... together with CB Rashad Ajayi, became first true freshman duo at CSU to start at least nine games since 2010 ... Made collegiate debut in season opener vs. Hawai'i (Aug. 25) and made three tackles, including first career TFL

High School: Rated a four-star recruit by ESPN, and was ranked No. 245 nationally by ESPN ... Was ESPN's sixth-ranked player out of Louisiana and the 12th-ranked offensive guard in the nation ... Earned several all-state honors as a senior ... Led Neville High School to Class 2-4A state titles in 2014 and 2015.

Personal: Son of John Phillips and Jacqueline Fobbs ... Father played football at ULM ... Brother, Joctavis, was an offensive lineman at CSU ... Has two other brothers, Cornelius and LaJarvis, and one sister, Khalia.



4

HUNTER LUKE

Wide Receiver | 5'10" | 155 | HS | Freshman Austin, Texas | Westlake HS

High School: Played at Westlake high school under head coach Tony Salazar ... As a junior, helped Westlake to the 2021 6A State Championship ... Played in four games in 2022 due to injury ... Westlake finished 14-1 in 2022, falling in the state semi-final round which concluded a 54 game winning streak ... Was a two-time Region 4 finalist in the 300m hurdles and was on the 2023 state finalist 4×100 meter relay team at Westlake ... Teammate, Keaton Kubecka, also signed to KU.

Personal: Son of Jenny and Jon Luke ... Has three siblings, Cole, Callie and Hudson ... His mother, Tori, was a four-year starter for Baylor softball ... Father, Jon, was a four year letterwinner at Texas State ... His step mother, Jenny, played volleyball at Texas A&M-Commerce.



EZRA VEDRAL

Linebacker | 6'2" | 204 | HS | Freshman Omaha, Neb. | Creighton Prep HS

High School: Played for head coach Tim Johnk at Creighton Prep high school in Omaha ... Played in the 2022 River Battle Bowl for Nebraska ... Was named to the 102nd World-Herald All-Nebraska football team – second team defense in 2022.

Personal: Father, Mike was a letterwinner at Nebraska from 1990-92 ... Sister, Anna, competes for the KU track and field team, while older brother, Noah, plays quarterback for the University of Rutgers.



ANDREW RUSSELL

Safety | 6'2" | 200 | 1L | RS-Senior Victor, N.Y. | Victor HS/Michigan

2022: at Houston: Made season debut for the Jayhawks at safety ... Recorded two tackles (solo) in win over the Cougars ... Duke: Contributed in the Jayhawks win over the Blue Devils ... Recorded a tackle (solo) ... lowa State: Did not record any stats ... at Baylor: Recorded a solo tackle against the Bears ... at Texas Tech: Did not record any stats ... at Kansas State: Finished with a solo tackle vs the Wildcats ... Arkansas: Had a solo tackle in the Liberty Bowl vs the Razorbacks.

Career Defensive Stats

Date	Opponent	UA-At-TT	TFL	Sack	Int.	PD	FF/R
9-24-22	Duke	1-0-1	0-0	0-0	0	0	0/0
10-22-22	at Baylor	1-0-1	0-0	0-0	0	0	0/0
11-26-22	at Kansas State	1-0-1	0-0	0-0	0	0	0/0
12-28-22	vs. Arkansas	1-0-1	0-0	0-0	0	0	0/0
2022		4-0-4	0-0	0-0	0	0	0/0
Career		4-0-4	0-0	0-0	0	0	0/0
Career Hig	hs: Tackles - 1 (Four Ti	mes, MR vs. Arkar	ısas, 12-2	28-22).			

S TREVOR KARDEL



44

CORNELL WHEELER

Linebacker | 6'0" | 225 | 2L | Junior

West Bloomfield, Mich. | West Bloomfield HS/Michigan

2022: Duke: Saw game action, did not record any stats ... Iowa State: Did not record any stats.

2021: Saw game action in eight games for the Jayhawks ...Saw extensive time on special teams... Made one assisted tackled against lowa State.

2020 (at Michigan): Did not see game action.

High School: Prepped at West Bloomfield High School...Helped lead team to 10-2 record as a senior and a spot in the state quarterfinals ... Four-year varsity starter, who was part of 2017 team that advanced to state championship game ... Four-star prospect according to Rivals. com, including the fifth-best prospect in the state of Michigan and the 245th best player overall in the country ... Finished his senior season with 130 tackles, 10 tackles-for-loss, three sacks, two forced fumbles and one fumble recovery ... Posted 165 tackles, 12 tackles-for-loss and three fumble recoveries as a junior...MLive Detroit's Defensive Player of the Year ... 2019 Detroit News Dream Team member ... Detroit News All-North team honoree during his junior and senior seasons.

Personal: Son of Tawanna and Christopher Wheeler.

Career Defensive Stats

Date	Opponent	UA-AT-TT	TFL	Sack	Int.	PD	FF/R
10-2-21	at Iowa State	0-1-1	0-0	0-0	0	0	0/0
2021		0-1-1	0-0	0-0	0	0	0/0

Career Highs: Tackles - 1 (at lowa State, 10-2-21)



45

TREVOR KARDELL Tight End | 6'5" | 255 | 2L | Junior

Lee's Summit, Mo. | Lee's Summit West HS

2022: at Houston: Made season debut against the Cougars ... Recorded a catch for 17 yards on one target ... Duke: Saw action in win over the Blue Devils ... Recorded three catches for 44 yards ... Logged his first TD as a Jayhawk in the first quarter ... lowa State: Did not record any stats ... TCU: Grabbed a catch on one attempt for four yards ... Returned a kickoff for three yards ... at Oklahoma: Did not record any stats ... at Texas Tech: Did not record any stats.

2021: Saw action in 11 games at tight end for the Jayhawks...Had five catches for 86 yards, including a long reception of 44 yards ... Made his first career start vs. Baylor ... at Oklahoma St.: Posted two catches for 12 yards, with a long reception of seven ... at Texas: Hauled in two catches for 30 yards, including an influential 16-yard catch...at TCU: Hauled in a 44-yard catch against the Horned Frogs.

2020: Saw his first playing time of the season in the team's final game of the year. at Texas Tech: Made his Jayhawk debut in Lubbock to close out the Jayhawks' regular season.

High School: Rated a three star recruit and the No. 21 tight end in the state of Missouri by 247 Sports ... Earned a three-star rating by Rivals and ESPN ... Played in 30 games at Lee's Summit West HS under head coach Vincent Careswell ... Recorded 501 receiving yards and three touchdowns in 2019 ... Hauled in 1,944 career receiving yards and 23 touchdowns...Also lettered in baseball at Lee's Summit West and was named to the 2019 Missouri High School Baseball Coaches Association All-State second-team as a catcher.

Personal: Son of Jill and Kevin Kardell ... Has one brother, Reece ... Plans to major in business ... Chose Kansas over interest from Missouri and Iowa ... Also plays on the Kansas Baseball team.

Career Receiving Stats

Date	Opponent	No.	Yds.	TD	Avg.	
10-30-21	at Oklahoma State	2	12	0	6.0	
11-13-21	at Texas	2	30	0	15.0	
11-20-21	at TCU	1	44	0	44.0	
2021		5	86	0	17.2	
9-17-22	at Houston	1	17	0	17.0	
9-24-22	Duke	3	44	1	14.7	
10-8-22	TCU	1	4	0	4.0	
2022		5	65	1	13.0	
Career		10	151	1	15.1	

Career Highs: Receptions - 3 (vs. Duke, 9-24-22), Yards - 44 (Two Times, MR vs. Duke, 9-24-22), Long - 44 (at TCU, 11-20-21), Touchdowns - 1 (vs. Duke, 9-24-22)



DEAN MILLER

Defensive End | 6'5" | 200 | RS | RS-Sophomore Los Angeles, Calif. | Cathedral HS/College of the Canyons

2022: Arkansas: Finished with one tackle that was assisted in the AutoZone Liberty Bowl vs the Razorbacks.

College of the Canyons: Played in eight games as a freshman in 2021...Finished with 20 total tackles, including 12 solo stops...Proved to be a menace in the backfield with 5.5 tackles-forloss and 2.5 sacks on the season...Added two pass breakups on the season.

High School: Prepped at Cathedral High School in Los Angeles as a senior...Named First-team All-Foothill League...Named to All-Area Team...Named Team MVP as a senior...Played at Valencia High prior to Cathedral.

Personal: Parents are Ken and Sherin Miller...Has two siblings, Hunter and Amber.

Career Defensive Stats

Date	Opponent	UA-AT-TT	TFL	Sack	Int.	PD	FF/R
12-28-22	vs. Arkansas	0-1-1	0-0	0-0	0	0	0/0
2022		0-1-1	0-0	0-0	0	0	0/0
Caroor Hig	he: Tacklos - 1 (vs. Arkar	ncac 12_28_22)					



DILLON MONG

Tight End | 6'7" | 201 | HS | Freshman Shawnee Mission, Kan. | Shawnee Mission East HS

High School: Prepped under head coach Justin Hoover and Shawnee Mission East high school...Was named Sports in Kansas 2022 6A All-State Honorable Mention ... Compiled 19 receptions for 288 yards and 3 touchdowns in 20222 ... Also plays Basketball for Shawnee Mission East.

Personal: Son of Grant and Susan Mong ... Mother and father and both sisters graduated from the University of Kansas.



DAVION WESTMORELAND

Defensive End | 6'3" | 250 | RS | RS-SophomoreGriffin, Ga. | Griffin HS/Hutchinson CC

2022: at Baylor: Recorded first tackle (solo) as a Jayhawk.

Hutchinson Community College: Played two seasons at Hutchinson, playing in 19 total games...Totaled 89 tackles in his career with 17 tackles-for-loss and 7.5 sacks, to go with three fumble recoveries, one forced fumble and one interception ... As a sophomore in 2021, totaled 54 tackles in 11 games with 11.5 tackles-for-loss and 6.5 sacks ... Had 5.5 tackles-for-loss in eight games as a freshman in 2020 ... Second-team all-conference selection as a sophomore.

High School: Prepped at Griffin High School, where he advanced to the state playoffs in each of his four seasons with the program... Earned 5A All-Conference First Team honors as a senior.

Personal: Son of Wymella Miller...Has two brothers, Donovan and David.

Career Defensive Stats

Date	Opponent	UA-A-TT	TFL	Sack	Int.	PD	FF/R
10-15-22	at Baylor	1-0-1	0-0	0-0	0	0	0/0
11-19-22	Texas	0-1-1	0-0	0-0	0	0	0/0
2022		1-1-2	0-0	0-0	0	0	0/0

Career Highs: Tackles - 1 (Two Times, MR vs. Texas, 11-19-22)



JARED CASEY
Tight End | 6'0" | 255 | 2L | Junior
Plainville, Kan. | Plainville HS

Career Honors: 2021: Academic All-Big 12 Football First Team.

2022: Tennessee Tech: Recorded a solo tackle against the Golden Eagles in season opener ... at West Virginia: Grabbed two catches on two targets for 23 yards in win over Mountaineers ... at Houston: Contributed in win over the Cougars with an eight-yard TD catch ... Duke: Logged two catches for 24 yards in win over the Blue Devils ... Iowa State: Grabbed a catch for 30 yards in win over the Cyclones ... TCU: Did not record any stats ... at Oklahoma: Caught a pass for nine yards against the Sooners ... at Baylor: Recorded a catch for 20 yards ... Oklahoma State: Caught two passes for six yards and a TD against the Cowboys ... at Texas Tech: Grabbed one catch for a game-long 66 yards that resulted in a TD on fourth down ... Texas: Reeled in one catch for nine yards ... at Kansas State: Finished with four catches for 23 yards ... Arkansas: Caught both his targets for six yards and a TD.

2021: Played in nine out of 12 games for the Jayhawks as a tight end ... Had eight receptions for 101 yards and two touchdowns on the year ... Made first career start in the last game of the 2021 season against West Virginia ... at Texas: Caught the game-winning-2-point conversion at Texas in the KU overtime 57-56 win ... at TCU: Had four catches for 34 yards and one touchdown against the Horned Frogs with a long reception of 10 yards...West Virginia: Posted a career-high 67 yards on four catches and a touchdown...Had his long reception of 43 yards.

High School: Was an 11-time letterwinner at Plainville high school between football, basketball and track & field ... Played under head coach Grant Stephenson for the Cardinals football team ... Named first team All Conference all four years in football ... Had over 2,000 yards rushing during two seasons at running back, while adding nine interceptions, 425 tackles and 30 total touchdowns over his career ... First Team All-State for three years, while being a nominee for player of the year during two of those seasons ... In basketball, team was Sub-State Champions twice, while he scored over 1,500 career points ... Was named first team All-Conference for three years, first team All-State for three years and player of the year nominee for two years in basketball ... Named to the All-Conference team and All-State team in track & field for two years.

Personal: Son of Jerry and Karen Casey ... Has six siblings: Jessica, Justin, Amanda, Andrew, Brianna and Amy ... Plans to major in sports management.

Career Receiving Stats

Date	Opponent	No.	Yds.	TD	Avg.
11-20-21	at TCU	4	34	1	8.5
11-27-21	West Virginia	4	67	1	16.8
2021		8	101	2	12.6
9-10-22	at West Virginia	2	23	0	11.5
9-17-22	at Houston	1	8	1	8.0
9-24-22	Duke	2	24	0	12.0
10-1-22	Iowa State	1	30	0	30.0
10-15-22	at Oklahoma	1	9	0	9.0
10-22-22	at Baylor	1	20	0	20.0
11-5-22	Oklahoma State	2	6	1	3.0
11-12-22	at Texas Tech	1	66	1	66.0
11-19-22	Texas	1	9	0	9.0
11-26-22	at Kansas State	4	23	0	5.8
12-28-22	vs. Arkansas	2	6	1	3.0
2022		16	218	3	13.6
Career		24	319	5	13.3

Career Highs: Receptions - 4 (Three Times, MR at Kansas State, 11-26-22), Yards - 67 (vs. West Virginia, 11-27-21), Touchdowns - 1 (Four times, MR vs. Oklahoma State, 11-5-22).



JACOBY DAVIS

Cornerback | 5'10" | 165 | HS | Freshman

Houston, Texas | North Shore Senior HS

High School: Rated a three-star by Rivals and 247 Sports out of North Shore Senior High School under head coach Jon Kay ... Helped the Mustangs to back-to-back State Championship appearances, including a State Championship in 2021 ... Was named 21-6a First Team All-Defense in 2022 ... Recorded a pass breakup and interception in the 2022 6a State Championship Game.

Personal: Son of Jarvlyon Davis and Jacoby George ... Chose KU over Auburn, Florida, Georgia, Michigan and Texas A&M, among others.





MIKE NOVITSKY

Offensive Line | 6'5" | 300 | 1L | RS-Senior Victor, N.Y. | Victor HS

Career Honors: 2023: Preseason All-Big 12 First Team (Big 12, Athlon), Preseason All-Big 12 Second Team (Phil Steele) ... 2022: All-Big 12 Second Team (Coaches), Preseason Rimington Trophy Watch List, 2021: All-Big 12 Honorable Mention

2022: Tennessee Tech: Started at offensive line against the Golden Eagles in season opener ... at West Virginia: Started against the Mountaineers at offensive line ... at Houston: Made the start in win over the Cougars ... Has not allowed a sack through first three games of the season ... Duke: Started at center for the Jayhawks in win over the Blue Devils ... lowa State: Started at center for the Jayhawks in win over the Cyclones ... TCU: Started at center for the Jayhawks ... at Oklahoma: Started at offensive line against the Sooners ... at Baylor: Started at offensive line against the Bears ... Oklahoma State: Did not allow a sack against the Cowboys ... at Texas Tech: Started on the offensive line for the Jayhawks ... Texas: Started on the offensive line for the Jayhawks ... Did not allow a sack against the Longhorns ... at Kansas State: Started on the offensive line for the Jayhawks ... Texas: Started on the offensive line

2021: Started at center all 12 games for the Jayhawks ... Named to the preseason Rimington Trophy Watch List ... Did not allow a sack or commit a penalty in 799 total snaps for the Jayhawks ... According to PFF, graded out at 96% or better in pass blocking efficiency in all 12 games... Led an offensive line that allowed just 16 sacks in 12 games after allowing 43 sacks in nine games in 2020 without Novitsky...Has not allowed a sack in 2,302 career collegiate snaps.

2020 (at Buffalo): Started seven games at center... Named first-team All-MAC ... Named Academic All-MAC ... Helped block for an offense that ranked second in the nation in rushing yards per game (287.4) and allowed only one sack on the season ... Unit was a semifinalist for the Joe Moore Award, given to the top offensive line in FBS ... Helped guide the way for RB Jaret Patterson rushing for 1,072 yards and 19 touchdowns in just six games.

2019 (at Buffalo): Started all 13 games at center ... Named Academic All-MAC ... Part of a unit that was named honorable mention for the Joe Moore Award as one of the top 15 offensive line units in the nation ... Helped block for an offense that rushed for a school-record 3,256 yards and allowed a program-low eight sacks... Named to the FWAA Freshman All-American Team Mid-season Watch List.

2018 (at Buffalo): Played in three games, and utilized redshirt season.

High School: Prepped at Victor High School, where he was also recruited to play lacrosse... Played defensive end and tight end for the Blue Devils ... Named All-State Honorable Mention as a junior after having 53 tackles and three interceptions as well as averaged 16.2 yards per catch and scored two touchdowns ... Named a Monroe County All-Star ... As a senior, he was the Monroe County Division Player of the Year and the Daily Messenger Player of the Yea ... Also a two-time state champion in lacrosse.



50

EMORY DUGGAR

Long Snapper | 6'2" | 225 | SQ | RS-Sophomore Baton Rouge, La.| Catholic HS

2022: Did not see game action.

2021: Did not see game action.

2020: Did not see game action.

High School: Five-time letterwinner between football and lacrosse while at Catholic High School in Baton Rouge, Louisiana ... Played football under head coach Gabe Fertitta ... 2018-19 football district champs and state runner-up ... 2019 lacrosse district champions, while making the first Final Four in school history ... Named special teams payer of the year in 2019 ... Joined the football team his junior year of high school.

Personal: Son of Chuck and Meg Duggar ... Has two siblings, Marygrace and Allen ... Plans to major in sports management.



LOGAN BROWN

Offensive Line | 6'6" | 320 | TR | RS-Junior Grand Rapids, Mich. | East Kentwood HS/Wisconsin

71

2022 (at Wisconsin.): Appeared in six games, making three starts for the Badgers.


2021 (at Wisconsin): Played in all 13 games for the Badgers, earning his second letter.

2020 (at Wisconsin): Earned first letter, appearing in all 7 games ... made Badger debut vs. Illinois on Oct. 23.

2019 (at Wisconsin): Did not see playing time, redshirted.

High School: Five-star recruit by 247 Sports ... four-star recruit by ESPN and Rivals ... All-American Bowl selection ... helped East Kentwood capture OK Conference championship as a senior ... all-state as a junior and senior ... All-OK Conference selection as a junior and senior ... team captain as a senior ... also starred in track, helping East Kentwood to back-to-back state titles as a sophomore and junior ... won consecutive Division 1 state championships in the shot put as a sophomore and junior ... finished eighth in shot put as a junior and 10th as a senior at New Balance Nationals ... four-year all-academic selection ... coach was Tony Kimbrough.

Personal: Son of Kristyn Brown ... sister Jessica played volleyball at Western Michigan.





52

D.J. WITHERS

Defensive Line | 6'4" | 292 | RS | RS-Freshman Little Rock, Ark. | Joe T. Robinson HS

2022: Tennessee Tech: Assisted one tackle in season opener against the Golden Eagles ... Duke: Recorded a solo tackle in win over the Blue Devils ... Iowa State: Did not record any stats ... TCU: Hurried the QB once against the Horned Frogs ... at Texas Tech: Assisted on a tackle against the Red Raiders ... Texas: Made three solo tackles against the Longhorns, one being a TFL of a yard.

2021: Made his first career appearance at Oklahoma State ... Did not record any stats.

High School: A 247 Sports composite three-star recruit ... Coached by Todd Eskola ... Helped lead team to a 9-4 mark and a top 25 state ranking ... Posted 69 tackles and 13 sacks as a senior... Also caused four fumbles, defended two passes and notched an interception... Had 75 tackles with eight sacks as a junior ... Sports Illustrated All-American Candidate... Helped team win a state championship in 2019 as a junior ... Ranked as seventh-best high school player in Arkansas by MaxPreps.

Personal: Son of Chequetta and Deldrick Withers ... Has one brother, Branden ... Also drew interest from Vanderbilt, Central Florida, Tulane and others...Plans to major in advertising or business.

Career Defensive Stats

Date	Opponent	UA-At-TT	TFL	Sack	Int.	PD	FF/R	
9-2-22	Tennessee Tech	0-1-1	0-0	0-0	0	0	0/0	
9-24-22	Duke	1-0-1	0-0	0-0	0	0	0/0	
11-12-22	at Texas Tech	0-1-1	0-0	0-0	0	0	0/0	
11-19-22	Texas	3-0-3	1.0-1	0-0	0	0	0/0	
2022		4-2-6	1.0-1	0-0	0	0	0/0	
Career		4-2-6	1.0-1	0-0	0	0	0/0	
Career Highs: Tackles - 3 (vs. Texas, 11-19-22), Tackles-for-loss - 1 (vs. Texas, 11-19-22).								





CALEB TAYLOR

Defensive Line | 6'4" | 300 | 2L | Junior St. Louis, Mo. | Staley HS

2022: Tennessee Tech: Recorded a half-sack for a one-yard loss in season opener ... at West Virginia: Did not record any stats ... at Houston: Did not record any stats ... Duke: Did not record any stats ... lowa State: Recorded two tackles (one solo, one assisted) in win over the Cyclones ... TCU: Assisted on a tackle against the Horned Frogs ... at Oklahoma: Recorded four tackles (one solo, three assisted), one of the assisted tackles came for a loss ... at Texas Tech: Assisted on a tackle against the Red Raiders.

2021: Saw action in all 12 games for KU, while starting four contests ... Registered 14 total tackles (eight solo, six assisted) with a career high two tackles-for-loss against South Dakota for five yards...at Coastal Carolina: Totaled three tackles, including two solo stops...at Duke: Posted a career-high four tackles against the Blue Devils with two solo tackles and two assists...Also tallied a quarterback hurry...at Oklahoma State: Picked up an assisted tackle... at Texas: Collected one solo tackle.

2020: Saw playing time in each of KU's final three games of the season ... Recorded three tackles (one solo, two assisted) ... Forced a fumble, which was returned for 15 yards. at Oklahoma: Made his first appearance for the Jayhawks this season and recorded his first stats, collecting two assisted tackles against the Sooners ... TCU: Recorded his first stats as a Jayhawk when the freshman defensive lineman made a solo tackle in the second quarter ... at Texas Tech: Played on KU's defense for the third game in a row ... In the fourth quarter, he recovered and returned KU's third forced fumble of the day for 15 yards ... The fumble recovery was a career first for the freshman from Kansas City, Missouri.

High School: Rated a three star strongside defensive end by Rivals.com ... Also earned a three-star rating from ESPN and 247 Sports ... Helped Staley HS to the District Championship in 2019 under the direction of head coach Phil Lite ... Voted First Team All-Conference his junior year at Hazelwood Central HS in St. Louis, Missouri ... Had a breakout game in the playoffs against Raytown during his senior year, scoring two touchdowns, including an interception, while recording two sacks and seven tackles.

Personal: Son of Chandra and Brian Taylor ... Has five siblings: Nick, BJ, Chris, Eric and Tay ... Plans to major in architecture ... Chose Kansas over offers from Illinois, Iowa State, Ohio, SMU and Wyoming, among others.

Career Defensive Stats

Date	Opponent	UA-At-TT	TFL	Sack	Int.	PD	FF/R
11-7-20	Oklahoma	0-2-2	0-0	0-0	0	0	0/0
11-28-20	TCU	1-0-1	0-0	0-0	0	0	0/0
12-5-20	at Texas Tech	0-0-0	0-0	0-0	0	0	1/0
2020		1-2-3	0-0	0-0	0	0	1/0
9-3-2021	South Dakota	2-0-2	2-5	0-0	0	0	1/0
9-10-21	at Coastal Carolina	2-1-3	0-0	0-0	0	0	0/0
9-18-21	Baylor	1-1-2	0-0	0-0	0	0	0/0
9-25-21	at Duke	2-2-4	0-0	0-0	0	0	0/0
10-30-21	at Oklahoma State	0-1-1	0-0	0-0	0	0	0/0
11-13-21	at Texas	1-0-1	0-0	0-0	0	0	0/0
11-20-21	at TCU	0-1-1	0-0	0-0	0	0	0/0
2021		8-6-14	2-5	0-0	0	0	0/0
9-2-22	Tennessee Tech	0-1-1	0-0	0-0	0	0	0/0
10-1-22	Iowa State	1-1-2	0-0	0-0	0	0	0/0
10-8-22	TCU	0-1-1	0-0	0-0	0	0	0/0
10-15-22	at Oklahoma	1-3-4	0.5-0	0-0	0	0	0/0
11-12-22	at Texas Tech	0-1-1	0-0	0-0	0	0	0/0
2022		2-7-9	0.5-0	0.5-0	0	0	0/0
Career		11-15-26	2.5-5	0.5-0	0	0	1/0
	- 11 121 14						

Career Highs: Tackles - 4 (Two Times, MR at Oklahoma, 10-15-22), Tackles for Loss - 2 (vs. South Dakota, 9-3-12) Fumble recoveries - 1 at (Texas Tech, 12-5-20), Sacks - 0.5 (vs. Tennessee Tech, 9-2-22).



MICHAEL FORD JR.

Offensive Line | 6'3" | 305 | 2L | Junior Homewood, III. | Homewood-Flossmoor HS

2022: at West Virginia: Started for the Jayhawks on the offensive line ... Has not allowed a sack through two games ... at Houston: Made the start on the offensive line in win over the Cougars ... Has not allowed a sack through first three games of the season ... Duke: Saw game time on the offensive line in win over the Blue Devils ... Iowa State: Started on the offensive line for the Jayhawks in win over the Cyclones ... TCU: Started on the offensive line for the Jayhawks ... at Oklahoma: Started at offensive line against the Sooners ... at Baylor: Started at offensive line against the Bears ... Oklahoma State: Did not allow a sack against the Cowboys ... at Texas Tech: Started on the offensive line for the Jayhawks ... Texas: Started on the offensive line for the Jayhawks ... Did not allow a sack against the Longhorns ... at Kansas State: Started on the offensive line for the Jayhawks.

2021: Started at right guard on the offensive line in 11 of 12 games for the Jayhawks ... Made his first KU start at guard at Costal Carolina, and started every remaining game after that ... Also saw time at right tackle in season opener against South Dakota...Was part of an offensive line that allowed just 16 sacks in 12 games ... Helped lead the way for running back Devin Neal, who averaged 4.5 yards per carry on 158 totes, while scoring eight rushing touchdowns.

2020 (at Buffalo): Utilized his redshirt season his first year with the Bulls.

High School: Offensive lineman who prepped at Homewood-Flossmoor High School in Illinois ... A 2019 Chicago Tribune Southtown Football All-Area Second Team selection ... 2019 SWSC All-Conference selection ... Dual-sport standout at Homewood-Flossmoor, also shining in wrestling ... Went 24-8 at heavyweight and was named SWSC All-Conference in 2018.



2022: Duke: Saw action in win over the Blue Devils on the offensive line ... lowa State: Did not record any stats in win over the Cyclones.

2021: Saw action in three games for the Jayhawks on the offensive line and special teams ... Did not record any stats.

2020: Played in the team's last five games of the season, starting three of those contests (vs. ISU, vs. TCU and at Texas Tech) ... at Kansas State: Saw his first playing time as a Jayhawk at K-State in the Dillons Sunflower Showdown ... lowa State: Made his first-career start against lowa State, at right guard ... at Oklahoma: Played in his third-straight game on the offensive line ... TCU: One of six true freshmen who started on offense for the Jayhawks against the Horned Frogs ... He manned the RG position ... at Texas Tech: Rounded out the season with another start at RG, his third of the season, and played in five of the Jayhawks' nine games overall.

High School: Three star recruit out of DeSoto HS, as labeled by Rivals.com, 247 Sports and ESPN ... Coached by Claude Mathis at DeSoto, where he helped the Eagles to a 9-3 record in 2019 ... Ranked the No. 25 recruit in the state of Texas according to MaxPreps ... The Dallas Morning News listed him among the top-100 players in the Lone Star State, coming in at No. 72 ... Played at Mesquite Horn prior to his senior season at DeSoto ... Competed in shot put and discus for Mesquite Horn's track & field team as a sophomore in 2018.

Personal: Son of Crystal Reed and Lyonel Adams ... Plans to major in engineering ... Drew interest from North Texas, New Mexico State, Southern Miss, Illinois State and more.



MARCUS CALVIN

Defensive Line | 6'2" | 308 | HS | Freshman St. Petersburg, Fla. | Gibbs HS

High School: A 247 Sports and Rivals three-star recruit...Posted 76 tackles his senior season with 63 solo stops and 13 assists...Posted seven sacks and six quarterback hurries as a senior ... Also posted three forced fumbles and two fumble recoveries...Played for head coach Louis Murphy...Named to the Pinellas County Athletic County Football South Division Team ... Named the Defensive Line MVP of the 28th Annual Pinellas County All-Star Game ... Posted 44 tackles and four sacks as a junior for Gibbs ... Also lettered in basketball, averaging double figure points for the varsity team as a sophomore and junior.

Personal: Son of Ashley and Darian Platt...Has one sibling, Jordan.



HANK KELLY

Offensive Line | 6'4" | 305 | SQ | Sophomore Fayetteville, Ark. | Fayetteville HS

2022: Did not see game action.

2021: Did not see game action.

High School: Played for Coach Casey Dick at Fayetteville HS ... Earned three varsity football letters ... State champion in track in field in the shotput ... Member of the 2020 Arkansas Senior Super Team.

Personal: Son of Mandy and Owen Kelly.



KAEL FARKES

Offensive Line | 6'3" | 290 | RS | RS-Freshman Lenexa, Kan. | Shawnee Mission Northwest HS

2022: Did not see game action.

High School: Prepped at Shawnee Mission Northwest...Helped team advance to the state playoffs in each of his four years...Two-time second-team All-Sunflower League selection... Two-time second-team all-state selection on the offensive line...Also competed in track and field

Personal: Parents are Chris and Leanne Farkes...Has one sibling, Mackenzie...Leanne played softball at Culver-Stockton College.



JAYDON BRITTINGHAM

Defensive End | 6'3" | 235 | HS | Freshman Lawrence, Kan. | Lawrence HS

High School: Played under head coach Clint Bowen at Lawrence high school ... Cousin of Kansas' Calvin Clements ... Also played basketball for the Lions.



NOLAN GORCZYCA

Offensive Line | 6'6" | 310 | 1L | RS-Sophomore Omaha, Neb. | Roncalli Catholic HS/Buffalo

2022: Appeared in one game, the Jayhawks season-opening win against Tennessee Tech.

2021 (at Buffalo): Preserved Redshirt status, playing in four games for the Bulls...Saw action on the offensive line against Wagner, Nebraska, Coastal Carolina and Old Dominion.

High School: Prepped at Roncalli Catholic High School...Three-year starter and a team captain... Two-time All-State Class B selection...Two-time All-River Cities Conference selection...Two-time All-District Selection.



60

59

LUKE HOSFORD

Long Snapper | 6'2" | 225 | 2L | RS-Junior Cuyahoga Falls, Ohio | Woodridge HS

Career Honors: 2023: Preseason All-Big 12 Third Team (Phil Steele)

2022: Tennessee Tech: Made the start at long-snapper in season opener ... at Houston: Made an appearance at long-snapper in win over Houston ... Duke: Saw game time in win over the Blue Devils ... Iowa State: Did not record any stats ... TCU: Made the start at long-snapper against the Horned Frogs.

2021: Primary snapper on special teams for the Jayhawks, handling punt, field goal and extra point duties ... Appeared in all 12 games, making two solo tackles on the year.

2020: Saw playing time in three games in the second half of the season ... Did not record any stats in his second year as a Jayhawk. at Kansas State: Saw his first playing time of the season in the Dillons Sunflower Showdown ... at Texas Tech: Made his second appearance of the year in Lubbock, without recording any stats on the afternoon.

2019: Made two appearances near the end of the season for the Jayhawks. at Oklahoma State: The rookie long snapper made his first appearance as a Jayhawk in Stillwater against the nationally ranked Cowboys ... at lowa State: Played for the second time this season against the Cyclones in Ames.

High School: Played at Woodridge High School in Cuyahoga Falls, Ohio ... Looking to translate his strong impact on special teams to the college level.



JAKE EISENHAUER

Offensive Line | 6'1" | 305 | SQ | RS-Sophomore Salina, Kan. | Salina Central HS

2022: Did not see game action.

2021: Did not see game action.

High School: Played for Coach Mark Sandbo at Salina Central...Kansas Honor Scholar winner... Winner of the Buddy McConnell (MVP) Award at Salina Central...5A All-State Honorable Mention...AVCTL Division 2 First-Team Offensive Line.

Personal: Son of Mona and Terry Eisenhauer.



DOMINICK PUNI

Offensive Line | 6'5" | 320 | 1L | RS-Senior St. Charles, Mo. | Francis Howell Central HS/Central Missouri

Career Honors: Preseason All-Big 12 Second Team (Phil Steele), Preseason All-Big 12 Third Team (Athlon) ... 2022: All-Big 12 Honorable Mention (OL, ONoY) (Coaches)

2022: Tennessee Tech: Started the season opener on the offensive line ... at West Virginia: Made the start on offensive line ... at Houston: Made the start against Houston ... Has not allowed a sack through the first three games of the season ... Duke: Made the start against the Blue Devils on the offensive line ... lowa State: Started on the offensive line in win over the Cyclones ... TCU: Made the start against the Horned Frogs on the offensive line ... at Oklahoma: Started at offensive line against the Sooners ... at Baylor: Started at offensive line against the Bears ... Oklahoma State: Did not allow a sack against the Cowboys ... at Texas Tech: Started on the offensive line for the Jayhawks ... Texas: Started on the offensive line for the Jayhawks ... Did not allow a sack against the Longhorns ... at Kansas State: Started on the offensive line for the Jayhawks.

University of Central Missouri: Played four seasons at UCM...Earned honorable mention all-conference honors in 2019...Started all 13 games at left tackle in 2019 for the Mules...Played in seven games as a true freshman in 2018...Started the final three games of the 2018 season at right tackle.

High School: Prepped at Francis Howell Central High School in St. Louis metro area...Did not allow a sack during his high school career...Also competed in volleyball for four seasons and track and field as a senior.

Personal: Parents are Jessica and Teu Puni...Has two older brothers, Derrick and Devin, who both played football at Central Missouri...Derrick signed as an undrafted free agent with the Dallas Cowboys in 2018...Has one sister, Brianna, who played basketball at Illinois State and Eastern Michigan.



KOBE BAYNES

70

Offensive Line | 6'4" | 320 | 1L | RS-Sophomore

Jacksonville, Fla. | Sandalwood HS/Louisville

2022: Appeared in three games for the Jayhawks.

2021 (at Louisville): Did not see any game action.

2020 (at Louisville): Did not see any game action.

High School: Mid-year enrollee... played for Adam Geis at Sandalwood High School ... 62nd-ranked offensive guard and 124th-ranked player in the state of Florida ... rated as the No. 78 offensive guard by 247Sports, which also lists him as the No. 132 overall target in the Sunshine State .. rated by ESPN as the 26th-best player at his position and 80th-best player in the state ... played both offensive guard and defensive tackle ... earned first team all-conference honors ... received offers from Arkansas, Boston College, Duke, Florida State, Illinois, Mississippi, South Carolina, USF, Utah, and Virginia Tech.



JAMES LIVINGSTON

Offensive Line | 6'7" | 305 | RS | RS-Freshman Dexter, Mich. | Dexter HS

2022: Did not see any game action.

High School: A 247 Sports 3-star recruit...Ranked as a 2-star recruit by Rivals.com ... Prepped at Dexter High School for Coach Phil Jacobs...First-team all-state selection by the Detroit News as a senior ... Named first-team all-state Division 2 by the Detroit Free-Press as a senior ... First-team All-State, Associated Press as a senior ... Two-time first-team Ann Arbor Dream Team selection...First-team all-region and honorable mention All-Southeastern Conference White honors as a junior.

Personal: Son of Drew and Kathy Livingston



7

GRADY SEYFERT Defensive Line | 6'1" | 263 | HS | Freshman Beloit, Kan. | Beloit HS

High School: Prepped under head coach Brad Gober at Beloit high school ... Named to the Kansas Football Coaches Association Top 11 Team ... All-Vype Defensive Player of the Year in Central Kansas ... Named Sports in Kansas 2A Defensive Player of the Year in over the last two seasons ... Finished the 2022 season with 52 tackles, 21 tackles-for-loss, 1.0 sacks and 2 fumble recoveries ... Also participates in track and field at Beloit high school.



DANNY ROBINSON

Offensive Line | 6'5" | 305 | SQ | RS-Sophomore Overland Park, Kan. | Blue Valley Northwest HS

2022: Did not see game action.

2021: Did not see game action.

2020: Did not see game action.

High School: Played at Blue Valley Northwest HS under head coach Clint Rider Credited with 13 pancake blocks, two fumble recoveries and three blocked field goals in 2019 ... Named All-Eastern Kansas League Honorable Mention as a senior ... Earned Blue Valley Northwest's August Athlete of the Month in 2019 ... Voted a football team captain as a junior and senior ... Selected for BVNW Victory and Honor Award in 2019 ... Also earned three letters in wrestling ... Voted a wrestling team captain as a senior ... Named to the All-Academic team for wrestling as a junior.

Personal: Son of Amy and Rick Robinson ... His father, Rick, played basketball at Washington University ... Has one brother, Joey, and one sister, Katie Ann ... Member of the National Honor Society ... Plans to major in finance.



DRE DOIRON

Offensive Line | 6'4" | 305 | 1L | RS-Sophomore London, Ontario | Catholic Central HS/Buffalo

2022: Appeared in three games for the Jayhawks

2021 (at Buffalo): Academic All-MAC selection ... Started at right tackle for the Bulls in 10 games, while appearing in all 12 games ...Helped pave the way for a unit that averaged 195 rushing yards per game.

2020 (at Buffalo): Redshirted his first season with the Bulls.

High School: Prepped at Catholic Central in Ontario, Canada ... Named a 2019 Pro Football Hall of Fame World Bowl All-American ... Earned the 2018 Jim Allen Award, given to the best offensive lineman in the conference ... Two-time all-conference selection.



DE'KEDRICK STERNS

Offensive Line | 6'4" | 315 | SQ | RS-Sophomore
Austin, Texas | Del Valle HS

2022: Did not see game action.

2021: Did not see game action.

High School: A 247 Sports and Rivals three-star recruit ... Coached by Charles Burton ... 2019 District 25-6A First-Team All-District ... Selected to play in the Hawaii Tiki Bowl ... Part of an offensive line that blocked for a 1,000-yard rusher and a 2,500-yard passer in 2019 ... Also competed in track and field.

Personal: Son of Latoyia Sterns ... Has three sisters, Anniyah Walton, Terryasha Chase and Genevieve Ramirez ... Also drew interest from Duke, Tulane, Colorado State and others ... Plans to major in business management.



CALVIN CLEMENTS

Offensive Line | 6'7" | 310 | HS | Freshman Lawrence, Kan. | Free State HS

High School: Played at Lawrence Free State High School, where he was rated the No. 8 player in the state of Kansas by Rivals and 247Sports ... Was named to the Lawrence Journal-World's All-Area team ... Played his first two seasons of high school football at eight-man Veritas Christian before transferring to Free State in 2021 ... Quickly became an anchor to the Free State offensive line, leading them to an 8-3 record in 2021.



SPENCER LOVELL

Offensive Line | 6'6" | 330 | TR | RS-Junior
Fort Collins, Colo. | Rocky Mountain HS/Arizona State/Cal

2022 (at Cal): Played in and started each of the first three games at right guard before suffering a season-ending injury in game three at Notre Dame ... Recorded one tackle on the season.

2021 (at Arizona State): Appeared in 11 games as a reserve lineman for ASU.

2020 (at Arizona State): Appeared in all four games in a COVID shortened season, playing on special teams and rotating in n the offensive line.

2019 (at Arizona State): Saw action in 12 of 13 games, serving as a reserve offensive lineman and on special teams.

2018 (at Arizona State): Was able to earn some postseason experience without it counting against his eligibility, making his first career appearance in the Las Vegas Bowl.

High School: Listed as a three-star prospect by and the No. 78 offensive guard in America by 24/7 Sports ... Recognized as a CHSAA/MaxPreps All-State Honorable Mention after an outstanding senior season ... Helped pave the way for a rushing attack that averaged 156.2 yards per game ... Multi-sport athlete that also played basketball which helped improve footwork and agility.

Personal: Son of Scooter and Kris Lovell ... Studied liberal studies at Arizona State and earned his Bachelor's degree from ASU in December 2021 ... Pursued a graduate certificate in Entrepreneurship at Cal.





BRYCE CABELDUE

Offensive Line | 6'6" | 300 | 3L | Junior Clovis, N.M. | Clovis HS

2022: Tennessee Tech: Started against the Golden Eagles on the offensive line ... at Houston: Started for the Jayhawks in win over the Cougars ... Did not allowed a sack through three games ... Duke: Made an appearance on the offensive line in win over the Blue Devils ... Iowa State: Started on the offensive line in win over the Cyclones ... TCU: Started on the offensive line against the Horned Frogs ... at Oklahoma: Started at offensive line against the Sooners ... at Baylor: Started at offensive line against the Bears ... Oklahoma State: Did not allow a sack against the Cowboys ... at Texas Tech: Started on the offensive line for the Jayhawks ... Texas: Started on the offensive line for the Jayhawks ... Did not allow a sack against the Longhorns ... at Kansas State: Started on the offensive line for the Jayhawks.

2021: Started at right tackle in all 12 contests for the Jayhawks... Started 14 straight games on the offensive line, dating back to 2020... Was part of an offensive line that allowed just 16 sacks in 12 games, after allowing 43 sacks in nine games in 2020...Helped freshman running back Devin Neal rush for 707 yards and eight touchdowns on 158 carries...Blocked for quarterback Jalon Daniels, who completed 55 of 92 passes for six touchdowns in the final three games of the season.

2020: Played in four of the Jayhawks' last five games of the season ... Earned starts in the final two games, vs. TCU and at Texas Tech. at Kansas State: Saw his first playing time as a Jayhawk in the Dillons Sunflower Showdown ... at Oklahoma: Made his second appearance in the Crimson and the Blue in Norman; did not record any stats on the afternoon ... TCU: One of six true freshmen to start on offense for KU against the Horned Frogs ... His first-career start came at the RT position ... at Texas Tech: Earned his second-consecutive start of the season at RT in Lubbock, which was his fourth appearance for the Jayhawks this fall ... Did not register any statistics on the day.

High School: Coached by head coach Cal Fullerton at Clovis HS ... Helped lead the Wildcats to the district championship in 2019 ... Earned All-State First Team honors on offense as a senior ... Also named All-State Second Team on defense ... Picked up All-District First Team honors in 2019 ... Named the Golden Helmet Award winner as a senior ... Picked up Most Improved Player honors for Clovis HS in 2018 ... Also lettered in basketball and baseball ... Helped lead the Wildcats to the 2019 district tournament basketball title as a junior, on his way to honorable mention all-district honors ... Earned all-district honors in baseball as a junior.

Personal: Son of Brendi and Tyler Cabeldue ... Has one sister, Kaci, and two brothers, Cole and Roddy ... Plans to major in business.



MACK MOELLER

Tight End | 6'3" | 220 | SQ | Sophomore Mission, Kan. | Bishop Miege HS

2022: Did not see game action

2021: Did not see game action.

High School: Appeared on varsity all four years of his high school career...Finished his senior season with 66 catches for 1,164 yards and 14 total touchdowns...Selected for 2021 Kansas Shrine Bowl.

Personal: Son of Debbie Moeller.



QUINTON CONLEY

Wide Receiver | 6'6" | 220 | RS | RS-Freshman Kansas City, Mo. | Pembroke HS

2022: Did not appear in any games as he redshirted his first season at Kansas.

High School: Attended Pembroke Hill HS where he earned high academic honors and was a 4 year letter-winner in three sports ... Was selected as an All-State wide receiver, All-State safety and was also selected to the All-District Team as a punter ... Three-sport athlete, achieving All-State honors in track & field (4×100 and 4×200). He also earned All-District honors in basketball and was selected to play in the coveted Di'Renna All Star Game ... Quinton and his two brothers (Devin and Darin Conley) were three of the four legs of the 4×100 and they set a new school record at Pembroke Hill ... Also holds the Pembroke Hill career touchdown record...A member of the first ever Jr. NBA World Championship team.

Personal: Son of Lance and Dana Conley.



82

ISRAEL MOSES

Wide Receiver | 6'2" | 187 | HS | Freshman Minneapolis, Minn. | De La Salle HS

High School: Prepped at De La Salle high school in Minneapolis, Minnesota, where he was a three-year starter and team captain for the football team ... Also plays basketball and track & field ... Ran a 11.75 in the 100 meters and 23.25 in the 200 meters for the track & field team.

Personal: Son of Isreal Moses IV and Kyra Moses.



84

KEVIN TERRY

Wide Receiver | 6'1" | 195 | 1L | RS-Senior Little Elm, Texas | Little Elm HS/Texas Tech

2022: Tennessee Tech: Targeted twice in season opener for two catches and 21 yards ... at West Virginia: Grabbed a catch on one attempt for 12 yards ... at Houston: Did not record any stats ... Duke: Did not record any stats ... lowa State: Did not record any stats ... at Baylor: Caught a pass for nine yards ... Texas: Caught a pass for 12 yards ... at Kansas State: Finished with both targets getting caught for 9 total yards vs the Wildcats ... Arkansas: Had one catch for 30 yards in the Liberty Bowl vs the Razorbacks.

2021: Did not see game action.

2020 (at Texas Tech): Played in three games for the Red Raiders at wide receiver and special teams ... Saw action against Houston Baptist, Texas and Oklahoma.

2019 (at Texas Tech): Appeared in four games for Texas Tech, playing mostly on special teams

2018 (at Texas Tech): Utilized his redshirt season ... Appeared in one game against Lamar.

High School: Prepped at Little Elm High School in Little Elm, Texas ... Hauled in 21 touchdown catches and 64 total receptions for 1,419 yards over his final two high school seasons...Posted 823 yards on 32 catches as a senior.

Personal: Son of Nick and Shanna Terry ... Has two older brothers.

Career	Receiving	Stats

Date	Opponent	No.	Yds.	TD	Avg.
9-2-22	Tennessee Tech	2	21	0	10.5
9-10-22	at West Virginia	1	12	0	12.0
10-22-22	at Baylor	1	9	0	9.0
11-19-22	Texas	1	12	0	12.0
11-26-22	at Kansas State	2	9	0	4.5
2022		7	63	0	9.0
Career		7	63	0	9.0

Career Highs: Receptions - 2 (Two Times, MR at Kansas State, 11-26-22), Yards - 21 (vs. Tennessee Tech, 9-2-22).

Career Rushing Stats

Date	Opponent	No.	Yds.	TD	Avg.
11-12-22	at Texas Tech	1	-4	0	-4.0
2022		1	-4	0	-4.0
Career		1	-4	0	-4.0

Career Highs: Rushes - 1 (at Texas Tech, 11-12-22).



85

JARRED SAMPLE

Wide Receiver | 5'10" | 175 | HS | Freshman Cypress, Texas | Cypress Ranch HS

High School: A 247 Sports and Rivals 3-star recruit ... Hauled in 31 catches for 685 yards and six touchdowns as a senior ... Finished career with 60 catches for 1,282 yards and 10 touchdowns ... Also had 128 rushing yards and two touchdowns during his high school career ... Team posted a 7-4 record and 5-2 district mark in 2022 ... Played for Coach Sean McAuliffe ... Topped the 100-yard mark twice during his senior season.

Personal: Son of Nikki and Derek Sample.



SURAHZ BUNCOM

Wide Receiver | 6'4" | 175 | HS | Freshman Chula Vista, Calif. | Mater Dei Catholic HS

High School: Rated as a three-star recruit by Rivals and 247 Sports ... Played wideout at Mater Dei Catholic under head coach John Joyner ... Caught 30 passes for 467 yards and 9 touchdowns as a senior, helping the Crusaders to a 13-0 record and a State Championship ... Also played baseball and track and field at Mater Dei.

Personal: Brother, Frank Buncom IV, played safety at Stanford ... grandfather, Frank Jr., played seven years in the AFL at linebacker ... Received offers from Oregon, Oregon State, BYU and Colorado, among others.



WILL HUGGINS

Tight End | 6'7" | 245 | 2L | RS-Sophomore Lenexa, Kan. | Shawnee Mission South HS

2022: Appeared in one game for the Jayhawks ... Did not record any stats

2021: Played in three games for the Jayhawks ... Did not record any stats

2020: Played in the Jayhawks' final three games of the year ... Hauled in one reception at Oklahoma, good for a gain of 20 yards, and made it into the end zone for his first catch and score of the season, at Oklahoma: Made his Jayhawk debut in Norman ... Scored his firstcareer touchdown on a 20-yard pass from Miles Kendrick as time expired in the game...TCU: Played in his second-straight game against the Horned Frogs without registering any stats ... at Texas Tech: Saw playing time in his third game of the season...Did not record any stats.

High School: Labeled as a three star recruit by Rivals, ESPN and 247 Sports ... Played for Brett Oberzan at Shawnee Mission South HS, where he played tight end and safety and also served as the team's kicker and punter ... Named Class 6A All-State by SportsinKansas ... Took home All-State Second Team honors from MaxPreps ... Earned Class 6A All-State Honorable Mention honors by the Topeka Capital-Journal ... Named All-Sunflower League First Team at both tight end and kicker ... Hauled in 26 receptions for 436 yards and three touchdowns as a junior at Shawnee Mission South HS ... Helped lead the Raiders to their best record in more than 30 years in 2018 ... Also lettered in track & field at Shawnee Mission South HS.

Personal: Son of Barb and Matt Huggins...Has three siblings: Jack, Morgan and Tommy ... Plans to major in exercise science...Chose Kansas over Oklahoma State, among others.

Career Receiving Stats

Date	Opponent	No.	Yds.	TD	Avg.
11-7-20	at Oklahoma	1	20	1	20.0
Career		1	20	1	20.0

Career Highs: Receptions - 1 (at Oklahoma, 11-7-20), Yards - 20 (at Oklahoma, 11-7-20), Touchdowns - 1 (at Oklahoma, 11-7-20).



2022: Appeared in 11 games ... Did not record any stats.

Prior to Kansas: A 247 Sports 3-star recruit ... Rated as a 2-star recruit by Rivals.com ... Played at Snow College after a standout high school career at Highland HS ... Caught nine passes for 159 yards and four touchdowns in seven games for Snow College during the Spring 2021 season ... Helped lead team to an NJCAA national runner-up finish ... A 2017 graduate of Highland High School in Salt Lake City ... Played mostly defense at Highland and totaled 29 tackles and three sacks as a senior.

Personal: Son of Ofa Noa and Sita Noa.





MASON FAIRCHILD

Tight End | 6'5" | 261 | 3L | Senior Andale, Kan. | Andale HS

Career Honors: 2023: Preseason All-Big 12 Third Team (Athlon, Phil Steele) ... 2022: All-Big 12 Second Team (Coaches)... 2021: Academic All-Big 12 Football First Team. 2020: Academic All-Big 12 Football First Team.

2022: Tennessee Tech: Caught two passes for six yards and a TD against the Golden Eagles ... at West Virginia: Grabbed a TD pass for 10 yards against the Mountaineers ... at Houston: Recorded a catch for four yards in win over the Cougars ... Duke: Saw playing time, did not record any stats ... Iowa State: Started at TE for the Jayhawks in win over the Cyclones ... TCU: Caught three passes on three targets for 80 yards and a TD ... Recorded 39 YAC ... at Oklahoma: Led the Jayhawks in receptions with six ... Logged 106 yards and two TDs for his fourth score of the season ... at Baylor: Caught two passes for 19 yards ... Assisted on a tackle against the Bears ... Oklahoma State: Did not record any stats ... at Texas Tech: Led the Jayhawks in receptions with five on six targets ... Reeled in 49 yards through the air ... Texas: Caught five passes on five targets ... Logged 48 yards against the Longhorns to put him over 500 receiving yards on the season ... at Kansas State: Had four catches for 41 yards vs the Wildcats ... Arkansas: Hauled in six passes for 80 yards and a TD.

2021: Played in 11 of the Jayhawks' twelve games, while starting in nine ... Hauled in 13 catches for 128 yards and one touchdown ... His longest catch was for 20 yards ... Tallied three solo tackles on the year ... South Dakota: Had four receptions for 58 yards, including a one-handed grab on the sideline that was selected for SportsCenter's Top 10 Plays ... Baylor: Collected three catches for 13 yards ... Texas Tech: Caught a single pass for seven yards ... at Oklahoma State: Had one catch for a six-yard gain ... Kansas State: Made two catches for 13 yards ... at Texas: Posted two catches for 31 yards and his first career touchdown in the 57-56 overtime win against the Longhorns.

2020: Academic All-Big 12 Football First Team ... A starter for KU's offense in six of the nine games in which he played ... Caught five passes for a total of 57 yards, good for an average of 11.4 yards per reception ... His long catch of the year was 27 yards while his average receptions per game was 6.3 for the season. Coastal Carolina: Played in the Jayhawks' season-opener, but did not record any statistics ... at Baylor: Made his first start of the season at tight end against the Baylor Bears, did not record any stats ... Oklahoma State: Played against the Cowboys but did not record any stats ... at West Virginia: Kansas' starting tight end in Morgantown, his second starting assignment of the season ... Did not record any stats ... at Kansas State: One of three Jayhawk captains for the annual Dillons Sunflower Showdown ... Made his first catch of the season in the second quarter for 27 yards, the longest reception of his career ... His previous long of 23 yards came in 2019 ... Set a career high in catches with two and yards with 38 ... His previous best of one reception was made twice in 2019, most recently at TCU ... Iowa State: Started at fullback for the Jayhawks against ISU ... His three receptions on the day set a new career high and totaled 19 yards of offense ... at Oklahoma: One of three team captains against the Sooners ... Earned his fifth start of the season in Norman, this time at wide receiver ... Has played in all seven games this season ... TCU: One of KU's four captains for the game ... Started his sixth game of the season (TE) and has seen playing time for the Jayhawks in all eight of their contests ... at Texas Tech: The starter at tight end for KU in Lubbock, his seventh start of the season, while having seen playing time in all nine games ... Did not record any statistics on the day.

2019: Saw action in all 12 of KU's games this year, earning two starts ... Caught two passes for a total of 32 yards with a long reception of 23 yards. Indiana State: Saw playing time but did not record any stats ... Coastal Carolina: Made his first Jayhawk start at tight end vs. the Chanticleers ... at Boston College: Caught one pass for nine yards from guarterback Carter Stanley, the first reception of his collegiate career ... West Virginia: Saw playing time against the Mountaineers, but did not record any statistics in the game ... at TCU: His one reception against the Horned Frogs tied his career best ... The 23-yard catch was the longest of his young career at KU ... Oklahoma: Earned his second start of the season at tight end against the Sooners ... Did not record any stats on the day ... at Texas: Saw playing time in Austin, but did not record any stats ... Did not have any statistics vs. Texas Tech, Kansas State, at Oklahoma State, at Iowa State or vs. Baylor while on the field for the Jayhawks.

High School: Rated a two-star prospect by Rivals.com ... Helped lead Andale HS to an 11-1 record his senior season playing defensive end and tight end ... Played under head coach Dylan Schmidt at Andale HS ... Selected to play in the 2019 Kansas Shrine Bowl ... Named a Top 100 Senior by SportsinKansas.com ... Tabbed All-State Top 11 by the Topeka Capitol-Journal ... Named Class 3A All-State by the Wichita Eagle and Topeka Capital-Journal.

Personal: Son of Tina and Tim Fairchild ... Plans to major in engineering.

Career Re	eceiving Stats					
Date	Opponent	No.	Yds.	TD	Avg.	
9-13-19	at Boston College	1	9	0	9.0	
9-28-19	at TCU	1	23	0	23.0	
2019		2	32	0	16.0	
10-24-20	at Kansas State	2	38	0	19.0	
10-31-20	Iowa State	3	19	0	6.3	
2020		5	57	0	8.1	
9-3-21	South Dakota	4	58	0	14.5	
9-18-21	Baylor	3	13	0	4.3	
10-16-21	Texas Tech	1	7	0	7.0	
10-30-21	at Oklahoma State	1	6	0	6.0	
11-6-21	Kansas State	2	13	0	6.5	
11-13-21	at Texas	2	31	1	15.5	
2021		13	128	1	9.8	
9-2-22	Tennessee Tech	2	6	1	3.0	
9-10-22	at West Virginia	1	10	1	10.0	
9-17-22	at Houston	1	4	0	4.0	
10-8-22	TCU	7	80	1	26.7	
10-15-22	at Oklahoma	6	106	2	17.7	
10-22-22	at Baylor	2	19	0	9.5	
11-12-22	at Texas Tech	5	49	0	9.8	
11-19-22	Texas	5	48	0	9.6	
11-26-22	at Kansas State	4	41	0	10.3	
12-28-22	vs. Arkansas	6	80	1	13.3	
2022		35	443	6	12.7	
Career	the Described C (2) MD	55	660	7	12.0	

Career Highs: Receptions - 6 (2x, MR vs. Arkansas, 12-28-22), Yards - 106 (at Oklahoma, 10-15-22), Touchdowns - 2 (at Oklahoma, 10-15-22).



90

JEREME ROBINSON Defensive End | 6'3" | 260 | 3L | Junior Montgomery, Ala. | Carver HS

2022: Tennessee Tech: Recorded two tackles for a total loss of three yards in season opener... at West Virginia: Logged two tackles (solo) against the Mountaineers ... at Houston: Recorded three tackles (two solo, one assisted) in win over the Cougars ... Forced and recovered a fumble against Houston ... Tallied a sack (solo) for a loss of two yards ... Duke: Recorded two tackles (solo) in win over the Blue Devils ... lowa State: Recorded three assisted tackles, one of them a sack for five yards and a TFL in win over the Cyclones ... TCU: Assisted on two tackles against the Horned Frogs ... at Oklahoma: Logged four tackles (two solo, two assisted) ... at Baylor: Forced and recovered a fumble for a 49 yard return ... Made two solo tackles, one of them for a loss of 15 yards ... Oklahoma State: Hurried the QB once on four solo tackles ... Recorded two solo tackles-for-loss of five yards ... at Texas Tech: Assisted on a tackle against the Red Raiders ... at Kansas St: Finished with two tackles vs the Wildcats, both being solo ... Arkansas: Had six total tackles (five solo, one assisted) ... Also had two sacks for a loss of seven total yards vs the Razorbacks in the AutoZone Liberty Bowl.

2021: Saw action in nine of 12 games for the Jayhawks while starting in one ... Had 14 tackles (eight solo, six assisted) including 3 1/2 tackles-for-loss ... at Coastal Carolina: Posted two tackles against the Chanticleers...at Duke: Posted two assisted stops with a ½ tackle-for-loss... Oklahoma: Picked up his first solo tackle-for-loss of the season against the Sooners...at TCU: Collected a season-high three tackles – all solo – and one sack against the Horned Frogs... West Virginia: Finished the season with three tackles –two solo and one assist—and a tackle-for-loss against the Mountaineers.

2020: Played in six of the Jayhawks' nine games this season ... Totaled three tackles (one solo and two assisted) as well as 1.0 TFL (for a loss of a yard) in his playing time in his first collegiate football season. at Baylor: Made his Kansas debut against the Bears, but did not record any stats ... Oklahoma State: Assisted on one tackle against the Cowboys for his first stats as a Jayhawk ... lowa State: Donned the Crimson and Blue for the third game this season, but did not register any statistics against the Cyclones ... at Oklahoma: Assisted on a tackle against the Sooners, registering his second tackle of the season ... TCU: Got his first-career tackle-for-loss in the fourth quarter against the Horned Frogs ... It was also his first-career solo tackle as a Jayhawk ... at Texas Tech: Made his sixth appearance for KU in the team's nine-game season.

High School: Rated a three-star prospect by 247Sports.com ... Helped lead Carver High School to an 8-3 mark in 2018 ... Played for head coach James Thompson at Carver ... Also lettered in basketball, helping lead the Wolverines to the Alabama Class 6A state title in 2018.

Personal: Son of Adrienne Fowler ... Currently undecided on a major ... Chose Kansas over offers from UAB, Bowling Green and UL Monroe.

Career Defensive Stats

Date	Opponent	UA-At-TT	TFL	Sack	Int.	PD	FF/R
10-3-20	Oklahoma State	0-1-1	0-0	0-0	0	0	0/0
11-28-20	TCU	1-0-1	1-1	0-0	0	0	0/0
2020		1-1-2	1-1	0-0	0	0	0/0
9-10-21	at Coastal Carolina	0-2-2	0-0	0-0	0	0	0/0
9-25-21	at Duke	0-2-2	0.5-1	0-0	0	0	0/0
10-2-21	at Iowa State	1-0-1	0-0	0-0	0	0	0/0
10-16-21	Texas Tech	0-1-1	0-0	0-0	0	0	0/0
10-23-21	Oklahoma	1-1-2	1.0-1	0-0	0	0	0/0
10-30-21	at Oklahoma State	1-0-1	0-0	0-0	0	0	0/0
11-20-21	at TCU	3-0-3	1.0-2	1.0-2	0	0	1/0
2021		6-6-12	2.5-4	0-0	0	0	0/0
9-2-22	Tennessee Tech	1-1-2	1.5-2	0.5-2	0	0	0/0
9-10-22	at West Virginia	2-0-2	0-0	0-0	0	0	0/0
9-17-22	at Houston	2-1-3	1.0-2	1.0-2	0	0	1/1
9-24-22	Duke	2-0-2	0-0	0-0	0	0	0/0
10-1-22	Iowa State	0-3-3	1.0-5	0.5-5	0	0	0/0
10-8-22	TCU	0-2-2	0-0	0-0	0	0	0/0
10-15-22	at Oklahoma	2-2-4	0-0	0-0	0	0	0/0
10-22-22	at Baylor	2-0-2	1.0-15	1.0-15	0	0	1/1
11-5-22	Oklahoma State	4-0-4	2.0-5	0-0	0	0	0/0
11-12-22	at Texas Tech	0-1-1	0-0	0-0	0	0	0/0
11-19-22	Texas	0-1-1	0-0	0-0	0	0	0/0
11-26-22	at Kansas State	2-0-2	0-0	0-0	0	0	0/0
12-28-22	vs. Arkansas	5-1-6	2.0-7	0-0	0	0	0/0
2022		22-12-34	8.5-36	3.0-24	0	0	2/2
Career		31-20-51	13.0-44	3.0-24	0	0	2/2

Career Highs: Tackles - 6 (vs. Arkansas, 12-28-22), Tackles for Loss - 2.0 (2x, MR vs. Arkansas, 12-28-22), Sacks - 1.0 (at Baylor, 10-22-22), Blocked FG's - 1 (vs. Tennessee Tech, 9-2-22), Forced fumbles - 1 (Two Times, MR at Baylor, 10-22-22), Fumble recoveries - 1 (Two Times, MR at Baylor, 10-22-22)



SETH KELLER

Kicker | 5'8" | 165 | TR | RS-Senior Colleyville, Texas | Covenant Christian HS/Texas State

Career Honors: 2023: Preseason All-Big 12 Fourth Team (Phil Steele)

2022 (at Texas State): Burlsworth Trophy nominee (most outstanding player who began his FBS career as a walk-on) ... Two-time Sun Belt Special Teams Player of the Week (Oct. 10, 2022 and Nov. 19, 2022) ... Lou Groza Award Preseason Watch List ... Preseason All-Sun Belt First Team (coaches/media) ... Phil Steele Preseason All-Sun Belt First Team ... PFF Preseason All-Sun Belt First Team ... Athlon Sports All-Sun Belt Second Team ... Dave Campbell's Preseason All-Texas College Second Team.

2021 (at Texas State): All-Sun Belt Honorable Mention ... PFF All-Sun Belt Second Team ... Played in all 12 games ... 15-of-18 in field goals (83.3%) ... Long of 48 yards ... 32-of-32 on PATs ... Led the team in points scored (77) ... Most points by a Bobcat since 2014 (Robert Lowe) ... Set the school record for field goals made in a season ... 4th in the Sun Belt in field goals made (15) ... 3rd-best success rate among Sun Belt field goal kickers with at least 15 attempts (83.3%) ... 3rd in the Sun Belt with 1.3 field goals made per game ... Season-long 48-yard make was tied for 6th longest in the Sun Belt

2020 (at Texas State): Phil Steele All-Sun Belt Fourth Team ... Scored 62 points after making eight field goals and 32 extra-point attempts ... Connected on five 40-yard field goals ... Rushed for one touchdown ... Sun Belt Special Teams Player of the Week after scoring 10 points against Louisiana ... Rushed 12 yards for a touchdown and kicked four extra points against the Ragin' Cajuns ... Scored a season-high 11 points against Arkansas State when he connected on a season-long 48-yard field goal, a 41-yard field goal, and five extra points ... Kicked two field goals, including one from 41 yards, against South Alabama ... Scored eight points with five extra points and a 40-yard field goal in his first game at ULM.

79

2019 (at Cisco College): Made 8-of-11 field goal attempts ... Kicked a season-long 46-yard field goal against Revolution Prep Academy ... Had a 43-yard field goal against Navarro College ... Made 50-of-52 PAT attempts ... Averaged 36.0 on two punts.

High School: Named TAPPS Second-Team Division III All-State Second Team kicker...chosen All-District 2-Division III First-Team kicker and punter as a senior...connected on 7 of 11 field goal attempts and 41 of 42 extra-point tries as a senior...played on the baseball team...chosen First-Team All-Region selection three times...named Second-Team All-State as a sophomore.



92

TOMMY DUNN JR.

Defensive Line | 6'3" | 310 | 1L | RS-Sophomore Garland, Texas | Naaman Forest HS

2022: Tennessee Tech: Recorded two solo tackles in season opener (one for a loss) ... Duke: Did not record any stats ... Iowa State: Recorded a tackle (solo) in win over the Cyclones ... at Oklahoma: Assisted on a tackle against the Sooners ... Oklahoma State: Hurried the QB once ... Made three tackles (two solo, one assisted) and assisted on a sack for a loss of two yards ... at Texas Tech: Made a solo tackle ... Texas: Recorded a solo tackle against the Longhorns.

High School: A Rivals.com and 247 Sports composite three-star recruit...Coached by Jesse Perales...Led team to a 6-1 district record...Totaled 39 tackles, eight tackles-for-loss and five sacks as a senior...Also caught two passes for 58 yards and a touchdown on offense...Had 45 tackles, six tackles-for-loss and four sacks as a junior...Selected as Texas 10-6A newcomer of the year as a sophomore in 2018.

Personal: Son of Walvet and Tommy Dunn...Has four siblings, Isaac, Izbella, Londyn and Abbygale...Also drew interest from Air Force and Rice.

Career Defensive Stats

Date	Opponent	UA-At-TT	TFL	Sack	Int.	PD	FF/R
9-2-22	Tennessee Tech	2-0-2	1.0-1	0-0	0	0	0/0
10-1-22	Iowa State	1-0-1	0-0	0-0	0	0	0/0
10-15-22	at Oklahoma	0-1-1	0-0	0-0	0	0	0/0
11-5-22	Oklahoma State	2-1-3	0.5-2	0.5-2	0	0	0/0
11-12-22	at Texas Tech	1-0-1	0-0	0-0	0	0	0/0
11-19-22	Texas	1-0-1	0-0	0-0	0	0	0/0
2022		7-2-9	1.5-3	0.5-2	0	0	0/0
Career		7-2-9	1.5-3	0.5-2	0	0	0/0

Career Highs: Tackles - 3 (vs. Oklahoma State, 11-5-22), Tackles-for-loss - 1.0 (vs. Tennessee Tech, 9-3-22), Sacks - 0.5 (vs. Oklahoma State, 11-5-22).



93

CHARLIE WEINRICH

Kicker | 5'11" | 205 | TR | RS-Freshman Leawood, Kan. | Blue Valley HS/Nebraska

2022 (at Nebraska): Did not see any game action, redshirted.

High School: The Blue Valley High School product connected on 40-of-41 PATs as a senior and made seven field goals, with a long of 57 yards ... Weinrich recorded touchbacks on 44 of 64 kickoffs and handled the punting chores for Blue Valley, helping his team to an 8-2 record and a trip to the second round of the state playoffs ... As a junior, Weinrich connected on 7-of-11 field goals, including a 51-yarder and made all 29 of his PAT attempts in helping Blue Valley to a 6-2 record ... Weinrich was a second-team selection to the prestigious All-Simone team in 2020, honoring the top players in the Kansas City Metro area ... Weinrich attended the Kohl's National Scholarship Camp in 2020 and 2021 and was among the leaders in kicking competitions at the camp.

Personal: Son of Joe and Julie Weinrich.



94

BLAKE HEROLD

Defensive Line | 6'3" | 255 | HS | Freshman Shenandoah, Iowa | Shenandoah HS

High School: A 247 Sports and Rivals 3-star recruit...Two-way standout, who played on the defensive line and receiver ... Played for Coach Ty Ratliff at Shenandoah ... Set the school single season record for receptions (60) and receiving yards (712) during his junior season ... Also caught three touchdown passes ... Posted 73 tackles, 14.5 tackles-for-loss, three sacks and one interception, which he returned for a touchdown, during the 2021 season ... Also lettered in basketball.

Personal: Son of Marsha and Mark Herold ... Has one sibling, Austin ... Was the school's homecoming king as a senior.



DAMON GREAVES

Punter | 6'1" | 170 | HS | Freshman Busselton, Australia

Previous: Played in the Australian Football League for the Hawthorn Football Club ... Trained with Prokick Academy.



COLE PETRUS

Defensive Line | 6'4" | 235 | 1L | RS-Sophomore St. Louis, Mo. | Vianney HS

2022: Tennessee Tech: Recorded a solo tackle in season opener against the Golden Eagles ... Duke: Saw playing time, did not record any stats ... lowa State: Saw playing time, did not record any stats.

High School: Versatile player, who played offensive tackle, tight end, running back, punter, linebacker and defensive end for his Vianney...Played for coach Chad Masters...Posted 38 tackles with six sacks as a senior...Earned All-Conference and All-District honors.

Personal: Son of Trish and Bob Petrus...Dad played football at Missouri.

Career Defensive Stats

0-0	0	0	0/0
0-0	0	0	0/0
0-0	0	0	0/0
)	0-0	0-0 0	0-0 0 0

Career Highs: Tackles - 1 (vs. Tennessee Tech, 9-3-22).



KENEAN CALDWELL

Defensive Line | 6'3" | 325 | 1L | RS-Sophomore Oak Grove, La. | Oak Grove HS

2022: Practiced but did not appear in any games, redshirted.

2021: Played in 10 games during the season, starting at defensive tackle in six of those games ... Got his first career start against Texas Tech ... Recorded 13 tackles on the season ... South Dakota: Recorded 3 tackles in the season-opener against the Coyotes ... at Coastal Carolina: Tallied one tackle at Coastal Carolina ... at Duke: Recorded two tackles on the road at Duke ... Texas Tech: Recorded one tackle in his first career start ... at Oklahoma State: Recorded one tackle against the Cowboys ... Kansas State: Recorded one tackle against the Wildcats ... at TCU: Tallied two tackles at TCU ... West Virginia: Finished his sophomore season with one tackle against the Mountaineers.

2020: Played in six of KU's nine games as a true freshman on the defensive line. Coastal Carolina: Made his collegiate debut against the Chanticleers in the Jayhawks' season opener but did not record any stats ... at Baylor: Saw playing time against the Bears in Waco but did not record any stats ... Oklahoma State: Played against the Cowboys but did not record any stats ... at West Virginia: Did not record any statistics while on the field for the Jayhawks in Morgantown ... at Kansas State: Took to the field for the fifth-straight game of the season without collecting any stats on the afternoon ... at Oklahoma: Played against the Sooners in Norman but did not record any stats.

High School: Rated a three star recruit by Rivals and 247 Sports ... 247 Sports had him ranked as the No. 37 recruit in the state of Louisiana ... Was selected to play in the 2019 Louisiana Gridiron football All Star Game ... Helped Oak Grove to win the 2019 1A Louisiana state championship ... Was an honorable mention All-State and first team All-District selection as a sophomore in 2017.

Personal: Son of Kewanda Caldwell and Kendell Brown ... Plans to major in sports management ... Chose Kansas over offers from Oregon, TCU, Colorado, Texas A&M, Mississippi State and more.

Career Defensive Stats

Date	Opponent	UA-At-TT	TFL	Sack	Int.	PD	FF/R
9-3-21	South Dakota	3-0-3	1-0	0-0	0	0	0/0
9-10-21	at Coastal Carolina	0-1-1	0-0	0-0	0	0	0/0
9-25-21	at Duke	0-2-2	0-0	0-0	0	0	0/0
10-16-21	Texas Tech	1-0-1	0-0	0-0	0	0	0/0
10-30-21	at Oklahoma State	1-0-1	0-0	0-0	0	0	0/0
11-13-21	at Texas	1-1-2	0-0	0-0	0	0	0/0
11-20-21	at TCU	0-2-2	0-0	0-0	0	0	0/0
2021		6-6-12	1-0	0-0	0	0	0/0
Career		6-6-12	1-0	0-0	0	0	0/0

Career Highs: Tackles - 3 (vs. South Dakota, 9-3-21), Tackles for Loss - 1 (vs. South Dakota, 9-3-21).



9

LANCE BASSETT

Defensive Line | 6'2" | 265 | HS | Freshman Lawrence, Kan. | Lawrence HS

High School: Played high school ball at Lawrence high school under head coach Clint Bowen ... Led the team with 2.0 sacks in 2022 ... Played in 10 games with 47 total tackles as a senior ... Also played basketball and track and field for the Lions ... Played at the same high school as current Jayhawks Devin Neal and Cole Mondi.



RONALD MCGEE

Defensive Line | 6'3" | 285 | RS | RS-Senior Sumter, S.C. | Sumter HS/Buffalo

2022: Appeared in one game ... recorded no statistics.

2021: Appeared in 11 games ... totaled 11 tackles, including seven solo and four assist ... Added one-half sack

2020 (at Buffalo): Appeared in four games and started once... had seven tackles and a sack on the season... had three tackles and a sack against Northern Illinois (11/4)... had two tackles against Marshall (12/25).

2020 (at Buffalo): Played in 13 games as a reserve defensive tackle... had 11 tackles and a sack on the season... had a season-best three tackles against both Miami (OH) (9/28) and Ohio (10/5)... had two tackles and a sack against Central Michigan (10/26).

Junior College/High School: Defensive tackle who transferred to Buffalo after playing one season at Highland Community College in Kansas... Named All-Conference Honorable Mention after totaling 32 tackles, four tackles for loss, 1.5 sacks and two forced fumbles in 2018... Graduated from Sumter High School in South Carolina... Had 61 tackles, 5.5 tackles for loss, 2.5 sacks and a forced fumble his senior season.


Career Defensive Stats

Date	Opponent	UA-At-TT	TFL	Sack	Int.	PD	FF/R
9-3-21	South Dakota	3-0-3	0-0	0-0	0	0	0/0
9-10-21	at Coastal Carolina	0-1-1	0-0	0-0	0	0	0/0
9-18-21	Baylor	1-0-1	0-0	0-0	0	0	0/0
9-25-21	at Duke	1-1-2	0-0	0-0	0	0	0/0
10-30-21	at Oklahoma State	0-2-2	0.5-1	0.5-1	0	0	0/0
11-20-21	at TCU	2-0-2	0-0	0-0	0	0	0/0
2021		7-4-11	0.5-1	0.5-1	0	0	0/0
Career		7-4-11	0-0	0-0	0	0	0/0

Career Highs: Tackles - 3 (vs. South Dakota, 9-3-21), Tackles for Loss - 0.5 (at Oklahoma State, 10-30-21), Sacks - 0.5 (at Oklahoma State, 10-30-21)







THE LEIPOLD FILE

Position:	Head Coach
Alma Mater:	Wisconsin-Whitewater, 1987
Wife:	Kelly
Children:	Lindsey and Landon

COACHING HISTORY

2021-pres	ent Kansas (Head Coach)
2015-21	Buffalo (Head Coach)
2007-14	Wisconsin Whitewater (Head Coach)
2004-06	Nebraska-Omaha
(Ass	istant Head Coach/Offensive Coordinator)
2001-03	Nebraska
	(Administrative Assitant/Recruiting)
1991-93	Wisconsin (Graduate Assistant)
1990	Wisconsin-Whitewater (Assistant Coach)
1989	Doane (Assistant Coach)
1988	Wisconsin-Whitewater (Wide Receivers)
1987	Wisconsin-Whitewater (Quarterbacks)

LANGE LEIPUL Lance Leipold, a six-time National Champion, a five-

time conference coach of the year and the fastest coach in NCAA history to reach 100 career wins, was named the 41st head coach in Kansas Football history on April 30, 2021.

Leipold's track record as a program builder showed itself early in his time in Lawrence, leading the Jayhawks to its first-ever program win in Austin, Texas in 2021, followed by Kansas' first-ever win over West Virginia in Morgantown in 2022. In just his second year at the helm, Leipold engineered Kansas to its first 5-0 start of the season since 2009, guiding Kansas to its first national rankings in 675 weeks. Soon after, Kansas Football hosted ESPN's College GameDay for the first time in program history on October 8, 2022.

Leipold helped Kansas to secure its first bowl eligibility with a win over No. 18 Oklahoma State on November 5, 2022, giving Kansas its first bowl berth since 2008. Kansas' ranked win was the first since 2010, snapping a 44-game losing streak to AP ranked opponents, while it was Kansas's first ranked win against a conference opponent at home since 2005.

Leipold arrived at Kansas after a successful six-year stay at Buffalo, where in his final three seasons, he posted three straight winning seasons for the first time in 20 years. He won 24 games over the final three seasons, which included a seven-game shortened-season schedule in 2020 because of the COVID-19 pandemic, marking the most successful three-year run in Buffalo history.

HEAD COACH

A proven winner with a strong track record for player development, Leipold served as the head coach at Wisconsin-Whitewater for eight seasons from 2007 to 2014, capturing six NCAA Division III national championships and tallying an astounding record of 109-6.

After taking over a rebuilding Buffalo program that went 7-17 in his first two seasons, Leipold put together a record of 30-16 over his final four seasons, including three bowl appearances and two bowl victories with the Bulls.

Leipold had a 2020 season at Buffalo that brought unprecedented success to the program. The Bulls went a perfect 5-0 in the regular season and won the MAC East Division title for the second-straight year. Leipold's squad also beat Marshall in the Camellia

Bowl for the program's second ever bowl win and second in as many years.

Buffalo also appeared in the Associated Press Top 25 at No. 24 on December 6, 2020, marking the first-time in school history the Bulls appeared in the national rankings. The team finished the season ranked 25th in both the AP poll and the Amway Coaches Poll. Leipold was named the MAC Coach of the Year for the second time in his career after the record-breaking season.

Showcasing his pristine reputation for player development and a keen eye for recruiting, Buffalo tied a school-record with 12 All-MAC selections in 2020, all of whom were recruited by Leipold. Running back Jaret Patterson led the way, rushing for 1,072 yards in just six games, including a 409-yard performance against Kent State, which is the second-best performance in FBS history.

Patterson was named the winner of the Vern Smith Leadership Award, given to the MVP of the MAC and was also named the MAC Offensive Player of the Year under Leipold's tutelage.

Buffalo also had 12 all-conference players in 2019, a season that culminated in the school's first-ever bowl victory – a 31-9 win over Charlotte in the Makers Wanted Bahamas Bowl. The 2019 team featured one of the best defenses in the school's history. Buffalo ranked seventh nationally in total defense, allowing 291.9 yards per game. The Bulls were also fourth nationally against the run, allowing 94.2 yards per game.

In 2018, Buffalo won 10 games in a season for the first time ever in program history. Leipold's team went 7-1 in MAC play and won the East Division title. The Bulls also won 42-13 at Rutgers, marking the school's first-ever win over a Power 5 opponent. He was named the MAC Coach of the Year and was also a semifinalist for the George Munger College Coach of the Year Award.

In that 2018 season, the Buffalo offense had a recordbreaking season. Buffalo scored 484 points, 64 touchdowns and totaled 5,803 yards of total offense, establishing new school records in each category. Quarterback Tyree Jackson was named the MAC Offensive Player of the Year, while Patterson earned MAC Freshman of the Year honors.

In Leipold's third season in 2017, the Bulls gained bowl eligibility for just the third time as an FBS program. The Bulls offense averaged 432 yards per game and led the conference in passing yards per game at 291. Showing an ability for explosive plays, Buffalo produced 20 plays of 45 or more yards on the season.

Leipold became the head coach at Buffalo in December of 2014 after a triumphant career as the head coach at Wisconsin-Whitewater, which saw him earn six National Coach of the Year awards. In his first season there in 2007, the Warhawks went 14-1 and won the Division III national championship. In 2008, the team made it back to the title game and fell to Mount Union.

Wisconsin-Whitewater then went 45-0 over the next three seasons, winning three straight national championships. After a 7-3 campaign in 2012, Whitewater went 30-0 combined in 2013 and 2014

winning two more national titles with Leipold at the helm.

During his time there, Warhawk players totaled 56 All-America honors, with running back Justin Beaver winning the Gagliardi Trophy as the top player in Division III. Brent Allen won the Division III Rimington Award as the top center. Running back Levell Coppage earned D3Football.com Offensive Player of the Year honors, while Cole Klotz won those honors on the defensive side.

Leipold, a native of Jefferson, Wisconsin, began his coaching career at Whitewater in 1987 as a quarterbacks coach. He moved to the University of Wisconsin in 1991, where he served as a graduate assistant for Barry Alvarez for three seasons and helped the Badgers win a Big Ten title and a Rose Bowl appearance in 1993.

He then served as an assistant coach at Division II Nebraska-Omaha from 1994-2000, helping the Mavericks become three-time conference champions. He was promoted to offensive coordinator in 2000, before moving on to Nebraska where he worked for Frank Solich for four seasons. He then returned to Nebraska-Omaha for three years as the associate head coach and offensive coordinator, before moving on to Wisconsin-Whitewater in 2007.

Leipold is a 1987 graduate of Wisconsin-Whitewater, where he was a standout quarterback.

Leipold and his wife Kelly, have a daughter, Lindsey, and a son, Landon.

YEAR-BY-YEAR AS HEAD COACH

YEAR	TEAM	RECORD	BOWL	NOTES
2022	Kansas	6-7	Autozone Liberty Bowl	First Bowl game since 2008, First AP rank since 2009
2021	Kansas	2-10		First Bowl game since 2008, First AP rank since 2009 First Big 12 Road win since 2008
2020	Buffalo	6-1	Camellia	Ranked No. 25
				1st Postseason Ranking in School History
2019	Buffalo	8-5	Bahamas	1st Bowl Win in School History
2018	Buffalo	10-4	Dollar General	1st 10-win Season in School History
2017	Buffalo	6-6		
2016	Buffalo	2-10		
2015	Buffalo	5-7		
2014	Wisconsin-Whitewater	15-0		Division III National Champs
2013	Wisconsin-Whitewater	15-0		Division III National Champs
2012	Wisconsin-Whitewater	7-3		
2011	Wisconsin-Whitewater	15-0		Division III National Champs
2010	Wisconsin-Whitewater	15-0		Division III National Champs
2009	Wisconsin-Whitewater	15-0		Division III National Champs
2008	Wisconsin-Whitewater	13-2		
2007	Wisconsin-Whitewater	14-1		Division III National Champs

Wisconsin-Whitewater (8 years): 109-6 Buffalo Record (6 years): 37-33 Kansas Record (2 years): 8-17

Career Record (15 years): 154-56

YEAR-BY-YEAR AS ASSISTANT COACH

YEAR	TEAM	RECORD	BOWL	NOTES
2006	Nebraska-Omaha	8-3		Division II Playoffs; Conference Champs
2005	Nebraska-Omaha	8-3		Division II Playoffs; Conference Champs
2004	Nebraska-Omaha	8-3		Conference Champs
2003	Nebraska	10-3	Alamo	Ranked No. 19
2002	Nebraska	7-7	Independence	
2001	Nebraska	11-2	Rose	Ranked No. 8
2000	Nebraska-Omaha	11-2		Division II Playoffs; Conference Champs
1999	Nebraska-Omaha	7-4		
1998	Nebraska-Omaha	9-3		Division II Playoffs; Conference Champs
1997	Nebraska-Omaha	8-3		
1996	Nebraska-Omaha	10-2		Division II Playoffs; Conference Champs
1995	Nebraska-Omaha	3-8		
1994	Nebraska-Omaha	1-10		
1993	Wisconsin	10-1-1	Rose	Ranked No. 6
1992	Wisconsin	5-6		
1991	Wisconsin	5-6		
1990	Wisconsin-Whitewater	10-1		Division III Playoffs; Conference Champs
1989	Doane	5-4-1		
1988	Wisconsin-Whitewater	9-3		Division III Playoffs; Conference Champs
1987	Wisconsin-Whitewater	7-3-1		

Head	Coach at	Kansas	
2022	(6-7, 3-6)	Big 12:	T-7th

2022 (0 7,	5 0) Dig 12. 1 / til	
DATE	OPPONENT	RESULT
9-2-22	Tennessee Tech	W, 56-10
9-10-22	at West Virginia*	W, 55-42 (OT)
9-17-22	at Houston	W, 48-30
9-24-22	Duke	W, 35-27
10-1-22	Iowa State*	\\\/ 1\/_11
10-8-22	TCU*	L, 31-38
10-15-22	at Oklahoma*	L, 42-52
10-22-22	at Baylor*	L, 23-35
11-5-22	Oklahoma State*	W, 37-16
11-12-22	at Texas Tech*	L, 28-43
11-19-22	Texas*	L, 14-55
11-26-22	at Kansas State*	L, 27-47
12-28-22	Arkansas	L, 53-55 (30T)
AutoZone Lib	erty Rowl (Memphis, Tenn.)	

2021 (2-10, 1-8) Big 12: 10th

2021 (2-10,	1-0) DIG 12. IUIII	
DATE	OPPONENT	RESULT
9-3-21	South Dakota	W, 17-14
9-10-21	at Coastal Carolina	L, 22-49
9-18-21	Baylor*	L, 7-45
9-25-21	at Duke	1 77_52
10-2-21	at Iowa State*	L, 7-59
10-16-21	Texas Tech (HC)*	L, 14-41
10-23-21	Oklahoma*	L, 23-35
10-30-21	at Oklahoma State*	L, 3-55
11-6-21	Kansas State*	L, 10-35
11-13-21	at Texas*	W, 57-56 (OT)
11-20-21	at TCU*	L, 28-31
11-27-21	West Virginia*	L, 28-34

Head Coach at Buffalo 2020 (6-1, 5-1) MAC East: 1st

DATE	OPPONENT	RESULT
11-4-20	at Northern Illinois*	W, 49-30
11-10-20	Miami (OH)*	W, 42-10
11-17-20	at Bowling Green*	W, 42-17
11-28-20	Kent State*	W, 70-41
12-12-20	Akron*	W, 56-7
12-18-20	Ball State	L, 28-38
	MAC Championship (L	Detroit, Mich.)
12-25-20	Marshall	W, 17-10
	Camelia Bowl (Mont	gomery, Ala.)

2019	(8-5, 5-3)	MAC	East:	T-2nc
DATE	0.0	MAG	ENT	

DATE	OPPONENT	RESULT
8-29-19	Robert Morris	W, 38-10
9-7-19	at #15 Penn State	L, 13-45
9-14-19	at Liberty	L, 17-35
9-21-19	Temple	W, 38-22
9-28-19	at Miami (OH)*	L, 20-34
10-5-19	Ohio*	L, 20-21
10-19-19	at Akron*	W, 21-0
10-26-19	Central Michigan*	W, 43-20
11-2-19	at Eastern Michigan*	W, 43-13
11-14-19	at Kent State*	L, 27-30
11-20-19	Toledo*	W, 49-30
11-29-19	Bowling Green*	W, 49-7
12-20-19	Charlotte	W, 31-9
Makers Wante	d Bahamas Bowl (Nassau, Bahamas))

2018 (10-4, 7-1) MAC East: 1st

DATE	OPPONENT	RESULT
9-1-18	Delaware State	W, 48-10
9-8-18	at Temple	W, 36-29
9-15-18	Eastern Michigan*	W, 35-28
9-22-18	at Rutgers	W, 42-13
9-29-18	Army	L, 13-42
10-6-18	at Central Michigan*	W, 34-24
10-13-18	Akron*	W, 24-6
10-20-18	at Toledo*	W, 31-17
10-30-18	Miami (OH)*	W, 51-42
11-6-18	Kent State*	W, 48-14
11-14-18	at Ohio*	L, 17-52
11-23-18	at Bowling Green*	W, 44-14
11-30-18	Northern Illinois*	L, 29-30 MAC
	Championsh	ip (Detroit, Mich.)
12-22-18	Troy	L, 32-42
	Dollar General B	owl (Mobile, Ala.)

2017 (6-6, 4-4) MAC East: 3rd

OPPONENT	RESULT
at Minnesota	L, 7-17
at Army	L, 17-21
Colgate	W, 33-10
Florida Atlantic	W, 34-31
at Kent State*	W, 27-13
	at Minnesota at Army Colgate Florida Atlantic

10-7-17	Western Michigan	L, 68-71
10-14-17	Northern Illinois*	L, 13-14
10-21-17	Miami (OH)*	L, 14-24
10-28-17	at Akron*	L, 20-21
11-7-17	Bowling Green*	W, 38-28
11-16-17	at Ball State*	W, 40-24
11-24-17	Ohio*	W, 31-24

2016 (2-10, 1-7) MAC East: 6th

DATE	OPPONENT	RESULT
9-2-16	Albany	L, 16-22
9-17-16	at Nevada	L, 14-38
9-24-16	Army	W, 23-20
10-1-16	at Boston College	L, 3-35
10-8-16	Kent State*	L, 20-44
10-15-16	Ball State*	L, 21-31
10-22-16	at Northern Illinois*	L, 7-44
10-27-16	Akron*	W, 41-20
11-3-16	at Ohio*	L, 10-34
11-12-16	Miami (OH)*	L, 24-35
11-19-16	at Western Michigan*	L, 0-38
11-25-16	at Bowling Green*	L, 19-27

2015 (5-7, 13-5) MAC East: 4th

2015 (5-7, 15-5) MAC Edst. 4til		
DATE	OPPONENT	RESULT
9-5-15	Albany	W, 51-14
9-12-15	at Penn State	L, 14-27
9-19-15	at Florida Atlantic	W, 33-15
9-26-15	Nevada	L, 21-24
10-3-15	Bowling Green*	1 22 20
10-17-15	at Central Michigan*	L, 14-51
10-24-15	Ohio*	W, 41-17
10-29-15	at Miami (OH)*	W, 29-24
11-5-15	at Kent State*	W, 18-17
11-11-15	Northern Illinois*	L, 30-41
11-21-15	at Akron*	L, 21-42
11-27-15	Massachusetts*	L, 26-31

85



THE BORLAND FILE

Position:	Defensive Coordinator
Alma Mater:	Morningside College, 1985
Wife:	Gayle
Children:	Evan and Jaren

COACHING HISTORY

2021	
2021-prese	ent Kansas (Defensive Coordinator)
2015-21	Buffalo (Defensive Coordinator)
1994-2014	Wisconsin Whitewater (Assistant Coach)
1991-94	Baker University (Assistant Coach)
1989-91	Minnesota-Morris (Defensive Coordinator)
1988-89	Florida (Graduate Assistant)
1986-88	Arizona Western (Assistant Coach)
1985-86	Wisconsin (Graduate Assistant)

BRIAN BORLAND

DEFENSIVE COORDINATOR

Brian Borland is in his third season as defensive coordinator at Kansas after joining the staff alongside KU head coach Lance Leipold in May 2021.

In two seasons at Kansas, Borland has coached seven All-Big 12 selections, one NFL Draft pick (Kyron Johnson, 2021) and two others who signed to play in the NFL as undrafted free agents (Lonnie Phelps & Caleb Sampson, 2022)

Borland guided KU's defense in 2022 as the Jayhawks qualified for a bowl game for the first time since 2008 and reached the Associated Press Top 25 for the first time since 2009. Kansas started the season 5-0 and hosted ESPN's College Gameday for the first time in program history.

Complementing a record-breaking offense, Buffalo's defense also had a strong season in 2020. The Bulls led the Mid-American Conference in total defense (360.4) and ranked second in the league in scoring defense (21.9). Buffalo led the MAC in sacks for the second straight year with 20 in a shortened season, which the Bulls went 6-1. Three members of the Buffalo defense were named All-MAC in 2020.

In 2019, Borland oversaw a defense that was arguably one of the best in school history. The Bulls led the MAC and ranked seventh in the nation in total defense, allowing 291 yards per game. Buffalo was

especially stout against the run, allowing only 94.2 yards per game – good for fourth best in the national rankings and tops in the conference. Seven members of the Buffalo defense were named All-MAC in 2019.

Buffalo ranked third in the MAC in total defense in 2018, allowing 355.4 yards per game – less than two yards per game behind first place. The Bulls ranked second in the conference with 14 interceptions in 2018. It was the most by a Buffalo team since 2013. Eight different players recorded interceptions on the year.

Borland led a unit that ranked fifth in the MAC in scoring defense (24.8) in 2017 and had three defensive players were named All-MAC.

In 2016, Borland guided a defense that led the MAC and ranked 13th in the nation in pass defense, allowing 181.5 yards per game.

The Bulls were a very opportunistic defense in 2015, as they scored a school-record seven defensive touchdowns (by seven different players) to rank second in the nation. Three members of Borland's defense were named to the All-MAC team in 2015.

Borland also oversaw the development of five players who were either drafted or signed as NFL free agents during his time at Buffalo, while 20 defensive players

earned all-conference honors during his tenure.

Prior to Buffalo, Borland spent the previous 21 seasons at Wisconsin-Whitewater. Since 2002, Borland served as the Warhawks defensive coordinator.

Borland began at UW-W in 1994, also serving as the defensive backs coach. He was a 2015 Wisconsin Football Coaches Association Hall of Fame inductee.

Borland was named Division III Coordinator of the Year in 2013 by Footballscoop.com after helping lead the Warhawks to the NCAA Division III national championship, the team's fifth in seven seasons. UW-Whitewater led the nation in scoring defense, allowing just 9.1 points per contest, and ranked No. 1 in the country in fumbles recovered (19) and turnovers forced (44) in 2013.

From 2009-14, Borland's defenses led the Wisconsin Intercollegiate Athletic Conference and ranked among the top 20 in the nation in rushing defense, scoring defense and total defense. The Warhawks also led the league in pass efficiency from 2010-13. During his time at Wisconsin-Whitewater, Borland coached at least one first-team all-conference player at his position from 1994 to 2014. He also coached the D3Football.com National Defensive Player of the Year on three separate occasions (2006, 2008 and 2013).

Borland earned Wisconsin Collegiate Assistant Coach of the Year honors from the Wisconsin Football Coaches Association in both 2004 and 2006. In 2009, Borland led the Warhawks to the fourth-best scoring defense in Division III. In 2010, the Warhawks were ranked second in NCAA Division III in run defense. In 2011, Borland's rushing defense was ranked first in the WIAC.

From 1994-2002, Borland also coached track and field at UW-Whitewater. In 2000, he led the Whitewater women's track and field team to a fourth-place finish at the NCAA Division III Outdoor Track and Field Championships. He earned NCAA D-III national coach of the year honors for his successful season.

Prior to Whitewater, Borland was the defensive coordinator for three years at Baker University (Kan.) from 1991-93, and at the University of Minnesota-Morris from 1989-90. He also was the head women's softball coach at Baker University and head track and field coach at Minnesota-Morris. Borland's other stops include stints as a graduate assistant football coach at the University of Florida and at the University of Wisconsin. He also coached defensive backs at Arizona Western College.

Borland played his college football at Morningside

(lowa) College (1981-84) where he was a four-year letterwinner and three-year starter at defensive back, and a team captain.

He has a wife, Gayle, and two sons, Evan and Jaren.

87





THE KOTELNICKI FILE

Position: Assoc. Head Coach/Offensive Coordinator
Alma Mater: Wisconsin-River Falls, 2004
Wife: Lindsey
Children: Maximus and Joy

COACHING HISTORY

2021-pre	sent Kansas (Offensive Coordinator)
2015-21	Buffalo (Offensive Coordinator)
2013-14	Wisconsin Whitewater (Offensive Coordinator)
2011-12	University of Mary (Offensive Coordinator)
2011-12	Wisconsin-River Falls (Offensive Coordinator)
2004-05	Western Illinois (Assistant Coach)

ANDY KOTELNICI

Andy Kotelnicki joined Lance Leipold's staff in May 2021 as offensive coordinator and was promoted to associate head coach for the Jayhawks in December 2022.

In his second season with the Jayhawks in 2022, Kotelnicki oversaw one of the prolific offensive attacks in school history. Kansas averaged 7.0 yards per play this season, ranking second nationally behind Ohio State (7.60). Kansas' 7.0 yards per play also broke the program record of 6.40 set in 1950. Kansas had 41 plays of 31+ yards throughout the 2022 season, which ranked seventh nationally.

Kansas had posted six games of 500 yards or more of total offense, including 603 yards in the AutoZone Liberty Bowl, which is a new Kansas bowl game record and the seventh most yards the Jayhawks have accounted for in any game. That is the best mark since the 2007 team posted seven such games in 13 contests. From 2018 to 2021, Kansas posted six games of 500 or more yards of total offense in 45 games. During that span, the Jayhawks topped the 500-yard mark twice against conference opponents. Tin 2022, Kansas topped the 500-yard mark against three conference opponents.

Kansas averaged 438.6 yards per game, which was the program's second-best mark since 1950, behind only the 2007 team. The Jayhawks scored 63 total touchdowns, which is 27 more than any final tally over the past 10 seasons for the Jayhawks. Kansas

also had the third most improved offense in the country in points per game, as compared to the 2021 season, while Kansas' scoring offensive improved +14.8, which ranked second nationally behind only Washington.

OFFENSIVE COORDINATOR

The Kansas offense also ranked fourth in the country in team passing efficiency (164.26), eighth in third down conversion percentage (50.6%), 21st in scoring offense (35.6), and seventh in fewest sacks allowed (0.92 per game). Several key offensive players are having standout seasons under Kotelnicki's guidance. Running back Devin Neal averaged 6.06 yards per carry, which is 24th in the country and third in the Big 12. Neal became the first Kansas running back since June Henley in 1996 to rush for at least 190 yards in back-to-back games after rushing for 224 yards against Oklahoma State and 190 yards against Texas Tech.

Kansas' offense has also seen success with a duo of quarterbacks under center, as Jalon Daniels and Jason Bean combined to throw for 32 touchdowns to eight interceptions in 2022. Daniels passed for 18 touchdowns and 2,014 yards in 2022. Daniels' 18 touchdowns are tied for the fifth most in a season in school history, while Bean's 14 touchdown passes ties for eighth. Bean was also one of just five Power 5 quarterbacks in 2022 to have back-to-back games of 250 yards passing and four touchdown passes.

In his first season with the Jayhawks, Kansas saw marked improvements in several key offensive categories. The Jayhawks averaged 324.2 yards per game, after averaging 259.2 yards in 2020. The offensive line allowed just 16 sacks in 12 games after surrendering 47 in nine games the season before Kotelnicki arrived.

Additionally, the Kansas offense averaged 5.2 yards per play in Kotelnick's first season at Kansas after the program averaged 3.7 yards per play in 2020. The Jayhawks also saw their 3rd down conversion percentage increase by 13 percent and its rushing yards per game total increase by more than 35 yards. Kansas also increased its points per game by five a contest and turned the ball over one less time in three more games.

Daniels also excelled under Kotelnicki during the coordinator's first season on campus. Daniels led Kansas to a 57-56 overtime win at Texas in November, before starting the final two games – a pair of one-possession losses at TCU and against West Virginia. Daniels' stats were much improved from his debut season of 2020. He threw seven touchdown passes in 2021 after tossing just one in 2020. He threw for 213 more yards and completed 19 percent more of his passes than he did the season before Kotelnicki arrived.

In his first season, Kotelnicki led the Jayhawks to a 530-yard performance at Duke and a 57-point performance in a win at Texas. The Jayhawks rushed for a season-best 218 yards against the Longhorns.

Before arriving at Kansas, Kotelnicki worked beside head coach Lance Leipold at Buffalo, where he directed some of the best offenses in school history.

Despite a shortened season in 2020 due to the COVID-19 pandemic, the Buffalo offense still posted historic numbers while going 6-1. The Bulls averaged a school-record 478.4 yards of total offense per game and a school-record 287.4 yards per contest rushing. Buffalo ranked second in the nation in rushing offense (287.4) and fifth in the nation in scoring offense at 43.5 points per game.

Also in 2020, Buffalo rushed for 32 touchdowns, four shy of the school record for a single season in only seven games. Bulls All-American running back Jaret Patterson led the nation in rushing, averaging 178.7 yards per game. Against Kent State, the Bulls scored a school-record 70 points. Also against the Flashes, Patterson tied an FBS record with eight rushing touchdowns and rushed for 409 yards, the second most ever in an FBS game. He and Kevin Marks combined to rush for 515 yards, which, at the time, was the most ever by two players in an FBS game.

As a result of Buffalo's successful 2020 season, Kotelnicki was named one of four finalists for the FootballScoop Offensive Coordinator of the Year Award. He was the only finalist from a non-Power 5 conference.

In 2019, Kotelnicki's offense rushed for 3,256 yards, shattering the single-season school record. Patterson

rushed for a school-record 1,799 yards and 19 touchdowns in 2019 and ranked fifth in the nation in rushing. Fellow Buffalo sophomore Kevin Marks rushed for 1,035 yards – marking the first time in school history UB had two 1,000-yard rushers in the same season.

Buffalo ranked 10th in the nation in rushing offense in 2019. In addition, the Bulls' 36 rushing touchdowns tied the single-season school record.

Buffalo featured a record-breaking offense in 2018. The Bulls shattered the program record for single-season total offense posting 5,803 yards on the year. Buffalo scored 64 offensive touchdowns in 2018, which was also a school record.

Patterson became the first freshman in school history to rush for 1,000 yards in a season, finishing with 1,013 yards en route to being named the MAC Freshman of the Year. Patterson scored 14 touchdowns and fellow running back Marks scored 13 touchdowns, marking the first time in school history two different players scored 13 or more touchdowns in the same season.

Quarterback Tyree Jackson was named the 2018 MAC Offensive Player of the Year – the first time in school history a Buffalo player won the award. In addition, seven offensive players were named All-MAC in 2018.

Buffalo's offense made significant progress under Kotelnicki in 2017. The Bulls ranked second in the MAC in total offense, averaging 432 yards per game. Other notable numbers from the 2017 season included ranking sixth in the nation in most improved scoring offense; sixth in the nation in most improved passing offense; eighth in the nation in turnovers lost; third in the MAC in points per possession; second in the MAC in fewest 3-and-outs; third in MAC in total offense and first in the MAC in third down conversion percentage.

In 2016, the Bulls had three offensive players named All-MAC, including tight end Mason Schreck (2nd team), running back Jordan Johnson (3rd team) and center James O'Hagan (3rd team). Redshirt-freshman quarterback Jackson threw for 1,772 yards – the most ever by a Buffalo freshman quarterback. Jackson also became the first freshman quarterback to throw for 300 yards in a game (he did it twice).

In 2015, the Bulls averaged 249.5 passing yards and 136.9 rushing yards per game. Also the quarterbacks coach, Kotelnicki oversaw a passing game that had 283 pass completions – the second most in school history for a single season. The Bulls' 23.6 completions per game were the most ever at UB.

Prior to Buffalo, Kotelnicki spent two seasons at Wisconsin-Whitewater as offensive coordinator and recruiting coordinator.

At UWW, Kotelnicki led an offense that led the Wisconsin Intercollegiate Athletic Conference (WIAC) in scoring offense (40.1), rushing offense (218.2) and passing offense (269.5) in 2014 en route to a perfect 15-0 season and the programs' sixth Stagg Bowl national championship in eight seasons.

The Warhawks featured one of the most efficient offensive attacks in the nation under Kotelnicki's leadership in 2013. Whitewater led the WIAC and ranked among the top five in the nation in first downs (311), interceptions allowed (1) and turnover margin (+2.3).

The Warhawks offense also led the conference in red zone offense, converting scores on 85.9 percent of drives inside the 20-yard line, and set single-season team records in passes completed (312) and passing touchdowns (42) in 2013.

Prior to Whitewater, Kotelnicki served as offensive coordinator at the University of Mary, an NCAA Division II school in Bismarck, N.D., for two seasons. In his first year as coordinator, the Marauders scored over 10 points per game more than the previous season and led the Northern Sun Intercollegiate Conference in scoring offense, total offense and passing efficiency. During his tenure, Kotelnicki mentored nine All-NSIC North Division honorees, the sixth 1,000-yard rusher in the school's history and an All-America wide receiver.

Kotelnicki spent six seasons as an assistant coach at UW-River Falls, including four as offensive coordinator, in 2003 and from 2006-10. The Falcons set 24 offensive school records during his second stint, and he was promoted to assistant head coach for the 2010 campaign.

Kotelnicki worked at Western Illinois, where he coached tight ends, special teams and the offensive line, from 2004-06. He was also an assistant strength and conditioning coach from 2004-05 and the interim strength and conditioning coach in 2006.

After earning a bachelor's in exercise and sport science from UW-River Falls in 2004, Kotelnicki picked up a master's in kinesiology from Western Illinois in 2006. He is a member of the American Football Coaches Association and the Wisconsin Football Coaches Association.

Kotelnicki and his wife, Lindsey, have a son, Max, and daughter, Joy.

89



THE FUCHS FILE

Position:	Assistant Coach - Offensive Line
Alma Mater:	North Dakota State, 1995
Wife:	Emily
Children:	Hank, Jack and Gus

COACHING HISTORY

2021-prese	ent Kansas (Offensive Line)
2019-20	Buffalo (Offensive Line)
2014-18	Wyoming (Offensive Line)
2009-13	North Dakota state (Offensive Line)
2008	Southern Illinois (Offensive Line)
2007	Grand Valley State (Offensive Line)
2003-06	Nebraska-Omaha (Offensive Line)
2000-02	Minnesota-Crookston (Offensive Line)
1999	Wisconsin-Eau Claire (Offensive Line)
1997-98	Valley City State (Offensive Line)
1994-96	North Dakota State (Graduate Assistant)

Scott Fuchs enters his third season at Kansas after joining the football staff in May 2021 as offensive line coach.

In his second season at KU, Fuchs assisted as the Jayhawks qualified for a bowl game for the first time since 2008 and reached the Associated Press Top 25 for the first time since 2009. Kansas started the season 5-0 and hosted ESPN's College Gameday for the first time in program history.

Fuchs' offensive line helped pave the way for third-highest scoring offense in school history as the Jayhawks scored 35.6 points per game in 2022. Three of his players earned All-Big 12 honors, led by center Mike Novitsky who earned second team honors. Earl Bostick, Jr., and Dominick Puni both received honorable mention from the conference in 2022, with Bostick joining the NFL's Dallas Cowboys as an undrafted free agent following his playing career at KU. In two years at Kansas, Fuchs has tutored five All-Big 12 selections.

Fuchs is a 28-year veteran of college coaching and came to KU after coaching for two seasons at Buffalo. He has worked with Kansas head coach Lance Leipold at various stops, including Buffalo and Nebraska-Omaha from 2004-06.

While at Buffalo, Fuchs has helped build the offensive line into one of the strongest units on the team. In 2020, Buffalo ranked second in the nation in rushing yards per game (287.4) and allowed only one sack on the season, which tied for the fewest in the country. Three of the Bulls' starting offensive linemen were named All-MAC, including Kayode Awosika who in 2021 signed an NFL free agent contract to play for the Philadelphia Eagles. Awosika was second-team All-American by the Football Writers Association of America (FWAA).

Under Fuchs, in 2019 and 2020, the Bulls were semifinalists for the Joe Moore Award, given annually to the best offensive line unit in the nation. In 2020, Fuchs was named one of five finalists for the FootballScoop Offensive Line Coach of the Year Award. He was also nominated for the 2020 Broyles Award, given to the top assistant coach in college football.

Prior to Buffalo, Fuchs spent five seasons at Wyoming from 2014-18. While at Wyoming, Fuchs developed All-American center Chase Roullier who went on to start for the

Washington Football Team in the NFL. Fuchs helped design a blocking scheme for Wyoming running back Brian Hall who rushed for a school-record 4,287 over his career and helping coach an offense that ranked second in the nation in redzone offense in 2017. In 2016, Fuchs helped coach the Cowboy offense average 35.9 points per game, which ranked No. 2 in the Mountain West and No. 25 in the nation.

Fuchs coached the offensive line at North Dakota State, his alma mater, from 2009-13 before being hired at Wyoming. He helped lead the Bison to an astounding 43-2 record and three national titles between 2011 and 2013. In 2012 and 2013, Fuchs coached Consensus First Team All-America offensive tackle Billy Turner. Turner was selected in the third round of the 2014 NFL Draft by the Miami Dolphins. All total, Fuchs has coached nine All-Americans and 38 all-conference performers during his career.

Prior to returning to his alma mater, Fuchs coached one season at Southern Illinois in 2008. That team tied for the conference title and advanced to the first round of the FCS Playoffs. He also coached at Grand Valley State (2007), Nebraska-Omaha (2003-06), Minnesota-Crookston (2000-02), Wisconsin-Eau Claire (1999) and Valley City State (1997-98). The only school Fuchs did not coach the offensive line was his one season at Wisconsin-Eau Claire when he coached the defensive line.

As a player, Fuchs was named to the 1993 Kodak/American Football Coaches Association first-team All-America squad as a senior offensive guard at North Dakota State. NDSU won three consecutive North Central Conference rushing titles during his three years as a starter. Fuchs was part of three North Central Conference Championship teams at NDSU in 1990, 1991 and 1992. In 1990 the Bison captured the NCAA Division II National Championship.

Fuchs earned his bachelor of science degree from North Dakota State in physical education and social science education in 1995 and his master of education degree with a specialization in physical education and athletic administration from NDSU in 1997.

Scott and his wife, Emily, have three boys, Hank, Jack and Gus



THE ONATOLU FILE

Position:Assistant Coach - Defensive Ends/Special TeamsAlma Mater:Nebraska-Omaha, 2006Wife:JenniferChildren:Isaiah

COACHING HISTORY

2021-present	Kansas (Defensive Ends/Special Teams)
2021	Kansas (Analyst)
2018-21	Buffalo (Defensive Ends)
2016-18	Buffalo (Cornerbacks)
2015-16	Buffalo (Player Personnel)
2010-15	Missouri State (Inside Linebackers)
2007-10	Nebraska-Omaha (Assistant Coach)
2006-07	Nebraska-Omaha (Graduate Assistant)

Taiwo Onatolu is in his second season as an assistant coach at Kansas and third on the Jayhawks' staff in 2023. He works with the defensive ends and special teams under head coach Lance Leipold.

In his first season as an on-field assistant coach, Onatolu assisted as the Jayhawks qualified for a bowl game for the first time since 2008 and reached the Associated Press Top 25 for the first time since 2009. Kansas started the season 5-0 and hosted ESPN's College Gameday for the first time in program history.

He tutored All-Big 12 Second Team selection Lonnie Phelps, Jr., who finished the season with 11.5 tackles for loss and seven sacks with six quarterback hurries. Following the 2022 season, Phelps entered the NFL Draft and was picked up as an undrafted free agent by the Cleveland Browns.

Onatolu spent the 2021 season as an analyst on the Jayhawks' staff, before being promoted to an assistant coach in 2021. Onatolu previously worked at Buffalo as the defensive ends coach for three seasons and the cornerbacks coach for four seasons. While with the Bulls, he also coaches the specialists and had a stint as the director of player personnel.

During the 2020 season, Onatolu guided UB's defensive ends to record 12.5 of UB's 20 sacks to lead the MAC. Malcolm Koonce led the way with five sacks en route to earning All-MAC First Team honors for the second-straight season.

Under the guidance from Onatolu, the defensive unit was one of UB's strongest in 2019 as UB players ranked 1-2-3 in the MAC in sacks on the season behind Malcolm Koonce's (9), Taylor Riggins' (8.5) and Ledarius Mack's (8) stellar seasons. Koonce and Riggins were named to the All-MAC First Team and Mack was a second-team selection. Defensive ends accounted for 27.5 of the school-record 43 sacks the Bulls registered in 2019.

In 2018, Buffalo ranked fifth in the Mid-American Conference in pass defense, allowing 194 yards passing per game. The Bulls recorded 14 interceptions, eight of which came from cornerbacks. Cameron Lewis was named All-MAC Second Team after posting three interceptions and six pass breakups on the year.

While working with the corners, Onatolu helped lead Buffalo to be ranked fifth in the Mid-American Conference in pass defense in 2017, allowing 205 yards per game and added eight interceptions. In 2016, UB's defense led the MAC and ranked 13th in the nation in pass defense – allowing 181.5 yards per game.

Prior to his stint at Buffalo, Onatolu spent five seasons at Missouri State working as an inside linebackers coach. In his first season at Missouri State in 2011, guided senior in David Ingram and a redshirt freshman in Andrew Beisel to outstanding seasons. Beisel went on to record a team-high 84 tackles, becoming the first MSU freshman since 1998 to lead the team in total stops and earned MVFC All-Newcomer Team distinctions. Ingram, who started all 11 games, tallied 77 tackles and finished third on the squad

In 2012, Onatolu used five different starters in his rotation, including Beisel who led all middle linebackers with 73 stops in 10 games. Redshirt sophomore Christian Hoffmann brought down 41 ball carriers with five starts in an impressive debut campaign

It was Beisel and Hoffmann who led Onatolu's inside backers again in 2013. Beisel tallied 96 stops while starting 12 games and earned All-MVFC honorable mention honors his junior campaign, while Hoffman earned nine starts with 36 stops. The tandem helped MSU rank among the national leaders in red zone defense, rushing defense, scoring defense and passing defense, while ranking as one of the top defensive units in the MVFC.

A native of Papillion, NE, Onatolu served as an assistant at his alma mater from 2007-10 at the University of Nebraska-Omaha.

As a student-athlete, Onatolu was a standout linebacker at UNO, starting four seasons for the Mavericks, earning All-NCC First Team honors three times and All-America First Team honors in 2004. He was the North Central Conference's Most Valuable Linebacker in 2004 after posting 98 tackles and five interceptions. He was in on 71 tackles as a senior, helping him earn All-America second and third-team honors by different agencies.

Onatolu finished his four-year stint at ONU as the program's No. 2 all-time tackler with 371 total stops. He also tallied 46.5 tackles for loss, 12.5 sacks, seven interceptions and 182 solo tackles in 44 games. He helped the Mavericks to a pair of NCC titles and a 2005 playoff appearance.

After completing his degree in communications, public affairs and community service from UNO in 2006, Onatolu stayed at UNO for two years as a graduate assistant coach, working with the team's linebackers.

Onatolu has a twin brother, Kenny, who has enjoyed a professional career that began with the Edmonton Eskimos in the Canadian Football League and included stints with the Minnesota Vikings and Carolina Panthers. He was also an All-NCC linebacker.

Onatolu and his wife, Jennifer, have a son, Isaiah.



THE PANAGOS FILE

Position:	Assistant Coach - Defensive Tackles
Alma Mater:	Maryland, 1993
Wife:	Maureen
Children:	Olivia, Jack and Hayden

COACHING HISTORY

2022-Pres	sent Kansas (Defensive Tackles)
2020-21	Rutgers (Defensive Line)
2019	Minnesota (Defensive Line)
2017-18	Temple
(Asst. Hea	ad Coach/Defensive Line/Run Game Coord.)
2016	Pittsburgh (Defensive Consultant)
2012-15	Rutgers (Defensive Line)
2007-11	UCF (Defensive Line)
2002-05	Minnesota Vikings
(Asst. Defensi	ve Line/Asst. Special Teams/Defensive Quality Control)
1994-97	C.R. James HS - Florida (Assistant Coach)
1993	Maryland (Defensive Line)

JIM PANAGOS ASSISTANT COACH DEFENSIVE TACKLES

Jim Panagos is in his second season as the defensive tackles coach at Kansas after joining Lance Leipold's staff on February 1, 2022.

In his first season at Kansas, Panagos assisted as the Jayhawks qualified for a bowl game for the first time since 2008 and reached the Associated Press Top 25 for the first time since 2009. Kansas started the season 5-0 and hosted ESPN's College Gameday for the first time in program history.

His veteran group finished with 9.0 sacks and 22.5 tackles for loss on the season. Following the year, Caleb Sampson signed as an undrafted free agent with the NFL's Indianapolis Colts.

Panagos came to Kansas with more than 20 years of collegiate and NFL coaching experience. He spent the past two seasons at Rutgers, coaching the defensive line. He has also coached the defensive line at Minnesota, Temple and UCF, in addition to spending four seasons with the Minnesota Vikings.

The 2009 FootballScoop National Defensive Line Coach of the Year and a former Broyles Award nominee, Panagos has coached more than 20 future NFL players during his time as a college coach.

In 2020 at Rutgers, the Scarlet Knights led the Big Ten and ranked No. 11 nationally in tackles-for-loss per game at 7.8. Three Rutgers defensive linemen earned honorable mention All-Big Ten in Michael Dwumfour, Julius Turner and Mike Tverdov. The Rutgers defense also forced 19 turnovers, which marked the program's most in a season since 2012. This past season, Turner earned honorable mention All-Big Ten honors again as the Rutgers defense totaled 73 tackles-for-loss

Panagos spent the 2019 season at Minnesota, helping the Gophers to a 10-2 record and a spot in the Outback Bowl. Prior to that, the veteran defensive line coach spent two seasons at Temple, first as the defensive line coach and the second as the assistant head coach/run game coordinator. In 2018, Panagos helped the Temple defense rank among the top three nationally in defensive touchdowns, forced turnovers and fumble recoveries. The Owls also ranked second in the American Athletic Conference in total defense, passing defense and three-and-outs.

In 2017, Panagos earned a nomination for the Broyles Award, given to the nation's top assistant coach annually. That season, the Owls recorded 39 sacks and 92 tackles-for-loss, while Sharif Finch (15.5 TFLs, 8.5 sacks) and Jacob Martin (11 TFLs and 8 sacks) had breakout seasons, each earning second-team All-AAC honors.

Panagos spent the 2016 season as a defensive consultant at Pittsburgh. Before that, he had his first stint at Ruters, leading the defensive line from 2012 to 2015. In his first season, the Rutgers defense finished fourth in scoring defense and 10th in total defense. Additionally, defensive tackle Scott Vallone had a career-high 52 tackles and earned first-team All-Big East honors.

In 2014, Panagos tutored defensive tackle Darius Hamilton and defensive end Kemoko Turay to all-conference honors as Rutgers transitioned to the Big Ten. Turay was a second-round draft pick of the Indianapolis Colts, and just finished his fourth season in the NFL and has 12 career sacks.

Before arriving at Rutgers, Panagos spent five seasons as the defensive line coach at UCF. He helped the program reach three bowl games, including a win in the 2010 Liberty Bowl over Georgia. In his first season at UCF in 2007, the Knights recorded 39 sacks, which ranked 15th in the country. In 2009, he was named the National Defensive Line Coach of the Year by FootballScoop, while Jarvis Geathers (11) reached double digits in sacks. Also that year, Torell Troup was a second-round pick of the Buffalo Bills.

In 2011, UCF's defense ranked fourth in the country behind Florida State, South Carolina and Alabama.

Before his time in the college ranks, Panagos spent four seasons with the Minnesota Vikings as an assistant defensive line coach and defensive and offensive quality control.

He got his start in the coaching profession as a defensive line assistant at Maryland in 1993, where he graduated with a degree in criminal justice.

Panagos, a native of East Islip, N.Y., has a wife, Maureen, a daughter, Olivia, and two sons, Jack and Hayden.



THE PETERSON FILE

Position: Assistant Coach - Defensive Backs/
Defensive Pass Game Coordinator
Alma Mater: Texas A&M
Wife: Missy
Children: Ellie, Emery, Everly

COACHING HISTORY

2022-Pres	sent Kansas (Defensive Backs)
2021	Kansas (Analyst)
2020-21	Kansas (Safeties)
2019	New Mexico (Defensive Coordinator)
2017-19	New Mexico (Safeties)
2012-16	Fresno State (Secondary/Outside Linebackers)
2010-11	Texas A&M (Graduate Assistant)

Jordan Peterson is in his fourth season as an assistant coach at Kansas, working with the defensive backs under head coach Lance Leipold. In 2023, Peterson was elevated to be Kansas' Defensive Pass Game Coordinator.

In 2022, Peterson assisted as the Jayhawks qualified for a bowl game for the first time since 2008 and reached the Associated Press Top 25 for the first time since 2009. Kansas started the season 5-0 and hosted ESPN's College Gameday for the first time in program history.

He coached All-Big 12 First Team selection Cobee Bryant, who finished with three interceptions and nine pass breakups in 2022. He ranked fifth in the Big 12 with 12 passes defended in league play and totaled 38 tackles on the year.

Peterson joined Kansas' staff on January 11, 2020, working the safeties. Over his 10-year coaching career, Peterson has coached in five bowl games, including an appearance in the 2011 Cotton Bowl.

In his first season in Lawrence, Peterson coached Kansas' Kenny Logan Jr., to a standout season, where the sophomore snagged a team-high two interceptions and 58 tackles. Logan was a gamechanger for the KU secondary, recording four pass breakups, one forced fumble and one sack.

Peterson arrived at Kansas after serving as the defensive coordinator/safeties coach at New Mexico in 2019, where he oversaw the entire defense and held all duties associated with mentoring the Lobos' safeties. Peterson was hired to coach the New Mexico safeties in 2017, before being promoted to defensive coordinator and safeties coach in 2019.

In his first two seasons at New Mexico, Peterson guided the safeties unit to lead the team in tackles, with Jake Rothschiller and Stanley Barnwell Jr., recording 76 tackles in 2018.

Prior to his time at New Mexico, Peterson coached at Fresno State for five seasons, from 2012-16, helping the Bulldogs to three consecutive bowl games and a 2014 Mountain West Championship game appearance and a 2013 Mountain West title. He served a variety of positions with Fresno State, coaching both the secondary and outside linebackers. He also has served as recruiting coordinator and a special teams coach.

Peterson excelled in his role of secondary coach at Fresno State, coaching that position in 2012 when Fresno State went 9-4 and ranked second nationally in pass defense and fourth in pass efficiency defense. He also mentored safety Phillip Thomas to Mountain West Defensive Player of the Year honors in 2012.

Peterson got his start in coaching as a graduate assistant coach at Texas A&M in 2010 and 2011. That followed a four-year playing career with the Aggies, where he made 81 tackles and broke up 15 passes. He also forced two fumbles, recovered one fumble and picked off four passes. He returned one of those passes 48 yards for a touchdown against New Mexico. He was a two-time All-Big 12 Academic First Team selection, and he was a CoSIDA Academic All-Region selection in 2008.

Peterson received his bachelor's degree in sport management from Texas A&M in 2009 along with his master's in education curriculum and instruction in 2010. He graduated from Lexington High School in Central Texas, where he earned first-team all-state honors as a defensive back and honorable mention honors as a quarterback his senior year. He was named Texas Prep Xtra Central Texas MVP.

He and his wife Missy have three daughters, Ellie, Emery and Everly.



THE SAMUEL FILE

Position:Assistant Coach - Wide ReceiversAlma Mater:Purdue, 1995Wife:JaclynChildren:Brooklyn and Draven

COACHING HISTORY

2021-Present	Kansas (Wide Receivers)		
2021	Syracuse (Wide Receivers)		
2020 UNLV (Passing Game Coord./Wide Receivers)		
2011-19 Michi	igan State (Wide Receivers/Defensive Backs)		
2010	Central Michigan (Wide Receivers)		
2008-09	North Dakota State (Wide Receivers)		
2007 Nebrask	a-Omaha (Offensive Coord./Running Backs)		
2006 Sout	heast Missouri State (Wide Receivers)		
2003-05	Nebraska-Omaha		
(Defensive Backs/Outside Linebackers/Special Teams)			
2001-02	Arizona (Graduate Assistant)		
1998-2000	Nebraska-Omaha (Graduate Assistant)		

TERRENCE SAMUEL ASSISTANT COACH WIDE RECEIVERS

Terrence Samuel is in his second season as the wide receivers coach at Kansas after joining the staff of Lance Leipold in December 2021.

In his first season in Lawrence, Samuel assisted as the Jayhawks qualified for a bowl game for the first time since 2008 and reached the Associated Press Top 25 for the first time since 2009. Kansas started the season 5-0 and hosted ESPN's College Gameday for the first time in program history.

KU's offense had the third-highest scoring average in school history in 2022, averaging 35.6 points per game. The Jayhawks averaged 254.4 yards per game through the air, with wide receivers accounting for 144 receptions for more than 2,000 yards and 15 touchdowns.

Samuel came to Kansas with 24 years of college football coaching experience, serving most recently as the wide receivers coach at Syracuse, and has also spent time at Michigan State, UNLV, Central Michigan, Arizona, North Dakota State, Southeast Missouri State and Nebraska-Omaha, where he worked alongside Leipold.

This past season at Syracuse, Samuel oversaw a young Syracuse receivers room, whose top three pass catchers were all freshmen or sophomores. The team's leading receiver, redshirt freshman Courtney Jackson, had his best game in his final game, catching eight passes for 92 yards and two touchdowns.

Samuel spent the 2020 season at UNLV, where the Rebels played just six games due to the COVID-19 pandemic. In that one season, receiver Kyle Williams set the program record with 5.8 receptions per game and went on to earn freshman All-America honors and was named the Mountain West Freshman of the Year.

Prior to his one season at UNLV, Samuel spent nine seasons at Michigan State. During his time with the Spartans, Samuel mentored two Big 10 Receivers of the Year in Tony Lippett (2014) and Aaron Burbridge (2015), while his receivers garnered All-Big Ten recognition eight times. Samuel also helped produce five NFL draft picks and another six players who made active NFL rosters.

Lippett and Burbridge were both first-team all-

conference selections while B.J. Cunningham, R.J. Shelton and Felton Davis III all earned second-team honors under Samuel's tutelage. Cunningham, Lippett and Burbridge were all draft picks as was Keshawn Martin (2012) and Keith Mumphrey (2015). In addition, Bennie Fowler played six seasons in the NFL as an undrafted free agent.

From Houston, Texas, Samuel was a part of eight bowl teams during his nine seasons with Michigan State. The Spartans earned trips to two New Year's Six bowls (Rose Bowl and Cotton Bowl) and a trip to the College Football Playoff in 2015, in addition to an Outback Bowl appearance and a Holiday Bowl appearance, among others.

Before spending nearly a decade at Michigan State, Samuel spent the 2010 season at Central Michigan. During that season with the Chippewas, wide receiver Cody Wilson recorded just the sixth 1,000-yard season in program history, tallying 83 receptions for 1,137 yards.

Samuel spent two seasons at North Dakota State from 2008-09, prior to his time at Central Michigan. In 2007, Samuel served as the offensive coordinator at Nebraska-Omaha, where he took over for Leipold, who served in that role for the previous three seasons. During that 2007 season, the Mavericks won a conference championship and posted a 10-1 record.

Samuel's time at Nebraska-Omaha in 2007 was his third time on staff there as he also served as the defensive backs coach in 2003 and 2004 and the outside linebackers coach and special teams coordinator in 2005. Leipold was on staff for two of those seasons on the other side of the ball. Samuel was also a graduate assistant there from 1998-2000, in addition to serving as a graduate assistant at Arizona in 2001 and 2002.

Samuel is a 1995 graduate of Purdue, where he was a four-year letter winner for the Boilermakers. He was awarded the 1994 Kiwanis Citizenship Award, which is presented to a Purdue player who excels most in the combined roles of player, student and community volunteer

He has a wife, Jaclyn, a daughter, Brooklyn and a son, Draven.





THE SIMPSON FILE

Position:	Assistant Coach - Linebackers	
Alma Mater: Wisconsin-Whitewater, 19		
Wife:	Nicole	
Children:	Jarryn, Riley and Noah	

COACHING HISTORY

2021-Pres	ent Kansas (Linebackers)
2015-21 B	Suffalo (Linebackers/Co-Defensive Coord.)
2014	Eastern Michigan (Linebackers)
2010-13	Grand Valley State (Linebackers)
2008-10	Nebraska-Omaha (Assistant Coach)
2003-07	Wisconsin-Whitewater (Assistant Coach)
2002	Wisconsin-Platteville (Assistant Coach)
2001	Loras College (Graduate Assistant)
1999-2000	D Waunakee HS (Wisc.) (Assistant Coach)

CHRIS SIMPSON

Chris Simpson is in his third season at Kansas, coaching linebacker for the Jayhawks on head coach Lance Leipold's staff.

In 2022, Simpson assisted as the Jayhawks qualified for a bowl game for the first time since 2008 and reached the Associated Press Top 25 for the first time since 2009. Kansas started the season 5-0 and hosted ESPN's College Gameday for the first time in program history.

Leading his linebacker group in 2022 was Rich Miller, who ranked second on the team with 94 tackles, while also totaling three tackles for loss, one sack and one interception.

Simpson came to Kansas from Buffalo where he was on Leipold's staff for six seasons, also coaching linebackers. In 2020, he was promoted to co-defensive coordinator.

Under Simpson, Buffalo linebackers were one of the most consistent units on the team. At least one linebacker has been named All-MAC in each of Simpson's six seasons at Buffalo.

In 2020, Buffalo middle linebacker James Patterson was a first-team All-MAC selection after leading the team in tackles and captaining a UB squad that led the MAC in total defense.

In 2019, outside linebacker Kadofi Wright was an All-MAC Third Team selection. Middle linebacker Matt Otwinowski was named Academic All-MAC for the third time in 2019. The Bulls defense finished the season ranked seventh nationally in total defense and fourth nationally in rushing defense.

Simpson helped develop Khalil Hodge, arguably the best middle linebacker to ever play at Buffalo. In only three seasons, Hodge recorded 421 tackles, the third-highest total in school history.

In 2018, three of the team's four leading tacklers were linebackers, including Hodge (144), James Patterson (77) and Jordan Collier (56).

In 2017, Hodge had one of the finest seasons by a linebacker in school history. The junior middle linebacker had an FBS-era record 154 tackles on the year to lead the MAC and rank second in the nation. Hodge was named All-MAC First Team for his efforts.

In 2016, for the second-straight season, Simpson's linebackers were the top three leading tacklers on the team. Hodge had a huge season for the Bulls, finishing with 123 tackles, the eighth most in school history for a single season and the second most in Buffalo's FBS era.

In 2015, Simpson's first season, the top three tacklers on the team were linebackers and for the first time since 2008, the Bulls had two different players with more than 100 tackles as Nick Gilbo finished with 113 and Brandon Berry had 104. Berry was named All-MAC Second Team and Okezie Alozie was named third-team all-league.

Prior to Buffalo, Simpson was the outside linebackers coach at Eastern Michigan in 2014.

Before his stop at EMU, Simpson spent the previous four seasons as linebackers coach at Grand Valley State in in Allendale, Mich.. Grand Valley posted a 39-11 record and four Division II playoff victories.

Simpson also tutored six All-Great Lakes Intercollegiate Athletic Conference (GLIAC) performers during that span.

Grand Valley closed the 2013 football campaign ranked third in the final American Football Coaches Association poll. The Lakers advanced to the NCAA DII National Semifinals for the eighth time after knocking off undefeated and No. 3 ranked Colorado State University-Pueblo.

Senior linebacker Jordan Kaufman received second team All-GLIAC honors after leading the squad in tackles with 87, while also recording eight tackles for loss, a fumble recovery and returning a blocked field goal 56 yards for a score. Also earning honorable mention league honors for GVSU were senior linebackers Charles Hill and Luther Ware.

His 2011 linebacking unit was a key component in a Laker defense that ended the year among the GLIAC leaders. GVSU led the league in tackles for loss (93) and sacks (36), while ranking second in scoring defense (20.2). GVSU limited opponents to 15.5 points per game in its last five games that season.

Simpson's linebacking unit helped the Laker defense rank nationally in several categories, including the top 20 in tackles for loss and sacks in 2010. Ware and Justin Victor earned All-GLIAC accolades during the 2010 campaign.

Simpson arrived at GVSU following a two-year stint at the University of Nebraska-Omaha, where he coached the defensive line. The Mavericks were 14-9 with one appearance in the NCAA DII playoffs during his time on the staff.

Simpson spent five years at Division III national power Wisconsin-Whitewater where he was an assistant coach in charge of the linebackers. UWW was 42-3 his final three seasons with three-straight NCAA DIII National Championship game appearances and three Wisconsin Intercollegiate Athletic Conference crowns. The Warhawks claimed the 2007 National Championship in Leipold's first year at the school.


In addition, Simpson coached two years (1999-2000) at Waunakee (Wis.) High School, one year (2001) at Loras College in Dubuque, lowa, as a graduate assistant and one year (2002) at Wisconsin-Platteville. In the summer of 2006, Simpson was selected as a participant at the NCAA Men's Football Coaches Academy.

He also has received an NFL Minority Coaching Internship on six occasions, from the Green Bay Packers for defensive line and special teams in the summer of 2006, in 2007 with the Dallas Cowboys, in 2008 with the Carolina Panthers, in 2009 with the Minnesota Vikings and Cleveland Browns and in 2013 with the Detroit Lions.

Simpson graduated with a bachelor's degree from Wisconsin-Whitewater in physical education in 1998. He earned his master's in curriculum and instruction in 2004.

Simpson and his wife, Nicole, have three children: Jarryn, Riley and Noah.

95



THE WALLACE FILE

Position:	Assistant Coach - Running Backs
Alma Mater:	Auburn, 2015
Wife:	Ashley
Children:	11

COACHING HISTORY

2020-Pres	ent Kansas (Running Backs)
2019	Air Force (Assistant Coach)
2018	Bethel College
	(Assistant Coach/Director of Operations)
2016-17	Auburn (Graduate Assistant)

Jonathan Wallace is in his fourth season at Kansas after joining the coaching staff in February of 2020.
He currently serves as KU's running backs coach on

Wallace was recognized as one of college football's rising stars in 2023, earning a spot on 247Sports' 30Under30 list heading into the season. In 2022, Wallace assisted as the Jayhawks qualified for a bowl game for the first time since 2008 and reached the Associated Press Top 25 for the first time since 2009. Kansas started the season 5-0 and hosted ESPN's College Gameday for the first time in program history.

head coach Lance Leipold's staff.

Led by All-Big 12 honorable mention selection Devin Neal, Kansas rushed for 2,395 yards – an average of 184.2 per game – and scored 29 rushing touchdowns. Neal rushed for 1,090 yards and nine touchdowns on 180 carries, averaging 6.1 yards per carry and 83.8 yards per game as he became the first Jayhawk to rush for over 1,000 yards since 2019. He was also the first Jayhawk since June Henley in 1996 to rush for at least 190 yards in back-to-back games after rushing for 224 yards against Oklahoma State and 190 yards against Texas Tech. For his efforts against OSU, Neal was named the Big 12 Offensive Player of the Week.

Wallace came to Lawrence after spending the 2019 season coaching the tight ends at Air Force and the 2018 season on the staff at Bethel.

In his first season in Lawrence, Wallace oversaw the Kansas rushing unit, which consisted of Pooka Williams Jr., and Velton Gardner and freshmen Daniel Hishaw Jr., and Amauri Pesek-Hickson. As true freshmen, Hishaw and Pesek-Hickson combined for more than 400 yards rushing and two touchdowns on just over 90 carries.

Wallace spent the 2019 campaign at Air Force, helping lead the Falcons to an 11-2 overall mark and

a win over Washington State in the Cheez-It Bowl. Air Force posted a 7-1 record in the Mountain West, a school record for conference wins, and finished the year in the Top 25 national rankings for the first time since 1998. Wallace's tight ends were instrumental in blocking for the FBS' second-ranked rushing offense, while the Falcons led the nation in fewest sacks allowed.

Wallace joined the Academy from Bethel, where he was wide receivers coach and director of football operations in 2018. He and Dearmon led the Wildcats to a 10-1 overall record and a conference championship.

Wallace was an offensive graduate assistant coach at Auburn from 2016-17 working with quarterbacks and wide receivers during the 2017 season. He helped the Tigers to a pair of bowl games and Southeastern Conference championship game appearance in his two seasons on the staff.

Wallace lettered as a quarterback at Auburn from 2012-14 and wide receiver in 2015 during his playing career. He started at quarterback the final four games of his freshman season and set an Auburn record for quarterback efficiency (139.60) Wallace also helped Auburn to the SEC title in 2013 and was part of the national championship run when Auburn finished the season 12-1. He was selected as a team captain in 2015 and earned the Unsung Hero Award. In addition, he was a selected as a member of the All-State Good Works team.

A native of Phenix City, Alabama, Wallace helped lead Central High School to a 12-2 record and the 6A AHSAA semifinals as a senior. He graduated from Auburn with a bachelor's in physical education in 2015 and a master's in adult education in 2017. He is married to Ashley Kotero, a former Auburn soccer student-athlete and former member of the Mexico national soccer team.



THE ZEBROWSKI FILE

Position:	Assistant Coach - Quarterbacks		
Alma Mater: Mount Unio			
Wife:	Heather		
Children:	Zachary and Lauren		

COACHING HISTORY

2021-Pre	sent Kansas (Quarterbacks)
2017-20	Buffalo (Quarterbacks)
2016	Hamline (Assistant Head Coach)
2011-15	Minnesota (Quarterbacks)
2010	Northern Illinois (Quarterbacks)
2007-09	Wisconsin-Whitewater (Assistant Coach)
2003-06	Lakeland College (Head Coach)
1997-99	Southern Illinois (Assistant Coach)
1994-96	Berea HS (Ohio) (Assistant Coach)
1991-93	Preble Shawneee HS (Ohio) (Assistant Coach)

Jim Zebrowski is in his third season as the quarterbacks coach at Kansas under head coach Lance Leipold.

In his second season at Kansas, Zebrowski mentored Jayhawk quarterback Jalon Daniels as he had a breakout campaign and led KU to a bowl game for the first time since 2008 and reached the Associated Press Top 25 for the first time since 2009. Kansas started the season 5-0 and hosted ESPN's College Gameday for the first time in program history

Daniels was a Second Team All-Big 12 selection after completing 152-of-230 (66.1 percent) passes for 2,014 yards and 18 touchdowns, while adding 425 yards and seven touchdowns on the ground. He capped off the season with a record-setting performance in the AutoZone Liberty Bowl, where he went 37of-55 for 544 yards and five touchdowns, while also rushing for a touchdown.

KU's offense has also seen success with Jason Bean under center and the duo combined to throw for 32 touchdowns to eight interceptions in 2022. Daniels passed for 18 touchdowns and 2,014 yards in 2022. Daniels' 18 touchdowns tied for the fifth most in a season in school history, while Bean's 14 touchdown passes tied for eighth. Bean was also one of just five Power 5 quarterbacks in 2022 to have back-to-back games of 250 yards passing and four touchdown passes.

A coaching veteran in the Big Ten and Mid-American Conference, Zebrowski came to Kansas with 29 years of experience, including four seasons at Buffalo as the quarterbacks coach and co-offensive coordinator. He is well known for developing young quarterbacks within the programs he works for.

In 2020, Zebrowski helped Buffalo guarterback Kyle Vantrease develop into a solid starting quarterback for the Bulls. In a season that was dominated by the run game, Vantrease was still able to shine after he threw for 353 yards and four touchdowns against Miami (OH) and 365 yards and a score against Ball State in the MAC Championship game. He became the first UB quarterback since 2014 to throw for 350+ yards twice in the same season under Zebrowski's guidance.

In 2019, Zebrowski led two different young quarterbacks to an eight-win season and helped UB earn the program's first win in a bowl game. Redshirt-freshman Matt Myers began the season as the starter before suffering a season-ending injury in the fifth game. Myers had a standout performance against Penn State, throwing for 245 yards and a touchdown. Redshirt-sophomore Kyle Vantrease started the final eight games of the season and threw for 1,193 yards and eight touchdowns and ran for six additional touchdowns.

Under Zebrowski's guidance in 2018, quarterback Tyree Jackson became the first player in school history to be named Mid-American Conference Offensive Player of the Year and the first quarterback in school history to be named All-MAC. He threw

for 3,131 yards and 28 touchdowns – both were second in school history for a single season.

QUARTERBACKS

During his first season at Buffalo in 2017, Zebrowski made an immediate impact with the Bulls. Despite an injuryriddled season that saw the Bulls have to start three different quarterbacks, Buffalo still led the MAC and set a school record with 3,490 passing yards on the year. Jackson threw for 2,096 yards and 14 touchdowns in eight games, including three 300-plus yard games. Backup Drew Anderson started against Western Michigan and threw for a school- and conferencerecord 597 yards and seven touchdowns.

Prior to his time at Buffalo, Zebrowski was the quarterbacks coach at Minnesota from 2011-15 and helped lead the Gophers to three-straight bowl games. To touch on his development of young quarterbacks, he took Minnesota signal-caller Mitch Leidner from running the scout team to accounting for 2,250 vards and 21 touchdowns in 2014. Leidner had 10 rushing touchdowns, tying the school record for a quarterback.

He helped lead the Gophers to the Meineke Car Care Bowl in 2012, the Texas Bowl in 2013 and the Citrus Bowl in 2014.

Prior to coaching at Minnesota, Zebrowski was the quarterbacks coach at Northern Illinois in 2010. He tutored All-MAC quarterback Chandler Harnish, an NFL draft pick of the Indianapolis Colts. He also laid the foundation for Harnish's backup Jordan Lynch who was an All-American and a Heisman Trophy finalist in 2013. Featuring a high-powered offense that averaged over 35 points per game, Zebrowski helped lead the Huskies to the 2010 MAC Championship game and a win over Fresno State in the Humanitarian Bowl.

This is the third time Zebrowski will serve under Leipold. The first was when he was the offensive coordinator and guarterbacks coach at Wisconsin-Whitewater from 2007-09. Over his tenure, the Warhawks went 42-3 and advanced to the Division III title game every year, winning it twice. Zebrowski was named the Wisconsin Football Coaches Association Assistant Coach of the Year and the FootballScoop.com Division III Coordinator of the Year in 2009. Most recently, Zebrowski served on Leipold's staff at Buffalo from 2017-2020.

In 2004, he became the head coach at Lakeland University and led the Muskies to a 28-12 record over four seasons. He led Lakeland to a pair of Illini-Badger Conference championships and advanced to the Division III playoffs for the first time in school history.

Zebrowski and his wife, Heather, who was named Female Athlete of the Year during her volleyball playing days at Southern Illinois, have two children, Zachary and Lauryn. His son, Zach, is a quarterback at Southern Illinois.



COACHING SUPPORT STAFF



MATT LUBICK SENIOR ANALYST -OFFENSE



MARK DELEONE SENIOR ANALYST -DEFENSE



BILL QUEISERT ANALYST - OFFENSE



JOE DAILEY ANALYST - OFFENSE



OSCAR RODRIGUEZ ANALYST - DEFENSE



SEAN SNYDER
SPECIAL ASSISTANT TO THE
HEAD COACH



ZAC BARTON
ANALYST - SPECIAL TEAMS



AARON MILLER
ANALYST - SPECIAL TEAMS



BRIAN STOLDTQUALITY CONTROL - DEFENSE



TERIL BOLDIIS
GRADUATE ASSISTANT OFFENSE



CHRIS LABIDOU GRADUATE ASSISTANT -OFFENSE



QUENTIN CARTER
GRADUATE ASSISTANT DEFENSE



DONAVON NATHANIELGRADUATE ASSISTANT DEFENSE



MATT GILDERSLEEVE DIRECTOR OF SPORTS PERFORMANCE



ROB IANELLO GENERAL MANAGER



MICHAEL PAINTER DIRECTOR OF FOOTBALL OPERATIONS



NADIA JACKSON



GRANT MURRAY ASST. DIRECTOR OF FOOTBALL OPERATIONS DIRECTOR OF PLAYER PERSONNEL



BILLY BONNEAU ASST. DIR. OF PLAYER PERSONNEL



ASHLEY GOODMAN DIRECTOR OF PLAYER DEVELOPMENT DIRECTOR OF FOOTBALL RELATIONS



DARRELL STUCKEY II



SCOTT ALIGO DIRECTOR OF SCOUTING



GREG SVARCZKOPF DIRECTOR OF RECRUITING



LACHELLE STANLEY DIRECTOR OF ON-CAMPUS RECRUITING



HAYLEY GOLDIN ASSISTANT DIRECTOR OF ON-CAMPUS RECRUITING



STEPHEN CARBERRY ASSOC. DIRECTOR- ACADEMIC AND CAREER COUNSELING



TAJA DOTSON ASST. DIRECTOR- ACADEMIC AND CAREER COUNSELING



TRENT CARTER **HEAD ATHLETIC TRAINER**



MADISON BEENE ATHLETIC TRAINER



JAKE ROSENFELDT ATHLETIC TRAINER



CODY DEARDORFF ATHLETIC TRAINER



CONOR MCNALLY



ERIC SCOTT



PATRICK HAMPTON ASSISTANT SPORTS PERFORMANCE COACH ASSISTANT SPORTS PERFORMANCE COACH ASSISTANT SPORTS PERFORMANCE COACH



DIRECTOR OF FOOTBALL VIDEO



JOHN LINTNER ASSISTANT DIRECTOR OF FOOTBALL VIDEO HEAD FOOTBALL EQUIPMENT MANAGER





SETH HOLIDAY ASSISTANT EQUIPMENT MANAGER



STACEY POTTER ASSISTANT DIETICIAN



MEGAN MCCANN PEFORMANCE NUTRITION ASSISTANT



ANDY EISCH DIRECTOR OF COMMUNICATIONS



DOUG SELF ASSOCIATE DIRECTOR OF COMMUNICATIONS



NATE CHASE SOCIAL MEDIA MANAGER



MATT HOLLAND DIRECTOR OF FOOTBALL CREATIVE VIDEO



TAYLOR KRYGER DIRECTOR OF FOOTBALL CREATIVE AND SOCIAL MEDIA



PARSON COVINGTON GRAPHIC DESIGNER



JASON RAMIREZ FACILITY SUPERVISOR



TRACEY DILLON



EMILY ELLISON ADMINISTRATIVE ASSISTANT - HEAD COACH ADMINISTRATIVE ASSISTANT - ASSISTANT COACHES



2023 OPPONENTS





MISSOURI STATE

Friday, Sept. 1, 2023 | 7:00 p.m. CT

Lawrence, Kan. (David Booth Kansas Memorial Stadium)

GENERAL INFO	
Location	Springfield, Mo.
Enrollmont	24,163
Colors	Maroon & White
Conference	Missouri Valley Football

Colors	Maroon & White
Conference	Missouri Valley Football
Stadium	Robert W. Plaster Stadium
2022 Record	5-6
2022 Conference Rec	cord (Finish) 3-5 (8th)
Postseason	None
	Clif Smart
Athletics Director	Kyle Moats
Head Coach	Ryan Beard
Alma Mater V	Vestern Kentucky, 2012, 2014
Record at Missou	uri St. 0-0 (1st Season)
Record vs. Kansa	s First Meeting
Series History/Last	Kansas leads, 2-0 (2002)

2023 SCHEDULE

Sept. 1	at Kansas
Sept. 9	at UT-Martin
Sept. 23	UTAH TECH
Sept. 30	at Southern Illinois
Oct. 7	NORTH DAKOTA STATE
Oct. 14	at Western Illinois
Oct. 21	MURRAY STATE
Oct. 28	at Youngstown State
Nov. 4	ILLINOIS STATE
Nov. 11	NORTHERN IOWA
Nov. 18	at South Dakota State

MEDIA RELATIONS

Rick Kindhart - Assistant Director of Athletics, Communications

Office	417-836-4585
Email rkindhari	t@missouristate.edu
Website Miss	souriStateBears.com





AT NEVADA

Saturday, Sept. 16, 2023 | 9:30 p.m. CT Reno, Nev. (Mackay Stadium)

GE	NF	ΙΔς	INF	0

Location	Reno, Nev
Enrollment	20,194
Colors	Silver & Blue
Conference	Mountain West (West
Stadium Mackay Stadi	um (30,000 - FieldTurf
2022 Record	2-10
2022 Conference Record	/Finish 0-8 (6th
Postseason	None
President	Brian Sandova
Athletics Director	Stephanie Rempe
Head Coach	Ken Wilsor
Alma Mater	Iowa Wesleyan, 1993
Record at Nevada	2-10 (2nd Season)
Record vs. Kansas	0-0
Series History/Last	First Meeting

2023 SCHEDULE

Sept. 2	at USC
Sept. 9	IDAHO
Sept. 16	KANSAS
C 27	at Texas State
Sept. 30	at Fresno State
Oct. 14	UNLV
Oct. 21	at San Diego State
Oct. 28	NEW MEXICO
Nov. 4	HAWAII
Nov. 11	at Utah State
Nov. 18	at Colorado State
Nov. 25	WYOMING

MEDIA RELATIONS

Aaron Juarez - Associate Director, Strategic Communications	
Office	208-982-0040
Email	aaronjuarez@unr.edu
Website	NevadaWolfpack.com





TEXAS

Saturday, Sept. 30, 2023 | TBA

Austin, Texas (DKR-Texas Memorial Stadium)

GENERAL INFO

Location	Austin, Texas
Enrollment	51,991
Colors	Burnt Orange & White
Conference	Big 12
Stadium	Darrell K. Royal-Texas
Memorial Sta	dium (100,119 - FieldTurf)
2022 Decord	0 0
2022 Conference Recor	d/Finish 6-3 (3rd)
Postseason	Valero Alamo Bowl
	(L 20-27 vs. Washington)
President	Jay Hartzell
Athletics Director	Chris Del Conte
Head Coach	Steve Sarkisian
Alma Mater	BYU, 1997
Record at Texas	13-12 (2nd Season)
Record vs. Kansas	1-1
Series History/Last	Texas leads, 17-4 (2022)

2023 SCHEDULE

Sept. Z	KILE
Sept. 9	at Alabama
Sept. 16	WYOMING
Sept. 23	at Baylor
Sept. 30	KANSAS
Oct. 7	OKLAHOMA (Dallas)
Oct. 21	at Houston
Oct. 28	BYU
Nov. 4	KANSAS STATE
Nov. 11	at TCU
Nov. 18	at Iowa State
Nov. 24	TEXAS TECH

MEDIA RELATIONS

John Bianco - Senior Associate Athletics Director for Communications

Office	512-471-1346
Email	john.bianco@athletics.utexas.edu
Website	TexasSports.com





ILLINOIS

Friday, Sept. 8, 2023 | 6:30 p.m. CT

Lawrence, Kan. (David Booth Kansas Memorial Stadium)

GENERAL INFO

Location	Urbana-Champaign, III.
Enrollment	56,299
Colors	Orange & Blue
Conference	Big Ten (West)
Stadium Memorial Sta	dium (60,670 - FieldTurf)
2022 Record	8-5
	d/Finish 5-4 (T-2nd)
Postseason	ReliaQuest Bowl
	vs. #22 Mississippi State)
President	Timothy L Killeen
Athletics Director	
Head Coach	Bret Bielema
Alma Mater	Iowa, 1992
Record at Illinois	13-12 (3rd Season)
Record vs. Kansas	0-0
Series History/Last	Illinois leads, 3-21 (1968)

2023 SCHEDULE

ļ.	Sept. 2	TOLEDO
	Sept. 8	at Kansas
)		PENN STATE
)		FLORIDA ATLANTIC
5	Sept. 30	at Purdue
i.e.).	Oct. 6	NEBRASKA
).	Oct. 14	at Maryland
). 1	Oct. 21	WISCONSIN
1		at Minnesota
a	Nov. 11	INDIANA
۷ ۱		at Iowa
2	Nov. 25	NORTHWESTERN

MEDIA RELATIONS

pore - Assistant Director of Athletics, Athletics Communication

Office	309-212-6367
Email	btmoore3@illinois.edu
Website	Fighting Illini.com





BYU

Saturday, Sept. 23, 2023 | TBA

Lawrence, Kan. (David Booth Kansas Memorial Stadium)

GENERAL INFO

Location	Provo, Utah
Fare Harris	33,517
Colors	
Cantavanas	Dia 12
Stadium	LaVell Edwards Stadium
	(63,470 - Natural Grass)
2022 Record	8-5
2022 Conference Recor	rd/Finish NA
Postseason New Mexico	Bowl (W, 24-23 vs. SMU)
President	C. Shane Reese
Athletics Director	Tom Holmoe
Head Coach	Kalani Sitake
Alma Mater	BYU, 2000
Record at BYU	56-34 (8th Season)
Record vs. Kansas	First Meeting
Spring History/Last	Kansas loads 1-0 (1992)

2023 SCHEDULE

SAM HOUSTON
SOUTHERN UTAH
at Arkansas
at Kansas
CINCINNATI
at TCU
TEXAS TECH
at Texas
at West Virginia
IOWA STATE
OKLAHOMA
at Oklahoma State

MEDIA RELATIONS
Brett Pyne - Assistant Athletic Director for Football Strategic Communications

Office	801-422-4912
Email	brett_pyne@byu.edu
Website	BYUCougars.com





UCF

Oct. 7, 2023 | TBA

Lawrence, Kan. (David Booth Kansas Memorial Stadium)

GENERAL INFO

OLIVEIVAL IIVI O	
Location	Orlando, Fla.
	70.406
Colors	Black & Gold
Conference	D: 10
Stadium	FBC Mortgage Stadium
	(44,256 - Bermuda Grass)
2022 Record	9-5
	rd/Finish 6-2 (T-2nd)
Postseason Militar	y Bowl (L, 13-30 vs. Duke)
Chancellor	Alexander N. Cartwright
Athletics Director	Terry Mohajir
Head Coach	Gus Malzahn
Alma Mater	Henderson State, 1990
Record at UCF	18-9 (3rd Season)
Record vs. Kansas	First Meeting
Series History/Last	First Meeting

2032 SCHEDULE

	LOSE SCHEDOLE	
-	Aug. 31	KENT STATE
ŀ	Sept. 9	at Boise State
	Sept. 16	VILLANOVA
1	Sept. 23	at Kansas State
-	Sept. 30	BAYLOR
i	Oct. 7	at Kansas
Ĺ	Oct. 21	at Oklahoma
	Oct. 28	WEST VIRGINIA
-	Nov. 4	at Cincinnati
)	Nov. 11	OKLAHOMA STATE
	Nov. 18	at Texas Tech
	Nov. 25	HOUSTON

MEDIA RELATIONS

Justin Wilson - Assistant Athletics Director, Strategic Communications

Office	336-660-8584
Email	jwilson@athletics.ucf.edu
Website	UCFKnights.com





AT OKLAHOMA STATE

Saturday, Oct. 14, 2023 | TBD

Stillwater, Okla. (Boone Pickens Stadium)

GENERAL INFO	
Location	Stillwater, Okla.
Enrollment	24,649
Colors	24,649 Orange & Black
Conference	Big 12
Stadium	Big 12 Boone Pickens Stadium
	(55,509 - ASTROTURE)
2022 Conference Recor	d/Finish 4-5 (T-5th)
Postseason	Guaranteed Rate Bowl
	(L, I/-24 vs. Wisconsin)
President	Kayse Shrum
Athletics Director	Kayse Shrum Chad Weiberg
Head Coach	Mike Gundy
Alma Mater	Oklahoma State, 1990
Record at Oklahoma	St. 149-69 (18th Season)
Record vs. Kansas	12-2
Series History Of	SU leads, 40-30-3 (2022)

2023 SCHEDIII E

2023 SCHEDULE	
Sept. 2	CENTRAL ARKANSAS
Sept. 9	at Arizona State
Sept. 16	SOUTH ALABAMA
Sept. 23	at Iowa State
Oct. 6	KANSAS STATE
Oct. 14	KANSAS
Oct. 21	at West Virginia
Oct. 28	CINCINNATI
Nov. 4	OKLAHOMA
Nov. 11	at UCF
	at Houston
Nov. 25	BYU

•	•	۰	-	•	٠	-	•	-	-	•	-	-	•	۰	-	•	-	-	•	-	•	۰	-	•	۰	٠	-	۰	-	-	-	-	•
ı	١	1	ĺ	F		Г)	Ì	l	ı	١		ı		į	F		ı	1	٨	٠	Ī	١	ı	Ć	1	١	N	i	į	ς	١	

Sean Maguire - Assistant Director/Communications

Office	405-/44-6963
Email	sean.maguire@okstate.edu
Website	OKState.edu





Saturday, Nov. 4, 2023 | TBA Ames, Iowa (Jack Trice Stadium)

GENERA	INEO				
GENERA	IL HALO				
Landina					

Ames, Iowa
29,969
Cardinal & Gold
Big 12
(61,500 - Grass)
4-8
1-8 (10th)
None
ndy Wintersteen
Jamie Pollard
Matt Campbell
unt Union, 2002
-42 (8th Season)
6-1
50-46-6 (2022)

2023 SCHEDULE

Sept. 2	NORTHERN IOWA
Sept. 9	IOWA
Sept. 16	at Ohio
Sept. 23	OKLAHOMA STATE
Sept. 30	at Oklahoma
Oct. 7	TCU
Oct. 14	at Cincinnati
Oct. 28	at Baylor
Nov. 4	KANSAS
Nov. 11	at BYU
Nov. 18	TEXAS
Nov. 25	at Kansas State

MEDIA RELATIONS

Matt Shoultz -	 Assistant 	Athletics	Director/	/Communi	cations

Office	515-294-1393
Email	mshoultz@iastate.edu
Website	Cyclones.com





KANSAS STATE

Saturday, Nov. 18, 2023 | TBD

Lawrence, Kan. (David Booth Kansas Memorial Stadium)

			AI	INI	FO
u	EΝ	EК	ΑL	. IN	ru.

Location	Manhattan, Kan.
Enrollment	19,722
Colors	Purple and White
Connenence	DIG IZ
Stadium Bil	I Snyder Family Stadium
	(50,000 - FieldTurf)
2022 Record	10-4
2022 Conference Record	I/Finish 7-2 (1st)
Postseason	AllState Sugar Bowl
	(L, 20-45 vs. Alabama)
President	Richard Linton
Athletics Director	Gene laylor
Head Coach	Chris Klieman
Alma Mater	Northern Iowa, 1990
Record at Kansas Stat	te 30-20 (5th Season)
Record vs. Kansas	4-0
Series History/Last K	U leads, 66-49-5 (2022)

2023 SCHEDULE

TOTO OCCUEDOTE	
Sept. 2	SE MISSOURI STATE
Sept. 9	TROY
Sept. 16	at Missouri
Sept. 23	UCF
Oct. 6	at Oklahoma State
Oct. 14	at Texas Tech
Oct. 21	TCU
Oct. 28	HOUSTON
Nov. 4	at Texas
Nov. 11	BAYLOR
Nov. 18	at Kansas
Nov. 25	IOWA STATE

MEDIA RELATIONS

Ryan Lackey - Associate Athletics Director for Communications

Office	785-587-7865
Email	rlackey@kstatesports.com
Website	KStateSports.com





OKLAHOMA

Saturday, Oct. 28, 2023 | TBD

Lawrence, Kan. (David Booth Kansas Memorial Stadium)

GENERAL II	NFO		
Location		Norman,	Okla.
Enrollment		28	3,079
Colors		28 Crimson & C	ream
Stadium G	iaylord Fam	E nily - Oklahoma Mem	orial
		Stadium (80,126 - G	
2021 Record	<u>.</u>	v was	6-7
2021 Confere	nce Record	d/Finish 3-6 (T	-7th)
Postseason		Cneez-It	ROMI
President	(1	<u>., 32-35 vs. Florida S</u>	tate)
		Joseph Harro	oz Jr.
Athletics Dire	ector	Joseph Harro Joe Castig	lione
Head Coach		Dient vend	anies
Alma Mate	er Oklahoma	Kansas State,	
		6-7 (2nd Sea	1 0
Record vs. Series Histor		OU leads, 80-27-6 (2	0227
Series Histor	// rast	20 leaus, 80-27-6 (2	UZZ)

2	02	3 S	Cŀ	łE	D	U	L	E	
S	ept.	2							
_		0							

Sept. 2	ARKANSAS STATE
C 1 0	SMU
Sept. 16	at Tulsa
Sept. 23	at Cincinnati
Sept. 30	IOWA STATE
Oct. 7	vs. Texas (Dallas)
Oct. 21	UCF
	at Kansas
Nov. 4	at Oklahoma State
	WEST VIRGINIA
Nov. 18	at BYU
Nov. 24	TCU

MEDIA RELATIONS

Office	405-325-8227
Email	mhouck@ou.edu
Website	SoonerSports.com





TEXAS TECH

Saturday, Nov. 11, 2023 | TBA

Lawrence, Kan. (David Booth Kansas Memorial Stadium)

	_	AL		_
ΗN	FK	AΙ	INI	-()

Location	LUDDOCK, Texas
Enrollment	37,481
Colors	Scarlet & Black
Conference	Big 12
Stadium	Jones AT&T Stadium
	(60,454 - FieldTurf)
2022 Record	8-5
2022 Conference Record	I/Finish 5-4 (4th)
Postseason	TaxAct Texas Bowl
	W, 42-25 vs. Mississippi)
(VV, 42-25 VS. MISSISSIPPI)
President	Lawrence Schovanec
	Lawrence Schovanec Kirby Hocutt
President	Lawrence Schovanec Kirby Hocutt Joey McGuire
President Athletics Director	Lawrence Schovanec Kirby Hocutt Joey McGuire UT-Arlington, 1995
President Athletics Director Head Coach	Lawrence Schovanec Kirby Hocutt Joey McGuire
President Athletics Director Head Coach Alma Mater Record at Texas Tech Record vs. Kansas	Lawrence Schovanec Kirby Hocutt Joey McGuire UT-Arlington, 1995 8-2 (2nd Season) 1-0
President Athletics Director Head Coach Alma Mater Record at Texas Tech	Lawrence Schovanec Kirby Hocutt Joey McGuire UT-Arlington, 1995 8-2 (2nd Season)

2023 SCHEDULE

27 /01	Sept. 2	at Wyoming
37,481 Scarlet & Black	Sept. 9	OREGON
Big I2	Sept. 16	TARLETON STATE
Jones AT&T Stadium	Sept. 23	at West Virginia
(60,454 - FieldTurf) 8-5	Sept. 30	HOUSTON
/Finish 5-4 (4th)	Oct. 7	at Baylor
TaxAct Texas Bowl	Oct. 14	KANSAS STATE
W, 42-25 vs. Mississippi)	0-4-21	at BYU
Lawrence Schovanec Kirby Hocutt	Nov. 2	TCU
Joey McGuire	Nov. 11	at Kansas
UT-Arlington, 1995	Nov. 18	UCF
8-2 (2nd Season) 1-0	Nov. 24	at Texas
TTU leads, 22-2 (2022)		

MEDIA RELATIONS

Matt Dowdy - Assistant Athletics Director/Communications				
Office	806-834-4529			
Email	matthew.dowdy@ttu.edu			
Mohcito	ToyasTach com			





Saturday, Nov. 25, 2023 | TBD Cincinnati Ohio (Nippert Stadium)

GENERAL INFO

Location	Cincinnati, Ohio
Enrollment	47,916
Colors	Red & Black
Conference	Big 12
	dium (40,000 - FieldTurf)
2022 Record	9-4
	d/Finish 6-2 (T-2nd)
Postseason	Wasabi Fenway Bowl
<u> </u>	(L, 7-24 vs. Louisville)
President	Linda Livingstone John Cunningham
Athletics Director	John Cunningham
Head Coach	Scott Satterfield
	Appalachaian State, 1996
Record at Cincinnati	0-0 (1st Season)
Record vs. Kansas	0-0
Series History/Last	Series Tied 1-1 (1997)

2023 SCHEDULE

-	Sept. Z	EASTERN KENTUCKY
-	Sept. 9	at Pittsburgh
-	Sept. 16	MIAMI (OH)
_	Sept. 23	OKLAHOMA
-	Sept. 29	at BYU
-	Oct. 14	IOWA STATE
	Oct. 21	BAYLOR
-		BAYLOR at Oklahoma State
-	Oct. 28	
	Oct. 28	at Oklahoma State UCF at Houston
	Oct. 28 Nov. 4	at Oklahoma State UCF at Houston
	Oct. 28 Nov. 4 Nov. 11	at Oklahoma State UCF at Houston

MEDIA RELATIONS Zach Stipe - Associate AD, Communications & Strategic Brand Management

Office	513-556-9845
Email	zach.stipe@uc.edu
Website	GoBearcats.com

SERIES HISTORY

PPONENTS

BAYLOR Series: In Lawrence: In Waco:	Baylo	or lea	ds 18-4 ds 7-4 ds 11-0
9/18/1971	Lawrence	W	22-0
9/10/1988	Lawrence	L	14-27
9/23/1989	Waco	L	3-46
10/10/1998	Waco	L	24-31
11/6/1999	Lawrence	W	45-10
10/5/2002	Waco	L	32-35
10/18/2003	Lawrence	W	28-21
10/21/2006	Waco	L	35-36
10/13/2007	Lawrence	W	58-10
10/2/2010	Waco	L	7-55
11/12/2011	Lawrence (c	t) L	30-31
11/3/2012	Waco	L	14-41
10/26/2013	Lawrence	L	14-59
10/26/2013 11/1/2014	Waco	L	14-60
10/10/2013	Lawience		7-00
10/15/2016	Waco	L	7-49
11/4/2017	Lawrence	L	9-38
9/22/2018	Waco	L	7-26
9/22/2018 11/30/2019 9/26/2020	Lawrence	L	6-61
9/26/2020	Waco	L	14-47
9/18/2021	Lawrence	L	7-45
10/22/2022	14/200		27 75

BYU			
Series:	Kans	as le	ads 1-0
In Honolulu:	Kans	as le	ads 1-0
1992	Honolulu	W	23-20

10/22/2022 Waco

CINCINNATI Series: Tied 1-1 Kansas leads 1-0 Cincinnati leads 1-0 In Lawrence: In Cincinnati:

9/2/1995	Lawrence	W	23-18
9/20/1997	Cincinnati	L	7-34

HOUSTON

Series:	Kansas leads 4-0
In Lawrence:	Kansas leads 1-0
In Houston:	Kansas leads 2-0
In Fort Worth:	Kansas leads 1-0

9/1/1994	Houston	W	35-13
9/23/1995	Lawrence	W	20-13
12/23/2005	Fort Worth	W	42-13
9/17/22	Houston	W	48-30

In Lawrence: In Ames:	Kansas leads 51-45-6 Kansas leads 29-19-3 ISU leads 25-23-3			
10/15/1898	Lawrence	W	11-6	
10/14/1916	Ames	L	0-1	

10/15/1898	Lawrence	W	11-6
10/14/1916	Ames	L	0-13
10/27/1917	Lawrence	W	7-0
10/25/1919	Ames	T	0-0
10/23/1920	Lawrence	W	7-0
11/5/1921	Ames	W	14-7
10/11/1924	Lawrence	L	10-13
10/10/1925	Ames	L	0-20
10/27/1928	Lawrence	T	0-0
10/26/1929	Ames	W	33-0
10/25/1930	Lawrence	W	20-6
10/15/1932	Ames	W	26-0
11/18/1933	Lawrence	W	20-6
11/3/1934	Ames	T	0-0
11/23/1935	Lawrence	L	12-21
10/10/1936	Ames	L	7-21
10/16/1937	Lawrence	W	14-6
10/22/1938	Ames	L	7-21
10/7/1939	Lawrence	W	14-0
10/5/1940	Ames	L	0-7
10/25/1941	Lawrence	W	13-0
11/14/1942	Ames	L	13-20
10/9/1943	Lawrence	L	6-13
10/14/1944	Ames	L	0-25
10/6/1945	Lawrence	T	13-13

10/12/19	46	A	Ames		W	24-8
10/4/19	47		.awrer	ice	W	27-7
10/9/19	48		Ames		W	20-7
10/1/194 10/14/19	19		awrer	ice	L W	6-19 33-21
9/29/19	51 51		mes		W	53-33
10/11/19	51 52		.awrer Ames	ice	W	43-0
10/3/19	53 53		.awrer	e	W	23-0
10/9/19	54		mes	17.7	L	6-33
10/8/19	55		.awrer	ice	T	7-7
10/13/19	56		Ames		W	25-14
10/12/19	57		awrer	ice	L	6-21
10/11/19	58		Ames		W	7-0 7-0
10/31/19 10/8/19	59		.awrer Ames	ice	VV W	7-0 28-14
10/14/19	961		.awrer	e	W	21-7
10/13/19	62		Ames	17.7	W	29-8
10/12/19 10/10/19	63		awrer	ice	L	14-17
			Ames		W	42-6
10/9/19	65		awrer	ice	<u>L</u>	7-21 7-24
10/8/19	b6		mes		L W	/-24 28-14
10/28/19 10/26/19			.awrer Ames	ice	W	
10/25/19	969		\mes		<u>V</u> V	46-25 20-44
10/24/19	970		.awrer	ice	<u>-</u>	24-10
10/23/19	971		mes		L	24-40
10/28/19 10/27/19	972		.awrer	ice	L	8-34
10/27/19	973	<i>F</i>	Ames		W	22-20
10/26/1	974		awrer	ice	L W	6-22
10/18/19	1/5		mes		VV	21-10 17-31
11/6/197 10/29/1	0 977		.awrer Ames	ice		3-41
10/28/1	978	····	.awrer	e	<u>-</u>	7-13
10/28/19 10/20/19	979	1	mes		W	24-7
10/18/19	980		.awrer	nce	W	28-17
11/7/198 11/6/198	1		Ames		W	24-11
11/6/198	32		awrer	ice	W	24-17
10/8/19 10/6/19			mes		L W	35-38 33-14
10/0/19/			awrer Ames	ice	vv	21-22
10/11/19	86		awrer	nce		10-13
10/24/19 10/22/19	987		awrer		L	28-42
10/22/19	988	1	\mes		L	14-42
10/7/198	39		awrer	ice	L	20-24 34-34
10/6/19 10/19/19	90 101		mes		T W	41-0
10/13/13	92		awrer Ames	ice	W	50-47
10/17/19 10/16/19	93		awrer	nce	W	35-20
10/15/19	94		Ames		W	41-23
10/14/19	995		awrer	nce	W	34-7
11/2/199	6		Ames		W	34-31
11/1/199	7		awrer	nce	W	34-24
11/21/19 11/20/19			Ames Lawrer		L	20-23 31-28
11/18/20	000		mes	ice	·····	17-38
11/17/20	01	<u>:</u>	awrer	nce	<u>-</u>	7-49
8/31/20	02	F	Ames		L	3-45
11/22/20	003	L	awrer	ıce	W	36-7
10/30/2	00	4 /	Ames		L	7-13
11/26/20		L	awrer	ice (c	t)W	24-21
11/4/200 11/17/20			Ames		W	41-10 45-7
10/4/20			awrer Ames	ice	W	35-33
10/10/2			awrer	nce	W	41-36
10/30/2	010		Ames		L	16-28
11/5/20		F	Ames		L	10-13
11/17/20	12		awrer	nce	L	23-51
11/23/20			Ames		L W	0-34
11/8/20 10/3/20			.awrer Ames	ice	W	34-14 13-38
11/12/20			awrer	nce	<u>-</u>	24-31
10/14/2	017		Ames		<u>L</u>	0-45
11/3/20	18		awrer	nce	Ĺ	3-27
11/23/20)19		Ames		Ļ	31-41
11/31/20	20		awrer	nce	L	22-52
10/2/20			Ames		L	7-59
10/1/20	<u> </u>	L	awrer	ice	W	14-11

	V	/S. BI	G	12 0		
KANSAS STATE						
Series In Law	: /rence:	Kansas le Kansas l				
	nhattan:			28-28-3		
10/4/1	902	Lawrence	W	16-0		
10/3/1	903	Lawrence	W	34-0		
11/19/1	904	Manhattan	W	41-4		
11/25/	1905	Lawrence	W	28-0		
11/24/		Manhattan	L	4-6		
10/26/	/1907	Lawrence	W	29-10		
10/10/		Lawrence	W	12-6		
10/16/		Manhattan	W	5-3		
10/21/		Manhattan	W	6-0		
10/26/		Lawrence	W	19-6		
10/25/	/1913	Manhattan	\/\	26-0		

10/4/1902	Lawrence	W	16-0
10/3/1903	Lawrence	W	34-0
11/19/1904 11/25/1905	Manhattan	W	41-4 28-0
11/24/1906	Lawrence Manhattan	<u>vv</u>	4-6
10/26/1907	Lawrence	W	29-10
10/10/1908	Lawrence	W	12-6
10/16/1909	Manhattan	W	5-3
10/21/1911 10/26/1912	Manhattan	W	6-0
10/26/1912	Lawrence	W	19-6 26-0
10/25/1913 10/26/1914	Manhattan Lawrence	W	27-0
10/23/1915	Manhattan	w	19-7
10/28/1916	Lawrence	<u>;;</u>	0-0
11/3/1917	Manhattan	W	9-0
11/28/1918	Lawrence	W	13-7 16-3
11/1/1919	Lawrence	W	16-3
10/30/1920 10/29/1921	Manhattan	W W	14-0 21-7
10/28/1922	Lawrence Manhattan	<u>vv</u>	7-7
10/27/1923	Lawrence	<u>:</u>	0-0
10/18/1924	Manhattan	L	0-6
10/17/1925	Lawrence	L	7-14
10/16/1926	Manhattan	<u>L</u>	0-27
10/15/1927	Lawrence	L	2-13
10/20/1928 10/19/1929	Manhattan Lawrence	<u>vv</u>	7-0 0-6
10/18/1930	Manhattan	<u>L</u>	14-0
10/17/1931	Lawrence	<u>::</u>	0-13
11/19/1932	Manhattan	W	19-0
10/28/1933	Lawrence	L	0-6
10/20/1934	Manhattan	L	0-13
10/26/1935 10/24/1936	Lawrence	W	9-2 6-26
11/13/1937	Manhattan Lawrence	<u>-</u>	0-26
10/29/1938	Manhattan	<u>.</u>	27-7
11/3/1939	Lawrence	L	6-27
10/26/1940	Manhattan	L	6-27 0-20
11/15/1941	Lawrence	W	20-16
10/24/1942	Manhattan	W	19-7
10/30/1943 11/11/1944	Lawrence Manhattan	W	25-2 14-18
11/17/1945	Lawrence	W	27-0
11/16/1946	Manhattan	W	34-0
11/1/1947	Lawrence	W	55-0
11/13/1948	Manhattan	W	20-14
10/29/1949	Lawrence	W	38-0
11/18/1950 10/27/1951	Manhattan Lawrence	W W	47-7 33-14
11/1/1952	Manhattan	w	26-6
11/7/1953	Lawrence	L	0-7
10/30/1954	Manhattan	L	6-28
11/5/1955	Lawrence	L	0-46
11/3/1956 11/9/1957	Manhattan	W	20-15
11/1/1958	Lawrence Manhattan	W	13-7 21-12
10/17/1959	Lawrence	W	33-14
9/24/1960	Manhattan	W	41-0
11/11/1961	Lawrence	W	34-0
11/3/1962	Manhattan	W	38-0
11/2/1963	Lawrence	W	34-0
10/31/1964 10/30/1965	Manhattan Lawrence	W W	7-0 34-0
10/30/1903	Manhattan	<u>vv</u>	3-3
11/4/1967	Lawrence	<u>.</u>	17-16
11/16/1968	Manhattan	W	38-29
10/11/1969	Lawrence	W L	22-26
10/10/1970	Manhattan	W	21-15
10/9/1971 10/14/1972	Lawrence Manhattan	W L	39-13 19-20
10/14/1972	Lawrence	L	25-18
10/13/1973	Manhattan	vv	20-13
11/1/1975	Lawrence	W	28-0
10/23/1976	Manhattan	W	24-14
11/5/1977	Lawrence	W	29-21
11/18/1978	Manhattan	L	20-36 36-28
11/3/1979	Lawrence	W	30-28

11/1/1980	Manhattan	W	20-18
10/24/1981	Lawrence	W	17-14
10/23/1982	Manhattan	L	7-36
10/15/1983	Lawrence	W	31-3
10/13/1984	Manhattan	L	7-24
10/19/1985	Lawrence	W	38-7
10/18/1986	Manhattan	L	12-29
11/7/1987	Manhattan	T	17-17
11/5/1988	Lawrence	W	30-12
10/28/1989	Manhattan	W	21-16
10/27/1990	Lawrence	W	27-24
10/12/1991	Manhattan	L	12-16
10/10/1992	Lawrence	W	31-7
10/9/1993	Manhattan	L	9-10
10/6/1994	Lawrence	L	13-21
10/28/1995	Manhattan	L	7-41
11/9/1996	Lawrence	L	12-38
11/8/1997	Manhattan	L	16-48
10/31/1998	Lawrence	L	16-48 6-54
10/9/1999	Manhattan	L	9-50
10/7/2000	Lawrence	L	13-52
10/27/2001	Manhattan	L	6-40
11/2/2002	Lawrence	L	0-64
10/25/2003	Manhattan	L	6-42
10/9/2004	Lawrence	W	31-28
10/8/2005	Manhattan	L	3-12
11/18/2006	Lawrence	W	39-20
10/6/2007	Manhattan	W	30-24
11/1/2008	Lawrence	W	52-21
11/7/2009	Manhattan	L	10-17
10/14/2010	Lawrence	L	7-59
10/22/2011	Lawrence	L	21-59
10/6/2012	Manhattan	L	16-56
11/30/2013	Lawrence	L	10-31
11/29/2014	Manhattan	L	13-51
11/28/2015	Lawrence	L	14-45
11/26/2016	Manhattan	L	19-34
10/28/2017	Lawrence	L	20-30
11/10/2018	Manhattan	L	17-21
11/2/2019	Lawrence	L	10-38
10/24/2020	Manhattan	L	14-55
11/6/2021	Lawrence	L	10-35
11/26/2022	Manhattan	L	27-47

OKLAHOMA

Series:
In Lawrence:
In Norman:
Neutral Sites:

OU leads 80-27-6 OU leads 37-14-3 OU leads 42-13-3 OU leads 1-0-0

11/7/1903	Lawrence	W	17-5
10/21/1904	Norman	W	16-0
10/21/1905	Lawrence	W	34-0
10/20/1906	Lawrence	W	20-4
10/19/1907	Norman	W	15-0
10/17/1908	Lawrence	W	11-0
10/9/1909	Lawrence	W	11-0
11/12/1910	Norman	W	2-0
11/11/1911	Lawrence	L	0-3
11/2/1912	Lawrence	L	5-6
11/1/1913	Norman	L	7-21
10/31/1914	Lawrence	T	16-16
10/30/1915	Norman	L	14-23
11/4/1916	Lawrence	W	21-13
11/10/1917	Norman	W	13-6
11/9/1918	Lawrence	L	0-33
11/8/1919	Lawrence	T	0-0
11/6/1920	Norman	L	9-21
11/5/1921	Norman	L	7-24
11/4/1922	Lawrence	W	19-3
11/3/1923	Norman	W	7-3
11/15/1924	Lawrence	W	20-0
11/7/1925	Norman	T	0-0
11/11/1926	Lawrence	W	10-9
11/12/1927	Norman	L	7-26
11/17/1928	Lawrence	L	0-7
11/9/1929	Norman	W	7-0
11/15/1930	Lawrence	W	13-0
11/7/1931	Norman	L	0-10
10/8/1932	Lawrence	L	6-21
11/4/1933	Norman	L	0-20
10/27/1934	Lawrence	T	7-7

SERIES HISTORY VS. BIG 12 OPPONENTS

TCU leads 26-9-4

11/2/1935	Norman	W	7-0
10/17/1936	Lawrence	L	0-14
10/23/1937	Norman	W	6-3
10/15/1938	Lawrence	L	0-19
10/21/1939	Norman	L	7-27
10/9/1940	Lawrence	L	0-13
11/1/1941	Norman	·	0-38
10/17/1942	Lawrence	·	0-25
11/6/1943	Norman		13-26
			0.20
11/18/1944	Lawrence		0-20 7-39
10/20/1945	Norman	L	/-39
11/9/1946	Lawrence	W	16-13
10/18/1947	Norman	Τ	13-13
11/20/1948	Lawrence	L	7-60
10/15/1949	Norman	L	26-48
11/11/1950	Lawrence	L	13-33 21-33
10/20/1951	Norman	L	21-33
10/18/1952	Lawrence	L	20-42
10/17/1953	Norman	ī	0-45
10/16/1954	Lawrence		0-65
10/15/1955	Norman		6-44
10/13/1956	Lawrence		12-34
10/19/1957			0-47
10/19/1957	Norman		0-47
10/18/1958	Lawrence	<u>L</u>	
10/24/1959	Norman	_L	6-7
10/15/1960	Lawrence	T	13-13
10/21/1961	Norman	W	10-0
10/20/1962	Lawrence	L	7-13
10/19/1963	Norman	L	18-21 15-14
10/17/1964	Lawrence	W	15-14
10/16/1965	Norman	-i:	7-21
10/15/1966	Lawrence	·	0-35
11/18/1967	Norman		10-14
11/9/1968			23-27
	Lawrence		Z3-Z/
11/15/1969	Norman	<u>-</u>	15-31 24-28
11/14/1970	Lawrence	Ļ.,	24-28
11/13/1971	Norman	L	10-56
11/18/1972	Lawrence	L	7-31
11/17/1973	Norman	L	20-48
11/16/1974	Lawrence	L	14-45
11/8/1975	Norman	W	23-3
10/16/1976	Lawrence	L	10-28
10/1/1977	Norman	L	9-42
10/14/1978	Lawrence	- 	
11/10/1979	Norman		16-17 0-38
11/8/1980	Lawrence		19-21
10/17/1981			
10/1//1981	Norman	- <u>-</u>	7-45 14-38
10/16/1982	Lawrence	<u>-</u>	
10/29/1983	Norman	L	14-45
10/27/1984 11/2/1985	Lawrence	W	28-11
11/2/1985	Norman	L	6-48
11/1/1986	Lawrence	L	3-64
10/31/1987	Lawrence	L	10-71
10/29/1988	Norman	L	14-63
9/30/1989	Lawrence	L	6-45
	Norman	L	
9/29/1990 10/26/1991	Norman	L	17-31 3-41
10/24/1992	Lawrence	W	27-10
10/23/1993	Norman	Ľ	25-38
10/22/1994	Lawrence	- <u>-</u>	25-38 17-20
10/21/1995	Norman	W	38-17
10/5/1996		W	52-24
	Norman	W	20 17
10/4/1997	Lawrence		20-17
9/30/2000	Norman	L	16-34 10-38
10/13/2001	Lawrence	L	10-38
10/23/2004	Norman	L	10-41
10/15/2005	Kansas City, Mo	. L	3-19
10/18/2008	Norman	L	3-19 31-45
10/24/2009	Lawrence	L	13-35
10/15/2011	Lawrence	L	17-47
10/20/2012	Norman	L	7-52
10/19/2013	Lawrence	L	19-34
11/22/2014	Norman	L	7-44
10/31/2015	Lawrence	- 	7-62
10/29/2016	Norman	- 	3-56
11/18/2017			3-41
11/17/2018	Lawrence		
11/ 1// 4U10	Norman		40-55
10/5/2019	Lawrence		20-45
11/7/2020	Norman		9-62
10/23/2021	Lawrence	<u>.</u>	23-35
10/15/2022	Norman	<u>L</u>	42-52

OKLAHOMA Series: In Lawrence: In Stillwater:	OSU le OSU l	eads 2	0-30-3 22-16-1 8-14-2
10/13/1923	Lawrence	W	9-0
10/4/1924	Lawrence	L	0-3
10/3/1925	Lawrence	W	13-3
10/31/1931	Lawrence	L	7-13
11/2/1946	Lawrence	W	14-13
11/15/1947 10/30/1948	Stillwater	W	13-7
10/30/1948	Lawrence Stillwater	W	13-7 55-14
10/22/1949	Lawrence	vv	40-7
11/17/1951	Stillwater	W	27-12
11/15/1952	Lawrence	W	12-7
11/14/1953	Lawrence	L	14-41
11/13/1954	Stillwater	L	12-47
11/12/1955	Lawrence	W	12-7
10/26/1956	Stillwater	W	21-13
11/16/1957 11/15/1958	Lawrence Stillwater	W	13-7 3-6
11/14/1959	Lawrence	<u>L</u>	28-14
11/22/1960	Stillwater	W	14-7
10/28/1961	Lawrence	W	42-8
10/27/1962	Stillwater	W	36-17
10/26/1963	Lawrence	W	41-7
10/24/1964	Stillwater	W	14-13
10/23/1965	Lawrence	W	9-0
10/22/1966 10/21/1967	Stillwater Stillwater	<u>L</u>	7-10 26-15
10/19/1968	Lawrence	vv	49-19
11/1/1969	Lawrence	<u>v v</u>	25-28
10/31/1970	Stillwater	<u>-</u>	7-19
10/30/1971	Lawrence	L	10-17
11/4/1972	Stillwater	W	13-10
11/3/1973	Lawrence	Т	10-10
11/2/1974	Stillwater	<u>L</u>	10-10 13-24 19-35
10/25/1975 10/9/1976	Lawrence	<u>-</u>	14-21
10/9/1976	Stillwater Lawrence	<u>-</u>	0-21
10/21/1978	Stillwater	<u></u>	0-21 7-21
10/27/1979	Lawrence	L	17-30
10/25/1980	Stillwater	Т	14-14
10/10/1981	Lawrence	L	7-20
10/9/1982	Stillwater	Ţ	24-24
10/22/1983 10/20/1984	Lawrence	<u>L</u>	10-27
10/26/1985	Stillwater Lawrence		10-47
10/25/1986	Stillwater	···	10-17 6-24
11/14/1987	Lawrence	<u>-</u>	17-49
11/12/1988	Stillwater	L	24-63
11/4/1989	Lawrence	L	24-37
11/3/1990	Stillwater	W	31-30
11/2/1991	Stillwater	W	31-0
11/2/1992 10/30/1993	Lawrence	W	26-18 13-6
10/29/1994	Stillwater Lawrence	vv	24-14
11/18/1995	Stillwater	W	22-17
9/5/1998	Lawrence	<u>::</u>	28-38
11/13/1999	Stillwater	L	28-38 13-45
11/16/2002	Lawrence	L	20-55
11/15/2003	Stillwater	<u>L</u>	21-44
10/14/2006	Lawrence	L	33-42 43-28
11/10/2007 11/20/2010	Stillwater Lawrence	W L	14-48
10/8/2011	Stillwater	···	28-70
10/13/2012	Lawrence	<u>-</u>	14-20
11/9/2013	Stillwater	<u>-</u>	6-42
10/11/2014	Lawrence	L	20-27
10/24/2015	Stillwater	L	10-58
10/22/2016	Lawrence	Ļ	20-44
11/25/2017	Stillwater	<u>L</u>	17-58
9/29/2018 11/16/2019	Lawrence Stillwater	<u>L</u>	28-48 13-31
10/3/2020	Lawrence	<u>-</u>	7-47
10/30/2020	Stillwater	··· <u>-</u>	3-55
11/5/2022	Lawrence	W	37-16
		\	

	TCU
-3	Series:
5-1 2	In Lawrence:
-2	In Fort Worth Neutral Sites:
-0	
-0)-3 3-3	10/10/1942
3-3 -13 -13	10/10/1942 9/23/1944 9/22/1945 9/21/1946 9/20/1947 9/18/1948 9/17/1949 9/23/1950 9/22/1951
	9/22/1945
-13	9/21/1946
-13 -13 3-7 -14 0-7	9/20/1947
, , ,	9/18/1948
.14	0/17/10/10
1-7	0/27/1050
.12	0/22/1950
7	0/20/1052
/ 	0/10/1057
41 47	0/10/1054
4/	0/17/1000
17	9/1//1955
-15	9/22/1956
)-/ 	9/21/195/
-6	9/20/1958
-14	9/19/1959
1-7	9/17/1960
!-8	9/23/1961
-17	9/22/1962
-7 -13 7 6 -14 7 8 17	9/23/1950 9/22/1951 9/20/1952 9/20/1953 9/18/1953 9/18/1954 9/17/1955 9/22/1956 9/22/1956 9/20/1958 9/19/1959 9/17/1960 9/23/1963 9/23/1963 9/19/1964 9/18/1964 9/18/1993 9/17/1994 9/14/1995 9/16/1963 9/16/1963 9/16/1963 9/16/1963 9/16/1963 9/16/1963 9/16/1963 9/16/1963 9/16/1963 10/12/2013 10/12/2018 10/21/2018
-13 -0 -10	9/19/1964
-0	9/18/1982
10	9/10/1983
-15	9/17/1994
.19	9/14/1995
28	9/14/1996
.10	0/6/1007
-15 -19 -28 -19 -17	0/15/2012
10	9/15/2012
10	10/12/2013
10	11/15/2014
24 35	11/14/2015
35	10/8/2016
-21	10/21/2017
-21	10/27/2018
-21 -21	9/28/2019 11/28/2020
30	11/28/2020
-14	11/20/2021 10/8/2022
20	10/8/2022
24	
-14 20 24 27	TEXAS
47 -17 24 49	Series:
-17	In Lawrence:
24	In Austin:
49	11/23/1901 9/24/1938 11/16/1996 11/15/1997 11/11/2000
63	11/23/1901
37	9/24/1938
4()	11/16/1996
-0	11/15/1997
-0 -18	11/11/2000
 i-6	11/10/2001
5-6 -14 -17	11/17/2004
.17	11 /12 /2005
38	11/15/2008
36 45	11/21/2009
45	11/21/2009
55	10/29/2011 10/27/2012 11/2/2013
44	10/2//2012
42	0/27/2014
42 28	9/2//2014
48	
70	11/19/2015 11/11/2017
20	11/11/2017 11/23/2018
42	11/23/2018
27	10/19/2019
58	11/13/2021
44	10/19/2019 11/13/2021 11/19/2022
58	
48	
-31	
-31 47	
-31 47 55	

Series: In Lawrence:	TCU leads 26-9-4 TCU leads 12-7		
In Fort Worth:			12-2-2
Neutral Sites:			2-0-2
10/10/1942	Fort Worth	L	6-41
9/23/1944 9/22/1945	Kansas City, Mo). L	0-7
9/22/1945	Kansas City Mo) I	0-18
9/21/1946	Kansas City, Mo). T	0-0
9/20/1947	Kansas City, Mo). T	0-0
9/18/1948	Lawrence	L	13-14
9/17/1949	Lawrence	L	0-28
9/23/1950	Lawrence	L/	7-14
9/22/1951	Fort Worth	W	27-13
9/20/1952	Lawrence	W	13-0
9/19/1953	Fort Worth	L	0-13
9/18/1954	Lawrence	L	6-27
9/17/1955	Fort Worth	L	14-47
9/22/1956	Lawrence	L	0-32
9/21/1957	Fort Worth	Ť	13-13
9/20/1958	Lawrence	L	0-42
9/19/1959	Fort Worth	L	7-14
9/17/1960	Lawrence	W	21-7
9/23/1961	Fort Worth	L	16-17
9/22/1962	Lawrence	L	3-6
9/21/1963	Fort Worth	L	6-10
9/19/1964	Lawrence	W	7-3
9/18/1982	Lawrence	W	30-19
9/10/1983	Fort Worth	T	16-16 21-31
9/17/1994	Fort Worth	L	21-31
9/14/1995	Lawrence	W	38-20
9/14/1996	Fort Worth	W	52-17
9/6/1997	Lawrence	W	17-10
9/15/2012	Lawrence	L	6-20 17-27
10/12/2013	Fort Worth	L	17-27
11/15/2014	Lawrence	L	30-34
11/14/2015	Fort Worth	L	17-23 23-24
10/8/2016	Lawrence	L	23-24
10/21/2017	Fort Worth	L	0-43
10/27/2018	Lawrence	W.	27-26
9/28/2019	Fort Worth	L	14-51
11/28/2020	Lawrence	L	23-59
11/20/2021	Fort Worth	L	28-31
10/8/2022	Lawrence	<u>L</u>	31-38
TEXAS			

Series: In Lawrence: In Austin:	Texas leads 17-4 Texas leads 8-3 Texas leads 9-1		
11/23/1901	Lawrence	W	12-0
9/24/1938	Lawrence	W	19-18
11/16/1996	Lawrence	L	17-38
11/15/1997	Austin	L	31-45
11/11/2000		L	16-51
11/10/2001		L	0-59
11/13/2004	Lawrence	L	23-27
11/12/2005	Austin	L	14-66
11/15/2008		L	7-35
11/21/2009		L	20-51
10/29/2011	Austin	L	0-43
10/27/2012		L	17-21
11/2/2013		L	13-35
9/27/2014		L	0-23
11/7/2015		L	20-59
11/19/2016		W	24-21
11/11/2017			27-42
11/23/2018			
10/19/2019			
11/13/2021			57-56
11/19/2022	Lawrence	L	14-55

Series: In Lawrence:

In Lubbock:	ock: Texas Tech leads 11-1		
9/18/1965	Lubbock L	7-28	
9/17/1966	Lawrence L	7-23	
9/20/1969	Lubbock L	22-28	
9/19/1970	Lawrence L	0-23	
10/12/1996	Lawrence L	7-30	
10/11/1997	Lubbock L	7-17	
10/28/2000	Lawrence L	39-45	
10/6/2001	Lubbock (ot) W	34-31	
9/25/2004	Lawrence L	30-31	
10/1/2005	Lubbock L	17-30	
10/25/2008	Lawrence L	21-63	
10/31/2009	Lubbock L	21-42	
10/1/2011	Lawrence L	34-45	
11/10/2012	Lubbock (2ot)L	34-41	
10/5/2013	Lawrence L	16-54	
10/18/2014	Lubbock L	21-34	
10/17/2015	Lawrence L	20-30	
9/29/2016	Lubbock L	19-55	
10/7/2017		19-65	
10/20/2018		16-48	
10/28/2019		37-34	
12/5/2020			
10/16/2021	Lawrence L		
11/12/2022	Lubbock L	28-43	

Texas Tech leads 22-2

Texas Tech leads 11-1

WEST VIRGINIA

Series:	WVU leads 10
In Lawrence:	WVU leads 4
In Morgantown:	WVU leads 6

11/8/1941	Morgantown	L	0-21
12/1/2012	Morgantown	L	10-59
11/16/2013	Lawrence	W	31-19
10/4/2014	Morgantown	L	14-33
11/21/2015	Lawrence	L	0-49
11/5/2016	Morgantown	L	21-48
9/23/2017	Lawrence	L	34-56
10/6/2018	Morgantown	L	22-38
9/21/2019	Lawrence	L	24-29
10/17/2020	Morgantown	L	17-38
11/27/2021	Lawrence	L	28-34
9/10/2022	Morgantown (OT)	W	55-42

SERIES HISTORY

APP			

Series:	Kar	isas lea	ds 1-0
In Lawrence:	Kar	isas lea	ds 1-0
2005	Lawrence	W	36-8

ARIZONA

Series:	Kansas leads 3-2-1		
In Lawrence:	Arizo	na lead	s 1-0-1
In Tuscon:	Kansas leads 3-		
1936	Lawrence	T	0-0
1937	Tuscon	L	7-9
1947	Tuscon	W	54-28
1949	Tucson	W	46-0
1965	Lawrence	L	15-23
1966	Tuscon	W	35-13

ARKANSAS

Series:	Kansa	as lea	ds 2-1
In Lawrence:	Kansa	is lead	ds 1-0
In Little Rock:	Kansa	is lead	ds 1-0
in Memphis:	Arkansa	is lead	ds 1-0
1905	Little Rock	W	6-0
1906	Lawrence	W	37-5
12/28/2022	Memphis (3ot)L	53-55

ARKANSAS STATE

Series:	Kan	sas lea	ads 1-0
In Lawrence:	Kan	sas lea	ads 1-0
1981	Lawrence	W	17-16

ARM'

Series:	Army	leads	1-0
In West Point:	Army	leads	1-0
1922	West Point L	_ ()-13

AUBURN

Series.	Auk	ourn rea	ius 2-0
In Auburn:	Aub	ourn lea	ds 2-0
1987	Auburn	L	0-49
1988	Auburn	L	7-56

BAKER

Series:	Kansa	as lead	s 6-3-1
In Lawrence:	Kans	as lead	ls 5-1-1
in Baldwin:	Ba	aker le	ads 2-1
1890	Baldwin	L	9-22
1890	Lawrence	W	14-12
1891	Baldwin	W	18-4
1891	Lawrence	W	8-0
1892	Baldwin	L	0-18
1893	Lawrence	L	12-14
1910	Lawrence	W	21-0
1911	Lawrence	T	0-0
1918	Lawrence	W	20-6

BALL STATE

Series:	Kan	sas lea	ads 2-0
In Lawrence:	Kan	sas lea	ads 2-0
1992	Lawrence	W	62-10
1996	Lawrence	W	35-10

BOSTON

Series:	Kar	ısas lea	ids 2-0
In Lawrence:	Kar	nsas lea	ads 1-0
In Boston:	Kar	nsas lea	ads 1-0
1959	Lawrence	W	28-7
1962	Boston	W	14-0

BOSTON COLLEGE

Series:		Kans	as ie	ads I-U
In Chestnut H	lill:	Kans	as le	ads 1-0
9/13/2019	Chestn	ut Hill	W	48-24

BOWLING GREEN

Series:	Bowling Green leads 1-0
In Lawrence:	Bowling Green leads 1-0
2002	Lawrence I 16-39

CALIFORNIA

Series: In Lawrence: In Berkeley		Cal leads 3-2 Tied 1-1 Cal leads 2-1		
1961	Berkeley	W	53-7	
1962	Lawrence	W	33-21	
1965	Berkeley	L	0-17	
1988	Berkeley	L	21-52	
1992	Lawrence	L	23-27	

CAL STATE-NORTHRIDGE

Series:			ds 1-0
In Lawrence:	Kan	sas lea	ıds 1-0
1999	Lawrence	W	71-14

CENTRAL MICHIGAN

Kansas leads 3-1			
	Kansas leads 2-		
sant:	Kan	sas le	ads 1-0
Lawrei	nce	W	52-7
Lawre	nce	W	24-10
Lawre	nce	L	27-45
Mt. Ple	asant	W	31-7
	Lawrei Lawrei Lawrei	Kan sant: Kan Lawrence Lawrence Lawrence	Kansas le sant: Kansas le Lawrence W Lawrence W Lawrence L

COASTAL CAROLINA

Series:	Coastal Caro	lina lea	ads 3-0
In Lawrence:	Coastal Caro	lina lea	ads 2-0
In Conway:	Coastal Card	olina le	ads 1-0
9/7/2019	Lawrence	L	7-12
9/12/2020	Lawrence	L	23-38
9/10/2021	Conway	· · · · · · · · · · · · · · · · · · ·	22-49

Colorado leads 42-25-3

COLORADO

In Lawrence:	Colorado leads 17-16-3				
In Boulder:	Colorado leads 24-9 Colorado leads 1-0				
In Denver: 1903			12-11		
1903	Boulder	W T			
	Lawrence		6-6		
1905	Denver	L	0-15		
1906	Lawrence	W	16-0		
1922	Lawrence	W	39-6		
1934	Lawrence	<u>T</u>	0-0		
1935	Boulder	W	12-6		
1948	Lawrence	W	40-7		
1949	Boulder	L	12-13		
1950	Lawrence	W	27-21 27-35		
1951	Boulder	L	27-35		
1952	Lawrence	W	21-12		
1953	Boulder	W	27-21 0-27		
1954	Lawrence	L	0-27		
1955	Boulder	L	0-12		
1956	Boulder	L	25-26		
1957	Lawrence	W	25-26 35-34		
1958	Boulder	Ľ	0-31		
1959	Boulder		0-31 14-27		
1960	Lawrence	W	34-6		
1961	Boulder	L	19-20		
1962	Lawrence	W	35-8		
1963		vv	43-14		
1964	Lawrence	vv W	10-7		
	Lawrence	VV	14 21		
1965	Boulder	<u>-</u>	14-21		
1966	Lawrence	<u></u>	18-35 8-12		
1967	Boulder	L	8-12		
1968	Lawrence	W	27-14		
1969	Lawrence	L	14-17		
1970	Boulder	L	29-45		
1971	Lawrence	L	14-35 8-33		
1972	Boulder	L	8-33		
1973	Lawrence	W	17-15		
1974	Boulder	L	16-17 21-24		
1975	Lawrence	L	21-24		
1976	Boulder	L	17-40 17-17		
1977	Lawrence	Т	17-17		
1978	Boulder	L	7-17		
1979	Lawrence	<u>.</u>	17-31 42-3		
1980	Boulder	W	42-3		
1981	Lawrence	W	27-0 3-28 23-34		
1982	Boulder	····· <u>†*</u> ····	3-28		
1983	Lawrence	···	27_7/		
1303	rawience	L	23-34		

1986	Boulder	L	10-17
1987	Boulder	L	10-35
1988	Lawrence	L	9-21
1989	Boulder	L	17-49
1990	Lawrence	L	10-41
1991	Boulder	L	24-30
1992	Lawrence	L	18-25
1993	Boulder	L	14-38
1994	Lawrence	L	26-51
1995	Boulder	W	40-24
1996	Lawrence	L	7-20
1997	Boulder	L	6-42
1998	Lawrence	W	33-17
1999	Boulder	L	17-51
2000	Lawrence	W	23-15
2001	Boulder	L	16-27
2002	Lawrence	L	29-53
2003	Boulder	L	47-50
2004	Lawrence	L	21-30
2005	Boulder	L	13-44
2006	Lawrence	W	20-15
2007	Boulder	W	19-14
2008	Lawrence	W	30-14
2009	Boulder	L	30-34
2010	Lawrence	W	52-45

COLORADO STATE

COLORA	DUSIALE		
Series:	Kans	as lea	ds 4-0
In Lawrence	e: Kans	as lea	ds 3-0
In Fort Col	lins: Kans	sas lea	ads 1-0
1931	Lawrence	W	27-6
1939	Fort Collins	W	7-0
1940	Lawrence	W	26-0
1993	Lawrence	W	24-6

CREIGHTON

011210111011				
Series:	Kansas leads 3-0			
In Lawrence:	Kansas leads 1-0			
In Omaha:	Kar	isas lea	ds 2-0	
1923	Lawrence	W	6-0	
1930	Omaha	W	26-0	
1933	Omaha	W	14-0	

DENVER

Series: In Denver:		sas lead sas lead	
1932	Denver		
1942	Denver		
1943	Denver	L	6-19
1944	Denver	T	14-14
1945	Denver	W	20-19
1946	Denver	W	21-13
1947	Denver	W	9-0
1948	Denver	W	40-0
1950	Denver	W	46-6

DRAKE

Series:	Kansas leads 10-6-1			
In Lawrence:	Kansas leads 8-2			
In Des Moines:	Drake	lead	ls 2-4-1	
1899	Lawrence	W	29-5	
1910	Des Moines	W	6-0	
1911	Lawrence	W	11-3	
1912	Des Moines	L	0-6	
1913	Lawrence	W	11-0	
	Des Moines	W	32-7	
	Lawrence	W	30-7	
1920	Lawrence	W	7-3	
1921	Lawrence	L	7-15	
1922	Des Moines	L	0-6	
1923	Lawrence	W	17-0	
1924	Des Moines	T	6-6	
1925	Lawrence	L	0-7	
1926	Des Moines	L	0-13	
1927	Lawrence	W	7-6	
1939	Des Moines	L	6-12	
1940	Lawrence	W	20-6	

SERIES HISTORY BY CONFERENCE

AMERICAN	G	٧v		I FIRSI/ LASI
Florida Atlantic	1	1	0	0 2005/2005
Memphis	2	0	2	0 2015/2016
North Texas	3	3	0	0 1979/1998
Rice	3	1	2	0 1961/2013
SMU	6	2	4	0 1952/2000
Temple	1	0	1	0 1941/1941
Tulane	1	1	0	0 1958/1958
Tulsa	10	5	5	0 1933/2004
JAB	4	4	0	0 1994/2000
South Florida	2	·1	1	0 2006/2008
Totals	33	18	15	0 1933/2013
	_			

ATLANTIC COAST	G	W	L	TFIRST/LAST
Boston College	1	1	0	0 2019/2019
Duke	4	2	2	0 2009/2022
Florida State	7	2	5	0 1971/1993
Georgia Tech	3	1	2	0 1947/2011
Louisville	3	0	3	0 1980/1990
Miami (Fla.)	4	0	4	0 1957/1990
North Carolina	2	0	2	0 1984/1986
North Carolina St.	2	0	2	0 1973/2003
Pittsburgh	3	0	3	0 1975/1980
Syracuse	8	4	4	0 1959/1980
Virginia	2	0	2	0 1990/1991
Virginia Tech	1	1	0	0 2007/2007
Totals	40	11	29	0 1947/2022

BIG TEN	G	W	L	TFIRST/LAST
Illinois	5	2	3	0 1892/1968
Indiana	2	1	1	0 1967/1968
lowa	10	7	3	0 1891/1960
Michigan	3	0	3	0 1893/1979
Michigan State	6	1	5	0 1934/1994
Minnesota	7	4	3	0 1893/2008
Nebraska	117	23	91	3 1892/2010
Northwestern	2	0	2	0 2003/2004
Penn State	1	0	1	0 1969/1969
Rutgers	2	1	1	0 2015/2018
Wisconsin	6	2	4	0 1901/1976
Totals	161	41	117	3 1891/2018

BIG 12	G	W	L	TFIRST/LAST
Baylor	22	4	18	0 1971/2022
BYU	1		0	0 1992/1992
Cincinnati	2	1	1	0 1995/1997
Houston	4	4	0	0 1994/2022
Iowa State	102	51	45	6 1898/2022
Kansas State	120	65	50	5 1902/2022
Oklahoma	113	27	80	6 1903/2022
Oklahoma State	73	30	40	3 1923/2022
TCU	39	9	26	4 1942/2022
Texas	21	4	17	0 1901/2022
Texas Tech	24	2	22	0 1965/2022
West Virginia	12	2	10	
Totals	533	200	309	241898/2022

G	W	L	TFIRST/LAST
2	2	0	0 2007/2008
e 1	1	0	0 2003/2003
4	3	1	0 1987/2013
e3	2	1	0 1988/2010
1	1	0	0 2006/2008
2	1	1	0 2009/2010
1		0	0 2009/2009
14	11	4	0 1961/2013
	2 e1 4 e3 1 2	2 2 e1 1 4 3 e3 2 1 1 2 1	2 2 0 e1 1 0 4 3 1 e3 2 1 1 1 0 2 1 1

	_		0 1022/1022
6	1	4	1 1904/1999
7	1	5	1 1904/1999
G	W	L	TFIRST/LAST
2	2	0	0 1992/1996
1	0	1	0 2002/2002
4	3	1	0 2007/2018
	. <u>2</u> .	2 2	G W L 2 2 0 1 0 1

MOUNTAIN WEST	G	W	L	TFIRST/LAST
Totals	19	10	9	0 1967/2018
Toledo	4	3	1	0 1991/2007
Ohio	3	0	3	0 1967/2017
Northern Illinois	3	1	2	0 1983/2012
Kent State	2	1	1	0 1987/1989
Central Michigan	4	3	1	0 2007/2018
bowiing Green	- 1	U	- 1	0 2002/2002

Colorado State	4	4	0	0 1931/1993
Hawaii	1	1	0	0 1985/1985
New Mexico	3	2	1	0 1968/1970
San Diego State	1	0	1	0 1999/1999
UNLV	2	1	1	0 2002/2003
Utah State	1	1	0	0 1986/1986
Wyoming	6	4	1	1 1961/2003
Totals	18	13	4	1 1931/2003

SOUTHEASTERN	G	W	L	TF	IRST/LAS
Arkansas	3	2	1	0	1905/2022
Auburn	2	0	2	0	1987/1988
Kentucky	4	3	0	1	1975/1982
Mississippi State	1	0	1	0	1981/198
Missouri	120	55	56	9	1891/201
Tennessee	2	0	2	0	1973/1974
Texas A&M	11	2	9	Ó	1974/201
Vanderbilt	2	1	1	0	1984/198
Totals	145	63	72	10	1891/2022

SUN BELT	G	W	L		RST/L/	
Appalachian Sta	te1	1	0	02	005/20	
Arkansas State	1	1	0	0	1981/1	
Coastal Carolina	3	0	3		2019/2	
Louisiana Monro	e 1	1	0		006/20	
Totals	6	3	3	0	1981/2	021

PAC-12	G	w	L	NFERENCE TFIRST/LAST
Arizona	6	3	2	1 1936/1966
California	5	2	3	0 1961/1992
Colorado Oregon	70 2	24 1	43	
Oregon State			2	0 1957/1992
Southern Cal.	1	·j	0	0 1983/1983
Stanford	7	0	1	0 1967/1967
UCLA	7	2	<u>;</u> 5 2	() 1953/7001
Utah Washington	-4	∠	{	0 1950/1996
Washington St.	ģ	··· 7 ··	··· <u>:</u> -··	0 1978/1978 0 1955/1977
Totals	112	46	61	5 1903/2010
ATLANTIC 10	G	w	L	TFIRST/LAST
Villanova	1	0	1	0 1940/1940
Totals	i	ö	i i	0 1940/1940 0 1940/1940
BIG SKY	G	W	L	TFIRST/LAST
Montana State Northern Colorado	1		0	0 1989/1989 0 2009/2009
Totals	2	2	ŏ	0 1989/2009
	_		-	,
COLONIAL ATHLETIC	G	W	L	TFIRST/LAST
Rhode Island Fotals	-1		<u>0</u>	0 2016/2016 0 2016/2016
IOtals		'	U	0 2010/2010
VY	G	W	L	TFIRST/LAST
Pennsylvania	1	0	1	0 1930/1930
Totals	1	0	1	0 1930/1930
MISSOURI VALLEY	G	w	L	TFIRST/LAST
llinois State	1	1	0	0 1998/1998
ndiana State	3	3	0	0 1985/2019
ndiana State Missouri State	2	2	0	0 2001/2002
North Dakota St.	11	0	1	0 2010/2010
South Dakota South Dakota St.	3	<u>3</u> 2	0	0 1998/1998 0 1985/2019 0 2001/2002 0 2010/2010 0 1900/2021 0 1947/2015
Southern Illinois	3	<u>2</u>	···¦···	0 1986/2000
Totals	16	14	<u>ž</u>	0 1947/2021
	_			TEIDOT /: 10-
OHIO VALLEY	G	W	0	TFIRST/LAST 0 1985/1985
Eastern Illinois SE Missouri State	1 2	2	6	02012/2017
Tennessee Tech	1	1	0	0 2022/2022
lotals	4	4	0	0 1985/2022
PIONEER	G	w	L	
Drake	17	10	6	TFIRST/LAST 1 1899/1940
Totals	17	10	6	1 1899/1940
	_	***		
Nostern Carolina	G	W	L	TFIRST/LAST
Nestern Carolina Totals		<u> </u>	<u>0</u>	0 1993/1993 0 1993/1993
otais		•	U	0 1333/1333
SOUTHLAND	G	W	L	TFIRST/LAST
McNeese State	1	1	0	0 2011/2011
Nicholls State Northwestern State	1	0	0	0 2018/2018
ioi tiiwesteiii Stdtt	: ¦			0 2006/2006 0 2007/2007 0 2006/2018
E Louisiana			ř	0 2006/2018
SE Louisiana Iotals	4	3		
fotals	4	-	-	
Totals OTHERS	G	w	L	TFIRST/LAST
Totals OTHERS Abilene (Kan.)	G	w	L	TFIRST/LAST 0_1896/1896
OTHERS Abilene (Kan.) Ainsworth Medica	G l	w 1	L 0	TFIRST/LAST .0. 1896/1896 .0. 1898/1898
otals Others Abilene (Kan.) Ainsworth Medica Baker	G	W 1 60	L .0 0 3	TFIRST/LAST .0. 1896/1896 .0. 1898/1898 .1. 1890/1918 .1. 1901/1901
otals OTHERS Abilene (Kan.) Ainsworth Medica Baker Beloit (Kan.) Boston	G .1101012	W 16602	L 003 00	TFIRST/LAST01896/189601898/189811890/191811901/190101959/1962
otals OTHERS Abilene (Kan.) Ainsworth Medica Baker Beloit (Kan.) Soston	G .1101012	W 16602	L 003 00	TFIRST/LAST01896/189601898/189811890/191811901/190101959/1962
Totals OTHERS Abilene (Kan.) Ainsworth Medical Baker Beloit (Kan.) Boston Cal State Northridg	G .1 10 1 2 e1	W 1160213	L 0 0 3 0 0	TFIRST/LAST 0. 1896/1896 0. 1898/1898 1. 1890/1918 1. 1901/1901 0. 1959/1962 0. 1999/1999 0. 1923/1933
Totals OTHERS Abilene (Kan.) Ainsworth Medical Baker Beloit (Kan.) Boston Cal State Northridg	G .1 10 1 2 e1	W 1160213	L 0 0 3 0 0	TFIRST/LAST 0. 1896/1896 0. 1898/1898 1. 1890/1918 1. 1901/1901 0. 1959/1962 0. 1999/1999 0. 1923/1933
OTHERS Abilene (Kan.) Abisworth Medica Baker. Beloit (Kan.) Baston. Beloit Expensive Northridg Treighton Denver. Denver. Atbletic Cl. Doane	4 G 1.1.10 .1.2 e13 .9	W 11602 1362	L 0 0 3 0 0 0 0	TFIRST/LAST 0. 1896/1896 0. 1898/1898 1. 1890/1918 1. 1901/1901 0. 1959/1962 0. 1999/1999 0. 1923/1933 1. 1932/1950 0. 1892/1896 0. 1894/1896
OTHERS Abilene (Kan.) Alinsworth Medica Baker Beloit (Kan.) Boston Cal State Northridg Creighton Denver Denver Denver Denuer Denuer Denuer Denuer Denuer Denuer Denuer Denuer	G 1.1.10.1.2.e1.3.9.lb3.3.1	W 1160 213 62	L 0 .0 .3 .0 .0 .0 .0 .2 .1	TFIRST/LAST 0. 1896/1896 0. 1898/1898 1. 1890/1918 1. 1901/1901 0. 1959/1962 0. 1999/1999 0. 1923/1933 1. 19332/1950 0. 1892/1896 0. 1894/1890 0. 1905/1905
OTHERS Abilene (Kan.) Ainsworth Medica Jaker Beloit (Kan.) Jasoton Jasoton Jasoton Jeloit (Kan.) Jenyer Jenyer Jenyer Jenyer Jenyer Jenyer	G 1.1.10.1.2.e1.3.9.lb3.3.1	W 1160 213 62	L 0 .0 .3 .0 .0 .0 .0 .2 .1	TFIRST/LAST 0. 1896/1896 0. 1898/1898 1. 1890/1918 1. 1901/1901 0. 1959/1962 0. 1999/1999 0. 1923/1933 1. 19332/1950 0. 1892/1896 0. 1894/1890 0. 1905/1905
OTHERS Abilene (Kan.) Ainsworth Medica Jaker Beloit (Kan.) Jasoton Jasoton Jasoton Jeloit (Kan.) Jenyer Jenyer Jenyer Jenyer Jenyer Jenyer	G 1.1.10.1.2.e1.3.9.lb3.3.1	W 1160 213 62	L 0 .0 .3 .0 .0 .0 .0 .2 .1	TFIRST/LAST 0. 1896/1896 0. 1898/1898 1. 1890/1918 1. 1901/1901 0. 1959/1962 0. 1999/1999 0. 1923/1933 1. 19332/1950 0. 1892/1896 0. 1894/1890 0. 1905/1905
Totals THERS Abilene (Kan.) Linsworth Medica Baker. Beloit (Kan.) Boston Lai State Northridg Treighton Denver Penyer Atbletic Cli Daane Trury Truporia State Truporia State Total Rilev (Kan.)	G 11012e133331a5181	W 1	L 0.0.0.3.3.0.0.0.0.0.0.0.0.0.0.0.0.0.0.0	TFIRST/LAST 0. 1896/1896 1. 1899/1918 1. 1899/1918 1. 1901/1901 0. 1959/1999 0. 1923/1933 1. 1932/1950 0. 1892/1896 0. 1894/1896 0. 1905/1905 0. 1903/1914 1. 1895/1929
Totals THERS Abilene (Kan.) Linsworth Medica Baker. Beloit (Kan.) Boston Lai State Northridg Treighton Denver Penyer Atbletic Cli Daane Trury Truporia State Truporia State Total Rilev (Kan.)	G 11012e133331a5181	W 1	L 0.0.0.3.3.0.0.0.0.0.0.0.0.0.0.0.0.0.0.0	TFIRST/LAST 0. 1896/1896 1. 1899/1918 1. 1899/1918 1. 1901/1901 0. 1959/1999 0. 1923/1933 1. 1932/1950 0. 1892/1896 0. 1894/1896 0. 1905/1905 0. 1903/1914 1. 1895/1929
Totals DTHERS Abilene (Kan.) Alinsworth Medica Baker. Beloit (Kan.) Boston. Lal State Northridg Creighton Denver. Denver. Athletic Cli Odane. Drury. College of Empori Emporia State. Fort Riley (Kan.). Beorge Washingto Blasco (Kan.).	G. 110102	W 1	L 003 00 00 00 00	TFIRST/LAST 0. 1896/1896 0. 1898/1898 1. 1890/1918 1. 1901/1901 1. 1901/1901 0. 1955/1962 0. 1999/1992 0. 1923/1933 1. 1932/1950 0. 1892/1896 0. 1905/1905 0. 1903/1914 1. 1895/1929 0. 1943/1943 0. 1933/1944 0. 1897/1897
Totals DTHERS Abilene ((Kan.). Ainsworth Medica Saker. Seloit (Kan.). Als State Northridg Treighton Jenver. Jenver, Atbletic Cli Joane Drury. Jollege of Empori Emporia, State. Ort Riley (Kan.). Jenren Mashingto Jaskeu ((Kan.). Jenseu (Kan.). Jenrinnell ((Kan.). Jenseu (Kan.).	4 G. 1101	W 1	L 0 0 0 0 0 0 0 0 0 0 0 0 0 0 0 0 0 0 0	TFIRST/LAST 0. 1896/1896 0. 1898/1898 1. 1890/1918 1. 1901/1901 0. 1959/1962 0. 1999/1999 0. 1923/1933 1. 19332/1950 0. 1892/1896 0. 1903/1914 1. 1895/1929 0. 1943/1943 0. 1893/1949 0. 1897/1897 0. 1925/1939
OTHERS Abilene (Kan.) Linsworth Medica Baker. Beloit (Kan.) Boston Bosto	G 1 11 10 11 2 e1 3 3 3 1 18 11 18 11 11 11 11 11 11 11 11 11 1	W 1	L 0 0 0 3 0 0 0 0 0 0 0 0 0 0 0 0 0 0 0	TFIRST/LAST 0. 1896/1896 0. 1898/1898 1. 1890/1918 1. 1901/1901 1. 1901/1901 1. 1901/1901 1. 1901/1901 1. 1932/1950 0. 1932/1933 1. 1932/1950 0. 1892/1896 0. 1905/1905 0. 1903/1914 1. 1895/1929 0. 1943/1943 0. 1837/1897 0. 1895/1928
OTHERS Abilene (Kan.) Linsworth Medica Baker. Beloit (Kan.) Boston Bosto	G 1 11 10 11 2 e1 3 3 3 1 18 11 18 11 11 11 11 11 11 11 11 11 1	W 1	L 0 0 0 3 0 0 0 0 0 0 0 0 0 0 0 0 0 0 0	TFIRST/LAST 0. 1896/1896 0. 1898/1898 1. 1890/1918 1. 1901/1901 1. 1901/1901 1. 1901/1901 1. 1901/1901 1. 1932/1950 0. 1932/1933 1. 1932/1950 0. 1892/1896 0. 1905/1905 0. 1903/1914 1. 1895/1929 0. 1943/1943 0. 1837/1897 0. 1895/1928
OTHERS Abilene (Kan.) Linsworth Medica Baker. Beloit (Kan.) Boston Bosto	G 1 11 10 11 2 e1 3 3 3 1 18 11 18 11 11 11 11 11 11 11 11 11 1	W 1	L 0 0 0 3 0 0 0 0 0 0 0 0 0 0 0 0 0 0 0	TFIRST/LAST 0. 1896/1896 0. 1898/1898 1. 1890/1918 1. 1901/1901 1. 1901/1901 1. 1901/1901 1. 1901/1901 1. 1932/1950 0. 1932/1933 1. 1932/1950 0. 1892/1896 0. 1905/1905 0. 1903/1914 1. 1895/1929 0. 1943/1943 0. 1837/1897 0. 1895/1928
Totals DTHERS Abilene (Kan.) Abilene (Kan.) Alstate Northridg Treighton. Denver Jenver Athletic Cli Joane Drucy College of Empori Emporia State Treighton. Jenver (Kan.) Jenver Athletic Cli Joane	G.11012	W 1	L 0 0 3 0 0 0 0 0 0 0 0 1 1 1 0 0 0 0 0 0 0 0 0 0 0 0 0	TFIRST/LAST 0. 1896/1896 0. 1898/1898 1. 1890/1918 1. 1901/1901 1. 1901/1901 0. 1959/1962 0. 1999/1999 0. 1923/1836 0. 1892/1896 0. 1892/1896 0. 1903/1914 1. 1895/1929 0. 1943/1943 0. 1893/1897 0. 1925/1928 0. 1896/1931 0. 1942/1942 0. 1896/1931 0. 1896/1931 0. 1896/1931 0. 1896/1902 0. 1890/1890
Totals DTHERS Abilene (Kan.) Abilene (Kan.) Alstate Northridg Treighton. Denver Jenver Athletic Cli Joane Drucy College of Empori Emporia State Treighton. Jenver (Kan.) Jenver Athletic Cli Joane	G.11012	W 1	L 0. 0. 0. 0. 0. 0. 0. 0. 0. 0. 0. 0. 0.	TFIRST/LAST 0. 1896/1896 0. 1898/1898 1. 1890/1918 1. 1901/1901 1. 1901/1901 0. 1959/1962 0. 1999/1999 0. 1923/1933 1. 1933/1933 0. 1894/1896 0. 1903/1914 0. 1895/1929 0. 1943/1943 0. 1895/1929 0. 1943/1943 0. 1895/1929 0. 1943/1943 0. 1933/1949 0. 1896/1931 0. 1942/1942 0. 1896/1931 0. 1896/1931 0. 1896/1902 0. 1890/1891 0. 1890/1990
Totals DTHERS Abilene (Kan.) Abilene (Kan.) Alissworth Medica Baker Beloit (Kan.) B	G .1102	W 1	L 0 0 0 0 0 0 0 0 0 0 0 0 0 0 0 0 0 0 0	TFIRST/LAST 0. 1896/1896 0. 1898/1898 1. 1890/1918 1. 1901/1901 0. 1959/1962 0. 1959/1962 0. 1999/1999 0. 1923/1836 0. 1892/1896 0. 1892/1896 0. 1903/1914 1. 1895/1929 0. 1943/1943 0. 1897/1897 0. 1925/1928 0. 1896/1931 0. 1942/1942 0. 1890/1931 0. 1890/1931 0. 1890/1931 0. 1890/1931 0. 1890/1931 0. 1890/1931 0. 1890/1931 0. 1902/1902
Totals DTHERS Abilene (Kan.) Abilene (Kan.) Alissworth Medica Baker Beloit (Kan.) B	G .1102	W 1	L 0 0 0 0 0 0 0 0 0 0 0 0 0 0 0 0 0 0 0	TFIRST/LAST 0. 1896/1896 0. 1898/1898 1. 1890/1918 1. 1901/1901 0. 1959/1962 0. 1959/1962 0. 1999/1999 0. 1923/1836 0. 1892/1896 0. 1892/1896 0. 1903/1914 1. 1895/1929 0. 1943/1943 0. 1897/1897 0. 1925/1928 0. 1896/1931 0. 1942/1942 0. 1890/1931 0. 1890/1931 0. 1890/1931 0. 1890/1931 0. 1890/1931 0. 1890/1931 0. 1890/1931 0. 1902/1902
Totals DTHERS Abilene (Kan.) Ainsworth Medica Baker Beloit (Kan.) Beston	G .1102	W 1	L 0 0 0 0 0 0 0 0 0 0 0 0 0 0 0 0 0 0 0	TFIRST/LAST 0. 1896/1896 0. 1898/1898 1. 1890/1918 1. 1901/1901 0. 1959/1962 0. 1959/1962 0. 1999/1999 0. 1923/1836 0. 1892/1896 0. 1892/1896 0. 1903/1914 1. 1895/1929 0. 1943/1943 0. 1897/1897 0. 1925/1928 0. 1896/1931 0. 1942/1942 0. 1890/1931 0. 1890/1931 0. 1890/1931 0. 1890/1931 0. 1890/1931 0. 1890/1931 0. 1890/1931 0. 1902/1902
Totals DTHERS Abilene (Kan.) Ainsworth Medica Baker Beloit (Kan.) Beston	G .1102	W 1	L 0 0 0 0 0 0 0 0 0 0 0 0 0 0 0 0 0 0 0	TFIRST/LAST 0. 1896/1896 0. 1898/1898 1. 1890/1918 1. 1901/1901 0. 1959/1962 0. 1959/1962 0. 1999/1999 0. 1923/1836 0. 1892/1896 0. 1892/1896 0. 1903/1914 1. 1895/1929 0. 1943/1943 0. 1897/1897 0. 1925/1928 0. 1896/1931 0. 1942/1942 0. 1890/1931 0. 1890/1931 0. 1890/1931 0. 1890/1931 0. 1890/1931 0. 1890/1931 0. 1890/1931 0. 1902/1902
Totals DTHERS Alineworth Medica Baker Beloit (Kan.) Boston Jal State Northridg Greighton Denver Denv	G 1.11012	W 1. 1. 6. 0. 2. 1. 3. 6. 2. 3. 3. 1. 5. 16. 0. 0. 1. 1. 1. 0. 0. 3. 1. 1. 4. 4. 4. 4. 4. 4. 4. 4. 4. 4. 4. 4. 4.	L 0 0 0 3 0 0 0 0 0 0 0 0 0 0 0 0 0	TFIRST/LAST 0. 1896/1896 0. 1898/1898 1. 1890/1918 1. 1901/1901 1. 1901/1901 1. 1901/1901 1. 1901/1901 1. 1932/1950 0. 1932/1933 1. 1932/1950 0. 1892/1896 0. 1903/1914 1. 1895/1929 0. 1943/1943 0. 1893/1897 0. 1925/1928 0. 1896/1931 0. 1942/1942 0. 1890/1931 0. 1942/1942 0. 1931/1931 0. 1896/1930 0. 1890/1991 0. 1901/1901 0. 1901/1901 0. 1902/1902 0. 1928/1945 0. 1935/1897 0. 1944/1944
Totals OTHERS ABIGUARY AIRISHINE (Kan.) AIRISMORTH Medica Baker. Beloit (Kan.) Boston. Cal State Northridg Creighton Denver. Athletic Cli Doane. Drury. College of Empori Emporia State. Fort Riley (Kan.). George Washingto Glasco (Kan.). Grirunell (Kan.). Grirunell (Kan.). Grirunell (Kan.). Grirunell (Kan.). Grirunell (Kan.). Grirunell (Kan.). Maskell (Kan.). Grirunell (Kan.). Ordawa (Kan.). Haskell (Kan.). Marguette. Midland. Diathe Nayy. Ortawa. Pacific Pittsburg State.	G. 1101122	W 1 1 1	L 0 0 0 0 0 0 0 0 0 0 0 0 0 0 0 0 0 0 0	TFIRST/LAST O. 1896/1896 O. 1898/1898 1. 1890/1918 1. 1990/1901 1. 1990/1902 O. 1999/1992 O. 1923/1933 I. 1933/1896 O. 1894/1896 O. 1903/1914 I. 1895/1929 O. 1933/1944 O. 1893/1897 O. 1925/1928 O. 1896/1931 O. 1996/1931 O. 1996/1931 O. 1991/1902 O. 1890/1891 O. 1901/1901 O. 1902/1902 O. 1951/1951 O. 1925/1897 O. 1944/1944 I. 1895/1897 O. 1944/1944 I. 1895/1897 O. 1944/1944 I. 1895/1897
Totals OTHERS ABIGUARY AIRISHINE (Kan.) AIRISMORTH Medica Baker. Beloit (Kan.) Boston. Cal State Northridg Creighton Denver. Athletic Cli Doane. Drury. College of Empori Emporia State. Fort Riley (Kan.). George Washingto Glasco (Kan.). Grirunell (Kan.). Grirunell (Kan.). Grirunell (Kan.). Grirunell (Kan.). Grirunell (Kan.). Grirunell (Kan.). Maskell (Kan.). Grirunell (Kan.). Ordawa (Kan.). Haskell (Kan.). Marguette. Midland. Diathe Nayy. Ortawa. Pacific Pittsburg State.	G. 1101122	W 1 1 1	L 0 0 0 0 0 0 0 0 0 0 0 0 0 0 0 0 0 0 0	TFIRST/LAST O. 1896/1896 O. 1898/1898 1. 1890/1918 1. 1990/1901 1. 1990/1902 O. 1999/1992 O. 1923/1933 I. 1933/1896 O. 1894/1896 O. 1903/1914 I. 1895/1929 O. 1933/1944 O. 1893/1897 O. 1925/1928 O. 1896/1931 O. 1996/1931 O. 1996/1931 O. 1991/1902 O. 1890/1891 O. 1901/1901 O. 1902/1902 O. 1951/1951 O. 1925/1897 O. 1944/1944 I. 1895/1897 O. 1944/1944 I. 1895/1897 O. 1944/1944 I. 1895/1897
OTHERS Abilene (Kan.) Alinsworth Medica Baker Beloit (Kan.) Beston Beloit (Kan.) Creighton Creighton Denver	G. 1. 110. 1. 2. e1. 3. 9. 3. 3. 3. 3. 1. 4. 3. 1. 1. 1. 1. 1. 1. 1. 1. 1. 1. 1. 1. 1.	W 1	L 0. 0. 0. 0. 0. 0. 0. 0. 0. 0. 0. 0. 0.	TFIRST/LAST 0. 1896/1896 0. 1898/1898 1. 1890/1918 1. 1901/1901 0. 1959/1962 0. 1999/1999 0. 1923/1933 1. 1933/1933 1. 1933/1950 0. 1892/1896 0. 1903/1914 1. 1895/1929 0. 1943/1943 0. 1897/1897 0. 1925/1928 0. 1933/1941 0. 1931/1941 0. 1931/1941 0. 1931/1941 0. 1931/1931 0. 1901/1901 0. 1902/1902 0. 1951/1951 0. 1928/1945 0. 1993/1991 0. 1956/1950 0. 1944/1944 1. 1894/1910 1. 1956/1950 0. 1919/1919 0. 1996/1939
OTHERS ATHERS AT	G. 1. 110. 1. 2. e1. 3 a5 18 1	W 1	L 0. 0. 3. 0. 0. 0. 0. 0. 0. 0. 0. 0. 0. 0. 0. 0.	TFIRST/LAST 0. 1896/1896 1. 1890/1918 1. 1890/1918 1. 1990/1903 1. 1991/1903 0. 1959/1962 0. 1999/1993 1. 1932/1896 0. 1892/1896 0. 1892/1896 0. 1903/1914 0. 1933/1943 0. 1933/1943 0. 1933/1943 0. 1934/1942 0. 1896/1902 0. 1890/1891 0. 1901/1901 0. 1901/1901 0. 1902/1902 0. 1895/1897 0. 1925/1928 0. 1896/1901 0. 1901/1901 0. 1901/1901 0. 1901/1901 0. 1906/1932 0. 1956/1956 0. 1996/1932 0. 1996/1932 0. 1996/1932
SE Louisiana Totals Abilene (Kan.) Ainsworth Medica Balser Beloit (Kan.) Baston Baston Baston Beston Beloit (Kan.) Beston Benyer. Atbletic Cli. Doane Drury College of Emporistropria State Fort Riley (Kan.) Beorge Washingto Bisco (Kan.) Grinnell (Kan.) Haskell (Kan.) Haskell (Kan.) Haskell (Kan.) Haskell (Kan.) Marguette Beston Marguette Midland Diathe Nayy. Drtawa Pacific. Pittsburg. State Saint Louis St. Benedict's. St. Marguette Saint Louis Santa Clara Warrensburg.	G 1. 11. 10. 1. 2. 2. 2. 3. 3. 3. 1. 3. 3. 1. 1. 11. 11. 11. 11	W 1	L 0. 0. 0. 0. 0. 0. 0. 0. 0. 0. 0. 0. 0.	TFIRST/LAST 0. 1896/1896 0. 1898/1898 1. 1890/1918 1. 1901/1901 1. 1901/1901 0. 1959/1962 0. 1999/1999 0. 1923/1933 1. 1932/1950 0. 1892/1896 0. 1894/1896 0. 1905/1905 0. 1903/1914 0. 1895/1929 0. 1943/1943 0. 1896/1931 0. 1942/1942 0. 1896/1902 0. 1896/1902 0. 1890/1891 0. 1906/1901 0. 1906/1901 0. 1906/1901 0. 1906/1901 0. 1906/1901 0. 1906/1901 0. 1906/1901 0. 1906/1901 0. 1906/1901 0. 1906/1901 0. 1906/1901 0. 1906/1901 0. 1906/1901 0. 1906/1901 0. 1906/1901 0. 1906/1901 0. 1906/1901 0. 1906/1901 0. 1906/1901
OTHERS Abilene (Kan.) Alinsworth Medica Baker Beloit (Kan.) Beloit (Kan.) Cal State Northridg Creighton Denver	G 1. 11. 10. 1. 2. 2. 2. 3. 3. 3. 1. 3. 3. 1. 1. 11. 11. 11. 11	W 1	L 0. 0. 0. 0. 0. 0. 0. 0. 0. 0. 0. 0. 0.	TFIRST/LAST 0. 1896/1896 0. 1898/1898 1. 1890/1918 1. 1901/1901 1. 1901/1901 0. 1959/1962 0. 1999/1999 0. 1923/1933 1. 1932/1950 0. 1892/1896 0. 1894/1896 0. 1905/1905 0. 1903/1914 0. 1895/1929 0. 1943/1943 0. 1896/1931 0. 1942/1942 0. 1896/1902 0. 1896/1902 0. 1890/1891 0. 1906/1901 0. 1906/1901 0. 1906/1901 0. 1906/1901 0. 1906/1901 0. 1906/1901 0. 1906/1901 0. 1906/1901 0. 1906/1901 0. 1906/1901 0. 1906/1901 0. 1906/1901 0. 1906/1901 0. 1906/1901 0. 1906/1901 0. 1906/1901 0. 1906/1901 0. 1906/1901 0. 1906/1901
Totals DTHERS Abilene (Kan.) Abilene (Kan.) Alinsworth Medica Baker Beloit (Kan.) Beston Beloit (Kan.) Beston Cal State Northridg Greighton Denver. Denver. Atbletic Cli Opane Drury. College of Empori Emporia State Cort Riley (Kan.) George Washingto Glasco (Kan.). Grinnell (Kan.) Jeaskell (Ka	G 11.10	W J	L 0. 0. 0. 0. 0. 0. 0. 0. 0. 0. 0. 0. 0.	TFIRST/LAST 0. 1896/1896 0. 1898/1898 1. 1890/1918 1. 1901/1901 1. 1901/1901 0. 1959/1962 0. 1999/1999 0. 1923/1836 0. 1893/1896 0. 1893/1896 0. 1895/1897 0. 1903/1914 0. 1895/1929 0. 1943/1943 0. 1896/1931 0. 1942/1942 0. 1890/1901 0. 1906/1931 0. 1906/1931 0. 1906/1931 0. 1906/1931 0. 1996/1931 0. 1996/1931 0. 1906/1931 0. 1906/1931 0. 1906/1931 0. 1906/1931 0. 1906/1931 0. 1906/1931 0. 1906/1931 0. 1906/1931 0. 1906/1931 0. 1906/1931 0. 1906/1931 0. 1906/1931
Totals DTHERS Alinsworth Medica Baker Beloit (Kan.) Beloit (Kan.) Beston Beloit (Kan.) Boston Beloit (Kan.) Boston Beloit (Kan.) Boston Beloit (Kan.) Boston Beloit (Kan.) Beloit (Kan.) Benver Athletic Cli Doane Priry Borringeria State Fort Riley (Kan.). Beorge Washingto Beorge Washingto Beorge Washingto Brinnell (Kan.). Haskell (Kan.) Brinnell (Kan.) Bri	G 1	W 1	L 0. 0. 0. 0. 0. 0. 0. 0. 0. 0. 0. 0. 0.	TFIRST/LAST 0. 1896/1896 0. 1898/1898 1. 1890/1918 1. 1901/1901 1. 1901/1901 0. 1955/1962 0. 1999/1999 0. 1923/1933 1. 1932/1950 0. 1892/1896 0. 1903/1914 1. 1895/1929 0. 1943/1949 0. 1897/1897 0. 1942/1949 0. 1896/1931 0. 1942/1940 0. 1896/1931 0. 1942/1940 0. 1931/1931 0. 1991/1901 0. 1902/1902 0. 1955/1952 0. 1955/1952 0. 1993/1931 0. 1991/1901 0. 1902/1902 0. 1955/1952 0. 1955/1952 0. 1955/1952 0. 1934/1935 0. 1952/1952 0. 1934/1935 0. 1934/1935 0. 1952/1952 0. 1952/1952 0. 1897/1943

DUKE Series: In Lawrence: In Durham:	Kans	sas lea	ied 2-2 ads 2-0 ads 2-0
9/19/2009	Lawrence	W	44-16
9/13/2014	Durham	L	3-41
9/25/2021	Durham	L	33-52
9/24/2023	Lawrence	W	35-27
EASTERN IL	LINOIS		

EASTERNIL	LINOIS		
Series:	Ka	nsas I	ead 1-0
In Lawrence:	Kan	sas le	ads 1-0
1985	Lawrence	W	44-20

FLORIDA ATLANTIC					
Series:	Kar	isas le	ads 1-0		
In Lawrence:	Kar	isas le	ads 1-0		
2005	Lawrence	W	30-19		

FLORIDA INTERNATIONAL				
	Series:	Kan	sas le	ads 2-0
	In Lawrence:	Kan	sas le	ads 2-0
	2007	Lawrence	W	55-3
	2008	Lawrence	W	40-10

FLORI	DA STATE		
Series:	1	FSU le	ads 5-2
In Lawı	rence:	FSU le	ads 2-1
In Talla	hassee:	FSU le	ads 2-1
In East	Rutherford:	FSU le	ads 1-0
1971	Tallahassee	<u>L</u>	7-30
1972	Lawrence	L	22-44
1973	Tallahassee	W	28-0
1974	Lawrence	W	40-9
1984	Lawrence	L	16-42
1985	Tallahassee	<u> L </u>	20-24
1993	East Rutherfor	d L	0-42

GEORGE	WASHINGTO	NC		
Series:		Seri	es t	ied 3-3
In Lawrence	:e:	Ser	ies	tied 1-
In Washing	gton D.C.:	Seri	es t	ied 2-2
1933	Washington D.	C. \	W	13-12
1938	Washington D.	C.	L	7-9
1939	Lawrence		L	7-14
1940	Washington D.	C.	L	0-7
1948	Washington D.	C. \	W	12-0
1949	Lawrence	\	W	21-14

GEORGIA TI	ECH			
Series:	Georgia	Tech	leads	2-1
In Lawrence:	Ka	nsas	leads '	1-0
In Atlanta:	Georgia	Tech	leads '	1-0
In Miami:	Georgia	Tech	leads '	1-0
1947	Miami	L	14-	20
2010	Lawrence	V	/ 28	-25
2011	Atlanta	L	24-	-66

GRINNELL Series: In Lawrence: In Grinnell:			ied 2-2 tied 1-1 tied 1-1
1925	Grinnell	<u>L</u>	0-3
1926	Lawrence	L	7-32
1927			
1928			
HAWAI'I Series: In Honolulu:		ansas le ansas le	
1005	Honolulu	۱۸/	33-27

Series: In Honolulu: 1985		sas le	ads 1-0 ads 1-0 33-27
ILLINOIS Series: In Lawrence:			ads 3-2 ads 1-0
In Champaigr	n: Illir	ois le	ads 3-1
1892	Lawrence	W	26-4
1916	Champaign		
1917	Champaign	L	0-22
1929	Champaign	L	0-25
1069	Champaign	۱۸/	17-7

ILLINOIS ST	ATE			
Series:		Ka	nsas le	ads 1-0
In Lawrence:		Kai	nsas lea	ads 1-0
1998	Lawren	ce	W	63-21

INDIANA				
Series:	:	Series	tied 1-1	
	Kar			
In Bloomingto				
1967	Bloomingto	n L	15-18	
1968	Lawrence	W	38-20	
INDIANA ST	ATE			
		1.	/. <u>-</u> -	
Series:			ads 3-0	
In Lawrence:			ads 3-0	
1985	Lawrence	W	37-10	
1986	Lawrence	W	20-6	
8/31/2019	Lawrence	W	24-17	
1014/4				
IOWA				

IOWA			
Series:	Kans	sas le	ads 7-3
In Lawrence:	Kansas leads 3-0		
In Iowa City:	lo	wa le	ads 3-1
In Kansas City:	Kans	as le	ads 3-0
1891	Kansas City	W	14-12
1892	Kansas City	W	24-4
1893	Kansas City	W	35-24
1894	Iowa City	L	12-22
1895	Lawrence	W	52-0
1896	Iowa City	L	0-6
1897	Lawrence	W	56-0
1908	Iowa City	W	10-5
1909	Lawrence	W	20-7
1960	Iowa City	L	7-21

IOWa City		/
VILLE STATE		
Kar	isas lea	ads 1-C
e: Kar	isas lea	ads 1-0
Lawrence	W	41-6
		7!
	VILLE STATE Kar : Kar	VILLE STATE Kansas lea Kansas lea Lawrence W

Series: In Lawrence:			tied 1-1 tied 1-1
1987	Lawrence	L	17-31
1989	Lawrence	W	28-21

KENTUCKY Series: In Lawrence: In Lexington:	Kan	sas lea	ls 3-0-1 ads 2-0 ds 1-0-1
1975	Lexington	W	14-10
1976	Lawrence	W	37-10
1981	Lawrence	W	21-16
1982	Lexington	T	13-13

LOUISIANA-MONROE						
Series:	Kar	nsas le	ads 1-0			
In Lawrence:	Kar	nsas le	ads 1-0			
2006	Lawrence	W	49-18			
LOUISIANA TECH						

Series:	Kar	isas le	ads 3-1
In Lawrence:	Kar	isas le	ads 3-1
1987	Lawrence	L	11-16
2005	Lawrence	W	34-14
2008	Lawrence	W	29-0
2013	Lawrence	W	12-10

LOUISVILLE			
Series:	Louisv	ille le	ads 3-0
In Lawrence:	Louisv	ille le	ads 2-0
In Louisville:	Louisv	ille le	ads 1-0
1980	Lawrence	L	9-17
1989	Lawrence	L	28-33
1990	Louisville	L	16-28

LOYOLA (CA			
Series:	Kar	ısas le	ads 1-0
In Lawrence:	Kar	isas le	ads 1-0
1951	Lawrence	W	34-26
MARQUETT	E		

Series:		Marquette leads 4-0		
In Lawrence:		Marqu	ette leads 1-0	
	In Milwaukee:	Marque	ette leads 3-0	
	1928	Milwaukee	L 0-7	
	1941	Milwaukee	L 7-33	
	1942	Lawrence	L 0-14	
	1945	Milwaukee	L 0-26	

MCNEESE ST	TATE		
Series:	Kar	ısas le	ads 1-0
In Lawrence:	Kar	ısas le	ads 1-0
2011	Lawrence	W	42-14
MEMPHIS			
Series:	Memp	his lea	ads 2-0
In Lawrence:	Mem	phis le	ads 1-0
In Memphis:	Mem	phis le	ads 1-0
9/12/2015	Lawrence		23-55
9/17/2016	Memphis	L	7-43

MIAMI (FLA	.)	
Series:	M	liami leads 4-0
In Lawrence:	1	1iami leads 1-0
In Miami:	M	liami leads 3-0
1957	Mlami	L 6-48
1977	Miami	L 7-14
1978	Lawrence	L 6-38
1990	Miami	L 0-34

MICHIGAN Series: In Ann Arbor:	Michiga	n	eads 3-0 leads 1-0
In Kansas City	: micniga	n i	eads 2-0
1893	Kansas City	L	0-22
1894	Kansas City	L	12-22
1979	Ann Arbor	L	7-28

MICHIGAN STATE				
Series:	Michigan S	St. le	eads 5-1	
In Lawrence:	Michigan S			
In East Lansing	g: Michigan S	t. le	ads 3-0	
1934	Lawrence	L	0-6	
1935	East Lansing	L	0-42	
1936	Lawrence	L	0-41	
1937	East Lansing	L	0-16	
1993	East Lansing	L	14-31	
1994	Lawrence	W	17-10	

MINNESOTA			
Series:	Kans	as le	ads 4-3
In Lawrence:	Kans	as le	ads 1-0
In Minneapolis		ries	tied 2-2
In Kansas City			
In Tempe:	Kans	as le	ads 1-0
1893	Minneapolis		
1896	Kansas City		
1966	Minneapolis		
1971	Minneapolis	L	20-38
1972	Minneapolis	W	34-28
1973	Lawrence	W	34-19
2000	T	14/	42 21

2003	vv	72.21
MISSISSIF	PPI STATE	
Series:	Mississippi St. le	ads 1-0
In Birmingh	nam: Mississippi St. le	ads 1-0
1981	Birmingham L	0-10

MISSOURI Series: In Lawrence: In Columbia: In Kansas City In St. Joseph:		ads 2 ads 1 eads	26-16-3 5-30-3
1891	Kansas City	W	22-8
1892	Kansas City	W	12-4
1893	Kansas City	L	4-12
1894	Kansas City	W	18-12
1895	Kansas City	L	6-10
1896	Kansas City	W	30-0
1897	Kansas City	W	16-0
1898	Kansas City	W	12-0
1899	Kansas City	W	34-6
1900	Kansas City	Т	0-0
1901	Kansas City	L	12-18
1902	Kansas City	W	17-5
1903	Kansas City	W	5-0
1904	Kansas City	W	29-0
1905	Kansas City	W	24-0
1906	Kansas City	Τ	0-0
1907	St. Joseph	W	4-0
1908	Kansas City	W	`0-4
1909	Kansas City	L	6-12
1910	Kansas City	T	5-5
1911	Columbia	T	3-3

1912	Lawrence	W	12-2
1913	Columbia	L	0-3
1914	Lawrence	L	7-10
1915	Columbia	W	8-6
1916	Columbia	L	0-13
1917	Columbia	W	3-27
1919	Lawrence	L	6-13 7-16
1920	Columbia	L	7-16
1921	Lawrence	W	15-9 7-9
1922	Columbia	<u>L</u>	7-9
1923	Lawrence	<u>T</u>	3-3
1924	Columbia	L	0-14
1925	Lawrence	W	10-7 0-15 7-14
1926	Columbia	L W	0-15
1927 1928	Lawrence	VV	7-14 6-25
1928	Columbia	<u> -</u>	0-25
1930	Lawrence Columbia	L	0-7 32-0
1931	Lawrence	W	14-0
1932	Columbia	vv	7-0
1933	Lawrence	vv	27-0
1934	Columbia	·····	20-0
1935	Lawrence	<u>''</u>	0-0
1936	Columbia	<u>:</u>	3-19
1937	Lawrence	<u>.</u>	0-0
1938	Columbia	····i	7-13
1939	Lawrence	<u>.</u>	0-20
1940	Columbia	L	20-45
1941	Lawrence	L	6-45
1942	Columbia	L	13-42
1943	Lawrence	W	7-6 0-28 12-33
1944	Kansas City	L	0-28
1945	Kansas City	L	12-33
1946	Columbia	W	20-19
1947	Lawrence	W	20-14
1948	Columbia	L	7-21
1949	Lawrence	L	20-19 20-14 7-21 28-34
1950	Columbia	L	0-20
1951	Lawrence	W	41-28
1952	Columbia	<u>-</u>	19-20
1953	Lawrence	<u>-</u>	6-10 18-41
1954 1955	Columbia Lawrence	L	7 17
1956	Columbia	vv	7-13 13-15
1957	Lawrence	<u>L</u>	9-7
1958	Columbia	<u>'.'</u>	13-13
1959	Lawrence	<u>:</u>	9-13
1960	Columbia	W	9-7 13-13 9-13 23-7* 7-10
1961	Lawrence	L	7-10
1962	Columbia	T	3-3 7-9
1963	Lawrence	L	7-9
1964	Columbia	L	14-34
1965	Lawrence	L	20-44
1966	Columbia	L	0-7
1967	Lawrence	W	17-6
1968	Columbia	W	21-19
1969	Lawrence	L	21-69
1970	Columbia	L	17-28
1971	Lawrence	W	7-2 28-17
1972	Columbia	W	28-17
1973	Lawrence	W	14-13
1974	Columbia	<u>L</u>	3-27
1975	Lawrence	W W	42-24
1976 1977	Columbia Lawrence		41-14 24-22
127 / /	Lawrence Columbia	W L	0-48
			7-55
1978	Lawrence		6-30
1978 1979	Lawrence Columbia	···· <u>·</u>	h-411
1978 1979 1980	Columbia	L	19-11
1978 1979 1980 1981	Columbia Lawrence	W L	19-11
1978 1979 1980 1981	Columbia		19-11
1978 1979 1980 1981 1982	Columbia Lawrence Columbia	W L W	19-11
1978 1979 1980 1981 1982 1983	Columbia Lawrence Columbia Lawrence	W L W W	19-11 10-16 37-27 35-21 34-20
1978 1979 1980 1981 1982 1983 1984 1985 1986	Columbia Lawrence Columbia Lawrence Columbia Lawrence Columbia Columbia	W L W	19-11 10-16 37-27 35-21 34-20 0-48
1978 1979 1980 1981 1982 1983 1984 1985 1986	Columbia Lawrence Columbia Lawrence Columbia Lawrence Lawrence	W L W W	19-11 10-16 37-27 35-21 34-20 0-48
1978 1979 1980 1981 1982 1983 1984 1985 1986 1987 1988	Columbia Lawrence Columbia Lawrence Columbia Lawrence Columbia Columbia Lawrence	W L W W L L	19-11 10-16 37-27 35-21 34-20 0-48 7-19 17-55
1978 1979 1980 1981 1982 1983 1984 1985 1986 1987 1988	Columbia Lawrence Columbia Lawrence Columbia Lawrence Columbia Columbia	W L W W L L	19-11 10-16 37-27 35-21 34-20 0-48 7-19 17-55
1978 1979 1980 1981 1982 1983 1984 1985 1986 1987 1988 1988 1989	Columbia Lawrence Columbia Lawrence Columbia Lawrence Columbia Columbia Columbia Lawrence Columbia Lawrence	W L W W L L	19-11 10-16 37-27 35-21 34-20 0-48 7-19 17-55
1978 1979 1980 1981 1982 1983 1984 1985 1986 1987 1988 1989 1990	Columbia Lawrence Columbia Lawrence Columbia Lawrence Columbia Columbia Lawrence Columbia Lawrence Columbia Lawrence Lawrence	W L W W L L	19-11 10-16 37-27 35-21 34-20 0-48 7-19 17-55
1978 1979 1980 1981 1982 1983 1984 1985 1986 1987 1988 1989 1990 1990	Columbia Lawrence Columbia Lawrence Columbia Lawrence Columbia Columbia Lawrence Columbia Lawrence Lawrence Lawrence Columbia	W L W W L L W L L W L	19-11 10-16 37-27 35-21 34-20 0-48 7-19 17-55 46-44 21-31 53-29
1978 1979 1980 1981 1981 1982 1983 1984 1985 1986 1986 1987 1988 1989 1990 1991 1992 1993	Columbia Lawrence Columbia Lawrence Columbia Lawrence Columbia Columbia Lawrence Columbia Lawrence Columbia Lawrence Columbia Lawrence Lawrence Lawrence	W L W W L L L W W L W W	19-11 10-16 37-27 35-21 34-20 0-48 7-19 17-55 46-44 21-31 53-29 17-22 28-0
1978 1979 1980 1981 1982 1983 1984 1986 1986 1986 1987 1988 1989 1990 1991 1992 1993 1993	Columbia Lawrence Columbia Lawrence Columbia Lawrence Columbia Columbia Lawrence Columbia Lawrence Lawrence Lawrence Lawrence Lawrence Lawrence Lawrence Lawrence Lawrence	W L W W L L L W U W W W	19-11 10-16 37-27 35-21 34-20 0-48 7-19 17-55 46-44 21-31 53-29 17-22 28-0 31-14
1978 1979 1980 1981 1982 1983 1984 1985 1986 1986 1987 1988 1989 1990 1991 1992 1993 1993 1994 1995	Columbia Lawrence Columbia Lawrence Columbia Lawrence Columbia Columbia Lawrence Columbia Lawrence Columbia Lawrence Lawrence Lawrence Lawrence Lawrence Lawrence	W L W W L L W L W U W U W U W W W W W	19-11 10-16 37-27 35-21 34-20 0-48 7-19 17-55 46-44 21-3 53-29 17-22 28-0 31-14 42-23
1978 1979 1980 1981 1982 1983 1984 1985 1986 1987 1988 1989 1990 1991 1992 1993 1994 1995	Columbia Lawrence Columbia Lawrence Columbia Lawrence Columbia Columbia Lawrence Columbia Lawrence Columbia Lawrence Lawrence Lawrence Lawrence Lawrence Lawrence Columbia	W L W W L L L W U W W W	19-11 10-16 37-27 35-21 34-20 0-48 7-19 17-55 46-44 21-3 53-29 17-22 28-0 31-14 42-23
1978 1979 1980 1981 1982 1983 1984 1985 1986 1986 1987 1988 1989 1990 1991 1992 1993 1993 1994 1995	Columbia Lawrence Columbia Lawrence Columbia Lawrence Columbia Columbia Lawrence Columbia Lawrence Columbia Lawrence Lawrence Lawrence Lawrence Lawrence Lawrence	W L W W L L W L W U W U W U W W W W W	19-11 10-16 37-27 35-21 34-20 0-48 7-19 17-55 46-44 21-31 53-29 17-22 28-0 31-14

1999	Lawrence	W	21-0
2000	Columbia	W	38-17
2001	Lawrence	L	34-38
2002	Columbia	L	12-36
2003	Lawrence	W	34-14
2004	Columbia	W	31-14
2005	Lawrence	W	13-3
2006	Columbia	L	17-42
2007	Kansas City	L	28-36
2008	Kansas City	W	40-37
2009	Kansas City	L	39-41
2010	Kansas City	L	7-35
2011	Kansas City	L	10-24

MISSOURI STATE

Series:	Kan	sas le	ads 2-0
In Lawrence:	Kan	sas le	ads 2-0
2001	Lawrence	W	24-10
2002	Lawrence	W	44-24

MONTANA STATE

Series:		ısas lea	
In Lawrence:	Kar	ısas lea	ads 1-0
1989	Lawrence	W	41-17

NEBDVCKV

NEBRASKA			
Series:	Nebraska	leads 9	1-23-3
In Lawrence:	Nebraska	leads	47-8-1
In Lincoln:	Nebraska l	eads 4	4-15-2
1892	Lincoln	W	12-0
1893	Lincoln	W	18-0
1894	Lincoln	L	6-12
1895	Lincoln	W	8-4
1896	Lawrence	W	18-4
1897	Lincoln	Ľ	5-6
1898	Lawrence	L	6-18
1899	Lincoln	W	36-20
1900	Lawrence	L	0-12
1901	Lincoln	L	5-29
1902	Lincoln	L	0-16
1903	Lawrence	L	0-6
1906	Lincoln	W	8-6
1907	Lawrence	L	6-16
1908	Lincoln	W	20-5
1909	Lincoln	W	6-0
1910	Lawrence	L	0-6
1911	Lawrence	L	0-29
1912	Lincoln	L	3-14
1913	Lawrence	L	0-9
1914	Lincoln	L	0-35
1915	Lawrence	L	0-33 7-3 3-13
1916	Lincoln	W	7-3
1917	Lawrence	L	3-13
1918	Lincoln	L	0-20
1919	Lincoln	L	7-19
1920	Lawrence	T	20-20
1921	Lincoln	L	0-28 0-28
1922	Lawrence	L	0-28
1923	Lincoln	T	0-0
1924	Lawrence	L	7-14 0-14
1925	Lincoln	L	0-14
1926	Lawrence	L	3-20 13-47
1927	Lincoln	L	13-47
1928	Lawrence	L	0-20
1929	Lincoln	L	6-12
1930	Lawrence	L	0-16
1931	Lincoln	L	0-6
1932	Lawrence	L	6-20
1933	Lincoln	L	0-12
1934	Lawrence	L	0-3
1935	Lincoln	L	13-19
1936	Lawrence	L	0-26 13-13
1937	Lincoln	T	13-13
1938	Lawrence	L	7-16
1939	Lincoln	L	0-7 2-53
1940	Lawrence	L	2-53
1941	Lincoln	L	0-32
1942	Lawrence	L	7-14
1943	Lincoln	L	6-7
1944	Lawrence	W	20-0
1945	Lincoln	L	
13-27			
1946	Lawrence	L	14-16
1947	Lincoln	W	13-7 27-7
1948	Lawrence	W	27-7
1949	Lincoln	W	27-13

1950	Lawrence	L	26-33
1951	Lincoln	VV	26-33 27-7
1952	Lawrence	L	13-14
1953	Lincoln	L	0-9
1954	Lawrence		20-41
1955	Lincoln	L	14-19
1956	Lawrence	L	20-26
1957	Lincoln	W	14-12
1958	Lawrence	W	29-7
1959	Lincoln	W	10-3
1960	Lawrence	W	31-0
1961	Lincoln	W	28-6
1962			16 40
1963	Lawrence	L	16-40
	Lincoln	 L	9-23 7-14
1964	Lawrence	 .	/-14
1965	Lincoln	L	6-42 13-24
1966	Lawrence	L	13-24
1967	Lawrence	W	10-0
1968	Lincoln	W	23-13
1969	Lincoln	L	23-13 17-21
1970	Lawrence	L	20-41
1971	Lincoln	L	0-55
1972	Lawrence	L	0-56
1973	Lincoln	L	9-10
1974	Lawrence	L	0-56
1975	Lincoln	L	0-16
1976	Lawrence	L	3-31 7-52
1977	Lincoln	L	7-52
1978	Lawrence	L	21-63
1979	Lincoln	<u>-</u> -	0-42
1980	Lawrence	<u>.</u> .	0-54
1981	Lincoln		15-31
1982	Lawrence	······-	0-52
1983	Lincoln	······ <u> </u>	13-67
1984	Lawrence	·····	7-41
1985	Lincoln	·····	6-56
1986	Lawrence	····	6-56 0-70 2-54
1987	Lincoln	 -	2-54
1988	Lawrence	····	10-63
1989	Lincoln	····	
1990	Lawrence	<u>-</u> -	14-51 9-41
1991		····	23-59
1992	Lawrence		7-49
1992	Lincoln	<u></u> -	20-21
	Lawrence	<u>-</u>	
1994	Lincoln	L	17-45
1995	Lawrence	<u></u>	3-41
1996	Lincoln	<u>L</u>	7-63
1997	Lawrence	L	0-35
1998	Lincoln	L	0-41
1999	Lawrence	L	17-24
2000	Lincoln	L	17-56
2001	Lawrence	L	7-51 7-45
2002	Lincoln	L	
2003	Lawrence	L	3-24
2004	Lincoln	L	8-14
2005	Lawrence	W	8-14 40-15
2006	Lincoln	L	57-59
2007	Lawrence	W	76-39
2008	Lincoln	L	76-39 35-45
2009	Lawrence	L	17-31
2010	Lincoln	L	3-20
			7

NEW MEXICO

Series:		Kar	ısas le	ads 2-1
In Lawrence:		Kan	sas lea	ads 2-0
In Albuquerq	ue:	New Mex	ico le	ads 1-0
1968	La	wrence	W	68-7
1969	Al	buquerqu	e L	7-16
1970	La	wrence	W	49-23

NEW MEXICO STATE

Series:	Kan	sas le	ads 2-1
In Lawrence:	Kan	sas le	ads 2-1
1988	Lawrence	L	29-42
1991	Lawrence	W	54-14
2010	Lawrence	W	42-16

NICHOLLS

Series:	Niche	olls le	ads 1-0
In Lawrence:	Nich	olls le	ads 1-0
9/1/2018	Lawrence	L	23-26

NORT		

Series:	North Carol	ina lea	ds 2-0
In Lawrence:	North Carol	ina lea	ads 1-0
In Chapel Hill:	North Carol	ina lea	ds 1-0
1984	Chapel Hill	L	17-23
1986	Lawrence	L	0-20

NORTH DAKOTA STATE

Series:	NDSU	J leads 1-0)
In Lawrence:	NDSU	J leads 1-0)
2010	Lawrence	L 3-6	5

NORTH CAROLINA STATE

Series:	NC State leads 2-0			
In Memphis:	NC St	ate le	ads 1-0	
In Orlando:	NC St	ate le	ads 1-0	
1973	Memphis	L	18-31	
2003	Orlando	L	26-56	

NORTHERN COLORADO

Series:	Kansas leads 1-0			
In Lawrence:	Kansas leads 1-0			
2009	Lawrence	W	49-3	

NORTHERN ILLINOIS

Series:	Northern Illinois leads 2-1			
In Lawrence:	Series tied 1-1			
In DeKalb:	Northern Illi	nois le	eads 1-0	
1983	Lawrence	L	34-37	
2011	Lawrence	W	45-42	
2012	DeKalb		23-30	

NORTH TEXAS

Series:	Kan	Kansas leads 3-0		
In Lawrence	: Kan	Kansas leads 2-0		
In Irving:	Kar	isas le	ads 1-0	
1979	Lawrence	W	37-18	
1995	Irving	W	27-10	
1998	Lawrence	W	23-14	

NORTHWESTERN

Series: In Lawrence: In Evanston:	Northwestern Northwestern Northwestern	lea	ds 1-0
2003	Lawrence	L	20-28
2004	Evanston	I	17-20

NORTHWESTERN STATE

Series:	Kar	sas le	ads 1-0
In Lawrence:	Kar	isas le	ads 1-0
2006	Lawrence	W	49-18

NOTRE DAME

Series: In Lawrence:	Notre Dame leads 4-1-1 Series tied 1-1 Series tied 1-1			
1904	Lawrence	W	24-5	
1932		VV	6-24	
	Lawrence			
1933	South Bend	T	0-0	
1935	South Bend	L	7-28	
1938	South Bend	L	0-52	
1999	South Bend	L	13-48	

OHIO

Series: In Lawrence:		Ohio lea	
In Athens:	Ohio leads 1-0		
1967	Lawrence	L	15-30
9/10/2016	Lawrence	L	21-37
9/16/2017	Athens	I	30-42

OREGON

Series:	Kansa	as lead	ls 1-0-1
In Lawrence:	Kan	sas lea	ads 1-0
In Eugene:	Ser	ies tied	d 0-0-1
1980	Eugene	Т	7-7
1981	Lawrence	W	19-10

OREGON ST	ATE		
Series:	Kan	sas le	ads 4-2
In Lawrence:	Kansas leads 2-1		
In Corvallis:	Kar	ısas le	eads 2-1
1957	Lawrence	L	6-34
1958	Corvallis	L	0-12
1975	Lawrence	W	20-0
1976	Corvallis	W	28-16
1990	Lawrence	W	38-12
1992	Corvallis	W	49-20

-	-	-	_
ΡΔ	CH	н	C
	•		•

Series:	Series	tied	0-0-1
In Lawrence:	Series	tied	0-0-1
1956	Lawrence	T	27-27

PENNSYLVANIA

Series:		Per	າn ເe	ads I-U
In Philadel	phia:	Per	nn le	ads 1-0
1930	Philade	lphia	L	6-21

PENN STATE

Series:	Penn S	tate le	ads 1-0
In Miami:	Penn S	tate le	ads 1-0
1969	Miami	L	14-15

PITTSBURGH

Series:	Pittsbu	rgh lea	ds 3-0
In Lawrence:	Pittsbu	ırgh lea	ds 1-0
In Pittsburgh:	Pittsbu	ırgh lea	ds 1-0
In El Paso:	Pittsbu	ırgh lea	ds 1-0
1975	El Paso	L	19-33
1979	Pittsburgh	L	0-24
1980	Lawrence	L	3-18

RHODE ISLAND

Series:	Kar	ısas lea	ads 1-0
In Lawrence:	Kar	isas lea	ds 1-0
9/3/2016	Lawrence	W	55-6

RICE Series:

	Series.		KICE IE	dus 2-1
In Lawrence:			Rice le	ads 1-0
	In Houston:		Series	tied 1-1
	1961	Houston	W	33-7
	2012	Lawrence	L	24-25
	2013	Houston	L	14-23

RUTGERS

Series:		Series tied 1-1		
In Lawrence	e:	Kans	as le	ads 1-0
In New Bru	ınswick:	Rutge	rs le	ads 1-0
9/26/2015	New Brun	nswick	L	14-27
9/16/2018	Lawrence	!	W	55-14

SAINT LOUIS

Series:	Saint L	ouis le	ads 1-2
In Saint Louis:	Saint L	ouis le	ads 1-2
1906	Saint Louis	L	2-34
1907	Saint Louis	L	0-17
1932	Saint Louis	W	6-0

SAM HOUSTON STATE

Series:	Kar	isas lea	ads 1-0
In Lawrence:	Kar	isas lea	ads 1-0
2008	Lawrence	W	38-14

SAN DIEGO STATE

Series:	San Diego	St.	leads 1-0
In Lawrence:	San Diego	St.	leads 1-0
1999	Lawrence	- 1	13-41

SANTA CLARA

Series:	Kar	ısas lea	ds 1-0
In Lawrence:	Kar	isas lea	ds 1-0
1952	Lawrence	W	21-9

SOUTH DAKOTA

Series:		Kan	sas lea	ds 3-0
	In Lawrence:	Kan	sas lea	ds 2-0
	In Vermillion:	Kan	sas lea	ads 1-0
	10/27/1900	Vermillion	W	42-0
	9/7/2013	Lawrence	W	31-14
	9/2/2021	Lawrence	W	17-14

SOUTH DAKOTA STATE

Series:		Series	tied 1-1
In Lawrence:		Series	tied 1-1
2012	Lawrence	W	31-17
9/5/2015	Lawrence	L	38-41

SOUTHEASTERN LOUISIANA

300 I II EAST ERIN EOOISIANA				
Series:	Kar	nsas lea	ads 1-0	
In Lawrence:	Kar	ısas lea	ds 1-0	
2007	Lawrence	W	62-0	

SOUTHEAST MISSOURI

Series:	Kan	sas le	ads 2-0
In Lawrence:	Kan	sas lea	ads 2-0
9/6/2014	Lawrence	W	34-28
9/2/2017	Lawrence	W	38-16

SOUTHERN ILLINOIS

Series: In Lawrence:	Kansas leads 3- Kansas leads 3-		
1986	Lawrence	W	35-23
1987	Lawrence	W	16-15
2000	Lawrence	W	42-0

SOUTHERN MISS

Series:	S	eries	tied 1-1
In Lawrence	e: Kans	sas le	ads 1-0
In Hattiesb	urg: Southern M	iss le	ads 1-0
2009	Lawrence	W	35-28
2010	Hattieshurg	1	16-31

SMU

Series: In Lawrence:		SMU lea	
In Dallas:		SMU lea	ads 2-1
10/25/1952	Dallas	W	26-0
10/24/1953	Lawrence	L	6-14
10/23/1954	Dallas	L	18-36
10/22/1955	Lawrence	L	14-33
10/2/1999	Lawrence	W	27-9
9/2/2000	Dallas	L	17-31

SOUTH FLORIDA

Series:	9	eries	tied 1-1
In Lawrence:	Kan	sas le	ads 1-0
In Tampa:	South Flor	ida le	ads 1-0
9/23/2006	Lawrence	W	13-7
9/12/2008	South Florid	la L	34-37

STANFORD

Series:	Stani	ford le	ads 1-0
In Palo Alto:	Stani	ford le	ads 1-0
1967	Palo Alto	L	20-21

SYRACUSE

Series:		Series	tied 4-4
In Lawrence:		Series	tied 2-2
In Syracuse:		Series	tied 2-2
1959	Syracuse	L	21-35
1960	Lawrence	L	7-14
1963	Lawrence	W	10-0
1964	Syracuse	L	6-38
1969	Lawrence	W	13-0
1970	Syracuse	W	31-14
1979	Lawrence	L	27-45
1980	Syracuse	W	23-8

TEMPLE

Series:		Temp	le	leads	1-0
In Philadelpl	hia:	Temp	le	leads	1-0
9/26/1941	Phila	delnhia	-1	(9-31

TENNESSEE

Series:	Tennessee leads 2-			
In Knoxville:	Tennes	see le	ads 2-0	
1973	Knoxville	L	27-28	
1974	Knoxville	L	3-17	

I EININE 33EE	IECH		
Series:	K	ansas	leads 1-0
In Lawrence:	K	ansas	leads 1-0
9/2/22	Lawrence	W	/ 56-10

TEXAS A&M

Series:	iexas A	λ&M le	ads 9-2
In Lawrence:	Texas /	A&M le	eads 4-1
In College Sta	tion: Texas	A&M le	eads 5-1
1974 L	awrence	W	28-10
	ollege Statio	n L	14-28
1978 C	ollege Statio	n L	10-37
1998 L	awrence	L	21-24
1999 C	ollege Statio	n L	17-34
	awrence	L	22-47
2003 C	ollege Statio	n L	33-45
	awrence	L	18-21
2007 C	ollege Statio	n W	19-11
2010 L	awrence	L	10-45
2011 C	ollege Statio	n L	7-61

TOLEDO

Series: In Lawrence: In Toledo:	n Lawrence: Kans		eads 3-1 ads 2-0 tied 1-1
1991	Toledo	W	30-7
2004	Lawrence	W	63-14
2006	Toledo	L	31-37
2007	Lawrence	W	45-13

TULANE

Series:	Kar	isas lea	ds 1-0
In Lawrence:	Kar	isas lea	ds 1-0
10/25/1958	Lawrence	W	14-9

TULSA

IOLOA			
Series:		Ti	ed 5-5
In Lawrence:	Ka	nsas le	ads 2-1
In Tulsa:	T	ulsa lea	ds 4-3
10/21/1933	Tulsa	L	0-7
10/6/1934	Tulsa	L	0-7
10/7/1944	Tulsa	L	0-27
10/26/1946	Tulsa	L	0-56
9/5/1981	Tulsa	W	15-11
10/2/1982	Lawrence	L	15-20
9/14/1991	Lawrence	W	23-17
9/19/1992	Tulsa	W	40-17
9/28/2002	Tulsa	W	43-33
9/4/2004	Lawrence	W	21-3

UAB

In Lawrence: Ka	ansas leads 3-0
	ilisas leaus 3-0
In Birmingham: Ka	ansas leads 1-0
1994 Lawrence	W 72-0
1997 Lawrence	W 24-0
1998 Birmingha	am W 39-37
2000 Lawrence	W 23-20

UCLA

UCLA			
Series:	UCI	.A le	ads 5-2
In Lawrence:	UC	LA le	eads 2-1
In Los Angele	s: UCL	.A le	ads 3-0
In Honolulu:	Kans	as le	ads 1-0
1953	Los Angeles	<u>L</u>	7-19
1954	Lawrence	L	7-32
1956	Los Angeles	L	0-13
1977	Los Angeles	L	7-17
1978	Lawrence	W	28-24
1995	Honolulu	W	51-30
2001	Lawrence	L	17-41
	Series: In Lawrence: In Los Angele In Honolulu: 1953 1954 1956 1977 1978 1995	Series: UCI In Lawrence: UCI In Los Angeles: UCI In Honolulu: Kans 1953	Series: UCLA le In Lawrence: UCLA le In Los Angeles: UCLA le In Honolulu: Kansas le 1953

UNLV

Series:	Series tie		tiea i-i
In Lawrence:	Kan	sas le	ads 1-0
In Las Vegas:	UI	NLV le	ads 1-0
2002	Las Vegas	L	20-31
2003	Lwarence	W	46-24

USC

Series:	Kans	as le	eads 1-0
In Los Angeles	s: Kans	as le	eads 1-0
1983	Los Angeles	W	26-20

UTAH

Series: S		Series t	ied 2-2	
	In Lawre	ence:	Series	tied 1-1
	In Salt L	ake City:	Series	tied 1-1
	1950	Salt Lake City	W	39-26
	1951	Lawrence	W	26-7
	1993	Lawrence	L	16-41
	1996	Salt Lake City	L	42-45

UTAH STATE

Series: In Lawrence:	Kansas leads 1-0 Kansas leads 1-0		
iii Lawience.	Kan	1303 100	aus I-O
1986	Lawrence	W	16-13

UTEP

Series: In El Paso:		nsas lea nsas lea	
2009	El Paso	W	34-7

VANDEDRILT

VANDERDII	-1			
Series:	:	Series	tied 1-1	
In Lawrence:	ce: Kansas le		eads 1-0	
In Nashville:	Vander	rbilt le	ads 1-0	
1984	Nashville	L	6-41	
1985	Lawrence	W	42-16	

VILLANOVA

Series: In Philad	elphia:	Villano Villano		
1940	Phil	adelphia	L	7-33

VIRGINIA

Series:		Virgi	nia le	ads 2-0
In Lawrence	:e:	Virgi	inia le	ads 1-0
In Charlott	esville:	Virgi	inia le	ads 1-0
1990	Lawr	ence	L	10-50
1991	Charl	ottesvi	lleL	19-31

VIRGINIA TECH

Series:		Kansas lea	ads 1-0
In Miami:		Kansas lea	ads 1-0
2007	Miami	W	24-21

WASHBURN Series:

Series:	Kansas leads 28-5-4			
In Lawrence:	Kansas leads 19-2			
In Topeka:	Kansas leads 9-3-4			
1891	Topeka	W	32-10	
1891	Lawrence	W	38-10	
1892	Lawrence	W	36-0	
1899	Lawrence	W	35-0	
1899	Lawrence	W	23-0	
1900	Lawrence	L	0-29	
1900	Lawrence	L	0-24	
1901	Topeka	T	0-0	
1902	Lawrence	W	34-0	
1903	Topeka	L	0-5	
1904	Topeka	W	5-0	
1905	Lawrence	W	18-11	
1906	Topeka	T	0-0	
1907	Topeka	<u>L</u>	5-12	
1908	Lawrence	W	23-0	
1909	Topeka	W	17-0	
1910	Lawrence	W	21-6	
1911	Topeka	W	14-6	
1912	Topeka	L	0-10	
1913	Lawrence	W	14-0	
1914	Topeka	W	20-14	
1915	Lawrence	W	41-0	
1916	Topeka	W	27-0	
1917	Lawrence	W	34-2	
1919	Topeka	T	0-0	
1920	Lawrence	W	6-0	
1921	Topeka	W	28-7	
1922	Lawrence	W	32-3	
1926	Lawrence		14-6	
1931	Topeka	W	6-0	
1936	Lawrence	W	19-6	
1937	Topeka	W	25-2	
1938	Lawrence	W	58-14	
1943	Topeka	T	0-0	
1943	Lawrence	W	13-0	
1944	Lawrence	W	47-0	
1945	Lawrence	W	34-0	

WASHINGTON

Washington leads 1-0 Series: In Seattle: Washington leads 1-0 Seattle L 2-31 1978

WASHINGTON (MO.)

Series: In Lawrence:	Kansas leads 12-0-3 Kansas leads 8-0-1		
In Saint Louis:			
In Kansas City	: Serie	es tie	d 0-0-1
1891	Kansas City	Τ	6-6
1904	Saint Louis	W	12-0
1905	Lawrence	W	21-0
1908	Lawrence	W	10-0
1909	Lawrence	W	23-0
1913	Lawrence	W	55-7
1923	Lawrence	W	83-0
1924	Saint Louis	W	48-0
1927	Lawrence	T	21-21
1928	Saint Louis	Τ	7-7
1929	Lawrence	W	13-0
1931	Saint Louis	W	28-0
1934	Saint Louis	W	13-0
1941	Lawrence	W	20-6
1942	Lawrence	W	19-7

WASHINGTON STATE

Series:	Kansas leads 7-2		
In Lawrence:	Kansas leads 6-2		
In Pullman:	Kan	sas le	ads 1-0
1955	Lawrence	W	13-0
1970	Lawrence	W	48-31
1971	Lawrence	W	34-0
1972	Lawrence	L	17-18
1973	Lawrence	W	29-8
1974	Pullman	W	14-7
1975	Lawrence	L	14-18
1976	Lawrence	W	35-16
1977	Lawrence	W	14-12

WESTERN CAROLINA

Series:	Kai	nsas lea	ads 1-0
In Lawrence:	Kaı	nsas lea	ds 1-0
1993	Lawrence	W	46-3

WICHITA STATE

Series: In Lawrence: In Wichita:	Kansas leads 5-2 Kansas leads 4-1 Series tied 1-1		
1902	Lawrence	W	6-0
1937	Wichita	L	7-18
1945	Wichita	W	13-0
1946	Lawrence	W	14-7
1982	Lawrence	L	10-13
1983	Lawrence	W	57-6
1984	Lawrence	W	31-7

WISCONSIN

Series: In Lawrence: In Madison:	Wisconsin leads 4-2 Series tied 1-1 Wisconsin leads 3-1		
1901	Madison	L	0-50
1902	Madison	L	0-38
1926	Madison	L	0-13
1927	Lawrence	L	6-26
1975	Madison	W	41-7
1976	Lawrence	W	34-24

WYOMING

Series: Kansas leads 4-			ds 4-1-1	
In Lawrence	In Lawrence: Kansas leads 2-1		ds 2-1-1	
In Laramie:	Kan	Kansas leads 2-0		
1961	Lawrence	T	6-6	
1963	Laramie	W	25-21	
1964	Lawrence	L	14-17	
1972	Lawrence	W	52-14	
2001	Lawrence	W	27-14	
2003	Laramie	W	42-35	

KANSAS IN CONF	EKENCE OPENERS
Overall:	43-68-4
Home:	23-33-
Away:	20-35-3

Big 12 Conference (1996-Pres.)	7-20
Big Eight (1960-95):	13-22-1
Big Seven (1948-59):	6-6
Big Six (1929-47):	5-13-1
Missouri Valley (1907-28):	12-7-2

6-12 11-0

6-0

W

Oklahoma

1909

1910

Kansas State

Oklahoma

Drake

1910	a	Drake	W	6-0
1911	a	Kansas State	W	6-0
1912	a	Drake	L	0-6
1913	n_	Washington (Mo.)	W	55-7
1914 1915	d	Drake Drake	W	32-7
1916	!!	lowa State	L	30-7 0-13
1917	<u>a</u>	Iowa State	W	7-0
1918	!!!	No conference sch	nedu	
1919			T	0-0
1920	<u>a</u>		W	7-0
1921	h	- ·	L	7-15
1922	!! a	Drake Drake	L	0-6
1923	<u>ч</u>	Nebraska		0-0
1924	<u>u</u>	lowa State	L.	10-13
1925	h	Oklahoma State	W	13-3
1926	!'	Kansas State	L	0-27
1927	!! a	Grinnell	W	19-0
1928	h	Grinnell	W	14-0
1929	h	Kansas State	L	0-6
1930	a	Kansas State	W	14-0
1931	h	Kansas State	L	0-13
1932	!! h	Oklahoma	<u>-</u>	6-21
1933	h	Kansas State	L	0-6
1934	!!	Kansas State Kansas State	<u>_</u>	0-13
	<u>d</u>	Kansas State		9-2
1935	!! a	Ndlisds State	W L	
1936		Iowa State		7-21
1937	<u>h</u>	Iowa State	W	14-6
1938	<u>h</u>	Oklahoma	<u>_</u>	0-19
1939	h	Iowa State	<u>L</u>	14-0
1940	a_	Iowa State	<u>L</u>	0-7
1941	a	Nebraska	<u> </u>	0-32
1942	<u>h</u>	Oklahoma	<u>L</u>	0-25
1943	h	Iowa State	L.	6-13
1944	a	Iowa State	L	0-25
1945	h	Iowa State	Т	13-13
1946	a	Iowa State	W	24-8
1947	h	Iowa State	W	27-7
1948	h	Colorado	W	40-7
1949	a	Colorado	L	12-13
1950	h	Colorado	W	27-21
1951	a	Colorado	L	27-35
1952	h	Colorado	W	21-12
1953	h	Iowa State	W	23-0
1954	h	Colorado	L	0-27
1955	a	Colorado	L	0-12
1956	h	Colorado	L	25-26
1957	a	Colorado	W	35-34
1958	h	Colorado	L	0-31
1959	a	Nebraska	W	10-3
1960	a	Kansas State	W	41-0
1961	a	Colorado	W	20-19
1962	<u>ч</u>	Colorado	W	35-8
1963	h	Iowa State	L	14-17
1964	::: a	Iowa State	W	42-6
1965	<u>պ.</u>	Iowa State	1	7-21
1966		Iowa State		7-24
1967				10-0
			\/\/	23-13
1968	<u>a</u> h	Kansas State	- v v	22-26
		Kansas State	\A/	21-15
1071		varisas State	VV	
1070	<u></u>	Cancac Ctata		
	h	Kansas State	. VV	39-13
	h a	Kansas State	<u>. L</u>	19-20
1973	h a h	Kansas State Kansas State	W	19-20 25-18
1973 1974	h a h a	Kansas State Kansas State Kansas State	W W	19-20 25-18 20-13
1973 1974	h a h a	Kansas State Kansas State Kansas State	W W	19-20 25-18 20-13
1973 1974 1975 1976	h a h a a	Kansas State Kansas State Kansas State Nebraska Oklahoma State	W W L	19-20 25-18 20-13 0-16 14-21
1973 1974 1975 1976 1977	h a h a a a	Kansas State Kansas State Kansas State	W W L L	19-20 25-18 20-13 0-16 14-21 9-24

1981	h	Oklahoma State	L	7-20
1982	a	Oklahoma State	T	24-24
1983	a	Iowa State		35-28
1984	h	Iowa State		33-14
1985	a	Iowa State		21-22
1986	h	Iowa State	L	10-13
1987	a	Nebraska	L	2-54
1988	h	Nebraska		10-63
1989	h	Oklahoma		6-45
1990	a	Oklahoma		17-3
1991	а	Kansas State	L	12-16
1992	h	Kansas State	W	31-7
1993	a	Kansas State		9-10
1994	h	Kansas State	L	13-2
1995	а	Colorado		40-24
1996	a	Oklahoma	W	53-24
1997	h		W	15-7
1998	h	Oklahoma State	L	29-38
1999	a	Colorado	L	17-5
2000	а	Oklahoma		16-34
2001	а	Colorado	L	16-27
2002	a	Iowa State		3-45
2003	h	Missouri	W	35-14
2004	h	Texas Tech	L	30-3
2005	a	Texas Tech	L	17-30
2006	a	Nebraska	L	32-39
2007	a	Kansas State	W	30-24
2008	a	Iowa State	W	35-33
2009	h	Iowa State	W	41-36
2010	a	Baylor	L	7-55
2011	h	Texas Tech	L	34-45
2012	h	TCU		6-20
2013	h	Texas Tech	L	16-54
2014	h	Texas	L	0-23
2015	a	Iowa State	L	13-38
2016	a	Texas Tech	L	19-55
2017	h	West Virginia	L	34-56
2018	a	Baylor	L	7-26
2019	h	West Virginia	L.	24-29
2020	a	Baylor		47-14
2021	h	Baylor		7-45
2022	a	West Virginia	W	55-42

VS. OPPONENTS

Baylor	0-4
Colorado	7-9
Drake	3-3
Grinnell	2-0
Iowa State	10-15-2
Kansas State	10-11
Missouri	2-0
Nebraska	3-7-1
Oklahoma	3-7
Oklahoma State	1-3-1
TCU	0-1
Texas	0-1
Texas Tech	0-5
Washington (Mo.)	1-0
West Virginia	1-2

KANSAS IN SEASON OPENERS Overall: 72-54-7

Home:

L 0-42 L 0-54

a Nebraska 1980 h Nebraska

Away: Neutra	l:		15	-26-3 2-2-2
1890	a	Baker	L	9-22
1891	n	Missouri	W	22-8
1892	a	Denver AC	W	20-6
1893	a	Minnesota	L	6-12
1894	h	Doane	W	22-12
1895	a	Midland	W	28-0
1896	h	Haskell	W	32-0
1897	a	KC Medical	W	22-8
1898	h	Haskell	W	32-0
1899	h	Haskell	W	12-0
1900	a	Ottawa	W	6-0
1901	h	Ottawa	L	5-16
1902	h	Fairmont	W	6-0
1903	h	Emporia		32-0
1904	h	Emporia	W	6-0
1905	h	William Jewel	W	31-0
1906	h	William Jewel	W	18-0
1907	h	William Jewel	W	38-0

000				11 0
908	<u>h</u>	Emporia	W	11-0
909	<u>h</u>	Emporia	W	55-0
910	h	Ottawa	W	11-0
911	h	Baker	T	0-0
912	h	St. Mary's	W	62-0
913	h	William Jewel	W	7-0
		William Jewei		
914	<u>h</u>	William Jewel	W	48-2
915	h	William Jewel	W	20-0
916	h	Emporia	W	13-0
917	a	Illinois	L	0-22
918	h	Oklahoma	Ĺ	0-33
919			W	42.0
	<u>h</u>	Pittsburg State		42-0
920	h	Emporia	W	47-0
921	a	Washburn	W	28-7
922	а	Army	L	0-13
923	h	Creighton	W	6-0
924	h	Oklahoma State	Ĺ	0-3
925		Oklahama Ctate	\ <u>\</u> .	13-0
	<u>h</u>	Oklahoma State	.v.v	
926	<u>h</u>	Washburn	W	14-6
927	a	Grinnell	L	0-19
928	h	Grinnell	W	14-0
929	a	Illinois	L	0-25
930	a	Creighton	L	0-26
	_a			20.0
931	<u>n</u>	Colorado State	W	26-6
932	a	Denver	W	13-12
933	h	Warrensburg	W	34-0
934	h	Colorado	Т	0-0
935	a	Notre Dame	L	7-28
				10.6
936	<u>h</u>	Washburn	W.	19-6
937	a	Washburn	W	25-2
938	h	Texas	W	13-12
939	а	Drake	L	6-12
940	a	Iowa State	- -	0-7
941	a	Temple	<u>L</u>	9-31
942	h	Navy Pre-Flight	L.	0-61
943	a	Washburn	T	0-0
944	n	Washburn	W	47-0
945	n	TCU	L	0-18
946			<u></u>	0.10.
	<u>n</u>	TCU	<u>!</u>	0-0
947	n	TCU	Τ.	0-0
948	h	TCU	L	13-14
949	h	TCU	L	7-28
950	h	TCU	L	7-14
				27 17
951	<u>a</u>	TCU	W	27-13
952	h	TCU	W	13-0
953	a	TCU	L	0-13
954	h	TCU	L	6-27
955	a	TCU	1	14-47
956			L L	0.72
950	h	TCU		0-32
957	a	TCU	Τ	13-13
958	h	TCU	L.	0-42
959	a	TCU	L	7-14
960	h	TCU	W	21-7
961	a	TCU		16-17
962	h	TCU	<u>L</u>	3-6
963	a	TCU	L.	6-10
964	h		۱۸/	
965		TCU	٧V	7-3
303	а	TCU Texas Tech	. <u>v.v</u> .	7-3 7-26
966	a h	TCU Texas Tech	L L	7-3 7-26
966	h	Texas Tech	L	7-23
966 1967	h a	Texas Tech Stanford	. <u>L</u>	7-23 20-21
966 967 968	h a a	Texas Tech Stanford Illinois	L L W	7-23 20-21 47-7
966 967 968 969	h a a a	Texas Tech Stanford Illinois Texas Tech	L W L	7-23 20-21 47-7 22-38
966 967 968 969	h a a a h	Texas Tech Stanford Illinois Texas Tech Washington State	L W L	7-23 20-21 47-7 22-38 48-31
966 967 968 969	h a a a h	Texas Tech Stanford Illinois Texas Tech Washington State	L W L	7-23 20-21 47-7 22-38 48-31
966 967 968 969 970	h a a a h	Texas Tech Stanford Illinois Texas Tech Washington State Washington State	L W L W	7-23 20-21 47-7 22-38 48-31 39-0
966 967 968 969 970 971 972	h a a a h h	Jexas Jech Stanford Illinois Texas Tech Washington State Washington State Washington State	L W L W	7-23 20-21 47-7 22-38 48-31 39-0 17-18
966 967 968 969 970 971 972	h a a h h h	Texas Tech Stanford Illinois Texas Tech Washington State Washington State Washington State Washington State Washington State Washington State	L W L W W L	7-23 20-21 47-7 22-38 48-31 39-0 17-18 29-8
966 967 968 969 970 971 972 973	h a a h h h h	Jexas Jech Stanford Illinois Texas Tech Washington State Washington State Washington State Washington State Washington State	L W L W L W	7-23 20-21 47-7 22-38 48-31 39-0 17-18 29-8 7-14
966 967 968 969 970 971 972 973	h a a h h h h	Jexas Jech Stanford Illinois Texas Tech Washington State Washington State Washington State Washington State Washington State	L W L W L W	7-23 20-21 47-7 22-38 48-31 39-0 17-18 29-8 7-14
966 967 968 969 970 971 972 973 974	h a a h h h h	Jexas Jech Stanford Illinois Texas Tech Washington State	L W L W L L	7-23 20-21 47-7 22-38 48-31 39-0 17-18 29-8 7-14 14-18
966 967 968 969 970 971 972 973 974 975	h a a h h h h a	Jexas Jech Stanford Illinois Texas Tech Washington State Washington State Washington State Washington State Washington State Washington State Oregon State Oregon State	L W L W L L	7-23 20-21 47-7 22-38 48-31 39-0 17-18 29-8 7-14 14-18 28-16
966 967 968 969 970 971 972 973 974 975 976	h a a h h h a h a	Jexas Jech Stanford Illinois Texas Tech Washington State Oregon State Texas A&M	L W L W W L L	7-23 20-21 47-7 22-38 48-31 39-0 17-18 29-8 7-14 14-18 28-16 14-28
966 967 968 969 970 971 972 973 974 975 976 977	h a a h h h a h a	Jexas Jech Stanford Illinois Texas Tech Washington State Coregon State Texas A&M Texas A&M	L W L W L L L L	7-23 20-21 47-7 22-38 48-31 39-0 17-18 29-8 7-14 14-18 28-16 14-28 10-37
966 967 968 969 970 971 972 973 974 975 976 977 978	h a a h h h h a h a a h	Jexas Jech Stanford Illinois Texas Tech Washington State Texas A&M Texas A&M Pittsburgh	L W L W L L L L	7-23 20-21 47-7 22-38 48-31 39-0 17-18 29-8 7-14 14-18 28-16 14-28 10-37 0-24
966 967 968 969 970 971 972 973 974 975 976 977 978	h a a h h h h a h a a h	Jexas Jech Stanford Illinois Texas Tech Washington State Texas A&M Texas A&M Pittsburgh	L W L W L L L L	7-23 20-21 47-7 22-38 48-31 39-0 17-18 29-8 7-14 14-18 28-16 14-28 10-37 0-24
966 967 968 969 970 971 972 973 974 975 976 977 978 979 980	h a a a h h h h a a h a a a a a a h a	Jexas Jech Stanford Illinois Texas Tech Washington State Washington State Washington State Washington State Washington State Washington State Coregon State Texas A&M Texas A&M Pittsburgh Oregon Tulsa	L W L W L L L L T	7-23 20-21 47-7 22-38 48-31 39-0 17-18 29-8 7-14 14-18 28-16 14-28 10-37 0-24 7-7 15-11
966 967 968 969 970 971 972 973 974 975 976 977 978 979 980	h a a a h h h h a a h a a a a a a h a	Jexas Jech Stanford Illinois Texas Tech Washington State Washington State Washington State Washington State Washington State Washington State Coregon State Texas A&M Texas A&M Pittsburgh Oregon Tulsa	L W L W L L L L T	7-23 20-21 47-7 22-38 48-31 39-0 17-18 29-8 7-14 14-18 28-16 14-28 10-37 0-24 7-7 15-11
966 967 968 969 970 971 972 973 974 975 976 977 978 979 980 981	h a a a h h h a h a a h a a h	Jexas Jech Stanford Illinois Texas Tech Washington State Texas A&M Texas A&M Pittsburgh Oregon Tulsa Wichita State	L L W W L W L L L L L	7-23 20-21 47-7 22-38 48-31 39-0 17-18 29-8 7-14 14-18 28-16 14-28 10-37 0-24 7-7 15-11 10-13
966 967 968 969 970 971 972 973 974 975 976 977 978 979 980 981 982 983	h a a a h h h a a h h h h a h a h h h	Jexas Jech Stanford Illinois Texas Tech Washington State Texas A&M Texas A&M Pittsburgh Oregon Tulsa Wichita State Northern Illinois	L W L W L W L L L L L	7-23 20-21 47-7 22-38 48-31 39-0 17-18 29-8 7-14 14-18 28-16 14-28 10-37 0-24 7-7 15-11 10-13 34-37
966 967 968 969 970 971 972 973 974 975 976 977 978 979 980 981 982 983	h a a a h h h a a h h h h a h a h h h	Jexas Jech Stanford Illinois Texas Tech Washington State Texas A&M Texas A&M Pittsburgh Oregon Tulsa Wichita State Northern Illinois	L W L W L W L L L L L	7-23 20-21 47-7 22-38 48-31 39-0 17-18 29-8 7-14 14-18 28-16 14-28 10-37 0-24 7-7 15-11 10-13 34-37
966 967 968 969 970 971 972 973 974 975 976 977 978 979 980 981 982 983	h a a a h h h a a h h h h a h a h h h	Jexas Jech Stanford Illinois Texas Tech Washington State Texas A&M Texas A&M Pittsburgh Oregon Tulsa Wichita State Northern Illinois	L W L W L W L L L L L	7-23 20-21 47-7 22-38 48-31 39-0 17-18 29-8 7-14 14-18 28-16 14-28 10-37 0-24 7-7 15-11 10-13 34-37
966 967 968 969 970 971 972 973 974 975 976 977 978 979 980 981 982 983 984 985 985	h a a a h h h a a a a h h h a a h a a h a h a a h a a a a h a	Jexas Jech Stanford Illinois Texas Tech Washington State Texas A&M Texas A&M Pittsburgh Oregon Tulsa Wichita State Northern Illinois Wichita State Hawaii North Carolina	L W W W L W L L U U U U U U U U U U U U	7-23. 20-21. 47-7. 22-38. 48-31. 39-0. 17-18. 29-8. 7-14. 14-18. 28-16. 10-37. 0-24. 7-7. 15-11. 10-13. 34-37. 31-7. 33-27. 0-20.
966 967 968 969 970 971 972 973 974 975 976 977 978 979 980 981 982 983 984 985 985	h a a a h h h a a a a h h h a a h a a h a h a a h a a a a h a	Jexas Jech Stanford Illinois Texas Tech Washington State Texas A&M Texas A&M Pittsburgh Oregon Tulsa Wichita State Northern Illinois Wichita State Hawaii North Carolina	L W W W L W L L U U U U U U U U U U U U	7-23. 20-21. 47-7. 22-38. 48-31. 39-0. 17-18. 29-8. 7-14. 14-18. 28-16. 10-37. 0-24. 7-7. 15-11. 10-13. 34-37. 31-7. 33-27. 0-20.
966 967 968 969 970 971 972 973 974 975 976 977 978 979 980 981 982 983 984 985 986 987	h a a a h h h h a a a a h h h h a a a h a h a a h a a a a a h a	Jexas Jech Stanford Illinois Texas Tech Washington State Texas A&M Texas A&M Pittsburgh Oregon Tulsa Wichita State Northern Illinois Wichita State Hawaii North Carolina Auburn		7-23. 20-21. 47-7. 22-38. 48-31. 39-0. 17-18. 29-8. 7-14. 14-18. 28-16. 10-37. 0-24. 7-7. 15-11. 10-13. 34-37. 31-7. 33-27. 0-29.
966 967 968 969 970 971 972 973 974 975 976 977 978 979 980 981 982 983 984 985 986 987	h a a a h h h h a a a a h h h h a a a h a h a a h a a a a a h a	Jexas Jech Stanford Illinois Texas Tech Washington State Texas A&M Texas A&M Pittsburgh Oregon Tulsa Wichita State Northern Illinois Wichita State Hawaii North Carolina Auburn		7-23. 20-21. 47-7. 22-38. 48-31. 39-0. 17-18. 29-8. 7-14. 14-18. 28-16. 10-37. 0-24. 7-7. 15-11. 10-13. 34-37. 31-7. 33-27. 0-29.
966 967 968 969 970 971 972 973 974 975 976 977 978 989 981 982 983 984 985 986 987 988 988	h a a a h h h h a a a h h h a a a h h a a a h h a a a h h a a a h h h a a a h h h h a a a h	Jexas Jech Stanford Illinois Texas Tech Washington State Texas A&M Texas A&M Pittsburgh Oregon Tulsa Wichita State Northern Illinois Wichita State Hawaii North Carolina Auburn Baylor Montana State	L W W W L W L L L W L L W W L W W L W W L W W L W W L W W L W W W W W W W W W W W W W	7-23. 20-21. 47-7. 22-38. 48-31. 39-0. 17-18. 29-8. 7-14. 14-18. 28-16. 14-28. 10-37. 0-24. 7-7. 15-11. 10-13. 31-7. 33-27. 0-20. 0-49. 14-27. 41-17.
966 967 968 969 970 971 972 973 974 975 977 978 979 980 981 982 983 984 985 986 987 988	h a a a h h h a a a h a a h h h a a a h h a a a h h h a a a a h h h a a a a h h h h a a a h	Jexas Jech Stanford Illinois Texas Tech Washington State Texas A&M Texas A&M Texas A&M Pittsburgh Oregon Tulsa Wichita State Northern Illinois Wichita State Hawaii North Carolina Auburn Baylor Montana State Virginia		7-23. 20-21. 47-7. 22-38. 48-31. 39-0. 17-18. 29-8. 7-14. 14-18. 28-16. 10-37. 0-24. 7-7. 15-11. 10-13. 34-37. 31-7. 33-27. 0-20. 0-49. 14-27. 41-17.
966 967 968 969 970 971 972 973 974 975 977 978 979 980 981 982 983 984 985 986 987 988	h a a a h h h a a a h a a h h h a a a h h a a a h h h a a a a h h h a a a a h h h h a a a h	Jexas Jech Stanford Illinois Texas Tech Washington State Texas A&M Texas A&M Texas A&M Pittsburgh Oregon Tulsa Wichita State Northern Illinois Wichita State Hawaii North Carolina Auburn Baylor Montana State Virginia		7-23. 20-21. 47-7. 22-38. 48-31. 39-0. 17-18. 29-8. 7-14. 14-18. 28-16. 10-37. 0-24. 7-7. 15-11. 10-13. 34-37. 31-7. 33-27. 0-20. 0-49. 14-27. 41-17.
966 967 968 969 970 971 972 973 974 975 977 978 979 980 981 982 983 984 985 986 987 988	h a a a h h h a a a h a a h h h a a a h h a a a h h h a a a a h h h a a a a h h h h a a a h	Jexas Jech Stanford Illinois Texas Tech Washington State Texas A&M Texas A&M Pittsburgh Oregon Tulsa Wichita State Northern Illinois Wichita State Hawaii North Carolina Auburn Baylor Montana State		7-23. 20-21. 47-7. 22-38. 48-31. 39-0. 17-18. 29-8. 7-14. 14-18. 28-16. 10-37. 0-24. 7-7. 15-11. 10-13. 34-37. 31-7. 33-27. 0-20. 0-49. 14-27. 41-17.



1993	n	Florida State	L	0-42
1994	a	Houston	W	35-13
1995	h	Cincinnati	W	23-18
1996	h	Ball State	W	35-10
1997	h	UAB	W	24-0
1998	h	Oklahoma State	L	28-32
1999	a	Notre Dame	L	13-48
2000	a	SMU	L	31-17
2001	h	Missouri State	W	24-10
2002	a	Iowa State	L	3-45
2003	h	Northwestern	L	20-28
2004	h	Tulsa	W	21-3
2005	h	Florida Atlantic	W	30-19
2006	h	Northwestern St.	W	49-18
2007	h	Central Michigan	W	52-7
2008	h	Florida International	W	40-10
2009	h	Northern Colorado	W	49-3
2010	h	North Dakota St.	L	3-6
2011	h	McNeese State	W	42-24
2012	h	South Dakota St.	W	31-17
2013	h	South Dakota	W	31-14
2014	h	SE Missouri State	W	34-28
2015	h	South Dakota St.	L	38-41
2016	h	Rhode island	W	55-6
2017	h	SE Missouri State	W	38-16
2018	h	Nicholls	L	23-26
2019	h	Indiana State	W	24-17
2020	<u>h</u>	Coastal Carolina	L	38-23
2021	.h	South Dakota	W	17-14
2022	h	Tennessee Tech	W	56-10

VS. OPPONENTS

Baylor	1-0
Colorado	
Iowa State	9-6
Kansas State	9-0
Missouri	13-10-3
Nebraska	4-20-1
Oklahoma	
Oklahoma State	1-7
SMU	1-0
Texas	0-1
Texas A&M	0-2
Texas Tech	1-5

KANSAS ON HOMECOMING Overall: 45-60-5

1912	Missouri	W	12-3
1913	Nebraska	L	0-9
1914	Missouri	<u>L</u>	7-10
1915	Nebraska	L	0-33
1916	Missouri	L	0-13
1917	Nebraska	L	3-13
1918	No game		
1919	Missouri	L	6-13
1920	Nebraska	T	20-20
1921	Missouri	W	15-9
1922	Nebraska	L	0-28
1923	Missouri		3-3
1924	Nebraska	L	7-14
1925	Missouri		10-7
1926	Nebraska		3-20
1927	Missouri		14-7
1928	Nebraska		0-20
1929	Missouri	L	0-7
1930	Nebraska	L	0-16
1931	Missouri	W	14-0
1932	Nebraska	L	6-20
1933	Missouri	W	27-0
1934	Nebraska		0-3
1935	Missouri		0-0
1936	Nebraska		0-26
1937	Missouri	<u>-</u>	0-0
1938	Nebraska		7-16
1939	Missouri		0-20
1940	Oklahoma		0-13
1941	Missouri		6-45
1942	Nebraska		7-14
1943	Missouri		7-6
1944	Nebraska	141	20-0
1945	Kansas State		27-0
1946	Nebraska		14-16
1947	Missouri		20-14
1948	Nebraska		27-7
1949	Missouri	L	28-34
1950	Nebraska		26-33
1951	Missouri		41-28
1952	Nebraska		13-14
1953	Missouri	<u>L</u>	6-10
1954	Missouri		18-41
1955	Missouri	W	137
1956	Nebraska	L	20-26
1957	Missouri	W	9-7
1958	Nebraska		29-7
1959	Missouri		9-13
1960	Colorado	W	34-6
1961	Kansas State	W	34-0
1962	Nebraska		16-40

1963	Kansas State	W	34-0
1964	Nebraska	L	7-14
1965	Kansas State	W	34-0
1966	Nebraska	L	13-24
1967	Kansas State	W	17-16 27-14
1968	Colorado	W	27-14
1969	Colorado	L	14-17
1970	Iowa State	W	24-10
1971	Kansas State	W	39-13
1972	Iowa State	L	8-34
1973	Kansas State	W	25-18
1974	Iowa State	L	25-18 6-22
1975	Oklahoma State	L	19-35
1976	Oklahoma	L	10-28
1977	Colorado	T	10-28 17-17
1978	Iowa State	Ĺ	7-13
1979	Oklahoma State	Ĺ	17-30
1980	Iowa State	W	28-17
1981	Oklahoma State	Ĺ	7-20
1982	Iowa State	W	24-17
1983	Missouri	W	24-17 37-27
1984	Oklahoma	W	28-11
1985	Colorado	<u>vv</u>	3-14
1986	lowa State		10-13
1987	lowa State	<u>-</u>	28-42
1988	Colorado	<u>-</u>	9-21
1989	lowa State	<u>-</u>	20-24
1990		W	
1990	Kansas State		27-24 41-0
	lowa State	W	27.10
1992	Oklahoma	W	27-10
1993	Iowa State		35-20 24-14
1994	Oklahoma State	W	
1995	Iowa State	W	34-7
1996	Colorado	L	7-20
1997	Iowa State	W	34-24
1998	Colorado	W	33-17
1999	SMU	W	27-9
2000	Colorado	W	23-15
2001	Oklahoma	<u>L</u>	10-38
2002	Colorado	L	29-53
2003	Baylor	W	28-21
2004	Kansas State	W	31-28
2005	Missouri	W	13-3
2006	Texas A&M	L	18-21
2007	Nebraska	W	76-39
2008	Texas Tech	L	21-63
2009	Iowa State	W	41-36
2010	Texas A&M	L	10-45
2011	Texas Tech	L	34-45
2012	Texas	L	17-21
2013	Texas Tech	L	16-54
2014	Oklahoma State	L	20-27
2015	Oklahoma	Ļ	7-62
2016	Oklahoma State	Ļ	20-44

2017	Texas Tech	L	19-65
2018	Oklahoma State	L	28-48
2019	Texas Tech	W	37-34
2020	Oklahoma State	L	7-47
2021	Texas Tech	L	14-41
2022	Iowa State	W	14-11

NOTE: 1918 Homecoming game cancelled after the season was shortened due to a campus-wide influenza outbreak

110 2023 KANSAS FOOTBALL

2023-24 BOWL SCHEDULE

Cricke R+L C Cure E New N	1exico Bowl / Kimmel LA Bowl nce Technologies Independence B Beach Bowl	C-USA vs. MAC MEAC vs. SWAC Sun Belt vs. C-USA AAC/C-USA/MAC/MW/Sun Belt C-USA vs. Mountain West Pac-12 vs. Mountain West owl C-USA vs. Big 12	Nassau, Bahamas Atlanta, Ga. New Orleans, La. Orlando, Fla. Albuquerque, NM. Inglewood, Calif.	10:00 a.m. 11:00 p.m. 1:15 p.m. 2:30 p.m. 4:45 p.m.	ESPN ABC ESPN ABC ESPN
R+L C Cure E New N	arriers New Orleans Bowl Bowl 1exico Bowl 7 Kimmel LA Bowl nce Technologies Independence B Beach Bowl	Sun Belt vs. C-USA AAC/C-USA/MAC/MW/Sun Belt C-USA vs. Mountain West Pac-12 vs. Mountain West	New Orleans, La. Orlando, Fla. Albuquerque, NM.	1:15 p.m. 2:30 p.m. 4:45 p.m.	ESPN ABC
Cure E New M	Bowl Iexico Bowl / Kimmel LA Bowl nce Technologies Independence B Beach Bowl	AAC/C-USA/MAC/MW/Sun Belt C-USA vs. Mountain West Pac-12 vs. Mountain West	Orlando, Fla. Albuquerque, NM.	2:30 p.m. 4:45 p.m.	ABC
New M	1exico Bowl / Kimmel LA Bowl nce Technologies Independence B Beach Bowl	C-USA vs. Mountain West Pac-12 vs. Mountain West	Albuquerque, NM.	4:45 p.m.	
	/ Kimmel LA Bowl nce Technologies Independence B Beach Bowl	Pac-12 vs. Mountain West			ESPN
	nce Technologies Independence B Beach Bowl		Inglewood, Calif.	6:70 n m	
Jimmy	Beach Bowl	owl C-USA vs. Big 12		6:30 p.m.	ABC
Radiar			Shreveport, La.	8:15 p.m.	ESPN
Monday, Dec. 18 Myrle		American/MAC/Sun Belt	Conway, S.C.	1:30 p.m.	ESPN
Tuesday, Dec. 19 Frisco	Bowl	AAC/C-USA/MAC/MW/Sun Belt	Frisco, Texas	8:00 p.m.	ESPN
Thursday, Dec. 21 RoofC	laim.Com Boca Raton Bowl	AAC/C-USA/MAC/MW/Sun Belt	Boca Raton, Fla.	7:00 p.m.	ESPN
Friday, Dec. 22 Union	Home Mortgage Gasparilla Bowl	SEC vs ACC/American	Tampa, Fla.	5:30 p.m.	ESPN
Saturday, Dec. 23 Ticket	Smarter Birmingham Bowl	SEC vs. American	Birmingham, Ala.	11:00 a.m.	ABC
Camel	lia Bowl	MAC vs. Sun Belt	Montgomery, Ala.	11:00 a.m.	ESPN
Lockh	eed Martin Armed Forces Bowl	American vs. C-USA	Fort Worth, Texas	2:30 p.m.	ABC
Famou	us Idaho Potato Bowl	Mountain West vs. MAC	Boise, Idaho	2:30 p.m.	ESPN
68 Ver	ntures Bowl	MAC vs. Sun Belt	Mobile, Ala.	6:00 p.m.	ESPN
SRS D	istribution Las Vegas Bowl	Pac-12 vs. Big Ten	Las Vegas, Nev.	6:30 p.m.	ABC
Easyp	ost Hawai'i Bowl	Mountain West vs. AAC/C-USA	Honolulu, Hawaii	9:30 p.m.	ESPN
Tuesday, Dec. 26 Quick	Lane Bowl	Big Ten vs. MAC	Detroit, Mich.	1:00 p.m.	ESPN
Servel	Pro First Responder Bowl	Big 12/ACC/American	Dallas, Texas	4:30 p.m.	ESPN
Guara	nteed Rate Bowl	Big 12 vs. Big Ten	Phoenix, Ariz.	8:00 p.m.	ESPN
Wednesday, Dec. 27 Militar	y Bowl	ACC vs. American	Anapolis, Md.	1:00 p.m.	ESPN
San Di	ego County Credit Union Holiday	Bowl Pac-12 vs. ACC	San Diego, Calif.	3:00 p.m.	FOX
Duke's	Mayo Bowl	ACC vs. SEC	Charlotte, N.C.	4:30 p.m.	ESPN
TaxAc	t Texas Bowl	Big 12 vs. SEC	Houston, Texas	8:00 p.m.	ESPN
Thursday, Dec. 28 Wasak	oi Fenway Bowl	ACC vs. American	Boston, Mass.	10:00 a.m.	ESPN
Bad B	oy Mowers Pinstripe Bowl	ACC vs. Big Ten	Bronx, N.Y.	1:15 p.m.	ESPN
Pop-Ta	arts Bowl	ACC vs. Big 12	Orlando, Fla.	4:45 p.m.	ESPN
Valero	Alamo Bowl	Big 12 vs. Pac-12	San Antonio, Texas	8:15 p.m.	ESPN
Friday, Dec. 29 TaxSla	yer Gator Bowl	ACC/Big Ten vs. SEC	Jacksonville, Fla.	11:00 a.m.	ESPN
Tony t	he Tiger Sun Bowl	ACC vs. Pac-12	El Paso, Texas	1:00 p.m.	CBS
Autoz	one Liberty Bowl	Big 12 vs. SEC	Memphis, Tenn.	2:30 p.m.	ESPN
Goody	year Cotton Bowl Classic	At-Large vs. At-Large	Arlington, Texas	7:00 p.m.	ESPN
Saturday, Dec. 30 Chick-	Fil-A Peach Bowl	At-Large vs. At-Large	Atlanta, Ga.	11:00 a.m.	ESPN
TransF	Perfect Music City Bowl	SEC vs. Big Ten	Nashville, Tenn.	1:00 p.m.	ABC
Capita	l One Orange Bowl	ACC vs. Big Ten/SEC	Miami, Fla.	3:00 p.m.	ESPN
Barsto	ol Sports Arizona Bowl	Mountain West vs. MAC	Tucson, Ariz.	3:30 p.m.	Barstool
Monday, Jan. 1 ReliaG	luest Bowl	SEC vs. Big Ten	Tampa, Fla.	11:00 a.m.	ESPN2
Cheez	-It Citrus Bowl	Big Ten vs. SEC	Orlando, Fla.	12:00 p.m.	ABC
Vrbo F	Fiesta Bowl	At-Large vs. At-Large	Glendale, Ariz.	12:00 p.m.	ESPN
Rose E	Bowl Game	CFP Semifinal	Pasadena, Calif.	4:00 p.m.	ESPN
AllSta	te Sugar Bowl	CFP Semifinal	New Orleans, La.	7:45 p.m.	ESPN
Monday, Jan. 8 Colleg	e Football Playoff National Cham	pionship Presented by AT&T	Houston, Texas	6:30 p.m.	ESPN

BIG 12 CONFERNCE BOWL AFFILIATIONS



Valero Alamo Bowl

Big 12 vs. Pac-12 December 28 (8:15 p.m.) San Antonio, Texas / ESPN



Pop-Tarts Bowl

Big 12 vs. ACC December 28 (4:45 p.m.) Orlando, Fla. / ESPN



TaxAct Texas Bowl

Big 12 vs. SEC December 27 (8:00 p.m.) Houston, Texas / ESPN



Autozone Liberty Bowl

Big 12 vs. SEC December 29 (2:30 p.m.) Memphis, Tenn. / ESPN



Guaranteed Rate Bowl

Big 12 vs. Big Ten December 26 (8:00 p.m.) Phoenix, Ariz. / ESPN



Radiance Technologies Independence Bowl

Big 12 vs. Conference USA December 16 (8:15 p.m.) Shreveport, La. / ESPN



ServPro First Responder Bowl

Big 12 vs. ACC/American/Pac-12 December 26 (4:30 p.m.) Dallas, Texas / ESPN



Lockheed Martin Armed Forces Bowl

Big 12 vs. American/C-USA/Pac-12 December 23 (2:30 p.m.) Fort Worth, Texas / ABC



SCODING									EIELD COAL	CEAH	ENCE							
SCORING			PAT	rs					FIELD GOAL	SEUU	ENCE			KANSAS			OPPOR	
	TD FGs	KICK	RUSH	RCV	PASS	DXP	SAF	PTS	Tennessee Tech					40				28), 27
Jacob Borcila	7-13	48-48						69	West Virginia								(27), (28)
Devin Neal	10							60	Houston				((22), (33)				(20)
Daniel Hishaw Jr.	6							36	Duke									2), (37)
Jalon Daniels	6							36	Iowa State					50		31	0, (35),	
Mason Fairchild	5							30	TCU					(40), 31				(39)
Quentin Skinner	5							30	Oklahoma									(37)
Luke Grimm	5							30	Baylor					(30)				
Lawrence Arnold	4							24	Oklahoma State					(21), (20)	, (31)			(35)
Jason Bean	4						<u> </u>	24	Texas Tech					41, 37		(33), (51), (30)
Jared Casey	3							18	Texas					34			(28), (40)
Torry Locklin	3							18	Kansas State									(27)
Cobee Bryant	2							12	Numbers in (parer	ntheses) i	indicate fie	eld goa	al was n	nade.				
Trevor Kardell	1							6	FIELD GOALS									
Sevion Morrison	1							6	FIELD GOALS									D. 17
Ky Thomas	1							6		FGM-FG		1-19	20-2					BLK
Owen PiePergerdes		2-2						5	Jacob Borcila	7-13	53.8	0-0	3-3	3-6	1-3	0-1	40	1
Total	56 7-13	53-53	0	0	0	0	0	410	Owen PiePergerdes	1-1		0-0	0-0	1-1	0-0	0-0	36	0
Opponents	51 16-21	46-47	1	1	1	0	1	406	Team Opponents	8-14 17-22	57.1 77.3	0-0	3-3 7-8	4-7 8-10	1-3 1-2	0-1 1-2	40 51	1
KICK RETURNS										17 22	77.3	0 0	, 0	0 10	12		31	
RICK RETORIS	NO		YDS		AVG	TD		LONG	PUNTING	NO.	YDS	AVG	10	NG TB	FC	120	50+	BLK
Kenny Logan Jr.	12		237		19.8	0		38	Reis Vernon	NO. 34	1,357	39.9	60		10	10	2	O DLR
Sevion Morrison	5		121		24.2	0		37							10		<u>Z</u>	
Trevor Wilson	2		11		5.5	0		9	Grayden Addison	5	186	37.2	53		<u>l</u>	0	!	0
Andrew Russell	1		0		0.0	0		0	Jalon Daniels	2	81	40.5	48		0	<u> </u>	0	0
Trevor Kardell	 1		3		3.0	0		3	Jason Bean	!	41	41.0	41		0	!	0	0
Steven McBride			31		31.0	0		31	Total	42	1,665	39.6	60		10	12	3	0
Total	22		403		18.3	0		38	Opponents	37	1,578	42.6	72	2 5	14	9	8	0
Opponents	21		501		23.9	0		69	KICKOFFS									
PUNT RETURNS									Tabor Allen	NO. 79	YDS 4,826		.VG 1.1	TB 43			NET 	YDLN
PUNI RETURNS	NO		YDS		AVG	TD		LONG	Total	79 79	4,826 4,82 6		1.1 1.1	43 43	2 2 2 :		39	26
OJ Burroughs	3		18		6.0	0		16	Opponents	83	5,044		0.8	49	2 2		39	25
Luke Grimm			-3		-3.0	0		0	• • •		-,- :							
Total	4		15		3.8	0		6	ALL-PURPOS									
Opponents	10		73		7.3	0		22	Devin Neal	G 13		JSH 190	REC 183	PR 0	KOR 0	IR 0	TOT 1,273	AVG/G 97.9
									Lawrence Arnold	13		130	716	0	0	0	716	55.1
FUMBLE RETUR	RNS								Luke Grimm	12			623	-3		0	620	51.7
	NO		YDS		AVG	TD		LONG		1 <u>2</u> 13					0	0	481	37.0
Jereme Robinson	2		49		24.5	0		49	Quentin Skinner	13	41		440	0				34.1
Torry Locklin			43		24.5				Macon Fairchild		0		117	Λ				
	2		0			0		0	Mason Fairchild	13		r	443	0	0	0	443	172
Hayden Hatcher					0.0	0		0	Jalon Daniels	13 9	42		0	0	0	0	425	47.2
Hayden Hatcher Kenny Logan Jr.	2		0		0.0 0.0			0	Jalon Daniels Daniel Hlshaw Jr.	13 9 5	42 26	2	0 95	0	0 0 0	0 0 0	425 348	71.4
Kenny Logan Jr.	2		0		0.0 0.0 0.0	0 0 0		0	Jalon Daniels Daniel Hlshaw Jr. Sevion Morrison	13 9 5 12	42 26 16	2	0 95 26	0 0 0	0 0 0 128	0 0 0	425 348 319	71.4 26.6
Kenny Logan Jr. Caleb Sampson	2		0 0 0		0.0 0.0 0.0 0.0	0		0 0 0	Jalon Daniels Daniel Hlshaw Jr. Sevion Morrison Kenny Logan Jr.	13 9 5 12 13	42 26 16 0	2	0 95 26 0	0 0 0 0	0 0 0 128 237	0 0 0 0 0 43	425 348 319 280	71.4 26.6 21.5
Kenny Logan Jr. Caleb Sampson Lorenzo McCaskill	2		0 0 0 0 0		0.0 0.0 0.0 0.0 0.0	0 0 0 0		0 0 0 0	Jalon Daniels Daniel Hlshaw Jr. Sevion Morrison Kenny Logan Jr. Jared Casey	13 9 5 12 13	42 26 16 0 0	2 5	0 95 26 0 224	0 0 0 0	0 0 0 128 237 0	0 0 0 0 0 43	425 348 319 280 224	71.4 26.6 21.5 17.2
Kenny Logan Jr. Caleb Sampson Lorenzo McCaskill Total	2 2 1 1 1 9		0 0 0 0 0 0 49		0.0 0.0 0.0 0.0 0.0 5.4	0 0 0 0 0		0 0 0 0 49	Jalon Daniels Daniel Hlshaw Jr. Sevion Morrison Kenny Logan Jr. Jared Casey Jason Bean	13 9 5 12 13 13	42 26 16 0 0	2 2 2	0 95 26 0 224 0	0 0 0 0 0	0 0 0 128 237 0	0 0 0 0 43 0	425 348 319 280 224 222	71.4 26.6 21.5 17.2 18.5
Kenny Logan Jr. Caleb Sampson Lorenzo McCaskill	2 2 1 1		0 0 0 0 0		0.0 0.0 0.0 0.0 0.0	0 0 0 0		0 0 0 0	Jalon Daniels Daniel Hlshaw Jr. Sevion Morrison Kenny Logan Jr. Jared Casey Jason Bean Ky Thomas	13 9 5 12 13 13 12	42 26 16 0 0 22 16	2 2 2	0 95 26 0 224 0 39	0 0 0 0 0 0	0 0 0 128 237 0 0	0 0 0 0 43 0 0	425 348 319 280 224 222 201	71.4 26.6 21.5 17.2 18.5 22.3
Kenny Logan Jr. Caleb Sampson Lorenzo McCaskill Total Opponents	2 2 1 1 1 9		0 0 0 0 0 0 49		0.0 0.0 0.0 0.0 0.0 5.4	0 0 0 0 0		0 0 0 0 49	Jalon Daniels Daniel HIshaw Jr. Sevion Morrison Kenny Logan Jr. Jared Casey Jason Bean Ky Thomas Torry Locklin	13 9 5 12 13 13 12 9	42 26 16 0 0 22 16	2 2 2	0 95 26 0 224 0 39	0 0 0 0 0 0 0	0 0 0 128 237 0 0	0 0 0 0 43 0 0 0	425 348 319 280 224 222 201 187	71.4 26.6 21.5 17.2 18.5 22.3 14.4
Kenny Logan Jr. Caleb Sampson Lorenzo McCaskill Total	2 2 1 1 1 9 10		0 0 0 0 0 0 49 26		0.0 0.0 0.0 0.0 0.0 0.0 5.4 2.6	0 0 0 0 0 0		0 0 0 49 18	Jalon Daniels Daniel HIshaw Jr. Sevion Morrison Kenny Logan Jr. Jared Casey Jason Bean Ky Thomas Torry Locklin Tanaka Scott	13 9 5 12 13 13 12 9	42 26 16 0 0 22 16 32	2 2 2	0 95 26 0 224 0 39 155 109	0 0 0 0 0 0	0 0 0 128 237 0 0 0	0 0 0 0 43 0 0 0	425 348 319 280 224 222 201 187 110	71.4 26.6 21.5 17.2 18.5 22.3 14.4 9.2
Kenny Logan Jr. Caleb Sampson Lorenzo McCaskill Total Opponents	2 2 1 1 1 9 10		0 0 0 0 0 49 26		0.0 0.0 0.0 0.0 0.0 5.4 2.6	0 0 0 0 0 0 0		0 0 0 49 18	Jalon Daniels Daniel HIshaw Jr. Sevion Morrison Kenny Logan Jr. Jared Casey Jason Bean Ky Thomas Torry Locklin Tanaka Scott Kevin Terry	13 9 5 12 13 13 12 9 13 12 12	42 26 16 0 0 22 16 32 1	2 2 2	0 95 26 0 224 0 39	0 0 0 0 0 0 0	0 0 0 128 237 0 0 0 0	0 0 0 0 43 0 0 0 0	425 348 319 280 224 222 201 187 110 89	71.4 26.6 21.5 17.2 18.5 22.3 14.4
Kenny Logan Jr. Caleb Sampson Lorenzo McCaskill Total Opponents INTERCEPTION Cobee Bryant	2 2 1 1 1 9 10 S		0 0 0 0 0 49 26		0.0 0.0 0.0 0.0 0.0 5.4 2.6	0 0 0 0 0 0 0 TD		0 0 0 49 18	Jalon Daniels Daniel HIshaw Jr. Sevion Morrison Kenny Logan Jr. Jared Casey Jason Bean Ky Thomas Torry Locklin Tanaka Scott Kevin Terry Cobee Bryant	13 9 5 12 13 13 12 9 13 12 13	42 26 16 0 0 22 16 32 1	2 2 2	0 95 26 0 224 0 39 155 109 93	0 0 0 0 0 0 0 0	0 0 0 128 237 0 0 0 0	0 0 0 0 43 0 0 0 0 0 0	425 348 319 280 224 222 201 187 110 89 86	71.4 26.6 21.5 17.2 18.5 22.3 14.4 9.2 6.8 7.2
Kenny Logan Jr. Caleb Sampson Lorenzo McCaskill Total Opponents INTERCEPTION Cobee Bryant Kenny Logan Jr.	2 2 1 1 1 9 10 S NO 3		0 0 0 0 0 49 26		0.0 0.0 0.0 0.0 0.0 0.0 5.4 2.6 AVG 28.7 21.5	0 0 0 0 0 0 0		0 0 0 49 18	Jalon Daniels Daniel HIshaw Jr. Sevion Morrison Kenny Logan Jr. Jared Casey Jason Bean Ky Thomas Torry Locklin Tanaka Scott Kevin Terry Cobee Bryant Trevor Kardell	13 9 5 12 13 13 12 9 13 12 13 12	42 26 16 0 0 22 16, 32 1 -4 0 0	2 2 2	0 95 26 0 224 0 39 155 109 93 0 65	0 0 0 0 0 0 0 0	0 0 0 128 237 0 0 0 0 0	0 0 0 0 43 0 0 0 0 0 0 0 0 0	425 348 319 280 224 222 201 187 110 89 86 68	71.4 26.6 21.5 17.2 18.5 22.3 14.4 9.2 6.8
Kenny Logan Jr. Caleb Sampson Lorenzo McCaskill Total Opponents INTERCEPTION Cobee Bryant Kenny Logan Jr. Mello Dotson	2 2 1 1 1 9 10 S		0 0 0 0 0 0 49 26 YDS 86 43 18		0.0 0.0 0.0 0.0 0.0 5.4 2.6 AVG 28.7 21.5 9.0	0 0 0 0 0 0 0 TD 1 0		0 0 0 49 18 LONG 82 26	Jalon Daniels Daniel HIshaw Jr. Sevion Morrison Kenny Logan Jr. Jared Casey Jason Bean Ky Thomas Torry Locklin Tanaka Scott Kevin Terry Cobee Bryant	13 9 5 12 13 13 12 9 13 12 13	42 26 16 0 0 22 16 32 1	2 2 2	0 95 26 0 224 0 39 155 109 93 0 65	0 0 0 0 0 0 0 0	0 0 0 128 237 0 0 0 0	0 0 0 0 43 0 0 0 0 0 0	425 348 319 280 224 222 201 187 110 89 86 68 63	71.4 26.6 21.5 17.2 18.5 22.3 14.4 9.2 6.8 7.2 5.2
Kenny Logan Jr. Caleb Sampson Lorenzo McCaskill Total Opponents INTERCEPTION Cobee Bryant Kenny Logan Jr. Mello Dotson Eriq Gilyard	2 2 1 1 1 9 10 S NO 3		0 0 0 0 0 49 26 YDS 86 43 18		0.0 0.0 0.0 0.0 0.0 5.4 2.6 AVG 28.7 21.5 9.0	0 0 0 0 0 0 0 TD 1 0 0		0 0 0 49 18 LONG 82 26 13	Jalon Daniels Daniel HIshaw Jr. Sevion Morrison Kenny Logan Jr. Jared Casey Jason Bean Ky Thomas Torry Locklin Tanaka Scott Kevin Terry Cobee Bryant Trevor Kardell	13 9 5 12 13 13 12 9 13 12 13 12	42 26 0 0 0 22 22 32 32 1 0 0 0 0 0 4	2 2 2	0 95 26 0 224 0 39 155 109 93 0 65 52 23	0 0 0 0 0 0 0 0 0 0	0 0 0 128 237 0 0 0 0 0	0 0 0 0 43 0 0 0 0 0 0 0 0 0 0 0 0	425 348 319 280 224 222 201 187 110 89 86 68	71.4 26.6 21.5 17.2 18.5 22.3 14.4 9.2 6.8 7.2 5.2
Kenny Logan Jr. Caleb Sampson Lorenzo McCaskill Total Opponents INTERCEPTION Cobee Bryant Kenny Logan Jr. Mello Dotson Eriq Gilyard Craig Young	2 2 1 1 1 9 10 S NO 3		0 0 0 0 0 49 26 YDS 86 43 18 11		0.0 0.0 0.0 0.0 0.0 5.4 2.6 AVG 28.7 21.5 9.0 11.0	0 0 0 0 0 0 0 1 1 0 0		0 0 0 49 18 LONG 82 26 13 11	Jalon Daniels Daniel HIshaw Jr. Sevion Morrison Kenny Logan Jr. Jared Casey Jason Bean Ky Thomas Torry Locklin Tanaka Scott Kevin Terry Cobee Bryant Trevor Kardell Trevor Wilson	13 9 5 12 13 13 12 9 13 12 13 12 13	42 26 0 0 0 22 22 32 32 1 0 0 0 0 0 0 0 0 0 0 0 0 0 0 0 0 0 0	2 2 2	0 95 26 0 224 0 39 155 109 93 0 65	0 0 0 0 0 0 0 0 0 0 0 0	0 0 0 128 237 0 0 0 0 0 0	0 0 0 0 0 0 43 0 0 0 0 0 0 0 0 0 0 0 0 0	425 348 319 280 224 222 201 187 110 89 86 68 63	71.4 26.6 21.5 17.2 18.5 22.3 14.4 9.2 6.8 7.2 5.2
Kenny Logan Jr. Caleb Sampson Lorenzo McCaskill Total Opponents INTERCEPTION Cobee Bryant Kenny Logan Jr. Mello Dotson Eriq Gilyard Craig Young OJ Burroughs	2 2 1 1 1 9 10 S NO 3		0 0 0 0 0 49 26 YDS 86 43 18 11 13		0.0 0.0 0.0 0.0 0.0 5.4 2.6 AVG 28.7 21.5 9.0 11.0 13.0	0 0 0 0 0 0 0 1 1 0 0 0		0 0 0 49 18 LONG 82 26 13 11 13	Jalon Daniels Daniel HIshaw Jr. Sevion Morrison Kenny Logan Jr. Jared Casey Jason Bean Ky Thomas Torry Locklin Tanaka Scott Kevin Terry Cobee Bryant Trevor Kardell Trevor Wilson Steven McBride	13 9 5 12 13 13 12 12 12 13 13 14 4 6	42 26 0 0 0 22 22 32 32 1 0 0 0 0 0 4 0 0 0 0 0 0 0 0 0 0 0 0 0	2 2 2	0 95 26 0 224 0 39 155 109 93 0 65 52 23 0	0 0 0 0 0 0 0 0 0 0 0 0	0 0 0 128 237 0 0 0 0 0 0 0 0	0 0 0 0 43 0 0 0 0 0 0 0 0 0 0 0 0	425 348 319 280 224 222 201 187 110 89 86 68 63 58	71.4 26.6 21.5 17.2 18.5 22.3 14.4 9.2 6.8 7.2 5.2 15.8 9.7 2.8
Kenny Logan Jr. Caleb Sampson Lorenzo McCaskill Total Opponents INTERCEPTION Cobee Bryant Kenny Logan Jr. Mello Dotson Eriq Gilyard Craig Young OJ Burroughs Rich Miller	2 2 1 1 1 9 10 S NO 3 2 2 1 1		0 0 0 0 0 49 26 YDS 86 43 18 11 13 0 37		0.0 0.0 0.0 0.0 0.0 5.4 2.6 AVG 28.7 21.5 9.0 11.0 13.0 0.0 37.0	0 0 0 0 0 0 0 1 1 0 0 0		0 0 0 49 18 LONG 82 26 13 11 13 0 37	Jalon Daniels Daniel HIshaw Jr. Sevion Morrison Kenny Logan Jr. Jared Casey Jason Bean Ky Thomas Torry Locklin Tanaka Scott Kevin Terry Cobee Bryant Trevor Kardell Trevor Wilson Steven McBride Rich Miller Douglas Emilien	13 9 5 12 13 13 12 12 12 13 13 14 4 6	42 266 0 0 0 22 25 32 16 -4 0 0 0 0 0 0 4 4	2 2 2	0 95 26 0 224 0 39 155 109 93 0 65 52 23 0	0 0 0 0 0 0 0 0 0 0 0 0	0 0 0 128 237 0 0 0 0 0 0 0 0 0 0 0 0	0 0 0 0 0 43 0 0 0 0 0 0 0 0 0 0 0 0 0 0	425 348 319 280 224 222 201 187 110 89 86 68 63 58 37 21	71.4 26.6 21.5 17.2 18.5 22.3 14.4 9.2 6.8 7.2 5.2 15.8 9.7 2.8
Kenny Logan Jr. Caleb Sampson Lorenzo McCaskill Total Opponents INTERCEPTION Cobee Bryant Kenny Logan Jr. Mello Dotson Eriq Gilyard Craig Young OJ Burroughs Rich Miller Total	2 2 1 1 1 9 10 S NO 3 2 2 2 1 1 1		0 0 0 0 0 49 26 YDS 86 43 18 11 13 0 37 208		0.0 0.0 0.0 0.0 0.0 5.4 2.6 AVG 28.7 21.5 9.0 11.0 13.0 0.0 37.0 18.9	0 0 0 0 0 0 0 0 1 1 0 0 0 0		0 0 0 49 18 LONG 82 26 13 11 13 0 37 86	Jalon Daniels Daniel HIshaw Jr. Sevion Morrison Kenny Logan Jr. Jared Casey Jason Bean Ky Thomas Torry Locklin Tanaka Scott Kevin Terry Cobee Bryant Trevor Kardell Trevor Wilson Steven McBride Rich Miller	13 9 9 5 12 13 13 12 12 12 12 13 13 13 13 13 13 13 13 13 13 13 13 13	42 266 0 0 0 22 25 32 16 -4 0 0 0 0 0 0 4 4	2 2 2	0 95 26 0 224 0 39 155 109 93 0 65 52 23 0 21	0 0 0 0 0 0 0 0 0 0 0	0 0 0 128 237 0 0 0 0 0 0 0 0	0 0 0 0 0 43 0 0 0 0 0 0 0 0 0 0 0 0 0 0	425 348 319 280 224 222 201 187 110 89 86 68 63 58 37	71.4 26.6 21.5 17.2 18.5 22.3 14.4 9.2 6.8 7.2 5.2 15.8 9.7 2.8
Kenny Logan Jr. Caleb Sampson Lorenzo McCaskill Total Opponents INTERCEPTION Cobee Bryant Kenny Logan Jr. Mello Dotson Eriq Gilyard Craig Young OJ Burroughs Rich Miller	2 2 1 1 1 9 10 S NO 3 2 2 1 1		0 0 0 0 0 49 26 YDS 86 43 18 11 13 0 37		0.0 0.0 0.0 0.0 0.0 5.4 2.6 AVG 28.7 21.5 9.0 11.0 13.0 0.0 37.0	0 0 0 0 0 0 0 1 1 0 0 0		0 0 0 49 18 LONG 82 26 13 11 13 0 37	Jalon Daniels Daniel HIshaw Jr. Sevion Morrison Kenny Logan Jr. Jared Casey Jason Bean Ky Thomas Torry Locklin Tanaka Scott Kevin Terry Cobee Bryant Trevor Kardell Trevor Wilson Steven McBride Rich Miller Douglas Emilien Mello Dotson OJ Burroughs	13 9 5 12 13 13 13 12 12 12 12 13 13 13 13 13 13 13 13 13 13 13 13 13	42 26 0 0 0 22 22 16 32 1 0 0 0 0 0 0 0 0 4 4 0 0 0 0 0 0 0 0 0	2 2 2	0 95 26 0 224 0 39 155 109 93 0 65 52 23 0 21	0 0 0 0 0 0 0 0 0 0 0 0 0 0 0 0 0 0 0	0 0 0 128 237 0 0 0 0 0 0 0 0 0 0 0 0 0 0 0 0 0 0 0	0 0 0 0 0 43 0 0 0 0 0 0 0 0 0 0 0 0 0 0	425 348 319 280 224 222 201 187 110 89 86 68 63 58 37 21 18	71.4 26.6 21.5 17.2 18.5 22.3 14.4 9.2 6.8 7.2 5.2 15.8 9.7 2.8 1.6
Kenny Logan Jr. Caleb Sampson Lorenzo McCaskill Total Opponents INTERCEPTION Cobee Bryant Kenny Logan Jr. Mello Dotson Eriq Gilyard Craig Young OJ Burroughs Rich Miller Total	2 2 1 1 1 9 10 S NO 3 2 2 2 1 1 1		0 0 0 0 0 49 26 YDS 86 43 18 11 13 0 37 208		0.0 0.0 0.0 0.0 0.0 5.4 2.6 AVG 28.7 21.5 9.0 11.0 13.0 0.0 37.0 18.9	0 0 0 0 0 0 0 0 1 1 0 0 0 0		0 0 0 49 18 LONG 82 26 13 11 13 0 37 86	Jalon Daniels Daniel HIshaw Jr. Sevion Morrison Kenny Logan Jr. Jared Casey Jason Bean Ky Thomas Torry Locklin Tanaka Scott Kevin Terry Cobee Bryant Trevor Kardell Trevor Wilson Steven McBride Rich Miller Douglas Emilien Mello Dotson OJ Burroughs Craig Young	13 9 5 12 13 13 12 12 12 13 13 14 4 6 6 13 13 13	42 266 0 0 0 22 166 32 1 1 -4 0 0 0 0 0 0 0 0 0 0 0 0 0 0 0 0 0 0	2 2 2	0 95 26 0 224 0 39 155 109 93 0 65 52 23 0 21 0	0 0 0 0 0 0 0 0 0 0 0 0 0 0 0 0 0 0 0	0 0 0 128 237 0 0 0 0 0 0 0 0 0 0 0 0 0 0 0 0 0 0 0	0 0 0 0 0 43 0 0 0 0 0 0 0 0 0 0 0 0 0 0	425 348 319 280 224 222 201 187 110 89 86 68 63 58 37 21 18	71.4 26.6 21.5 17.2 18.5 22.3 14.4 9.2 6.8 7.2 5.2 15.8 9.7 2.8 1.6 1.4
Kenny Logan Jr. Caleb Sampson Lorenzo McCaskill Total Opponents INTERCEPTION Cobee Bryant Kenny Logan Jr. Mello Dotson Eriq Gilyard Craig Young OJ Burroughs Rich Miller Total	2 2 1 1 1 9 10 S NO 3 2 2 2 1 1 1		0 0 0 0 0 49 26 YDS 86 43 18 11 13 0 37 208		0.0 0.0 0.0 0.0 0.0 5.4 2.6 AVG 28.7 21.5 9.0 11.0 13.0 0.0 37.0 18.9	0 0 0 0 0 0 0 0 1 1 0 0 0 0		0 0 0 49 18 LONG 82 26 13 11 13 0 37 86	Jalon Daniels Daniel HIshaw Jr. Sevion Morrison Kenny Logan Jr. Jared Casey Jason Bean Ky Thomas Torry Locklin Tanaka Scott Kevin Terry Cobee Bryant Trevor Kardell Trevor Wilson Steven McBride Rich Miller Douglas Emilien Mello Dotson OJ Burroughs Craig Young Erig Gilyard	13 9 5 12 13 13 13 12 12 12 12 13 13 13 13 13 13 13 13 13 13 13 13 13	42 266 0 0 0 22 166 32 1 1 -4 0 0 0 0 0 0 0 0 0 0 0 0 0 0 0 0 0 0	2 2 2	0 95 26 0 2224 0 39 155 109 93 0 65 52 23 0 21 0 0	0 0 0 0 0 0 0 0 0 0 0 0 0 0 0 0 0 0 0	0 0 0 128 237 0 0 0 0 0 0 0 0 0 0 0 0 0 0 0 0 0 0 0	0 0 0 0 0 43 0 0 0 0 0 0 0 0 0 0 0 0 0 0	425 348 319 280 224 222 201 187 110 89 86 68 63 58 37 21 18 18 18 11	71.4 26.6 21.5 17.2 18.5 22.3 14.4 9.2 6.8 7.2 5.2 15.8 9.7 2.8 1.6 1.4 1.4
Kenny Logan Jr. Caleb Sampson Lorenzo McCaskill Total Opponents INTERCEPTION Cobee Bryant Kenny Logan Jr. Mello Dotson Eriq Gilyard Craig Young OJ Burroughs Rich Miller Total	2 2 1 1 1 9 10 S NO 3 2 2 2 1 1 1		0 0 0 0 0 49 26 YDS 86 43 18 11 13 0 37 208		0.0 0.0 0.0 0.0 0.0 5.4 2.6 AVG 28.7 21.5 9.0 11.0 13.0 0.0 37.0 18.9	0 0 0 0 0 0 0 0 1 1 0 0 0 0		0 0 0 49 18 LONG 82 26 13 11 13 0 37 86	Jalon Daniels Daniel HIshaw Jr. Sevion Morrison Kenny Logan Jr. Jared Casey Jason Bean Ky Thomas Torry Locklin Tanaka Scott Kevin Terry Cobee Bryant Trevor Kardell Trevor Wilson Steven McBride Rich Miller Douglas Emilien Mello Dotson OJ Burroughs Craig Young Erig Gilyard Ethan Vasko	13 9 5 12 13 13 12 12 12 13 13 14 4 4 6 6 13 13 13 13 13 13	42 26 0 0 0 22 32 32 1 -4 0 0 0 0 0 0 0 0 0 0 0 0 0 0 0 0 0 0	2 2 2	0 95 26 0 2224 0 39 155 109 93 0 65 52 23 0 21 0 0	0 0 0 0 0 0 0 0 0 0 0 0 0 0 0 0 0 0 0	0 0 0 128 237 0 0 0 0 0 0 0 0 0 0 0 0 0 0 0 0 0 0 0	0 0 0 0 0 43 0 0 0 0 0 0 0 0 0 0 0 0 0 0	425 348 319 280 224 222 201 187 110 89 86 68 63 58 37 21 18 18 18 13 11 6	71.4 26.6 21.5 17.2 18.5 22.3 14.4 9.2 6.8 7.2 5.2 15.8 9.7 2.8 1.6 1.4 1.4 1.0 0.9 6.0
Kenny Logan Jr. Caleb Sampson Lorenzo McCaskill Total Opponents INTERCEPTION Cobee Bryant Kenny Logan Jr. Mello Dotson Eriq Gilyard Craig Young OJ Burroughs Rich Miller Total	2 2 1 1 1 9 10 S NO 3 2 2 2 1 1 1		0 0 0 0 0 49 26 YDS 86 43 18 11 13 0 37 208		0.0 0.0 0.0 0.0 0.0 5.4 2.6 AVG 28.7 21.5 9.0 11.0 13.0 0.0 37.0 18.9	0 0 0 0 0 0 0 0 1 1 0 0 0 0		0 0 0 49 18 LONG 82 26 13 11 13 0 37 86	Jalon Daniels Daniel HIshaw Jr. Sevion Morrison Kenny Logan Jr. Jared Casey Jason Bean Ky Thomas Torry Locklin Tanaka Scott Kevin Terry Cobee Bryant Trevor Kardell Trevor Wilson Steven McBride Rich Miller Douglas Emilien Mello Dotson OJ Burroughs Craig Young Erig Gilyard Ethan Vasko DeAndre Thomas	13 9 5 12 13 13 12 12 13 13 14 4 6 6 13 13 13 13 13 12 12 11 13	42 266 0 0 0 22 16, 32 1 -4 0 0 0 0 0 0 0 0 0 0 0 0 0 0 0 0 0 0	2 2 2 2 2 2 2 2 2 2 2 2 2 2 2 2 2 2 2 2	0 95 26 0 224 0 39 155 109 93 0 65 52 23 0 0 0 0	0 0 0 0 0 0 0 0 0 0 0 0 0 0 0 0 0 0 0	0 0 0 128 237 0 0 0 0 0 0 0 0 0 0 0 0 0 0 0 0 0 0 0	0 0 0 0 0 0 0 0 0 0 0 0 0 0 0 0 0 0 0	425 348 319 280 224 222 201 187 110 89 86 68 63 58 37 21 18 18 18 13 11 6 5 5	71.4 26.6 21.5 17.2 18.5 22.3 14.4 9.2 6.8 7.2 5.2 15.8 9.7 2.8 1.6 1.4 1.0 0.9 6.0 5.0
Kenny Logan Jr. Caleb Sampson Lorenzo McCaskill Total Opponents INTERCEPTION Cobee Bryant Kenny Logan Jr. Mello Dotson Eriq Gilyard Craig Young OJ Burroughs Rich Miller Total	2 2 1 1 1 9 10 S NO 3 2 2 2 1 1 1		0 0 0 0 0 49 26 YDS 86 43 18 11 13 0 37 208		0.0 0.0 0.0 0.0 0.0 5.4 2.6 AVG 28.7 21.5 9.0 11.0 13.0 0.0 37.0 18.9	0 0 0 0 0 0 0 0 1 1 0 0 0 0		0 0 0 49 18 LONG 82 26 13 11 13 0 37 86	Jalon Daniels Daniel HIshaw Jr. Sevion Morrison Kenny Logan Jr. Jared Casey Jason Bean Ky Thomas Torry Locklin Tanaka Scott Kevin Terry Cobee Bryant Trevor Kardell Trevor Wilson Steven McBride Rich Miller Douglas Emilien Mello Dotson OJ Burroughs Craig Young Erig Gilyard Ethan Vasko DeAndre Thomas Team	13 9 9 12 13 13 12 9 13 12 13 14 4 6 13 13 13 13 13 13 13 13	42266 0 0 0 0 0 0 0 0 0 0 0 0 0 0 5 5 -16	2 2 2 2 2 2 2 2 2 2 2 2 2 2 2 2 2 2 2 2	0 95 26 0 2224 0 39 155 109 93 0 65 52 23 0 0 0 0 0	0 0 0 0 0 0 0 0 0 0 0 0 0 0 0 0 0 0 0	0 0 0 128 237 0 0 0 0 0 0 0 0 0 0 0 0 0 0 0 0 0 0 0	0 0 0 0 0 0 0 0 0 0 0 0 0 0 0 0 0 0 0	425 348 319 280 224 222 201 187 110 89 86 63 58 37 21 18 18 13 11 6 5 -16	71.4 26.6 21.5 17.2 18.5 22.3 14.4 9.2 6.8 7.2 5.2 15.8 9.7 2.8 1.6 1.4 1.4 1.0 0.9 6.0
Kenny Logan Jr. Caleb Sampson Lorenzo McCaskill Total Opponents INTERCEPTION Cobee Bryant Kenny Logan Jr. Mello Dotson Eriq Gilyard Craig Young OJ Burroughs Rich Miller Total	2 2 1 1 1 9 10 S NO 3 2 2 2 1 1 1		0 0 0 0 0 49 26 YDS 86 43 18 11 13 0 37 208		0.0 0.0 0.0 0.0 0.0 5.4 2.6 AVG 28.7 21.5 9.0 11.0 13.0 0.0 37.0 18.9	0 0 0 0 0 0 0 0 1 1 0 0 0 0		0 0 0 49 18 LONG 82 26 13 11 13 0 37 86	Jalon Daniels Daniel HIshaw Jr. Sevion Morrison Kenny Logan Jr. Jared Casey Jason Bean Ky Thomas Torry Locklin Tanaka Scott Kevin Terry Cobee Bryant Trevor Kardell Trevor Wilson Steven McBride Rich Miller Douglas Emilien Mello Dotson OJ Burroughs Craig Young Erig Gilyard Ethan Vasko DeAndre Thomas	13 9 5 12 13 13 12 12 13 13 14 4 6 6 13 13 13 13 13 12 12 11 13	42 26 0 0 0 22 16 16 0 0 0 0 0 0 0 0 0 0 0 0 0	2 2 2 2 2 2 2 2 2 2 2 2 2 2 2 2 2 2 2 2	0 95 26 0 224 0 39 155 109 93 0 65 52 23 0 0 0 0	0 0 0 0 0 0 0 0 0 0 0 0 0 0 0 0 0 0 0	0 0 0 128 237 0 0 0 0 0 0 0 0 0 0 0 0 0 0 0 0 0 0 0	0 0 0 0 0 0 0 0 0 0 0 0 0 0 0 0 0 0 0	425 348 319 280 224 222 201 187 110 89 86 63 58 37 21 18 18 13 11 6 5 -16 6,335	71.4 26.6 21.5 17.2 18.5 22.3 14.4 9.2 6.8 7.2 5.2 15.8 9.7 2.8 1.6 1.4 1.0 0.9 6.0 5.0

DEFENSE													
		TACKLES				SACKS	PASS D	EF		FUMBL	ES	BLOCKED	
	GP	SOLO	Α	TOTAL	TFL/YDS	NO-YARDS	INT-YDS	BRUP	QBH	RCV-YDS	FF	KICK	SAF
1 Kenny Logan Jr.	13	72	34	106	1.5-3	······	2-43	5	1	1-0	1	······	
30 Rich Miller	13	56	38	94	3-13	1-4	1-37	<u>:</u>	1	·	:		
15 Craig Young	13	42	18	60	5.5-26	4.5-23	1-13	3	4	······]		:
47 Lonnie Phelps	13	45	12	57	11.5-52	7-40		1	6	······	1		
3 Ra'Mello Dotson	13	41	13	54	1-2		2-18	6	:	······	:		:
4 Marvin Grant	13	34	18	52	2-2			1	:		1		
7 Lorenzo McCaskill	13	32	18	50	0.5-1		·	1	1	1-0	:	······································	
5 O.J. Burroughs	13	38	11	49	0.5-1		2-0	3	<u>:</u>	······	1	:	
6 Taiwan Berryhill	13	28	18	46	6-22	2-13	·	1	1	······································	····:	······································	
2 Cobee Bryant	12	32	6	38	0.5-1	······································	3-86	9	:	1-37	1	······	
90 Jereme Robinson	13	22	12	34	8.5-36	3-23	·		2	2-49	2	1	
99 Malcolm Lee	13	19	12	31	3.5-14	1-5	·	2	1	······	:	······	
98 Caleb Sampson	13	14	12	26	4-19	2.5-17	·	2	1	1-0	:	······	
13 Eriq Gilyard	12	18	6	24	2-2	······	1-11	1	:	······	:	······	
37 Hayden Hatcher	13	9	12	21	2-5	0.5-2		1	2	2-0	:	:	
18 Kalon Gervin	13	17	4	21	1-1			4	:		:	······································	
11 Eddie Wilson	13	9	11	20	1.5-2	<u>:</u>		1		·	:	······································	
93 Sam Burt	13	11	7	18	1.5-12	1.5-12	·		1		:		
92 Tommy Dunn Jr.	13	7	2	9	1.5-3	0.5-2		·····	1		:		
53 Caleb Taylor	11	2	7	9	1-1	0.5-1			:		:	······································	
35 Zion DeBose	11	6	2	8	1-4		·		1	· · · · · · · · · · · · · · · · · · ·	:	·············	<u>:</u>
52 DJ Withers	13	4	2	6	1-1		·	·	1	·	·····	·	·
12 Torry Locklin	13	4	1	5				·		2-0	· · · · · · · · · · · · · · · · · · ·	·	·
19 Gavin Potter	4	3	2	5	0.5-3			1			· · · · · · · · · · · · · · · · · · ·	·	·
43 Andrew Russell	12	5		5							:		
32 Dylan Downing	12	4		4	<u> </u>						:		
9 Jarrett Paul	4	3	1	4	\ .			<u>:</u>			:	. /	
8 Kwinton Lassiter	13	3		3	. .							./	
20 Donovan Gaines	12	3		3	\.							4.	
16 Shaad Dabney	12	2	1	3									. /
0 Edwin White-Schultz	3	1	1	2	\								
46 Davion Westmoreland	3	1	1	2		. \							
85 Kelan Robinson	10	2		2	· .	· · · · · · · · · · · · · · · · · · ·							
83 Quentin Skinner	13	2		2									
68 Earl Bostick Jr.	13	2		2									
47 Jared Casey	13	2		2									
96 Cole Petrus	13	1		1									
45 Dean Miller	3		1	1									
12 Tristian Fletcher	4	1		1								,	
91 Jelani Arnold	10	1		1									
31 Landon Nelson	1	1		1									
4 Devin Neal	13	1		1	•	•	·		Ė	·	·		
89 Mason Fairchild	13	·············	1	1							·····•		
33 D'Marion Alexander	<u></u> 1	1		1	·	·	·			· · · · · · · · · · · · · · · · · · ·		·	:
40 Tabor Allen	13	1		1				.			:	·	
22 Brian Dilworth	2		1	1			·			·	·····	:	
24 Monte McGary	8	·	1	1		······································			:	·	:	······································	
Totals	13	602	286	888	61-226	24-142	12-208	42	24	10-86	8	1	0
Opponents	13	514	206	720	57-205	12-68	8-30	35	24	11-26	o 11	1	1
- FP				,		00		30			••	1	Ī

ME-BY-		CORE BY		EIDST DOWNS	RUSHING	DAS	SING	TOTAL OFFENSE	DUNTING	ELIMDI EC	PENALT	Y THIRD	TOTA
	FINAL S	1 2	QUARTER 3 4	FIRST DOWNS RU PA PN TOT	ATT YDS TD	C-A-I	YDS TD	ATT YDS	NO-YDS	NO-LOST	NO-YDS		TO
nnessee Tech		0 3	0 7	4 8 2 14	43 93 0	15-26-1	97 1	69 190	6-196	2-2	4-19	4/17	35:3
nsas	56	21 14	7 14	10 10 1 21	30 297 6	16-19-1	205 1	49 502	0-0	0-0	4-40	6/8	24:2
ınsas	55		14 7	7 15 2 24	36 200 4	18-29-0	219 3	65 419	3-129	1-0	6-70	11/15	27:
est Virginia		14 14	0 14	4 19 4 27	38 146 2	28-40-1	355 3	78 501	1-35	1-1	8-65	8/15	32:2
nsas	14	14 14	6 48	14 7 4 25	43 280 3	14-23-0	158 3	66 438	2-86	2-0	2-86	7-12	31:2
uston	14	0 13	3 30	12 12 2 26	39 174 3	22-31-1	272 1	70 446	3-125	1-1	3-125	7-12	28:
ıke	27	7 6	0 14	6 12 5 23	35 139 2	24-36-0	324 1	71 463	3-154	0-0	5-34	5-15	30:2
nsas	35	7 14	7 7	8 14 1 23	39 204 1	19-23-0	324 4	62 528	2-78	0-0	7-83	6-10	29:
wa State	11	0 8	3 0	6 12 2 20	30 26 0	30-48-1	287 1	78 313	3-126	2-1	0-0	5-18	35:0
ınsas	14	0 14	0 0	5 4 1 10	31 112 2	8-15-0	101 0	46 213	6-239	1-1	0-0	3-10	24:
:U	38		21 7	8 13 0 21	32 144 2	23-33-1	308 3	64 452	4-181	1-1	1-5	5-11	26:
ınsas	31		21 7	10 12 0 22	38 189 0	21-34-1	351 4	72 540	3-125	4-1	5-45	5-14	33:
nsas	42	14 7	7 14	8 12 2 22	35 165 2	16-27-2	265 4	62 430	5-212	0-0	5-45	5-11	29:
lahoma	52		14 3	14 21 1 36	57 298 5	29-43-1	403 2	100 701	1-55	2-2	4-45	16-21	30:
insas	23	3 0	7 13	2 8 1 11	22 56 2	16-27-0	56 2	49 288	3-104	3-2	5-31	6-11	19:5
ylor Ishana Chah	35	14 14	0 7	17 11 0 28	57 273 4	17-26-2	273 4	83 437	1-46	1-1	3-30	9-13	40:
lahoma State		0 7	3 6 7 6	7 16 2 25	35 111 0 46 351 2	27-40-3	304 2	75 415	2-87	1-1	1-15	5-11	24:
nsas	37	10 14		12 10 1 23		18-23-0	203 2	69 554	3-94	1-0	5-40	6-14	35:0
nsas xas Tech	28 43	7 14 17 10	0 7 0 16	11 8 1 20 14 8 1 26	32 242 1 48 264 4	20-33-1 20-34-0	283 3 246 1	65 525 82 510	2-96 3-140	1-1 1-0	10-75 6-47	6-13 7-15	28: 31:
kas iecii	55		10 14	20 5 3 28	57 427 6	13-22-0	112 1	79 539	1-23	1-0	3-20	6-14	31:
nsas	14	0 0	7 7	4 11 0 15	30 104 0	18-29-1	242 2	59 346	4-146	0-0	3-20 4-36	4-11	28:
nsas	27	7 14	0 6	6 11 3 20	30 104 0	21-33-0	180 0	63 307	5-190	1-0	5-25	6-12	31:0
nsas State		23 7	7 10	10 8 2 20	42 230 4	11-21-0	213 2	63 443	3-188	0-0	6-54	7-13	29:0
nsas	53	7 6	7 18	5 25 131 34	59 237-56-2		5 90	603 5-206	3-1	4-34	9-17	30:55	=٧\
kansas		24 7	7 0	18 10 129 52	394 5 19-29-1		2 81	681 6-222	1-1	7-61	8-15	29:05	
			NIGNIE 6			***************************************							
WE-RA-				STARTERS							/		/-
_		WR	LT	LG	C	RG	RT	TE/WR	RB/W		RB/TE	QB	RB/V
nnessee Te		rnold	Bostick Jr.	Puni	Novitsky	Ford	Cabeldue	Fairchild	Lockli		mas	Daniels	Nea
est Virginia		rnold	Bostick Jr.	Puni	Novitsky	Ford	Cabeldue	Fairchild	Grimn		nner	Daniels	Nea
uston		rnold	Bostick Jr.	Puni	Novitsky	Ford	Cabeldue	Fairchild	Grimn		isey	Daniels	Nea
ke va State		rnold rnold	Bostick Jr. Bostick Jr.	Puni	Novitsky Novitsky	Ford Ford	Cabeldue Cabeldue	Fairchild Fairchild	Grimn Grimn		isey isey	Daniels Daniels	Nea
Wa State		rnold	Bostick Jr.	Puni Puni	Novitsky	Ford	Cabeldue	Fairchild	Grimn		isey isey	Daniels	Nea Nea
lahoma		rnold	Bostick Jr.		Novitsky	Ford	Cabeldue	Fairchild	Grimn		nner	Bean	Nea
ylor		rnold	Bostick Jr.		Novitsky	Ford	Cabeldue	Fairchild	Emilie		nner	Bean	Nea
lahoma St.		rnold	Bostick Jr.		Novitsky	Ford	Cabeldue	Fairchild	Grimn		isey	Bean	Nea
xas Tech		rnold	Bostick Jr.	Puni	Novitsky	Ford	Cabeldue	Fairchild	Grimn		isey	Bean	Nea
xas	Α	rnold	Bostick Jr.	Puni	Novitsky	Ford	Cabeldue	Fairchild	Grimn		nner	Daniels	Nea
nsas State	Α	rnold	Bostick Jr.	Puni	Novitsky	Ford	Cabeldue	Fairchild	Grimn	n Loc	cklin	Daniels	Skinn
kansas	Α	rnold	Bostick, Jr.	. Puni	Novitsky	Ford	Cabeldue	Fairchild	Grimn	n Ca	isey	Daniels	Nea
MF-RV.	-GAM	F DEFE	NSIVE S	STARTERS									
INE DI	OAIT	DE	DT	DT	DE	LB	LB	LB	СВ	S	:	S	CB
nnessee Te	ch	Lee	Sampson		Phelps	Miller	Berryhill Jr.		Bryant	Loga		Burroughs	Dots
est Virginia		Lee	Sampson		Phelps	Miller	Berryhill Jr.		Bryant	Loga		Burroughs	Dots
uston		Lee	Sampson		Phelps	Miller	Berryhill Jr.		Bryant	Loga		Burroughs	Dots
ke		Lee	Sampson	n Burt	Phelps	Miller	Berryhill Jr.		Bryant	Loga	n Jr.	Burroughs	Dots
va State		Lee	Sampson	n Burt	Phelps	Miller	Berryhill Jr.		Bryant	Loga	n Jr. I	Burroughs	Dots
U		Lee	Sampson		Phelps	Miller	Berryhill Jr.		Bryant	Loga	n Jr. l	Burroughs	Dots
		Lee	Sampson	n Burt	Hatcher	Miller	Berryhill Jr.	Young	Bryant	Loga	n Jr. l	Burroughs	Dots
lahoma		Lee	Sampson	n Burt	Phelps	Miller	Berryhill Jr.		Gervin	Loga	n Jr. 🔝 📗	Burroughs	Dots
lahoma ylor		Lee	Sampson	n Burt	Phelps	Miller	Berryhill Jr.		Gervin	Loga	n Jr. l	Burroughs	Dots
lahoma ylor lahoma St.	·		Sampson		Phelps	Miller	Berryhill Jr.		Bryant	Loga	n Jr. l	Burroughs	Dots
lahoma ylor lahoma St. xas Tech		Lee		n Burt	Phelps	Miller	Berryhill Jr.		Bryant	Loga		Burroughs	Dots
lahoma ylor lahoma St. kas Tech kas		Lee Lee	Sampson				Porryhill Ir	Young	Bryant	Loga		Burroughs	Dots
lahoma ylor lahoma St. cas Tech cas nsas State		Lee Lee Lee	Sampson	n Burt	Phelps	Miller	Berryhill Jr.		D	1000	n Jr. 🔠 📗	Burroughs	Dots
lahoma ylor lahoma St. cas Tech cas nsas State		Lee Lee		n Burt	Phelps Phelps	Miller Miller	Berryhill Jr.		Bryant	LUYa			
lahoma ylor lahoma St. kas Tech kas nsas State kansas		Lee Lee Lee Lee	Sampson Sampson	n Burt					Bryant	LUga			
lahoma ylor lahoma St. kas Tech kas nsas State kansas	-GAM	Lee Lee Lee Lee	Sampson Sampson	n Burt n Burt	Phelps		Berryhill Jr.		Bryant			CACUC	
lahoma ylor lahoma St. (as Tech (as nsas State (ansas	-GAM	Lee Lee Lee Lee Lee SSING	Sampson Sampson DERS	n Burt n Burt RU :	Phelps Shing	Miller	Berryhill Jr. RECEIVING	Young	Bryant TACKLE	ES	ld - A	SACKS	/7l
lahoma ylor lahoma St. kas Tech kas nsas State kansas ME-BY- nnessee Tec	-GAM PA ch Ja	Lee Lee Lee Lee See Lee Look Look Look Look Look Look Loo	Sampson Sampson DERS s (15/18, 189	n Burt n Burt RU : yds,1TD) Dev	Phelps SHING vin Neal (4 att, 108 y	Miller rds, 2 TD)	Berryhill Jr. RECEIVING Lawrence Arno	Young Id (4 rec, 56 yds)	Bryant TACKLE Lonnie	ES Phelps (7 tac		Lonnie Phelps	(3 sacl
lahoma ylor lahoma St. kas Tech kas nsas State kansas ME-BY- nnessee Teest Virginia	- GAM PA ch Ja	Lee Lee Lee Lee SSING Lon Daniel Lon Daniel	Sampson Sampson DERS s (15/18, 189 s (18/29, 219	Burt Burt RU: yds, 1 TD) Dev yds, 3 TD) Jale	Phelps SHING vin Neal (4 att, 108 y on Daniels (12 att, 8!	Miller rds, 2 TD) 5 yds)	Berryhill Jr. RECEIVING Lawrence Arno Luke Grimm (6	Young Id (4 rec, 56 yds) rec, 66 yds)	Bryant TACKLE Lonnie Rich Mi	ES Phelps (7 tac ller (12 tackle	es)	Lonnie Phelps N/A	
lahoma ylor lahoma St. xas Tech xas nsas State kansas ME-BY- nnessee Te est Virginia uston	-GAM PA ch Ja Ja Ja	Lee Lee Lee Lee SSING Lon Daniel Lon Daniel Lon Daniel	Sampson Sampson DERS s (15/18, 189 s (18/29, 219 s (14/23, 158	RU: yds, 1TD) Dev yds, 3 TD) Jale yds, 3 TD) Jale	Phelps SHING vin Neal (4 att, 108 y on Daniels (12 att, 8 on Daniels (12 att, 12	Miller vds, 2 TD) 5 yds) 23 yds, 2 TD	Berryhill Jr. RECEIVING Lawrence Arno Luke Grimm (6)) Lawrence Arno	Young Id (4 rec, 56 yds) rec, 66 yds) Id (3 rec, 24 yds)	TACKLE Lonnie Rich Mi Rich MI	ES Phelps (7 tac ller (12 tackle ller (9 tackles	s)	Lonnie Phelps N/A Three Players (1 sack)
dahoma ylor dahoma St. xas Tech xas nsas State kansas ME-BY- nnessee Te est Virginia uston ike	-GAM PA ch Ja Ja Ja Ja	Lee Lee Lee Lee SSING Ion Daniel Ion Daniel Ion Daniel Ion Daniel	Sampson Sampson DERS s (15/18, 189 s (18/29, 219 s (14/23, 158 s (19/23, 324	RU: yds, 1TD) Dev yds, 3 TD) Jalo yds, 3 TD) Jalo yds, 3 TD) Jalo yds, 4 TD) Jalo	Phelps SHING vin Neal (4 att, 108 y on Daniels (12 att, 8 on Daniels (12 att, 12 on Daniels (11 att, 83	Miller rds, 2 TD) 5 yds) 3 yds, 2 TD 3 yds, 1 TD)	RECEIVING Lawrence Arno Luke Grimm (6) Lawrence Arno Lawrence Arno Lawrence Arno	Young Id (4 rec, 56 yds) rec, 66 yds) Id (3 rec, 24 yds) Id (4 rec, 84 yds, 1 TE	TACKLE Lonnie Rich Mi Rich MI O) Mello D	ES Phelps (7 tac ller (12 tackle ller (9 tackles otson (9 tack	es) s) kles)	Lonnie Phelps N/A Three Players (Lonnie Phelps	1 sack) (1 sack
dahoma ylor dahoma St. xas Tech xas nsas State kansas ME-BY- nnessee Te est Virginia uston ike wa State	-GAM PA ch Ja Ja Ja Ja Ja Ja	Lee Lee Lee Lee SSING Ion Daniel Ion Daniel Ion Daniel Ion Daniel Ion Daniel Ion Daniel	Sampson Sampson DERS s (15/18, 189 s (18/29, 219 s (14/23, 158 s (19/23, 324 s (7/14, 93 yo	RU: yds, 1 TD) Dev yds, 3 TD) Jale yds, 3 TD) Jale yds, 4 TD) Jale yds, 3 TD) Jale	Phelps SHING vin Neal (4 att, 108 y on Daniels (12 att, 8 on Daniels (11 att, 83 vin Neal (12 att, 75 y	Miller rds, 2 TD) 5 yds) 3 yds, 2 TD 3 yds, 1 TD) ds)	RECEIVING Lawrence Arno Luke Grimm (6) Lawrence Arno Lawrence Arno Lawrence Arno Luke Grimm (4	Young Id (4 rec, 56 yds) rec, 66 yds) Id (3 rec, 24 yds) Id (4 rec, 84 yds, 1 TI rec, 46 yds)	TACKLE Lonnie Rich Mi Rich MI O) Mello D Two Pla	ES Phelps (7 tac ller (12 tackle ller (9 tackles otson (9 tackles ayers (7 tackles	es) kles) es)	Lonnie Phelps N/A Three Players (Lonnie Phelps Sam Burt (1.5 s	1 sack (1 sack acks)
dahoma ylor dahoma St. xas Tech xas Tech xas nsas State kansas ME-BY- nnessee Tee est Virginia ouston uke wa State	-GAM PA ch Ja J	Lee Lee Lee Lee SSING Ion Daniel	Sampson Sampson DERS s (15/18, 189 s (18/29, 219 s (14/23, 158 s (19/23, 324 s (7/14, 93 yo (16/24, 262 y	RU: yds, 1 TD) Dev yds, 3 TD) Jale yds, 3 TD) Jale yds, 4 TD) Jale ds) Dev rds, 4 TD) Dev	Phelps SHING Vin Neal (4 att, 108 youn Daniels (12 att, 8 on Daniels (12 att, 8 on Daniels (11 att, 83 vin Neal (15 att, 88 youn N	Miller rds, 2 TD) 5 yds) 3 yds, 2 TD) yds, 1 TD) ds) ds)	RECEIVING Lawrence Arno Luke Grimm (6) Lawrence Arno Lawrence Arno Lawrence Arno Luke Grimm (4 Quentin Skinne	Young Id (4 rec, 56 yds) rec, 66 yds) Id (3 rec, 24 yds) Id (4 rec, 84 yds, 1 TI rec, 46 yds) Ir (4 rec, 73 yds, 2 TD	TACKLE Lonnie Rich Mi Rich MI O) Mello D Two Pla) Kenny I	ES Phelps (7 tac Iler (12 tackle Iler (9 tackle otson (9 tack otson (7 tackl Logan Jr. (12	es) s) kles) es) tackles)	Lonnie Phelps N/A Three Players (Lonnie Phelps Sam Burt (1.5 s Lonnie Phelps	1 sack (1 sack sacks) (1 sack
dahoma ylor dahoma St. xas Tech xas nsas State kansas ME-BY- nnessee Teest Virginia uston uke wa State U dahoma	-GAM PA ch Ja J	Lee Lee Lee Lee SSSING Ion Daniel	Sampson Sampson DERS s (15/18, 189 s (18/29, 219 s (14/23, 158 s (19/23, 324 s (7/14, 93 yc (16/24, 262 y	RU: yds, 1 TD) Dev yds, 3 TD) Jale yds, 3 TD) Jale yds, 4 TD) Dev ds, 4 TD) Dev ds, 4 TD) Dev	Phelps SHING Vin Neal (4 att, 108 y on Daniels (12 att, 82 on Daniels (11 att, 12 on Daniels (11 att, 75 y vin Neal (15 att, 88 y vin Neal (12 att, 84 y	Miller rds, 2 TD) 5 yds) 3 yds, 2 TD yds, 1 TD) ds) ds) ds, 1 TD)	RECEIVING Lawrence Arno Luke Grimm (6) Lawrence Arno Lawrence Arno Lawrence Arno Luke Grimm (4 Quentin Skinne Lawrence Arno	Young Id (4 rec, 56 yds) rec, 66 yds) Id (3 rec, 24 yds) Id (4 rec, 84 yds, 1 TI rec, 46 yds) Ir (4 rec, 73 yds, 2 TD Id (5 rec, 113 yds, 2 T	TACKLE Lonnie Rich Mi Rich MI O) Mello D Two Pla) Kenny I D) Kenny I	ES Phelps (7 tac Iler (12 tackle Iler (9 tackle otson (9 tack Byers (7 tackl Logan Jr. (12 Logan Jr. (14	es) s) kles) es) tackles) tackles)	Lonnie Phelps N/A Three Players (Lonnie Phelps Sam Burt (1.5 s Lonnie Phelps Craig Young (1	1 sack) (1 sack sacks) (1 sack sack)
dahoma ylor dahoma St. xas Tech xas nsas State kansas ME-BY- nnessee Teest Virginia suston uke wa State U dahoma ylor	-GAM PA ch Ja J	Lee Lee Lee Lee Les SSING Ion Daniel Ion Dan	Sampson Sampson DERS s (15/18, 189 s (18/29, 219 s (14/23, 158 s (19/23, 324 s (7/14, 93 yc 16/24, 262 y 16/27, 265 y 16/27, 232 y	RU: yds, 1 TD) Dev yds, 3 TD) Jale yds, 3 TD) Jale yds, 4 TD) Jale ds, 4 TD) Dev ds, 4 TD) Dev ds, 4 TD) Dev ds, 4 TD) Dev	Phelps SHING Vin Neal (4 att, 108 y on Daniels (12 att, 83 on Daniels (11 att, 83 vin Neal (12 att, 75 y vin Neal (15 att, 84 y vin Neal (10 att, 32 y vin Neal (10 att, 32 y	Miller rds, 2 TD) 5 yds) 3 yds, 2 TD yds, 1 TD) ds) ds) ds, 1 TD) rds, 1 TD)	RECEIVING Lawrence Arno Luke Grimm (6) Lawrence Arno Lawrence Arno Luke Grimm (4 Quentin Skinne Lawrence Arno Quentin Skinne	Young Id (4 rec, 56 yds) rec, 66 yds) Id (3 rec, 24 yds) Id (4 rec, 84 yds, 1 TE rec, 46 yds) Ir (4 rec, 73 yds, 2 TD Id (5 rec, 113 yds, 2 TD Ir (4 rec, 66 yds, 1 TD	TACKLE Lonnie Rich Mi Rich MI O) Mello D Two Pla) Kenny I D) Kenny I) Marvin	Phelps (7 tac ller (12 tackle ller (9 tackle otson (9 tack lyers (7 tackl Logan Jr. (12 Logan Jr. (14 Grant (11 tack	es) s) kles) es) tackles) tackles) kles)	Lonnie Phelps N/A Three Players (Lonnie Phelps Sam Burt (1.5 s Lonnie Phelps Craig Young (1 Two Players (1	1 sack) (1 sack) (1 sack) (1 sack) sack)
dahoma ylor (lahoma St. xas Tech xas unsas State kansas ME-BY- nnessee Teest Virginia suston ike wa State U (lahoma lylor (dahoma Sta	-GAM PA ch Ja J	Lee Lee Lee Lee SSING Ion Daniel	Sampson Sampson DERS s (15/18, 189 s (18/29, 219 s (14/23, 158 s (19/23, 324 s (7/14, 93 yc 16/24, 262 y 16/27, 265 y 16/27, 232 yc	RU: yds, 1 TD) Dev yds, 3 TD) Jale yds, 3 TD) Jale yds, 4 TD) Dev ds, 5 TD) Dev ds, 6 TD) Dev ds, 7 TD) Dev ds, 7 TD) Dev	Phelps SHING vin Neal (4 att, 108 y on Daniels (12 att, 12 on Daniels (11 att, 83 vin Neal (12 att, 75 y vin Neal (15 att, 88 y vin Neal (12 att, 32 y vin Neal (10 att, 32 y vin Neal (10 att, 32 y vin Neal (32 att, 224	Miller ods, 2 TD) 5 yds) 13 yds, 2 TD) 6 yds, 1 TD) 6 yds, 1 TD) 7 yds, 1 TD) 9 yds, 1 TD) 9 yds, 1 TD)	RECEIVING Lawrence Arno Luke Grimm (6) Lawrence Arno Luke Grimm (4 Quentin Skinne Lawrence Arno Quentin Skinne Devin Neal (6 n	Young Id (4 rec, 56 yds) rec, 66 yds) Id (3 rec, 24 yds) Id (4 rec, 84 yds, 1 TE rec, 46 yds) r (4 rec, 73 yds, 2 TD Id (5 rec, 113 yds, 2 T r (4 rec, 66 yds, 1 TD ec, 110 yds)	TACKLE Lonnie Rich Mi D) Mello D Two Ple) Kenny I D) Kenny I Marvin Kenny I	ES Phelps (7 tac ller (12 tackle ller (9 tackle otson (9 tack yers (7 tackl Logan Jr. (12 Logan Jr. (14 Grant (11 tack Logan Jr. (8 t	es) s) kles) es) tackles) tackles) kles) ackles)	Lonnie Phelps N/A Three Players (Lonnie Phelps Sam Burt (1.5 s Lonnie Phelps Craig Young (1 Two Players (1 Rich Miller (1 sa	1 sack) (1 sacks) (1 sacks) (1 sack) sack) sack)
dahoma nylor klahoma St. xas Tech xas nsas State kansas ME-BY- nnessee Te est Virginia buston uke wa State U klahoma nylor klahoma state xas Tech	-GAM PA ch Ja Ja Ja Ja Ja Ja ate Ja Ja Ja	Lee Lee Lee Lee SSING Ion Daniel	Sampson Sampson DERS 5 (15/18, 189 5 (18/29, 219 5 (14/23, 158 5 (19/23, 324 5 (7/14, 93 vc 16/24, 262 v 16/27, 232 vc 16/27, 232 vc 18/23, 203 vc 17/28, 270 vc	RU: yds, 1 TD) Dev yds, 3 TD) Jale yds, 3 TD) Jale yds, 4 TD) Dev ds, 4 TD) Dev ds, 4 TD) Dev ds, 1 TD) Dev ds, 1 TD) Dev ds, 2 TD) Dev ds, 3 TD) Dev ds, 3 TD) Dev ds, 3 TD) Dev ds, 3 TD) Dev	Phelps SHING vin Neal (4 att, 108 yon Daniels (12 att, 8: on Daniels (12 att, 12 on Daniels (11 att, 83 yin Neal (15 att, 88 yin Neal (12 att, 44 yin Neal (10 att, 32 yin Neal (10 att, 32 yin Neal (10 att, 32 yin Neal (32 att, 224 yin Neal (32 att, 224 yin Neal (24 att, 190	Miller ods, 2 TD) 5 yds) 3 yds, 2 TD 6 yds, 1 TD) ds) ods, 1 TD) ds, 1 TD) yds, 1 TD) yds, 1 TD) yds, 1 TD)	RECEIVING Lawrence Arno Luke Grimm (6) Lawrence Arno Luke Grimm (4 Quentin Skinne Lawrence Arno Quentin Skinne Devin Neal (6 r Lawrence Arno	Young Id (4 rec, 56 yds) rec, 66 yds) Id (3 rec, 24 yds) Id (4 rec, 84 yds, 1 TL rec, 46 yds) ref (4 rec, 73 yds, 2 TD Id (5 rec, 113 yds, 2 TD rec, 110 yds) Id (4 rec, 110 yds) Id (4 rec, 110 yds)	TACKLE Lonnie Rich Mi Rich MI O) Mello D Two Pla Kenny I Marvin Kenny I Kenny I	Phelps (7 tac ller (12 tackle ller (9 tackle otson (9 tackle otson (9 tackle Logan Jr. (12 Logan Jr. (14 Grant (11 tack Logan Jr. (8 t Logan Jr. (8 t	es) s) kles) es) tackles) tackles) tackles) ackles) ackles)	Lonnie Phelps N/A Three Players (Lonnie Phelps Sam Burt (1.5 s Lonnie Phelps Craig Young (1 Two Players (1 Rich Miller (1 sc Malcolm Lee (1	1 sack) (1 sack sacks) (1 sack sack) sack)
dahoma ylor (lahoma St. xas Tech xas unsas State kansas ME-BY- nnessee Teest Virginia suston ike wa State U (lahoma lylor (dahoma Sta	-GAM PA ch Ja J	Lee Lee Lee Lee Lee Lee Leo Leo Leo Leo	Sampson Sampson DERS s (15/18, 189 s (18/29, 219 s (14/23, 158 s (19/23, 324 s (7/14, 93 yc 16/24, 262 y 16/27, 265 y 16/27, 232 yc	RU: yds, 1 TD) Dev yds, 3 TD) Jale yds, 3 TD) Jale yds, 4 TD) Dev ds, 4 TD) Dev ds, 4 TD) Dev ds, 4 TD) Dev ds, 2 TD) Dev ds, 2 TD) Dev	Phelps SHING vin Neal (4 att, 108 y on Daniels (12 att, 12 on Daniels (11 att, 83 vin Neal (12 att, 75 y vin Neal (15 att, 88 y vin Neal (12 att, 32 y vin Neal (10 att, 32 y vin Neal (10 att, 32 y vin Neal (32 att, 224	Miller rds, 2 TD) 5 yds) 3 yds, 2 TD yds, 1 TD) ds) rds, 1 TD) yds, 1 TD)	RECEIVING Lawrence Arno Luke Grimm (6) Lawrence Arno Luke Grimm (4 Quentin Skinne Lawrence Arno Quentin Skinne Devin Neal (6 r Lawrence Arno	Young Id (4 rec, 56 yds) rec, 66 yds) Id (3 rec, 24 yds) Id (4 rec, 84 yds, 1 TL rec, 46 yds) Id (5 rec, 13 yds, 2 TD Id (5 rec, 113 yds, 2 T r (4 rec, 66 yds, 1 TD ec, 110 yds) Id (4 rec, 110 yds) r (4 rec, 98 yds)	TACKLE Lonnie Rich Mi Rich Mi Pich Mi Pich Mi Pich Mi Pich Mello D Two Pich (Menny I) Menny I) Marvin Kenny I	ES Phelps (7 tac ller (12 tackle ller (9 tackle otson (9 tack yers (7 tackl Logan Jr. (12 Logan Jr. (14 Grant (11 tack Logan Jr. (8 t	es) s) kles) es) tackles) tackles) kles) ackles) ackles) tackles)	Lonnie Phelps N/A Three Players (Lonnie Phelps Sam Burt (1.5 s Lonnie Phelps Craig Young (1 Two Players (1 Rich Miller (1 sa	1 sack) (1 sacks) (1 sacks) (1 sack) sack) sack) sack)

AME-BY-GA 6 Jalon Daniels		COMP	•	ATT	INT	P	CT	YARDS	TD	10	ONG	SACK	YDS	EF	FIC.
ennessee Tech		15		18	1	83	3.3	189	1		56	0	0	17	8.8
Vest Virginia		18		29	0	62		219	3		40	0	0		9.6
ouston		14		23	0	60).9	158	3 4		60	0	0 4	16	1.6
owa Stata		14 19 7 5		23 23 14	0	82		324	4		73 30	1			8.3
owa State		/		10	0	50 50		93 89	0		48	<u> </u>	<u>6</u> 5		5.8 4.8
CU exas		<u>5</u>		26	0	7. JC	5.4	230			48 55	<u>l</u>	<u>5</u>		4.8 7.4
Kansas State		20		72 72	0	65		168	2 0 5		77	1	2		6.6
Arkansas		20 37		32 55			7.2	544	5		33 45	<u>'</u>	16		'3.1
OTALS		152		230	2 4		5.1	2,014	18		73	7	33		2.0
9 JASON BEAN		СОМР		ATT	INT		СТ	YARDS	TD		ONG	SACK	YDS		FIC.
ennessee Tech]]	0		0.0	16	0		16	0	0		4.4
owa State]			0		0.0	8	0		8	0	0 0 9		7.2
CU		16 16		24 27]	66)./	262	4		52 39	0	0	20	5.0
Oklahoma		16		. 2/	2	55	9.3	265	4		39		3		5.8
laylor		16		27	0).3	232	<u>l</u>		47	<u> </u>			3.7
klahoma State exas Tech		18 17		23 28	0	60	3.3	203 270	2		53 66	0 2	0		31.1 9.9
		!/		3	0		5.7	12	0			0	12		9.9 6.9
exas ansas State		····¦····		1).0).0	12 12	0		12	0	<u>U</u>		0.9 10.8
rkansas		0		 	<u>v</u>	0		12 12 0	0		12 12 0	0	0 0 0		1.0
OTALS		87		136	0 0 4	64		1,280	14		66	0 4	24		'1.1
								,							
AME-BY-GAM	NO/YDS/		TTU	WVU	UH	DUKE	ISU	TCU	OU	BU	OSU	TTU	UT	KSU	ARK
Devin Neal	180/1,090		4/108/1	10/42/2	14/54/0	9/54/0		15/88/0	12/84/1	10/32/1	32/224/1	24/190/0	13/51/0	16/59/2	9/29/0
alon Daniels	77/425/	7	3/29/1	12/85/0	12/123/2	11/83/1	8/9/1	7/6/0	DNP	DNP	DNP	DNP	2/12/0	8/51/1	14/21/
y Thomas	53/162/	2	7/15/0	2/4/0	2/6/0	DNP	DNP	6/19/0	9/18/1	DNP	10/34/0	1/40/0	6/15/0	DNP	10-11/
aniel Hishaw Jr.	44/262/		5/56/1	10/63/2	11/51/1	10/64/0		DNP	DNP	DNP	DNP	DNP	DNP	DNP	DNP
ason Bean	34/212/		2/16/1	DNP		1/1/0	2/2/0	7/34/0	10/41/0	8/25/1	4/93/1	4/10/1			
evion Morrison	23/165/		8/70/1	1/7/0	1/30/0	2/3/0		1/40/0	3/1/0	2/3/0	DNP		5/11/0		
orry Locklin	6/15/0		1/3/0			2/2/0							3/10/0	6/17/1	
uentin Skinner	2/21/0				1/18/0			1/3/0							
than Vasko	2/6/0		DNP	DNP	DNP	DNP	DNP	DNP	DNP	DNP	DNP	2/6/0	DNP	DNP	DNP
eAndre Thomas Jr.	1/5/0		DNP	DNP	DNP	DNP	DNP	DNP	DNP	DNP	DNP	DNP	1/5/0	DNP	DNP
teven McBride	1/4/0					1/4/0			DNP	DNP	DNP	DNP	DNP	DNP	DNP
anaka Scott	1/1/0		DNP						1/1/0						
Cevin Terry	1/-4/0											1/-4/0		/	
AME-BY-GA	ME RE	CEIVI	NG												
	NO/YDS	/TD	TTU	WVU	UH	DUKE	ISU	TCU	OU	BU	OSU	TTU	UT	KSU	ARK
uke Grimm	52/623		2/27/0	6/66/0	2/6/1	5/63/1	4/46/0	6/73/1	1/19/0	DNP	7/65/0	3/21/1	3/22/1	3/48/0	10/167/1
awrence Arnold	44/716,		4/56/0	3/30/0	3/24/0	4/84/1		3/41/0	5/113/2	3/53/0	2/18/1	4/110/0	1/42/0	4/26/0	8/119/0
lason Fairchild	35/443,		2/6/1	1/10/1	1/4/0			3/80/1	6/106/2	2/19/0		5/49/0	5/48/0	4/41/0	6/80/1
uentin Skinner	26/440		1/56/0	3/50/1	1/-1/0	2/19/0	1/10/0	4/98/2	1/7/0	4/66/1	1/4/0	3/29/1	4/98/0		1/4/0
evin Neal	21/183,		1/10/0	1/17/1		1/4/0		1/1/0	1/3/0	1/-2/0	6/110/0		1/-1/0	2/10/0	2/23/0
ared Casey	18/224			2/23/0	1/8/1	2/24/0	1/30/0		1/9/0	1/20/0	2/6/1	1/66/1	1/9/0	4/23/0	2/6/1
orry Locklin	8/155/				1/60/1				1/8/0				1/14/1	2/23/0	3/50/0
anaka Scott Jr.	8/109/		DNP	1/11/0	1/8/0	1/13/0	1/4/0	1/52/0		1/3/0			1/-2/0		1/20/0
evin Terry	8/93/0		2/21/0	1/12/0						1/9/0			1/12/0	2/9/0	1/30/0
revor Kardell	5/65/				1/17/0	3/44/1		1/4/0							
y Thomas	5/39/		1/1/0		1/2/0	DNP	DNP	1/1/0		DNP				DNP	2/35/1
aniel Hishaw Jr.	3/95/		1/5/0		1/17/0	1/73/1		DNP	DNP	DNP	DNP	DNP	DNP	DNP	DNP
evion Morrison	3/26/0)			1/13/0			1/1/0		1/12/0	DNP				
revor Wilson	2/52/0		DNP	DNP	DNP	DNP	DNP	DNP		2/52/0	DNP	DNP			DNP
teven McBride	2/23/0)	2/23/0						DNP 	DNP 	DNP	DNP	DNP	DNP 	DNP
ouglas Emilien	2/21/0)					1/11/0								1/20/1
AME-BY-GA	ME SA	CKS													
	UA-A	TOT	TTU	WVU	UH		IKE	ISU	TCU	OU	BU	OSU	TTU	UT	KSU
onnie Phelps Jr.	7-0	7.0	3-19				-6	1-3	1-9						1-3
raig Young	4-1	4.5			1-2		-	1-8		1-6		0.5-2			1-5
ereme Robinson	2-2	3	0.5-1		1-2			0.5-5			1-15				
aleb Sampson	2-1	2.5	0.5-2		1-8		· -				1-7	/			
aiwan Beryhill	2-0	2.0			1.0-3	······································		1-10							
am Burt	1-1	1.5				-		1.5-12							
ich MIller		10						1.J ⁻ 12				1_4			
	1-0	1.0	·		 -		-					1-4	 1 F		
lalcolm Lee	1-0	1.0		·	 -	.	-						1-5		·
layden Hatcher	0-1	0.5	0.5-2				· -			//					
aleb Taylor	0-1	0.5	0.5-1			1 \ -					/			DNP	DNP
uico iuyioi		0.5													

enny Logan Jr.	UA-A 72-34	TOT 106	TTU 4-0	WVU 3-7	UH 3-2	DUKE 3-1	ISU 4-0	TCU 8-4	OU 7-7	BU 5-3	OSU 6-2	TTU 8-3	UT 9-1	KSU 5-1	ARK
enny Logan Jr. ich Miller	72-34 56-38	94	2-4	7-5	7-2	3-I 4-0	2-5	8-4 5-4	/-/ 4-5	5-3 6-1	5-1	8-3 4-2	3-1	5-I 4-0	7-3 3-8
raig Young	42-18	60	1-1	2-5	7-0	4-1	5-0	4-1	2-1	2-2	4-1	3-1	1-2	7-1	0-2
onnie Phelps	45-12	57	6-1	1-1	4-1	5-1	3-0	2-3	1-0	6-2	3-0	4-1	3-0	4-1	3-1
a'Mello Dotson	41-13	54	1-0	4-0	3-0	8-1	5-2	1-2	3-4	3-1	3-0	3-2	1-1	2-0	4-0
arvin Grant	34-18	52	2-0	2-1	1-0	3-1	2-2	1-1	3-3	7-4	1-1	1-0	5-1	4-1	2-3
orenzo McCaskill	32-18	50	2-1	1-0	3-1	1-0	0-1	 0-1		1-4	4-1	1-2	6-1	3-0	3-1
J. Burroughs	38-11	49	1-0	3-0	1-0	5-0	3-0	2-3	3-4	3-0		3-0	6-0	4-0	4-4
iwan Berryhill	28-18	46	3-0	0-2	2-1		2-1	1-2	3-3	2-2	1-0	7-1	3-1	2-0	2-5
bbee Bryant	32-6	38	-	3-1	3-0	4-0	5-1	1-0	3.3 3-1	DNP	4-2	4-0	1-0	1-0	3-1
ereme Robinson	22-12	34	1-1	2-0	2-1	2-0	0-3	0-2	2-2	2-0	4-0	0-1	0-1	2-0	5-1
alcolm Lee	19-12	34 31 26	1-1	2-0	1-1	0-2	3-1	2-0	2-2	1-1	1-0	2-1	2-0	1-0	1-3
aleb Sampson	14-12	26	1-1	1-3	1-1	3-0			-	1-1		2-1	3-0	1-0	1-5
ig Gilyard	18-6	24	4-1	1-3 1-2	1-0	1-0	- 1-1	- 2-0	0-1	3-1	- 1-0	1-0	2-0	1-0	DNF
alon Gervin	17-4	21	1-1	3-1		3-0	3-0		3-2	1-0	1-0	-		1-0	1-0
ayden Hatcher	9-12	24 21 21	4-1 1-1 1-2	1-1	- 2-2	-	-	0-1	1-0	1-1	0-2	1-0	2-0	-	0-3
ddie Wilson	9-11	20	-	2-0	1-0	1-0	0-3	1-2	2-2	0-1	-	-	2-0	-	0-3
am Burt	11-7	18	- 1-0	2-0	0-2	-	1-1	2-1	-	1-2	-	2-1		2-0	-
mmy Dunn Jr.	7-2	9	2-0		-	-	1-0		0-1	-	- 2-1	1-0	- 1-0		-
aleb Taylor	2-7	9 9 8	0-1	-	-	-	1-1	0-1	1-3	-	-	0-1	DNP	DNP	-
on DeBose	6-2	8	1-0	-	-	DNP	1-0	-	1-0	DNP	1-1	1-0	1-0		0-1
l Withers	4-2	6	0-1	-	-	1-0	-	-	-	-	-	0-1	3-0	-	-
ndrew Russell	5-0	5	-	-	2-0	1-0	-	-	-	DNP	-	-	-	1-0	1-0
rry Locklin	4-1	5	1-0	1-0	.			-	-	0-1	-	-	1-0	-	1-0
avin Potter	3-2	5	-	0-1	1-0	- 2-1	DNP	DNP	DNP	DNP	DNP	DNP	DNP	DNP	DNF
/lan Downing	4-0	4	-	DNP		-	-	1-0			-	1-0	-	2-0	
rrett Paul	3-1	4	2-1	-	1-0	-	DNP	DNP		DNP	DNP	DNP	DNP	DNP	DNF
onovan Gaines	3-0	3		-	-	-	-	1-0	1-0			DNP	1-0		-
vinton Lassiter	3-0	3	- 1-0	-	-	-	-		-	-	-	-	1-0	- 1-0	-
naad Dabney	2-1	3 3 2	0-1		-	-	-	- 1-0	-	-	-	-	1-0	-	DNF
elan Robinson	2-0	2	-	- DNP	DNP	DNP	-	2-0 1-0	-	-	-	-	-	-	
uentin Skinner	2-0	2	-	-	-	-	-	1-0	-	-	-	-	-	-	- 1-0
arl Bostick Jr.	2-0	2		-	-	-	-	-	-	-	-	1-0	1-0	-	-
red Casey	2-0	2	- 1-0	-	-	-	-	-	-	-	-	-	1-0	-	-
dwin White-Schultz	1-1	2	1-1	-	-	DNP	DNP	DNP	DNP	DNP	DNP	DNP	DNP	DNP	DNF
avion Westmoreland	1-1	2	DNP	- DNP	DNP	DNP	DNP	DNP	DNP	1-0	DNP	DNP	0-1	-	DNP
bor Allen	1-0	1	-	-	-	-	-	1-0	-	-	-	-	-	-	-
Marion Alexander	1-0	1	1-0	DNP	DNP	DNP	DNP	DNP	DNP	DNP	DNP	DNP	DNP	DNP	DNF
elani Arnold	1-0	1	-	-	-	DNP	1-0	-	DNP	DNP	-	-	-	-	-
istian Fletcher	1-0	1	DNP	DNP	DNP	DNP	DNP	DNP	DNP	DNP	DNP	1-0	-	-	-
ole Petrus	1-0	1	1-0	-	- -	-	-	-	-	-	-	-	-	-	-
evin Neal	1-0	1	4 -		_	_	_	_	_	1-0		-	-	-	-
andon Nelson	1-0	1	DNP	- DNP	DNP	DNP	DNP	DNP		DNP	- DNP	DNP	1-0	DNP	DNF
ean Miller	0-1	1	DNP	DNP	DNP	DNP	DNP	DNP	DNP	DNP	-	DNP	DNP	-	0-1
ason Fairchild	0-1	1	_	- /	-	-	-	-	-	0-1	-	-	-	-	-
onte McGary	0-1	1	0-1	DNP	-	-	-	-	DNP	-	-	DNP	-	DNP	DNP
rian Dilworth	0-1	1	DNP	DNP	DNP	DNP	DNP	DNP	DNP	DNP	DNP	DNP	DNP	-	0-1
ME-BY-GAME T	ACKLES-I	FOR-LO	OSS												
. 51. 1	UA-A	TOT				DUKE	ISU	TCU	0U	BU	OSU	TTU	UT	KSU	ARK
nnie Phelps	11-1	11.5	4.0-21					1.5-10		-	-	1.0-4	····-	1.0-3	1.0-4
reme Robinson	7-3	8.5	1.5-2		0-2		1.0-5			1.0-15	2.0-5			-	2.0-7
iwan Berryhill	6-0	6.0	1.0-2		0-3		1.0-10	<u>-</u>	-	1.0-3	-	1.0-3		1.0-1	-
aig Young	5-1	5.5	-		0-2	-	1.0-8	1.0-3	1.0-6		0.5-2		-	1.0-5	
lleb Sampson	3-2	4.0	1.5-3	- 1.0	0-8	-	-	-	-	1.0-7	-	-	-	-	0.5-1
alcolm Lee	3-1	3.5	-				1.0-5	-	-		-	1.0-5	-	1.0-1	
ch Miller	2-2	3.0	-		0-7		0.5-1	0.5-1	-	-	1.0-4	-/	-		-
ig Gilyard	2-0	2.0	1.0-1		-		-	-	-	-	-		-	1.0-1	DNP
nyden Hatcher	1-2	2.0	1.5-5	-	-		-	-	-	-	0.5-0	/_	-		_
arvin Grant	1-2	2.0	- 1.3-3			-	-	-	-	-	-	-	1.0-2	- 0.5-0	0.5-0
ım Burt		1.5					- 1.5-12						1.0-2	· · · · · · · · · · · · · · · · · · ·	-
	1-1		101	.	-	<u>-</u>			-	-	- 0 E 2	····· ·	-	-	-
mmy Dunn Jr.	1-1	1.5	1.0-1	.	. -	101	-		-	-	0.5-2	<u>-</u>	-	-	.
ldie Wilson	1-1	1.5			-	1.0-1	-	0.5-1	-					-	
enny Logan Jr.	0-3	1.5	-	-	-	- DNP		-	1.0-2	-	-	-	-	0.5-1	-
on DeBose	1-0	1.0	-	-	-		1.0-4	-	-	DNP	-	<u>-</u>	-	-	-
J Withers	1-0	1.0	-	- / /	-	-	-	-	-	-	_	-	1.0-1	-	-
	1-0	1.0	-	-	-		-	-	-	-	1.0-1	-	-	-	-
alon Gervin		1.0	-	-	-	1.0-2	-	-	-	-	-	-	-	-	-
	1-0		0.5-1	-	-	-		-	0.5-0	-	-	-	DNP	DNP	-
a'Mello Dotson	1-0 0-2	10							J.J U				ا۱۱۱	₩111	
a'Mello Dotson aleb Taylor	0-2	1.0 0.5	-	-		-	_	-	_	DND	0 5-1	-	-	_	-
a'Mello Dotson aleb Taylor abee Bryant	0-2 0-1	0.5	-	-	-	-	-	-	-	DNP -	0.5-1	-	-	-	-
a'Mello Dotson sleb Taylor sbee Bryant srenzo McCaskill	0-2 0-1 0-1	0.5 0.5	-	- - -	-	-	-	- -	- 0.5-1	-	0.5-1	-	-	-	-
alon Gervin a'Mello Dotson aleb Taylor obee Bryant orenzo McCaskill .J. Burroughs avin Potter	0-2 0-1	0.5	-	-	-	- - 0.5-3	- - DNP	- - 0.5-1 DNP	-			- - DNP	- - DNP	- - DNP	- - - DNP

DRIVE SUPERLATIVES

	KANSAS	OPPONENT
Most Plays/Result	16, two times (MR at Kansas State, TD)	16, at Oklahoma (FG)
Most Yards/Result	97, at Houston (TD)	99, (Two times, MR at Baylor, TD)
Most Time/Result	8:20, at Kansas State (TD)	7:37, vs. Iowa State (missed FG)

SCORING D	RIVE A	ANALYS	IS		GAME OPER	NING	DRI	VES				SECOND HA	LF O	PEN	ING I	DRIV	ES	
	KAN	SAS	OPPO	NENTS			KANSA	S	OP	PONEI	NTS		ŀ	(ANSA	S	OP	PONE	NTS
YARDAGE	TD	FG	TD	FG	OPPONENTS	PTS.	1STD	YDS.	PTS.	1STD	YDS.	OPPONENTS	PTS.	1STD	YDS.	PTS.	1STD	YDS.
No Drive					Tennesee Tech	7	2	40	0	0	-1	Tennesee Tech	0	2	53	0	0	3
Negative Yds.					West Virginia	0	0	4	7	2	75	West Virginia	7	3	75	0	1	20
0-9	2		2		Houston	0	0	4	7	3	82	Houston	7	4	75	7	4	69
10-19	1		1		Duke	0	3	74	0	0	8	Duke	0	1	18	0	2	43
20-29	8		5	3	Iowa State	0	1	32	0	1	18	Iowa State	0	2	34	3	3	62
30-39		1	1	1	TCU	0	1	19	3	4	57	TCU	7	2	75	0	0	4
40-49	4	1	4		Oklahoma	7	3	75	7	4	79	Oklahoma	0	1	13	7	3	47
50-59	2	1	3	5	Baylor	0	0	2	7	3	41	Baylor	0	0	9	0	3	33
60-69	7	2	11	7	Oklahoma State	7	3	73	0	2	40	Oklahoma State	7	4	75	3	3	34
70-79	29	3	18	4	Texas Tech	7	1	75	7	4	75	Texas Tech	0	4	56	0	1	6
80-89	5		6		Texas	0	0	3	0	1	20	Texas	0	0	8	7	2	61
90-99	3		4		Kansas State	7	5	75	0	0	9	Kansas State	0	0	3	0	0	5
					Arkansas	7	3	75	3	3	56	Arkansas	0	1	27	7	5	80

DRIVE CHART

	••						
DRIVE START	1-9	10-19	20-29	30-39	40-49	50+	
RESULT	NO/TD/FG	NO/TD/FG	NO/TD/FG	NO/TD/FG	NO/TD/FG	NO/TD/FG	
Tennessee Tech	0/0/0	0/0/0	6/3/0	3/2/0	0/0/0	3/3/0	
West Virginia	0/0/0	2/0/0	5/4/0	2/1/0	0/0/0	2/2/0	
Houston	1/1/0	1/1/0	5/2/1	2/0/0	0/0/0	3/2/1	
Duke	1/0/0	0/0/0	6/3/0	2/1/0	1/1/0	1/0/0	
Iowa State	0/0/0	0/0/0	7/1/0	0/0/0	2/0/0	2/1/0	
TCU	1/0/0	1/0/0	6/2/1	4/1/0	1/0/0	1/1/0	
Oklahoma	0/0/0	0/0/0	9/3/0	1/1/0	1/0/0	2/2/0	
Baylor	4/2/0	0/0/0	5/0/1	0/0/0	0/0/0	2/1/0	
Oklahoma State	0/0/0	1/0/0	7/3/3	0/0/0	1/0/0	1/0/0	
Texas Tech	0/0/0	1/0/0	9/3/0	0/0/0	2/1/0	0/0/0	
Texas	1/0/0	0/0/0	6/2/0	3/0/0	0/0/0	0/0/0	
Kansas State	2/0/0	0/0/0	6/4/0	1/0/0	1/0/0	0/0/0	
Arkansas	5/0/0	0/0/0	3/2/0	0/0/0	4/1/1	5/4/0	

THREE-AND-OUTS

	KANSAS	OPPONENT
	THREE-AND-OUT/DRIVES	THREE-AND-OUT/DRIVES
Tennessee Tech	0/11	6/14
West Virginia	2/11	0/10
Hosuton	2/12	0/11
Duke	1/11	1/10
Iowa State	3/11	1/10
TCU	2/14	3/14
Oklahoma	4/13	0/14
Baylor	3/11	0/11
Oklahoma State	1/10	1/11
Texas Tech	1/12	1/13
Texas	3/11	0/11
Kansas State	5/11	3/14
Arkansas	4/17	4/17

KANSAS SO	CORING	DR	IVFS		OPPONEN	T SCORIE	IG DR	IVFS	
OPPONENT PLA		TIME		SCORING PLAY		.AYS YDS.		DRIVE	SCORING PLAY
Tenn. Tech		1:53	TD	Neal 19 yd TD rush	Tenn. Tech		3:14		Parker 28 yd FG
	2 65	:49	TD	Hishaw 9 yd TD rush	Tenn. Tech	7 23 9 75 4 75	4:46	TD	Price 4 yd TD reception
Tenn. Tech -			TD	Bryant FG Return		4 75	1:41	FG TD TD TD	James 59 yd TD reception
Tenn. Tech 6	5 22	3:24		Daniels 11 yd TD rush			5:45	TD	Donaldson 1 yd TD rush
Tenn. Tech 7	7 63	1:29	TD	Fairchild 2 yd TD reception	West Va.	4 75 11 75	1:42	TD TD	Ford-Wheaton 67 yd TD reception
Tenn. Tech 1	1 80	0:13		Neal 80 yd TD rush		11 75 17 65	5:15 6:02	FG	Ford-Wheaton 5 yd TD reception Legg 27 yd FG
	4 76	2:01	TD	Morrison 11 yd TD rush			6:55	FG	Legg 27 yd FG Legg 28 yd FG
Tenn. Tech 4		2:42	TD	Bean 7 yd TD rush		12 85	1:42	TD	Donaldson 1 yd TD rush
West Va.	9 79	5:01	TD	Fairchild 10 yd TD reception	Houston	9 82	4:07	TD	Henry 34 yd TD reception
West Va. 1	1 75	4:49	TD	Neal 6 yd TD rush	Houston		1:08	TD TD	Campbell 40 yd TD rush
West Va. 10	0 75	2:42		Neal 17 yd TD reception		10 69	4:23	TD TD	Henry 1 yd TD rush
West Va. 8	3 75	3:28		Hishaw 3 yd TD rush	Houston		2:39	TD	Tune 14 yd TD rush
West Va. 6	5 24	3:00		Neal 2 yd TD rush	Houston	5 75 13 72	5:25	FG TD	Baxa 20 yd FG
West Va. 4	4 65	1:56	TD	Hishaw 30 yd TD rush	Duke	4 66	1:39	TD	Colemand 5 yd TD rush
West Va.			TD	Skinner 4 yd TD reception	Duke	12 70	6:18	FG FG	Ham 22 yd FG
	9 75	4:35	TD	Daniels 12 yd TD rush		9 55 10 92	1:01 4:40		Ham 37 yd FG Waters 3 yd TD rush
Houston 1	1 8	0:05		Hishaw Jr. 8 yd TD rush	Duke Duke	7 70	4.40 1:57	TD TD TD	Calhous 27 yd TD reception
	0 84	5:06		Grimm 5 yd TD reception	Iowa State	6 75	2:34	TD	Dean 9 yd TD reception
	7 97	3:51	TD	Locklin 60 yd TD reception		6 75 12 62	5:25	FG	Gilbert 35 yd FG
Houston 10 Houston 5	0 75	6:06		Daniels 9 yd TD rush		10 57	4:10	FG	Kell 39 yd FG
		1:35	TD	Casey 8 yd TD reception		6 99	2:36	TD TD	Miller 1 yd TD rush
	9 70	4:33		Borcila 22 yd FG	TCU	4 61	1:03	TD	Davis 51 yd TD reception
Houston 5		1:50	FG	Borcila 33 yd FG	TCU		1:00	TD	Duggan 3 yd TD rush
Duke 7	7 57	3:16	TD	Kardell 6 yd TD reception	TCU	5 50	1:27	TD	Barber 25 yd TD reception
Duke 2	2 76	1:00		Hishaw 73 yd TD reception	TCU		2:36	TD TD TD TD TD TD TD TD TD	Johnston 24 yd TD reception
	1 75	5:13	TD	Grimm 19 yd TD reception		10 79 9 75 5 80	2:41 2:22	ID	Barnes 1 yd TD rush
Duke 4	4 62	1:02	TD	Arnold 36 yd TD reception	Oklahoma Oklahoma	9 75	2:22 0:57	עו	Gray 2 yd TD rush Barnes 6 yd TD rush
Duke 8		4:12	TD	Daniels 3 yd TD rush	Oklahoma		0.57 2:12	TD	Wease 24 yd TD reception
Iowa State 7	7 79	3:59		Hishaw 4 yd TD rush	Oklahoma	3 54	0:49	TD	Gray 28 yd TD rush
	4 19	2:31	TD	Daniels 2 yd TD rush	Oklahoma		2:33	TD	Gabriel 1 yd TD rush
	53	2:50		Borcila 40 yd FG			3:20	TD TD	Willis 26 yd TD reception
TCU 4	4 75	2:01	TD	Fairchild 12 yd TD reception	Oklahoma	16 55	5:15	FG	Schmit 37 yd FG
TCU 5	5 40	2:06		Grimm 8 yd TD reception	Baylor	7 41	2:52	TD	Baldwin 17 yd RD reception
TCU 4	4 72	2:05		Skinner 38 yd TD reception	Baylor		0:40	TD	Reese 14 yd TD rush
TCU 4	4 61	2:19	TD	Skinner 29 yd TD reception		16 73	6:55	TD TD	Drones 4 yd TD rush
	5 75	2:39		Arnold 39 yd TD reception		15 99	7:23 3:52		Nabors 10 yd TD rush
	9 65	4:28		Neal 11 yd TD rush	Baylor Oklahoma St.	7 69 15 75	5:52 5:10	TD TD	Reese 2 yd TD rush Johnson 8 yd TD reception
	4 75	1:04	TD	Fairchild 18 yd TD reception		11 54	3:41	FG FG	Brown 35 yd FG
Oklahoma 3		0:53		Arnold 28 yd TD reception	Oklahoma St.	10 75	3:31	FG TD	Nixon 35 yd TD reception
Oklahoma 7	-	3:36	TD TD	Thomas 1 yd TD rush Fairchild 9 yd TD reception			3:09	TD	Smith 6 yd TD rush
Oklahoma 7	7 75 2 62	1:47 7:02			Texas Tech	12 60	3:47	FG	Wolff 33 yd FG
		1:07	FG TD	Borcila 30 yd FG Neal 2 yd TD rush	Texas Tech	6 76	2:26	TD TD	Thompson 36 yd TD rush
		4:07	TD		Texas Tech	12 61	3:51	TD	Tharp 1 yd TD reception
	3 93	2:56		Skinner 24 yd TD reception Bean 4 yd TD rush	Texas Tech	3 35	0:13	FG	Wolff 51 yd FG
Oklahoma St. 4		1:32	TD	Neal 31 yd TD rush	Texas Tech	9 79	3:40	TD	Shough 9 yd TD rush
Oklahoma St. 1		6:09		Borcila 21 yd FG		9 63	3:47	FG FG	Wolff 30 yd FG
Oklahoma St. 2		0:49	TD	Bean 73 yd TD rush	Texas Tech	3 8	0:36	TD	Brooks 5 yd TD rush
Oklahoma St. 7	7 87	3:04		Arnold 8 yd TD reception	Texas Texas	9 68 2 28	3:58 0:26	TD	Robinson 2 yd TD rush Robinson 7 yd TD rush
Oklahoma St. 1		7:52	TD	Casey 2 yd TD reception			4:40	FG	Auburn 28 yd FG
Oklahoma St. 10	0 72	5:35	FG	Borcila 20 yd FG	Texas		2:27	TD	Robinson 15 yd TD reception
Oklahoma St. 7		4:16		Borcila 31 yd FG			2:08	TD	Robinson 1 yd TD rush
	7 04 4 75	2:11	TD	Casey 66 yd TD reception	Texas	10 28	4:12	FG	Auburn 40 yd FG
Texas Tech 7	7 77	3:52	TD	Bean 16 yd TD rush		12 65	5:11	TD	Brooks 3 yd TD rush
	, , , , , , , , , , , , , , , , , , ,	1:47	TD	Grimm 3 yd TD reception	Texas	3 75	1:24	TD TD TD 	Brooks 75 yd TD rush
Texas Tech 6		1:38	TD	Skinner 20 yd TD reception	Kansas State	1 5	0:05	TD	Knowles 5 yd TD rush
Texas 7	7 80	3:16	TD	Locklin 14 yd TD reception	Kansas State		2:43	TD	Wheeler 42 yd TD reception
Texas 4	, 56 4 74	0:59		Grimm 12 yd TD reception	Kansas State	 9 61	 2:28	TD	Safety
Kansas State 9		5:16	TD	Locklin 12 yd TD rush	Kansas State	9 61	2:28	TD	Knowles 4 yd TD rush
Kansas State 1		4:41	TD TD	Neal 11 yd TD rush	Kansas State Kansas State	5 92 8 38	2:42 4:15	TD.	Brooks 14 yd TD reception Vaughn 1 yd TD rush
Kansas State 7		4:12	TD	Neal 3 yd TD rush		6 22	2:28	TD FG	Zentner 27 yd FG
Kansas State 16		8:20		Daniels 1 yd TD rush		8 85	4:44	TD	Giddens 5 yd TD rush
	5 75	2:32		Thomas 29 yd TD reception		10 56	3:48	FG	Little 37 yd FG
Arkansas 10		3:44		Fairchild 24 yd TD reception			0:30	TD	Landers 59 yd TD reception
	5 86	2:47		Thomas 2 yd TD rush	Arkansas	1 17	0:05	TD	Washington 17 yd TD reception
Arkansas 8		2:47		PiePergerdes 36 yd FG	Arkansas	11 73	4:11	TD	Jefferson 3 yd TD rush
Arkansas 7		1:38	TD	Emilien 10 yd TD reception	Arkansas	8 78	3:13	TD TD	Green 20 yd rush TD
Arkansas 4		0:24		Grimm 21 yd TD Reception		10 80	3:16	TD	Dubinion 2 yd TD rush
Arkansas 5			TD	Casey 2 yd TD reception	Arkansas	2 25 2 25		TD TD	Dubinion 6 yd TD rush
Arkansas 4			TD	Daniels 2 yd TD rush	Arkansas	<u>Z</u> <u>Z</u> 5		1D 2DT	Jefferson 20 yd TD rush
					Arkansas	- -		2PT	Dubion pass from Jefferson

KANS	AS IN THE R	ED ZONE													
DATE	OPPONENT	SCORE	TIMES IN RZ	TIMES SCORE	D TOTAL PTS	TDS	RUSH TDS	PASS TDS	FGS MADE	FGA	DOWN	INT	Failed to Score FUMB	Inside R HALF	ed Zone GAME
Sept. 2	Tenn. Tech	W, 56-10	7	6	42	6	5	1	0	0	1	0	0	0	0
Sept. 10	West Virginia	W, 55-42	6	6	42	6	3	3	0	0	0	0	0	0	0
Sept. 17	Houston	W, 48-30	7	7	41	5	3	2	2	0	0	0	0	0	0
Sept. 24	Duke	W, 35-27	4	3	21	3	1	2	0	0	1	0	0	0	0
Oct. 1	Iowa State	W, 14-11	2	2	14	2	2	0	0	0	0	0	0	0	0
Oct. 8	TCU	L, 31-38	5	3	17	2	0	2	1	2	0	0	1	0	0
Oct. 15	Oklahoma	L, 42-52	4	4	28	4	2	2	0	0	0	0	0	0	0
Oct. 22	Baylor	L, 23-35	3	3	17	2	2	0	1	1	0	0	0	0	0
Nov. 5	Oklahoma St.	W, 37-16	5	5	23	2	0	2	3	3	0	0	0	0	0
Nov. 12	Texas Tech	L, 28-43	6	3	21	3	1	2	0	2	1	0	0	0	0
Nov. 19	Texas	L, 14-55	3	2	14	2	0	2	0	1	0	0	0	0	0
Nov. 26	Kansas State	L, 27-47	4	4	27	4	4	0	0	0	0	0	0	0	0
Dec. 28	Arkansas	L, 53-55 (OT) 6	6	38	5	4	1	1	1	0	0	0	0	0
	Totals		62	54	345	46	27	19	8	12	3	0	1	0	0
	54-of-62 (87.1%	5)								7					

												Failed t	o Score Inside R	led Zone	
DATE	OPPONENT	SCORE	TIMES IN RZ	TIMES SCORED	TOTAL PTS	TDS	RUSH TDS	PASS TDS	FGS MADE	FGA	DOWN	INT	FUMB	HALF	GAME
Sept. 2	Tenn. Tech	W, 56-10	4	2	10	1	0	1	1	2	0	0	0	0	1
Sept. 10	West Virginia	W, 55-42	6	5	28	3	2	1	2	2	0	1	0	0	0
Sept. 17	Houston	W, 48-30	3	3	1	2	2	0	1	1	0	0	0	0	0
Sept. 24	Duke	W, 35-27	4	4	20	2	2	0	2	2	0	0	0	0	0
Oct. 1	Iowa State	W, 14-11	4	2	11	1	0	1	1	3	0	0	0	0	0
Oct. 8	TCU	L, 31-38	2	2	14	2	2	0	0	0	0	0	0	0	0
Oct. 15	Oklahoma	L, 42-52	6	5	31	4	4	0	1	1	0	0	0	0	0
Oct. 22	Baylor	L, 23-35	7	5	35	5	4	1	0	0	1	1	0	0	0
Nov. 5	Oklahoma St.	W, 37-16	3	2	10	1	0	1	1	1	0	0	1	0	0
Nov. 12	Texas Tech	L, 28-43	6	6	33	4	3	1	2	2	0	0	0	0	0
Nov. 19	Texas	L, 14-55	6	6	38	5	4	1	1	1	0	0	0	0	0
Nov. 26	Kansas State	L, 27-47	6	6	38	5	4	1	1	1	0	0	0	0	0
Dec. 28	Arkansas	L, 53-55 (OT		7	45	6	5	1	1	1	0	1	1	0	0
	Totals		65	55	329	41	32	9	14	17	1	3	2	1	1
	55-of-65 (84.6%	6)										7			

KANSAS THIRD DOWN CONVERSIONS

DATE	OPPONENT	SCORE	OVERALL	PCT.	1ST QTR	PCT.	2ND QTR	PCT.	3RD QTR	PCT.	4TH QTR	PCT.	OT	PCT.
Sept. 2	Tennessee Tech	W, 56-10	6-8	75.0	1-1	100.0	3-4	75.0	2-3	66.7	0-0	0.0	1-1	100.0
Sept. 10	at West Virginia	W, 55-42	11-15	73.3	0-2	0.0	5-5	100.0	4-5	80.0	1-2	50.0	0-1	0.0
Sept. 17	at Houston	W, 48-30	7-12	58.3	2-4	50.0	3-3	100.0	2-3	66.7	0-2	0.0	0-0	0.0
Sept. 24	Duke	W, 35-27	6-10	60.0	1-3	33.3	3-3	100.0	1-1	100.0	1-3	33.3	0-0	0.0
Oct. 1	Iowa St.	W, 14-11	3-10	30.0	1-2	50.0	2-4	50.0	0-2	0.0	0-2	0.0	0-0	0.0
Oct. 8	TCU	L, 31-38	5-14	35.7	0-2	0.0	1-3	33.3	2-4	50.0	2-5	40.0	0-0	0.0
Oct. 15	at Oklahoma	L, 42-52	5-11	45.5	2-3	66.7	1-3	33.3	0-3	0.0	2-2	100.0	0-0	0.0
Oct. 22	at Baylor	L, 23-35	6-11	54.5	1-3	33.3	0-2	0.0	4-4	100.0	1-2	50.0	0-0	0.0
Nov. 5	Oklahoma St.	W, 37-16	6-14	42.9	3-5	60.0	0-1	0.0	2-4	50.0	1-4	25.0	0-0	0.0
Nov. 12	at Texas Tech	L, 28-43	6-13	46.2	0-2	0.0	2-3	66.7	2-4	50.0	2-4	50.0	0-0	0.0
Nov. 19	Texas	L, 14-55	4-11	36.4	1-4	25.0	2-3	66.7	0-2	0.0	1-2	50.0	0-0	0.0
Nov. 26	at Kansas St.	L, 27-47	6-12	50.0	1-1	100.0	2-4	50.0	3-5	60.0	0-2	0.0	0-0	0.0
Dec. 28	vs Arkansas	L (OT), 53-55	9-17	52.9	0-1	0.0	3-4	75.0	2-4	50.0	3-6	50.0	0-0	0.0
	Kansas		80-158	50.6	13-33	39.4	27-42	64.3	24-44	54.5	14-36	38.9	1-2	50.0
	Opponents		92-194	47.4	25-45	55.6	19-48	39.6	21-43	48.8	27-57	47.4	0-1	0.0

VANCAC	FAUDTUR	OWN CONVERSIONS
RANSAS	FUUKIRD	JUWN LUNVEKSIUNS

DATE	OPPONENT	SCORE	OVERALL	PCT.	1ST QTR	PCT.	2ND QTR	PCT.	3RD QTR	PCT.	4TH QTR	PCT.	OT	PCT.
Sept. 2	Tenn. Tech	W, 56-0	0-1	0.0	0-0	0.0	0-1	0.0	0-0	0.0	0-0	0.0	0-0	0.0
Sept. 10	West Virginia	W, 55-42	1-1	0.0	0-0	0.0	0-0	0.0	0-0	0.0	0-0	0.0	0-0	0.0
Sept. 17	Houston	W, 48-10	1-1	100.0	0-0	0.0	0-0	0.0	1-1	100.0	0-0	0.0	0-0	0.0
Sept. 24	Duke	W, 35-27	1-2	50.0	1-2	50.0	0-0	0.0	0-0	0.0	0-0	0.0	0-0	0.0
Oct. 1	Iowa State	W, 14-11	0-0	0.0	0-0	0.0	0-0	0.0	0-0	0.0	0-0	0.0	0-0	0.0
Oct. 8	TCU	L, 31-38	1-3	33.3	0-0	0.0	0-1	0.0	0-0	0.0	1-2	50.0	0-0	0.0
Oct. 15	Oklahoma	L, 42-52	0-0	0.0	0-0	0.0	0-0	0.0	0-0	0.0	0-0	0.0	0-0	0.0
Oct. 22	Baylor	L, 23-35	0-1	0.0	0-0	0.0	0-0	0.0	0-0	0.0	0-1	0.0	0-0	0.0
Nov. 5	Oklahoma St.	W, 37-16	2-2	100.0	0-0	0.0	0-0	0.0	2-2	100.0	0-0	0.0	0-0	0.0
Nov. 12	Texas Tech	L, 28-43	1-3	33.3	1-1	100.0	0-1	0.0	0-0	0.0	0-1	0.0	0-0	0.0
Nov. 19	Texas	L, 14-55	0-2	0.0	0-1	0.0	0-0	0.0	0-1	0.0	0-0	0.0	0-0	0.0
Nov. 26	Kansas State	L, 27-47	1-1	100.0	0-0	0.0	0-0	0.0	1-1	100.0	0-0	0.0	0-0	0.0
Dec. 28	vs Arkansas	L, (OT) 53-55	1-2	50.0	0-0	0.0	0-0	0.0	0-0	0.0	0-1	0.0	0-0	0.0
	Kansas		9-19	47.4	3-5	60.0	0-3	0.0	4-5	80.0	1-5	20.0	1-1	100.
	Opponents		19-28	67.9	3-4	75.0	4-7	57.1	6-7	85.7	6-10	60.0	0-0	0.0

ANSAS TIME OF I	SCORE OVERALL	1ST QTR	2ND QTR	3RD QTR	4TH QTR	C
ept. 2 Tenn. Tech ept. 10 West Virginia	W. 55-42 27:33	2:24 2:36	10:14 12:31	5:53 8:04	5:35 4:21	-
pt. 17 Houston pt. 24 Duke	W, 48-30 31:27 W. 35-27 29:32	7:07 10:47	9:12 6:16	7:41 1:02	7:27 11:27	
pt. 24 Duke t. 1 Iowa State	W, 35-27 29:32 W, 14-11 24:58	3:35	9:25	6:51	5:07	
t. 8 TCU	L, 31-38 33:59	3:59	9:27	9:55	10:38	
. 15 Oklahoma . 22 Baylor	L, 42-52 29:41 L, 23-35 19:50	8:17 8:15	8:37 2:50	7:24 1:07	5:23 7:38	
v. 5 Oklahoma St.	W, 37-16 35:09	9:00	5:20	7:52	7.38 12:57	
. 12 Texas Tech	L, 28-43 28:33	4:50	8:43	8:48	6:12	
v. 19 Texas v. 26 Kansas State	L, 14-55 28:02 L. 27-47 31:00	6:59 6:11	7:43 11:26	7:02 2:57	6:18 10:26	
28 vs Arkansas	L, (OT) 53-55 30:55	05:08	09:01	07:02	9:44	
Kansas	Total 375:03 Avg. 28:51	79:26 06:07	110:46 08:31	81:38 06:17	103:13 07:56	
Opponents	Total 404:57	95:15	104:33	80:05	125:04	
	Avg. 31:09	07:20	08:03	06:10	09:37	
ASON GAME HIGHS nsas individuals			Opponent Individuals Rushes	31	Richard Reese at Baylor (O	ort 22 202
shes	32 Devin Neal	vs. Oklahoma State (Nov. 5, 202	2) Yards Rushing	243	Bijan Robinson vs. Texas (N	ov. 19, 202
ds Rushing Rushes		vs. Oklahoma State (Nov. 5, 202 eal at Kansas State (Nov. 26, 202		4 70	Bijan Robinson vs. Texas (N Jonathan Brooks vs. Texas (N	ov. 19, 202 ov. 19, 202
tuoliko	Jalon	Daniels at Houston (Sept. 17, 202	2) Pass Attempts	48	Hunter Dekkers vs. Iowa State (Oct. 1, 202
		vs. Tennessee Tech (Sept. 2, 202 al at West Virginia (Sept. 10, 202		30 403	Hunter Dekkers vs. Iowa State (Dillon Gabriel at Oklahoma (C	ct. 15. 202
	Daniel Hishaw	Jr. at West Virginia (Sept. 10, 202	2) TD Passes	3	Max Duggan vs. TCU (Oct. 8, 202
Rush Attempts	80 Devin Neal	vs. Tennessee Tech (Sept. 2, 202 niels vs Arkansas (N) (12/28/202		80	JT Daniels at West Virginia (Se Will Howard at Kansas State (No	
Completions	37 Jalon Da	niels vs Arkansas (N) (12/28/202	Receptions	14	Quentin Johnson vs. TCÜ (Oct. 8, 202
s Passing	544 Jalon Da	niels vs Arkansas (N) (12/28/202	2) Yards Receiving	206 2	Quentin Johnson vs. TCU (i Bryce Ford-Wheaton at West Virginia (Se	
asses J Pass	73 Jalon Da	niels vs Arkansas (N) (12/28/202 n Daniels vs. Duke (Sept. 24, 202	Long Reception	80	Deuce Vaughn at Kansas State (No	ov. 26, 202
ptions	7 Luke Grimm	vs. Oklahoma State (Nov. 5, 202	2) Field Goals	<u>3</u> 51	Trey Wolff at Texas Tech (N at Texas Tech (N	
s Receiving eceptions		Arnold at Oklahoma (Oct. 15, 202 Arnold at Oklahoma (Oct. 15, 202	Punts	51 6	Nicholas Bigelow vs. Tennessee Tech (S	ept. 2, 202
cceptions	Mason Fa	irchild at Oklahoma (Oct. 15, 202	2) Pulling Avg	62.7 72	Ty Zentner at Kansas State (No Ty Zentner at Kansas State (No	
Reception		entin Skinner vs. TCU (Oct. 8, 202 el Hishaw vs. Duke (Sept. 24, 202	2) Dunte Incida 20	2	Max Fletcher vs. Arkansas (De	ec. 28, 202
Goals		Borcila at Houston (Sept. 17, 202	2)		Ty Zentner at Kansas State (No Laine Wilkins at Houston (Se	
Field Goal s		Borcila at Houston (Sept. 17, 202 /ernon vs. Iowa State (Oct. 1, 202		22	Xavier Worthy vs. Texas (N	ov. 19, 202
ing Avg	45.0 Re	is Vernon vs. Duke (Sept. 24, 202	2) Long Kickoff Return	69	Gavin Holmes at Baylor (O Malik Knowles at Kansas State (No	
Punt s Inside 20		/ernon at Oklahoma (Oct. 15, 202 /ernon vs. Iowa State (Oct. 1, 202	2) Tackles	11	Kendal Daniels vs. Oklahoma State (1	Nov. 5, 202
Punt Return	16 OJ B	urroughs vs. Duke (Sept. 24, 202	2) Sacks	2	Jason Taylor II vs. Oklahoma State (N Jesiah Pierre at Texas Tech (N	
Kickoff Return les		vs. Tennessee Tech (Sept. 2, 202 gan Jr. at Oklahoma (Oct. 15, 202	Tackles For Loss	2 0	Dadrion Taylor-Demerson at Texas Tech (N	ov. 12, 202
S		vs. Tennessee Tech (Sept. 2, 202			Jesiah Pierre at Texas Tech (N David Ugwoegbu at Oklahoma (C	
les For Loss		vs. Tennessee Tech (Sept. 2, 202			Danny Stutsman at Oklahoma (C	Oct. 15, 202
rceptions	ı Eriq Gilyard	vs. Tennessee Tech (Sept. 2, 202	Interceptions	1	Sean Martin at West Virginia (Se Eight	Occurrence
sas Team			Opponent Team			
hes ds Rushing	46 351	Oklahoma St. (11/05/202 Oklahoma St. (11/05/202		57 57	at Baylor (
ds Per Rush	9.9	Tennessee Tech (09/02/202		57 427	at Öklahoma ((11/10/202
Rushes Attempts	6 56	Tennessee Tech (09/02/202 vs Arkansas (N) (12/28/202		76	vs Arkansas (N) (12/28/202
Completions	56 37 544	vs Arkansas (N) (12/28/202	2) TD Rushes	6 48	Texas	(11/19/202 (10/01/202
s Passing s Per Pass	14.1	vs Arkansas (N) (12/28/202 Duke (09/24/202		30		(10/01/202
asses	5	vs Arkansas (N) (12/28/202	2) Yards Passing	403 10.1	at Oklahoma (at Kansas St. (
Plays Offense	90 603	vs Arkansas (N) (12/28/202 vs Arkansas (N) (12/28/202	TD Dagger	3	at Nalisas St. (at West Virginia (
s Per Play	10.2	Tennessee Tech (09/02/202	2)	3 100		10/08/202
ts s By	56 5	Tennessee Tech (09/02/202 lowa St. (10/01/202	Total Offense	701	at Oklahoma ((10/15/202
	5	Tennessee Tech (09/02/202	2) Yards Per Play	8.4 55	vs Arkansas (N) (12/28/202 (11/19/202
Downs alties	31 10	vs Arkansas (N) (12/28/202 at Texas Tech (11/12/202	2).	55 55	vs Arkansas (N) (12/28/202
alty Yards	83 3	Duke (09/24/202	2) Sacks by	3	at Texas Tech vs Arkansas (N) (
novers	3	Tennessee Tech (09/02/202	21 LIIZE DOMIIZ	36	at Oklahoma ((10/15/202
S	6	vs Arkansas (N) (12/28/202 lowa St. (10/01/202		10 73	at Houston (at Houston (
ting Avg	48.0	at Texas Tech (11/12/202	2) Turnovers	4	Oklahoma St. ((11/05/202
g Punt is Inside 20	60 3	at Oklahoma (10/15/202 Iowa St. (10/01/202		6	Tennessee Tech (C vs Arkansas (N) (
Punt Return	16	Duke (09/24/202	2) Punting Avg	62.7	at Kansas St. ((11/26/202
			Long Punt	72	at Kansas St. (at Kansas St. (
			Punts Inside 20	2	at Houston (09/17/202
			Long Punt Return	2	vs Arkansas (N) (at Baylor (
			Long Punt Return	22		(11/19/202



SCORING SUMM						DDIVE		****	100
	otr TIME st 11:26		yd. Run (Jacob Bo	orcila Vick)		DRIVE 4 Plays, 40 Yards, 1	1.E7	TTU 0	K
KU TD 1s			yu. Run (Jacob Bo y Jr. 9 Yd Run (Jac			2 Plays, 65 Yards, (0	1.
KU TD 1s				lissed Field Goal (Jacob B	orcila Kick)	10 Plays, 42 yds, 4:		0	! <u>'</u>
	nd 14:07		28 Yd Field Goal	iissed i ield doai (sacob bi	JICHA KICK)	7 Plays, 23 Yards, 3		3	2
	nd 3:23		11 Yd Run (Jacob I	Rorcila Kick)		6 Plays, 22 Yards, 3		3	2
	nd 0:07			Jalon Daniels (Jacob Boro	ila Kick)	7 Plays, 63 Yards, 1		3	3
	rd 4:21) Yd Run (Jacob B	********************************	iiu Nick)	1 Play, 80 Yards, 0:		3	4
	th 13:25		on 11 Yd Run (Jaco			4 Plays, 76 Yards, 2		3	4
	th 9:46		Yd Run (Jacob Bo			4 Plays, 25 Yards, 2		3	5
	th 5:00			emiah Oatsvall (Devin Par	ker Kick)	9 Plays, 75 Yards, 4		10	5
TEAM STATS				PASSING STA	rs				
		TTU	KU		COMP./ATT./INT.	YARDS	TD	LONG	SACK
irst Downs		14	21	Jalon Daniels	15-18-1	189	1	56	0
Rushing		4	10	Jason Bean	1-1-0	16	0	16	0
Passing		8	10	TOTAL	16-19-0	205	1	56	0
Penalty		2	1	RUSHING STA	TC				
Net Yards Rushing		93	297	KUSHING STA		VADDC	TD	LONG	AVC
Rushing Attempts		43	30	Dovin Most	ATT. 4	YARDS 108	TD 2	LONG 80	AVG.
Average Per Rush		2.2	9.9	Devin Neal			2		27.0
Rushing Touchdown		0	6 704	Sevion Morrison Daniel Hishaw Jr.	8 5	70 56	I	30 26	8.8
Yards Gained Rushi		129	304 7		3	29	l		11.2 9.7
Yards Lost Rushing		36 97		Jalon Daniels Jason Bean				21	8.0
let Yards Passing			205	Ky Thomas	2	16		9	2.1
Completions-Attem		15-26-1	16-19-1		1	15 3	0	7	3.0
Average Per Attem		3.71	0.8	Torry Locklin TOTAL	30		6	3 80	
Average Per Compl		12.8	1	IUIAL	30	297	0	80	9.9
Passing Touchdown	15	1 190	1 502	RECEIVING ST	TATS				
otal Offense Yards				KECEIVIII 5	REC.	YARDS	YAC	TD	LONG
Total Offense Plays	lav	69 2.8	49	Lawrence Arnold	/ A	56	16	0	21
Average Gain Per P Fumbles: Number-l			10.2	Luke Grimm		27			27
		0-0 4-19	2-2 4-40	Steven McBride	2	23	8 9	0	16
Penalties: Number-	rdius		0-0	Kevin Terry	2	21	10	0	14
Punts-Yards	Dunt	7-226		Mason Fairchild	?		1	<u>9</u> 1	4
Average Yards Per I	Pull	32.3	0.0	Quentin Skinner	1	6 56	10	0	56
Net Yards Per Punt		32.7	0	Devin Neal	1	10	12	0	
Inside 20 50+ Yards		0		Daniel Hishaw Jr.	1	5	3	0	10 5
Touchbacks		0	0	Ky Thomas	1	1	7	0	1
Fair catch		4	0	TOTAL	16	205	, 75	1	56
		3-184	9-560	TOTAL	10	203	73	•	30
Cickoffs-Yards Average Yards Per I	Vickoff	61.3	62.2	DEFENSIVE S	TATS				
Net Yards Per Kicko		35.7	39.4		TACKLES	SACKS-YDS	TFL-YDS	FF/FR	INT
Touchbacks	<u>/ </u>		33.4 7	Lonnie Phelps	7	3.0-19	4.0-21	0-0	0
Fair Catch Yards		1 14	4	Rich Miller	6	0-0	0-0	0-0	0
Punt Returns: Numl	her-Yards-TD	0-0-0	13-0	Eriq Gilyard	5	0-0	1.0-1	0-0	1
Average Per Return		0.0	-3.0	Kenny Logan Jr.	4	0-0	0-0	0-0	0
Kickoff Returns: Nu		1-26-0	1-38-0	Taiwan Berryhill	3	0-0	1.0-2	0-0	0
Average Per Return		26.0	38.0	Jarrett Paul	3	0-0	0-0	0-0	0
nterceptions: Number-Yd		1-1-0	1-11-0	Lorenzo McCaskill	3	0-0	0-0	0-0	0
umble Returns: Number-		0-0-0	0-0-0	Hayden Hatcher	3	0.5-2	1.5-5	0-0	0
dinble Returns, Number-	143 10	0	61	Marvin Grant	2	0-0	0-0	0-0	0
Possession Time		35:36	24:24	Tommy Dunn Jr.	2	0-0	1.0-1	0-0	0
1st Quarter		12:18	02:42	Malcolm Lee	2	0-0	0-0	0-0	0
2nd Quarter		04:46	10:14	Craig Young	2	0-0	0-0	0-0	0
3rd Quarter		08:41	06:19						
4th Quarter		09:51	05:09	GAME INFORI	MATION				
hird-Down Conversions		4-17	6-8		MUIN		David David	Vancas Mare	al Cta di
ourth-Down Conversions	······································	1-1	0-3	Stadium			pavia Booth	Kansas Memoria	
Red-Zone Scores-Chances		2-4	6-7	Date				7 p.m., Septemb	
ouchdowns		1-4	6-7	TV				Big 12 Now	
ield goals		1-4	0-7	Attendance					34,90
acks By: Number-Yards		0-0	5-25	Time of Game					3:0
PAT Kicks		1-1	8-8						
Pts Conversions		0-0	0-0						
ield Goals		1-3	0-0						
oints off Turnover		1-5 7	U ⁻ I						



SCORING SUMM TEAM TD/FG	IARY QTR TIME					DRIVE		KU	wv
	1st 13:19		Yd pass from JT I	Daniels (Casey Legg Kick))	4 Plays, 75 Yards, 1	:41	0	
	1st 5:03		1 Yd Run (Casey L			12 Plays, 60 Yards,		0	1
(U TD	2nd 14:57	Mason Fairchi	ld 10 Yd pass from	Jalon Daniels (Jacob Bor	rcila Kick)	10 Plays, 79 Yards,	5:01	7	1
WVU TD	2nd 13:15	Bryce Ford-W	heaton 67 Yd pass	from JT Daniels (Casey L	.egg Kick)	4 Plays, 75 Yards, 1	:42	7	
	2nd 8:26		d Run (Jacob Bor			11 Plays, 75 Yards, 4	4:49	14	2
VVU TD	2nd 3:11	Bryce Ford-W	heaton 5 Yd pass t	from JT Daniels (Casey Le	egg Kick)	12 Plays, 75 Yards,	5:15	14	2
U TD	2nd 0:29	Devin Neal 17	Yd pass from Jalo	n Daniels (Jacob Borcila k	(ick)	10 Plays, 75 Yards,	2:42	21	
	3rd 11:32	Daniel Hishaw	Jr. 3 Yd Run (Jaco	ob Borcila Kick)		8 Plays, 75 Yards, 3	3:28	28	
U TD	3rd 4:00		/d Run (Jacob Bor	cila Kick)		6 Plays, 24 Yards, 3	3:00	35	
/VU FG	4th 12:58	Casey Legg 27	7 Yd Field Goal			13 Plays, 65 Yards,	6:02	35	
	4th 10:59	Daniel Hishaw	Jr. 30 Yd Run (Ja	cob Borcila Kick)		4 Plays, 65 Yards, 1	:56	42	
VVU FG	4th 4:04	Casey Legg 28	3 Yd Field Goal			14 Plays, 64 Yards,	6:55	42	
	4th 0:35			ass to Bryce Ford-Wheaton fo		13 Plays, 85 Yards, 1:4	2	42	
	OT			Jalon Daniels (Jacob Bor	cila Kick)	5 Plays, 25 Yards		49	
U TD	OT	Cobee Bryant	86 Yd Interception	n Return		1 Play, 86 Yards		55	
TEAM STATS									
irst Downs		KU 24	WVU 27	PASSING STAT	rs				
Rushing		7	4	r AJJING JIAI	COMP./ATT./INT.	YARDS	TD	LONG	SACK
Passing				Jalon Daniels	18-29-0	219	ل اا 3	40	SACI 0
Penalty		15 2	19 4	TOTAL	18-29-0 18-29-0	219 219	3 3	40 40	0
et Yards Rushing		200	146			213	3	40	U
Rushing Attempts		36	38	RUSHING STA	TS				
Average Per Rush		5.6	3.8		ATT.	YARDS	TD	LONG	AVG
Rushing Touchdov		4	2	Jalon Daniels	12	85	0	19	7.1
Yards Gained Rush Yards Lost Rushin		204 4	146 0	Daniel Hishaw Jr.	10	63		30	6.3
et Yards Passing	<u>y</u>	219	355	Devin Neal	10 10	42	2	30 7	4.2
Completions-Atte	mnts-Int	18-29-0	28-40-1	Sevion Morrison	1	7	0	7	7.0
Average Per Atter		7.6	8.9	Ky Thomas	2	4	0	3	2.0
Average Per Comp		12.2	12.7	Team	1	0	-1	-1	-1.0
Passing Touchdow		3 419	3	TOTAL	36	200	4	30	5.6
otal Offense Yards Total Offense Play	· · · · · · · · · · · · · · · · · · ·	419 65	501 78	RECEIVING ST	TATS				
Average Gain Per		6.4	6.4	KECEI VIII O O	REC.	YARDS	YAC	TD	LON
Fumbles: Number		1-0	1-1	Luke Grimm	6	66	7	0	30
Penalties: Numbe	r-Yards	6-70	8-65	Quentin Skinner	3	50	1	1	40
unts-Yards		3-129	1-35	Lawrence Arnold	3	30	16	0	14
Average Yards Per		43.0	35.0	Jared Casey	2	23	14	0	14
Net Yards Per Pun Inside 20	T	43	35 0	Devin Neal	1	17	3	1	17
50+ Yards		0	0	Kevin Terry	1	12	0	0	12
Touchbacks		 N	0	Tanaka Scott	1	11	<u> </u>	0	11
Fair catch		2	0	Mason Fairchild	1	10	0	1	10
ickoff-Yards		7-440	8-453	TOTAL	18	219	46	3	40
Average Yards Per	r Kickoff	62.9	56.6						
	off	41.4	40.6	DEFENSIVE S	TATS				
Net Yards Per Kick		3 43	3 0		TACKLES	SACKS-YDS	TFL-YDS	FF/FR	INT
Touchbacks				Rich Miller	12	0-0	0-0	0-0	0
Touchbacks Fair Catch Yards			1 0 0					0-0	0
Touchbacks Fair Catch Yards Punt Returns: Nur		0-0-0	1-0-0				0-0		
Touchbacks Fair Catch Yards Punt Returns: Nur Average Per Retui	rn	0-0-0 0.0	0.0	Kenny Logan Jr.	10 7	0-0	0-0 0-0		U
Touchbacks Fair Catch Yards Punt Returns: Nur Average Per Retur Kickoff Returns: N	rn lumber-Yds-TD	0-0-0 0.0 2-30-0	0.0 2-32-0		10		0-0 0-0 0-0	0-0	
Touchbacks Fair Catch Yards Punt Returns: Nur Average Per Retur Kickoff Returns: N Average Per Retur	rn lumber-Yds-TD rn	0-0-0 0.0 2-30-0 15.0	0.0 2-32-0 16.0	Kenny Logan Jr. Craig Young	10	0-0 0-0	0-0	0-0 0-0	0
Touchbacks Fair Catch Yards Punt Returns: Nur Average Per Retur Kickoff Returns: N Average Per Retur Kickoff Returns: N Average Per Retur terceptions: Number-Y	rn umber-Yds-TD rn 'ds-TD	0-0-0 0.0 2-30-0	0.0 2-32-0	Kenny Logan Jr. Craig Young Mello Dotson	10	0-0 0-0 0-0	0-0 0-0	0-0	0 0 1
Touchbacks Fair Catch Yards Punt Returns: Nur Average Per Retur Kickoff Returns: N Average Per Retur terceptions: Number-Y umble Returns: Numbe iscellaneous Yards	rn umber-Yds-TD rn 'ds-TD	0-0-0 0.0 2-30-0 15.0 1-0-1 0-0-0	0.0 2-32-0 16.0 0-0-0 0-0-0	Kenny Logan Jr. Craig Young Mello Dotson Kalon Gervin	10	0-0 0-0 0-0 0-0	0-0 0-0 0-0	0-0 0-0 0-0 0-0	0 0 1
Touchbacks Fair Catch Yards Punt Returns: Nur Average Per Retur Kickoff Returns: N Average Per Retur Iterceptions: Number-Y Imble Returns: Numbe iscellaneous Yards ossession Time	rn umber-Yds-TD rn 'ds-TD	0-0-0 0.0 2-30-0 15.0 1-0-1 0-0-0 0 27:33	0.0 2-32-0 16.0 0-0-0 0-0-0 0 32:27	Kenny Logan Jr. Craig Young Mello Dotson Kalon Gervin Cobee Bryant	10	0-0 0-0 0-0 0-0 0-0	0-0 0-0 0-0 0-0	0-0 0-0 0-0	0
Touchbacks Fair Catch Yards Punt Returns: Nur Average Per Retur Kickoff Returns: N Average Per Retur terceptions: Number-Y Imble Returns: Numbe iscellaneous Yards ossession Time t Quarter	rn umber-Yds-TD rn 'ds-TD	0-0-0 0.0 2-30-0 15.0 1-0-1 0-0-0 0 27:33 07:34	0.0 2-32-0 16.0 0-0-0 0-0-0 0 32:27 07:26	Kenny Logan Jr. Craig Young Mello Dotson Kalon Gervin Cobee Bryant Caleb Sampson	10	0-0 0-0 0-0 0-0 0-0 0-0	0-0 0-0 0-0 0-0 0-0	0-0 0-0 0-0 0-0 0-0	0 0 1 0
Touchbacks Fair Catch Yards Punt Returns: Nur Average Per Retur Kickoff Returns: N Average Per Retur terceptions: Number-y umble Returns: Numbe iscellaneous Yards ossession Time t Quarter	rn umber-Yds-TD rn 'ds-TD	0-0-0 0.0 2-30-0 15.0 1-0-1 0-0-0 0 27:33 07:34 07:34	0.0 2-32-0 16.0 0-0-0 0-0-0 0 32:27 07:26	Kenny Logan Jr. Craig Young Mello Dotson Kalon Gervin Cobee Bryant Caleb Sampson OJ Burroughs	10	0-0 0-0 0-0 0-0 0-0 0-0 0-0	0-0 0-0 0-0 0-0 0-0 0-0	0-0 0-0 0-0 0-0 0-0 0-0	0 0 1 0 0
Touchbacks Fair Catch Yards Punt Returns: Nur Average Per Retur Kickoff Returns: N Average Per Retur terceptions: Number-Y umble Returns: Numbe iscellaneous Yards ossession Time t Quarter d Quarter	rn umber-Yds-TD rn 'ds-TD	0-0-0 0.0 2-30-0 15.0 1-0-1 0-0-0 0 27:33 07:34 07:34 08:04	0.0 2-32-0 16.0 0-0-0 0-0-0 0 32:27 07:26 07:26	Kenny Logan Jr. Craig Young Mello Dotson Kalon Gervin Cobee Bryant Caleb Sampson OJ Burroughs Sam Burt	10	0-0 0-0 0-0 0-0 0-0 0-0 0-0 0-0	0-0 0-0 0-0 0-0 0-0 0-0 0-0 0.5-3	0-0 0-0 0-0 0-0 0-0 0-0 0-0	0 0 1 0 0 0
Touchbacks Fair Catch Yards Punt Returns: Nur Average Per Retur Kickoff Returns: N Average Per Retur terceptions: Number-Y umble Returns: Number iscellaneous Yards ossession Time t Quarter d Quarter d Quarter th Quarter	rn umber-Yds-TD rn 'ds-TD r-Yds-TD	0-0-0 0.0 2-30-0 15.0 1-0-1 0-0-0 0 27:33 07:34 08:04 04:21	0.0 2-32-0 16.0 0-0-0 0-0-0 0 32:27 07:26 07:26 06:56 10:39	Kenny Logan Jr. Craig Young Mello Dotson Kalon Gervin Cobee Bryant Caleb Sampson OJ Burroughs Sam Burt Marvin Grant	10	0-0 0-0 0-0 0-0 0-0 0-0 0-0 0-0	0-0 0-0 0-0 0-0 0-0 0-0 0-5-3 0-0	0-0 0-0 0-0 0-0 0-0 0-0 0-0 0-0	0 0 1 0 0 0
Touchbacks Fair Catch Yards Punt Returns: Nur Average Per Retur Kickoff Returns: N Average Per Retur terceptions: Number-Y umble Returns: Number siscellaneous Yards ossession Time t Quarter d Quarter d Quarter th Quarter	rn umber-Yds-TD rn ds-TD r-Yds-TD	0-0-0 0.0 2-30-0 15.0 1-0-1 0-0-0 0 27:33 07:34 07:34 08:04 04:21 11-15	0.0 2-32-0 16.0 0-0-0 0-0-0 0 32:27 07:26 07:26 06:56 10:39 8-15	Kenny Logan Jr. Craig Young Mello Dotson Kalon Gervin Cobee Bryant Caleb Sampson OJ Burroughs Sam Burt Marvin Grant Eriq Gilyard Taiwan Berryhill	10 7 4 4 4 4 3 3 3 3 3 3	0-0 0-0 0-0 0-0 0-0 0-0 0-0 0-0 0-0 0-0	0-0 0-0 0-0 0-0 0-0 0-0 0.5-3 0-0	0-0 0-0 0-0 0-0 0-0 0-0 0-0 0-0	0 0 1 0 0 0
Touchbacks Fair Catch Yards Punt Returns: Nur Average Per Retur Kickoff Returns: N Average Per Retur Iterceptions: Number-Y umble Returns: Number Iterceptions: Number Iterceptio	rn umber-Yds-TD rn 'ds-TD rr-Yds-TD	0-0-0 0.0 2-30-0 15.0 1-0-1 0-0-0 0 27:33 07:34 07:34 08:04 04:21 11-15	0.0 2-32-0 16.0 0-0-0 0-0-0 0 32:27 07:26 07:26 06:56 10:39 8-15 3-3	Kenny Logan Jr. Craig Young Mello Dotson Kalon Gervin Cobee Bryant Caleb Sampson OJ Burroughs Sam Burt Marvin Grant Erig Gilyard	10 7 4 4 4 4 3 3 3 3 3 3	0-0 0-0 0-0 0-0 0-0 0-0 0-0 0-0 0-0 0-0	0-0 0-0 0-0 0-0 0-0 0-0 0.5-3 0-0	0-0 0-0 0-0 0-0 0-0 0-0 0-0 0-0	0 1 0 0 0 0
Touchbacks Fair Catch Yards Punt Returns: Nur Average Per Retur Kickoff Returns: N Average Per Retur Iterceptions: Number-Y Imble Returns: Numbe Iscellaneous Yards Dessession Time It Quarter	rn umber-Yds-TD rn 'ds-TD rr-Yds-TD	0-0-0 0.0 2-30-0 15.0 1-0-1 0-0-0 0 27:33 07:34 07:34 08:04 04:21 11-15 1-1 6-6	0.0 2-32-0 16.0 0-0-0 0-0-0 0 32:27 07:26 07:26 06:56 10:39 8-15 3-3	Kenny Logan Jr. Craig Young Mello Dotson Kalon Gervin Cobee Bryant Caleb Sampson OJ Burroughs Sam Burt Marvin Grant Eriq Gilyard Taiwan Berryhill	10 7 4 4 4 4 3 3 3 3 3 3	0-0 0-0 0-0 0-0 0-0 0-0 0-0 0-0 0-0 0-0	0-0 0-0 0-0 0-0 0-0 0-0 0.5-3 0-0	0-0 0-0 0-0 0-0 0-0 0-0 0-0 0-0	0 0 1 0 0 0 0 0
Touchbacks Fair Catch Yards Punt Returns: Nur Average Per Retur Kickoff Returns: N Average Per Retur Interceptions: Number-Y Imble Returns: Number-Y Imble Returns: Numbe Iscellaneous Yards Interceptions: Number Id Quarter Id Quarter Id Quarter Id Quarter Ind	rn umber-Yds-TD rn 'ds-TD rr-Yds-TD	0-0-0 0.0 2-30-0 15.0 1-0-1 0-0-0 0 27:33 07:34 07:34 08:04 04:21 11-15	0.0 2-32-0 16.0 0-0-0 0-0-0 0 32:27 07:26 07:26 06:56 10:39 8-15 3-3	Kenny Logan Jr. Craig Young Mello Dotson Kalon Gervin Cobee Bryant Caleb Sampson OJ Burroughs Sam Burt Marvin Grant Eriq Gilyard Taiwan Berryhill	10 7 4 4 4 4 3 3 3 3 3 3	0-0 0-0 0-0 0-0 0-0 0-0 0-0 0-0 0-0 0-0	0-0 0-0 0-0 0-0 0-0 0-0 0.5-3 0-0 0-0 0.5-3	0-0 0-0 0-0 0-0 0-0 0-0 0-0 0-0 0-0	0 0 1 0 0 0 0 0
Touchbacks Fair Catch Yards Punt Returns: Nur Average Per Retur Kickoff Returns: N Average Per Retur Average	rn umber-Yds-TD rn (ds-TD r-Yds-TD	0-0-0 0.0 2-30-0 15.0 1-0-1 0-0-0 0 27:33 07:34 07:34 08:04 04:21 11-15 1-1 6-6 6-6	0.0 2-32-0 16.0 0-0-0 0 -0-0 0 32:27 07:26 07:26 06:56 10:39 8-15 3-3 5-6 4-6	Kenny Logan Jr. Craig Young Mello Dotson Kalon Gervin Cobee Bryant Caleb Sampson OJ Burroughs Sam Burt Marvin Grant Eriq Gilyard Taiwan Berryhill GAME INFORI Stadium	10 7 4 4 4 4 3 3 3 3 3 3	0-0 0-0 0-0 0-0 0-0 0-0 0-0 0-0 0-0 0-0	0-0 0-0 0-0 0-0 0-0 0-0 0.5-3 0-0 0-0 0.5-3	0-0 0-0 0-0 0-0 0-0 0-0 0-0 0-0 0-0 Milan Pusk	0 0 1 0 0 0 0 0
Touchbacks Fair Catch Yards Punt Returns: Nur Average Per Retur Kickoff Returns: N Average Per Retur Average Per Retur Average Per Retur Siccellaneous: Number-Y umble Returns: Numbe iscellaneous Yards ossession Time at Quarter and Quarter and Quarter and Quarter and Quarter and Quarter and Guarter and Gua	rn umber-Yds-TD rn (ds-TD r-Yds-TD	0-0-0 0.0 2-30-0 15.0 1-0-1 0-0-0 0 27:33 07:34 07:34 08:04 04:21 11-15 1-1 6-6 6-6 0-6 0-0 7-7	0.0 2-32-0 16.0 0-0-0 0-0-0 0 32:27 07:26 07:26 06:56 10:39 8-15 3-3 5-6 4-6 2-6 0-0 4-4	Kenny Logan Jr. Craig Young Mello Dotson Kalon Gervin Cobee Bryant Caleb Sampson OJ Burroughs Sam Burt Marvin Grant Eriq Gilyard Taiwan Berryhill GAME INFORI Stadium Date	10 7 4 4 4 4 3 3 3 3 3 3	0-0 0-0 0-0 0-0 0-0 0-0 0-0 0-0 0-0 0-0	0-0 0-0 0-0 0-0 0-0 0-0 0.5-3 0-0 0-0 0.5-3	0-0 0-0 0-0 0-0 0-0 0-0 0-0 0-0 0-0 Milan Pusk	0 0 1 0 0 0 0 0 0 0
Touchbacks Fair Catch Yards Punt Returns: Nur Average Per Retur Kickoff Returns: N Average Per Retur A	rn umber-Yds-TD rn (ds-TD r-Yds-TD	0-0-0 0.0 2-30-0 15.0 1-0-1 0-0-0 0 27:33 07:34 07:34 08:04 04:21 11-15 1-1 6-6 6-6 0-6 0-0	0.0 2-32-0 16.0 0-0-0 0-0-0 0 32:27 07:26 06:56 10:39 8-15 3-3 5-6 4-6 2-6	Kenny Logan Jr. Craig Young Mello Dotson Kalon Gervin Cobee Bryant Caleb Sampson OJ Burroughs Sam Burt Marvin Grant Eriq Gilyard Taiwan Berryhill GAME INFORI Stadium Date TV	10 7 4 4 4 4 3 3 3 3 3 3	0-0 0-0 0-0 0-0 0-0 0-0 0-0 0-0 0-0 0-0	0-0 0-0 0-0 0-0 0-0 0-0 0.5-3 0-0 0-0 0.5-3	0-0 0-0 0-0 0-0 0-0 0-0 0-0 0-0 0-0 Milan Pusk	0 0 1 0 0 0 0 0



SCOR	ING SUM	IMARY									
TEAM	TD/FG	QTR	TIME					DRIVE		KU	UH
UH	TD	1st	10:01	Ta'Zhawn Her	nry 34 Yd pass fron	n Clayton Tune (Bubba	Baxa Kick)	9 Plays, 82 Yards,	4:07	0	7
UH	TD	1st	7:18		pbell 40 Yd Run (E			3 Plays, 48 Yards,		0	14
KU	TD	1st	2:43		12 Yd Run (Jacob E			9 Plays, 75 Yards,		7	14
KU	TD	1st	1:06		Jr. 8 Yd Run (Jaco			1 Play, 8 Yards, 0:0		14	14
KU	TD	2nd	9:01			n Daniels (Jacob Borcil	a Kick)	10 Plays, 84 Yards		21	14
KU	TD	2nd	1:16			alon Daniels (Jacob Bor		7 Plays, 97 Yards,		28	14
UH	TD	3rd	10:30		nry 1 Yd Run (Bubb			10 Plays, 69 Yards		28	21
KU	TD	3rd	4:24	Jalon Daniels	9 Yd Run (Jacob B	orcila Kick)		10 Plays, 75 Yards,	6:06	35	21
KU	TD	3rd	2:39	Jared Casey 8	Yd pass from Jalo	n Daniels (Jacob Borcila	a Kick)	5 Plays, 23 Yards,	1:35	42	21
UH	TD	3rd	0:00	Clayton Tune	14 Yd Run (Bubba	Baxa PAT failed)		5 Plays, 75 Yards, 2	2:39	42	27
KU	FG	4th	10:27	Jacob Borcila	22 Yd Field Goal			9 Plays, 70 Yards,	4:33	45	27
UH	FG	4th	4:56	Bubba Baxa 2	0 Yd Field Goal			13 Plays, 72 Yards,	5:25	45	30
KU	FG	4th	3:05	Jacob Borcila	33 Yd Field Goal			5 Plays, 31 Yards, 1	:50	48	30
TEAM	STATS					PASSING STA	ITS				
				KU	UH		COMP./ATT./INT.	YARDS	TD	LONG	SACK
First Dow				25	26	Jalon Daniels	14-23-0	158	3	60	0
	shing			14	12	TOTAL	14-23-0	158	3	60	0
	ssing			7	12 2	DUGUELO CT	170				
	nalty s Rushing			4 280		RUSHING STA	AIS .				
	shing Attem	nts		43			ATT.	YARDS	TD	LONG	AVG.
	erage Per Ru			6.5	39 4.5	Jalon Daniels	12	123	2	37	10.2
	shing Toucho			3	3	Devin Neal	14	54	0	26	3.9
	rds Gained R			297	190	Daniel HIshaw Jr.	11	51	1	16	4.6
	rds Lost Rush	ning		17	16	Sevion Morrison	1	30	0	30	30.0
Net Yards				158	272	Quentin Skinner	1	18	0	18	18.0
	mpletions-At			14-23-0	22-31-1	Ky Thomas	2	6	0	5	3.0
	erage Per At			6.9	8.8	Team	2	-2	0	0	-1.0
	erage Per Co			11.3	12.4	TOTAL	43	280	3	37	6.5
	ssing Touchd	lowns		3	1						
	ense Yards tal Offense P	lave		438 66	446 70	RECEIVING S					
	erage Gain P			6.6	6.4		REC.	YARDS	YAC	TD	LONG
	mbles: Numb			2-0	1-1	Lawrence Arnold	3	24	8	0	10
	nalties: Num			2-25	10-73	Luke Grimm	2	6	9	1	5
Punts-Ya		/		2-86	3-125	Torry Locklin	1	60	34	1	60
Av	erage Yards I	Per Punt		43.0	41.7	Daniel Hishaw Jr.	1	17	14	0	17
Ne	t Yards Per P	unt		43	41.7	Trevor Kardell	1	17	15	0	17
	ide 20			1	2	Sevion Morrison	1	13	10	0	13
	+ Yards			1	0	Tanaka Scott	1	8	11	0	8
	uchbacks			0	0	Jared Casey	1	8	0	1	8
	ir catch			9-561	0 5-325	Mason Fairchild	1	4	0	0	4
Kickoff-Y		Dor Kickoff		62.3	5-323 65.0	Ky Thomas	1	2	3	0	2
	erage Yards I t Yards Per K			40.6		Quentin Skinner	1	-1	-1	0	0
	uchbacks	iickom		5	40 5	TOTAL	14	158	103	3	60
	ir Catch Yards	S		0	0	DEFENCIVE	STATE				
Pu	nt Returns: N	lumber-Yards	s-TD	0-0-0	0-0-0	DEFENSIVE S		an ava vpa		== /==	
	erage Per Re			0.0	0.0	D: 1 M:II	TACKLES	SACKS-YDS	TFL-YDS	FF/FR	INT
		: Number-Yd:	s-TD	0-0-0	4-79-0	Rich Miller	9	0-0	0-0	0-0	0
	erage Per Re			0/0	19.8	Craig Young	/	1.0-2	1.0-2	0-0	0
	ions: Numbe			1-26-0	0-0-0	Lonnie Phelps	<u>5</u>	0-0	1.0-1	0-0	0
	Returns: Num	ber-yds-ID		0-0-0	0-0-0	Kenny Logan Jr.	5	0-0	0-0	0-0]
Possession	eous Yards			0 31:27	0 28:33	Lorenzo McCaskill	4	0-0	0-0	0-0	0
1st Quart				7:07	7:53	Hayden Hatcher	4	0-0	0-0	0-0	0
2nd Quar				9:12	5:48	Mello Dotson	3	0-0	0-0	0-0	0
3rd Quar				7:41	7:19	Taiwan Berryhill	5	1.0-3	1.0-3	0-0	0
4th Quar				7:27	7:33	Jereme Robinson	5	1.0-2	1.0-2	1-1	0
	wn Conversio	ons		7-12	7-12	Andrew Russell	2	0-0	0-0	0-0	0
	own Convers			1-1	0-1	Malcolm Lee	2	0-0	0-0	0-0	0
	e Scores-Cha	nces		7-7	3-3	Caleb Sampson	2	1.0-8	1.0-8	0-0	0
Touchdo				5-7	2-3 1-3	CAME INFOR	MATION				
Field goa				2-7		GAME INFOR	MAHUN			===	CLI C: "
	: Number-Yar	ras		4-15	0-0	Stadium					CU Stadium
PAT Kicks				6-6	3-4	Date				3 p.m., Septemb	
2Pts Con Field Goa				0-0 2-2	0-0 1-1	TV					ESPNU
	iis f Turnover			7	1-I 0	Attendance					30,317
i Onito Ul				/	······	Time of Game					4:29



SCORING SUN TEAM TD/FG	QTR	TIME					DRIVE		DUKE	KI
CU TD	1st	5:25	Trevor Kardell	6 Yd pass from Is	alon Daniels (Jacob Borci	la Kick)	7 Plays, 57 Yards, 3	3:16	0	IN.
UKE TD	1st	3:40		an 5 Yd Run (Char		iu Nick)	4 Plays, 66 Yards,		7	
U TD	2nd	12:35			m Jalon Daniels (Jacob E	Porcila Kick)	2 Plays, 76 Yards, 1			
	2nd	6:17		22 Yd Field Goal	III Jaioii Dailleis (Jacob t	DOICHA NICK)	12 Plays, 70 Yards,		/	1.
					lan Daniela (lanak Daneil				10	1.
U TD	2nd	1:04			on Daniels (Jacob Borcil	3 KICK)	11 Plays, 75 Yards, !		10	2
UKE FG	2nd	0:03		7 Yd Field Goal			9 Plays, 55 Yards, 1		13	2
(U TD	3rd	8:25			m Jalon Daniels (Jacob I	Borcila Kick)	4 Plays, 62 Yards, 1		13	2
DUKE TD	4th	8:54		s 3 Yd Run (Charlie			10 Plays, 92 Yards,		20	2
(U TD	4th	4:42		3 Yd Run (Jacob B			8 Plays, 75 Yards, 4		20	3
DUKE TD	4th	2:40	Jalon Calhoun	1 27 Yd pass from I	Riley Leonard (Charlie Ha	nm Kick)	7 Plays, 70 Yards, 1	:57	27	3
FEAM CTATC					DACCING CTA	TC				
TEAM STATS					PASSING STA					
:t D			DUKE	KU		COMP./ATT./INT.	YARDS	TD	LONG	SACK
irst Downs			23	23	Jalon Daniels	19-23-0	324	4	73	1
Rushing			6	8	TOTAL	19-23-0	324	4	73	1
Passing			12 5	14						
Penalty let Yards Rushing			5 139	204	RUSHING STA	TS				
	ntc		35	204 39		ATT.	YARDS	TD	LONG	AVG.
Rushing Attem Average Per Ru			4.0	5.2	Jalon Daniels	11	83	1	30	7.5
Rushing Touch			2	J.∠ 1	Daniel Hishaw Jr.	10	61	0	17	6.1
Yards Gained R			148	213	Devin Neal	9	54		24	6.0
Yards Lost Rusl			9	9	Steven McBride	1	4	0	4	4.0
let Yards Passing	IIII9		324	324	Sevion Morrison	2	3	0	4	1.5
Completions-A	ttamnts-Int		24-36-0	19-23-0	Torry Locklin	2		0		1.0
Average Per At			9.0	14.1	Jason Bean	1	1		2	1.0
Average Per Co			13.5	17.1		3	-4	0	0	
Passing Toucho			1	4	Team					-1.3
otal Offense Yards	20W113		463	528	TOTAL	39	204	1	30	5.2
Total Offense P	lavs		71	62	RECEIVING ST	ZTATS				
Average Gain P			6.5	8.5	KECEI VIII O	REC.	YARDS	YAC	TD	LONG
Fumbles: Numl			0-0	1-1	Ludus Culmans				יוו	
Penalties: Num			5-34	7-83	Luke Grimm	5	63	10		19
unts-Yards			3-154	2-78	Lawrence Arnold	4	84	40		36
Average Yards	Per Punt		51.3	39.0	Trevor Kardell	3	44	20	1	22
Net Yards Per F			44.7	39	Jared Casey	3	24	22	0	23
Inside 20			1	2	Quentin Skinner	3	19	3	0	16
50+ Yards			1	0	Daniel Hishaw Jr.	1	73	72	1	73
Touchbacks			0	0	Tanaka Scott	1	13	0	0	13
Fair catch			0	1	Devin Neal	1	4	4	0	4
ickoff-Yards			5-325	6-383	Torry Locklin	1	0	0	0	0
Average Yards	Per Kickoff		65.0	63.8	TOTAL	19	324	171	4	73
Net Yards Per k	Kickoff		40	38.7						
Touchbacks			5	3	DEFENCIVE C	TATC				
Fair Catch Yard	S		0	0	DEFENSIVE S	IAIS				
Punt Returns: N	Number-Yards	-TD	0-0-0	2-20-0		TACKLES	SACKS-YDS	TFL-YDS	FF/FR	INT
Average Per Re	eturn		0.0	10.0	Mello Dotson	9	1.0-2	1.0-2	0-0	0
Kickoff Returns	: Number-Yds	-TD	3-76-0	0-0-0	Lonnie Phelps	6	1.0-6	1.0-6	0-0	0
Average Per Re	eturn		25.3	0.0	OJ Burroughs	5	0-0	0-0	0-0	0
nterceptions: Numbe			0-0-0	0-0-0	Craig Young	5	0-0	0-0	0-0	0
umble Returns: Num	nber-Yds-TD		0-0-0	0-0-0	Rich Miller	4	0-0	0-0	0-0	0
liscellaneous Yards			0	0	Cobee Bryant	<u>`</u>	0-0	0-0	0-0	0
ossession Time			30:28	29:32	Marvin Grant	л	0-0	0-0	0-0	0
st Quarter			4:13	10:47			0-0	0-0	0-0	
nd Quarter			8:44	6:16	Kenny Logan Jr.					0
rd Quarter			9:48	5:12	Caleb Sampson	5	0-0	0-0	0-0	0
th Quarter			7:43	7:17	Kalon Gervin	<u>5</u>	0-0	0-0	0-0	0
hird-Down Conversi			5-15	6-10	Gavin Potter	3	0.5-3	0.5-3	0-0	0
ourth-Down Convers			2-4	1-2	Jereme Robinson	2	0-0	0-0	0-0	0
ed-Zone Scores-Cha	inces		4-4	3-4						
ouchdowns			2-4	3-4	GAME INFOR	MATION				
ield goals			2-4	0-4	Stadium			David Booth	Kansas Memor	ial Stadiur
acks Dy. Number Va	rds		1-4	1-6	Date				1 a.m., Septemb	
			3-3	5-5	TV					FS
acks By: Number-Ya PAT Kicks Pts Conversions			0-0	0-0						
AT Kicks			0-0 2-2 0		Attendance Time of Game					47,23 3:1



SCOR	ING SUM	IMARY					
TEAM	TD/FG	QTR	TIME		DRIVE	ISU	KU
KU	TD	2nd	11:30	Daniel Hishaw Jr. 4 Yd Run (Jacob Borcila Kick)	7 Plays, 79 Yards, 3:59	0	7
KU	TD	2nd	5:25	Jalon Daniels 2 Yd Run (Jacob Borcila Kick)	4 Plays, 19 Yards, 2:31	0	14
ISU	TD	2nd	2:51	Easton Dean 9 Yd pass from Hunter Dekkers (Blake Clark Run for Two-Point Conversion)	6 Plays, 75 Yards, 2:34	8	14
ISU	FG	3rd	5:27	Jace Gilbert 35 Yd Field Goal	12 Plays. 62 Yards. 5:25	11	14

TEAM STATS		
	ISU	KU
First Downs	20	10
Rushing	6	5
Passing	12	4
Penalty	2 26	1
Net Yards Rushing		112
Rushing Attempts	30	31
Average Per Rush	0.9	3.6 2
Rushing Touchdowns	0	
Yards Gained Rushing	84 58	136 24
Yards Lost Rushing		
Net Yards Passing	287 30-48-1	101 8-15-0
Completions-Attempts-Int Average Per Attempt	6	6.7
Average Per Completion	9.6	12.6
Passing Touchdowns	1	0
Total Offense Yards	313	213
Total Offense Plays	78	46
Average Gain Per Play	4	4.6
Fumbles: Number-Lost	2-1	1-1
Penalties: Number-Yards	4-40	7-56
Punts-Yards	3-126	6-239
Average Yards Per Punt	42	39.8
Net Yards Per Punt	35.3	35.2
Inside 20	0	3
50+ Yards	0	0
Touchbacks	1	<u>ў</u>
Fair catch	1	i
Kickoff-Yards	3-187	3-195
Average Yards Per Kickoff	62.3	65
Net Yards Per Kickoff	34.7	40
Touchbacks	1	3
Fair Catch Yards	0	0
Punt Returns: Number-Yards-TD	2-8-0	0-0-0
Average Per Return	4	0
Kickoff Returns: Number-Yds-TD	0-0-0	2-58-0
Average Per Return	0	29
Interceptions: Number-Yds-TD	0-0-0	1-0-0
Fumble Returns: Number-Yds-TD	0-0-0	0-0-0
Miscellaneous Yards	0	0
Possession Time	35:02	24:58
1st Quarter	10:56	4:04
2nd Quarter	6:04	8:56
3rd Quarter	8:09	6:51
4th Quarter	9:53	5:07
Third-Down Conversions	5-18	3-10
Fourth-Down Conversions	4-5	0-0
Red-Zone Scores-Chances	2-4	2-2
Touchdowns	1-4	2-2
Field goals	1-4	0-2
Sacks By: Number-Yards	1-6	5-38 2-2
PAT Kicks	0-0	
2Pts Conversions	1-1	0-0
Field Goals	1-4	0-1
Points off Turnover	0	7

DACCING CT	ITC.				
PASSING STA	COMP./ATT./INT.	YARDS	TD	LONG	SACK
Jalon Daniels	7-14-0	93	0	30	1
Jason Bean	1-1-0	8	0	8	0
TOTAL	8-15-0	101	0	30	1
RUSHING ST	ATS				
	ATT.	YARDS	TD	LONG	AVG.
Devin Neal	12	75	0	30	6.2
Daniel Hishaw	8	28	1	14	3.5
Jalon Daniels	8	9	1	6	1.1
Jason Bean	2	2	0	2	1.0
TOTAL	31	112	2	30	3.6
RECEIVING S	STATS				
	REC.	YARDS	YAC	TD	LONG
Luke Grimm	4	46	11	0	25
Jared Casey	1	30	16	0	30
Douglas Emilien	1	11	15	0	11
Quentin Skinner	1	10	13	0	10
Tanaka Scott	1	4	6	0	4
TOTAL	8	101	61	0	30
DEFENSIVE		CACKC ADC	TEL VDC	FF/FD	INT
	TACKLES	SACKS-YDS	TFL-YDS	FF/FR	INT

DELEUSIAE 21	AIS				
	TACKLES	SACKS-YDS	TFL-YDS	FF/FR	INT
Ra'Mello Dotson	7	0.0-0	0.0-0	0/0	0
Rich Miller	7	0.0-0	0.5-1	0/0	0
Cobee Bryant	6	0.0-0	0.0-0	0/0	1
Craig Young	5	1.0-8	1.0-8	0/0	0
Kenny Logan Jr.	4	0.0-0	0.0-0	0/0	0
Malcolm Lee	4	0.0-0	1.0-5	0/0	0
Marvin Grant	4	0.0-	0.0-0	0/0	0
Lonnie Phelps	3	1.0-3	1.0-3	0/0	0
OJ Burroughs	3	0.0-0	0.0-0	0/0	0
Kalon Gervin	3	0.0-0	0.0-0	0/0	0
Taiwan Berryhill	3	1.0-10	1.0-10	0/0	0
Jereme Robinson	3	0.5-5	1.0-5	0/0	0
Eddie Wilson	3	0.0-0	0.0-0	0/0	0
Sam Burt	2	1.5-12	1.5-12	0/0	0
Eriq Gilyard	2	0.0-0	0.0-0	0/0	0
Caleb Taylor	2	0.0-0	0.0-0	0/0	0
Zion Debose	1	0.0-0	1.0-4	0/0	0
Torry Locklin	0	0.0-0	0.0-0	0/1	0

GAME INFORMATION Stadium David Booth Kansas Memorial Stadium Date 2:40 p.m., October 1, 2022 TV ESPN2 Attendance 47,233 Time of Game 3:17



SCORI	ING SUM	MARY					
TEAM	TD/FG	QTR	TIME		DRIVE	TCU	KU
TCU	FG	1st	10:46	Griffin Kell 39 Yd Field Goal	10 Plays, 57 Yards, 4:10	3	0
TCU	TD	2nd	3:26	Kendre Miller 1 Yd Run (Griffin Kell Kick)	6 Plays, 99 Yards, 2:36	10	0
KU	FG	2nd	0:36	Jacob Borcila 40 Yd Field Goal	8 Plays, 53 Yards, 2:50	10	3
KU	TD	3rd	12:59	Mason Fairchild 12 Yd pass from Jason Bean (Jacob Borcila Kick)	4 Plays, 75 Yards, 2:01	10	10
KU	TD	3rd	7:36	Luke Grimm 8 Yd pass from Jason Bean (Jacob Borcila Kick)	5 Plays, 40 Yards, 2:06	10	17
TCU	TD	3rd	6:29	Derius Davis 51 Yd pass from Max Duggan (Griffin Kell Kick)	4 Plays, 61 Yards, 1:03	17	17
TCU	TD	3rd	3:59	Max Duggan 3 Yd Run (Griffin Kell Kick)	5 Plays, 26 Yards, 1:00	24	17
KU	TD	3rd	1:50	Quentin Skinner 38 Yd pass from Jason Bean (Jacob Borcila Kick)	4 Plays, 72 Yards, 2:05	24	24
TCU	TD	3rd	0:23	Taye Barber 25 Yd pass from Max Duggan (Griffin Kell Kick)	5 Plays, 50 Yards, 1:27	31	24
KU	TD	4th	4:21	Quentin Skinner 29 Yd pass from Jason Bean (Jacob Borcila Kick)	4 Plays, 61 Yards, 2:19	31	31
TCU	TD	4th	1:36	Quentin Johnson 24 Yd pass from Max Duggan (Griffin Kell Kick)	6 Plays, 68 Yards, 2:36	38	31

TEAM STATS		
	TCU	KU
First Downs	21	22
Rushing	8	10
Passing	13	12
Penalty	0	0
Net Yards Rushing	144	189
Rushing Attempts	31	38
Average Per Rush	4.6	5.0
Rushing Touchdowns	2	0
Yards Gained Rushing	156	215
Yards Lost Rushing	12	26
Net Yards Passing	308	351
Completions-Attempts-Int	23-33-1	21-34-1
Average Per Attempt	9.3	10.3
Average Per Completion	13.4	16.7
Passing Touchdowns	3	4
Total Offense Yards	452	540
Total Offense Plays	64	72
Average Gain Per Play	7.1	7.5
Fumbles: Number-Lost	1-1	4-1
Penalties: Number-Yards	1-5	5-45
Punts-Yards	4-181	3-125
Average Yards Per Punt	45.2	41.7
Net Yards Per Punt	40.2	40.3
Inside 20	1	1
50+ Yards	1	0
Touchbacks	1	0
Fair catch	3	0
Kickoff-Yards	7-405	6-331
Average Yards Per Kickoff	57.9	55.2
Net Yards Per Kickoff	35.7	32.5
Touchbacks	4	0
Fair Catch Yards	0	0
Punt Returns: Number-Yards-TD	2-4-0	0-0-0
Average Per Return	2.0	0.0
Kickoff Returns: Number-Yds-TD	4-88-0	3-55-0
Average Per Return	22.0	18.3
Interceptions: Number-Yds-TD	1-0-0	1-0-0
Fumble Returns: Number-Yds-TD	0-0-0	0-0-0
Miscellaneous Yards	0	0
Possession Time	26:01	33:59
1st Quarter	11:01	03:59
2nd Quarter	05:33	09:27
3rd Quarter	04:42	10:18
4th Quarter	04:45	10:15
Third-Down Conversions	5-11	5-14
Fourth-Down Conversions	0-1	1-3
Red-Zone Scores-Chances	2-2	3-5
Touchdowns	2-2	2-5
Field goals	0-2	1-5
Sacks By: Number-Yards	1-5	1-9
PAT Kicks	5-5	4-4
2Pts Conversions	0-0	0-0
Field Goals	1-1	1-2
Points off Turnover	14	7

PASSING ST	ATS				
	COMP./ATT./INT.	YARDS	TD	LONG	SACK
Jason Bean	16-24-1	262	4	52	0
Jalon Daniels	5-10-0	89	0	48	1
TOTAL	21-34-1	351	4	52	1
RUSHING S	TATS				

	ATT.	YARDS	TD	LONG	AVG.
Devin Neal	15	88	0	21	5.9
Sevion Morrison	1	40	0	40	40.0
Jason Bean	7	34	0	11	4.9
Ky Thomas	6	19	0	16	3.2
Jalon Daniels	7	6	0	5	0.9
Quentin Skinner	1	3	0	3	3.0
TOTAL	38	189	0	40	5.0

RECEIVING STATS						
	REC.	YARDS	YAC	TD	LONG	
Luke Grimm	6	73	31	1	31	
Quentin Skinner	4	98	6	2	38	
Mason Fairchild	3	80	39	1	48	
Lawrence Arnold	3	41	24	0	26	
Tanaka Scott	1	52	46	0	52	
Sevion Morrison	1	1	7	0	1	
Ky Thomas	1	1	3	0	1	
Devin Neal	1	1	2	0	1	
TOTAL	21	751	160	A	ED	

DEFENSIVE ST	ATS				
	TACKLES	SACKS-YDS	TFL-YDS	FF/FR	INT
Kenny Logan Jr.	12	0.0-0	0.0-0	1/1	0
Rich Miller	9	0.0-0	0.5-1	0/0	0
Craig Young	5	0.0-0	1.0-3	0/0	0
OJ Burroughs	5	0.0-0	0.5-1	0/0	1
Lonnie Phelps	5	1.0-9	1.5-10	0/0	0
Sam Burt	3	0.0-0	0.0-0	0/0	0
Eddie Wilson	3	0.0-0	0.5-1	0/0	0
Ra'Mello Dotson	3	0.0-0	0.0-0	0/0	0
Taiwan Berryhill	3	0.0-0	0.0-0	0/0	0
Kelan Robinson	2	0.0-0	0.0-0	0/0	0
Malcolm Lee	2	0.0-0	0.0-0	0/0	0
Eriq Gilyard	2	0.0-0	0.0-0	0/0	0
Marvin Grant	2	0.0-0	0.0-0	0/0	0
Jereme Robinson	2	0.0-0	0.0-0	0/0	0

GAME INFORMATION	
Stadium	David Booth Kansas Memorial Stadium
Date	11:06 a.m., October 8, 2022
TV	FS1
Attendance	47,233
Time of Game	3:23



SCOR	ING SUM	IMARY					
TEAM	TD/FG	QTR	TIME		DRIVE	KU	OU
OU	TD	1st	12:14	Jovantae Barnes 1 Yd Run (Zach Schmit Kick)	10 Plays, 79 Yards, 2:46	0	7
KU	TD	1st	9:35	Lawrence Arnold 39 Yd pass from Jason Bean (Jacob Borcila)	6 Plays, 75 Yards, 2:29	7	7
OU	TD	1st	7:13	Eric Gray 2 Yd Run (Zach Schmit Kick)	9 Plays, 75 Yards, 2:22	7	14
KU	TD	1st	2:39	Devin Neal 11 Yd Run (Jacob Borcila Kick)	9 Plays, 65 Yards, 4:34	14	14
OU	TD	2nd	14:26	Jovantae Barnes 6 Yd Run (Zach Schmit Kick)	5 Plays, 80 Yards, 0:57	14	21
OU	TD	2nd	5:42	Theo Wease 24 Yd pass from Dillon Gabriel (Zach Schmit Kick)	7 Plays, 65 Yards, 2:12	14	28
OU	TD	2nd	2:40	Eric Gray 28 Yd Run (Zach Schmit Kick)	3 Plays, 54 Yards, 0:49	14	35
KU	TD	2nd	1:36	Mason Fairchild 18 Yd pass from Jason Bean (Jacob Borcila Kick)	4 Plays, 75 Yards, 1:04	21	35
OU	TD	3rd	10:16	Dillon Gabriel 1 Yd Run (Zach Schmit Kick)	9 Plays, 47 Yards, 2:33	21	42
KU	TD	3rd	5:56	Lawrence Arnold 28 Yd pass from Jason Bean (Jacob Borcila Kick)	3 Plays, 47 Yards, 0:53	28	42
OU	TD	3rd	2:36	Brayden Willis 26 Yd pass from Dillon Gabriel (Zach Schmit Kick)	10 Plays, 75 Yards, 3:20	28	49
KU	TD	4th	10:33	Ky Thomas 1 Yd Run (Jacob Borcila Kick)	7 Plays, 28 Yards, 3:36	35	49
OU	FG	4th	5:18	Zach Schmit 37 Yd Field Goal	16 Plays, 55 Yards, 5:15	35	52
KU	TD	4th	3:31	Mason Fairchild 9 Yd pass from Jason Bean (Jacob Borcila Kick)	7 Plays, 75 Yards, 1:47	42	52

TEAM STATS	KU	OU
First Downs	22	36
Rushing	8	14
Passing	12	21
Penalty	2	1
Net Yards Rushing	165	298
	35	57
Rushing Attempts	4.7	5.2
Average Per Rush	2	5.2
Rushing Touchdowns	181	
Yards Gained Rushing		316
Yards Lost Rushing	16	18
Net Yards Passing	265	403
Completions-Attempts-Int	16-27-2	29-43-1
Average Per Attempt	9.8	9.4
Average Per Completion	16.6	13.9
Passing Touchdowns	4	2
Total Offense Yards	430	701
Total Offense Plays	62	100
Average Gain Per Play	6.9	7 2-2
Fumbles: Number-Lost	0-0	2-2
Penalties: Number-Yards	5-45	4-45
Punts-Yards	5-212	1-55
Average Yards Per Punt	42.4	55
Net Yards Per Punt	38.4	35
Inside 20	1	0
50+ Yards	1	1
Touchbacks	1	1
Fair catch	3	0
Kickoff-Yards	6-390	9-566
Average Yards Per Kickoff	65	62.9
Net Yards Per Kickoff	40.7	37.2
Touchbacks	5	8
Fair Catch Yards	0	0
Punt Returns: Number-Yards-TD	0-0-0	0-0-0
Average Per Return	0	0
Kickoff Returns: Number-Yds-TD	1-31-0	1-21-0
Average Per Return	31	21
Interceptions: Number-Yds-TD	1-17-0	2-0-0
Fumble Returns: Number-Yds-TD	0-0-0	0-0-0
Miscellaneous Yards	0	0-0-0
Possession Time	29:41	30:19
1st Quarter	8:17	6:43
	8:37	6:23
2nd Quarter	7:24	7:36
3rd Quarter		
4th Quarter	5:23	9:37
Third-Down Conversions	5-11	16-21
Fourth-Down Conversions	0-0	1-1
Red-Zone Scores-Chances	4-4	5-6
Touchdowns	4-4	4-6
Field goals	0-4	1-6
Sacks By: Number-Yards	1-6	1-9
PAT Kicks	6-6	7-7
2Pts Conversions	0-0	0-0
Field Goals	0-0	1-1
Points off Turnover	14	14

PASSING S	TATS				
	COMP./ATT./INT.	YARDS	TD	LONG	SACK
Jason Bean	16-27-2	265	4	39	1
TOTAL	16-27-2	265	4	39	1
RUSHING S	TATS				
	ATT.	YARDS	TD	LONG	AVG.
Devin Neal	12	84	1	46	7.0

	ATT.	YARDS	TD	LONG	AVG.
Devin Neal	12	84	1	46	7.0
Jason Bean	10	41	0	14	4.1
Quentin Skinner	0	20	0	20	0.0
Ky Thomas	9	18	1	6	2.0
Sevion Morrison	3	1	0	1	0.3
Tanaka Scott	1	1	0	1	1.0
TOTAL	35	165	2	46	4.7

KECEIVING SIA	112				
	REC.	YARDS	YAC	TD	LONG
Mason Fairchild	6	106	14	2	27
Lawrence Arnold	5	113	17	2	39
Luke Grimm	1	19	18	0	19
Jared Casey	1	9	2	0	9
Torry Locklin	1	8	12	0	8
Quentin Skinner	1	7	4	0	7
Devin Neal	1	3	0	0	3
TOTAL	16	265	67	4	39

DEFENSIVE STATS							
	TACKLES	SACKS-YDS	TFL-YDS	FF/FR	INT		
Kenny Logan Jr.	14	0.0-0	1.0-2	0/0	1		
Lorenzo McCaskill	12	0.0-0	0.5-1	0/0	0		
Rich Miller	9	0.0-0	0.0-0	0/0	0		
Ra'Mello Dotson	7	0.0-0	0.0-0	0/0	0		
OJ Burroughs	7	0.0-0	0.0-0	0/0	0		
Taiwan Berryhill	6	0.0-0	0.0-0	0/0	0		
Marvin Grant	6	0.0-0	0.0-0	0/0	0		
Kalon Gervin	5	0.0-0	0.0-0	0/0	0		
Cobee Bryant	4	0.0-0	0.0-0	0/0	0		
Jereme Robinson	4	0.0-0	0.0-0	0/0	0		
Eddie Wilson	4	0.0-0	0.0-0	0/0	0		
Malcolm Lee	4	0.0-0	0.0-0	0/0	0		
Caleb Taylor	4	0.0-0	0.5-0	0/0	0		
Craig Young	3	1.0-6	1.0-6	0/0	0		

GAME INFORMATION	
Stadium	Gaylord Family - Oklahoma Memorial Stadium
Date	11:01 a.m., October 15, 2022
TV	ESPN2
Attendance	83,874
Time of Game	3:49



SCOR	ING SUM	IMARY									
TEAM	TD/FG	QTR	TIME					DRIVE		KU	J BU
BU	TD	1	11:05	Monaray Baldy	win 17 Yd pass fro	m Blake Shapen (John Ma	ayers Kick)	7 Plays, 41 Yards, 2	2:52	0	
BU	TD	1	10:15		14 Yd Run (John		: X.:	2 Plays, 25 Yards, (0) 14
KU	FG	1	3:13		30 Yd Field Goal			12 Plays, 62 Yards,			3 14
BU	TD	2	11:18		4 Yd Run (John M	avers Kick)		16 Plays, 73 Yards,		7	3 21
BU	TD	2	0:42		10 Yd Run (John			15 Plays, 99 Yards,		3 3	
KU	TD	3	7:35		d Run (Jacob Bor			3 Plays, 9 Yards, 1:		10	
KU	TD	3 4	14:33			n Jason Bean (Two-Point	Failed)			16	
							rdileu)	11 Plays, 95 Yards,			
KU	TD	4	6:29		Yd Run (Jacob Bo			8 Plays, 93 Yards,		23	
BU	TD	4	2:37	Richard Reese	2 Yd Run (John M	layers Kick)		7 Plays, 69 Yards,	5:52	23	35
TEAM	STATS					PASSING STAT					
First Day				KU	BU		COMP./ATT./INT.	YARDS	TD	LONG	SACK
First Dov				11	28	Jason Bean	16-27-0	232	1	47	1
	ushing			2 8	17	TOTAL	16-27-0	232	1	47	1
	nssing enalty			0 1	11 0	RUSHING STA	TC				
	ds Rushing			56	273	KOSIIII OSIA	ATT.	VADDC	TD	LONG	AVG.
	ushing Attem	ints		22	57	Davin Maal		YARDS			
	erage Per Ru			2.5	4.8	Devin Neal	10	32	1	7	3.2
	ushing Touch			<u>2.3</u> 2	4	Jason Bean	8	28	25	10	3.1
	rds Gained R			2 63	302	Sevion Morrison	2	3	3	2	1.5
	rds Lost Rusl			7	29	Team	2	0	-4	0	-2.0
	ds Passing			232	164	TOTAL	22	63	56	10	2.5
	mpletions-A	ttempts-Int		16-27-0	17-26-2	RECEIVING ST	TATS				
	erage Per At			8.6	6.3	KII OI I	REC.	YARDS	YAC	TD	LONG
	erage Per Co			14.5	9.6	Quentin Skinner	4	66	9	1	24
	ssing Toucho	downs		1	1	Lawrence Arnold	3	53	8		29
Total Off	ense Yards			288	437	Trevor Wilson				0 0 0	
	tal Offense P			49	83		2 2	52 19	4	0	47 15
	erage Gain P			5.9	5.3	Mason Fairchild	<u>Z</u>		I	0	
	ımbles: Numl			3-2	1-1	Jared Casey		20	9	0	20
	enalties: Num	ber-Yards		5-31	3-30	Sevion Morrison		12	9	0	12
Punts-Ya				3-104	1-46	Kevin Terry	1	9	3	0	9
	erage Yards			34.7	46.0	Tanaka Scott]	3	7	0	3
	et Yards Per F	ont		27.3	46	Devin Neal	1	-2	0	0	0
	side 20			0	0	Douglas Emilien	0	0	0	0	0
)+ Yards	,		0	0	TOTAL	16	232	50	1	47
	uchbacks iir catch			0	0	DEFENSIVE S	ΓATS				
KICKOFF				5-247	6-344	DEI ERONTE O	TACKLES	SACKS-YDS	TFL-YDS	FF/FR	INT
	erage Yards	Dar Kickoff		49.4	57.3	Marvin Grant	11	0.0-0	0.0-0	0/0	0-0
	et Yards Per k			38.4	40.3	Lonnie Phelps	8				
	uchbacks			2	4		. .	0.0-0	0.0-0	0/0	0-0
	ir Catch Yard	s		······5	0	Kenny Logan Jr.	8	0.0-0	0.0-0	0/0	0-0
		Number-Yard	s-TD	0-0-0	1-22-0	Rich Miller	/	0.0-0	0.0-0	0/0	0-0
	erage Per Re			0.0	22.0	Lorenzo McCaskill	5	0.0-0	0.0-0	0/0	0-0
		s: Number-Yd	s-TD	1-2-0	0-0-0	Eriq Gilyard	<u>4</u>	0.0-0	0.0-0	0/0	0-0
	erage Per Re			2.0	0.0	Ra'Mello Dotson	4	0.0-0	0.0-0	0/0	1-5
	tions: Numbe			2-18-0	0-0-0	Craig Young	4	0.0-0	0.0-0	0/0	1-13
Fumble F	Returns: Num	nber-Yds-TD		1-49-0	1-18-0	Taiwan Berryhill	4	0.0-0	1.0-3	0/0	0-0
Miscellar	neous Yards			0	0	O.J. Burroughs	3	0.0-0	0.0-0	0/0	0-0
Possessi	on Time			19:50	40:10	Sam Burt	3	0.0-0	0.0-0	0/0	0-0
1st Quart				08:15	06:45	Jereme Robinson	2	1.0-15	1.0-15	1/1-49	0-0
2nd Qua				02:50	12:10	Caleb Sampson	2	1.0-7	1.0-7	0/0	0-0
3rd Quar				04:47	10:13	Malcolm Lee	2	0.0-0	0.0-0	0/0	0-0
4th Quar				03:58	11:02	Hayden Hatcher	2	0.0-0	0.0-0	0/0	0-0
	wn Conversi			6-11	9-16						-
	own Convers			0-1 3-3	3-4	GAME INFORM	MOITAN				
	e Scores-Cha	ances		3-3	5-7	Stadium				McLa	ne Stadium
Touchdo				2-3	5-7	Date				11:01 a.m., Octob	
Field goa				1-3	0-7	TV					ESPN2
	r: Number-Ya	rds		2-22	1-3	Attendance					45,882
PAT Kick				2-2	5-5	Time of Game					3:12
2Pts Con				0-1	0-0	Time of duffe					J.14
Field Goo				1-1	0-0 7						
PUITIES OF	ff Turnover			0	1						



SCOR	ING SUM	IMARY					
TEAM	TD/FG	QTR	TIME		DRIVE	OSU	KU
KU	TD	1	11:21	Devin Neal 31 Yd Run (Jacob Borcila Kick)	4 Plays, 73 Yards, 1:32	0	7
KU	FG	1	0:09	Jacob Borcila 21 Yd Field Goal	16 Plays, 76 Yards, 6:09	0	10
OSU	TD	2	9:59	Stephon Johnson Jr. 8 Yd pass from Garret Rangel (T. Brown Kick)	15 Plays, 75 Yards, 5:10	7	10
KU	TD	2	9:10	Jason Bean 73 Yd Run (Jacob Borcila Kick)	2 Plays, 75 Yards, 0:49	7	17
KU	TD	2	0:22	Lawrence Arnold 8 Yd pass from Jason Bean (Jacob Borcila Kick)	7 Plays, 87 Yards, 3:04	7	24
KU	TD	3	7:08	Jared Casey 2 Yd pass from Jason Bean (Jacob Borcila Kick)	15 Plays, 75 Yards, 7:52	7	31
OSU	FG	3	3:27	Tanner Brown 35 Yd Field Goal	11 Plays, 54 Yards, 3:41	10	31
KU	FG	4	12:52	Jacob Borcila 20 Yd Field Goal	10 Plays, 72 Yards, 5:35	10	34
OSU	TD	4	9:21	Jaden Nixon 35 Yd pass from Garret Rangel (Conversion Failed)	10 Plays, 75 Yards, 3:31	16	34
KU	FG	4	5:00	Jacob Borcila 31 Yd Field Goal	7 Plays, 64 Yards, 4:16	16	37

Net Passing 16	TEAM STATS		
Rushing 7 12 Passing 16 10 Penalty 2 1 NET Yards Rushing 111 351 Rushing Attempts 35 46 Average Per Rush 3.2 7.6 Rushing Touchdowns 0 2 Yards Gained Rushing 125 364 Yards Lost Rushing 14 13 NET Yards Passing 304 203 Completions-Attempts-Int 27-40-3 18-23-0 Average Per Attempt 7.6 8.8 Average Per Completion 11.3 11.3 Average Per Completion 11.3 11.3 Passing Touchdowns 2 2 2 Total Offense Yards 415 554 Total Offense Plays 75 69 Average For Play 5.5 8.0 Fumbles: Number-Lost 1-1 1-0 Fumbles: Number-Yards 1-15 5-40 Punts-Yards 2-87 3-94 <t< th=""><th></th><th></th><th></th></t<>			
Passing 16 10 Penalty 2 1 NET Yards Rushing 111 351 Rushing Attempts 35 46 Average Per Rush 3.2 7.6 Rushing Touchdowns 0 2 Yards Gained Rushing 125 364 Yards Lost Rushing 14 13 NET Yards Passing 304 203 Completions-Attempts-Int 27-40-3 18-23-0 Average Per Attempt 7.6 8.8 Average Per Completion 11.3 11.3 Average Per Completion 11.3 11.3 Passing Touchdowns 2 2 2 2 2 Total Offense Pards 415 554 Total Offense Plays 7.5 69 Average Gain Per Play 5.5 8.0 Fumbles: Number-Lost 1-1 1-0 Punts-Yards 1-15 5-40 Punts-Yards Per Punt 43.5 31.3 Average Yards Per P			
Penalty 2 1 NET Yards Rushing 111 351 Rushing Attempts 35 46 Average Per Rush 3.2 7.6 Rushing Touchdowns 0 2 Yards Gained Rushing 125 364 Yards Lost Rushing 14 13 NET Yards Passing 304 203 Completions-Attempts-Int 27-40-3 18-23-0 Average Per Attempt 7.6 8.8 Average Per Completion 11.3 11.3 Passing Touchdowns 2 2 2 2 2 Total Offense Yards 415 554 Total Offense Plays 75 69 Average Gain Per Play 5.5 8.0 Fumbles: Number-Lost 1-1 1-0 Penaltites: Number-Lost 1-1 1-0 Penaltites: Number-Yards 1-15 5-40 Punts-Yards 2-87 3-94 Average Yards Per Punt 43.5 31.3 <t< td=""><td></td><td></td><td></td></t<>			
NET Yards Rushing 111 351 Rushing Attempts 35 46 Average Per Rush 3.2 7.6 Rushing Touchdowns 0 2 Yards Gained Rushing 125 364 Yards Lost Rushing 14 13 NET Yards Passing 304 203 Completions-Attempts-Int 27-40-3 18-23-0 Average Per Attempt 7.6 8.8 Average Per Completion 11.3 11.3 Passing Touchdowns 2 2 2 2 2 Total Offense Part 415 554 Total Offense Plays 75 69 Average Gain Per Play 5.5 8.0 Fumbles: Number-Lost 1-1 1-0 Punts-Yards 1-15 5-40 Punts-Yards 2-87 3-94 Average Pards Per Punt 43.5 31.3 Net Yards Per Punt 43.5 31.3 Net Yards Per Punt 43.5 24.7 <t< td=""><td></td><td>16</td><td></td></t<>		16	
Rushing Attempts 35 46 Average Per Rush 3.2 7.6 Rushing Touchdowns 0 2 Yards Gained Rushing 125 364 Yards Lost Rushing 14 13 NET Yards Passing 304 203 Completions-Attempts-Int 27-40-5 18-23-0 Average Per Attempt 7.6 8.8 Average Per Completion 11.3 11.3 Passing Touchdowns 2 2 Total Offense Palys 75 69 Average Per Completion 11.3 11.3 Passing Touchdowns 2 2 Total Offense Plays 75 69 Average Per Completion 11.3 11.3 Passing Touchdowns 2 2 Total Offense Palys 75 69 Average Pards 415 554 Total Offense Plays 75 69 Average Samburber-Vards 1-15 5-40 Punts-Yards 1-15 5-40			
Average Per Rush Rushing Touchdowns O 2 Yards Gained Rushing 125 364 Yards Lost Rushing 14 13 NET Yards Passing 304 203 Completions-Attempts-Int Average Per Attempt 7.6 8.8 Average Per Completion 11.3 Passing Touchdowns 2 2 2 Total Offense Plays 75 69 Average Gain Per Play 5.5 8.0 Fumbles: Number-Lost 1-1 Penalties: Number-Lost 1-1 Penalties: Number-Yards 1-15 S-40 Punts-Yards Average Yards Per Punt 133.5 Net Yards Per Punt 133.5 Sut-Yards 0 0 0 1 SUKKOFF-Yards 4-253 Average Frickoff 63.2 56.5 Net Yards Per Kickoff 40.8 33.6 Net Yards Per Rickoff 40.8 4-253 4-253 4-253 4-255 4-250 4-253 4-250 4-253 4-250 4-253 4-250 4-250 4-250 4-250 4-250 4-250 4-250 4-250 4-250 4-250 4-250 4-250 4-250 4-250			
Rushing Touchdowns 0 2 Yards Gained Rushing 125 364 Yards Lost Rushing 14 13 NET Yards Passing 304 203 Completions-Attempts-Int 27-40-3 18-23-0 Average Per Attempt 7.6 8.8 Average Per Completion 11.3 11.3 Passing Touchdowns 2 2 Total Offense Yards 415 554 Total Offense Plays 75 69 Average Gain Per Play 5.5 8.0 Fumbles: Number-Lost 1-1 1-0 Fumbles: Number-Yards 1-15 5-40 Punts-Yards 2-87 3-94 Average Yards Per Punt 33.5 24.7 Inside 20 0 1 Net Yards Per Punt 33.5 24.7 Inside 20 0 1 Touchbacks 1 1 Fair catch 1 0 VICKOFF-Yards 4-253 8-452 Average Yard			
Yards Gained Rushing 125 364 Yards Lost Rushing 14 13 NET Yards Passing 304 203 Completions-Attempts-Int 27-40-3 18-23-0 Average Per Attempt 7.6 8.8 Average Per Completion 11.3 11.3 Passing Touchdowns 2 2 Total Offense Yards 415 554 Total Offense Plays 75 69 Average Gain Per Play 5.5 8.0 Fumbles: Number-Lost 1-1 1-0 Penalties: Number-Yards 1-15 5-40 Punts-Yards 2-87 3-94 Average Yards Per Punt 43.5 31.3 Net Yards Per Punt 43.5 31.3 Net Yards Per Punt 33.5 24.7 Inside 20 0 1 Touchbacks 1 1 Tair catch 1 0 KICKOFF-Yards 4-253 8-452 Average Per Kickoff 63.2 56.5			
Yards Lost Rushing 14 13 NET Yards Passing 304 203 Completions-Attempts-Int 27-40-3 18-23-0 Average Per Attempt 7.6 8.8 Average Per Completion 11.3 11.3 Passing Touchdowns 2 2 Total Offense Yards 415 554 Total Offense Plays 75 69 Average Gain Per Play 5.5 8.0 Fumbles: Number-Lost 1-1 1-0 Penalties: Number-Yards 1-15 5-40 Punts-Yards 2-87 3-94 Average Yards Per Punt 43.5 31.3 Net Yards Per Punt 33.5 24.7 Inside 20 0 1 Touchbacks 1 1 Tair catch 1 0 KICKOFF-Yards 4-253 8-452 Average Yards Per Kickoff 63.2 56.5 Net Yards Per Kickoff 63.2 56.5 Net Yards Per Kickoff 40.8 39.6 <td></td> <td></td> <td><u>2</u> 761</td>			<u>2</u> 761
NET Yards Passing 304 203 Completions-Attempts-Int 27-40-3 18-23-0 Average Per Attempt 7.6 8.8 Average Per Completion 11.3 11.3 Passing Touchdowns 2 2 Total Offense Yards 415 554 Total Offense Plays 75 69 Average Gain Per Play 5.5 8.0 Fumbles: Number-Lost 1-1 1-0 Penalties: Number-Yards 1-15 5-40 Punts-Yards 2-87 3-94 Average Yards Per Punt 43.5 31.3 Net Yards Per Punt 33.5 24.7 Inside 20 0 1 50+ Yards 0 0 Touchbacks 1 1 Fair catch 1 0 KICKOFF-Yards 4-253 8-452 Average Yards Per Kickoff 63.2 56.5 Net Yards Per Kickoff 63.2 56.5 Net Yards Per Kickoff 40.8 39.6			
Completions-Attempts-Int 27-40-3 18-23-0 Average Per Attempt 7.6 8.8 Average Per Completion 11.3 11.3 Passing Touchdowns 2 2 Total Offense Vards 415 554 Total Offense Plays 75 69 Average Gain Per Play 5.5 8.0 Fumbles: Number-Lost 1-1 1-0 Penalties: Number-Yards 1-15 5-40 Punts-Yards 2-87 3-94 Average Yards Per Punt 43.5 31.3 Net Yards Per Punt 33.5 24.7 Inside 20 0 1 50+ Yards 0 0 Touchbacks 1 1 Tair catch 1 0 KICKOFF-Yards 4-253 8-452 Average Yards Per Kickoff 63.2 56.5 Net Yards Per Kickoff 40.8 39.6 Fair Catch Yards 0 10 Punt Returns: Number-Yards-TD 0-0-0 0-0-0			
Average Per Attempt Average Per Completion Average Per Completion Passing Touchdowns 2 2 2 Total Offense Yards Average Gain Per Play Average Gain Per Play Average Gain Per Play Fumbles: Number-Lost Penalties: Number-Yards Average Yards Per Punt Average Yards Per Punt Average Yards Per Punt Average Yards Per Punt Average Yards Average Yards Per Punt Average Yards Average Yards Per Punt Average Yards Average Par Kickoff Average Par Kickoff Average Per Kickoff Average Per Return Average Per Retur			
Average Per Completion 11.3 11.3 11.3 Passing Touchdowns 2 2 2 2 2 Total Offense Yards 415 554 Total Offense Plays 75 69 Average Gain Per Play 5.5 8.0 Fumbles: Number-Lost 1-1 1-0 Penalties: Number-Yards 1-15 5-40 Punts-Yards 2-87 3-94 Average Yards Per Punt 43.5 31.3 Net Yards Per Punt 43.5 31.3 Net Yards Per Punt 33.5 24.7 linside 20 0 1 50+ Yards 0 0 0 1 50+ Yards 0 0 0 1 50+ Yards 4-253 8-452 Average Yards Per Kickoff 1 0 0 KICKOFF-Yards 4-253 8-452 Average Yards Per Kickoff 40.8 39.6 Touchbacks 3 5 5 5 6.5 Net Yards Per Kickoff 40.8 39.6 Touchbacks 3 5 5 Fair Catch Vards 0 10 Punt Returns: Number-Yards-TD 0-0-0 0-0-0 Average Per Return 0.0 0.0 Kickoff Returns: Number-Yards-TD 0-0-0 1-15-0 Average Per Return 0.0 15.0 Interceptions: Number-Yds-TD 0-0-0 3-50-0 Fumble Returns: Number-Yds-TD 0-0-0 0-0-0 Miscellaneous Yards 0 0 0 0 0 0 0 0 0 0 0 0 0 0 0 0 0 0 0			
Passing Touchdowns 2 2 Total Offense Yards 415 554 Total Offense Plays 75 69 Average Gain Per Play 5.5 8.0 Fumbles: Number-Lost 1-1 1-0 Penalties: Number-Yards 1-15 5-40 Punts-Yards 2-87 3-94 Average Yards Per Punt 43.5 31.3 Net Yards Per Punt 33.5 24.7 Inside 20 0 1 50+ Yards 0 0 Touchbacks 1 1 1 0 0 KICKOFF-Yards 4-253 8-452 Average Yards Per Kickoff 63.2 56.5 Net Yards Per Kickoff 40.8 39.6 Touchbacks 3 5 Fair Catch Yards 0 10 Punt Returns: Number-Yards-TD 0-0-0 0-0-0 Average Per Return 0.0 0.0 Kickoff Returns: Number-Yds-TD 0-0-0 3-50-0 Fumble		11.3	
Total Offense Yards 415 554 Total Offense Plays 75 69 Average Gain Per Play 5.5 8.0 Fumbles: Number-Lost 1-1 1-0 Penalties: Number-Yards 1-15 5-40 Punts-Yards 2-87 3-94 Average Yards Per Punt 43.5 31.3 Net Yards Per Punt 33.5 24.7 Inside 20 0 1 50+ Yards 0 0 Touchbacks 1 1 Tair catch 1 0 KICKOFF-Yards 4-253 8-452 Average Yards Per Kickoff 63.2 56.5 Net Yards Per Kickoff 40.8 39.6 Touchbacks 3 5 Fair Catch Yards 0 10 Punt Returns: Number-Yards-TD 0-0-0 0-0-0 Average Per Return 0.0 0.0 Kickoff Returns: Number-Yds-TD 0-0-0 1-15-0 Average Per Return 0.0 0 0 <td></td> <td>7</td> <td>2</td>		7	2
Total Offense Plays Average Gain Per Play 5.5 8.0 Fumbles: Number-Lost 1-1 1-0 Penalties: Number-Yards 1-15 5-40 Punts-Yards 2-87 3-40 Average Yards Per Punt 43.5 31.3 Net Yards Per Punt 33.5 24.7 Inside 20 0 1 50+ Yards 0 0 Touchbacks 1 1 1 Fair catch 1 0 KICKOFF-Yards 4-253 8-452 Average Yards Per Kickoff 63.2 56.5 Net Yards Per Kickoff 40.8 39.6 Touchbacks 3 5 Fair Catch Yards 0 10 Punt Returns: Number-Yards-TD 0-0-0 0-0-0 Average Per Return 0.0 0.0 Kickoff Returns: Number-Yds-TD 0-0-0 1-15-0 Average Per Return 0.0 0.5 One Average Per Return 0.0 0.0 Kickoff Returns: Number-Yds-TD 0-0-0 3-50-0 Fumble Returns: Number-Yds-TD 0-0-0 0-0-0 Average Per Return 0.0 0.0 One Average Per Return 0.0 0.5 One Average Per Return 0.5 One Average Per Return 0.5 One Average Per Return 0		415	554
Average Gain Per Play 5.5 8.0 Fumbles: Number-Lost 1-1 1-0 Penalties: Number-Yards 1-15 5-40 Punts-Yards 2-87 3-94 Average Yards Per Punt 43.5 31.3 Net Yards Per Punt 33.5 22.7 Inside 20 0 1 50+ Yards 0 0 Touchbacks 1 1 Fair catch 1 0 KICKOFF-Yards 4-253 8-452 Average Yards Per Kickoff 63.2 56.5 Net Yards Per Kickoff 40.8 33.5 Touchbacks 3 5 Fair Catch Yards Per Kickoff 40.8 33.5 Fair Catch Yards 0 10 Punt Returns: Number-Yards-TD 0-0-0 0-0-0 Average Per Return 0.0 0 Average Per Return 0.0 15.0 Interceptions: Number-Yds-TD 0-0-0 3-50-0 Fumble Returns: Number-Yds-TD 0-0-0 0-0-0			
Fumbles: Number-Lost 1-1 1-0 Penalties: Number-Yards 1-15 5-40 Punts-Yards 2-87 3-94 Average Yards Per Punt 33.5 31.3 Net Yards Per Punt 33.5 24.7 Inside 20 0 0 1 50+ Yards 0 0 0 Touchbacks 1 1 1 Fair catch 1 0 0 KICKOFF-Yards 4-253 8-452 Average Yards Per Kickoff 63.2 56.5 Net Yards Per Kickoff 40.8 39.6 Touchbacks 3 5 Fair Catch Yards 0 10 Punt Returns: Number-Yards-TD 0-0-0 0-0-0 Average Per Return 0.0 0.0 Kickoff Returns: Number-Yds-TD 0-0-0 1-15-0 Average Per Return 0.0 15.0 Interceptions: Number-Yds-TD 0-0-0 3-50-0 Fumble Returns: Number-Yds-TD 0-0-0 0-0-0 <tr< td=""><td></td><td>5.5</td><td></td></tr<>		5.5	
Penalties: Number-Yards 1-15 5-40 Punts-Yards 2-87 3-94 Average Yards Per Punt 33.5 24.7 Inside 20 0 1 50+ Yards 0 0 Touchbacks 1 1 Fair catch 1 0 KICKOFF-Yards 4-253 8-452 Average Yards Per Kickoff 63.2 56.5 Net Yards Per Kickoff 40.8 39.6 Touchbacks 3 5 Fair Catch Yards 0 10 Punt Returns: Number-Yards-TD 0-0-0 0-0-0 Average Per Return 0.0 0.0 Kickoff Returns: Number-Yds-TD 0-0-0 1-15-0 Average Per Return 0.0 15.0 Interceptions: Number-Yds-TD 0-0-0 3-50-0 Fumble Returns: Number-Yds-TD 0-0-0 0-0-0 Miscellaneous Yards 0 0 0 Possession Time 24:51 35:09 Ist Quarter 06:00 <		1-1	
Punts-Yards 2-87 3-94 Average Yards Per Punt 43.5 31.3 Net Yards Per Punt 33.5 24.7 Inside 20 0 0 1 50+ Yards 0 0 0 Touchbacks 1 1 0 KICKOFF-Yards 4-253 8-452 Average Yards Per Kickoff 63.2 56.5 Net Yards Per Kickoff 63.2 56.5 Net Yards Per Kickoff 40.8 39.6 Touchbacks 3 5 Fair Catch Yards 0 10 Punt Returns: Number-Yards-TD 0-0-0 0-0-0 Average Per Return 0.0 0.0 Kickoff Returns: Number-Yds-TD 0-0-0 1-15-0 Average Per Return 0.0 15.0 Interceptions: Number-Yds-TD 0-0-0 3-50-0 Fumble Returns: Number-Yds-TD 0-0-0 3-50-0 Fumble Returns: Number-Yds-TD 0-0-0 0-0-0 Miscellaneous Yards 0 0 0 </td <td></td> <td></td> <td></td>			
Average Yards Per Punt 43.5 31.3 Net Yards Per Punt 33.5 24.7 Inside 20 0 1 50+ Yards 0 0 Touchbacks 1 1 Fair catch 1 0 KICKOFF-Yards 4-253 8-452 Average Yards Per Kickoff 63.2 56.5 Net Yards Per Kickoff 40.8 39.6 Touchbacks 3 5 Fair Catch Yards 0 10 Punt Returns: Number-Yards-TD 0-0-0 0-0-0 Average Per Return 0.0 0.0 Kickoff Returns: Number-Yds-TD 0-0-0 15.0 Interceptions: Number-Yds-TD 0-0-0 3-50-0 Fumble Returns: Number-Yds-TD 0-0-0 0-0-0 Miscellaneous Yards 0 0 0 0 0 0 Possession Time 24:51 35:09 Ist Quarter 06:00 09:00 2nd Quarter 09:40 05:20			
Net Yards Per Punt 33.5 24.7 Inside 20 0 1 50+ Yards 0 0 Touchbacks 1 1 Fair catch 1 1 KICKOFF-Yards 4-253 8-452 Average Yards Per Kickoff 63.2 56.5 Net Yards Per Kickoff 40.8 39.6 Touchbacks 3 5 Fair Catch Yards 0 10 Punt Returns: Number-Yards-TD 0-0-0 0-0-0 Average Per Return 0.0 0.0 Kickoff Returns: Number-Yds-TD 0-0-0 1-15-0 Average Per Return 0.0 15.0 Interceptions: Number-Yds-TD 0-0-0 3-50-0 Fumble Returns: Number-Yds-TD 0-0-0 3-50-0 Fumble Returns: Number-Yds-TD 0-0-0 0-0-0 Miscellaneous Yards 0 0 0 0 0 0 Possession Time 24:51 35:09 Ist Quarter 06:00 09:00 <td></td> <td>43.5</td> <td>31.3</td>		43.5	31.3
50+ Yards 0 0 Touchbacks 1 1 Fair catch 1 0 KICKOFF-Yards 4-253 8-452 Average Yards Per Kickoff 63.2 56.5 Net Yards Per Kickoff 40.8 39.6 Touchbacks 3 5 Fair Catch Yards 0 10 Punt Returns: Number-Yards-TD 0-0-0 0-0-0 Average Per Return 0.0 0.0 Kickoff Returns: Number-Yds-TD 0-0-0 15.0 Interceptions: Number-Yds-TD 0-0-0 3-50-0 Fumble Returns: Number-Yds-TD 0-0-0 3-50-0 Fumble Returns: Number-Yds-TD 0-0-0 0-0-0 Miscellaneous Yards 0 0 0 0 0 0 Possession Time 24:51 35:09 1st Quarter 06:00 09:00 2nd Quarter 09:40 05:20 3rd Quarter 09:40 05:20 3rd Quarter 05:30 09:30 <td></td> <td>33.5</td> <td>24.7</td>		33.5	24.7
50+ Yards 0 0 Touchbacks 1 1 Fair catch 1 0 KICKOFF-Yards 4-253 8-452 Average Yards Per Kickoff 63.2 56.5 Net Yards Per Kickoff 40.8 39.6 Touchbacks 3 5 Fair Catch Yards 0 10 Punt Returns: Number-Yards-TD 0-0-0 0-0-0 Average Per Return 0.0 0.0 Kickoff Returns: Number-Yds-TD 0-0-0 15.0 Interceptions: Number-Yds-TD 0-0-0 3-50-0 Fumble Returns: Number-Yds-TD 0-0-0 3-50-0 Fumble Returns: Number-Yds-TD 0-0-0 0-0-0 Miscellaneous Yards 0 0 0 0 0 0 Possession Time 24:51 35:09 1st Quarter 06:00 09:00 2nd Quarter 09:40 05:20 3rd Quarter 09:40 05:20 3rd Quarter 05:30 09:30 <td>Inside 20</td> <td>0</td> <td>1</td>	Inside 20	0	1
Fair catch 1 0 KICKOFF-YardS 4-253 8-452 Average Yards Per Kickoff 63.2 56.5 Net Yards Per Kickoff 40.8 39.6 Touchbacks 3 5 Fair Catch Yards 0 10 Punt Returns: Number-Yards-TD 0-0-0 0-0-0 Average Per Return 0.0 0.0 Kickoff Returns: Number-Yds-TD 0-0-0 1-15-0 Average Per Return 0.0 15.0 Interceptions: Number-Yds-TD 0-0-0 3-50-0 Fumble Returns: Number-Yds-TD 0-0-0 0-0-0 Miscellaneous Yards 0 0 Possession Time 24:51 35:09 Ist Quarter 06:00 09:00 2nd Quarter 09:40 05:20 3rd Quarter 03:41 11:19 4th Quarter 05:30 09:30 Third-Down Conversions 5-11 6-14 Fourth-Down Conversions 0-1 2-2 Red-Zone Scores-Chances <t< td=""><td></td><td>0</td><td>0</td></t<>		0	0
KICKOFF-Yards 4-253 8-452 Average Yards Per Kickoff 63.2 56.5 Net Yards Per Kickoff 40.8 39.6 Touchbacks 3 5 Fair Catch Yards 0 10 Punt Returns: Number-Yards-TD 0-0-0 0-0-0 Average Per Return 0.0 0.0 Kickoff Returns: Number-Yds-TD 0-0-0 1-15-0 Average Per Return 0.0 15.0 Interceptions: Number-Yds-TD 0-0-0 3-50-0 Fumble Returns: Number-Yds-TD 0-0-0 0-0-0 Miscellaneous Yards 0 0 Possession Time 24:51 35:09 1st Quarter 06:00 09:00 2nd Quarter 09:40 05:20 3rd Quarter 03:41 11:19 4th Quarter 05:30 09:30 Third-Down Conversions 5-11 6-14 Fourth-Down Conversions 5-11 6-14 Fourth-Down Conversions 1-3 2-5 Tield goals	Touchbacks	1	1
Average Yards Per Kickoff 63.2 56.5 Net Yards Per Kickoff 40.8 39.6 Touchbacks 3 5 Fair Catch Yards 0 10 Punt Returns: Number-Yards-TD 0-0-0 0-0-0 Average Per Return 0.0 0.0 Kickoff Returns: Number-Yds-TD 0-0-0 15.0 Interceptions: Number-Yds-TD 0-0-0 3-50-0 Fumble Returns: Number-Yds-TD 0-0-0 0-0-0 Miscellaneous Yards 0 0 0 0 0 Possession Time 24:51 35:09 Ist Quarter 06:00 09:00 2nd Quarter 09:40 05:20 3rd Quarter 09:40 05:20 3rd Quarter 05:30 09:30 Third-Down Conversions 5-11 6-14 Fourth-Down Conversions 5-11 6-14 Fourth-Down Conversions 0-1 2-2 Red-Zone Scores-Chances 2-3 5-5 Touchdowns 1-3	Fair catch	1	0
Net Yards Per Kickoff 40.8 39.6 Touchbacks 3 5 Fair Catch Yards 0 10 Punt Returns: Number-Yards-TD 0-0-0 0-0-0 Average Per Return 0.0 0.0 Kickoff Returns: Number-Yds-TD 0-0-0 1-15-0 Average Per Return 0.0 15.0 Interceptions: Number-Yds-TD 0-0-0 3-50-0 Fumble Returns: Number-Yds-TD 0-0-0 0-0-0 Miscellaneous Yards 0 0 Possession Time 24:51 35:09 Ist Quarter 06:00 09:00 2nd Quarter 09:40 05:20 3rd Quarter 09:40 05:20 3rd Quarter 05:30 09:30 Third-Down Conversions 5-11 6-14 Fourth-Down Conversions 5-11 6-14 Fourth-Down Conversions 0-1 2-2 Red-Zone Scores-Chances 2-3 5-5 Touchdowns 1-3 3-5 Field goals 1-	KICKOFF-Yards		
Touchbacks 3 5 Fair Catch Yards 0 10 Punt Returns: Number-Yards-TD 0-0-0 0-0-0 Average Per Return 0.0 1-15-0 Kickoff Returns: Number-Yds-TD 0-0-0 1-15-0 Average Per Return 0.0 15.0 Interceptions: Number-Yds-TD 0-0-0 3-50-0 Fumble Returns: Number-Yds-TD 0-0-0 0-0-0 Miscellaneous Yards 0 0 Possession Time 24:51 35:09 Ist Quarter 06:00 09:00 2nd Quarter 09:40 05:20 3rd Quarter 03:41 11:1 4th Quarter 05:30 09:30 Third-Down Conversions 5-11 6-14 Fourth-Down Conversions 5-11 6-14 Fourth-Down Conversions 1-3 2-5 Tield goals 1-3 3-5 Sacks By: Number-Yards 0-0 2-8 PAT Kicks 1-1 4-4 2Pts Conversions 0-1	Average Yards Per Kickoff		56.5
Fair Catch Yards 0 10 Punt Returns: Number-Yards-TD 0-0-0 0-0-0 Average Per Return 0.0 1-15-0 Kickoff Returns: Number-Yds-TD 0-0-0 1-15-0 Average Per Return 0.0 15.0 Interceptions: Number-Yds-TD 0-0-0 3-50-0 Fumble Returns: Number-Yds-TD 0-0-0 0-0-0 Miscellaneous Yards 0 0 Possession Time 24:51 35:09 Ist Quarter 06:00 09:00 2nd Quarter 09:40 05:20 3rd Quarter 09:40 05:20 3rd Quarter 05:30 09:30 Third-Down Conversions 5-11 6-14 Fourth-Down Conversions 5-11 6-14 Fourth-Down Conversions 0-1 2-2 Red-Zone Scores-Chances 2-3 5-5 Touchdowns 1-3 2-5 Field goals 1-3 3-5 Sacks By: Number-Yards 0-0 2-8 PAT Kicks <			
Punt Returns: Number-Yards-TD 0-0-0 0-0-0 Average Per Return 0.0 0.0 Kickoff Returns: Number-Yds-TD 0-0-0 1-15-0 Average Per Return 0.0 15.0 Interceptions: Number-Yds-TD 0-0-0 3-50-0 Fumble Returns: Number-Yds-TD 0-0-0 0-0-0 Miscellaneous Yards 0 0 Possession Time 24:51 35:09 Ist Quarter 06:00 09:00 2nd Quarter 09:40 05:20 3rd Quarter 03:41 11:19 4th Quarter 05:30 09:30 Third-Down Conversions 5-11 6-14 Fourth-Down Conversions 0-1 2-2 Red-Zone Scores-Chances 2-3 5-5 Touchdowns 1-3 2-5 Field goals 1-3 3-5 Sacks By: Number-Yards 0-0 2-8 PAT Kicks 1-1 4-4 2Pts Conversions 0-1 0-0 Field Goals 1-1			
Average Per Return 0.0 0.0 Kickoff Returns: Number-Yds-TD 0-0-0 1-15-0 Average Per Return 0.0 15.0 Interceptions: Number-Yds-TD 0-0-0 3-50-0 Fumble Returns: Number-Yds-TD 0-0-0 0-0-0 Miscellaneous Yards 0 0 Possession Time 24:51 35:09 Ist Quarter 06:00 09:00 2nd Quarter 09:40 05:20 3rd Quarter 03:41 11:19 4th Quarter 05:30 09:30 Third-Down Conversions 5-11 6-14 Fourth-Down Conversions 0-1 2-2 Red-Zone Scores-Chances 2-3 5-5 Touchdowns 1-3 2-5 Field goals 1-3 3-5 Sacks By: Number-Yards 0-0 2-8 PAT Kicks 1-1 4-4 2Pts Conversions 0-1 0-0 Field Goals 1-1 3-3			
Kickoff Returns: Number-Yds-TD 0-0-0 1-15-0 Average Per Return 0.0 15.0 Interceptions: Number-Yds-TD 0-0-0 3-50-0 Fumble Returns: Number-Yds-TD 0-0-0 0-0-0 Miscellaneous Yards 0 0 Possession Time 24:51 35:09 Ist Quarter 06:00 09:00 2nd Quarter 09:40 05:20 3rd Quarter 03:41 11:19 4th Quarter 05:30 09:30 Third-Down Conversions 5-11 6-14 Fourth-Down Conversions 0-1 2-2 Red-Zone Scores-Chances 2-3 5-5 Touchdowns 1-3 2-5 Field goals 1-3 3-5 Sacks By: Number-Yards 0-0 2-8 PAT Kicks 1-1 4-4 2Pts Conversions 0-1 0-0 Field Goals 1-1 3-3			
Average Per Return 0.0 15.0 Interceptions: Number-Yds-TD 0-0-0 3-50-0 Fumble Returns: Number-Yds-TD 0-0-0 0-0-0 Miscellaneous Yards 0 0 Possession Time 24:51 35:09 1st Quarter 06:00 09:30 2nd Quarter 09:40 05:20 3rd Quarter 03:41 11:19 4th Quarter 05:30 09:30 Third-Down Conversions 5-11 6-14 Fourth-Down Conversions 0-1 2-2 Red-Zone Scores-Chances 2-3 5-5 Touchdowns 1-3 2-5 Field goals 1-3 3-5 Sacks By: Number-Yards 0-0 2-8 PAT Kicks 1-1 4-4 2Pts Conversions 0-1 0-0 Field Goals 1-1 3-3			
Interceptions: Number-Yds-TD			
Fumble Returns: Number-Yds-TD 0-0-0 0-0-0 Miscellaneous Yards 0 0 Possession Time 24:51 35:09 1st Quarter 06:00 09:00 2nd Quarter 09:40 05:20 3rd Quarter 03:41 11:19 4th Quarter 05:30 09:30 Third-Down Conversions 5-11 6-14 Fourth-Down Conversions 0-1 2-2 Red-Zone Scores-Chances 2-3 5-5 Touchdowns 1-3 2-5 Field goals 1-3 3-5 Sacks By: Number-Yards 0-0 2-8 PAT Kicks 1-1 4-4 2Pts Conversions 0-1 0-0 Field Goals 1-1 3-3			
Miscellaneous Yards 0 0 Possession Time 24:51 35:09 1st Quarter 06:00 09:00 2nd Quarter 09:40 05:20 3rd Quarter 03:41 11:19 4th Quarter 05:30 09:30 7 hird-Down Conversions 5-11 6-14 Fourth-Down Conversions 0-1 2-2 Red-Zone Scores-Chances 2-3 5-5 Touchdowns 1-3 2-5 Field goals 1-3 3-5 Sacks By: Number-Yards 0-0 2-8 PAT Kicks 1-1 4-4 2Pts Conversions 0-1 0-0 Field Goals 1-1 3-3			
Possession Time 24:51 35:09 1st Quarter 06:00 09:00 2nd Quarter 09:40 05:20 3rd Quarter 03:41 11:19 4th Quarter 05:30 09:30 Third-Down Conversions 5-11 6-14 Fourth-Down Conversions 0-1 2-2 Red-Zone Scores-Chances 2-3 5-5 Touchdowns 1-3 2-5 Field goals 1-3 3-5 Sacks By: Number-Yards 0-0 2-8 PAT Kicks 1-1 4-4 2Pts Conversions 0-1 0-0 Field Goals 1-1 3-3			
Ist Quarter 06:00 09:00 2nd Quarter 09:40 05:20 3rd Quarter 03:41 11:19 4th Quarter 05:30 09:30 Third-Down Conversions 5-I1 6-14 Fourth-Down Conversions 0-1 2-2 Red-Zone Scores-Chances 2-3 5-5 Touchdowns 1-3 2-5 Field goals 1-3 3-5 Sacks By: Number-Yards 0-0 2-8 PAT Kicks 1-1 4-4 2Pts Conversions 0-1 0-0 Field Goals 1-1 3-3			
2nd Quarter 09:40 05:20 3rd Quarter 03:41 11:19 4th Quarter 05:30 09:30 Third-Down Conversions 5-11 6-14 Fourth-Down Conversions 0-1 2-2 Red-Zone Scores-Chances 2-3 5-5 Touchdowns 1-3 2-5 Field goals 1-3 3-5 Sacks By: Number-Yards 0-0 2-8 PAT Kicks 1-1 4-4 2Pts Conversions 0-1 0-0 Field Goals 1-1 3-3			
3rd Quarter 03:41 11:19 4th Quarter 05:30 09:30 Third-Down Conversions 5-11 6-14 Fourth-Down Conversions 0-1 2-2 Red-Zone Scores-Chances 2-3 5-5 Touchdowns 1-3 2-5 Field goals 1-3 3-5 Sacks By: Number-Yards 0-0 2-8 PAT Kicks 1-1 4-4 2Pts Conversions 0-1 0-0 Field Goals 1-1 3-3			
4th Quarter 05:30 09:30 Third-Down Conversions 5-I1 6-I4 Fourth-Down Conversions 0-I 2-2 Red-Zone Scores-Chances 2-3 5-5 Touchdowns 1-3 2-5 Field goals 1-3 3-5 Sacks By: Number-Yards 0-0 2-8 PAT Kicks 1-I 4-4 2Pts Conversions 0-I 0-0 Field Goals 1-I 3-3			
Third-Down Conversions 5-11 6-14 Fourth-Down Conversions 0-1 2-2 Red-Zone Scores-Chances 2-3 5-5 Touchdowns 1-3 2-5 Field goals 1-3 3-5 Sacks By: Number-Yards 0-0 2-8 PAT Kicks 1-1 4-4 2Pts Conversions 0-1 0-0 Field Goals 1-1 3-3			
Fourth-Down Conversions 0-1 2-2 Red-Zone Scores-Chances 2-3 5-5 Touchdowns 1-3 2-5 Field goals 1-3 3-5 Sacks By: Number-Yards 0-0 2-8 PAT Kicks 1-1 4-4 2Pts Conversions 0-1 0-0 Field Goals 1-1 3-3			
Red-Zone Scores-Chances 2-3 5-5 Touchdowns 1-3 2-5 Field goals 1-3 3-5 Sacks By: Number-Yards 0-0 2-8 PAT Kicks 1-1 4-4 2Pts Conversions 0-1 0-0 Field Goals 1-1 3-3			
Touchdowns 1-3 2-5 Field goals 1-3 3-5 Sacks By: Number-Yards 0-0 2-8 PAT Kicks 1-1 4-4 2Pts Conversions 0-1 0-0 Field Goals 1-1 3-3			
Field goals 1-3 3-5 Sacks By: Number-Yards 0-0 2-8 PAT Kicks 1-1 4-4 2Pts Conversions 0-1 0-0 Field Goals 1-1 3-3		1-3	2-5 2-5
Sacks By: Number-Yards 0-0 2-8 PAT Kicks 1-1 4-4 2Pts Conversions 0-1 0-0 Field Goals 1-1 3-3			7-5
PAT Kicks 1-1 4-4 2Pts Conversions 0-1 0-0 Field Goals 1-1 3-3			
2Pts Conversions 0-1 0-0 Field Goals 1-1 3-3			
Field Goals 1-1 3-3			
	Points off Turnover	0	14

ason Bean (Jacob Boro	cila Kick)	7 Plays, 87 Yards, 3	3:04		7 24
Bean (Jacob Borcila Ki	ick)	15 Plays, 75 Yards,			7 31
		11 Plays, 54 Yards, 3	3:41	10	31
		10 Plays, 72 Yards,	5:35	10	
et Rangel (Conversion	Failed)	10 Plays, 75 Yards,	3:31	16	5 34
		7 Plays, 64 Yards, 4	4:16	16	6 37
PASSING STA	TS				
I ASSING STA	COMP./ATT./INT.	YARDS	TD	LONG	SACK
Jason Bean	18-23-0	203	2	53	0
TOTAL	18-23-0	203	2	53	0
RUSHING STA	TS				
	ATT.	YARDS	TD	LONG	AVG.
Devin Neal	32	224	1	42	7.0
Jason Bean	4	93	1	73	23.2
Ky Thomas	10	34	0	13	3.4
TOTAL	46	351	2	73	7.6
RECEIVING ST	TATS				
	REC.	YARDS	YAC	TD	LONG
Luke Grimm	7	65	14	0	18
Devin Neal	6	110	100	0	53
Lawrence Arnold	2	18	4	1	10
Jared Casey	2	6	2	1	4
Quentin Skinner	1	4	0	0	4
Torry Locklin	0	0	0	0	0
Mason Fairchild	0	0	0	0	0
TOTAL	18	203	120	2	53
DEFENSIVE S	TATS				
	TACKLES	SACKS-YDS	TFL-YDS	FF/FR	INT
Kenny Logan Jr.	8	0.0-0	0.0-0	0/0	0-0
Rich Miller	6	1.0-4	1.0-4	0/0	1-37
Cobee Bryant	6	0.0-0	0.5-1	0/0	1-0
Craig Young	5	0.5-2	0.5-2	0/0	0-0
Lorenzo McCaskill	5	0.0-0	0.0-0	0/1-0	0-0
Jereme Robinson	4	0.0-0	2.0-5	0/0	0-0
Lonnie Phelps	3	0.0-0	0.0-0	0/0	0-0
Ra'Mello Dotson	3	0.0-0	0.0-0	0/0	1-13
Tommy Dunn Jr.	3	0.5-2	0.5-2	0/0	0-0
Marvin Grant	2	0.0-0	0.0-0	0/0	0-0
Zion DeBose	2	0.0-0	0.0-0	0/0	0-0
Hayden Hatcher	2	0.0-0	0.5-0	0/0	0-0
GAME INFORI	MATION				
Stadium				n Kansas Memo	
Date			2:	36 p.m., Noven	
TV					FS1
Attendance			/		43,606
Time of Game					3:16



SCOR	NG SUM	MARY					
TEAM	TD/FG	QTR	TIME		DRIVE	KU	TTU
TTU	TD	1	11:51	Donovan Smith 6 Yd Run (Trey Wolff Kick)	8 Plays, 75 Yards, 3:09	0	7
KU	TD	1	9:40	Jared Casey 66 Yd pass from Jason Bean (Jacob Borcila Kick)	4 Plays, 75 Yards, 2:11	7	7
TTU	FG	1	5:53	Trey Wolff 33 Yd Field Goal	12 Plays, 60 Yards, 3:47	7	10
TTU	TD	1	0:48	SaRodorick Thompson 36 Yd Run (Trey Wolff Kick)	6 Plays, 76 Yards, 2:26	7	17
TTU	TD	2	9:36	Mason Tharp 1 Yd pass from Tyler Shough (Trey Wolff Kick)	12 Plays, 61 Yards, 3:51	7	24
KU	TD	2	5:44	Jason Bean 16 Yd Run (Jacob Borcila Kick)	7 Plays, 77 Yards, 3:52	14	24
KU	TD	2	2:31	Luke Grimm 3 Yd pass from Jason Bean (Jacob Borcila Kick)	4 Plays, 73 Yards, 1:47	21	24
TTU	FG	2	0:00	Trey Wolff 51 Yd Field Goal	3 Plays, 35 Yards, 0:10	21	27
TTU	TD	4	14:52	Tyler Shough 9 Yd Run (Two-Point Run Conversion Failed)	9 Plays, 79 Yards, 3:40	21	33
KU	TD	4	8:06	Quentin Skinner 20 Yd pass from Jason Bean (Jacob Borcila Kick)	6 Plays, 60 Yards, 1:38	28	33
TTU	FG	4	4:19	Trey Wolff 30 Yd Field Goal	9 Plays, 63 Yards, 3:47	28	36
TTU	TD	4	3:33	Tahj Brooks 5 Yd Run (Trey Wolff Kick)	3 Plays, 8 Yards, 0:36	28	43

TEAM STATS KU TTU First Downs 25 23 Rushing 7 12 Passing 16 10 Penalty 2 1 NET Yards Rushing 1111 351 Rushing Attempts 35 46 Average Per Rush 3.2 7.6 Rushing Touchdowns 0 2 Yards Gained Rushing 125 364 Yards Lost Rushing 14 13 NET Yards Passing 304 203 Completions-Attempts-Int 27-40-3 18-23-0 Average Per Attempt 7.6 8.8
Rushing 7 12 Passing 16 10 Penalty 2 1 NET Yards Rushing 111 351 Rushing Attempts 35 46 Average Per Rush 3.2 7.6 Rushing Touchdowns 0 2 Yards Gained Rushing 125 364 Yards Lost Rushing 14 13 NET Yards Passing 304 203 Completions-Attempts-Int 27-40-3 18-23-0 Average Per Attempt 7.6 8.8
Penalty 2 1 NET Yards Rushing 111 351 Rushing Attempts 35 46 Average Per Rush 3.2 7.6 Rushing Touchdowns 0 2 Yards Gained Rushing 125 364 Yards Lost Rushing 14 13 NET Yards Passing 304 203 Completions-Attempts-Int 27-40-3 18-23-0 Average Per Attempt 7.6 8.8
Penalty 2 1 NET Yards Rushing 111 351 Rushing Attempts 35 46 Average Per Rush 3.2 7.6 Rushing Touchdowns 0 2 Yards Gained Rushing 125 364 Yards Lost Rushing 14 13 NET Yards Passing 304 203 Completions-Attempts-Int 27-40-3 18-23-0 Average Per Attempt 7.6 8.8
NET Yards Rushing 111 351 Rushing Attempts 35 46 Average Per Rush 3.2 7.6 Rushing Touchdowns 0 2 Yards Gained Rushing 125 364 Yards Lost Rushing 14 13 NET Yards Passing 304 203 Completions-Attempts-Int 27-40-3 18-23-0 Average Per Attempt 7.6 8.8
Rushing Attempts 35 46 Average Per Rush 3.2 7.6 Rushing Touchdowns 0 2 Yards Gained Rushing 125 364 Yards Lost Rushing 14 13 NET Yards Passing 304 203 Completions-Attempts-Int 27-40-3 18-23-0 Average Per Attempt 7.6 8.8
Average Per Rush 3.2 7.6 Rushing Touchdowns 0 2 Yards Gained Rushing 125 364 Yards Lost Rushing 14 13 NET Yards Passing 304 203 Completions-Attempts-Int 27-40-3 18-23-0 Average Per Attempt 7.6 8.8
Rushing Touchdowns 0 2 Yards Gained Rushing 125 364 Yards Lost Rushing 14 13 NET Yards Passing 304 203 Completions-Attempts-Int 27-40-3 18-23-0 Average Per Attempt 7.6 8.8
Yards Gained Rushing 125 364 Yards Lost Rushing 14 13 NET Yards Passing 304 203 Completions-Attempts-Int 27-40-3 18-23-0 Average Per Attempt 7.6 8.8
Yards Gained Rushing 125 364 Yards Lost Rushing 14 13 NET Yards Passing 304 203 Completions-Attempts-Int 27-40-3 18-23-0 Average Per Attempt 7.6 8.8
NET Yards Passing 304 203 Completions-Attempts-Int 27-40-3 18-23-0 Average Per Attempt 7.6 8.8
Completions-Attempts-Int 27-40-3 18-23-0 Average Per Attempt 7.6 8.8
Average Per Attempt 7.6 8.8
Average Per Attempt 7.6 8.8
Average Per Completion 11.3 11.3
Passing Touchdowns 2 2
Total Offense Yards 415 554
Total Offense Plays 75 69
Average Gain Per Play 5.5 8.0
Average Gain Per Play 5.5 8.0 Fumbles: Number-Lost 1-1 1-0
Penalties: Number-Yards 1-15 5-40
Punts-Yards 2-87 3-94
Average Yards Per Punt 43.5 31.3
Net Yards Per Punt 33.5 24.7
Inside 20 0 1
50+ Yards 0 0
Touchbacks 1 1
Fair catch 1 0
KICKOFF-Yards 4-253 8-452
Average Yards Per Kickoff 63.2 56.5
Net Yards Per Kickoff 40.8 39.6
Touchbacks 3 5
Fair Catch Yards 0 10
Punt Returns: Number-Yards-TD 0-0-0 0-0-0
Average Per Return 0.0 0.0
Kickoff Returns: Number-Yds-TD 0-0-0 1-15-0
Average Per Return 0.0 15.0
Interceptions: Number-Yds-TD 0-0-0 3-50-0
Fumble Returns: Number-Yds-TD 0-0-0 0-0-0
Miscellaneous Yards 0 0
Possession Time 24:51 35:09
Possession fille 24.51 35.09 1st Quarter 06:00 09:00
2nd Quarter 09:40 05:20
3rd Quarter 03:40 05:20 3rd Quarter 03:41 11:19
4th Quarter 05:30 09:30
Fourth-Down Conversions 0-1 2-2
Red-Zone Scores-Chances 2-3 5-5 Touchdowns 1-3 2-5
Touchdowns 1-3 2-5
Field goals 1-3 3-5
Sacks By: Number-Yards 0-0 2-8
PAT Kicks 1-1 4-4
2Pts Conversions 0-1 0-0
Field Goals 1-1 3-3
Points off Turnover 0 14

ilck)		3 Pldys, 8 Ydlus, U	.50		8 4
PASSING STA					
	COMP./ATT./INT.	YARDS	TD	LONG	SACK
Jason Bean	17-28-1	270	3	66	2
Ethan Vasko	3-5-0	13	0 3	9	1
TOTAL	20-33-1	283	3	66	3
RUSHING STA	TS				
	ATT.	YARDS	TD	LONG	AVG.
Devin Neal	24	190	0	63	7.9
Ky Thomas	1	40	0	40	40.0
Jason Bean	4	10	1	16	2.5
Ethan Vasko	2	6	0	17	3.0
Kevin Terry	1	-4	0	0	-4.0
TOTAL	32	242	1	63	7.6
RECEIVING ST	TATS				
	REC.	YARDS	YAC	TD	LONG
Mason Fairchild	5	49	17	0	23
awrence Arnold	4	110	46	0	60
Devin Neal	4	8	22	0	9
Quentin Skinner	3	29	0	1	20
_uke Grimm	3	21	4	1	17
Jared Casey	1	66	46	1	66
Torry Locklin	0	0	0	0	0
Trevor Kardell	0	0	0	0	0
TOTAL	20	283	135	3	66
DEFENSIVE ST		a a eva voa	TTI 1/D 0	== /==	
/anny Lagan Ir	TACKLES 11	SACKS-YDS 0.0-0	TFL-YDS 0.0-0	FF/FR 0/0	INT 0-0
Kenny Logan Jr. Faiwan Berryhill	8	0.0-0	1.0-3	0/0	0-0
Rich Miller	6	0.0-0	0.0-0	0/0	0-0
Lonnie Phelps	5	0.0-0	1.0-4	0/0	0-0
Ra'Mello Dotson	5	0.0-0	0.0-0	0/0	0-0
Cobee Bryant	4	0.0-0	0.0-0	1/0	0-0
Craig Young	4	0.0-0	0.0-0	0/0	0-0
O.J. Burroughs	3	0.0-0	0.0-0	0/0	0-0
Caleb Sampson	3 3	0.0-0	0.0-0	0/0	0-0
Malcolm Lee	3	1.0-5	1.0-5	0/0	0-0
Sam Burt	3	0.0-0	0.0-0	0/0	0-0
Lorenzo McCaskill	3 3	0.0-0	0.0-0	0/0	0-0
GAME INFORI	MATION				
OAPIL INFORI	TATION				TOT C: !'

Jones AT&T Stadium

Big 12 | ESPN+ 55,613

6:02 p.m., November 12, 2022

Date

Time of Game



TEAM	TD/FG	QTR	TIME		DRIVE	UT	KU
UT	TD	1st	7:50	Bijan Robinson 2 Yd Run (Bert Auburn Kick)	9 Plays, 68 Yards, 3:58	7	0
UT	TD	1st	5:33	Bijan Robinson 17 Yd Run (Bert Auburn Kick)	2 Plays, 28 Yards, 0:26	14	0
UT	FG	2nd	12:18	Bert Auburn 28 Yd Field Goal	12 Plays, 46 Yards, 4:40	17	0
UT	TD	2nd	4:56	Keilan Robinson 15 Yd pass from Quinn Ewers (Bert Auburn Kick)	7 Plays, 80 Yards, 2:27	24	0
UT	TD	2nd	0:00	Bijan Robinson 1 Yd Run (Bert Auburn Kick)	9 Plays, 60 Yards, 2:08	31	0
UT	TD	3rd	11:03	Bijan Robinson 32 Yd Run (Bert Auburn Kick)	5 Plays, 61 Yards, 1:51	38	0
UT	FG	3rd	5:16	Bert Auburn 40 Yd Field Goal	10 Plays, 28 Yards, 4:12	41	0
KU	TD	3rd	1:55	Torry Locklin 14 Yd pass from Jalon Daniels (Owen PiePergerdes Kick)	7 Plays, 80 Yards, 3:16	41	7
UT	TD	4th	11:36	Jonathon Brooks 3 Yd Run (Bert Auburn Kick)	12 Plays, 65 Yards, 5:11	48	7
KU	TD	4th	10:33	Luke Grimm 12 Yd pass from Jalon Daniels (Owen PiePergerdes Kick)	4 Plays, 74 Yards, 0:59	48	14
UT	TD	4th	9:09	Jonathon Brooks 70 Yd Run (Bert Auburn Kick)	3 Plays, 75 Yards, 1:24	55	14

TEAM STATS		
	UT	KU
First Downs	28	15
Rushing	20	4
Passing	5.00	11
Penalty	3	0
Net Yards Rushing	427	104
Rushing Attempts	57	30
Average Per Rush	7.5	3.5
Rushing Touchdowns	6	0
Yards Gained Rushing	430	110
Yards Lost Rushing	3	6
Net Yards Passing	112	242
Completions-Attempts-Int	13-22-0	18-29-1
Average Per Attempt	5.10	8.3
Average Per Completion	8.60	13.4
Passing Touchdowns	11	2
Total Offfense Yards	539	346
Total Offense Plays	79	59
Average Gain Per Play	6.8	5.9
Fumbles: Number-Lost	1-0	0-0
Penalties: Number-Yards	3-20	4-36
Punts-Yards	1-23	4-146
Average Yards Per Punt	23.0	36.5
Net Yards Per Punt	23	25.5
Inside 20	0	0
50+ Yards	0	0
Touchbacks	0	0
Fair catch	0 9-549	3-189
Kickoff-Yards		3-189 63
Average Yards Per Kickoff Net Yards Per Kickoff	61 41.1	36.7
Touchbacks	າ	2
Fair Catch Yards	<u>2</u> 0	0
Punt Returns: Number-Yards-TD	3-44-0	0-0-0
Average Per Return	14.7	0.0
Kickoff Returns: Number-Yds-TD	1-29-0	7-129-0
Average Per Return	29.0	18.4
Interceptions: Number-Yds-TD	1-12-0	0-0-0
Fumble Returns: Number-Yds-TD	0-0-0	0-0-0
Miscellaneous Yards	0	0
Possession Time	31:58	28:02
1st Quarter	8:01	6:59
2nd Quarter	7:17	7:43
3rd Quarter	7:58	7:02
4th Quarter	8:42	6:18
Third-Down Conversions	6-14	4-11
Fourth-Down Conversions	3-4	0-2
Red-Zone Scores-Chances	6-6	2-3
Touchdowns	5-6	2-3
Field goals	1-6	0-3
Sacks By: Number-Yards	0-0	0-0
PAT Kicks	7-7	2-2
2Pts Conversions	0-0	0-0
Field Goals	2-2	0-1
Points off Turnover	7	0

PASSING STATE	S
---------------	---

	COMP./ATT./INT.	YARDS	TD	LONG	SACK
Jalon Daniels	17-26-1	230	2	55	0
Jason Bean	1-3-0	12	0	12	0
TOTAL	18-29-1	242	2	55	0

RUSHING STATS

	ATT.	YARDS	TD	LONG	AVG.
Devin Neal	13	51	0	15	3.9
Ky Thomas	6	15	0	7	2.5
Jalon Daniels	2	12	0	3	6.0
Sevion Morrison	5	11	0	7	2.2
Torry Locklin	3	10	0	3	3.3
DeAndre Thomas Jr.	1	5	0	5	5.0
TOTAL	30	104	0	15	3.5

RECEIVING STATS

	REC.	YARDS	YAC	TD	LONG
Mason Fairchild	5	48	21	0	31
Quentin Skinner	4	98	11	0	55
Luke Grimm	3	22	0	1	12
Lawrence Arnold	1	42	28	0	42
Torry Locklin	1	14	0	1	14
Kevin Terry	1	12	0	0	12
Jared Casey	1	9	6	0	9
Devin Neal	1	-1	1	0	0
Tanaka Scott	1	-2	1	0	0
Doug Emilien	0	0	0	0	0
TOTAL	18	242	68	2	55

DEFENSIVE STATS

	TACKLES	SACKS-YDS	TFL-YDS	FF/FR	INT
Kenny Logan Jr.	10	0-0	0-0	0-0	0
Lorenzo McCaskill	7	0-0	0-0	0-0	0
OJ Burroughs	6	0-0	0-0	0-0	0
Marvin Grant	6	0-0	1.0-2	0-0	0
Rich MIller	4	0-0	0-0	0-0	0
Taiwan Berryhill	4	0-0	0-0	0-0	0
Lonnie Phelps	3	0-0	0-0	0-0	0
Caleb Sampson	3	0-0	0-0	0-0	0
DJ Withers	3	0-0	1.0-1	0-0	0
Craig Young	3	0-0	0-0	0-0	0
Eriq Gilyard	2	0-0	0-0	0-0	0
Malcom Lee	2	0-0	0-0	0-0	0

GAME INFORMATION

Stadium	David Booth Kansas Memorial Stadium
Date	2:30 p.m., November 19, 2022
TV	FS1
Attendance	38,246
Time of Game	3:14



SCORI	NG SUM	IMARY					
TEAM	TD/FG	QTR	TIME		DRIVE	KU	KSU
KSU	TD	1st	13:05	Malik Knowles 5 Yd Run (Ty Zentner Kick)	1 play, 5 yards, 0:05	0	7
KU	TD	1st	7:49	Torry Locklin 12 Yd Run (Owen Piepergerdes Kick)	9 plays, 75 yards, 5:16	7	7
KSU	TD	1st	5:06	Sammy Wheeler 42 Yd pass from Will Howard (Ty Zentner Kick)	7 plays, 75 yards, 2:43	7	14
KSU	SFTY	1st	4:11	Team Safety		7	16
KSU	TD	1st	1:37	Malik Knowles 4 Yd Run (Ty Zentner Kick)	9 plays, 61 yards, 2:28	7	23
KU	TD	2nd	11:56	Devin Neal 11 Yd Run (Owen Piepergerdes Kick)	11 plays, 75 yards, 4:41	14	23
KSU	TD	2nd	9:09	Phillip Brooks 14 Yd pass from Will Howard (Ty Zentner Kick)	5 plays, 92 yards, 2:42	14	30
KU	TD	2nd	4:57	Devin Neal 3 Yd Run (Owen Piepergerdes Kick)	7 plays, 75 yards, 4:12	21	30
KSU	TD	3rd	6:59	Deuce Vaughn 1 Yd Run (Ty Zentner Kick)	8 plays, 38 yards, 4:15	21	37
KU	TD	4th	13:39	Jalon Daniels 1 Yd Run (Two-Point Pass Conversion Failed)	16 plays, 75 yards, 8:20	27	37
KSU	FG	4th	11:00	Ty Zentner 27 Yd Field Goal	6 plays, 22 yards, 2:28	27	40
KSU	TD	4th	4:30	DJ Giddens 5 Yd Run (Ty Zentner Kick)	8 plays, 85 yards, 4:44	27	47

TEAM STATS		
	KU	KSU
First Downs	20	20
Rushing	6	10
Passing	11	8
Penalty	3	2
Net Yards Rushing	127	230
Rushing Attempts	30	42
Average Per Rush	4.2	5.5
Rushing Touchdowns	4	4
Yards Gained Rushing	141	242
Yards Lost Rushing	14	12
Net Yards Passing	180	213
Completions-Attempts-Int	21-33-0	11-21-0
Average Per Attempt	5.5	10.1
Average Per Completion	8.6	19.4
Passing Touchdowns	0	2
Total Offense Yards	307	443
Total offense plays	63	63
Average Gain Per Play	4.9	7.0
Fumbles: Number-Lost	2-2	2-1
Penalties: Number-Yards	5-25	6-54
Punts-Yards	5-190	3-188
Average Yards Per Punt	38.0	62.7
Net Yards Per Punt	39	56.7
Inside 20	0	2
50+ Yards	0	3
Touchbacks	0	1
Fair catch	1	0
Kickoff-Yards	6-387	8-514
Average Yards Per Kickoff	64.5	64.2
Net Yards Per Kickoff	33.7	42
Touchbacks	2	4
Fair Catch Yards	0	68
Punt returns: Number-Yards-TD	12-0	15-0
Average Per Return	-2.0	-5.0
Kickoff returns: Number-Yds-TD	1-9-0	4-135-0
Average Per Return	9.0	33.8
Interceptions: Number-Yds-TD	0-0-0	0-0-0
Fumble Returns: Number-Yds-TD	1-0-0	0-0-0
Miscellaneous Yards	0	0
Possession Time	31:00	29:00
1st Quarter	7:48	7:12
2nd Quarter	9:49	5:11
3rd Quarter	9:56	5:04
4th Quarter	3:27	11:33
Third-Down Conversions	6-12	7-13
Fourth-Down Conversions	1-1	1-1
Red-Zone Scores-Chances	4-4	6-6
Touchdowns	4-4	5-6
Field goals	0-4	1-6
Sacks By: Number-Yards	2-8	1-2
27277		

PAT Kicks 2Pts Conversions

Field Goals Points off Turnover

	COMP./ATT./INT.	YARDS	ID	LONG	SACK
Jalon Daniels	20-32-0	168	0	33	1
Jason Bean	1-1-0	12	0	12	0
TOTAL	21-33-0	180	0	33	1

RUSHING STATS

	ATT.	YARDS	TD	LONG	AVG.
Devin Neal	16	59	2	11	3.7
Jalon Daniels	8	51	1	25	6.4
Torry Locklin	6	17	1	12	2.8
TOTAL	30	127	4	25	12

RECEIVING STATS

	REC.	YARDS	YAC	TD	LONG
Mason Fairchild	4	41	9	0	16
Lawrence Arnold	4	26	14	0	10
Jared Casey	4	23	12	0	11
Luke Grimm	3	48	11	0	33
Torry Locklin	2	23	21	0	20
Devin Neal	2	10	13	0	6
Kevin Terry	2	9	13	0	6
TOTAL	21	180	93	0	33

DEFENSIVE STATS

	TACKLES	SACKS-YDS	TFL-YDS	FF/FR	INT
Craig Young	8	1.0-5	1.0-5	0-0	0
Kenny Logan Jr.	6	0-0	0.5-1	0-0	0
Lonnie Phelps	5	1.0-3	1.0-3	0-0	0
Marvin Grant	5	0-0	0.5-1	0-0	0
OJ Burroughs	4	0-0	0-0	0-0	0
Rich Miller	4	0-0	0-0	0-0	0
Lorenzo McCaskill	3	0-0	0-0	0-0	0
Dylan Downing	2	0-0	0-0	0-0	0
Sam Burt	2	0-0	0-0	0-0	0
Taiwan Berryhill	2	0-0	1.0-1	0-0	0
Mello Dotson	2	0-0	0-0	0-0	0
Jereme Robinson	2	0-0	0-0	0-0	0

GAME INFORMATION

Stadium	Bill Snyder Family Stadium
Date	7 p.m., November 26, 2022
TV	FOX
Attendance	51,861
Time of Game	3:17

2023 KANSAS FOOTBALL ROCK CHALK JAYHAWK 145

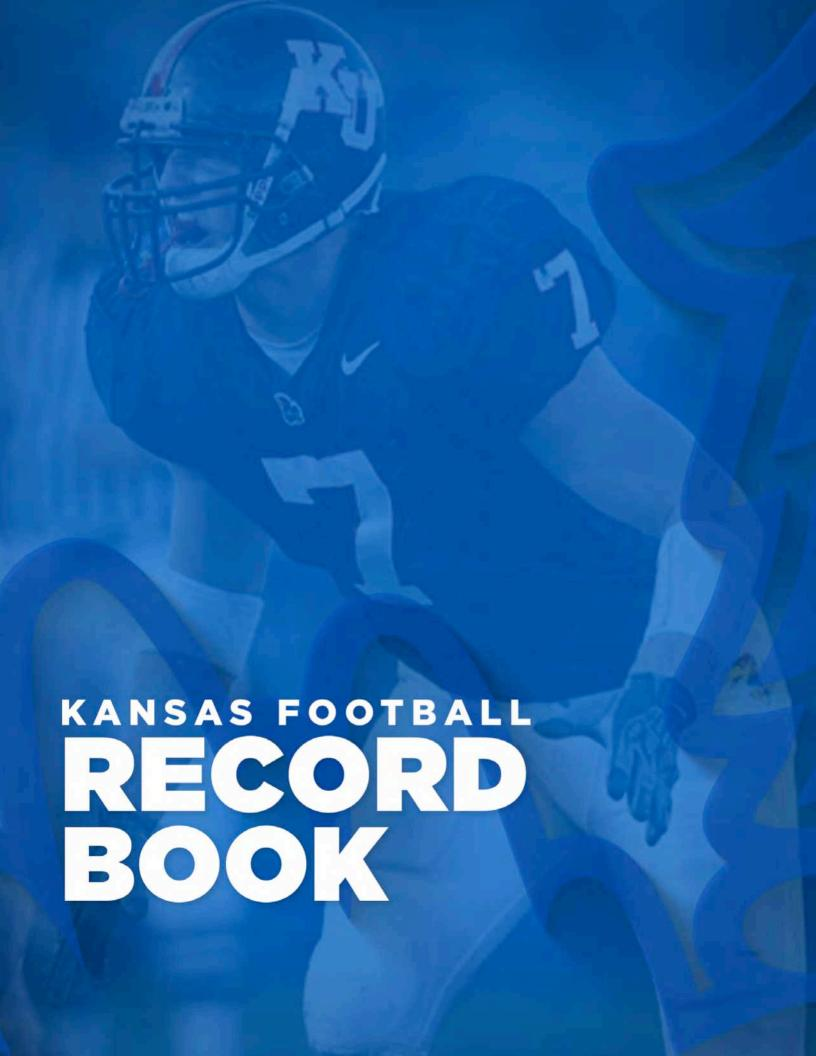
0-0

1-1

0-0



CORING SUMI		TIME					DRIVE		KU	AF
EAM TD/FG .rk Fg	QTR 1st	TIME 11:12	C. Little 37 yd	EG GOOD			10 plays, 56 yards	7.∕18	KU	
U TD	1st	8:40			r 29 yds for a TD, (O. Pier	organdos KICK)	6 plays, 75 yards,		7	
RK TD	1st	6:05			for 59 yds for a TD, (C. L.		2 plays, 68 yards,			
RK TD	1st	5:57			ton for 17 yds for a TD, (C. E		1 play, 17 yards, 0:			
RK TD	1st	0:23			TD, (C. Little KICK)	LILLIE RICK)	11 plays, 73 yards,			
RK TD	2nd	5:02		or 20 yds for a TE			8 plays, 78 yards,		·····′7	
J TD	2nd	1:18			24 yds for a TD, (Two-po	nt Conversion failed)	10 plays, 75 yards		13	
RK TD	3rd	8:43			TD, (C. Little KICK)	iii conversion idiled)	10 plays, 80 yards		13	
J TD	3rd	3:15	K. Dubillioil Id	for 2 yds for a TI	D, (O. Piepergerdes KICK)	 \	5 plays, 86 yards,		20	
U FG	4th	14:07		es 36 yd FG GOOI			8 plays, 44 yards,		23	
J TD	4th	1:05	I Daniels nass	to D Emilian for	10 yds for a TD, (O. Piep	argardas KICK)	7 plays, 48 yards,		30	
J TD	4th	0:41			a TD, (J. Daniels pass to L. Arno		4 plays, 50 yards,		38	
J TD	OT				yds for a TD, (O. Pieperg		5 plays, 25 yards	0.24	45	
RK TD	OT				TD, (C. Little KICK)	crucs riverty	2 plays, 25 yards		45	
RK TD	20T				K. Jefferson pass to J. Wilson t	or Two-Point Conversion)	2 plays, 25 yards		45	
U TD	20T				Daniels pass to J. Casey for		4 plays, 25 yards		53	
RK 2PT	30T				n for Two-Point Conversi		0 plays, 0 yards		53	
EAM STATS			KU	ARK	PASSING STA	COMP./ATT./INT.	YARDS	TD	LONG	SACK
rst Downs			31	29	Jalon Daniels	37-55-2	544	لاا 5	45	3 ACF
Rushing			5	18	Jason Bean	0-1-0	0	0	0	
Passing			25	10						0
Penalty			1	1	TOTAL	37-56-2	544	5	45	3
et Yards Rushing			59	394	RUSHING STA	TS				
Rushing Attempt			34	53		ATT.	YARDS	TD	LONG	AVG
Average Per Rus			1.7	7.6	- Devin Neal	9	29	0	7	3.2
Rushing Touchdo			2 92	5	Jalon Daniels	14	21	1	10	1.5
Yards Gained Rus			92	406	Ky Thomas	10	21 11 -2			1.1
Yards Lost Rushii	ng		33	12		1U	II	I	4	
et Yards Passing			544	287	Team	<u> </u>	-2	0	0	-2.0
Completions-Att			37-56-2	19-29-1	TOTAL	34	59	2	10	1.7
Average Per Atte			9.7	9.9	RECEIVING S	ΓΛΤς				
Average Per Com			14.7	15.1	RECEIVINGS		YARDS	YAC	TD	LONG
Passing Touchdo	WIIS		5	2	Lulu Calaum	REC.				
tal Offense Yards	VC		603 90	681 01	Luke Grimm	10	167	64	1	45
Total offense pla Average Gain Pe			90 6.7	81 8.4	Lawrence Arnold	8	119	53	0	35
Fumbles: Numbe			3-1	1-1	- Mason Fairchild	6	80	27 37	1	24
Penalties: Numbe			3-1 4-34	7-61	Torry Locklin	3	50		0	28
ints-Yards	LI IUIU3		5-206	6-222	- Ky Thomas	2	35	23	1	29
Average Yards Pe	r Punt		41.2	37.0	Devin Neal	2	23	31	0	15
Net Yards Per Pu			36.6	37.0	Jared Casey	2	23 6	0	1	4 30
Inside 20			0	2	Kevin Terry	1	30	11	0	30
50+ Yards			<u>ĭ</u>	0	Tanaka Scott	1	20	0	0	20
Touchbacks			1	0	Doug Emilien		10	0	<u>×</u> 1	10
Fair catch			1	3	Qunetin Skinner		И	1	 n	
ckoff-Yards			6-366	7-445			544	247	5	4
Average Yards Pe	er Kickoff		61.0	63.6	TOTAL	3/	544	24/	ɔ	45
Net Yards Per Kid			41.2	41.1 6	DEFENSIVE S	ZTAT				
Touchbacks			2	6	DEFENSIVES	TACKLES	CACKC ADC	TEL VDC	FF/FD	INIT
Fair Catch Yards			31	0	Distance and the second		SACKS-YDS	TFL-YDS	FF/FR	INT
Punt returns: Nui		TD	0-0-0	1-3-0	Rich Miller	11	0-0	0-0	0-0	0
Average Per Retu			0.0	3.0	Kenny Logan Jr.	10	0-0	0-0	0-0	0
Kickoff returns: N		-ID	1-7-0	2-38-0	OJ Burroughs	8	0-0	0-0	0-0	1
Average Per Retu			7.0	19.0	Taiwan Berryhill	7	0-0	0-0	0-0	0
terceptions: Number-			1-0-0	2-17-0	Jereme Robinson	6	0-0	2.0-7	0-0	0
mble Returns: Numb	er-yas-ID		1-37-0	0-0-0	Caleb Sampson	6	0-0	0.5-1	0-0	0
scellaneous Yards			70.55	0	- Marvin Grant	5	0-0	0.5-0	0-0	0
ssession Time			30:55	29:05	Mello Dotson	4	0-0	0-0	0-0	0
Quarter			5:31	9:29	Lonnie Phelps	4	0-0	1.0-4	0-0	0
d Quarter			8:38 8:56	6:22 6:04	Lorenzo McCaskill	4	0-0	0-0	0-0	0
d Quarter h Quarter			7:50	7:10	Cobee Bryant		0-0	0-0	0-1	
n Quarter nird-Down Conversior	 IC		9-17	8-15	Malcolm Lee	7 /	0-0	0-0	0-0	0
ourth-Down Conversion			9-17 1-2	8-15 0-0	iriaicollii Lee	4	U-U	U-U	U-U	U
ed-Zone Scores-Chan			1-Z 6-6	7-8	GAME INFOR	MATION				
ouchdowns	uco		5-6	6-8		MALIUN			.	. 6: ::
eld goals			1-6	1-8	Stadium				nons Bank Liber	
eid goals acks By: Number-Yard	ς		0-0	3-16	- Date			4:3	0 p.m., Decembe	
AT Kicks			4-4	6-6	- <u>TV</u>					ESP
ets Conversions			2-4	2-2	Attendance					52,84
AZ COUVERSIONS			1-1		Time of Game					4:1
eld Goals			171	1-1	Title of dutie					



RUSHING RECORDS

CAREER RECORDS

Years	Att.	Yards	Avg.	TDs
1993-96	823	3,841	4.7	41
1988-91	778	3,788	4.9	28
2010-13	798	3,592	4.6	34
1973-76	472	3,074	6.5	21
2002-05	641	2,754	4.3	13
1962-64	412	2,675	6.5	19
1968-70	518	2,659	5.1	19
1997-2000	565	2,608	4.6	22
2018-20	415	2,382	5.7	12
1992-95	422	2,248	5.3	21
2003-06	387	2,245	5.8	17
2006-09	456	2,239	4.9	23
1980-83	450	1,970	4.4	14
1950-52	343	1,914	5.6	16
1975-77	438	1,862	4.3	4
2021-Pres.	338	1,797	5.3	17
1986-88	431	1,762	4.1	8
2016-19	320	1,735	5.4	14
1975-76	355	1,664	4.7	16
2011-14	284	1,642	5.8	9
	1993-96 1988-91 2010-13 1973-76 2002-05 1962-64 1968-70 1997-2000 2018-20 1992-95 2003-06 2006-09 1980-83 1950-52 1975-77 2021-Pres. 1986-88 2016-19 1975-76	1993-96 823 1988-91 778 2010-13 798 1973-76 472 2002-05 641 1962-64 412 1968-70 518 1997-2000 565 2018-20 415 1992-95 422 2003-06 387 2006-09 456 1980-83 450 1950-52 343 1975-77 438 2021-Pres 338 1986-88 431 2016-19 320 1975-76 355	1993-96 823 3,841 1988-91 778 3,788 2010-13 798 3,592 1973-76 472 3,074 2002-05 641 2,754 1962-64 412 2,675 1968-70 518 2,659 1997-2000 565 2,608 2018-20 415 2,382 1992-95 422 2,248 2003-06 387 2,245 2006-09 456 2,239 1980-83 450 1,970 1950-52 343 1,914 1975-77 438 1,862 2021-Pres 338 1,797 1986-88 431 1,762 2016-19 320 1,735 1975-76 355 1,664	1993-96 823 3,841 4.7 1988-91 778 3,788 4.9 2010-13 798 3,592 4.6 1973-76 472 3,074 6.5 2002-05 641 2,754 4.3 1962-64 412 2,675 6.5 1968-70 518 2,659 5.1 1997-2000 565 2,608 4.6 2018-20 415 2,382 5.7 1992-95 422 2,248 5.3 2003-06 387 2,245 5.8 2006-09 456 2,239 4.9 1980-83 450 1,970 4.4 1950-52 343 1,914 5.6 1975-77 438 1,862 4.3 2021-Pres 338 1,797 5.3 1986-88 431 1,762 4.1 2016-19 320 1,735 5.4 1975-76 355 1,664

Attempts	No.	Years
 June Henley 	823	1993-96
2. James Sims	798	2010-13
Tony Sands		1988-91
4. Clark Green	641	2002-05
David Winbush	565	1997-2000
6. John Riggins	518	1968-70
7. Laverne Smith	472	1973-76
8. Jake Sharp	AEC.	2006-09
9. Kerwin Bell	450	1980-83
10. Arnold Snell	431	1986-88
W I. d		V

Touchdowns	No.	Years
 June Henley 	41	1993-96
2. James Sims	34	2010-13
3. Tony Sands	28	1988-91
4. Jake Sharp	23	2006-09
Brandon McAnderson	23	2004-07
Chip Hilleary	23	1989-92
7. David Winbush	22	1997-2000
8. Bill Whittemore	21	2002-03
L.T. Levine	21	1992-95
Laverne Smith	21	1973-76

Yards Per Carry	
(Min. 500 Att.)	5.1, John Riggins, 1968-70
	(2,659 yards on 518 attempts
(Min. 400 Att.)	6.51, Laverne Smith, 1973-76
	(3,074 yards on 472 attempts
(Min. 300 Att.)	6.51, Laverne Smith, 1973-76

(3,074 yards on 472 attempts)

Ya	rds Per Game	Avg.	Years
1.	June Henley	91.5	1993-97
	(3,841 yards in 42 games)		
2.	Tony Sands	86.1	1988-91
	(3,788 yards in 44 games)		

200-Yard Games	No.	Years
 June Henley 	5	1993-96
2. Tony Sands	3	1988-91
3. 12 tied with	1	
(Most recent: Devin	Neal (224) vs Ol	klahoma St. 2022)

10	0-Yard Games	No.	Years
1.	Tony Sands	17	1988-91
2.	James Sims	15	2010-13
3.	June Henley	13	1993-96
	Laverne Smith	13	1973-76
5.	Jon Cornish	12	2003-06
6.	Gale Sayers	11	1962-64
7.	Clark Green	9	2002-05
	Pooka Williams Jr.	9	2018-Pres.
9.	Jake Sharp	8	2006-09
10.	L.T. Levine	7	1992-95
	Kerwin Bell	7	1980-83
	Nolan Cromwell	7	1975-76
	John Riggins	7	1968-70
	Wade Stinson	7	1949-50

Yards by a Quarterback	No.	Years
 Nolan Cromwell 	1,664	1975-76
2. Chip Hilleary	1,290	1989-92
3. Bill Whittemore	1,083	2002-03
4. Bobby Douglass	1,015	1966-68

SEASON RECORDS

Yards	No.	Year
1. Jon Cornish, Sr.	1,457	2006
2. Tony Sands, Sr.	1,442	1991
3. June Henley, Sr.	1,349	1996
4. Laverne Smith, So.	1,181	1974
5. John Riggins, Sr.	1,131	1970
6. Wade Stinson, Jr.	1,129	1950
7. June Henley, Fr.	1 127	1993
8. Pooka Williams Jr., Fr.	1,125	2018
Brandon McAnderson, Sr.	1,125	2007
Gale Sayers, So.	1,125	1962
11. Nolan Cromwell, Jr.	1,124	1975
12. Kerwin Bell, Fr.	1,114	1980
13. James Sims, Jr.	1,113	2012
14. James Sims, Sr.	1,110	2013
15. Tony Sands, So.	1,109	1989
16. Devin Neal	1 090	2022
17. Pooka Williams Jr., So.	1 061	2019
18. Laverne Smith, Sr.	978	1976

Attempts	No.	Year
 June Henley, Sr. 	302	1996
2. Tony Sands, Sr.	272	1991
Jon Cornish, Sr.	250	2006
4. June Henley, Fr.	233	1993
5. James Sims, Sr.	230	2013
6. Kerwin Bell, So.	228	1980
7. James Sims, Jr.	218	2012
Nolan Cromwell, Jr.	218	1975
9. Tony Sands, So.	216	1989
David Winbush, So.	209	1998
John Riggins, Sr.	209	1970

Touchdowns		No.	Year
1.	June Henley, Sr.	17	1996
2.	Brandon McAnderson, Sr.	16	2007
3.	Chip Hilleary, Jr.	14	1991
	Wade Stinson, Jr.	14	1950
5.	June Henley, Fr.	13	1993
	Bud Laughlin, Fr.	13	1951
7.	Jake Sharp, Jr.	12	2008
	Maurice Douglas, Sr.	12	1992
	John Riggins, Sr.	12	1970
	Bobby Douglass, Sr.	12	1968
11.	Bill Whittemore, Jr.	11	2002
	L.T. Levine, Jr.	11	1994
	Tony Sands, So.	11	1989

Yards Per Carry	
(Min. 200 Att.)	5.8, Jon Cornish, 2006
	(1,457 yards on 250 attempts)
(Min. 150 Att.)	7.1, Gale Sayers, 1962
	(1,125 yards on 158 attempts)

Yaı	rds Per Game	Avg.	Year
1.	June Henley, Sr. (1,349 in 10 games)	134.9	1996
2.	Tony Sands, Sr. (1,442 in 11 games)	131.1	1991
3.	Jon Cornish, Sr. (1,457 in 12 games)	121.4	2006
4.	Wade Stinson, Jr. (1,129 in 10 games)	112.9	1950
5.	James Sims, Jr. (1,013 in 9 games)	112.6	2012

2. Tony Sands, So.	2	1989
100-Yard Games	No.	Year
 Jon Cornish, Sr. 	8	2006
Tony Sands, Sr.	8	1991
Laverne Smith, So.	7	1974
Wade Stinson, Jr.	7	1950
James Sims, Jr.	6	2012
Kerwin Bell, Fr.	6	1980

No.

Year

200-Yard Games


1. June Henley, Sr.

Consecutive 100-Ya	rd Games	
 James Sims 	6	2012
2. Tony Sands	5	1990-91*
* last game of 1990 a	and first four of 1991	
Laverne Smith	5	1975

Mo	ost Yards In Consecutiv	e Games	
1.	Tony Sands, Sr.	500	1991
	(104 vs. Colorado; 396 vs	. Missouri)	
2.	Nolan Cromwell, Jr.	481	1975
	(294 vs. Oregon State; 18	7 vs. Wisconsin)	
3.	Khalil Herbert, So.	428	2017
	(137 at Ohio; 291 vs. West	: Virginia)	

Mo	st Yards In Three Con	secutive Games	
1.	June Henley, Sr.	604	1996
	(187 vs. Ball State; 201 v	s. TCU; 216 vs. Utah)	
2.	Tony Sands, Sr.	556	1991
	(56 vs. Nebraska; 104 vs.	Colorado; 396 vs. Missoui	ri)

Yards By A QB	No.	Year
 Nolan Cromwell, Jr. 	1,124	1975
2. Bill Whittemore, Jr.	549	2002
3. Chip Hilleary, Sr.	537	1992
4. Bill Whittemore, Sr.	534	2003



TONY SANDS - Set the FBS single-game rushing record on Nov. 23, 1991 in his final game against Missouri, rushing for 396 yards. Sands' 396 yards still stands as the most rushing yards by a Jayhawk.

GΔ					
I = /\	100	u		ш	

Yards in a Half

OATTE RECORDS		
Name	Yards	Opponent, Date
 Tony Sands, Sr. 	396	vs. Missouri, 11-23-91
2. Nolan Cromwell, Jr.	294	vs. Oregon St., 9-27-75
Khalil Herbert, So.	291	vs. WVU, 9-23-17
4. Gale Sayers, So.	283	vs. Okla. St., 10-27-62
David Winbush, So.	268	vs. Colorado, 10-24-98
6. Pooka Williams Jr., Fr.	252	vs. Oklahoma, 11-17-18
7. Wade Stinson, Jr.	239	vs. Utah, 11-4-50
8. June Henley, Fr.	237	vs. Iowa St., 10-16-93
9. Laverne Smith, Jr.	236	vs. Missouri, 11-22-75
Reggie Duncan, So.	227	vs. Texas Tech, 10-6-01
11. June Henley, Sr.	226	vs. Iowa State, 11-2-96
12. Devin Neal	224	vs. Oklahoma St., 11-5-22
13. L.T. Levine, Jr.	221	vs. Missouri, 11-19-94
14. Tony Sands, So.	217	vs. Kansas St., 10-28-89
15. June Henley, Sr.	216	vs. Utah, 9-28-96
Kerwin Bell, Fr.	216	vs. Kansas St., 11-1-80
17. Tony Sands, So.	215	vs. Missouri, 11-18-89
18. James Sims, Sr	211	vs. WVU, 11-16-13
19. June Henley, Sr.	209	vs. Texas, 11-16-96
20. Tony Pierson, So.	202	at Texas Tech, 11-10-12

l	lony Sands, Sr.	240	vs. Missouri (2nd), 11-23-91
Yaı	rds in a Quarter	Yards	Game, Date
1	June Henley, Fr.	148	vs. Iowa St. (2nd), 10-16-93
Ru	shing Attempts	Att.	Game, Date
1.	Tony Sands, Sr.	58	vs. Missouri, 11-23-91
2.	June Henley, Fr.	44	vs. Texas, 11-16-93
3.	June Henley, Sr.	41	vs. Utah, 9-28-96
4.	June Henley, Sr.	40	vs. Iowa State, 11-2-96
5.	Reggie Duncan, So.	38	vs. Texas Tech, 10-6-01
	Kerwin Bell, So.	38	vs. Kansas State, 11-1-80
	Jerome Nelloms, Sr.	38	vs. Oklahoma St., 11-4-72
8.	June Henley, Fr.	37	vs. Nebraska, 11-6-93
9.	Khalil Herbert, So.	36	vs. West Virginia, 9-23-17
10.	Kerwin Bell, Fr.	35	vs. Iowa State, 10-18-80

Yards

Game, Date

Half	Att.	Game, Date
 Tony Sands, Sr. 	34	vs. Missouri (2nd), 11-23-91
Quarter	Att.	Game, Date
 Tony Sands, Sr. 	19	vs. Missouri (4th), 11-23-91

Game Yards Per Attempt

(Min. 30 attempts)	8.1, Khalil Herbert, So.,
	vs. West Virginia, 2017 (291-36)
(Min. 25)	10.5, Nolan Cromwell, Jr.,
	vs. Oregon State, 1975 (294-28)
(Min. 20)	12.9, Gale Sayers, So.,
	vs. Oklahoma State, 1962 (283-22)
(Min. 15)	15.7, Laverne Smith, Jr.,
	vs. Missouri, 1975 (236-15)

Game Touchdowns	TD	Opponent, Year
 James Sims, Fr. 	4	vs. Colorado, 2010
Jake Sharp, Jr.	4	vs. Kansas State, 2008
Brandon McAnderson, Sr.	4	vs. Nebraska, 2007
June Henley, Sr.	4	vs. TCU, 1996
Tony Sands, Sr.	4	vs. Missouri, 1991
Curtis McClinton, Sr.	4	vs. California, 1961
Charlie Black	4	vs. Washington (Mo.), 1923
8. Several with	3	
(Most Recent: Devin Nea	al. vs. Te	xas. 2021)

Yards By A QB	Yards	Opponent, Date
 Nolan Cromwell, Jr. 	294	vs. Oregon State, 9-27-75
Nolan Cromwell, Jr.	187	vs. Wisconsin, 10-4-75
Bill Whittemore, Jr.	177	vs. Tulsa, 9-28-02
4. Nolan Cromwell, Jr.	134	vs. Iowa State, 10-18-75

Lo	ngest Rush	Yards	Opponent, Date
1.	Eric Vann, Sr.	99	vs. Oklahoma, 10-4-97
	Gale Sayers, Jr.	99	vs. Nebraska, 11-9-63
3.	Gale Sayers, So.	96	vs. Okla. State, 10-27-62
4.	Walter Mack, Jr.	90	vs. Colorado, 11-15-80
5.	John Riggins, So.	83†	vs. Kansas St., 11-16-68
6.	Khalil Herbert	82†	vs. Boston College, 9-3-19
7.	Gale Sayers, Sr.	81	vs. Wyoming, 10-3-64
8.	Frank Hatchett, So.	80	vs. Okla. State, 11-12-88
	Kerwin Bell, Fr.	80	vs. Okla. State, 10-25-80
	Laverne Smith, Jr.	80	vs. Iowa State, 10-18-75
	†non-so	oring/+ lor	ngest rush by a quarterback

YEA	RLY LEADERS		
YEAR 1937	PLAYER	ATT.	YARDS 376
1937	Clarence Douglass, So. Dick Amerine, So.	72 58	277
1939	Ed Hall So	44	189
1940 1941	Ed Hall, Jr. Ray Niblo, So.	109 87	294 241
1942	Ray Evans, Jr.	111	293
1943 1944	Bob George Charlie Moffatt, So.	42 80	180 300
1945	Dick Bertuzzi, Fr.	76	360
1946	Ray Evans, Sr.	112	459
1947 1948	Forrest Griffith, So. Forrest Griffith, Jr.	86 96	483 368
1949	Bud French, Sr.	86	510
1950 1951	Wade Stinson, Jr. Bob Brandeberry, Jr.	167 136	1,129 649
1952	Charlie Hoag, Sr.	93	469
1953	Don Hess, Jr.	83 94	369
1954 1955	Bud Laughlin, Sr. John Francisco, So.	107	339 459
1956	Homer Floyd, So.	134	638
1957 1958	Homer Floyd, Jr.	127 103	505 391
1959	Homer Floyd, Sr. Curtis McClinton, So.	91	472
1960	Bert Coan, So.	73	488
1961 1962	Ken Coleman, So.	130 158	656 1,125
1963	Gale Sayers, So. Gale Sayers, Jr.	132	917
1964	Gale Savers. Sr.	122	633
1965 1966	Dan Miller, Jr. Donnie Shanklin, So.	66 182	356 732
1967	Bobby Douglass, Sr.	175	415
1968	John Riggins, So.	139	866
1969 1970	John Riggins, Jr. John Riggins, Sr.	170 209	662 1,131
1971	Delvin Williams, So.	102	509
1972 1973	Jerome Nelloms, Sr.	179 198	684
1974	Delvin Williams, Sr. Laverne Smith, So.	176	762 1,181
1975	Nolan Cromwell, Jr.	218	1,124
1976 1977	Laverne Smith, Sr.	148 162	978 655
1978	Norris Banks, Sr. Mike Higgins, Jr.	68	270
1979	Harry Sydney, Jr.	123	541
1980 1981	Kerwin Bell, Fr. Garfield Taylor, So.	228 167	1,114 728
1982	Dino Bell, So.	110	370
1983 1984	Kerwin Bell, Sr. Lynn Williams, Jr.	115 172	498 776
1985	Lynn Williams, Sr.	172	373
1986	Arnold Snell, So.	163	672
1987 1988	Arnold Snell, Jr. Tony Sands, Fr	184 103	691 480
1989	Tony Sands, Fr. Tony Sands, So.	216	1,109
1990 1991	Tony Sands, Jr. Tony Sands, Sr.	186	757 1,442
1991	Maurice Douglas, Sr.	273 198	899
1993	June Henley, Fr.	233	1,127
1994 1995	L.T. Levine, Jr. L.T. Levine, Sr.	128 156	803 841
1996	June Henley, Sr.	302	1,349
1997	Eric Vann, Sr.	196	796
1998 1999	David Winbush, So. David Winbush, Jr.	209 123	974 595
2000	David Winbush, Sr.	163	701
2001 2002	Reggie Duncan, So.	181 197	739 813
2003	Clark Green, Fr. Clark Green, So.	204	968
2004	Clark Green, So. John Randle, So.	147	572
2005 2006	Jon Cornish, Jr. Jon Cornish, Sr.	134 250	780 1,457
2007	Brandon McAnderson, Sr.	190	1,125
2008	Jake Sharp, Jr.	186	860
2009 2010	Toben Opurum, Fr. James Sims, Fr.	133 166	554 742
2011	James Sims, So.	182	727
2012 2013	James Sims, Jr. James Sims, Sr.	218 230	1,013 1,110
2014	Corev Avery, Fr.	151	631
2015	Ke'aun Kinner, Jr.	134	566 738
2016 2017	Ke'aun Kinner, Sr. Khalil Herbert, So.	140 120	738 663
2018	Pooka Williams Jr., Fr.	161	1,125
2019	Pooka Williams Jr., So.	203 72	1,061
2020 2021	Velton Gardner, So. Devin Neal, Fr.	158	325 707
2022	Devin Neal, So.	180	1,090

1,000-YARD RUSHING SEASONS



WADE STINSON, JR. 1,129 YARDS

		YARDS	
Texas Christian	15	54	0.
Denver	11	63	1
Colorado	15	91	1
Iowa State	24	119	2
Oklahoma A&M	7	116	1
Nebraska.	15	121	2
Utah	24	239	3
Qklahoma.	23	114	1
Kansas State	11	110	2
Missouri	22	102	1
TOTALC	107	1 120	14



GALE SAYERS, SO. 1,125 YARDS

	ATT.	YARDS	
Texas Christian	27	114	0.
Boston University	11	73	0.
Colorado			
lowa.State.	14	94	1
Oklahoma	9	23	0.
Oklahoma State	22	283	1
Kansas State	17	156	3
Nebraska	15	107	0.
California	12	81	1
Missouri	17	72	0
TOTALS	150	1 125	7



JOHN RIGGINS, SR. 1,131 YARDS

Washington State	ATT. 28	YARDS 125	TDS
Texas Tech		24	0
Syracuse	26	162	3
New Mexico	20	107	1
Kansas State	16	78	0
Nebraska	18	76	1
lowa_State	17	93	2
Oklahoma State	19	76	1
Colorado	13	83	1
Qklahoma	22	17.8	2
Missouri	24	129	0
TOTALS	212	1,131	12



LAVERNE SMITH, SO. 1,171 YARDS

	ATT.	YARDS	TDS
Washington State	17	119	1
Tennessee.	18	151	0
Florida State	15	102	0
Texas A&M	20	135	1
Kansas State			
Nebraska	10	25	0
Iowa State			
Oklahoma State			
Colorado			
Oklahoma	12	30	0
Missouri			
TOTALS	176	1.171	5



NOLAN CROMWELL, JR. 1,124 YARDS

	AII.	YAKUS	ID2
Washington State	5	16	0
Kentucky	9	28	1
Oregon State			
Wisconsin			
Nebraska			
Iowa State			
Oklahoma State			
Kansas State			
Oklahoma			
Colorado			
Missouri			
TOTALS			9



KERWIN BELL, FR. 1,112 YARDS

	ATT.	YARDS	TDS
Qregon	20	69	0.
Pittsburgh	14	27	0.
Louisville	21	103	1
Syracuse	32	143	1
Nebraska			
lowa.State	35	156	1
Oklahoma State	25	149	2
Kansas State	38	216	1
Qklahoma		DNP	0.
Colorado	17	157	1
Missouri	8	25	0
TOTALS	220	1 112	7



TONY SANDS, SO. & SR 1,109 & 1,454 YARDS

	ATT.	YARDS	TDS		ATT.	YARDS	TDS
Montana State	20	.102	2	Toledo	19	. 174	1
Louisville	11	. 19	0	Tulsa	27	. 157	1
Kent_State	22	.146	2	New Mexico State.	19	. 105	0
Baylor	9	.52	0	Virginia	27	. 137	0
Qklahoma	21	. 63	0	Kansas State	13	. 29	0
lowa,State	11	. 43	1	lowa.State	23	.106	1
Colorado	. 22	. 115	1	Oklahoma	21	. 88	0
Kansas State	31	217	2	Oklahoma.State	30	.102	1
Oklahoma State	14	54	0	Nebraska	11	.56	0.
Nebraska	. 26	.86	0	Colorado	25	104	1
Missouri	29	215	3	Missouri	58	396	4
TOTALS	216	1 100	11	TOTALS	273	1.454	9



JUNE HENLEY, FR. & SR 1,127 & 1,349 YARDS

	ATT.	YARDS	TDS		ATT.	YARDS	TDS
Florida State		.45	0	Ball_State	28	. 187	3
Western Carolina	12	.61	2	TCU	31	. 201	4
Michigan State]]	.42	1	Utah	41	. 216	2
Utah	10	.46	0	Qklahoma	27	.63	2
Colorado State	12	.36	1	Texas Tech	22	.43	0
Kansas State	13	.60	0	Colorado	26	.80	1
Iowa State	27	. 237	3	Nebraska	DNP.		
Qklahoma	32	. 178	1.	Iowa State	40	. 226	3
Oklahoma_State	20	93	0	Kansas State	19	.42	0
Nebraska	37	148	1	Texas	44	.209	2
Colorado	18	63	1	Missouri	24	82	0
Missouri	32	118	2	TOTALS	302	1,349	17
TOTALS	233	1.127	12				



CORNISH, SR. 1,457 YARDS

	ATT.	YARDS	TDS
Northwestern State	13	140	1
Louisiana Monroe	23	103	0.
Toledo.	20	89	0.
South Florida	26	105	1
Nebraska.	31	145	1
Texas A&M	23	128	0.
Oklahoma State	10	55	0.
Baylor	24	196	2
Colorado	23	08	0.
Iowa State	17	89	0.
Kansas State	25	201	2
Missouri	15	126	1
TOTALS	250	1.457	8



BRANDON MCANDERSON, SR. 1,126 YARDS

	ATT.	YARDS	TDS
Central Michigan	. 16	110	0
Southeastern Louisiana		60	2
Toledo.	12	52	2
Florida International	. 13	105	2
Kansas State	12	81	0
Baylor	10	53	1
Colorado		44	0
Texas A&M	21	183	2
Nebraska			
Oklahoma State	25	132	2.
lowa.State	9	7.0	0
Missouri			
Virginia Tech	15	75	0
TOTALC	100	1126	17



JAMES SIMS, JR. & SR 1,013 & 1,110 YARDS 2012 & 2013

	ATT.	YARDS	TDS		ATT.	YARDS	TDS
Northern Illinois	18	. 91	2	South Dakota	16	94	2
Kansas State	28	. 115	1	Rice	19	109	0
Oklahoma State	27	138	11	Louisiana Tech	20	.78	0.
Oklahoma	28	102	11	Jexas Tech	9	.28	0.
Texas	28	.176	0	TCU	23	.81	0.
Baylor	21	126	11	Oklahoma	23	129	2.
Texas Tech	30	127	2	Baylor	. 19	.7.0	0.
Jowa State	20	.81	0	Texas.	15	48	0.
West Virginia	18	57	1	Oklahoma State	21	66	0.
TOTALS	218	1,013	9	West Virginia	. 22	211	3
				Iowa State	21	114	0.
				Kansas State	22	82	0



POOKA WILLIAMS, FR. & SO 1,125 & 1,061 YARDS

	ATT.	YARDS	TDS		ATT.	YARDS	TDS
Central Michigan	. 14	. 125	2	Coastal Carolina	22	. 99	0
Rutgers	. 19	163	1	Boston College	22	. 121	1
Baylor	14	89	0	West Virginia	. 15	.76	0
Oklahoma State	13.	97	1	TCU		12	0
West Virginia	12	65	0	Oklahoma	. 23	137	0
Texas Tech	. 16	. 81	0	Texas	25	. 190	2
TCU	. 11	33	0	Texas Tech	21	69	0
Iowa State	. 17	58	0	Kansas State	14	61	0
Kansas State	14	59	0	Oklahoma State	. 12	26	0
Qklahoma	15	252	2	Iowa State	19	15.4	0
Texas	16	103	1	Baylor	22	116	0
TOTALS	161	1,125	7	TOTALS	203	1,061	3



DEVIN NEAL, SO. 1,090 YARDS

2022

		TDS
4	108	2
10	42	2
14	54	0
9	54	0
12	75	0
15	88	0
12	84	1
10	32	1
32	224	1
24	190	0
13	51	0
16	59	2
9	29	0
180	1,090	9
	4 10 14 9 12 15 12 10 32 24 13 16 9	10 42 14 54 9 54 12 75 15 88 12 84 10 32 32 224 190 13 51 16 59 9 29

100-YARD RUSHING GAMES

S.	PLAYER Ken Coleman, So.	OPPONENT Rice	DATE Dec. 16, 1961	103	Garfield Taylor, So. E.J. Jones, Jr.	Missouri Iowa State	Nov. 21, 1981 Nov. 6, 1982	107 103	Clark Green, Sr. Jon Cornish, Jr.	Florida Atlantic Appalachian St.	Sept. 3, Sept. 10,
	Gale Sayers, So.	Texas Christian	Sept. 22, 1962	114	Kerwin Bell, Sr.	Kansas State	Oct. 15, 1983	111	Jon Cornish, Jr.	Texas Tech	Oct. 1,
	Gale Sayers, So.	Colorado	Oct. 6, 1962	103	Robert Mimbs, So.	Colorado	Nov. 5, 1983	125	Clark Green, Sr.	Missouri	Oct. 29,
3	Roger McFarland, Sr. Gale Sayers, So.	lowa State Oklahoma State	Oct. 13, 1962 Oct. 27, 1962	150	Robert Mimbs, Jr. Lvnn Williams, Jr.	Wichita State Kansas State	Sept. 8, 1984 Oct. 13, 1984	100 101	Clark Green, Sr. Jon Cornish, Jr.	Nebraska Nebraska	Nov. 5, Nov. 5,
)	Gale Sayers, So.	Kansas State	Nov. 3, 1962	120	Lynn Williams, Jr.	Colorado	Nov. 3, 1984	101	Jon Cornish, Jr.	Houston	Dec. 23,
,	Gale Sayers, So.	Nebraska	Nov. 10, 1962	100	Arnold Snell, Fr.	Kansas State	Oct. 19, 1985	140	Jon Cornish, Sr.	Northwestern St.	Sept. 2,
	Arman Baughman, So.	California	Nov. 17, 1962	168	Arnold Snell, So.	Indiana State	Sept. 27, 1986	103	Jon Cornish, Sr.	Louisiana Monroe	Sept. 9,
	Gale Sayers, Jr.	Syracuse	Sept. 28, 1963	124	Arnold Snell, Jr.	Kansas State	Nov. 7, 1987	105	Jon Cornish, Sr.	South Florida	Sept. 23,
	Gale Sayers, Jr.	Oklahoma	Oct. 19, 1963	100	Arnold Snell, Jr.	Oklahoma State	Nov. 14, 1987	145	Jon Cornish, Sr.	Nebraska	Sept. 30,
	Gale Sayers, Jr.	Oklahoma State	Oct. 26, 1963	122	Tony Sands, Fr.	Kansas State	Nov. 5, 1988	128	Jon Cornish, Sr.	Texas A&M	Oct. 7, 1
	Steve Renko, So.	Oklahoma State	Oct. 26, 1963	112	Frank Hatchett, So.	Oklahoma State	Nov. 12, 1988	196	Jon Cornish, Sr.	Baylor	Oct. 21, 1
	Gale Sayers, Jr.	Nebraska	Nov. 9, 1963	177	Tony Sands, Fr.	Oklahoma State	Nov. 12, 1988	201	Jon Cornish, Sr.	Kansas State	Nov. 18, 1
	Gale Sayers, Sr.	Wyoming	Oct. 3, 1964	102	Tony Sands, So.	Montana State	Sept. 2, 1989	126	Jon Cornish, Sr.	Missouri	Nov. 25,
	Ron Oelschlager, Sr.	Iowa State	Oct. 10, 1964	146	Tony Sands, So.	Kent State	Sept. 16, 1989	110	B. McAnderson, Sr.	Central Michigan	Sept. 1,
	Gale Sayers, Sr.	Kansas State	Oct. 31, 1964	115	Tony Sands, So.	Colorado	Oct. 21, 1989	106	Jake Sharp, So.	Central Michigan	Sept. 1,
	Daniel Miller, Jr. Donnie Shanklin, So.	Missouri Texas Tech	Nov. 20, 1965 Sept. 17, 1966	217 215	Tony Sands, So.	Kansas State Missouri	Oct. 28, 1989 Nov. 18, 1989	127 105	Jake Sharp, So. B. McAnderson, Sr.	Toledo FIU	Sept. 15, Sept. 22,
	Donnie Shanklin, So.	Kansas State	Oct. 29, 1966	169	Tony Sands, So. Tony Sands, Jr.	lowa State	Oct. 6, 1990	110	Jake Sharp, So.	Baylor	Oct. 13,
	Bobby Douglass*, Jr.	Kansas State	Nov. 4, 1967	103	Chip Hilleary*, So.	Kansas State	Oct. 27, 1990	183	B. McAnderson, Sr.	Texas A&M	Oct. 15,
	Donnie Shanklin, Sr.	Indiana	Sept. 28, 1968	120	Chaka Johnson, So.	Nebraska	Nov. 10, 1990	119	B. McAnderson, Sr.	Nebraska	Nov. 3,
	John Riggins, So.	Colorado	Nov. 2, 1968	123	Tony Sands, Jr.	Missouri	Nov. 17, 1990	132	B. McAnderson, Sr.	Oklahoma State	Nov. 10,
	Bobby Douglass*, Sr.	Colorado	Nov. 2, 1968	105	Chaka Johnson, So.	Miccouri	Nov 17 1990	118	Jake Sharp, Jr.	Colorado	Oct. 11,
	John Riggins, So.	Kansas State	Nov. 16, 1968	174	Tony Sands, Sr.	Toledo	Sept. 7, 1991	103	Jake Sharp, Jr.	Oklahoma	Oct. 18,
-	Ron Jessie, Jr.	Missouri	Nov. 22, 1969	157	Tony Sands, Sr.	Tulsa	Sept. 14, 1991	181	Jake Sharp, Jr.	Kansas State	Nov. 1,
	John Riggins, Sr.	Oklahoma	Nov. 14, 1970	105	Tony Sands, Sr.	New Mexico St.	Sept. 21, 1991	123	Jake Sharp, Sr.	No. Colorado	Sept. 5,
	John Riggins, Sr.	Missouri	Nov. 21, 1970	106	Tony Sands, Sr.	Iowa State	Oct. 19, 1991	104	Jake Sharp, Sr.	UTEP	Sept 12,
	John Riggins, Sr.	Washington St.	Sept. 12, 1970	137	Tony Sands, Sr.	Virginia	Oct. 5, 1991	109	Toben Opurum, Fr.	So. Mississippi	Sept. 26,
	John Riggins, Sr.	Syracuse	Sept. 26, 1970	102	Tony Sands, Sr.	Oklahoma State	Nov. 2, 1991	101	James Sims, Fr.	Georgia Tech	Sept. 11,
	John Riggins, Sr.	New Mexico	Oct. 3, 1970	104	Tony Sands, Sr.	Colorado	Nov. 16, 1991	115	James Sims, Fr.	New Mexico St.	Sept. 25,
	Jerome Nelloms, Jr.	Washington St.	Sept. 11, 1971	396	Tony Sands, Sr.	Missouri	Nov. 23, 1991	123	James Sims, Fr.	Colorado	Nov. 6,
	Delvin Williams, So.	Florida State	Sept. 25, 1971	113	Chip Hilleary, So.	California	Sept. 24, 1992	104	James Sims, So.	McNeese State	Sept. 3
	Delvin Williams, So.	Kansas State	Oct. 9, 1971	127	Maurice Douglas, Sr.	Kansas State	Oct. 10, 1992	117	James Sims, So.	Northern Illinois	Sept. 10
-	Jerome Nelloms, Jr.	Oklahoma State	Oct. 30, 1971	115	Maurice Douglas, Sr.	Oklahoma	Oct. 24, 1992	101	Brandon Bourbon, Fr.	Texas Tech	0ct. Nov. 12
	Delvin Williams, Jr. Robert Miller, So.	Wyoming	Sept. 23, 1972 Oct. 28, 1972	110 101	Monte Cozzens, Sr.	Oklahoma Oklahoma Stato	Oct. 24, 1992 Nov. 2, 1992	109	Darrian Miller, Fr. Taylor Cox, So.	Baylor South Dakota St.	
	Jerome Nelloms, Sr.	lowa State Oklahoma State	Nov. 4, 1972	103	Monte Cozzens, Sr. Maurice Douglas, Sr.	Oklahoma State Colorado	Nov. 16, 1992	124	Tony Pierson, So.	South Dakota St.	Sept. 1 Sept. 1
	Delvin Williams, Sr.	Minnesota	Sept. 29, 1973	180	Maurice Douglas, Sr.	Missouri	Nov. 23, 1992	120	Tony Pierson, So.	Rice	Sept. 8
	Delvin Williams, Sr.	Kansas State	Oct. 13, 1973	115	L.T. Levine, So.	Kansas State	Oct. 9, 1993	115	James Sims, Jr.	Kansas State	Oct. 6,
	Robert Miller, Jr.	NC State	Dec. 17, 1973	237	June Henley, Fr.	lowa State	Oct. 16, 1993	138	James Sims, Jr.	Oklahoma State	Oct. 13
-	Laverne Smith, So.	Washington St.	Sept. 14, 1974	178	June Henley, Fr.	Oklahoma	Oct. 23, 1993	102	James Sims, Jr.	Oklahoma	Oct. 20,
	Robert Miller, Sr.	Washington St.	Sept. 14, 1974	148	June Henley, Fr.	Nebraska	Nov. 6, 1993	176	James Sims, Jr.	Texas	Oct. 27,
	Laverne Smith, So.	Tennessee	Sept. 21, 1974	118	June Henley, Fr.	Missouri	Nov. 20, 1993	126	James Sims, Jr.	Baylor	Nov. 3,
	Laverne Smith, So.	Florida State	Sept. 28, 1974	119	Mark Sanders, Fr.	Missouri	Nov. 20, 1993	127	James Sims, Jr.	Texas Tech	Nov. 10,
	Robert Miller, Sr.	Florida State	Sept. 28, 1974	117	June Henley, So.	Houston	Sept. 1, 1994	202	Tony Pierson, So.	Texas Tech	Nov. 10,
	Laverne Smith, So.	Texas A&M	Oct. 5, 1974	118	June Henley, So.	Texas Christian	Sept. 17, 1994	109	James Sims, Sr.	Rice	Sept. 14
	Robert Miller, Sr.	Texas A&M	Oct. 5, 1974	135	Mark Sanders, So.	Iowa State	Oct. 15, 1994	129	James Sims, Sr.	Oklahoma	Oct. 19,
	Laverne Smith, So.	Kansas State	Oct. 12, 1974	161	L.T. Levine, Jr.	Oklahoma State	Oct. 29, 1994	211	James Sims, Sr.	West Virginia	Nov. 16
	Laverne Smith, So.	Oklahoma State	Nov. 2, 1974	221	L.T. Levine, Jr.	Missouri	Nov. 19, 1994	114	James Sims, Sr.	Iowa State	Nov. 13,
	Laverne Smith, So.	Colorado	Nov. 9, 1974	134	L.T. Levine, Sr.	Texas Christian	Sept. 14, 1995	121	De'Andre Mann, Jr.	SEMO	Sept. 6
	Nolan Cromwell*, Jr.	Oregon State	Sept. 27, 1975	160	June Henley, Jr.	Texas Christian	Sept. 14, 1995	103	Corey Avery, Fr.	Iowa State	Nov. 8,
	Nolan Cromwell*, Jr.	Wisconsin	Oct. 4, 1975	105	L.T. Levine, Sr.	Houston	Sept. 23, 1995	101	Tony Pierson, Sr.	Iowa State	Nov. 8,
	Nolan Cromwell*, Jr.	Iowa State	Oct. 18, 1975	137	June Henley, Jr.	Colorado	Oct. 7, 1995	157	Ke'aun Kinner, Jr.	S. Dakota St.	Sept. 5
	Laverne Smith, Jr.	Iowa State	Oct. 18, 1975	116	L.T. Levine, Sr.	Iowa State	Oct. 14, 1995	113	Ke'aun Kinner, Jr.	Memphis	Sept. 12
	Nolan Cromwell*, Jr.	Kansas State	Nov. 1, 1975	101 100	L.T. Levine, Sr.	Oklahoma	Oct. 21, 1995	107	De'Andre Mann, Sr.	Texas Tech Oklahoma State	Oct. 17 Oct. 22
	Nolan Cromwell*, Jr. Dennis Wright, Jr.	Colorado Missouri	Nov. 15,1975 Nov. 22, 1975	187	L.T. Levine, Sr.	Missouri Ball State	Nov. 4, 1995	152	Ke'aun Kinner, Sr. Ke'aun Kinner, Sr.	lowa State	
	Norris Banks, So.	Missouri	Nov. 22, 1975 Nov. 22, 1975	201	June Henley, Sr.	Texas Christian	Aug. 29, 1996 Sept. 14, 1996	137		Ohio	Nov. 12
	Laverne Smith, Jr.	Missouri	Nov. 22, 1373	216	June Henley, Sr. June Henley, Sr.	Utah	Sept. 14, 1996 Sept. 28, 1996	291	Khalil Herbert, So. Khalil Herbert. So.	West Virginia	Sept. 16 Sept. 23
	Nolan Cromwell*, Sr.	Oregon State	Nov. 22, 1975 Sept. 4, 1976	226	June Henley, Sr.	Iowa State	Nov. 2, 1996	125	Pooka Williams Jr.,	Central Michigan	Sept. 23 Sept. 8
	Laverne Smith, Sr.	Washington St.	Sept. 11. 1976	209	June Henley, Sr.	Texas	Nov. 16, 1996	163	Pooka Williams Jr.,	Rutgers	Sept. 15
	Laverne Smith, Sr.	Wisconsin	Oct. 2, 1976	137	Eric Vann, Sr.	Missouri	Sept. 13, 1997	252	Pooka Williams Jr.,	Oklahoma	Nov 17
	Nolan Cromwell*, Sr.	Wisconsin	Oct. 2, 1976	137	Eric Vann, Sr.	Oklahoma	Oct. 4, 1997	103	Pooka Williams Jr.,	Texas	Nov. 23
	Laverne Smith, Sr.	Colorado	Nov. 13, 1976	126	Eric Vann, Sr.	Iowa State	Nov. 1, 1997	121	Pooka Williams Jr., So.	Boston College	Nov. 23 Sept. 13
	Mark Vicendese, So.	Missouri	Nov. 20, 1976	268	David Winbush, So.	Colorado	Oct. 24, 1998	187	Khalil Herbert, Jr.	Boston College	Sept. 13
	Laverne Smith, Sr.	Missouri	Nov. 20, 1976	131	David Winbush, So.	North Texas	Nov. 7, 1998	137	Pooka Williams Jr., So.	Oklahoma	Oct. 5
	Billy Campfield, Sr.	Oklahoma State	Oct. 22, 1977	134	David Winbush, Jr.	CS Northridge	Sept. 11, 1999	190	Pooka Williams Jr., So.	Texas	Oct. 19 Nov. 23
	Max Ediger, Jr.	Kansas State	Nov. 5, 1977	101	Mitch Bowles, Sr.	Kansas State	Oct. 9, 1999	154	Pooka Williams Jr., So.	Iowa State	Nov. 23
	Harry Sydney, So.	Oklahoma	Oct. 14, 1978	106	Moran Norris, Jr.	Missouri	Oct. 23, 1999	116	Pooka Williams Jr., So.	Baylor	Nov. 30 Nov. 28,
	Harry Sydney, Jr.	North Texas	Sept. 29, 1979	111	David Winbush, Jr.	Baylor	Nov. 6, 1999	100	Amauri Pesek-Hickson, F		Nov. 28,
	Walter Mack, So.	North Texas	Sept. 29, 1979	118	Moran Norris, Jr.	Oklahoma State	Nov. 13, 1999	100	Jason Bean*, So.	Coastal Carolina	Sept. 10
	Harry Sydney, Jr.	Iowa State	Oct. 20, 1979	120	David Winbush, Sr.	Texas Tech	Oct. 28, 2000	107	Devin Neal, Fr.	Duke	Sept. 25
	Harry Sydney, Jr.	Kansas State	Nov. 3, 1979	227	Reggie Duncan, So.	Texas Tech	Oct. 6, 2001	100	Devin Neal, Fr.	Oklahoma	Oct. 23
	Mike Higgins, Sr.	Kansas State	Nov. 3, 1979	168 131	Reggie Duncan, So. Clark Green, Fr.	Wyoming SMS	Nov. 24, 2001	143	Devin Neal, Fr.	Texas	Nov. 13
	Kerwin Bell, So. Kerwin Bell, So.	Louisville Syracuse	Sept. 27, 1980 Oct. 4, 1980	131 177	Bill Whittemore*, Jr.		Sept. 14, 2002 Sept. 28, 2002	130	Devin Neal, So. Jalon Daniels*, Jr.	Tennessee Tech Houston	Sept. 2, Sept. 17,
	Kerwin Bell, So. Kerwin Bell, So.	Syracuse Iowa State	Oct. 4, 1980 Oct. 18, 1980	121	Bill Whittemore*, Jr. Bill Whittemore*, Jr.	Tulsa Colorado	Sept. 28, 2002 Oct. 12, 2002	224	Devin Neal, So.	Oklahoma State	
	Kerwin Bell, So. Kerwin Bell, So.	Oklahoma State	Oct. 18, 1980 Oct. 25, 1980	160	Clark Green, Fr.	Oklahoma State	Nov. 16, 2002	190	Devin Neal, So. Devin Neal, So.	Texas Tech	Nov. 5, Nov. 12,
	Kerwin Bell, So. Kerwin Bell, So.	Kansas State	Nov. 1, 1980	117	Clark Green, So.	UNLV UNLV	Sept. 6, 2003		dicates quarterback	IENGS IEUII	INUV. IZ,
	Garfield Taylor, Fr.	Oklahoma	Nov. 8, 1980	108	Clark Green, So.	Jacksonville St.	Sept. 20, 2003	- 1110	arcates qualiter back		
	Walter Mack, Jr.	Colorado	Nov. 15, 1980	103	Clark Green, So.	Colorado	Oct. 11, 2003				
	Kerwin Bell, So.	Colorado	Nov. 15, 1980	103	John Randle, So.	Toledo	Sept. 11, 2004				
	Garfield Taylor, So.	Kentucky	Sept. 19, 1981	105	John Randle, So.	Nebraska	Oct. 2, 2004				
	Frank Seurer*, So.	Iowa State	Nov. 7, 1981	105	John Randle, So.	Kansas State	Oct. 9, 2004				
	Garfield Taylor, So.	Colorado	Nov. 14, 1981	118	Clark Green, Jr.	Missouri	Nov. 20, 2004				

CAREER PASSING LEADERS



YEAR	G	ATT	CMP	PCT	YARDS	TDS	INT	LONG
2006	3	24	14	58.3	204	3	3	42 Colorado
2007	13	446	276	61.9	3,486	33	7	82 Oklahoma St.
2008	13	495	329	66.5	3,888	32	13	69 Oklahoma
2009	12	496	313	63.1	3,616	22	10	74 Missouri
TOTALS	41	1,461	932	63.3	11,194	90	33	82 OKLAHOMA ST.



YEAR	G	ATT	CMP	PCT	YARDS	TDS	INT	LONG
1984	11	239	136	56.9	1,682	9	6	87 Missouri
1985	12	408	227	55.6	2,995	15	11	65 Vanderbilt
TOTALS	23	647	363	56.1	4.677	24	17	87 MISSOURI



FRANK SEURER 6,410 YARDS 1980-83

YEAR	G	ATT	CMP	PCT	YARDS	TDS	INT	LONG
1980	10	146	64	43.8	797	5	11	72 Colorado
1981	11	176	89	50.5	1,199	4	11	62 Colorado
1982	10	259	127	49.0	1,625	7	15	80 Oklahoma St.
1983	11	353	187	53.0	2,789	14	19	74 USC
TOTALS	42	934	467	50.0	6.410	30	56	80 OKLAHOMA ST.



CHIP HILLEARY 4,598 YARDS 1989-92

YEAR	G	ATT	CMP	PCT	YARDS	TDS	INT	LONG
1989	5	9	2	22.0	18	0	0	16 Oklahoma
1990	11	224	129	57.6	1,730	7	11	72 Oklahoma St.
1991	11	188	98	52.1	1,267	6	5	50 Nebraska
1992	11	215	106	49.3	1,583	12	11	66 Colorado
TOTALS	38	636	335	52.7	4.598	25	27	72 OKLAHOMA ST.



KELLY DONOHOE 5,382 YARDS

YEAR	G	ATT	CMP	PCT	YARDS	TDS	INT	LONG
1986	3	87	48	55.2	432	0	7	29 Missouri
1987	9	144	72	50.2	981	3	12	98 Colorado
1988	11	258	131	50.8	1,844	9	13	89 Nebraska
1989	11	256	141	55.1	2,125	12	13	80 Nebraska
TOTALS	34	745	392	52.6	5,382	24	45	98 COLORADO



YEAR	G	ATT	CMP	PCT	YARDS	TDS	INT	LONG
2002	9	305	151	49.5	1,666	11	6	39 UNLV
2003	10	263	159	60.5	2,385	18	6	74 Northwestern
TOTALS	19	568	310	54.5	4,051	29	12	74 NORTHWESTERN



DAVID JAYNES 5,132 YARDS

YEAR	G	ATT	CMP	PCT	YARDS	TDS	INT	LONG
1971	6	137	64	46.7	748	7	8	50 Kansas State
1972	11	287	153	53.3	2,253	15	21	61 Colorado
1973	11	330	172	52.1	2,131	13	9	57 Oklahoma
TOTALS	28	754	389	51.6	5,132	35	38	61 COLORADO



JALON DANIELS 3,592 YARDS

YEAR	G	ATT	CMP	PCT	YARDS	TDS	INT	LONG
2020	7	152	76	50.0	718	1	4	48 TCU
2021	6	117	81	69.2	860	7	3	44 TCU
2022	9	230	152	66.1	2,014	18	4	73 Duke
TOTALS	22	309	499	61.9	3.592	26	11	73 DUKE



YEAR	G	ATT	CMP	PCT	YARDS	TDS	INT	LONG
2016	9	156	93	59.6	959	6	6	95 Kansas State
2017	8	185	101	54.6	1,108	4	7	60 Kansas State
2018	4	47	34	72.3	304	3	1	31 Oklahoma State
2019	12	371	226	60.9	2,664	24	11	75 West Virginia
TOTALS	33	759	454	59.8	5,035	37	25	95 KANSAS STATE



YEAR	G	ATT	CMP	PCT	YARDS	TDS	INT	LONG
1999	12	263	135	51.3	1,599	12	7	77 Nebraska
2000	11	306	140	45.8	1,963	10	11	77 Oklahoma
TOTALS	22	560	275	48 3	3 562	22	10	77 NFR /OKI A

ECORDS

400-Yard Passing Games

Carter Stanley
Six Players With One

300-Yard Passing Games

Todd Reesing

(Most recent: Carter Stanley vs. Texas Tech, 2019)

Todd Reesing

No.

No.

18

Years

2006-09

2016-19

Years 2006-09

2015

PA	5511	
CAREER RECO)DDC	
CAREER RECO	Yards	Years
Todd Reesing	11,194	2006-09
2. Frank Seurer	6,410	1980-83
Kelly Donohoe	5,382	1986-89
 David Jaynes Carter Stanley 	5,132 5,035	1971-73 2016-19
 Carter Stanley Mike Norseth 	4,677	1984-85
7. Chip Hilleary	4,598	1989-92
8. Bill Whittemore	4,051	2002-03
9. Jalon Daniels	3,592	2020-Pres.
 Dylen Smith Jordan Webb 	3,562 3,079	1999-2000
 Jordan Webb Adam Barmann 	3,079	2010-11 2003-06
13. Bobby Douglass	3,020 2,817	1966-68
14. Montell Cozart	2,755	2013-16
15. Zac Wegner	2,640	1995-99
16. Jason Bean	2,532	2021-22
17. Ryan Willis18. Asheiki Preston	2,530 2,401	2015-16 1991-94
19. Mike Orth	2,401	1983-84, 86-87
20. Ray Evans	2,368	1941-42, 46-47
Completions 1. Todd Reesing	No. 932	Years 2006-09
Frank Seurer	467	1980-83
Carter Stanley	354	2016-19
Kelly Donohoe	392	1986-89
David Jaynes	389	1971-73
6. Mike Norseth	363	1984-85
7. Chip Hilleary 8. Peyton Bender	335 331	1989-92 2017-18
9. Bill Whittemore	310	2002-03
10. Jalon Daniels	309	2020-Pres.
Attomate	No	Vones
Attempts 1. Todd Reesing	No. 1,461	Years 2006-09
Frank Seurer	934	1980-83
Carter Stanley	759	2016-19
4. David Jaynes	754	1971-73
5. Kelly Donohoe	745	1986-89
 Mike Norseth Chip Hilleary 	647 636	1984-85 1989-92
8. Peyton Bender	594	2017-18
9. Dylen Smith	569	1999-2000
10. Bill Whittemore	568	2002-03
Touchdown Passes	No.	Years
Todd Reesing	90	2006-09
Carter Stanley	37	2016-19
David Javnes	35	1971-73
4. Frank Seurer	30	1980-83
5. Bill Whittemore	29	2002-03
6. Jalon Daniels7. Chip Hilleary	26 25	2020-Pres. 1989-92
8. Kelly Donohoe	24	1986-89
Mike Norseth	24	1984-85
10. Peyton Bender	23	2017-18
Daveantana (min 700	\att\ Det	Vones
Percentage (min. 300 1. Todd Reesing	att.) Pct. 63.3 (932-of-1,461)	Years 2006-09
Mark Williams	62.5 (195-of-312)	1994-95
3. Jalon Daniels	61.9 (309-of-499)	2020-Pres.
4. Jordan Webb	60.6 (300-of-495)	2010-11
5. Carter Stanley	59.8 (454-of-759)	2016-2019
6. Jason Bean7. Asheiki Preston	59.4 (189-of-318) 58.1 (185-of-318)	2021-22
		1990-94
		2007 OC
8. Adam Barmann	56.2 (296-of-527)	2003-06 1984-85
		2003-06 1984-85 2015-16
Adam Barmann Mike Norseth Ryan Willis	56.2 (296-of-527) 56.1 (363-of-647)	1984-85
Adam Barmann Mike Norseth Ryan Willis Yards Per Game	56.2 (296-of-527) 56.1 (363-of-647) 54.6 (236-of-432)	1984-85 2015-16
 Adam Barmann Mike Norseth Ryan Willis Yards Per Game 273.0 - Todd Rees 	56.2 (296-of-527) 56.1 (363-of-647) 54.6 (236-of-432) ing (41 games), 2006-09	1984-85 2015-16
 Adam Barmann Mike Norseth Ryan Willis Yards Per Game 273.0 - Todd Rees 213.2 - Bill Whitter 	56.2 (296-of-527) 56.1 (363-of-647) 54.6 (236-of-432)	1984-85 2015-16
 Adam Barmann Mike Norseth Ryan Willis Yards Per Game 273.0 - Todd Rees 213.2 - Bill Whitter 	56.2 (296-of-527) 56.1 (363-of-647) 54.6 (236-of-432) ing (41 games), 2006-09 nore (19 games), 2002-0	1984-85 2015-16

l.	10dd Reesing	Ιδ	2006-09
2.	Mike Norseth	4	1984-85
	Frank Seurer	4	1980-83
	Carter Stanley	4	2016-19
5.	Peyton Bender	3	2017-18
J.		3	
	David Jaynes	3	1971-73
201	Novel Dessine Comes	No	Venue
	D-Yard Passing Games	No.	Years
1.	Todd Reesing	32	2006-08
2.	Carter Stanley	13	2016-19
	Bill Whittemore	13	2002-03
4.	Mike Norseth	12	1984-85
	Frank Seurer	12	1980-83
ċ			
6.	Kelly Donohoe	10	1986-89
	David Jaynes	10	1971-73
8.	Jalon Daniels	8	2020-Pres.
	Adam Barmann	8	2003-06
Mo	st Career Yards vs. One (Opponent	
	35 - Todd Reesing (4 game		ri 2006-09
1,20	55 Toda Reesing (4 game	3) 13.1113300	111, 2000 03
		D	
	secutive Games Compl		
42 -	- Frank Seurer (10 games	in 1980, 11 ga	ames in 1981,
	10 games in 1982 and 11 g	games in 198	3)
		*	
Mo	st Consecutive Games W	ith a TD Pag	ce /
24 .	- Todd Reesing (last five		07, all 15 garries
	in 2008 and first six gam	ies in 2009)	
-	A CON DECODE		
SE	EASON RECORD	5	
Tot	al Yards	Yards	Year
1.	Todd Reesing, Jr.	3.888	2008
	Todd Deceing, Jr.		
2.	Todd Reesing, Sr.	3,616	2009
3. 4.	Todd Reesing, So.	3,486	2007
	Carter Stanley, Sr.	2,664	2019
5.	Mike Norseth, Sr.	2,995	1985
6.	Frank Seurer, Sr.	2,789	1983
7.	Bill Whittemore, Sr.	2,385	2003
	David Javaan Ja	2,303	
8.	David Jaynes, Jr.	2,253	1972
9.	David Jaynes, Sr.	2,131	1973
10.	Kelly Donohoe, Sr.	2.125	1989
11.	Jalon Daniels	2,014	2022
12.	Dylen Smith, Sr.	1,963	2000
13.	Mark Williams, Sr.	1,957	1995
			1993
14.	Peyton Bender, Sr.	1,894	2018
15.	Jordan Webb, So.	1,884	2011
16.	Kelly Donohoe, Jr.	1,844	1988
17.	Chip Hilleary, So.	1,730	1990
18.	Ryan Willis, Fr.	1,719	2015
19.	Michael Cummings, Jr.	1,715	2013
20.	Mike Norseth, Jr.	1,682	1984
Cor	npletions	No.	Year
1.	Todd Reesing, Jr.	329	2008
·	Todd Reesing, Sr.	313	2009
3.	Todd Poosing So	276	2007
J	Todd Reesing, So.		
4.	Mike Norseth, Sr.	227	1985
5. 6.	Carter Stanley, Sr.	226	2019
6.	Frank Seurer, Sr.	187	1983
7.	Peyton Bender, Sr.	183	2018 2011
8.	Jordan Webb, So.	179	2011
9.	Mark Williams Cr	174	1995
	Mark Williams, Sr.		
10.	David Jaynes, Sr.	172	1973
Att	empts	No.	Year
1.	Todd Reesing, Sr.	496	2009
	Todd Reesing, Jr.	495	2008
2. 3.		446	2008
J	Todd Reesing, So.		
4.	Mike Norseth, Sr.	408	1985
5. 6.	Carter Stanley, Sr.	371	2019
6.	Frank Seurer, Sr.	353	1983
7.	David Jaynes, Sr.	330	1973
			1373
8.	Peyton Bender, Sr.	321	2018

315

10 Dulan Cosith Cu	700	2000
10. Dylen Smith, Sr. Touchdown Passes	306 No.	2000 Year
1. Todd Reesing, So.	33	2007
Todd Reesing, Jr.	32	2008
Carter Stanley, Sr.	24	2019
 Todd Reesing, Sr. Jalon Daniels 	22 18	2009
Jalon Daniels Bill Whittemore, Sr		2022 2003
6. Mike Norseth, Sr.	15	1985
David Jaynes, Jr.	15	1972
8. Jason Bean, Sr.	14	2022
Mark Williams, Sr.	14	1995
Frank Seurer, Sr. Dick Gilman, Jr.	14 14	1983 1948
Dick dilitidit, 31.		
Percentage (min. 100		Year
 Todd Reesing, Jr. Jalon Daniels. Jr. 	66.5 (329-of-495)	2008
 Jalon Daniels, Jr. Jason Bean, Sr. 	66.1 (152-of-230) 64.0 (87-of-136)	2022 2022
4. Jordan Webb, So.	63.7 (179-of-281)	2011
5. Todd Reesing, Sr.	63.1 (313-of-496)	2009
Montell Cozart, Jr.	62.9 (66-of-105)	2015
7. Todd Reesing. So. 8. Mark Williams. Sr.	61.9 (276-of-446)	2007
 Mark Williams, Sr. Ryan Willis, So. 	61.7 (174-of-282) 61.5 (72-of-117)	1995 2016
10. Asheiki Preston, Jr.	61.0 (97-of-159)	1993
11. Carter Stanley, Śr.	60.9 (226-of-371)	2019
12. Bill Whittemore, Sr	. 60.5 (159-of-263)	2003
 Carter Stanley, RFr. Montell Cozart, RJr. 	59.6 (93-of-156)	2016
 Montell Cozart, RJr. Chip Hilleary, So. 	. 58.6 (112-of-191) 57.6 (129-of-224)	2016 1990
is. Chip thiledry, so.	37.0 (123 01 224)	1330
Yards Per Game	Yards	Year
 Todd Reesing, Sr. 	301.3	2009
 Todd Reesing, Jr. Todd Reesing, So. 	299.1	2008
 Todd Reesing, So. Frank Seurer, Sr. 	268.2 253.5	2007 1983
5. Mike Norseth, Sr.	249.6	1985
400-Yard Games	No.	Year
400-Yard Games 1. Todd Reesing, Sr.	No. 3	
400-Yard Games 1. Todd Reesing, Sr. 2. Seven Players With	No. 3	Year 2009
400-Yard Games 1. Todd Reesing, Sr. 2. Seven Players With (Most recent: Carter St	No. 3 One tanley vs. Texas Tech, 2019)	Year 2009
400-Yard Games 1. Todd Reesing, Sr. 2. Seven Players With (Most recent: Carter St.) 300-Yard Games	No. 3 One tanley vs. Texas Tech, 2019) No.	Year 2009 Year
400-Yard Games 1. Todd Reesing, Sr. 2. Seven Players With (Most recent: Carter St 300-Yard Games 1. Todd Reesing, Jr.	No. 3 One tanley vs. Texas Tech, 2019) No. 8	Year 2009 Year 2008
400-Yard Games 1. Todd Reesing, Sr. 2. Seven Players With (Most recent: Carter St 300-Yard Games 1. Todd Reesing, Jr. 2. Todd Reesing, Sr.	No. 3 One tanley vs. Texas Tech, 2019) No. 8	Year 2009 Year
400-Yard Games 1. Todd Reesing, Sr. 2. Seven Players With (Most recent: Carter St 300-Yard Games 1. Todd Reesing, Jr.	No. 3 1 One tanley vs. Texas Tech, 2019) No. 8 5 5	Year 2009 Year 2008 2009
400-Yard Games 1. Todd Reesing, Sr. 2. Seven Players With (Most recent: Carter St 300-Yard Games 1. Todd Reesing, Jr. 2. Todd Reesing, Sr. Todd Reesing, So.	No. 3 One tanley vs. Texas Tech, 2019) No. 8	Year 2009 Year 2008 2009 2007
400-Yard Games 1. Todd Reesing, Sr. 2. Seven Players With (Most recent: Carter St 300-Yard Games 1. Todd Reesing, Jr. 2. Todd Reesing, Sr. Todd Reesing, So. 4. Mike Norseth, Sr. Frank Seurer, Sr.	No. 3 1 One tanley vs. Texas Tech, 2019) No. 8 5 5 4 4	Year 2009 Year 2008 2009 2007 1985 1983
400-Yard Games 1. Todd Reesing, Sr. 2. Seven Players With (Most recent: Carter St 300-Yard Games 1. Todd Reesing, Jr. 2. Todd Reesing, Sr. Todd Reesing, So. 4. Mike Norseth, Sr. Frank Seurer, Sr. 200-Yard Games	No. 3 1 One tanley vs. Texas Tech, 2019) No. 8 5 5 4 4	Year 2009 Year 2008 2009 2007 1985
400-Yard Games 1. Todd Reesing, Sr. 2. Seven Players With (Most recent: Carter St 300-Yard Games 1. Todd Reesing, Jr. 2. Todd Reesing, Sr. Todd Reesing, So. 4. Mike Norseth, Sr. Frank Seurer, Sr. 200-Yard Games 1. Todd Reesing, Sr. Todd Reesing, Jr. Todd Reesing, Jr.	No. 3 1 One tanley vs. Texas Tech, 2019) No. 8 5 5 4 4	Year 2009 Year 2008 2009 2007 1985 1983 Year
400-Yard Games 1. Todd Reesing, Sr. 2. Seven Players With (Most recent: Carter St 300-Yard Games 1. Todd Reesing, Jr. 2. Todd Reesing, So. 4. Mike Norseth, Sr. Frank Seurer, Sr. 200-Yard Games 1. Todd Reesing, Sr.	No. 3 i One tanley vs. Texas Tech, 2019) No. 8 5 5 4 4 4 No. 11 11	Year 2009 Year 2008 2007 1985 1983 Year 2009 2007 2008 2007
400-Yard Games 1. Todd Reesing, Sr. 2. Seven Players With (Most recent: Carter St 300-Yard Games 1. Todd Reesing, Jr. 2. Todd Reesing, Sr. Todd Reesing, So. 4. Mike Norseth, Sr. Frank Seurer, Sr. 200-Yard Games 1. Todd Reesing, Sr. Todd Reesing, Jr. 3. Todd Reesing, So. 4. Carter Stanley, Sr.	No. 3 1 One tanley vs. Texas Tech, 2019) No. 8 5 5 4 4 4 No. 11 11 10 8	Year 2009 Year 2008 2009 2007 1985 1983 Year 2009 2008 2007 2019
400-Yard Games 1. Todd Reesing, Sr. 2. Seven Players With (Most recent: Carter St 300-Yard Games 1. Todd Reesing, Jr. 2. Todd Reesing, Sr. Todd Reesing, So. 4. Mike Norseth, Sr. Frank Seurer, Sr. 200-Yard Games 1. Todd Reesing, Sr. Todd Reesing, Jr. Todd Reesing, Jr. 3. Todd Reesing, So. 4. Carter Stanley, Sr. Bill Whittemore, Sr	No. 3 1 One Tanley vs. Texas Tech, 2019) No. 8 5 5 4 4 4 No. 11 11 10 8 8	Year 2009 Year 2008 2009 2007 1985 1983 Year 2009 2008 2007 2019 2003
400-Yard Games 1. Todd Reesing, Sr. 2. Seven Players With (Most recent: Carter St 300-Yard Games 1. Todd Reesing, Jr. 2. Todd Reesing, Sr. Todd Reesing, So. 4. Mike Norseth, Sr. Frank Seurer, Sr. 200-Yard Games 1. Todd Reesing, Sr. Todd Reesing, Jr. 3. Todd Reesing, So. 4. Carter Stanley, Sr.	No. 3 1 One tanley vs. Texas Tech, 2019) No. 8 5 5 4 4 4 No. 11 11 10 8	Year 2009 Year 2008 2009 2007 1985 1983 Year 2009 2008 2007 2019
400-Yard Games 1. Todd Reesing, Sr. 2. Seven Players With (Most recent: Carter St 300-Yard Games 1. Todd Reesing, Jr. 2. Todd Reesing, Sr. Todd Reesing, So. 4. Mike Norseth, Sr. Frank Seurer, Sr. 200-Yard Games 1. Todd Reesing, Jr. 3. Todd Reesing, Jr. 3. Todd Reesing, Jr. 4. Carter Stanley, Sr. Bill Whittemore, Sr. Mike Norseth, Sr. Consecutive 200-Yard	No. 3 1 One tanley vs. Texas Tech, 2019) No. 8 5 5 4 4 4 No. 11 10 8 8 8 8 8	Year 2009 Year 2008 2009 2007 1985 1983 Year 2009 2008 2007 2019 2003
400-Yard Games 1. Todd Reesing, Sr. 2. Seven Players With (Most recent: Carter St 300-Yard Games 1. Todd Reesing, Jr. 2. Todd Reesing, Sr. Todd Reesing, So. 4. Mike Norseth, Sr. Frank Seurer, Sr. 200-Yard Games 1. Todd Reesing, Jr. Todd Reesing, Jr. Todd Reesing, Jr. Todd Reesing, So. 4. Carter Stanley, Sr. Bill Whittemore, Sr. Mike Norseth, Sr. Consecutive 200-Yard 12 - Todd Reesing (last	No. 3 1 One Tanley vs. Texas Tech, 2019) No. 8 5 5 4 4 4 No. 11 11 10 8 8 8 8 8 8 8 8 8 8 8 8 8 8 8	Year 2009 Year 2008 2009 2007 1985 1983 Year 2009 2008 2007 2019 2003
400-Yard Games 1. Todd Reesing, Sr. 2. Seven Players With (Most recent: Carter St 300-Yard Games 1. Todd Reesing, Jr. 2. Todd Reesing, Sr. Todd Reesing, So. 4. Mike Norseth, Sr. Frank Seurer, Sr. 200-Yard Games 1. Todd Reesing, Sr. Todd Reesing, Jr. 3. Todd Reesing, So. 4. Carter Stanley, Sr. Bill Whittemore, Sr Mike Norseth, Sr. Consecutive 200-Yard 12 - Todd Reesing (last 11 - Todd Reesing (last	No. 3 10 One tanley vs. Texas Tech, 2019) No. 8 5 5 4 4 4 No. 11 11 10 8 8 8 8 8 1 Passing Games 5 of 2007, first 7 of 2008) 4 of 2008, first 7 of 2009)	Year 2009 Year 2008 2009 2007 1985 1983 Year 2009 2008 2007 2019 2003
400-Yard Games 1. Todd Reesing, Sr. 2. Seven Players With (Most recent: Carter St 300-Yard Games 1. Todd Reesing, Jr. 2. Todd Reesing, Sr. Todd Reesing, So. 4. Mike Norseth, Sr. Frank Seurer, Sr. 200-Yard Games 1. Todd Reesing, Sr. Todd Reesing, Jr. 3. Todd Reesing, So. 4. Carter Stanley, Sr. Bill Whittemore, Sr Mike Norseth, Sr. Consecutive 200-Yard 12 - Todd Reesing (last 11 - Todd Reesing (last	No. 3 1 One Tanley vs. Texas Tech, 2019) No. 8 5 5 4 4 4 No. 11 11 10 8 8 8 8 8 8 8 8 8 8 8 8 8 8 8	Year 2009 Year 2008 2009 2007 1985 1983 Year 2009 2008 2007 2019 2003
400-Yard Games 1. Todd Reesing, Sr. 2. Seven Players With (Most recent: Carter St 300-Yard Games 1. Todd Reesing, Jr. 2. Todd Reesing, Sr. Todd Reesing, So. 4. Mike Norseth, Sr. Frank Seurer, Sr. 200-Yard Games 1. Todd Reesing, Sr. Todd Reesing, Jr. 3. Todd Reesing, So. 4. Carter Stanley, Sr. Bill Whittemore, Sr Mike Norseth, Sr. Consecutive 200-Yard 12 - Todd Reesing (last 11 - Todd Reesing (last	No. 3 1 One Tanley vs. Texas Tech, 2019) No. 8 5 5 4 4 4 No. 11 10 8 8 8 8 8 8 8 8 8 8 8 8 8 8 8 8 8	Year 2009 Year 2008 2009 2007 1985 1983 Year 2009 2008 2007 2019 2003
400-Yard Games 1. Todd Reesing, Sr. 2. Seven Players With (Most recent: Carter St 300-Yard Games 1. Todd Reesing, Jr. 2. Todd Reesing, Sr. Todd Reesing, So. 4. Mike Norseth, Sr. Frank Seurer, Sr. 200-Yard Games 1. Todd Reesing, Sr. Todd Reesing, Jr. 3. Todd Reesing, Jr. 3. Todd Reesing, Sr. Todd Reesing, Sr. Bill Whittemore, Sr. Mike Norseth, Sr. Consecutive 200-Yard 12 - Todd Reesing (last 11 - Todd Reesing (last 9 - Mike Norseth (last Consec. Games w/TD 1. Todd Reesing, Jr.	No. 3 1 One Tanley vs. Texas Tech, 2019) No. 8 5 5 4 4 4 No. 11 11 10 8 8 8 8 8 1 Passing Games 5 of 2007, first 7 of 2008) 4 of 2008, first 7 of 2009) 14 of 1984, first 5 of 1985) Pass No. 13	Year 2009 Year 2008 2007 1985 1983 Year 2009 2008 2007 2019 2003 1985
400-Yard Games 1. Todd Reesing, Sr. 2. Seven Players With (Most recent: Carter St 300-Yard Games 1. Todd Reesing, Jr. 2. Todd Reesing, Sr. Todd Reesing, So. 4. Mike Norseth, Sr. Frank Seurer, Sr. 200-Yard Games 1. Todd Reesing, Sr. Todd Reesing, Jr. 3. Todd Reesing, Jr. 3. Todd Reesing, So. 4. Carter Stanley, Sr. Bill Whittemore, Sr. Mike Norseth, Sr. Consecutive 200-Yard 12 - Todd Reesing (last 11 - Todd Reesing (last 19 - Mike Norseth (last Consec. Games w/TD 1. Todd Reesing, Jr. 2. Todd Reesing, So.	No. 3 10 One Ianley vs. Texas Tech, 2019) No. 8 5 5 4 4 4 No. 11 11 10 8 8 8 8 1 Passing Games 5 of 2007, first 7 of 2008) 4 of 1984, first 5 of 1985) Pass No. 13 7	Year 2009 Year 2008 2007 1985 1983 Year 2009 2008 2007 2019 2003 1985
400-Yard Games 1. Todd Reesing, Sr. 2. Seven Players With (Most recent: Carter St 300-Yard Games 1. Todd Reesing, Jr. 2. Todd Reesing, Sr. Todd Reesing, So. 4. Mike Norseth, Sr. Frank Seurer, Sr. 200-Yard Games 1. Todd Reesing, Sr. Todd Reesing, Jr. 3. Todd Reesing, Jr. 3. Todd Reesing, So. 4. Carter Stanley, Sr. Bill Whittemore, Sr. Mike Norseth, Sr. Consecutive 200-Yard 12 - Todd Reesing (last 11 - Todd Reesing (last 9 - Mike Norseth (last Consec. Games w/TD 1. Todd Reesing, Jr. 2. Todd Reesing, So. 3. Ryan Willis, Fr.	No. 3 10 One tanley vs. Texas Tech, 2019) No. 8 5 5 4 4 4 No. 11 10 8 8 8 8 1 Passing Games 5 of 2007, first 7 of 2008) 4 of 2008, first 7 of 2009) 14 of 1984, first 5 of 1985) Pass No. 13 7 6	Year 2009 Year 2008 2007 1985 1983 Year 2009 2008 2007 2019 2003 1985 Year 2009 2003 2007 2019 2008 2007 2019
400-Yard Games 1. Todd Reesing, Sr. 2. Seven Players With (Most recent: Carter St 300-Yard Games 1. Todd Reesing, Jr. 2. Todd Reesing, Sr. Todd Reesing, So. 4. Mike Norseth, Sr. Frank Seurer, Sr. 200-Yard Games 1. Todd Reesing, Sr. Todd Reesing, Jr. 3. Todd Reesing, Jr. 3. Todd Reesing, So. 4. Carter Stanley, Sr. Bill Whittemore, Sr. Mike Norseth, Sr. Consecutive 200-Yard 12 - Todd Reesing (last 11 - Todd Reesing (last 12 - Mike Norseth (last 13 - Mike Norseth (last 14 - Todd Reesing, Jr. 15 - Todd Reesing, Jr. 16 - Todd Reesing, Jr. 17 - Todd Reesing, So. 18 - Ryan Willis, Fr. Todd Reesing, Sr.	No. 3 10 One Ianley vs. Texas Tech, 2019) No. 8 5 5 4 4 4 No. 11 11 10 8 8 8 8 1 Passing Games 5 of 2007, first 7 of 2008) 4 of 1984, first 5 of 1985) Pass No. 13 7	Year 2009 Year 2008 2007 1985 1983 Year 2009 2008 2007 2019 2003 1985
400-Yard Games 1. Todd Reesing, Sr. 2. Seven Players With (Most recent: Carter St 300-Yard Games 1. Todd Reesing, Jr. 2. Todd Reesing, Sr. Todd Reesing, So. 4. Mike Norseth, Sr. Frank Seurer, Sr. 200-Yard Games 1. Todd Reesing, Sr. Todd Reesing, Jr. 3. Todd Reesing, Jr. 3. Todd Reesing, So. 4. Carter Stanley, Sr. Bill Whittemore, Sr. Mike Norseth, Sr. Consecutive 200-Yard 12 - Todd Reesing (last 11 - Todd Reesing (last 9 - Mike Norseth (last Consec. Games w/TD 1. Todd Reesing, Jr. 2. Todd Reesing, So. 3. Ryan Willis, Fr.	No. 3 10 One Tanley vs. Texas Tech, 2019) No. 8 5 5 4 4 4 No. 11 11 10 8 8 8 8 8 1 Passing Games 5 of 2007, first 7 of 2008) 4 of 2008, first 7 of 2009) 14 of 1984, first 5 of 1985) Pass No. 13 7 6 6 6 6 6	Year 2009 Year 2008 2007 1985 1983 Year 2009 2008 2007 2019 2003 1985 Year 2008 2007 2015 2009 2006 2002
400-Yard Games 1. Todd Reesing, Sr. 2. Seven Players With (Most recent: Carter St 300-Yard Games 1. Todd Reesing, Jr. 2. Todd Reesing, Sr. Todd Reesing, So. 4. Mike Norseth, Sr. Frank Seurer, Sr. 200-Yard Games 1. Todd Reesing, Sr. Sill Whittemore, Sr. Mike Norseth, Sr. Consecutive 200-Yard 12 - Todd Reesing (last 11 - Todd Reesing (last 12 - Mike Norseth (last 13 - Mike Norseth (last 14 - Todd Reesing, Jr. 15 - Todd Reesing, Jr. 16 - Todd Reesing, So. 17 - Todd Reesing, So. 18 - Ryan Willis, Fr. Todd Reesing, Sr. Kerry Meier, Fr.	No. 3 10 One Tanley vs. Texas Tech, 2019) No. 8 5 5 4 4 4 No. 11 11 10 8 8 8 8 8 11 Passing Games 5 of 2007, first 7 of 2008) 4 of 2008, first 7 of 2009) 14 of 1984, first 5 of 1985) Pass No. 13 7 6 6 6 6 6	Year 2009 Year 2008 2007 1985 1983 Year 2009 2007 2019 2003 1985 Year 2008 2007 2019 2008 2007 2019 2008 2007 2019 2008 2009 2006
400-Yard Games 1. Todd Reesing, Sr. 2. Seven Players With (Most recent: Carter St 300-Yard Games 1. Todd Reesing, Jr. 2. Todd Reesing, Sr. Todd Reesing, So. 4. Mike Norseth, Sr. Frank Seurer, Sr. 200-Yard Games 1. Todd Reesing, Jr. Todd Reesing, Jr. Todd Reesing, Jr. Todd Reesing, So. 4. Carter Stanley, Sr. Bill Whittemore, Sr. Mike Norseth, Sr. Consecutive 200-Yard 12 - Todd Reesing (last 11 - Todd Reesing (last 12 - Mike Norseth (last 13 - Mike Norseth (last 14 - Todd Reesing, Jr. 15 - Todd Reesing, So. 16 - Todd Reesing, Sr. Kerry Meier, Fr. Bill Whittemore, Jr.	No. 3 10 One Tanley vs. Texas Tech, 2019) No. 8 5 5 4 4 4 No. 11 11 10 8 8 8 8 8 11 Passing Games 5 of 2007, first 7 of 2008) 4 of 2008, first 7 of 2009) 14 of 1984, first 5 of 1985) Pass No. 13 7 6 6 6 6 6	Year 2009 Year 2008 2007 1985 1983 Year 2009 2008 2007 2019 2003 1985 Year 2008 2007 2015 2009 2006 2002
400-Yard Games 1. Todd Reesing, Sr. 2. Seven Players With (Most recent: Carter St 300-Yard Games 1. Todd Reesing, Jr. 2. Todd Reesing, Sr. Todd Reesing, So. 4. Mike Norseth, Sr. Frank Seurer, Sr. 200-Yard Games 1. Todd Reesing, Jr. Todd Reesing, Jr. Todd Reesing, Jr. Todd Reesing, So. 4. Carter Stanley, Sr. Bill Whittemore, Sr. Mike Norseth, Sr. Consecutive 200-Yard 12 - Todd Reesing (last 11 - Todd Reesing (last 12 - Mike Norseth (last 13 - Mike Norseth (last 14 - Todd Reesing, Jr. 15 - Todd Reesing, So. 16 - Todd Reesing, Sr. Kerry Meier, Fr. Bill Whittemore, Jr.	No. 3 10 One Tanley vs. Texas Tech, 2019) No. 8 5 5 4 4 4 No. 11 11 10 8 8 8 8 8 11 Passing Games 5 of 2007, first 7 of 2008) 4 of 2008, first 7 of 2009) 14 of 1984, first 5 of 1985) Pass No. 13 7 6 6 6 6 6	Year 2009 Year 2008 2007 1985 1983 Year 2009 2008 2007 2019 2003 1985 Year 2008 2007 2015 2009 2006 2002
400-Yard Games 1. Todd Reesing, Sr. 2. Seven Players With (Most recent: Carter St 300-Yard Games 1. Todd Reesing, Jr. 2. Todd Reesing, Sr. Todd Reesing, So. 4. Mike Norseth, Sr. Frank Seurer, Sr. 200-Yard Games 1. Todd Reesing, Jr. Todd Reesing, Jr. Todd Reesing, Jr. Todd Reesing, So. 4. Carter Stanley, Sr. Bill Whittemore, Sr. Mike Norseth, Sr. Consecutive 200-Yard 12 - Todd Reesing (last 11 - Todd Reesing (last 12 - Mike Norseth (last 13 - Mike Norseth (last 14 - Todd Reesing, Jr. 15 - Todd Reesing, So. 16 - Todd Reesing, Sr. Kerry Meier, Fr. Bill Whittemore, Jr.	No. 3 10 One Tanley vs. Texas Tech, 2019) No. 8 5 5 4 4 4 No. 11 11 10 8 8 8 8 8 11 Passing Games 5 of 2007, first 7 of 2008) 4 of 2008, first 7 of 2009) 14 of 1984, first 5 of 1985) Pass No. 13 7 6 6 6 6 6	Year 2009 Year 2008 2007 1985 1983 Year 2009 2008 2007 2019 2003 1985 Year 2008 2007 2015 2009 2006 2002
400-Yard Games 1. Todd Reesing, Sr. 2. Seven Players With (Most recent: Carter St 300-Yard Games 1. Todd Reesing, Jr. 2. Todd Reesing, Sr. Todd Reesing, So. 4. Mike Norseth, Sr. Frank Seurer, Sr. 200-Yard Games 1. Todd Reesing, Jr. Todd Reesing, Jr. Todd Reesing, Jr. Todd Reesing, So. 4. Carter Stanley, Sr. Bill Whittemore, Sr. Mike Norseth, Sr. Consecutive 200-Yard 12 - Todd Reesing (last 11 - Todd Reesing (last 12 - Mike Norseth (last 13 - Mike Norseth (last 14 - Todd Reesing, Jr. 15 - Todd Reesing, So. 16 - Todd Reesing, Sr. Kerry Meier, Fr. Bill Whittemore, Jr.	No. 3 10 One Tanley vs. Texas Tech, 2019) No. 8 5 5 4 4 4 No. 11 11 10 8 8 8 8 8 11 Passing Games 5 of 2007, first 7 of 2008) 4 of 2008, first 7 of 2009) 14 of 1984, first 5 of 1985) Pass No. 13 7 6 6 6 6 6	Year 2009 Year 2008 2007 1985 1983 Year 2009 2008 2007 2019 2003 1985 Year 2008 2007 2015 2009 2006 2002

500-Yard Passing Games

Jalon Daniels

No.

Years

9. Ryan Willis, Fr.

2020-Pres.



TODD REESING - Holds the Kansas records for career, season and game passing yards, completions and touchdowns, among other records. Reesing finished his career with 11,194 passing yards, 932 completions and 90 passing touchdowns.

GAME RECORDS

GAME RECORD	_	
Total Yards	Yards	Opponent, Date
 Jalon Daniels, Jr. 	544	vs. Arkansas, 12-28-22
Todd Reesing, Sr.	498	vs. Missouri, 11-28-09
Mike Norseth, Sr.	480	vs. Vanderbilt, 9-14-85
Todd Reesing, Sr.	442	vs. Iowa State, 10-10-09
Bill Whittemore, Sr.	422	vs. Colorado, 10-11-03
6. Carter Stanley, So.	418	vs. Kansas State, 10-28-17
Carter Stanley, Sr.	415	vs. Texas Tech, 10-26-20
8. Todd Reesing, Jr.	412	vs. Louisiana Tech, 9-6-08
Kelly Donohoe, Sr.	411	vs. Iowa State, 10-7-89
10. Adam Barmann, Sr.	405	vs. Nebraska, 9-30-06
Todd Reesing, Sr.	401	vs. Colorado 10-17-09
David Jaynes, Jr.	401	vs. Washington St. 9-9-72
13. Frank Seurer, Sr.	394	vs. Colorado, 11-5-83
David Jaynes, Sr.	394	vs. Tennessee, 10-6-73
15. Frank Seurer, Sr.	385	vs. USC, 9-24-83
Todd Reesing, Jr.	381	vs. South Florida, 9-12-08
17. Todd Reesing, Jr.	375	vs. Missouri, 11-29-08
18. Todd Reesing, So.	368	vs. FIU, 9-22-07
19. Peyton Bender, Jr.	364	vs. SEMO, 9-2-17
20. Todd Reesing, So.	354	vs. Nebraska, 11-3-07
Frank Seurer, Sr.	354	vs. Missouri, 11-19-83
22. Todd Reesing, So.	349	vs. Missouri, 11-24-07
23. Ryan Willis, So.	348	vs. TCU, 10-8-16
24. Peyton Bender, Jr.	343	vs. Ohio, 9-16-17
25. Todd Reesing, Sr.	338	vs. Duke, 9-19-09

Completions	No.	Opponent, Date
 Jalon Daniels, Jr. 	37	vs. Arkansas, 12-28-22
Todd Reesing, Sr.	37	vs. Missouri, 11-28-09
Todd Reesing, Sr.	37	vs. Iowa State, 10-10-09
Todd Reesing, Jr.	37	vs. Missouri, 11-29-08
Todd Reesing, Jr.	37	vs. FIU, 8-30-08
5. Ryan Willis, Fr.	35	vs. Texas Tech, 10-17-15
David Jaynes, Sr.	35	vs. Tennessee, 10-6-73
7. Todd Reesing, Jr.	34	vs. South Florida, 9-12-08
8. Peyton Bender, Jr.	32	vs. Central Michigan, 9-9-17
Todd Reesing, Jr.	32	vs. Louisiana Tech, 9-6-08
10. Ryan Willis, So.	31	vs. TCU, 10-8-16
Todd Reesing, So.	30	vs. Nebraska, 11-3-07
Adam Barmann, So.	30	vs. Northwestern, 9-18-04
13. Mike Orth, Sr.	29	vs. North Carolina, 9-13-86
14. Todd Reesing, So.	28	vs. Missouri, 11-24-07
Mike Norseth, Sr.	28	vs. Florida State, 9-28-85

Per	centage (Min. 10 Comp.)	Pct. (C-A)	Opponent, Date
1.	Dylen Smith, Jr.	86.7 (13-15)	vs. CS-Northridge, 9-11-99
2.	Asheiki Preston, Jr.	85.7 (12-14)	vs. Colorado St., 10-2-93
	Steve Smith, Jr.	85.7 (12-14)	vs. Syracuse, 10-4-80
	Brian Bethke, Sr.	85.7 (12-14)	vs. Kansas State, 11-3-79
5.	Todd Reesing, Jr.	84.2 (32-38)	vs. Louisiana Tech, 9-6-08
6.	Jalon Daniels, Jr.	83.3 (15-18)	vs. Tennessee Tech, 9-2-22
7.	Jalon Daniels, Jr.	82.6 (19-23)	vs. Duke, 9-24-22
8.	Asheiki Preston, Sr.	82.4 (14-17)	vs. Houston, 9-1-94
9.	Todd Reesing, So.	80.7 (21-26)	vs. Iowa State, 11-17-07

10.	Bill Whittemore, Sr.	, ,	
	Kelly Donohoe, Sr.		
roD	isecutive Comp.	No.	Opponent, Date
1.	Todd Reesing, Jr.	14	vs. Minnesota, 12-31-08
2.	Mark Williams, Sr.	12	vs. Iowa State, 10-14-95
	Mike Norseth, Sr.	12	vs. Florida State. 9-28-85

Att	empts	No.	Opponent, Date
1.	Peyton Bender, Jr.	62	vs. SEMO, 9-2-17
2.	David Jaynes, Sr.	58	vs. Tennessee, 10-6-73
3.	Jalon Daniels, Jr.	55	vs. Arkansas, 12-28-22
	Todd Reesing, Sr.	55	vs. Missouri, 11-28-09
5.	Adam Barmann, Sr.	54	vs. Nebraska, 9-30-06
6.	Todd Reesing, Jr.	52	vs. FIU, 8-30-08
	Frank Seurer, Sr.	52	vs. Colorado, 11-5-83
8.	Todd Reesing, Sr.	51	vs. Colorado, 10-17-09
	Todd Reesing, Jr.	51	vs. Missouri, 11-29-08
	Todd Reesing, Jr.	51	vs. South Florida, 9-12-08
11.	Ryan Willis, Fr.	50	vs. Texas Tech, 10-17-15
	Jason Swanson, Sr.	50	vs. Colorado, 10-22-05
	Mike Orth, Sr.	50	vs. North Carolina, 9-13-86
14.	Todd Reesing, Sr.	49	vs. Iowa State, 10-10-09
	Todd Reesing, So.	49	vs. Missouri, 11-24-07
	Adam Barmann, So.	49	vs. Nebraska, 10-2-04
17.	Carter Stanley, So.	48	vs. Kansas State, 10-28-17
	Adam Barmann, So.	48	vs. Northwestern, 9-18-04
	Kelly Donohoe, Sr.	48	vs. Iowa State, 10-7-89
20.	Carter Stanley, Sr.	47	vs. Texas, 10-19-20
	Peyton Bender, Jr.	47	vs. Ohio, 9-16-17
	5		

To	uchdown Passes	No.	Opponent, Date
1.	Todd Reesing, So.	6	vs. Nebraska, 11-3-07
2.	Jalon Daniels, Jr.	5	vs. Arkansas, 12-28-22
	Ralph Miller, So.	5	vs. Washburn, 10-8-38
3.	Jalon Daniels, Jr.	4	vs. Duke, 9-24-22
	Jason Bean, Sr.	4	vs. Oklahoma, 10-15-22
	Carter Stanley, Sr.	4	vs. Texas, 10-19-20
	Peyton Bender, Jr.	4	vs. SEMO, 9-2-17
	Todd Reesing, Sr.	4	vs. Missouri, 11-28-09
	Todd Reesing, Sr.	4	vs. Iowa State, 10-10-09
	Todd Reesing, Jr.	4	vs. Minnesota, 12-31-08
	Todd Reesing, Jr.	4	vs. Missouri, 11-29-08
	Todd Reesing, So.	4	vs. Iowa State, 11-17-07
	Todd Reesing, So.	4	vs. Toledo, 9-15-07
	Todd Reesing, So.	4	vs. Central Michigan, 9-1-07
	Jason Swanson, Sr.	4	vs. Houston, 12-23-05
	Adam Barmann, So.	4	vs. Toledo, 9-11-04
	Adam Barmann, Fr.	4	vs. Texas A&M, 11-1-03
	Bill Whittemore, Sr.	4	vs. Wyoming, 9-13-03
	Matt Johner, Jr.	4	vs. Utah, 9-28-96
	Chip Hilleary, Sr.	4	vs. Iowa State, 10-17-92
	Kelly Donohoe, Sr.	4	vs. Louisville, 9-9-89
	Mike Orth, Sr.	4	vs. Southern Illinois, 10-4-86
	Mike Norseth, Sr.	4	vs. Eastern Illinois, 10-5-85

Vear Player C A Pct. Int. TD Vds. 1937 Lyman Diven, Jr. 21 60 350 3 207 1938 Ralph Miller, Sr. 22 55 53 472 2 40 1942 Ralph Miller, Jr. 22 35 622 4 261 1942 Ray Evans, So. 101 200 505 9 7 1117 1943 Bol George 18 37 486 3 2 282 1945 Ros George 6ar. 7 28 4 222 221 1945 Roseorge Gear, Fr. 21 8 65 4 222 221 1946 Ray Evans, Sr. 30 60 500 0 4 599 1946 Ray Evans, Sr. 30 60 500 0 4 598 1948 Dick Gilman, Jr. 44 12 341 14	YE	ARLY LEA	DF	RS				
1938 Ralph Miller, Jr. 23 37 622 4 261 1940 Ed Hall, Jr. 22 52 420 8 251 1941 Ralph Miller, Sr. 54 100 540 12 3 657 1942 Ray Evans, So. 101 200 505 9 7 1117 1943 Bob George 18 37 486 5 288 1944 Charlie Moffatt, So. 24 58 413 4 222 1945 George Gear, Fr. 21 58 362 4 223 1946 Ray Evans, Jr. 17 39 435 4 5 379 1947 Ray Evans, Sr. 30 60 500 0 4 598 1948 Dick Gilman, Jr. 44 129 341 4 4 945 1949 Dick Gilman, Sr. 49 118 415 16 4 885 1950 Chef Streihlow, So. 32 88 363 12 8 651 1951 Jerry Robertson, Jr. 55 101 545 11 3 498 1952 Jerry Robertson, Jr. 55 101 545 11 3 498 1955 Wally Strauch, Jr. 28 79 354 7 1 343 1956 Wally Strauch, Jr. 26 43 43 498 1956 Wally Strauch, Jr. 26 43 43 498 1956 Wally Strauch, Jr. 26 43 640 5 5 506 1957 Wally Strauch, Jr. 26 43 630 13 3 498 1956 Wally Strauch, Jr. 26 43 63 1 2 2 2 1 1959 Lee Flachsbarth, So. 14 27 518 3 2 345 1960 John Hadl, Jr. 44 93 473 6 7 656 1961 John Hadl, Jr. 44 93 473 6 7 656 1962 Roger McFarland, So. 31 86 360 8 3 505 1964 Bobby Scahan, Sr. 23 47 489 5 0 299 1966 Bobby Scahan, Sr. 23 47 489 5 0 299 1967 Bobby Douglass, Jr. 25 77 474 1 7 326 1967 David Jaynes, Sr. 172 330 350 3 3 5 1977 David Jaynes, Sr. 172 3 3 3 3 3 3 1978 Harry Sydney, Sr. 172 3 3 3 3 3 3 3 1979 Frain Bethke, Jr. 20 49 6 7 7 7 3 3 1979 Frain Bethke, Jr. 20 49 6 7 7 7 3 3 3 1989 Make Veure, Jr. 18 18 5 7 7 7 3 3 3 1990 Matt Johnes, Sr. 172 3 3 5 7 7 3 3 3 1991 Godd Reesing, Sr. 16 4 4 4 7 4 4 4 4 4 4					Pct.	int.	TD	Yds.
1939 Rajph Miller, Jr. 23 37 622 4 - 261 1940 Ed Hall, Jr. 22 52 420 8 - 251 1941 Rajph Miller, Sr. 54 100 540 12 3 657 1942 Ray Evans, So. 101 200 505 9 7 1,117 1943 Bob George 18 37 486 5 - 288 1944 Charlie Moffatt, So. 24 58 418 4 - 222 1945 George Gear, Fr. 21 58 362 4 - 222 1945 George Gear, Fr. 21 58 362 4 - 222 1946 Ray Evans, Jr. 17 39 435 4 5 379 1947 Ray Evans, Sr. 30 60 500 0 4 598 1948 Dick Gilman, Jr. 44 129 341 4 4 945 1949 Dick Gilman, Sr. 49 118 415 16 4 865 1950 Chef Strehlow, So. 32 88 363 2 8 651 1951 Jerry Robertson, Jr. 54 113 478 8 10 925 1952 Jerry Robertson, Sr. 55 101 545 11 6 868 1953 John McFarland, So. 28 76 368 11 3 498 1955 Wally Strauch, So. 28 76 368 11 3 498 1956 Wally Strauch, Sr. 26 43 604 3 3 303 1958 Wally Strauch, Sr. 26 43 604 3 3 303 1959 Lee Flachsbarth, So. 12 3 435 1 2 219 1959 Lee Flachsbarth, So. 10 23 435 3 2 3 1960 John Hadl, Jr. 43 87 494 5 3 566 1961 John Hadl, Jr. 43 87 494 5 3 566 1961 John Hadl, Sr. 44 93 375 6 7 665 1962 Roger McFarland, Sr. 28 86 325 4 - 366 1963 Bobby Douglass, Jr. 82 173 474 11 7 1,326 1969 Phill Basler, So. 41 78 52 550 1969 Phill Basler, So. 41 78 52 50 1960 Bobby Schann, So. 41 78 52 50 1961 Bobhy Bound, Sr. 81 818 431 15 0 1,66 1971 David Jaynes, Jr. 81 818 431 15 0 1,66 1971 David Jaynes, Jr. 81 818 435 15 0 1,66 1977 Brian Bethke, Jr. 31 32 33 33 1978 Nolan Cromwell, Jr. 94 94 96 97 1,78 1980 Frank Seurer, Jr. 96 815 519 4 7 1,26 1991 David Jaynes, Jr. 13 258 500 14 7,18 1991 David Jaynes, Jr. 13 258 500		Lyman Diven, Jr.				3		
1940 Raiph Miller, Sr. 22 52 420 8 - 251 1941 Raiph Miller, Sr. 54 100 540 12 3 657 1942 Ray Evans, So. 101 200 505 9 7 1,117 1943 Bob George 18 37 486 3 - 288 1944 Charlier Morfatt, So. 24 58 413 4 - 222 1945 George Gear, Fr. 21 58 362 4 - 222 1946 Ray Evans, Jr. 17 39 435 4 5 379 1947 Ray Evans, Sr. 30 60 500 0 4 598 1948 Dick Gilman, Jr. 44 129 341 14 4 945 1949 Dick Gilman, Sr. 49 118 415 16 4 885 1950 Chef Streihlow, So. 32 88 363 12 8 651 1951 Jerry Robertson, Jr. 55 101 545 11 3 478 8 10 925 1952 Jerry Robertson, Jr. 55 101 545 11 3 478 8 10 925 1952 Jerry Robertson, Jr. 55 101 545 11 3 438 1954 Wally Strauch, Jr. 28 79 354 7 1 343 1955 Wally Strauch, Jr. 32 80 400 10 5 596 1957 Wally Strauch, Jr. 32 80 400 10 5 596 1960 John Hadl, Jr. 43 87 43 5 3 3 320 1958 Larry McKnown, Sr. 10 23 435 1 2 219 1959 Lee Flachsbarth, So. 14 27 518 3 2 345 1960 John Hadl, Jr. 43 87 48 5 5 566 1961 John Hadl, Jr. 43 87 48 5 5 506 1965 Bolbby Skahan, So. 41 78 525 1 2 550 1966 Bobby Skahan, Sr. 23 47 489 5 0 299 1967 Bobby Douglass, Jr. 55 27 28 33 3 1971 David Jaynes, Jr. 153 287 33 21 31 1973 Scott McMichael, So. 74 156 474 13 5 1,044 1979 Tolard Jaynes, Jr. 153 287 33 1 5 2,253 1970 Parian Bethke, Jr. 23 53 34 5 1,044 1973 Brian Bethke, Jr. 23 53 34 5 1,044 1979 Tolard Jaynes, So. 44 607 61 7 1,366 1986 Mike Norseth, Sr. 140 566 6 6 1,258 1997 Calver, Weiler, Fr. 64 146 638 17 1,368 1997 Rain Bethke, Jr. 23 24 35 3 3 3 1997								
1942 Ray Evans. So. 101 200 505 9 7 1117 1943 Bob George 18 37 486 3 288 1944 Charlie Moffatt, So. 24 58 413 4 222 1945 George Gear, Fr. 21 58 362 4 223 1946 Ray Evans. Jr. 17 39 435 4 5 379 1947 Ray Evans. Sr. 30 60 500 0 4 598 1948 Dick Gilman, Sr. 44 129 341 14 49 4945 1949 Dick Gilman, Sr. 49 118 415 16 4 885 1950 Chet Strehlow, So. 32 88 363 12 8 651 1951 Jerry Robertson, Jr. 54 113 478 8 10 925 1952 Jerry Robertson, Jr. 54 113 478 8 10 925 1952 Jerry Robertson, Jr. 55 101 545 11 6 6868 1953 John McFarland, So. 28 79 354 7 1 343 1955 Wally Strauch, Jr. 32 80 400 10 5 596 1957 Wally Strauch, Jr. 32 80 400 10 5 596 1957 Wally Strauch, Jr. 32 80 400 10 5 596 1959 Wally Strauch, Jr. 32 80 400 10 5 596 1959 Wally Strauch, Jr. 34 387 494 5 3 566 1961 John Hadl, Jr. 43 87 494 5 3 566 1963 Steve Renko, So. 31 86 360 8 3 505 1964 Bobby Skahan, Sr. 28 86 525 4 - 366 6 6 12 316 1969 David Jaynes, Jr. 25 17 374 7 474 17 7 326 1968 Bobby Douglass, Jr. 25 17 374 17 375 37			22					
1943 Bob George 18 37 486 3 288 1944 Charlie Moffatt, So. 24 58 413 4 222 1945 George Gear, Fr. 21 58 362 4 223 1946 Ray Evans, Ir. 17 39 435 4 5 379 1947 Ray Evans, Sr. 30 60 500 0 4 598 1948 Dick Gilman, Jr. 44 129 341 14 14 945 1949 Dick Gilman, Jr. 44 129 341 14 14 945 1949 Dick Gilman, Jr. 44 129 341 14 14 945 1950 Chet Strehlow, So. 32 88 363 12 8 651 1951 Jerry Robertson, Jr. 54 113 478 8 10 925 1952 Jerry Robertson, Jr. 54 113 478 8 10 925 1953 John McFarland, So. 28 79 354 7 1 343 1954 Bev Buller, Jr. 18 51 353 9 3 303 1955 Wally Strauch, Sr. 26 43 604 3 3 320 1955 Wally Strauch, Sr. 26 43 604 3 3 320 1957 Wally Strauch, Sr. 26 43 604 3 3 320 1958 Larry McKnown, Sr. 10 23 435 1 2 2 19 1959 Lee Flachsbarth, So. 14 27 518 3 2 345 1960 John Hadl, Jr. 43 87 494 5 3 566 1961 John Hadl, Sr. 44 93 473 6 7 665 1962 Roger McFarland, Sr. 28 86 325 4 366 1963 Steve Renko, So. 31 86 360 8 3 505 1965 Bill Fenton, Jr. 35 104 337 9 2 500 1966 Bobby Skahan, So. 41 78 525 1 2 550 1967 Bobby Douglass, Sr. 84 168 500 6 12 3,136 1971 David Jaynes, Sr. 172 330 521 9 3 2,131 1978 Nolan Cromwell, Jr. 20 496 4 3 333 1976 Nolan Cromwell, Jr. 20 496 12 7 1,548 1979 Brian Bethke, Sr. 59 108 507 1,625 1980 Mike Orth, Sr. 144 290 496 1 4 1,99 1981 Frank Seurer, So. 49 107 411 8 2 605 1992 Chip Hilleary, Sr. 140 290 496 1 7 1,243 1993 Chip Hilleary, Sr. 106 136 40 7 1,648 1994 Orth Swell, Freston, Jr. 19 19 10 10 10 10 1996 Mat Dyonoboe, Jr. 19 19 10 10 10 10 1997 Zac Wegne							3	
1944 Charlie Moffatt, So. 24 58 315 4 222 1945 George Gear, Fr. 21 58 362 4 222 2158 362 4 222 2158 362 4 222 2158 362 4 222 2158 362 4 222 2158 363 34 5 379 21947 3948 2164 616man, Jr. 30 40 500 0 4 598 3948 2164 616man, Jr. 40 118 415 6 4 885 3949 3164 41 49 418 415 6 4 885 3950 Chet Strehlow, So. 32 88 363 12 8 651 3951 Jerry Robertson, Jr. 54 113 478 8 0 925 3952 Jerry Robertson, Sr. 55 101 545 11 6 868 3953 John McFarland, So. 28 79 354 7 1 343 349 3495 498 498 498 353 303 303 3955 Wally Strauch, Jr. 22 60 400 0 5 596 3956 Wally Strauch, Jr. 22 6 43 604 3 3 302 305 3						<u>9</u>	7	
1946 Ray Evans, Jr. 77 39 455 4 5 579 1947 Ray Evans, Sr. 30 60 500 0 4 598 1948 Dick Gilman, Jr. 44 129 341 14 14 945 1949 Dick Gilman, Jr. 49 118 415 16 4 885 1950 Chef Strehlow, So. 22 88 363 12 8 651 1951 Jerry Robertson, Jr. 54 113 478 8 10 925 1952 Jerry Robertson, Sr. 55 101 545 11 6 868 1953 John McFarland, So. 28 79 354 7 1 343 1954 Bev Buller, Jr. 18 51 353 9 3 303 1955 Wally Strauch, So. 28 76 368 11 3 498 1956 Wally Strauch, Sr. 26 43 604 3 3 320 1956 Wally Strauch, Sr. 26 43 604 3 3 320 1958 Lee Flachsbarth, So. 10 22 345 1959 Lee Flachsbarth, So. 14 27 518 3 2 345 1960 John Hadl, Jr. 43 87 494 5 3 566 1961 John Hadl, Sr. 44 93 473 6 7 666 1962 Roger McFarland, Sr. 28 86 325 4 - 366 1963 Steve Renko, So. 31 86 360 8 3 500 1964 Bobby Skahan, So. 41 78 525 1 2 550 1966 Bobby Skahan, Sr. 23 47 489 5 0 299 1967 Bobby Douglass, Jr. 82 173 474 11 7 326 1968 Bobby Douglass, Jr. 82 173 474 11 7 326 1970 Dan Heck, Jr. 18 188 33 15 0 169 1971 David Jaynes, Jr. 153 287 333 21 5 2,253 1973 David Jaynes, Jr. 153 287 333 21 5 2,253 1973 Brian Bethke, Jr. 23 53 43 5 1 344 1978 Harry Sydney, So. 44 107 41 7 1 3 4 1979 Brian Bethke, Jr. 23 53 43 5 1 3 4 1980 Frank Seurer, Jr. 127 259 490 15 7 1,286 1981 Frank Seurer, Jr. 127 259 490 15 7 1,281 1982 Frank Seurer, Jr. 127 259 490 15 7 1,581 1983 Frank Seurer, Jr. 127 259 490 15 7 1,581 1984 Mike Norseth, Jr. 23 53 53 53 7 1 1,581 1985 Mike Norseth, Jr. 131 258 508 13 1								
1948 Dick Gilman, Jr.								
1948 Dick Gilman, Jr.							5	
1949 Dick Gilman, Sr. 49 118 415 6 4 885 1950 Left Strehlow, So. 32 88 363 12 8 651 1951 Jerry Robertson, Ir. 54 113 478 8 10 925 1952 Jerry Robertson, Ir. 54 113 478 8 10 925 1952 Jerry Robertson, Ir. 54 113 478 8 10 925 1953 John McFarland, So. 28 79 354 7 1 343 1954 Bev Buller, Ir. 18 51 353 9 3 303 1955 Wally Strauch, So. 28 76 368 11 3 498 1956 Wally Strauch, Sr. 26 43 604 3 3 320 1956 Wally Strauch, Sr. 26 43 604 3 3 320 1958 Larry McKnown, Sr. 10 23 435 1 2 219 1959 Lee Flachsbarth, So. 14 27 518 3 2 345 1 2 219 1959 Lee Flachsbarth, So. 14 27 518 3 2 345 1 2 219 1960 John Hadl, Jr. 43 87 494 5 3 566 1961 John Hadl, Sr. 44 93 473 6 7 665 1962 Roger McFarland, Sr. 28 86 325 4 - 366 1963 Steve Renko, So. 31 86 360 8 3 505 1964 Bobby Skahan, So. 41 78 525 1 2 550 1966 Bobby Skahan, Sr. 23 47 489 5 0 299 1967 Bobby Douglass, Jr. 82 173 474 11 7 1,326 1968 Bobby Douglass, Jr. 82 173 474 11 7 1,326 1968 Bobby Douglass, Jr. 82 173 474 11 7 1,326 1968 Bobby Douglass, Jr. 82 173 474 11 7 1,326 1969 Phil Basier, So. 40 110 364 8 4 746 1970 Dan Heck, Jr. 81 188 431 15 10 1,69 1971 David Jaynes, So. 64 137 467 8 7 748 1972 David Jaynes, Sr. 172 330 521 9 13 2,131 1973 David Jaynes, Sr. 172 330 521 9 13 2,131 1974 Socth McMichael, So. 74 156 474 13 5 1044 1975 Nolan Cromwell, Jr. 20 49 408 4 3 333 1976 Nolan Cromwell, Jr. 20 49 408 4 3 333 1976 Nolan Cromwell, Sr. 13 43 302 3 1 273 1984 Socth, So								
1951 Jerry Robertson, Jr. 54 113 478 8 10 925 1952 Jerry Robertson, Sr. 55 101 545 11 6 868 1953 John McFarland, So. 28 79 354 7 343 1954 1955 Wally Strauch, Jr. 18 51 353 9 3 303 1955 Wally Strauch, Sr. 32 80 400 10 5 596 1957 Wally Strauch, Sr. 32 80 400 10 5 596 1957 Wally Strauch, Sr. 32 80 400 10 5 596 1957 Wally Strauch, Sr. 32 80 400 10 5 596 1957 Wally Strauch, Sr. 32 80 400 10 5 596 1958 Larry McKnown, Sr. 10 23 435 1 2 219 1959 Lee Flacisbarth, So. 14 27 518 3 2 345 1960 John Hadl, Jr. 43 87 494 5 3 566 1962 Roger McFarland, Sr. 28 86 325 4 - 366 1962 Roger McFarland, Sr. 28 86 325 4 - 366 1962 Roger McFarland, Sr. 28 86 325 4 - 366 1963 Steve Renko, So. 31 86 350 8 3 505 1965 Bill Fenton, Jr. 35 104 337 9 2 500 1966 Bobby Skahan, Sc. 23 47 489 5 0 299 1967 Bobby Douglass, Jr. 82 173 474 11 7 1,316 1969 Phil Basier, So. 40 110 3564 8 4 746 1970 Dan Heck, Jr. 81 188 451 15 10 1,616 1970 Dan Heck, Jr. 81 188 451 15 10 1,616 1973 David Jaynes, Sr. 172 330 521 9 3 2,253 1973 David Jaynes, Sr. 172 330 521 9 3 2,253 1973 David Jaynes, Sr. 172 330 521 9 3 2,253 1973 David Jaynes, Sr. 172 330 521 9 3 2,253 1974 Scott McMichael, So. 74 156 474 13 5 1,044 1975 Brian Bethke, Jr. 23 53 43 5 1 2,48 198 Frank Seurer, Fr. 64 146 438 11 5 797 1981 Frank Seurer, Fr. 64 146 438 11 5 797 1981 Frank Seurer, Sr. 187 353 350 19 14 2,789 1984 Kelly Donnohe, Sr. 141 256 551 13 12 1,253 1997 Ashelik Preston, Jr. 198 186 489 6 7 1,548 1997 2000 Dylen Smith, Jr. 136 249 408 6 7 1,548 1997 2000		Dick Gilman, Sr.						
1952 Jerry Robertson, Sr. 55 101 545 11 6 868 1953 John McFarland, So. 28 79 354 7 1 343 1954 Bev Buller, Jr. 18 51 353 9 3 303 1955 Wally Strauch, So. 28 76 368 11 3 498 1956 Wally Strauch, Jr. 32 80 400 10 5 596 1957 Wally Strauch, Sr. 26 43 604 3 3 3 302 305 1958 Larry McKnown, Sr. 10 23 435 1 2 219 1959 Lee Flachsbarth, So. 14 27 518 3 2 345 1960 John Hadl, Jr. 43 87 494 5 3 566 1961 John Hadl, Jr. 44 93 473 6 7 665 1962 Roger McFarland, Sr. 28 86 325 4 366 1962 Roger McFarland, Sr. 28 86 325 4 366 1963 Steve Renko, So. 31 86 360 8 3 505 1964 Bobby Skahan, So. 41 78 525 1 2 550 1965 Bill Fenton, Jr. 35 104 337 9 2 500 1966 Bobby Skahan, Sr. 23 47 489 5 0 299 1967 Bobby Douglass, Sr. 82 173 474 11 7 1,326 1968 Bobby Douglass, Sr. 84 168 500 6 12 1,316 1969 Phil Basier, So. 40 100 364 8 4 746 1970 Dan Heck, Jr. 81 188 431 15 10 1,69 1971 David Jaynes, Jr. 153 287 533 21 15 2,253 1973 David Jaynes, Sr. 153 287 533 21 15 2,253 1973 Sovid Jaynes, Sr. 153 287 533 21 15 2,253 1974 Scott McMichael, So. 74 156 474 13 5 1044 1975 Nolan Cromwell, Sr. 13 43 302 3 1 273 1977 Brian Bethke, Jr. 25 53 434 5 1 384 1975 Nolan Cromwell, Sr. 13 43 302 3 1 273 1986 Mike Norseth, Sr. 127 259 490 15 7 1,625 1983 Frank Seurer, Fr. 64 146 438 11 5 797 1981 Frank Seurer, Sr. 187 353 350 19 14 2,789 1986 Mike Norseth, Sr. 127 259 490 15 7 1,625 1986 Mike Norseth, Sr. 127 259 490 15 7 1,625 1996 Chip Hilleary, Jr. 98 188 521 5 6 1,665 1992 10000 1000000000000000000000000000								
1953 John McFarland, So. 28 79 354 7 1 343 1954 Bev Buller, Jr. 18 51 353 9 3 303 1955 Wally Strauch, Jr. 32 80 400 10 5 596 1957 Wally Strauch, Jr. 32 80 400 10 5 596 1958 Larry McKnown, Sr. 10 23 435 1 2 219 1959 Lee Flachsbarth, So. 14 27 518 3 2 345 1960 John Hadl, Jr. 43 87 494 5 3 566 1961 John Hadl, Jr. 43 87 494 5 3 566 1962 Roger McFarland, Sr. 28 86 325 4 - 366 1963 Steve Renko, So. 31 86 360 8 3 505 1964 Bobby Skahan, Sr. 28 86 325 4 - 366 1965 Bill Fenton, Jr. 35 104 337 9 2 500 1966 Bobby Skahan, Sr. 23 47 489 5 0 299 1967 Bobby Douglass, Sr. 84 168 500 6 12 1316 1968 Bobby Douglass, Sr. 84 168 500 6 12 1316 1969 Phill Basier, So. 40 110 364 8 4 746 1970 David Jaynes, So. 64 137 467 8 7 748 1971 David Jaynes, Sr. 172 330 521 9 15 2,253 1973 David Jaynes, Sr. 172 330 521 9 1 3,243 1974 Scott McMichael, So. 74 156 474 13 5 1,044 1975 Nolan Cromwell, Jr. 20 49 408 4 3 333 1976 Nolan Cromwell, Jr. 20 49 408 4 3 333 1978 Brian Bethke, Sr. 59 108 550 5 5 874 1980 Frank Seurer, Jr. 127 259 490 15 7 1,625 1981 Frank Seurer, Jr. 187 535 530 9 14 2,789 1982 Frank Seurer, Jr. 187 535 530 9 14 2,789 1983 Mike Norseth, Jr. 187 535 530 9 14 2,789 1984 Mike Norseth, Jr. 187 535 530 9 14 2,789 1985 Mark Williams, Sr. 144 290 290 15 7 1,625 1980 Mark Volumer, Jr. 98 188 521 5 6 1,265 1980 Toda Mesho, Sr. 197 198 160 3 3 1,233 1991 Asheliki Preston, Jr. 98 188 521 5 6 1,266 2001 Dayne Smith, Jr. 135 263 505 6 9 1,682 2002 Daylen Smit								
1955 Wally Strauch, So. 28 76 368 11 3 498 1956 Wally Strauch, Jr. 32 80 400 10 5 596 1957 Wally Strauch, Sr. 26 43 604 3 3 320 1958 Larry McKnown, Sr. 10 23 435 1 2 219 1959 Lee Flachsbarth, So. 14 27 518 3 2 345 1960 John Hadl, Jr. 43 87 494 5 3 566 1961 John Hadl, Sr. 44 93 473 6 7 665 1962 Roger McFarland, Sr. 28 86 325 4 366 1962 Roger McFarland, Sr. 28 86 325 4 366 1963 Steve Renko, So. 31 86 350 8 3 505 1964 Bobby Skahan, So. 41 78 525 1 2 550 1965 Bill Fenton, Jr. 35 104 337 9 2 550 1966 Bobby Skahan, Sr. 23 47 489 5 0 299 1967 Bobby Douglass, Jr. 82 173 474 11 7 1,326 1968 Bobby Douglass, Jr. 82 173 474 11 7 1,326 1969 Phill Basler, So. 40 110 364 8 4 7 7 7 7 7 7 7 7 7		John McFarland, So.						
1956 Wally Strauch, Jr. 32 80 400 10 5 596 1957 Wally Strauch, Sr. 26 43 604 3 3 320 1958 Larry McKnown, Sr. 10 23 435 1 2 219 1959 Lee Flachsbarth, So. 14 27 518 3 2 345 1960 John Hadl, Jr. 43 87 494 5 3 566 1961 John Hadl, Sr. 44 93 473 6 7 665 1962 Roger McFarland, Sr. 28 86 325 4 366 1963 Steve Renko, So. 31 86 350 8 3 505 1964 Bobby Skahan, So. 41 78 525 1 2 550 1965 Bill Fenton, Jr. 35 104 337 9 2 500 1966 Bobby Skahan, Sr. 23 47 489 5 0 209 1967 Bobby Douglass, Jr. 82 173 474 11 7 1,326 1968 Bobby Douglass, Jr. 81 188 431 15 10 1,669 1971 David Jaynes, So. 64 137 467 8 7 748 1972 David Jaynes, Sr. 172 330 521 9 13 2,131 1974 Scott McMichael, So. 74 156 474 13 5 1,044 1975 Nolan Cromwell, Jr. 20 49 408 4 3 333 1976 Nolan Cromwell, Jr. 20 49 408 4 3 333 1978 Karry Sydney, So. 44 107 411 8 2 605 1980 Frank Seurer, Jr. 136 235 535 530 19 12 236 1981 Frank Seurer, Fr. 64 146 438 11 5 797 1981 Frank Seurer, Sr. 187 353 550 19 14 2,789 1984 Mike Norseth, Sr. 127 259 490 15 7 1,625 1983 Frank Seurer, Sr. 187 353 550 19 14 2,789 1984 Mike Norseth, Sr. 127 259 490 15 7 1,625 1985 Malk Norseth, Sr. 127 259 490 15 7 1,625 1986 Mike Orth, Sr. 144 290 496 12 7 1,548 1987 Marry Sydney, So. 127 244 500 12 5 9,98 1988 Kelly Donohoe, Sr. 141 256 551 13 12 2,125 1990 Other Smith, Sr. 144 290 496 12 7 1,548 1997 Zac Wegner, Jr. 98 188 521 5 6 1,259 1990 Dylen Smith, Jr. 136 239 569 6 9 1,622 1991 Todd Reesing, Sr. 137 248 357 57 3 3,48 19								
1957 Wally Strauch, Sr. 26 43 604 3 3 320 1958 Larry McKnown, Sr. 10 23 455 1 2 219 1959 Lee Flachsbarth, So. 14 27 518 3 2 345 1960 John Hadl, Jr. 43 87 494 5 3 566 1962 Roger McFarland, Sr. 28 86 325 4 - 366 1962 Roger McFarland, Sr. 28 86 325 4 - 366 1963 Steve Renko, So. 31 86 350 8 3 505 1964 Bobby Skahan, So. 41 78 525 1 2 550 1965 Bill Fenton, Jr. 35 104 337 9 2 500 1966 Bobby Skahan, Sr. 23 47 489 5 0 299 1967 Bobby Douglass, Jr. 82 173 474 11 7 1,326 1968 Bobby Douglass, Jr. 84 168 500 6 12 1316 1969 Phil Basier, So. 40 110 364 8 4 746 1970 Dan Heck, Jr. 81 188 431 15 10 1,169 1971 David Jaynes, So. 64 137 467 8 7 748 1972 David Jaynes, So. 64 137 467 8 7 748 1972 David Jaynes, Sr. 172 330 521 9 13 2,131 1974 Scott McMichael, So. 74 156 474 13 5 1,044 1975 Nolan Cromwell, Jr. 20 49 408 4 3 333 1976 Nolan Cromwell, Jr. 20 49 408 4 3 334 1976 Nolan Cromwell, Sr. 23 53 434 5 1 364 384 1978 Harry Sydney, So. 89 176 506 11 4 1,199 1982 Frank Seurer, Fr. 64 146 438 11 5 797 1981 Frank Seurer, Fr. 64 146 438 11 5 797 1981 Frank Seurer, Sr. 187 353 530 19 14 2,769 1984 Mike Norseth, Jr. 136 239 569 6 9 1,625 1985 Mike Norseth, Jr. 136 239 569 6 9 1,625 1985 Mike Norseth, Jr. 136 239 569 6 9 1,625 1986 Mike Orth, Sr. 144 290 496 12 7 1,548 1995 Mark Williams, Sr. 174 282 617 10 14 1,957 1996 Mark Williams, Sr. 174 282 617 10 14 1,957 1996 Mark Williams, Sr. 174 282 617 10 14 1,957 1996 Mark Williams, Sr. 174 282 617 10 14 1,957 1999 1000 1000 1000 1000 1000 1000 1000 1000 100		Wally Strauch, Jr.						
1950 John Hadl, Jr. 44 87 5494 5 3 566 1961 John Hadl, Jr. 44 87 478 5 6 7 665 1962 Roger McFarland, Sr. 28 86 325 4 366 1963 Steve Renko, So. 31 86 360 8 3 505 1964 Bobby Skahan, So. 41 78 525 1 2 550 1965 Billi Fenton, Jr. 35 104 337 9 2 500 1966 Bobby Skahan, Sr. 23 47 489 5 0 299 1967 Bobby Douglass, Jr. 82 173 474 11 7 1,326 1968 Bobby Douglass, Sr. 84 168 500 6 12 1,316 1969 Phil Basler, So. 40 110 364 8 4 746 1970 Dan Heck, Jr. 81 188 431 15 10 1,669 1971 David Jaynes, So. 64 137 467 8 7 748 1972 David Jaynes, So. 64 137 467 8 7 748 1973 David Jaynes, Sr. 172 330 521 9 13 2,131 1974 Scott McMichael, So. 74 156 474 13 5 1,044 1975 Nolan Cromwell, Jr. 20 49 408 4 3 333 1976 Nolan Cromwell, Jr. 20 49 408 4 3 333 1977 Brian Bethke, Jr. 23 53 434 5 1 384 1990 Frank Seurer, Fr. 64 164 439 11 5 797 1981 Frank Seurer, Fr. 64 146 439 11 5 797 1982 Frank Seurer, Fr. 64 146 439 11 5 797 1983 Frank Seurer, Sr. 127 259 490 15 7 1,625 1985 Mike Norseth, Jr. 136 239 569 6 9 1,682 1986 Mike Orth, Sr. 144 290 496 12 7 1,548 1987 Kelly Donohoe, Jr. 137 258 508 13 9,844 1989 Chip Hilleary, Jr. 98 188 521 5 6 1,267 1990 Chip Hilleary, Jr. 98 186 550 6 7 1,685 1991 John 100 17 17 17 17 17 17 1		Wally Strauch, Sr.				3	3	
1960 John Hadl, Jr.								
1961 John Hadl, Sr. 24 93 473 6 7 665 1962 Roger McFarland, Sr. 28 86 325 4 - 366 1963 Steve Renko, So. 31 86 360 8 3 505 1964 Bobby Skahan, So. 41 78 525 1 2 550 1965 Bill Fenton, Jr. 35 104 337 9 2 500 1966 Bobby Skahan, Sr. 23 47 489 5 0 299 1967 Bobby Douglass, Jr. 82 173 474 11 7 1,326 1968 Bobby Douglass, Jr. 82 173 474 11 7 1,326 1968 Bobby Douglass, Jr. 82 173 474 11 7 1,326 1969 Phil Basler, So. 40 110 364 8 4 746 1970 Dan Heck, Jr. 81 188 431 15 10 1,69 1971 David Jaynes, So. 64 137 467 8 7 748 1972 David Jaynes, Sr. 153 287 533 21 15 2,253 1973 David Jaynes, Sr. 172 330 252 9 13 2,131 1974 Scott McMichael, So. 74 156 474 13 5 1,044 1975 Nolan Cromwell, Jr. 20 49 408 4 3 333 1976 Nolan Cromwell, Jr. 20 49 408 4 3 333 1978 Harry Sydney, So. 44 107 411 8 2 605 1979 Brian Bethke, Jr. 23 53 434 5 1 384 1978 Harry Sydney, So. 44 107 411 8 2 605 1979 Brian Bethke, Sr. 59 108 550 5 5 874 1982 Frank Seurer, Fr. 64 146 438 11 5 797 1984 Mike Norseth, Jr. 127 259 490 15 7 1,625 1985 Mike Norseth, Jr. 136 239 569 6 9 1,682 1985 Mike Norseth, Jr. 136 239 569 6 9 1,682 1986 Mile Orth, Sr. 144 290 496 12 7 1,548 1987 Asheiki Preston, Jr. 137 258 508 13 9 1,844 1989 Kelly Donohoe, Sr. 141 256 551 13 12 2,125 1990 Chip Hilleary, Sr. 106 215 493 11 12 1,583 1991 Chip Hilleary, Sr. 106 215 493 11 12 1,583 1993 Asheiki Preston, Jr. 96 185 519 4 10 1,232 1994 Matry Williams, Sr. 140 306 458 11 10 1,963 2007 Todd Reesing, Jr. 99 186 657 13 3,848								
1963 Steve Renko, So. 31 86 360 8 3 505 1964 Bobby Skahan, So. 41 78 525 1 2 550 1965 Bill Fenton, Jr. 35 104 337 9 2 500 1966 Bobby Skahan, Sr. 23 47 489 5 0 299 1967 Bobby Douglass, Jr. 82 173 474 11 7 1,326 1968 Bobby Douglass, Sr. 84 168 500 6 12 1,316 1968 Bobby Douglass, Sr. 84 168 500 6 12 1,316 1969 Phill Basler, So. 40 110 364 8 4 746 1970 Dan Heck, Jr. 81 188 431 15 10 1,169 1971 David Jaynes, So. 64 137 467 8 7 748 1972 David Jaynes, Sr. 172 330 521 9 13 2,131 1974 Scott McMichael, So. 74 156 474 13 5 1,044 1975 Nolan Cromwell, Jr. 20 49 408 4 3 333 1976 Nolan Cromwell, Jr. 23 53 434 5 1 384 1978 Harry Sydney, So. 44 107 411 8 2 605 1979 Brian Bethke, Sr. 59 108 550 5 5 874 1980 Frank Seurer, Jr. 64 146 438 11 5 797 1981 Frank Seurer, Jr. 127 259 490 15 7 1,625 1985 Mike Norseth, Jr. 136 239 569 6 9 1,682 1985 Mike Norseth, Jr. 136 239 569 6 9 1,682 1985 Mike Norseth, Jr. 136 239 569 6 9 1,682 1985 Mike Norseth, Jr. 136 239 569 6 9 1,682 1985 Mike Norseth, Sr. 227 408 556 11 15 2,995 1986 Frank Seurer, Sr. 187 353 530 19 14 2,789 1984 Mike Orth, Sr. 144 290 496 12 7 1,548 1997 Kelly Donohoe, So. 72 144 500 12 3 981 1988 Kelly Donohoe, So. 72 144 500 12 3 981 1989 Kelly Donohoe, Sr. 141 256 551 13 12 1,253 1994 Asheiki Preston, Jr. 96 185 519 4 10 1,263 1995 Mark Williams, Sr. 174 282 617 10 14 1,957 1996 Matt Johner, Jr. 96 185 519 4 10 1,263 1000 Dylen Smith, Jr. 135 263 513 7 12 1,599 1000 Dylen Smith, Jr. 135 263 513 7 12 1,599 1000 Dylen Smith, Sr. 140 366 458 11 1		John Hadl, Sr.				6	7	665
1964 Bobby Skahan, So.							 7	
1966 Bolby Skalan, Sr. 23 47 489 5 0 299 1967 Bolby Douglass, Jr. 82 173 474 11 7 1,326 1968 Bolby Douglass, Sr. 84 168 500 6 12 1,316 1969 Phil Basler, So. 40 110 364 8 4 746 1970 Dan Heck, Jr. 81 188 431 15 0 1,669 1971 David Jaynes, So. 64 137 467 8 7 748 1972 David Jaynes, So. 64 137 467 8 7 748 1973 David Jaynes, Sr. 172 330 521 9 13 2,131 1974 Scott McMichael, So. 74 156 474 13 5 1,044 1975 Nolan Cromwell, Jr. 20 49 408 4 3 333 1976 Nolan Cromwell, Sr. 13 43 302 3 1 273 1977 Brian Bethke, Jr. 23 53 434 5 1 384 1978 Harry Sydney, So. 44 107 411 8 2 605 1979 Brian Bethke, Jr. 23 53 434 5 1 384 1980 Frank Seurer, Fr. 64 146 438 11 5 797 1981 Frank Seurer, Jr. 127 259 490 15 7 1,625 1983 Frank Seurer, Jr. 127 259 490 15 7 1,625 1984 Mike Norseth, Jr. 136 239 550 6 9 1,682 1985 Mike Norseth, Sr. 227 408 550 12 3 981 1988 Kelly Donohoe, So. 72 144 500 12 3 981 1988 Kelly Donohoe, So. 72 144 500 12 3 981 1989 Kally Donohoe, So. 72 144 500 12 3 981 1989 Mark Williams, Sr. 106 215 493 11 12 1,583 1990 Chip Hilleary, Sr. 106 215 493 11 12 1,583 1991 Chip Hilleary, Sr. 106 215 493 11 12 1,583 1993 Asheiki Preston, Jr. 98 188 521 5 6 1,267 1994 Asheiki Preston, Jr. 96 185 519 4 0 1,275 1995 Mark Williams, Sr. 174 282 617 10 14 1,957 1996 Mike Order Fr. 104 184 458 5 4 970 1997 Zac Wegner, So. 279 281 637 10 14 1,957 1996 Mike Order Fr. 104 184 565 10 13 1,93 1900 Dylen Smith, Jr. 135 263 513 7 12 1,599 2001 Dylen Smith, Jr. 135 263 605 6			41		.525	1	2	550
1968 Bobby Douglass, Jr. 82 173 474 11 7 1,326 1968 Bobby Douglass, Sr. 84 168 500 6 12 1,316 1969 Phil Basler, So. 40 110 364 8 4 746 1970 Dan Heck, Jr. 81 188 431 15 10 1,169 1971 David Jaynes, Jr. 153 287 467 8 7 748 1972 David Jaynes, Sr. 172 330 521 9 13 2,131 1973 David Jaynes, Sr. 172 330 521 9 13 2,131 1974 Scott McMichael, So. 74 156 474 13 5 1,044 1975 Nolan Cromwell, Jr. 20 49 408 4 3 333 1976 Nolan Cromwell, Jr. 20 49 408 4 3 333 1976 Nolan Cromwell, Sr. 13 43 302 3 273 1977 Brian Bethke, Jr. 23 53 434 5 1 384 1978 Harry Sydney, So. 44 107 411 8 2 605 1979 Brian Bethke, Sr. 59 108 550 5 5 874 1980 Frank Seurer, Fr. 64 146 438 11 5 797 1981 Frank Seurer, Sr. 87 353 530 19 14 2,789 1982 Frank Seurer, Sr. 187 353 530 19 14 2,789 1984 Mike Norseth, Jr. 136 239 569 6 9 1,682 1985 Mike Norseth, Sr. 227 408 556 11 15 2,995 1986 Mike Orth, Sr. 144 290 496 12 7 1,548 1986 Kelly Donohoe, Sr. 141 256 551 13 12 2,125 1990 Chip Hilleary, Jr. 98 188 521 5 6 1,267 1991 Chip Hilleary, Jr. 98 188 521 5 6 1,267 1992 Chip Hilleary, Jr. 98 188 521 5 6 1,267 1994 Adam Barmann, Sr. 174 282 617 10 14 1,957 1995 Mark Williams, Sr. 174 282 617 10 14 1,957 1996 Marto Minsey, Fr. 88 202 436 11 7 1,730 1995 Mark Williams, Sr. 174 282 617 10 14 1,957 1996 Marto Minsey, Fr. 88 202 436 6 7 1,368 1995 Mark Williams, Sr. 174 282 617 10 14 1,957 1996 Marto Minsey, Fr. 88 202 436 6 7 1,368 1995 Mark Williams, Sr. 174 282 617 10 14 1,957 1996 Marto Minsey, Fr. 88 202 436 6 7 1,366 2001 Marto Minsey, Fr. 104 184	1965	Bill Fenton, Jr.		104	.337	9	2	500
1968 Bobby Douglass, Sr. 84 168 500 6 12 1,316 1969 Phil Basler, So. 40 110 364 8 4 746 746 746 747 748 749 749 749 748 749 748 749 749 748 749 748 749 748 749 748 749 748 749 748 749 748 749 748 749 748 749 748 749 748 749 748 749 748 749 748 748 749 748 748 749 748 748 749 748 748 749 748 748 748 748 749 748						5 11		
1970 Dan Heck, Jr. 81 188 431 15 10 1,169 1971 David Jaynes, So. 64 137 467 8 7 748 1972 David Jaynes, Sr. 172 330 521 9 13 2,131 1973 David Jaynes, Sr. 172 330 521 9 13 2,131 1974 Scott McMichael, So. 74 156 474 13 5 1,044 1975 Nolan Cromwell, Jr. 20 49 408 4 3 333 1976 Nolan Cromwell, Jr. 20 49 408 4 3 333 1977 Brian Bethke, Jr. 23 53 343 5 1 384 1978 Harry Sydney, So. 44 107 411 8 2 605 1979 Brian Bethke, Sr. 59 108 550 5 5 874 1980 Frank Seurer, Fr. 64 146 438 11 5 797 1981 Frank Seurer, Sr. 187 353 530 19 14 2,789 1982 Frank Seurer, Sr. 187 353 530 19 14 2,789 1983 Frank Seurer, Sr. 187 353 530 19 14 2,789 1984 Mike Norseth, Jr. 136 239 569 6 9 1,682 1985 Mike Orth, Sr. 144 290 496 12 7 1,548 1986 Kelly Donohoe, Sr. 141 256 551 13 12 2,125 1990 Chip Hilleary, Jr. 98 188 521 5 6 1,267 1991 Chip Hilleary, Jr. 98 188 521 5 6 1,267 1992 Chip Hilleary, Sr. 106 215 493 11 12 1,583 1993 Asheiki Preston, Jr. 97 159 610 3 3 1,233 1994 Asheiki Preston, Jr. 96 185 519 4 10 1,232 1995 Mark Williams, Sr. 174 282 617 10 14 1,957 1996 Matt Johner, Jr. 91 186 489 6 7 1,367 1999 Dylen Smith, Jr. 135 263 513 7 1,215 2002 Bill Whittemore, Jr. 151 305 495 6 11 1,666 2003 Bill Whittemore, Jr. 191 186 637 12 1,583 2004 Adam Barmann, So. 104 184 565 10 13 1,933 2007 Todd Reesing, Jr. 124 266 58 7 1,963 2008 Todd Reesing, Jr. 128 261 490 10 8 1,444 2014 Michael Cummings, Jr. 137 244 561 6 9 1,715 2016 Montell Cozart, Jr. 112 191 586 9 7 1,075 2017 Peyton Bender, Jr.								
1972 David Jaynes, So. 64 137 467 8 7 748 1972 David Jaynes, Jr. 153 287 533 21 15 2,253 1973 David Jaynes, Sr. 172 330 521 9 13 2,131 1974 Scott McMichael, So. 74 156 474 13 5 1,044 1975 Nolan Cromwell, Jr. 20 49 408 4 3 333 1976 Nolan Cromwell, Jr. 20 49 408 4 3 333 1976 Nolan Cromwell, Jr. 20 49 408 4 3 333 1977 Brian Bethke, Jr. 23 53 434 5 1 384 1978 Harry Sydney, So. 44 107 411 8 2 605 1979 Brian Bethke, Sr. 59 108 550 5 5 874 1980 Frank Seurer, Fr. 64 146 438 11 5 797 1981 Frank Seurer, So. 89 176 506 11 4 1,199 1982 Frank Seurer, Jr. 127 259 490 15 7 1,625 1983 Frank Seurer, Sr. 187 353 530 19 14 2,789 1984 Mike Norseth, Jr. 136 239 5569 6 9 1,682 1985 Mike Norseth, Jr. 136 239 5569 6 9 1,682 1985 Mike Norseth, Jr. 137 248 508 13 9 1,844 1989 Kelly Donohoe, Sr. 144 290 496 12 7 1,548 1989 Kelly Donohoe, Sr. 144 256 551 13 12 2,125 1990 Chip Hilleary, Sr. 106 215 493 11 12 1,583 1991 Chip Hilleary, Jr. 98 188 521 5 6 1,267 1992 Chip Hilleary, Sr. 106 215 493 11 12 1,583 1993 Asheiki Preston, Jr. 97 186 489 6 7 1,686 1995 Mark Williams, Sr. 174 282 617 10 14 1,957 1998 Zac Wegner, Jr. 91 186 489 6 7 1,367 1999 Dylen Smith, Jr. 135 263 513 7 12 1,599 1998 Zac Wegner, Jr. 91 186 489 6 7 1,367 1999 Tondone Smith, Sr. 140 306 448 65 10 13 1,193 2001 Mario Kinsey, Fr. 88 202 436 11 7 1,215 2002 Bill Whittemore, Jr. 151 305 495 6 11 1,666 2003 Bill Whittemore, Jr. 151 305 495 6 11 1,666 2003 Bodd Reesing, Jr. 140 140 140 140 2014 Michael Cummin		Phil Basler, So.						
1972 David Jaynes, Jr. 153 287 533 21 15 2,253 1973 David Jaynes, Sr. 172 330 521 9 13 2,131 1974 Scott McMichael, So. 74 156 474 13 5 1,044 1975 Nolan Cromwell, Jr. 20 49 408 4 3 3333 1976 Nolan Cromwell, Jr. 20 49 408 4 3 3333 1976 Nolan Cromwell, Sr. 13 43 302 3 1 273 1977 Brian Bethke, Jr. 23 53 434 5 1 384 1978 Harry Sydney, So. 44 107 411 8 2 605 1979 Brian Bethke, Sr. 59 108 550 5 5 874 1980 Frank Seurer, Fr. 64 146 438 11 5 797 1981 Frank Seurer, So. 89 176 506 11 4 1,199 1982 Frank Seurer, Sr. 187 353 530 19 14 2,789 1982 Frank Seurer, Sr. 187 353 530 19 14 2,789 1984 Mike Norseth, Jr. 136 239 569 6 9 1,682 1985 Mike Norseth, Sr. 227 408 556 11 15 2,995 1986 Mike Orth, Sr. 144 290 496 12 7 1,548 1989 Kelly Donohoe, So. 72 144 500 12 3 981 1988 Kelly Donohoe, So. 72 144 500 12 3 981 1989 Kelly Donohoe, Sr. 141 256 551 13 12 2,125 1990 Chip Hilleary, So. 129 224 576 11 7 7,730 1991 Chip Hilleary, Sr. 106 215 493 11 12 1,583 1993 Asheiki Preston, Jr. 97 159 610 3 3 1,233 1994 Asheiki Preston, Jr. 97 159 610 3 3 1,232 1997 Zac Wegner, Jr. 91 186 489 6 7 1,367 1998 Mark Williams, Sr. 174 282 617 10 14 1,957 1999 Dylen Smith, Jr. 135 263 513 7 12 1,599 2000 Dylen Smith, Jr. 135 263 513 7 12 1,599 2001 Mario Kinsey, Fr. 88 202 436 11 7 1,215 2002 Bill Whittemore, Jr. 151 305 495 6 11 1,666 2003 Bill Whittemore, Jr. 151 305 495 6 11 1,666 1250 130								
1973 David Jaynes, Sr. 172 330 521 9 13 2,131 1974 Scott McMichael, So. 74 156 474 13 5 1,044 1975 Nolan Cromwell, Jr. 20 49 408 4 3 333 1976 Nolan Cromwell, Sr. 13 43 302 3 1 273 1977 Brian Bethke, Jr. 23 53 434 5 1 384 1978 Harry Sydney, So. 44 107 411 8 2 605 1979 Brian Bethke, Sr. 59 108 550 5 5 874 1980 Frank Seurer, Fr. 64 146 438 11 5 797 1981 Frank Seurer, So. 89 176 506 11 4 1,199 1982 Frank Seurer, Jr. 127 259 490 15 7 1,625 1983 Frank Seurer, Sr. 187 353 530 19 14 2,789 1984 Mike Norseth, Jr. 136 239 569 6 9 1,682 1985 Mike Norseth, Jr. 136 239 569 6 9 1,682 1985 Mike Norseth, Sr. 227 408 556 11 15 2,995 1986 Kelly Donohoe, Sr. 141 250 496 12 7 1,548 1987 Kelly Donohoe, Jr. 131 258 508 13 9 1,844 1989 Kelly Donohoe, Jr. 131 258 508 13 9 1,844 1989 Kelly Donohoe, Jr. 131 258 508 13 9 1,844 1990 Chip Hilleary, So. 129 224 576 11 7 7,730 1991 Chip Hilleary, Sr. 106 215 493 11 12 1,583 1993 Asheiki Preston, Jr. 97 159 610 3 3 1,233 1994 Asheiki Preston, Jr. 97 159 610 3 3 1,232 1995 Mark Williams, Sr. 106 185 519 4 10 1,232 1997 Zac Wegner, Jr. 91 186 489 6 7 1,367 2000 Dylen Smith, Jr. 135 263 513 7 12 1,599 2001 Mario Kinsey, Fr. 88 202 436 11 7 1,215 2002 Bill Whittemore, Jr. 151 305 495 6 11 1,666 2003 Bill Whittemore, Jr. 151 305 495 6 11 1,666 2004 Adam Barmann, So. 141 262 538 9 12 1,427 2005 Jason Swanson, Sr. 105 190 553 10 7 1,223 2006 Ryan Willis, Fr. 104 184 565 10 13 1,193 2010 Ordan Webb, Fo. 121 14 565 8 7 1,195 2011 Jor		David Jaynes, Jr.						
1975 Nolan Cromwell, Jr. 20 49 408 4 3 333 1976 Nolan Cromwell, Sr. 13 43 302 3 1 273 1978 Harry Sydney, So. 44 107 411 8 2 605 1979 Brian Bethke, Sr. 59 108 550 5 5 874 1980 Frank Seurer, Fr. 64 146 438 11 5 797 1981 Frank Seurer, Fr. 64 146 438 11 5 797 1981 Frank Seurer, Jr. 127 259 490 15 7 1,625 1982 Frank Seurer, Jr. 127 259 490 15 7 1,625 1982 Mike Norseth, Jr. 136 239 569 6 9 1,682 1984 Mike Orth, Sr. 144 290 496 12 7 1,548 1985 Mike Orth, Sr.<		David Jaynes, Sr.						
1976 Nolan Cromwell, Sr. 13 43 302 3 1 273 1977 Brian Bethke, Jr. 23 53 434 5 1 384 1978 Harry Sydney, So. 44 107 411 8 2 605 1979 Brian Bethke, Sr. 59 108 550 5 5 874 1980 Frank Seurer, Fr. 64 146 438 11 5 797 1981 Frank Seurer, So. 89 176 506 11 4 1,199 1982 Frank Seurer, Jr. 127 259 490 15 7 1,625 1983 Frank Seurer, Sr. 187 353 530 19 14 2,789 1984 Mike Norseth, Jr. 136 239 569 6 9 1,682 1985 Mike Norseth, Sr. 227 408 556 11 15 2,995 1986 Mike Orth, Sr. 144 290 496 12 7 1,548 1987 Kelly Donohoe, So. 72 144 500 12 3 981 1988 Kelly Donohoe, Jr. 131 258 508 13 9 1,844 1989 Kelly Donohoe, Jr. 131 258 508 13 9 1,844 1999 Chip Hilleary, So. 129 224 576 11 7 7,730 1991 Chip Hilleary, Sr. 106 215 493 11 12 1,583 1993 Asheiki Preston, Jr. 97 159 610 3 3 1,233 1994 Asheiki Preston, Jr. 97 159 610 3 3 1,233 1995 Mark Williams, Sr. 174 282 617 10 14 1,957 1996 Matt Johner, Jr. 96 185 519 4 10 1,232 1997 Zac Wegner, Jr. 91 186 489 6 7 1,367 2001 Bill Whittemore, Jr. 151 305 495 6 11 1,666 2003 Bill Whittemore, Jr. 151 305 495 6 11 1,666 2004 Adam Barmann, So. 141 262 538 9 12 1,427 2005 Jason Swanson, Sr. 105 190 553 10 7 1,223 2006 Ryan Wells, Fr. 104 184 565 10 13 1,93 2010 Jordan Webb, Fr. 121 14 565 8 7 1,195 2011 Jordan Webb, Fr. 121 14 565 6 6 9 1,715 2012 Jayne Crist, Sr. 103 24 561 6 9 7,105 2013 Jake Heaps, Jr. 128 261 490 10 8 1,414 2014 Michael Cummings, Jr. 137 244 561 6 9 7,105 2017 Peyton Bender, Jr. 112 19 586 9 7 1,075 2018 Peyton Ben								
1978 Harry Sydney, So. 44 107 411 8 2 605 1979 Brian Bethke, Sr. 59 108 550 5 5 874 1980 Frank Seurer, Fr. 64 146 438 11 5 797 1981 Frank Seurer, Jr. 127 259 490 15 7 1,625 1982 Frank Seurer, Jr. 127 259 490 15 7 1,625 1983 Frank Seurer, Jr. 127 259 490 15 7 1,625 1984 Frank Seurer, Sr. 187 353 530 19 14 2,789 1985 Mike Norseth, Jr. 136 239 569 6 9 1,682 1985 Mike Norseth, Sr. 227 408 556 11 15 2,995 1986 Mike Orth, Sr. 144 290 496 12 7 1,548 1987 Kelly Donohoe, Sr. 141 250 496 12 7 1,548 1988 Kelly Donohoe, Jr. 131 258 508 13 9 1,844 1989 Kelly Donohoe, Jr. 131 258 508 13 9 1,844 1989 Kelly Donohoe, Sr. 141 256 551 13 12 2,125 1990 Chip Hilleary, So. 129 224 576 11 7 1,730 1991 Chip Hilleary, Sr. 106 215 493 11 12 1,583 1993 Asheiki Preston, Jr. 97 159 610 3 3 1,233 1994 Asheiki Preston, Sr. 88 156 564 6 7 1,168 1995 Mark Williams, Sr. 106 185 519 4 10 1,232 1997 Zac Wegner, Jr. 91 186 489 6 7 1,367 1998 Zac Wegner, Jr. 91 186 489 6 7 1,367 1999 Dylen Smith, Jr. 135 263 513 7 12 1,599 2000 Dylen Smith, Jr. 135 263 513 7 12 1,599 2001 Mario Kinsey, Fr. 88 202 436 11 7 1,215 2002 Bill Whittemore, Jr. 151 305 495 6 11 1,666 2003 Bill Whittemore, Jr. 151 305 495 6 11 1,666 2004 Adam Barmann, So. 141 262 538 9 12 1,427 2005 Jason Swanson, Sr. 105 190 553 10 7 1,223 2006 Todd Reesing, Jr. 495 329 665 13 32 3,888 2007 Todd Reesing, Jr. 495 329 665 6 8 1,715 2011 Jordan Webb, Fo. 179 281 637 10 10 1,609 2012 Dayne Crist, Sr. 103 244 561 6 9 1,715 2013								
1979 Brian Bethke, Sr. 59 108 550 5 874 1980 Frank Seurer, Fr. 64 146 438 11 5 797 1981 Frank Seurer, So. 89 176 506 11 4 1,199 1982 Frank Seurer, Jr. 127 259 490 15 7 1,625 1983 Frank Seurer, Sr. 187 353 530 19 14 2,789 1984 Mike Norseth, Jr. 136 239 569 6 9 1,682 1985 Mike Norseth, Sr. 127 249 2496 12 7 1,548 1985 Mike Norseth, Sr. 124 290 496 12 7 1,548 1986 Mike Orth, Sr. 144 290 496 12 7 1,548 1987 Kelly Donohoe, So. 72 144 500 12 3 981 1988 Kelly Donohoe, So. 72 144 500 12 3 981 1988 Kelly Donohoe, Sr. 141 256 551 13 12 2,125 1990 Chip Hilleary, So. 129 224 576 11 7 1,730 1991 Chip Hilleary, Jr. 98 188 521 5 6 1,267 1992 Chip Hilleary, Sr. 106 215 493 11 12 1,583 1993 Asheiki Preston, Jr. 97 159 610 3 3 1,233 1994 Asheiki Preston, Jr. 97 159 610 3 3 1,233 1995 Mark Williams, Sr. 174 282 617 10 14 1,957 1996 Matt Johner, Jr. 96 185 519 4 10 1,232 1997 Zac Wegner, Jr. 91 186 489 6 7 1,367 1999 Dylen Smith, Jr. 135 263 513 7 12 1,599 2000 Dylen Smith, Jr. 135 263 513 7 12 1,599 2003 Bill Whittemore, Jr. 151 305 495 6 11 1,666 2003 Bill Whittemore, Sr. 159 263 605 6 18 2,385 2004 Adam Barmann, So. 141 262 538 9 12 1,427 2005 Jason Swanson, Sr. 105 190 553 10 7 1,223 2006 Kerry Mele, Fr. 104 184 565 10 13 1,193 2007 Todd Reesing, Jr. 495 329 665 13 32 3,888 2009 Todd Reesing, Jr. 495 329 665 13 32 3,888 2009 Todd Reesing, Jr. 495 329 665 13 32 3,888 2009 Todd Reesing, Jr. 128 261 490 10 8 1,414 2014 Michael Cummings, Jr. 137 244 566 6 9 1,715 2016 Montell Cozart, Jr. 112 191 586 9 7 1,075 201	1977	Brian Bethke, Jr.	23		.434	5		384
1980 Frank Seurer, Fr. 64 146 438 11 5 797 1981 Frank Seurer, So. 89 176 506 11 4 1,199 1982 Frank Seurer, Jr. 127 259 490 15 7 1,625 1983 Frank Seurer, Sr. 187 353 530 19 14 2,789 1984 Mike Norseth, Jr. 136 229 569 6 9 1,682 1985 Mike Norseth, Jr. 136 229 569 6 9 1,682 1986 Mike Orth, Sr. 144 290 496 12 7 1,548 1987 Kelly Donohoe, So. 72 144 500 12 3 981 1988 Kelly Donohoe, Jr. 131 258 508 13 9 1,844 1989 Kelly Donohoe, Jr. 131 258 508 13 9 1,844 1989 Kelly Donohoe, Sr. 141 256 551 13 12 2,125 1999 Chip Hilleary, Sr. 106 215 493 11 12 1,583 1993 Chip Hilleary, Sr. 106 215 493 11 12 1,583 1993 Chip Hilleary, Sr. 106 215 493 11 12 1,583 1994 Asheiki Preston, Jr. 97 159 610 3 3 1,233 1995 Mark Williams, Sr. 174 282 617 10 14 1,957 1996 Matt Johner, Jr. 96 185 519 4 10 1,232 1997 Zac Wegner, Jr. 91 186 489 6 7 1,367 1999 Dylen Smith, Sr. 140 306 458 11 10 1,963 2001 Mario Kinsey, Fr. 88 202 436 11 7 1,215 2002 Bill Whittemore, Jr. 151 305 495 6 11 1,666 2003 Bill Whittemore, Sr. 159 263 605 6 18 2,385 2004 Adam Barmann, So. 141 262 538 9 12 1,427 2005 Jason Swanson, Sr. 105 190 553 10 7 1,223 2006 Kerry Meier, Fr. 104 184 565 10 13 1,193 2010 Jordan Webb, Fr. 121 145 565 8 7 1,195 2011 Jordan Webb, Fr. 121 144 565 6 6 1,252 2012 Jayne Crist, Sr. 103 216 477 9 4 1,313 2013 Jake Heaps, Jr. 128 261 490 10 8 1,414 2014 Michael Cummings, Jr. 137 244 561 6 9 1,715 2016 Montell Cozart, Jr. 112 191 586 9 7 1,075 2017 Peyton Bender, Jr. 148 273 542 10 10 1,609		Harry Sydney, So.				8	2	
1981 Frank Seurer, So. 89 176 506 11 4 1,199 1982 Frank Seurer, Jr. 127 259 490 15 7 1,625 1983 Frank Seurer, Sr. 187 353 530 19 14 2,789 1984 Mike Norseth, Jr. 136 239 569 6 9 1,682 1985 Mike Norseth, Sr. 127 408 556 11 15 2,995 1986 Mike Orth, Sr. 144 290 496 12 7 1,548 1987 Kelly Donohoe, So. 72 144 500 12 3 981 1988 Kelly Donohoe, Sr. 141 256 551 13 12 2,125 1990 Chip Hilleary, Sr. 106 215 493 11 12 1,583 1993 Asheiki Preston, Jr. 97 159 610 3 3 1,233 1994 Mark Williams, Sr. 174 282 617 10 14 1,957 <						<u>.</u>		
1983 Frank Seurer, Sr. 187 353 530 19 14 2,789 1984 Mike Norseth, Jr. 136 239 569 6 9 1,682 1985 Mike Norseth, Sr. 227 408 556 1 15 2,995 1986 Mike Orth, Sr. 144 290 496 12 7 1,548 1987 Kelly Donohoe, So. 72 144 500 12 3 981 1988 Kelly Donohoe, Sr. 141 256 551 13 12 2,125 1990 Chip Hilleary, Sr. 106 215 493 11 12 1,583 1992 Chip Hilleary, Sr. 106 215 493 11 12 1,583 1993 Asheiki Preston, Jr. 97 159 610 3 3 1,233 1994 Asheiki Preston, Jr. 97 159 610 3 3 1,233 1995	1981	Frank Seurer, So.	89	176	.506	11	4	1,199
1984 Mike Norseth, Jr. 136 239 569 6 9 1,682 1985 Mike Norseth, Sr. 227 408 556 11 15 2,995 1986 Mike Orth, Sr. 144 290 496 12 7 1,548 1987 Kelly Donohoe, So. 72 144 500 12 3 981 1988 Kelly Donohoe, Sr. 141 256 551 13 9 1,844 1989 Kelly Donohoe, Sr. 141 256 551 13 9 1,844 1989 Kelly Donohoe, Sr. 141 256 551 13 12 2,125 1990 Chip Hilleary, Sr. 198 188 521 5 6 1,267 1992 Chip Hilleary, Sr. 106 215 493 11 12 1,583 1993 Asheiki Preston, Jr. 97 159 610 3 3 1,233 1994 Asheiki Preston, Jr. 96 185 519 4 10 1,232		Frank Seurer, Jr.						
1985 Mike Norseth, Sr. 227 408 556 11 15 2,995 1986 Mike Orth, Sr. 144 290 496 12 7 1,548 1987 Kelly Donohoe, So. 121 258 508 13 9 (844) 1988 Kelly Donohoe, Sr. 141 256 551 13 12 2,125 1990 Chip Hilleary, So. 129 224 576 11 7 1,730 1991 Chip Hilleary, Jr. 98 188 521 5 6 1,267 1992 Chip Hilleary, Sr. 106 215 493 11 12 1,583 1993 Asheiki Preston, Jr. 97 159 610 3 3 1,233 1994 Asheiki Preston, Sr. 88 156 564 6 7 1,168 1995 Mark Williams, Sr. 17 1282 617 10 14 1,957 1996 M		Mike Norseth. Jr.						
1987 Kelly Donohoe, So. 72 144 500 12 3 981 1988 Kelly Donohoe, Jr. 131 258 508 13 9 1,844 1989 Kelly Donohoe, Sr. 141 256 551 13 12 2,125 1990 Chip Hilleary, Jr. 98 188 521 5 6 1,267 1992 Chip Hilleary, Jr. 98 188 521 5 6 1,267 1992 Chip Hilleary, Jr. 98 188 521 5 6 1,267 1992 Asheiki Preston, Jr. 97 159 610 3 1,233 1993 Asheiki Preston, Jr. 97 186 66 6 7 1,168 1995 Mark Williams, Sr. 174 282 617 10 14 1,957 1996 Matt Johner, Jr. 96 185 519 4 10 1,232 1997 Zac Wegner,	1985	Mike Norseth, Sr.	227		.556	11	15	2,995
1988 Kelly Donohoe, Jr. 131 258 508 13 9 1,844 1989 Kelly Donohoe, Sr. 141 256 551 13 12 2,125 1990 Chip Hilleary, Sr. 198 188 521 5 6 1,267 1992 Chip Hilleary, Sr. 106 215 493 11 12 1,583 1993 Asheiki Preston, Jr. 97 159 610 3 3 1,233 1994 Asheiki Preston, Jr. 96 185 564 6 7 1,168 1995 Mark Williams, Sr. 174 282 617 10 14 1,957 1996 Matt Johner, Jr. 96 185 519 4 10 1,232 1997 Zac Wegner, Jr. 91 186 489 6 7 1,367 1999 Dylen Smith, Sr. 140 306 458 11 10 1,963 2001								
1989 Kelly Donohoe, Sr. 141 256 .551 13 12 2,125 1990 Chip Hilleary, So. 129 224 .576 11 7 1,730 1991 Chip Hilleary, Sr. 106 215 .493 11 12 1,583 1993 Asheiki Preston, Jr. 97 159 .610 3 3 1,233 1994 Asheiki Preston, Sr. 88 156 .564 6 7 1,168 1995 Mark Williams, Sr. 174 282 .617 10 14 1,957 1996 Mart Johner, Jr. 96 185 .519 4 10 1,232 1997 Zac Wegner, So. 66 144 458 5 4 970 1998 Dylen Smith, Jr. 135 263 .513 7 12 1,599 2000 Dylen Smith, Sr. 140 306 458 11 10 1,963 2001 Mario Kinsey, Fr. 88 202 436 11 7 1,215		Kelly Donohoe, Jr.						
1991 Chip Hilleary, Jr. 98 188 521 5 6 1,267 1992 Chip Hilleary, Sr. 106 215 493 11 12 1,583 1993 Asheiki Preston, Jr. 97 159 610 3 1,233 1994 Asheiki Preston, Sr. 88 156 564 6 7 1,168 1995 Mark Williams, Sr. 174 282 617 10 14 1,957 1996 Matt Johner, Jr. 96 185 519 4 10 1,232 1997 Zac Wegner, So. 66 144 458 5 4 970 1998 Zac Wegner, Jr. 91 186 489 6 7 1,367 1999 Dylen Smith, Jr. 135 263 513 7 12 1,599 2000 Dylen Smith, Sr. 140 306 458 11 10 1,963 2001 Mario Kinsey, Fr. 88 202 436 11 7 1,215 2002 Bill Whittemore, Jr. </td <td></td> <td>Kelly Donohoe, Sr.</td> <td></td> <td>256</td> <td></td> <td></td> <td></td> <td>2,125</td>		Kelly Donohoe, Sr.		256				2,125
1992 Chip Hilleary, Sr. 106 215 493 11 12 1,583 1993 Asheiki Preston, Jr. 97 159 610 3 1,233 1994 Asheiki Preston, Sr. 88 156 564 6 7 1,168 1995 Mark Williams, Sr. 174 282 617 10 14 1,957 1996 Matt Johner, Jr. 96 185 519 4 10 1,232 1997 Zac Wegner, So. 66 144 458 5 4 970 1998 Zac Wegner, Jr. 91 186 489 6 7 1,367 1999 Dylen Smith, Jr. 135 263 513 7 12 1,599 2000 Dylen Smith, Sr. 140 306 458 11 10 1,963 2001 Mario Kinsey, Fr. 88 202 436 11 7 1,215 2002 Bill Whittemore, Jr. 151 305 495 6 11 1,666 2003 Bill Whittemore, J								
1993 Asheiki Preston, Jr. 97 159 610 3 3 1,233 1994 Asheiki Preston, Sr. 88 156 564 6 7 1,168 1995 Mark Williams, Sr. 174 282 617 10 14 1,957 1996 Matt Johner, Jr. 96 185 519 4 10 1,232 1997 Zac Wegner, So. 66 144 458 5 4 970 1998 Dylen Smith, Jr. 135 263 513 7 12 1,599 2000 Dylen Smith, Sr. 140 306 458 11 10 1,963 2001 Mario Kinsey, Fr. 88 202 436 11 7 1,215 2002 Bill Whittemore, Jr. 151 305 495 6 11 1,666 2003 Bill Whittemore, Jr. 151 305 495 6 11 1,666 2004		Chip Hilleary, Sr.			.493	<u>5</u>		
1995 Mark Williams, Sr. 174 282 617 10 14 1,957 1996 Matt Johner, Jr. 96 185 519 4 10 1,232 1997 Zac Wegner, So. 66 144 458 5 4 970 1998 Zac Wegner, Jr. 91 186 489 6 7 1,367 1999 Dylen Smith, Jr. 135 263 513 7 12 1,599 2000 Mario Kinsey, Fr. 88 202 436 11 7 1,215 2001 Mario Kinsey, Fr. 88 202 436 11 7 1,215 2002 Bill Whittemore, Jr. 151 305 495 6 11 1,666 2003 Bill Whittemore, Sr. 159 263 605 6 18 2,385 2004 Adam Barmann, So. 141 262 538 9 12 1,427 2005 <t< td=""><td>1993</td><td>Asheiki Preston, Jr.</td><td>97</td><td>159</td><td>.610</td><td>3</td><td>3</td><td>1,233</td></t<>	1993	Asheiki Preston, Jr.	97	159	.610	3	3	1,233
1996 Matt Johner, Jr. 96 185 519 4 10 1,232 1997 Zac Wegner, So. 66 144 458 5 4 970 1998 Zac Wegner, Jr. 91 186 489 6 7 1,367 1999 Dylen Smith, Jr. 135 263 513 7 12 1,569 2000 Mario Kinsey, Fr. 88 202 436 11 7 1,215 2001 Bill Whittemore, Jr. 151 305 495 6 11 1,666 2003 Bill Whittemore, Sr. 159 263 605 6 18 2,385 2004 Adam Barmann, So. 141 262 538 9 12 1,427 2004 Kerry Meler, Fr. 104 184 565 10 7 1,223 2006 Kerry Meler, Fr. 104 184 565 10 13 1,193 2007								1,168
1997 Zac Wegner, So. 66 144 458 5 4 970 1998 Zac Wegner, Jr. 91 186 489 6 7 1,367 1999 Dylen Smith, Jr. 135 263 513 7 7 12 1,599 2000 Dylen Smith, Sr. 140 306 458 11 10 1,963 2001 Mario Kinsey, Fr. 88 202 436 11 7 1,215 2003 Bill Whittemore, Jr. 151 305 495 6 11 1,666 2004 Adam Barmann, So. 141 262 538 9 12 1,427 2005 Jason Swanson, Sr. 105 190 .553 10 7 1,223 2005 Jason Swanson, Sr. 105 190 .553 10 7 1,223 2005 Jason Swanson, Sr. 105 190 .553 10 7 1,223 <								1,232
1999 Dylen Smith, Jr. 135 263 513 7 12 1,599 2000 Dylen Smith, Sr. 140 306 .458 11 10 1,963 2001 Mario Kinsey, Fr. 88 202 .436 11 7 1,215 2002 Bill Whittemore, Jr. 151 305 .495 6 11 1,666 2003 Bill Whittemore, Sr. 159 263 .605 6 18 2,385 2004 Adam Barmann, So. 141 262 .538 9 12 1,427 2005 Jason Swanson, Sr. 105 190 .553 10 7 1,223 2006 Kerry Meier, Fr. 104 184 .565 10 13 1,193 2007 Todd Reesing, Jr. .495 329 .665 13 32 3,888 2008 Todd Reesing, Jr. .495 329 .665 3 32 3,888	1997	Zac Wegner, So.	66	144	.458	5	4	970
2000 Dylen Smith, Sr. 140 306 458 11 10 1,963 2001 Mario Kinsey, Fr. 88 202 436 11 7 1,215 2002 Bill Whittemore, Jr. 151 305 495 6 11 1,666 2003 Bill Whittemore, Sr. 159 263 605 6 18 2,385 2004 Adam Barmann, So. 141 262 538 9 12 1,427 2005 Jason Swanson, Sr. 105 190 553 10 7 1,223 2006 Kerry Meler, Fr. 104 184 565 10 13 1,193 2007 Todd Reesing, So. 276 446 619 7 33 5,486 2008 Todd Reesing, Jr. 495 329 665 13 32 3,888 2009 Todd Reesing, Sr. 313 496 631 10 22 3,616 2010 Jordan Webb, Fr. 121 124 565 8 7 1,195		Zac Wegner, Jr.						
2001 Mario Kinsey, Fr. 88 202 436 11 7 1,215 2002 Bill Whittemore, Jr. 151 305 495 6 11 1,666 2003 Bill Whittemore, Sr. 159 263 605 6 18 2,385 2004 Adam Barmann, So. 141 262 538 9 12 1,427 2005 Jason Swanson, Sr. 105 190 553 10 7 1,223 2006 Kerry Meier, Fr. 104 184 565 10 13 1,193 2007 Todd Reesing, So. 276 446 619 7 33 3,486 2009 Todd Reesing, Jr. 495 329 665 13 32 3,888 2009 Todd Reesing, Sr. 313 496 631 10 22 3,616 2010 Jordan Webb, Fr. 121 14 565 8 7 1,195 2012 <td></td> <td>Dylen Smith, Sr.</td> <td></td> <td></td> <td></td> <td></td> <td></td> <td></td>		Dylen Smith, Sr.						
2003 Bill Whittemore, Sr. 159 263 605 6 18 2,385 2004 Adam Barmann, So. 141 262 538 9 12 1,427 2005 Jason Swanson, Sr. 105 190 553 10 7 1,223 2006 Kerry Meier, Fr. 104 184 565 10 13 1,193 2007 Todd Reesing, So. 276 446 619 7 33 3,486 2009 Todd Reesing, Jr. 495 329 665 13 32 3,888 2009 Todd Reesing, Sr. 313 496 631 10 22 3,616 2010 Jordan Webb, Fr. 121 214 565 8 7 1,195 2011 Jordan Webb, So. 179 281 637 12 13 1,884 2012 Dayne Crist, Sr. 103 216 477 9 4 1,313 2013 Jake Heaps, Jr. 128 261 490 10 8 1,414 <td< td=""><td>2001</td><td>Mario Kinsey, Fr.</td><td>88</td><td>202</td><td>.436</td><td>11</td><td>7</td><td>1,215</td></td<>	2001	Mario Kinsey, Fr.	88	202	.436	11	7	1,215
2004 Adam Barmann, So. 141 262 538 9 12 1,427 2005 Jason Swanson, Sr. 105 190 553 10 7 1,223 2006 Kerry Meier, Fr. 104 184 565 10 13 1,193 2007 Todd Reesing, So. 276 446 619 7 33 3,486 2008 Todd Reesing, Jr. 495 329 .665 13 32 3,888 2009 Todd Reesing, Sr. 313 496 .631 10 22 3,616 2010 Jordan Webb, Fr. 121 214 .565 8 7 1,195 2012 Dayne Crist, Sr. 103 216 .477 9 4 1,313 2012 Dayne Crist, Sr. 103 216 .477 9 4 1,313 2013 Jake Heaps, Jr. 128 261 .490 10 8 1,414 2015 Ryan Willis, Fr. 164 315 521 10 9 1,715 <td< td=""><td></td><td>Bill Whittemore, Jr.</td><td></td><td></td><td></td><td></td><td></td><td></td></td<>		Bill Whittemore, Jr.						
2005 Jason Swanson, Sr. 105 190 553 10 7 1,223 2006 Kerry Meler, Fr. 104 184 565 10 13 1,193 2007 Todd Reesing, So. 276 446 619 7 33 3,486 2008 Todd Reesing, Jr. 495 329 665 13 32 3,888 2009 Todd Reesing, Sr. 313 496 631 10 22 3,616 2010 Jordan Webb, Fr. 121 214 565 8 7 1,195 2011 Jordan Webb, Fr. 121 214 565 8 7 1,195 2012 Dayne Crist, Sr. 103 216 477 9 4 1,313 2013 Jake Heaps, Jr. 128 261 490 10 8 1,414 2014 Michael Cummings, Jr. 137 244 561 6 9 1,715 2015		Adam Barmann, So						1,427
2006 Kerry Meier, Fr. 104 184 565 10 13 1,193 2007 Todd Reesing, So. 276 446 619 7 33 3,486 2008 Todd Reesing, Jr. 495 329 665 13 32 3,888 2009 Todd Reesing, Sr. 313 496 631 10 22 3,616 2010 Jordan Webb, Fr. 121 214 565 8 7 1,195 2011 Jordan Webb, So. 179 281 637 12 13 1,884 2012 Dayne Crist, Sr. 103 216 477 9 4 1,313 2013 Jake Heaps, Jr. 128 261 490 10 8 1,414 2015 Ryan Willis, Fr. 164 315 521 10 9 1,715 2016 Montell Cozart, Jr. 112 191 586 9 7 1,075 2017 Peyton Bender, Jr. 148 273 542 10 10 1,609 2	2005	Jason Swanson, Sr.	105	190	.553	10	7	1,223
2008 Todd Reesing, Jr. 495 329 .665 13 32 3,888 2009 Todd Reesing, Sr. 313 496 .631 10 22 3,616 2010 Jordan Webb, Fr. 121 214 .565 17 12 13 1884 2012 Dayne Crist, Sr. 103 216 .477 9 4 1,313 2013 Jake Heaps, Jr. 128 261 .490 10 8 1,414 2014 Michael Cummings, Jr. 137 .244 .561 6 9 .7,715 2015 Ryan Willis, Fr. 164 315 .521 10 9 1,719 2016 Montell Cozart, Jr. 112 191 .586 9 7 1,075 2017 Peyton Bender, Jr. 148 273 .542 10 10 1,609 2018 Peyton Bender, Sr. 183 321 .570 3 13 1,894 2019 Carter Stanley, Sr. 226 371 .609 11 24 .6			104		.565		13	
2009 Todd Reesing, Sr. 313 496 631 10 22 3,616 2010 Jordan Webb, Fr. 121 214 565 8 7 1,195 2011 Jordan Webb, So. 179 281 637 12 13 1,884 2012 Dayne Crist, Sr. 103 216 477 9 4 1,313 2013 Jake Heaps, Jr. 128 261 490 10 8 1,414 2014 Michael Cummings, Jr. 137 244 561 6 9 1,715 2015 Ryan Willis, Fr. 164 315 521 10 9 1,719 2016 Montell Cozart, Jr. 112 191 586 9 7 1,075 2017 Peyton Bender, Jr. 148 273 542 10 10 1,609 2018 Peyton Bender, Sr. 183 321 570 3 13 1,894 2019 Carter Stanley, Sr. 226 371 609 1 24 2,664 2020 Jalon Daniels, Fr. 76 152 500 4 1 718 2021 Jason Bean, So. 102 182 560 6 6 1,252		Todd Reesing, So.					32	3,486
2010 Jordan Webb, Fr. 121 214 .565 8 7 1,195 2011 Jordan Webb, So. 179 281 .637 12 13 1,884 2012 Dayne Crist, Sr. 103 216 .477 9 4 1,313 2013 Jake Heaps, Jr. 128 261 .490 10 8 1,414 2014 Michael Cummings, Jr. 137 244 .561 6 9 1,715 2015 Ryan Willis, Fr. 164 315 .521 10 9 1,719 2016 Montell Cozart, Jr. 112 191 .586 9 7 1,075 2017 Peyton Bender, Jr. 148 273 .542 10 10 1,609 2018 Peyton Bender, Sr. 183 321 .570 3 13 1,894 2019 Carter Stanley, Sr. 226 371 .609 11 24 .2664 2020 Jalon Daniels, Fr. 76 152 .500 4 1 718 2021 Jason Bean, So. 102 182 .560 6 6 1,252	2009	Todd Reesing, Sr.	313	496	.631	10	22	3,616
2012 Dayne Crist, Sr. 103 216 477 9 4 1,313 2013 Jake Heaps, Jr. 128 261 490 10 8 1,414 2014 Michael Cumming, Jr. 137 244 561 6 9 1,715 2015 Ryan Willis, Fr. 164 315 521 10 9 1,719 2016 Montell Cozart, Jr. 112 191 586 9 7 1,075 2017 Peyton Bender, Jr. 148 273 542 10 10 1,609 2018 Peyton Bender, Sr. 183 321 570 3 13 1,894 2019 Carter Stanley, Sr. 226 371 609 1 24 2,664 2020 Jalon Daniels, Fr. 76 152 500 4 1 718 2021 Jason Bean, So. 102 182 560 6 6 1,252		Jordan Webb, Fr.						1,195
2013 Jake Heaps, Jr. 128 261 490 10 8 1,414 2014 Michael Cummings, Jr. 137 244 .561 6 9 1,715 2015 Ryan Willis, Fr. 164 315 .521 10 9 1,719 2016 Montell Cozart, Jr. 112 191 .586 9 7 1,075 2017 Peyton Bender, Jr. 148 273 .542 10 10 1,609 2018 Peyton Bender, Sr. 183 321 .570 3 13 1,894 2019 Carter Stanley, Sr. 226 371 609 1 24 2,664 2020 Jalon Daniels, Fr. 76 152 .500 4 1 718 2021 Jason Bean, So. 102 182 .560 6 6 1,252								
2014 Michael Cummings, Ir. 137 244 561 6 9 1,715 2015 Ryan Willis, Fr. 164 315 521 10 9 1,719 2016 Montell Cozart, Jr. 112 191 586 9 7 1,075 2017 Peyton Bender, Jr. 148 273 542 10 10 1,609 2018 Peyton Bender, Sr. 183 321 570 3 13 1,894 2019 Carter Stanley, Sr. 226 371 609 11 24 2,664 2020 Jalon Daniels, Fr. 76 152 500 4 1 718 2021 Jason Bean, So. 102 182 560 6 6 1,252		Jake Heaps, Jr.	128				8	1,414
2016 Montell Cozart, Jr. 112 191 586 9 7 1,075 2017 Peyton Bender, Jr. 148 273 542 10 10 1,609 2018 Peyton Bender, Sr. 183 321 570 3 13 1,894 2019 Carter Stanley, Sr. 226 371 609 11 24 2,664 2020 Jalon Daniels, Fr. 76 152 .500 4 1 718 2021 Jason Bean, So. 102 182 .560 6 6 1,252	2014	Michael Cummings, .	Ir. 137	244	.561	6		1,715
2017 Peyton Bender, Jr. 148 273 542 10 10 1,609 2018 Peyton Bender, Sr. 183 321 570 3 13 1,894 2019 Carter Stanley, Sr. 226 371 609 11 24 2,664 2020 Jalon Daniels, Fr. 76 152 500 4 1 718 2021 Jason Bean, So. 102 182 560 6 6 1,252								
2018 Peyton Bender, Sr. 183 321 .570 3 13 1,894 2019 Carter Stanley, Sr. 226 371 .609 11 24 2,664 2020 Jalon Daniels, Fr. 76 152 .500 4 1 718 2021 Jason Bean, So. 102 182 .560 6 6 1,252	2017		148	273	.542	10	10	1,609
2020 Jalon Daniels, Fr. 76 152 .500 4 1 718 2021 Jason Bean, So. 102 182 .560 6 6 1,252	2018	Peyton Bender, Sr.		321	.570	3	13	1,894
2021 Jason Bean, So. 102 182 .560 6 6 1,252				5/1 152				
	2021	Jason Bean, So.						1,252
	2022	Jalon Daniels, Jr.	152	230	.661		18	

RECEIVING RECORDS

Receptions By A Tight End

CAREER RECORD	S	
Total Yards	Yards	Years
 Dezmon Briscoe 	3,240	2007-09
Steven Sims Jr.	2,582	2015-18
3. Kerry Meier	2,309	2006-09
4. Willie Vaughn	2,266	1985-88
5. Mark Simmons	2,161	2002-05
6. Richard Estell	1,997	1982-85
7. Emmett Edwards	1,808	1972-74
Bob Johnson	1,779	1981-83
Brandon Rideau	1,636	2001-04
10. Marcus Henry	1,599	2004-07
11. Termaine Fulton	1,565	1997-2001
12. Kwamie Lassiter II	1,550	2017-22
13. Quintin Smith	1,547	1987-89
14. Harrison Hill	1,535	1997-2001
15. Dexton Fields	1,518	2005-08
16. David Verser	1,476	1977-80
17. Isaac Byrd	1,441	1994-96
18. Bruce Adams	1,438	1972-74
19. Kenny Drayton	1,427	1988-91
20. Charles Gordon	1,252	2003-05
Receptions	No. 226	Years 2006-09
Kerry Meier Dezmon Briscoe	219	2000-09
3. Steven Sims Jr.	214	2015-18
4. Mark Simmons 5. Kwamie Lassiter II	155	2002-05
	148	2017-22
6. Willie Vaughn	133	1985-88
7. Brandon Rideau	131	2001-04
8. Dexton Fields	129	2005-08
9. Clark Green	122	2002-05
10. Richard Estell	117	1982-85
11. Harrison Hill	108	1997-2001
12. Charles Gordon	106	2003-05
13. Emmett Edwards	105	1972-74
14. Marcus Henry	104	2004-07
15. Isaac Byrd	101	1995-96
16. Daymond Patterson	98	2008-12
Derek Fine	98	2003-07
18. Kenny Drayton	97	1988-91
Quintin Smith	97 93	1987-89 2020-Pres.
20. Luke Grimm	93	
Touchdown Receptions	No.	
Touchdown Receptions 1. Dezmon Briscoe	No. 31	Years 2007-09
Touchdown Receptions 1. Dezmon Briscoe 2. Steven Sims Jr.	No. 31 19	2007-09 2015-18
Touchdown Receptions 1. Dezmon Briscoe 2. Steven Sims Jr.	No. 31 19	2007-09 2015-18 2006-09
Touchdown Receptions 1. Dezmon Briscoe 2. Steven Sims Jr. 3. Kerry Meier 4. Willie Vaughn	No. 31 19 18 17	2007-09 2015-18 2006-09 1985-88
Touchdown Receptions 1. Dezmon Briscoe 2. Steven Sims Jr. 3. Kerry Meier 4. Willie Vaughn Bruce Adams	No. 31 19 18 17 17	2007-09 2015-18 2006-09 1985-88 1972-74
Touchdown Receptions 1. Dezmon Briscoe 2. Steven Sims Jr. 3. Kerry Meier 4. Willie Vaughn Bruce Adams 6. Mark Simmons	No. 31 19 18 17 17	2007-09 2015-18 2006-09 1985-88 1972-74 2002-05
Touchdown Receptions 1. Dezmon Briscoe 2. Steven Sims Jr. 3. Kerry Meier 4. Willie Vaughn Bruce Adams 6. Mark Simmons 7. Dexton Fields	No. 31 19 18 17 17 16	2007-09 2015-18 2006-09 1985-88 1972-74 2002-05
Touchdown Receptions 1. Dezmon Briscoe 2. Steven Sims Jr. 3. Kerry Meier 4. Willie Vaughn Bruce Adams 6. Mark Simmons 7. Dexton Fields 8. Brandon Rideau	No. 31 19 18 17 17 16 15	2007-09 2015-18 2006-09 1985-88 1972-74 2002-05 2005-08 2001-04
Touchdown Receptions 1. Dezmon Briscoe 2. Steven Sims Jr. 3. Kerry Meier 4. Willie Vaughn Bruce Adams 6. Mark Simmons 7. Dexton Fields 8. Brandon Rideau 9. Marcus Henry	No. 31 19 18 17 17 16 15 14	2007-09 2015-18 2006-09 1985-88 1972-74 2002-08 2001-04 2004-07
Touchdown Receptions 1. Dezmon Briscoe 2. Steven Sims Jr. 3. Kerry Meier 4. Willie Vaughn Bruce Adams 6. Mark Simmons 7. Dexton Fields 8. Brandon Rideau 9. Marcus Henry 10. Isaac Byrd	No. 31 19 18 17 17 16 15 14 13	2007-09 2015-18 2006-09 1985-88 1972-74 2002-05 2005-08 2001-04 2004-07 1994-96
Touchdown Receptions 1. Dezmon Briscoe 2. Steven Sims Jr. 3. Kerry Meier 4. Willie Vaughn Bruce Adams 6. Mark Simmons 7. Dexton Fields 8. Brandon Rideau 9. Marcus Henry 10. Isaac Byrd 11. Luke Grimm	No. 31 19 18 17 17 16 15 14 13 12	2007-09 2015-18 2006-09 1985-88 1972-74 2002-05 2001-04 2004-07 1994-96 2020-Pres.
Touchdown Receptions 1. Dezmon Briscoe 2. Steven Sims Jr. 3. Kerry Meier 4. Willie Vaughn Bruce Adams 6. Mark Simmons 7. Dexton Fields 8. Brandon Rideau 9. Marcus Henry 10. Isaac Byrd 11. Luke Grimm Jimmay Mundine	No. 31 19 18 17 17 17 16 16 15 14 13 12 11	2007-09 2015-18 2006-09 1985-88 1972-74 2002-05 2005-08 2001-04 2004-07 1994-96 2020-Pres. 2011-14
Touchdown Receptions 1. Dezmon Briscoe 2. Steven Sims Jr. 3. Kerry Meier 4. Willie Vaughn Bruce Adams 6. Mark Simmons 7. Dexton Fields 8. Brandon Rideau 9. Marcus Henry 10. Isaac Byrd 11. Luke Grimm Jimmay Mundine Termaine Fulton	No. 31 19 18 17 17 16 15 14 13 12 11	2007-09 2015-18 2006-09 1985-88 1972-74 2002-05 2005-08 2001-04 2004-07 1994-09 2020-Pres. 2011-14
Touchdown Receptions Dezmon Briscoe Dezmon Briscoe Steven Sims Jr. Kerry Meier Willie Vaughn Bruce Adams Mark Simmons Dexton Fields Brandon Rideau Marcus Henry Steven Brown Jimmo Jimmo Jimmo Jimmo Jimmo Jimmo Javid Verser	No. 31 19 18 17 17 16 15 14 13 12 11 11	2007-09 2015-18 2006-09 1985-88 1972-74 2002-05 2005-05 2001-04 2004-07 1994-96 2020-Pres . 2011-14 1997-2001
Touchdown Receptions 1. Dezmon Briscoe 2. Steven Sims Jr. 3. Kerry Meier 4. Willie Vaughn Bruce Adams 6. Mark Simmons 7. Dexton Fields 8. Brandon Rideau 9. Marcus Henry 10. Isaac Byrd 11. Luke Grimm Jimmay Mundine Termaine Fulton David Verser 14. Derek Fine	No. 31 19 18 17 17 16 15 14 13 12 11 11 11	2007-09 2015-18 2006-09 1985-88 1972-74 2002-05 2005-08 2001-04 2004-07 1994-96 2020-Pres. 2011-14 1997-2001 1977-80 2003-07
Touchdown Receptions 1. Dezmon Briscoe 2. Steven Sims Jr. 3. Kerry Meier 4. Willie Vaughn Bruce Adams 6. Mark Simmons 7. Dexton Fields 8. Brandon Rideau 9. Marcus Henry 10. Isaac Byrd 11. Luke Grimm Jimmay Mundine Termaine Fulton David Verser 14. Derek Fine Dwayne Chandler	No. 31 19 18 17 17 17 16 15 14 13 12 11 11 11 11 10 10	2007-09 2015-18 2006-09 1985-88 1972-74 2002-05 2005-08 2001-04 2004-07 1994-96 2011-14 1997-2001 1977-80 2003-07 1990-93
Touchdown Receptions 1. Dezmon Briscoe 2. Steven Sims Jr. 3. Kerry Meier 4. Willie Vaughn Bruce Adams 6. Mark Simmons 7. Dexton Fields 8. Brandon Rideau 9. Marcus Henry 10. Isaac Byrd 11. Luke Grimm Jimmay Mundine Termaine Fulton David Verser 14. Derek Fine	No. 31 19 18 17 17 16 15 14 13 12 11 11 11	2007-09 2015-18 2006-09 1985-88 1972-74 2002-05 2005-08 2001-04 2004-07 1994-96 2020-Pres. 2011-14 1997-2001 1977-80 2003-07
Touchdown Receptions 1. Dezmon Briscoe 2. Steven Sims Jr. 3. Kerry Meier 4. Willie Vaughn Bruce Adams 6. Mark Simmons 7. Dexton Fields 8. Brandon Rideau 9. Marcus Henry 10. Isaac Byrd 11. Luke Grimm Jimmay Mundine Termaine Fulton David Verser 14. Derek Fine Dwayne Chandler Bob Johnson	No. 31 19 18 17 17 17 16 15 14 13 12 11 11 11 11 10 10	2007-09 2015-18 2006-09 1985-88 1972-74 2002-05 2005-08 2001-04 2004-07 1994-96 2020-Pres. 2011-14 1997-2001 1977-80 2003-07
Touchdown Receptions 1. Dezmon Briscoe 2. Steven Sims Jr. 3. Kerry Meier 4. Willie Vaughn Bruce Adams 6. Mark Simmons 7. Dexton Fields 8. Brandon Rideau 9. Marcus Henry 10. Isaac Byrd 11. Luke Grimm Jimmay Mundine Termaine Fulton David Verser 14. Derek Fine Dwayne Chandler	No. 31 19 18 17 17 17 16 15 14 13 12 11 11 11 11 10 10	2007-09 2015-18 2006-09 1985-88 1972-74 2002-05 2005-08 2001-04 2004-07 1994-96 2020-Pres. 2011-14 1997-2001 1977-80 2003-07
Touchdown Receptions 1. Dezmon Briscoe 2. Steven Sims Jr. 3. Kerry Meier 4. Willie Vaughn Bruce Adams 6. Mark Simmons 7. Dexton Fields 8. Brandon Rideau 9. Marcus Henry 10. Isaac Byrd 11. Luke Grimm Jimmay Mundine Termaine Fulton David Verser 14. Derek Fine Dwayne Chandler Bob Johnson Average Yards Per Catch (Min. 50 catches)	No. 31 19 18 17 17 17 16 15 14 13 12 11 11 11 10 10 10	2007-09 2015-18 2006-09 1985-88 1972-74 2002-05 2005-08 2001-04 2004-07 1994-96 2020-Pres. 2011-14 1997-2001 1977-80 2003-07 1990-93 1981-83
Touchdown Receptions 1. Dezmon Briscoe 2. Steven Sims Jr. 3. Kerry Meier 4. Willie Vaughn Bruce Adams 6. Mark Simmons 7. Dexton Fields 8. Brandon Rideau 9. Marcus Henry 10. Isaac Byrd 11. Luke Grimm Jimmay Mundine Termaine Fulton David Verser 14. Derek Fine Dwayne Chandler Bob Johnson Average Yards Per Catch (Min. 50 catches) 21.18 Dwayne Chand (Min. 100 catches)	No. 31 19 18 17 17 16 15 14 13 12 11 11 10 10 10 ller 19:	2007-09 2015-18 2006-09 1985-88 1972-74 2002-05 2005-08 2001-04 2004-07 1994-96 2020-Pres. 2011-14 1997-2001 1977-80 2003-07 1990-93 1981-83
Touchdown Receptions 1. Dezmon Briscoe 2. Steven Sims Jr. 3. Kerry Meier 4. Willie Vaughn Bruce Adams 6. Mark Simmons 7. Dexton Fields 8. Brandon Rideau 9. Marcus Henry 10. Isaac Byrd 11. Luke Grimm Jimmay Mundine Termaine Fulton David Verser 14. Derek Fine Dwayne Chandler Bob Johnson Average Yards Per Catch (Min. 50 catches) 21.18 Dwayne Chand (Min. 100 catches)	No. 31 19 18 17 17 16 15 14 13 12 11 11 10 10 10 ller 19:	2007-09 2015-18 2006-09 1985-88 1972-74 2002-05 2005-08 2001-04 2004-07 1994-96 2020-Pres. 2011-14 1997-2001 1977-80 2003-07 1990-93 1981-83
Touchdown Receptions 1. Dezmon Briscoe 2. Steven Sims Jr. 3. Kerry Meier 4. Willie Vaughn Bruce Adams 6. Mark Simmons 7. Dexton Fields 8. Brandon Rideau 9. Marcus Henry 10. Isaac Byrd 11. Luke Grimm Jimmay Mundine Termaine Fulton David Verser 14. Derek Fine Dwayne Chandler Bob Johnson Average Yards Per Catch (Min. 50 catches) 21.18 Dwayne Chand (Min. 100 catches) 17.2 Emmett Edwar	No. 31 19 18 17 17 16 15 14 13 12 11 11 10 10 10 ller 19:	2007-09 2015-18 2006-09 1985-88 1972-74 2002-05 2005-08 2001-04 2004-07 1994-96 2020-Pres. 2011-14 1997-2001 1977-80 2003-07 1990-93 1981-83
Touchdown Receptions 1. Dezmon Briscoe 2. Steven Sims Jr. 3. Kerry Meier 4. Willie Vaughn Bruce Adams 6. Mark Simmons 7. Dexton Fields 8. Brandon Rideau 9. Marcus Henry 10. Isaac Byrd 11. Luke Grimm Jimmay Mundine Termaine Fulton David Verser 14. Derek Fine Dwayne Chandler Bob Johnson Average Yards Per Catch (Min. 50 catches) 21.18 Dwayne Chand (Min. 100 catches) 17.2 Emmett Edwar	No. 31 19 18 17 17 16 15 14 13 12 11 11 10 10 10 10 ds 197	2007-09 2015-18 2006-08 1985-88 1972-74 2002-05 2001-04 2004-07 1994-96 2020-Pres. 2011-14 1997-2001 1977-80 2003-07 1990-93 1981-83
Touchdown Receptions 1. Dezmon Briscoe 2. Steven Sims Jr. 3. Kerry Meier 4. Willie Vaughn Bruce Adams 6. Mark Simmons 7. Dexton Fields 8. Brandon Rideau 9. Marcus Henry 10. Isaac Byrd 11. Luke Grimm Jimmay Mundine Termaine Fulton David Verser 14. Derek Fine Dwayne Chandler Bob Johnson Average Yards Per Catch (Min. 50 catches) 21.18 Dwayne Chand (Min. 100 catches) 17.2 Emmett Edwar 100-Yard Games 1. Dezmon Briscoe	No. 31 19 18 17 17 16 15 14 13 12 11 11 10 10 10 ds 197	2007-09 2015-18 2006-09 1985-88 1972-74 2002-05 2005-08 2001-04 2004-07 1994-96 2020-Pres. 2011-14 1997-2001 1977-80 2003-07 1990-93 1981-83
Touchdown Receptions 1. Dezmon Briscoe 2. Steven Sims Jr. 3. Kerry Meier 4. Willie Vaughn Bruce Adams 6. Mark Simmons 7. Dexton Fields 8. Brandon Rideau 9. Marcus Henry 10. Isaac Byrd 11. Luke Grimm Jimmay Mundine Termaine Fulton David Verser 14. Derek Fine Dwayne Chandler Bob Johnson Average Yards Per Catch (Min. 50 catches) 12.18 Dwayne Chand (Min. 100 catches) 17.2 Emmett Edwar 100-Yard Games 1. Dezmon Briscoe 2. Kerry Meier	No. 31 19 18 17 17 16 15 14 13 12 11 11 10 10 10 ds 197	2007-09 2015-18 2006-09 1985-88 1972-74 2002-05 2005-08 2001-04 2004-07 1994-96 2020-Pres. 2011-14 1997-2001 1977-80 2003-07 1990-93 1981-83
Touchdown Receptions 1. Dezmon Briscoe 2. Steven Sims Jr. 3. Kerry Meier 4. Willie Vaughn Bruce Adams 6. Mark Simmons 7. Dexton Fields 8. Brandon Rideau 9. Marcus Henry 10. Isaac Byrd 11. Luke Grimm Jimmay Mundine Termaine Fulton David Verser 14. Derek Fine Dwayne Chandler Bob Johnson Average Yards Per Catch (Min. 50 catches) 21.18 Dwayne Chand (Min. 100 catches) 17.2 Emmett Edwar 100-Yard Games 1. Dezmon Briscoe 2. Kerry Meier 3. Steven Sims Jr.	No. 31 19 18 17 17 16 15 14 13 12 11 11 10 10 10 10 ds 197 14 (7	2007-09 2015-18 2006-09 1985-88 1972-74 2002-05 2005-08 2001-04 2004-07 1994-96 2020-Pres. 2011-14 1997-2001 1977-80 2003-07 1990-93 1981-83
Touchdown Receptions 1. Dezmon Briscoe 2. Steven Sims Jr. 3. Kerry Meier 4. Willie Vaughn Bruce Adams 6. Mark Simmons 7. Dexton Fields 8. Brandon Rideau 9. Marcus Henry 10. Isaac Byrd 11. Luke Grimm Jimmay Mundine Termaine Fulton David Verser 14. Derek Fine Dwayne Chandler Bob Johnson Average Yards Per Catch (Min. 50 catches) 21.18 Dwayne Chand (Min. 100 catches) 17.2 Emmett Edwar 100-Yard Games 1. Dezmon Briscoe 2. Kerry Meier 3. Steven Sims Jr. Willie Vaughn	No. 31 19 18 17 17 16 15 14 13 12 11 11 10 10 10 10 ds 197 4 (7 10 (5) 8 (4 in 2016, 8 (2 in 1985,	2007-09 2015-18 2006-09 1985-88 1972-74 2002-05 2005-08 2001-04 2004-07 1994-96 2020-Pres. 2011-14 1997-2001 1977-80 2003-07 1990-93 1981-83
Touchdown Receptions 1. Dezmon Briscoe 2. Steven Sims Jr. 3. Kerry Meier 4. Willie Vaughn Bruce Adams 6. Mark Simmons 7. Dexton Fields 8. Brandon Rideau 9. Marcus Henry 10. Isaac Byrd 11. Luke Grimm Jimmay Mundine Termaine Fulton David Verser 14. Derek Fine Dwayne Chandler Bob Johnson Average Yards Per Catch (Min. 50 catches) 21.18 Dwayne Chand (Min. 100 catches) 17.2 Emmett Edwar 100-Yard Games 1. Dezmon Briscoe 2. Kerry Meier 3. Steven Sims Jr. Willie Vaughn 5. Richard Estell	No. 31 19 18 17 17 16 15 14 13 12 11 11 11 10 10 10 10 ds 197 4 (7 10 (5 8 (4 in 2018), 6 (1 in 1983,	2007-09 2015-18 2006-09 1985-88 1972-74 2002-05 2005-08 2001-04 2004-07 1994-96 2020-Pres. 2011-14 1997-2001 1977-80 2003-07 1990-93 1981-83
Touchdown Receptions 1. Dezmon Briscoe 2. Steven Sims Jr. 3. Kerry Meier 4. Willie Vaughn Bruce Adams 6. Mark Simmons 7. Dexton Fields 8. Brandon Rideau 9. Marcus Henry 10. Isaac Byrd 11. Luke Grimm Jimmay Mundine Termaine Fulton David Verser 14. Derek Fine Dwayne Chandler Bob Johnson Average Yards Per Catch (Min. 50 catches) 21.18 Dwayne Chand (Min. 100 catches) 17.2 Emmett Edwar 100-Yard Games 1. Dezmon Briscoe 2. Kerry Meier 3. Steven Sims Jr. Willie Vaughn	No. 31 19 18 17 17 16 15 14 13 12 11 11 11 10 10 10 10 ds 197 4 (7 10 (5 8 (4 in 2018), 6 (1 in 1983,	2007-09 2015-18 2006-09 1985-88 1972-74 2002-05 2005-08 2001-04 2004-07 1994-96 2020-Pres. 2011-14 1997-2001 1977-80 2003-07 1990-93 1981-83

Derek Fine John Mosier		2003-07
	98 87	1967-69
	86	
		2011-14
4. John Baker	78	1986-89
5. John Schroll	68	1970-72
Receptions By A Running Ba		Years
1. Clark Green	122	2002-05
2. Jake Sharp	86	2006-09
James Sims	72	2010-13
4. June Henley	61	1993-96
5. Robert Miller	56	1972-74
SEASON RECORDS		
Yards	Yards	Year
	1,407 1,337	2008
		2009
3. Bob Johnson, Sr.	1,144	1983
4. Richard Estell, Sr.	1,109	1985
5. Kerry Meier, Jr.	1,045	2008
Marcus Henry, Sr.	1,014	2007
7. Kerry Meier, Sr.	985	2009
8. Quintin Smith, Sr.	898	1989
9. Steven Sims Jr., So.	859	2016
10. Isaac Byrd, Sr.	840	1996
11. Steven Sims Jr., Jr.	839	2017
12. Dexton Fields, Jr.	834	2007
	831	2019
	812	
		1988
15. Emmett Edwards, Jr.	802	1973
16. Charles Gordon, Fr.	769	2003
Mark Simmons, So.	769	2003
18. LaQuvionte Gonzalez, Jr.	729	2016
Stephon Robinson Jr., Jr.	727	2019
Bruce Adams, So.	704	1972
20. Bruce Adams, So.	704	1972
20. Bruce Adams, So. Receptions	No.	1972 Year
Receptions 1. Kerry Meier, Sr.		
Receptions 1. Kerry Meier, Sr. 2. Kerry Meier, Jr.	No. 102 97	Year 2009 2008
Receptions 1. Kerry Meier, Sr. 2. Kerry Meier, Jr.	No. 102	Year 2009 2008
Receptions 1. Kerry Meier, Sr. 2. Kerry Meier, Jr. 3. Dezmon Briscoe, So.	No. 102 97	Year 2009 2008 2008
Receptions 1. Kerry Meier, Sr. 2. Kerry Meier, Jr. 3. Dezmon Briscoe, So. 4. Dezmon Briscoe, Jr.	No. 102 97 92	Year 2009 2008 2008 2008 2009
Receptions 1. Kerry Meier, Sr. 2. Kerry Meier, Jr. 3. Dezmon Briscoe, So. 4. Dezmon Briscoe, Jr. 5. Steven Sims Jr., So.	No. 102 97 92 84 72	Year 2009 2008 2008 2009 2016
Receptions 1. Kerry Meier, Sr. 2. Kerry Meier, Jr. 3. Dezmon Briscoe, So. 4. Dezmon Briscoe, Jr. 5. Steven Sims Jr., So. 6. Richard Estell, Sr.	No. 102 97 92 84 72	Year 2009 2008 2008 2009 2016 1985
Receptions 1. Kerry Meier, Sr. 2. Kerry Meier, Jr. 3. Dezmon Briscoe, Jr. 4. Dezmon Briscoe, Jr. 5. Steven Sims Jr., So. 6. Richard Estell, Sr. 7. Andrew Parchment, Jr.	No. 102 97 92 84 72 70	Year 2009 2008 2008 2009 2016 1985 2019
Receptions 1. Kerry Meier, Sr. 2. Kerry Meier, Jr. 3. Dezmon Briscoe, So. 4. Dezmon Briscoe, Jr. 5. Steven Sims Jr., So. 6. Richard Estell, Sr. 7. Andrew Parchment, Jr. 8. Dexton Fields, Jr.	No. 102 97 92 84 72 70 65	Year 2009 2008 2008 2009 2016 1985 2019 2007
Receptions 1. Kerry Meier, Sr. 2. Kerry Meier, Jr. 3. Dezmon Briscoe, So. 4. Dezmon Briscoe, Jr. 5. Steven Sims Jr., So. 6. Richard Estell, Sr. 7. Andrew Parchment, Jr. 8. Dexton Fields, Jr. 9. LaQuvionte Gonzalez, Jr.	No. 102 97 92 84 72 70 65 63 62	Year 2009 2008 2008 2009 2016 1985 2019 2007 2016
Receptions 1. Kerry Meier, Sr. 2. Kerry Meier, Jr. 3. Dezmon Briscoe, So. 4. Dezmon Briscoe, Jr. 5. Steven Sims Jr., So. 6. Richard Estell, Sr. 7. Andrew Parchment, Jr. 8. Dexton Fields, Jr. 9. LaQuvionte Gonzalez, Jr. 10. Daymond Patterson, Jr.	No. 102 97 92 84 72 70 65 63	Year 2009 2008 2008 2009 2016 1985 2019 2007 2016 2010
Receptions 1. Kerry Meier, Sr. 2. Kerry Meier, Jr. 3. Dezmon Briscoe, So. 4. Dezmon Briscoe, Jr. 5. Steven Sims Jr., So. 6. Richard Estell, Sr. 7. Andrew Parchment, Jr. 8. Dexton Fields, Jr. 9. LaQuvionte Gonzalez, Jr. 10. Daymond Patterson, Jr. 11. Steven Sims Jr., Jr.	No. 102 97 92 84 72 70 65 63 62 60 59	Year 2009 2008 2008 2009 2016 1985 2019 2007 2016 2010 2017
Receptions 1. Kerry Meier, Sr. 2. Kerry Meier, Jr. 3. Dezmon Briscoe, So. 4. Dezmon Briscoe, Jr. 5. Steven Sims Jr., So. 6. Richard Estell, Sr. 7. Andrew Parchment, Jr. 8. Dexton Fields, Jr. 9. LaQuvionte Gonzalez, Jr. 10. Daymond Patterson, Jr. 11. Steven Sims Jr., Jr. Kwamie Lassiter II, Sr.	No. 102 97 92 84 72 70 65 63 62 60 59	Year 2009 2008 2008 2009 2016 1985 2019 2007 2016 2010 2017 2017
Receptions 1. Kerry Meier, Sr. 2. Kerry Meier, Jr. 3. Dezmon Briscoe, So. 4. Dezmon Briscoe, Jr. 5. Steven Sims Jr., So. 6. Richard Estell, Sr. 7. Andrew Parchment, Jr. 8. Dexton Fields, Jr. 9. LaQuvionte Gonzalez, Jr. 10. Daymond Patterson, Jr. 11. Steven Sims Jr., Jr. Kwamie Lassiter II, Sr. 13. Charles Gordon, Sr.	No. 102 97 92 84 72 70 65 63 62 60 59 57	Year 2009 2008 2008 2009 2016 1985 2019 2007 2016 2010 2017 2021 2021 2021
Receptions 1. Kerry Meier, Sr. 2. Kerry Meier, Jr. 3. Dezmon Briscoe, So. 4. Dezmon Briscoe, Jr. 5. Steven Sims Jr., So. 6. Richard Estell, Sr. 7. Andrew Parchment, Jr. 8. Dexton Fields, Jr. 9. LaQuvionte Gonzalez, Jr. 10. Daymond Patterson, Jr. 11. Steven Sims Jr., Jr. Kwamie Lassiter II, Sr. 13. Charles Gordon, Sr. 14. Marcus Henry, Sr.	No. 102 97 92 84 72 70 65 63 62 60 59 59 57	Year 2009 2008 2008 2009 2016 1985 2019 2007 2016 2010 2017 2021 2003
Receptions 1. Kerry Meier, Sr. 2. Kerry Meier, Jr. 3. Dezmon Briscoe, So. 4. Dezmon Briscoe, Jr. 5. Steven Sims Jr., So. 6. Richard Estell, Sr. 7. Andrew Parchment, Jr. 8. Dexton Fields, Jr. 9. LaQuvionte Gonzalez, Jr. 10. Daymond Patterson, Jr. 11. Steven Sims Jr., Jr. Kwamie Lassiter II, Sr. 13. Charles Gordon, Sr.	No. 102 97 92 84 72 70 65 63 62 60 59 59 57 54	Year 2009 2008 2008 2009 2016 1985 2019 2007 2016 2010 2017 2021 2003
Receptions 1. Kerry Meier, Sr. 2. Kerry Meier, Jr. 3. Dezmon Briscoe, So. 4. Dezmon Briscoe, Jr. 5. Steven Sims Jr., So. 6. Richard Estell, Sr. 7. Andrew Parchment, Jr. 8. Dexton Fields, Jr. 9. LaQuvionte Gonzalez, Jr. 10. Daymond Patterson, Jr. 11. Steven Sims Jr., Jr. Kwamie Lassiter II, Sr. 13. Charles Gordon, Sr. 14. Marcus Henry, Sr. 15. Steven Sims Jr., Sr.	No. 102 97 92 84 72 70 65 63 62 60 59 59 57 54	Year 2009 2008 2008 2009 2016 1985 2019 2007 2016 2010 2017 2021 2021 2021
Receptions 1. Kerry Meier, Sr. 2. Kerry Meier, Jr. 3. Dezmon Briscoe, So. 4. Dezmon Briscoe, Jr. 5. Steven Sims Jr., So. 6. Richard Estell, Sr. 7. Andrew Parchment, Jr. 8. Dexton Fields, Jr. 9. LaQuvionte Gonzalez, Jr. 10. Daymond Patterson, Jr. 11. Steven Sims Jr., Jr. Kwamie Lassiter II, Sr. 13. Charles Gordon, Sr. 14. Marcus Henry, Sr.	No. 102 97 92 84 72 70 65 63 62 60 59 59 57	Year 2009 2008 2008 2009 2016 1985 2019 2007 2016 2010 2017 2021 2003 2007 2018
Receptions 1. Kerry Meier, Sr. 2. Kerry Meier, Jr. 3. Dezmon Briscoe, Jr. 5. Steven Sims Jr., So. 6. Richard Estell, Sr. 7. Andrew Parchment, Jr. 8. Dexton Fields, Jr. 9. LaQuvionte Gonzalez, Jr. 10. Daymond Patterson, Jr. 11. Steven Sims Jr., Jr. Kwamie Lassiter II, Sr. 13. Charles Gordon, Sr. 14. Marcus Henry, Sr. 15. Steven Sims Jr., Sr. Isaac Byrd, Sr.	No. 102 97 92 84 72 70 65 63 62 60 59 59 57 54	Year 2009 2008 2008 2009 2016 1985 2019 2007 2016 2010 2017 2021 2003 2007 2018 1996

Touchdown Receptions	No.	Year
 Dezmon Briscoe, So. 	15	2008
2. Marcus Henry, Sr.	10	2007
Dezmon Briscoe, Jr.	9	2009
4. Stephon Robinson Jr., Jr.	8	2019
Kerry Meier, Sr.	8	2009
Kerry Meier, Jr.	8	2008
Quintin Smith, Sr.	8	1989
Bruce Adams, So.	8	1972
9. Andrew Parchment, Jr.	7	2019
Steven Sims Jr., So.	7	2016
Dezmon Briscoe, Fr.	7	2007
Brandon Rideau, Sr.	7	2004
Mark Simmons, So.	7	2003
Isaac Byrd, Sr.	7	1996
Bruce Adams, Jr.	7	1973
16. Luke Grimm, Jr.	6	2022
Mason Fairchild, Sr.	6	2022
Steven Sims Jr., Jr.	6	2017
Dexton Fields, Jr.	6	2007
Brandon Rideau, Jr.	6	2003
Dwayne Chandler, Jr.	6	1992
Willie Vaughn, Sr.	6	1988
Yards Per Catch		
(Min. 10 catches)	30.2, Ter	maine Fulton, So.,
		1998 (10 for 302)
(Min. 25)	26.9, Willie	Vaughn, Jr., 1987
		(25 for 672)
(Min. 35)	20.8, Willie	Vaughn, Sr., 1988
		(39 for 812)
(Min. 50)	19.7, Bob	Johnson, Sr., 1983
		(58 for 1,144)
400 W 10		.,
100-Yard Games	No.	Year
 Dezmon Briscoe, Jr. 	7	2009
Dezmon Briscoe, Jr. Dezmon Briscoe, So.	7 7	2009 2008
 Dezmon Briscoe, Jr. Dezmon Briscoe, So. Kerry Meier, Sr. 	7 7 5	2009 2008 2009
 Dezmon Briscoe, Jr. Dezmon Briscoe, So. Kerry Meier, Sr. Kerry Meier, Jr. 	7 7 5 5	2009 2008 2009 2008
Dezmon Briscoe, Jr. Dezmon Briscoe, So. Kerry Meier, Sr. Kerry Meier, Jr. Marcus Henry, Sr.	7 7 5 5 5	2009 2008 2009 2008 2007
Dezmon Briscoe, Jr. Dezmon Briscoe, So. Kerry Meier, Sr. Kerry Meier, Jr. Marcus Henry, Sr. Bob Johnson, Sr.	7 7 5 5 5 5	2009 2008 2009 2008 2007 1983
Dezmon Briscoe, Jr. Dezmon Briscoe, So. Kerry Meier, Sr. Kerry Meier, Jr. Marcus Henry, Sr. Bob Johnson, Sr. Andrew Parchment, Jr.	7 7 5 5 5 5 5	2009 2008 2009 2008 2007 1983 2019
Dezmon Briscoe, Jr. Dezmon Briscoe, So. Kerry Meier, Sr. Kerry Meier, Jr. Marcus Henry, Sr. Bob Johnson, Sr. Andrew Parchment, Jr. Steven Sims Jr., So.	7 7 5 5 5 5 5 4 4	2009 2008 2009 2008 2007 1983 2019 2016
Dezmon Briscoe, Jr. Dezmon Briscoe, So. Kerry Meier, Sr. Kerry Meier, Jr. Marcus Henry, Sr. Bob Johnson, Sr. Andrew Parchment, Jr. Steven Sims Jr., So. Isaac Byrd, Sr.	7 7 5 5 5 5 5 4 4	2009 2008 2009 2008 2007 1983 2019 2016 1996
Dezmon Briscoe, Jr. Dezmon Briscoe, So. Kerry Meier, Sr. Kerry Meier, Jr. Marcus Henry, Sr. Bob Johnson, Sr. Andrew Parchment, Jr. Steven Sims Jr., So. Isaac Byrd, Sr. Willie Vaughn, Sr.	7 7 5 5 5 5 4 4 4 4	2009 2008 2009 2008 2007 1983 2019 2016 1996 1988
Dezmon Briscoe, Jr. Dezmon Briscoe, So. Kerry Meier, Sr. Kerry Meier, Jr. Marcus Henry, Sr. Bob Johnson, Sr. Andrew Parchment, Jr. Steven Sims Jr., So. Isaac Byrd, Sr.	7 7 5 5 5 5 5 4 4	2009 2008 2009 2008 2007 1983 2019 2016 1996
Dezmon Briscoe, Jr. Dezmon Briscoe, So. Kerry Meier, Sr. Kerry Meier, Jr. Marcus Henry, Sr. Bob Johnson, Sr. Andrew Parchment, Jr. Steven Sims Jr., So. Isaac Byrd, Sr. Willie Vaughn, Sr. Richard Estell, Sr.	7 7 5 5 5 5 5 4 4 4 4 4 4	2009 2008 2009 2008 2007 1983 2019 2016 1996 1988 1985
Dezmon Briscoe, Jr. Dezmon Briscoe, So. Kerry Meier, Sr. Kerry Meier, Jr. Marcus Henry, Sr. Bob Johnson, Sr. Andrew Parchment, Jr. Steven Sims Jr., So. Isaac Byrd, Sr. Willie Vaughn, Sr. Richard Estell, Sr. Consec. 100-Yard Games	7 7 5 5 5 5 5 4 4 4 4 4 4	2009 2008 2009 2008 2007 1983 2019 2016 1996 1988 1985
Dezmon Briscoe, Jr. Dezmon Briscoe, So. Kerry Meier, Sr. Kerry Meier, Jr. Marcus Henry, Sr. Bob Johnson, Sr. Andrew Parchment, Jr. Steven Sims Jr., So. Isaac Byrd, Sr. Willie Vaughn, Sr. Richard Estell, Sr. Consec. 100-Yard Games Dezmon Briscoe, So.	7 7 5 5 5 5 5 4 4 4 4 4 4 4	2009 2008 2009 2008 2007 1983 2019 2016 1996 1988 1985
Dezmon Briscoe, Jr. Dezmon Briscoe, So. Kerry Meier, Sr. Kerry Meier, Jr. Marcus Henry, Sr. Bob Johnson, Sr. Andrew Parchment, Jr. Steven Sims Jr., So. Isaac Byrd, Sr. Willie Vaughn, Sr. Richard Estell, Sr. Consec. 100-Yard Games Dezmon Briscoe, So. Kerry Meier, Sr.	7 7 5 5 5 5 5 4 4 4 4 4 4 4 4 3	2009 2008 2009 2008 2007 1983 2019 2016 1996 1988 1985 Year 2008
Dezmon Briscoe, Jr. Dezmon Briscoe, So. Kerry Meier, Sr. Kerry Meier, Jr. Marcus Henry, Sr. Bob Johnson, Sr. Andrew Parchment, Jr. Steven Sims Jr., So. Isaac Byrd, Sr. Willie Vaughn, Sr. Richard Estell, Sr. Consec. 100-Yard Games Dezmon Briscoe, So. Kerry Meier, Jr. Kerry Meier, Jr.	7 7 5 5 5 5 5 4 4 4 4 4 4 4 4 3 3	2009 2008 2009 2008 2007 1983 2019 2016 1998 1988 1985 Year 2008 2009 2008
Dezmon Briscoe, Jr. Dezmon Briscoe, So. Kerry Meier, Sr. Kerry Meier, Jr. Marcus Henry, Sr. Bob Johnson, Sr. Andrew Parchment, Jr. Steven Sirns Jr., So. Isaac Byrd, Sr. Willie Vaughn, Sr. Richard Estell, Sr. Consec. 100-Yard Games Dezmon Briscoe, So. Kerry Meier, Sr. Kerry Meier, Jr. Marcus Henry, Sr.	7 7 5 5 5 5 5 4 4 4 4 4 4 4 4 3 3 3	2009 2008 2009 2008 2007 1983 2019 2016 1996 1988 1985 Year 2008 2009 2008
Dezmon Briscoe, Jr. Dezmon Briscoe, So. Kerry Meier, Sr. Kerry Meier, Jr. Marcus Henry, Sr. Bob Johnson, Sr. Andrew Parchment, Jr. Steven Sims Jr., So. Isaac Byrd, Sr. Willie Vaughn, Sr. Richard Estell, Sr. Consec. 100-Yard Games Dezmon Briscoe, So. Kerry Meier, Jr. Marcus Henry, Sr. Isaac Byrd, Sr.	7 7 7 5 5 5 5 5 5 4 4 4 4 4 4 4 4 4 4 4	2009 2008 2009 2008 2007 1983 2019 2016 1996 1988 1985 Year 2008 2009 2008 2007
Dezmon Briscoe, Jr. Dezmon Briscoe, So. Kerry Meier, Sr. Kerry Meier, Jr. Marcus Henry, Sr. Bob Johnson, Sr. Andrew Parchment, Jr. Steven Sims Jr., So. Isaac Byrd, Sr. Willie Vaughn, Sr. Richard Estell, Sr. Consec. 100-Yard Games Dezmon Briscoe, So. Kerry Meier, Jr. Marcus Henry, Sr. Isaac Byrd, Sr. Willie Vaughn, Sr. Willie Vaughn, Sr. Willie Vaughn, Sr.	7 7 7 5 5 5 5 5 5 5 4 4 4 4 4 4 4 4 4 4	2009 2008 2009 2008 2007 1983 2019 2016 1996 1988 1985 Year 2008 2009 2008 2007 1996 1988
Dezmon Briscoe, Jr. Dezmon Briscoe, So. Kerry Meier, Sr. Kerry Meier, Jr. Marcus Henry, Sr. Bob Johnson, Sr. Andrew Parchment, Jr. Steven Sims Jr., So. Isaac Byrd, Sr. Willie Vaughn, Sr. Richard Estell, Sr. Consec. 100-Yard Games Dezmon Briscoe, So. Kerry Meier, Jr. Marcus Henry, Sr. Isaac Byrd, Sr.	7 7 7 5 5 5 5 5 5 4 4 4 4 4 4 4 4 4 4 4	2009 2008 2009 2008 2007 1983 2019 2016 1996 1988 1985 Year 2008 2009 2008 2007
Dezmon Briscoe, Jr. Dezmon Briscoe, So. Kerry Meier, Sr. Kerry Meier, Jr. Marcus Henry, Sr. Bob Johnson, Sr. Andrew Parchment, Jr. Steven Sims Jr., So. Isaac Byrd, Sr. Willie Vaughn, Sr. Richard Estell, Sr. Consec. 100-Yard Games Dezmon Briscoe, So. Kerry Meier, Jr. Marcus Henry, Sr. Isaac Byrd, Sr. Willie Vaughn, Sr. Rob Johnson, Sr.	7 7 7 5 5 5 5 5 5 4 4 4 4 4 4 4 4 4 4 3 3 3 3	2009 2008 2009 2008 2007 1983 2019 2016 1998 1985 Year 2008 2009 2008 2007 1996 1988 1983
Dezmon Briscoe, Jr. Dezmon Briscoe, So. Kerry Meier, Sr. Kerry Meier, Jr. Marcus Henry, Sr. Bob Johnson, Sr. Andrew Parchment, Jr. Steven Sims Jr., So. Isaac Byrd, Sr. Willie Vaughn, Sr. Richard Estell, Sr. Consec. 100-Yard Games Dezmon Briscoe, So. Kerry Meier, Jr. Marcus Henry, Sr. Isaac Byrd, Sr. Willie Vaughn, Sr. Bob Johnson, Sr. Rec. By A Tight End	7 7 7 5 5 5 5 5 5 5 4 4 4 4 4 4 4 4 4 4	2009 2008 2009 2008 2007 1983 2019 2016 1996 1988 1985 Year 2008 2009 2008 2007 1996 1988 1983
1. Dezmon Briscoe, Jr. Dezmon Briscoe, So. 3. Kerry Meier, Sr. Kerry Meier, Jr. Marcus Henry, Sr. Bob Johnson, Sr. 7. Andrew Parchment, Jr. Steven Sims Jr., So. Isaac Byrd, Sr. Willie Vaughn, Sr. Richard Estell, Sr. Consec. 100-Yard Games 1. Dezmon Briscoe, So. 2. Kerry Meier, Sr. Kerry Meier, Jr. Marcus Henry, Sr. Isaac Byrd, Sr. Willie Vaughn, Sr. Bob Johnson, Sr. Rec. By A Tight End 1. Derek Fine, Sr. 2. Jimmay Mundine, Sr.	7 7 7 5 5 5 5 5 5 4 4 4 4 4 4 4 4 4 4 3 3 3 3	2009 2008 2009 2008 2007 1983 2019 2016 1996 1988 1985 2009 2008 2009 2008 2007 1996 1988 1983
1. Dezmon Briscoe, Jr. Dezmon Briscoe, So. 3. Kerry Meier, Sr. Kerry Meier, Jr. Marcus Henry, Sr. Bob Johnson, Sr. 7. Andrew Parchment, Jr. Steven Sims Jr., So. Isaac Byrd, Sr. Willie Vaughn, Sr. Richard Estell, Sr. Consec. 100-Yard Games 1. Dezmon Briscoe, So. 2. Kerry Meier, Jr. Marcus Henry, Sr. Isaac Byrd, Sr. Willie Vaughn, Sr. Bob Johnson, Sr. Rec. By A Tight End 1. Derek Fine, Sr. 2. Jimmay Mundine, Sr.	7 7 7 5 5 5 5 5 5 5 4 4 4 4 4 4 4 4 4 4	2009 2008 2009 2008 2007 1983 2019 2016 1996 1988 1985 Year 2008 2009 2008 2007 1996 1988 1983
Dezmon Briscoe, Jr. Dezmon Briscoe, So. Kerry Meier, Sr. Kerry Meier, Jr. Marcus Henry, Sr. Bob Johnson, Sr. Andrew Parchment, Jr. Steven Sims Jr., So. Isaac Byrd, Sr. Willie Vaughn, Sr. Richard Estell, Sr. Consec. 100-Yard Games Dezmon Briscoe, So. Kerry Meier, Jr. Marcus Henry, Sr. Isaac Byrd, Sr. Willie Vaughn, Sr. Bob Johnson, Sr. Rec. By A Tight End Derek Fine, Sr. Rec. By A Tight End Derek Fine, Sr.	7 7 7 7 5 5 5 5 5 5 5 4 4 4 4 4 4 4 4 4	2009 2008 2008 2009 2008 2007 1983 2016 1996 1988 1985 Year 2008 2009 2008 2007 1996 1988 1983 1983
1. Dezmon Briscoe, Jr. Dezmon Briscoe, So. 2. Kerry Meier, Sr. Kerry Meier, Jr. Marcus Henry, Sr. Bob Johnson, Sr. 3. Andrew Parchment, Jr. Steven Sims Jr., So. Isaac Byrd, Sr. Willie Vaughn, Sr. Richard Estell, Sr. Consec. 100-Yard Games 1. Dezmon Briscoe, So. 2. Kerry Meier, Sr. Kerry Meier, Jr. Marcus Henry, Sr. Isaac Byrd, Sr. Willie Vaughn, Sr. Bob Johnson, Sr. Rec. By A Tight End 1. Derek Fine, Sr. 2. Jimmay Mundine, Sr. 3. John Schroll, Jr. 4. John Mosier, So.	7 7 7 7 5 5 5 5 5 5 5 4 4 4 4 4 4 4 4 4	2009 2008 2009 2008 2007 1983 2019 2016 1996 1988 1985 Year 2008 2009 2008 2007 1996 1988 1983 Year 2007
1. Dezmon Briscoe, Jr. Dezmon Briscoe, So. 2. Kerry Meier, Sr. Kerry Meier, Jr. Marcus Henry, Sr. Bob Johnson, Sr. 3. Andrew Parchment, Jr. Steven Sims Jr., So. Isaac Byrd, Sr. Willie Vaughn, Sr. Richard Estell, Sr. Consec. 100-Yard Games 1. Dezmon Briscoe, So. 2. Kerry Meier, Sr. Kerry Meier, Jr. Marcus Henry, Sr. Isaac Byrd, Sr. Willie Vaughn, Sr. Bob Johnson, Sr. Rec. By A Tight End 1. Derek Fine, Sr. 2. Jimmay Mundine, Sr. 3. John Schroll, Jr. 4. John Mosier, So. 5. Mason Fairchild, Sr.	7 7 7 7 5 5 5 5 5 5 5 4 4 4 4 4 4 4 4 4	2009 2008 2009 2008 2007 1983 2019 2016 1996 1988 1985 2009 2008 2007 1996 1988 1983 1983 7 Year 2007 2014 1971 1967 2022
1. Dezmon Briscoe, Jr. Dezmon Briscoe, So. 2. Kerry Meier, Sr. Kerry Meier, Jr. Marcus Henry, Sr. Bob Johnson, Sr. 3. Andrew Parchment, Jr. Steven Sims Jr., So. Isaac Byrd, Sr. Willie Vaughn, Sr. Richard Estell, Sr. Consec. 100-Yard Games 1. Dezmon Briscoe, So. 2. Kerry Meier, Sr. Kerry Meier, Jr. Marcus Henry, Sr. Isaac Byrd, Sr. Willie Vaughn, Sr. Bob Johnson, Sr. Rec. By A Tight End 1. Derek Fine, Sr. 2. Jimmay Mundine, Sr. 3. John Schroll, Jr. 4. John Mosier, So.	7 7 7 5 5 5 5 5 5 5 5 4 4 4 4 4 4 4 4 4	2009 2008 2009 2008 2007 1983 2019 2016 1996 1988 1985 Year 2008 2009 2008 2007 1996 1988 1983 Year 2007
1. Dezmon Briscoe, Jr. Dezmon Briscoe, So. 2. Kerry Meier, Sr. Kerry Meier, Jr. Marcus Henry, Sr. Bob Johnson, Sr. 3. Andrew Parchment, Jr. Steven Sims Jr., So. Isaac Byrd, Sr. Willie Vaughn, Sr. Richard Estell, Sr. Consec. 100-Yard Games 1. Dezmon Briscoe, So. 2. Kerry Meier, Sr. Kerry Meier, Jr. Marcus Henry, Sr. Isaac Byrd, Sr. Willie Vaughn, Sr. Bob Johnson, Sr. Rec. By A Tight End 1. Derek Fine, Sr. 2. Jimmay Mundine, Sr. 3. John Schroll, Jr. 4. John Mosier, So. 5. Mason Fairchild, Sr.	7 7 7 7 5 5 5 5 5 5 5 4 4 4 4 4 4 4 4 4	2009 2008 2009 2008 2007 1983 2019 2016 1996 1988 1985 2009 2008 2007 1996 1988 1983 1983 7 Year 2007 2014 1971 1967 2022
1. Dezmon Briscoe, Jr. Dezmon Briscoe, So. 2. Kerry Meier, Sr. Kerry Meier, Jr. Marcus Henry, Sr. Bob Johnson, Sr. 3. Andrew Parchment, Jr. Steven Sims Jr., So. Isaac Byrd, Sr. Willie Vaughn, Sr. Richard Estell, Sr. Consec. 100-Yard Games 1. Dezmon Briscoe, So. 2. Kerry Meier, Sr. Kerry Meier, Jr. Marcus Henry, Sr. Isaac Byrd, Sr. Willie Vaughn, Sr. Bob Johnson, Sr. Rec. By A Tight End 1. Derek Fine, Sr. 2. Jimmay Mundine, Sr. 3. John Schroll, Jr. 4. John Mosier, So. 5. Mason Fairchild, Sr. 6. Lyonel Anderson, Sr. Rec. By A Running Back 1. Clark Green, So.	7 7 7 5 5 5 5 5 4 4 4 4 4 4 No. 4 3 3 3 3 3 No. 46 45 40 37 35 33 No. 44 44	2009 2008 2009 2008 2007 1983 2019 2016 1996 1988 1985 Year 2008 2007 1996 1988 1983 2007 1996 1988 1983 Year 2007 2014 1971 1967 2022 2004
1. Dezmon Briscoe, Jr. Dezmon Briscoe, So. 3. Kerry Meier, Sr. Kerry Meier, Jr. Marcus Henry, Sr. Bob Johnson, Sr. 7. Andrew Parchment, Jr. Steven Sims Jr., So. Isaac Byrd, Sr. Willie Vaughn, Sr. Richard Estell, Sr. Consec. 100-Yard Games 1. Dezmon Briscoe, So. 2. Kerry Meier, Jr. Marcus Henry, Sr. Isaac Byrd, Sr. Willie Vaughn, Sr. Bob Johnson, Sr. Rec. By A Tight End 1. Derek Fine, Sr. 2. Jimmay Mundine, Sr. 3. John Schroll, Jr. 4. John Mosier, So. 5. Mason Fairchild, Sr. 6. Lyonel Anderson, Sr. Rec. By A Running Back 1. Clark Green, So. 2. Clark Green, So. 2. Clark Green, Sr. 3. Consection of the St. 3. Clark Green, So. 4. Clark Green, So. 5. Clark Green, So. 6. Clark Green, Fr.	7 7 7 7 7 7 7 7 7 7 7 7 7 5 5 5 5 5 5 5	2009 2008 2008 2009 2008 2007 1983 2019 2016 1996 1988 1985 Year 2008 2007 1996 1988 1983 Year 2007 2014 1971 1967 2022 2004
1. Dezmon Briscoe, Jr. Dezmon Briscoe, So. 3. Kerry Meier, Sr. Kerry Meier, Jr. Marcus Henry, Sr. Bob Johnson, Sr. 7. Andrew Parchment, Jr. Steven Sims Jr., So. Isaac Byrd, Sr. Willie Vaughn, Sr. Richard Estell, Sr. Consec. 100-Yard Games 1. Dezmon Briscoe, So. 2. Kerry Meier, Jr. Marcus Henry, Sr. Isaac Byrd, Sr. Willie Vaughn, Sr. Bob Johnson, Sr. Rec. By A Tight End 1. Derek Fine, Sr. 2. Jimmay Mundine, Sr. 3. John Schroll, Jr. 4. John Mosier, So. 5. Mason Fairchild, Sr. 6. Lyonel Anderson, Sr. Rec. By A Running Back 1. Clark Green, So. 2. Clark Green, Fr. 3. John Randle, So.	7 7 7 5 5 5 5 5 5 4 4 4 4 4 4 4 8 No. 4 3 3 3 3 3 No. 46 45 40 37 35 37 35	2009 2008 2008 2009 2008 2007 1983 2019 2016 1996 1988 1985 Year 2008 2007 1996 1988 1983 Year 2007 2014 1971 1967 2022 2004 Year 2003 2002 2004
1. Dezmon Briscoe, Jr. Dezmon Briscoe, So. 3. Kerry Meier, Sr. Kerry Meier, Jr. Marcus Henry, Sr. Bob Johnson, Sr. 7. Andrew Parchment, Jr. Steven Sims Jr., So. Isaac Byrd, Sr. Willie Vaughn, Sr. Richard Estell, Sr. Consec. 100-Yard Games 1. Dezmon Briscoe, So. 2. Kerry Meier, Jr. Marcus Henry, Sr. Isaac Byrd, Sr. Willie Vaughn, Sr. Bob Johnson, Sr. Rec. By A Tight End 1. Derek Fine, Sr. 2. Jimmay Mundine, Sr. 3. John Schroll, Jr. 4. John Mosier, So. 5. Mason Fairchild, Sr. 6. Lyonel Anderson, Sr. Rec. By A Running Back 1. Clark Green, So. 2. Clark Green, Fr.	7 7 7 5 5 5 5 5 5 4 4 4 4 4 4 4 7 80. 4 3 3 3 3 80. 46 45 40 37 35 33 80. 44 37 35 33	2009 2008 2009 2008 2007 1983 2019 2016 1996 1988 1985 2009 2008 2007 1996 1988 1983 1983 Year 2007 2014 1971 1967 2022 2004 Year 2003 2002
1. Dezmon Briscoe, Jr. Dezmon Briscoe, So. 3. Kerry Meier, Sr. Kerry Meier, Jr. Marcus Henry, Sr. Bob Johnson, Sr. 7. Andrew Parchment, Jr. Steven Sims Jr., So. Isaac Byrd, Sr. Willie Vaughn, Sr. Richard Estell, Sr. Consec. 100-Yard Games 1. Dezmon Briscoe, So. 2. Kerry Meier, Jr. Marcus Henry, Sr. Isaac Byrd, Sr. Willie Vaughn, Sr. Bob Johnson, Sr. Rec. By A Tight End 1. Derek Fine, Sr. 2. Jimmay Mundine, Sr. 3. John Schroll, Jr. 4. John Mosier, So. 5. Mason Fairchild, Sr. 6. Lyonel Anderson, Sr. Rec. By A Running Back 1. Clark Green, So. 2. Clark Green, Fr. 3. John Randle, So.	7 7 7 5 5 5 5 5 5 4 4 4 4 4 4 4 7 8 8 8 8 8 8 8 8 8 8 8 8	2009 2008 2008 2009 2008 2007 1983 2019 2016 1996 1988 1985 Year 2008 2007 1996 1988 1983 Year 2007 2014 1971 1967 2022 2004 Year 2003 2002 2004

CAREER RECEIVING LEADERS



DEZMON BRISCOE 3,240 YARDS

2007-09

YEAR	G	REC	YDS	AVG	TDS
2007	13	43	496	11.5	7
2008	13	92	1,407	15.3	15
2009	11	84	1,337	15.9	9
TOTALS	37	219	3,240	14.8	31



2,582 YARDS

YEAR	G	REC	YDS	AVG	TDS
2015	11	30	349	11.6	2
2016	12	72	859	111.9	7
2017	11	59	839	14.2	6
2018	12	53	535	10.1	4
TOTALS	46	21/	2 582	12 1	10



KERRY MEIER
2,309 YARDS

YEAR	G	REC	YDS	AVG	TDS	
2006	8	1	5	5.0	0	
2007	13	26	274	10.5	2	
2008	13	97	1,045	10.8	8	
2009	13	102	985	9.7	8	
TOTALS	47	226	2.309	10.2	18	



WILLIE VAUGHN
2,266 YARDS

YEAR	G	REC	YDS	AVG	TDS	
1985	12	28	441	15.8	5	
1986	10	41	341	8.3	2	
1987	11	25	672	26.9	4	
1988	10	39	812	20.8	6	



MARK SIMMONS 2,161 YARDS

2002-05

YEAR	G	REC	YDS	AVG	TDS	
2002	12	23	208	9.0	2	
2003	13	40	769	19.2	7	
2004	11	48	553	11.5	3	
2005	12	44	631	14.3	4	
TOTALS	48	155	2,161	13.9	16	



RICHARD ESTELL 1,997 YARDS 1982-85

YEAR	G	REC	YDS	AVG	TDS	
1983	11	22	388	17.6	1	
1984	9	25	500	20.0	3	
1985	12	70	1,109	15.8	4	
TOTALS	32	117	1.997	17.1	8	



Dezmon Briscoe - Holds the Kansas record most career receiving yards (3,240), receiving yards in a season (1,407), career 100-yard games (14) and career touchdown receptions (31).

			_	 _	_	_
GA			16		-	c
17/4	W	• м		ĸ		
-	111		1 - 1	 111	_	44

Tot	al Yards	Yards	Opponent, Date
1.	Dezmon Briscoe, So.	269	vs. Oklahoma, 10-18-08
2.	Dezmon Briscoe, Jr.	242	vs. Missouri, 11-28-09
3.	Steven Sims Jr., Jr.	233	vs. Kansas State, 10-28-17
4.	Quintin Smith, Sr.	221	vs. Louisville, 9-9-89
5.	Bob Johnson, Sr.	208	vs. Kansas State, 10-15-83
6.	Bob Johnson, Sr.	203	vs. Colorado, 11-5-83
7.	Dezmon Briscoe, So.	201	vs. Minnesota, 12-31-08
8.	Marcus Henry, Sr.	199	vs. Oklahoma State, 11-10-07
9.	Darren Green, Sr.	197	vs. USC, 9-24-83
10.	Richard Estell, Sr.	187	vs. Indiana State, 9-21-85
11.	Stephon Robinson Jr., Jr.	186	vs. Texas Tech, 10-26-20
	Dezmon Briscoe, Jr.	186	vs. Iowa State, 10-10-09
13.	Dezmon Briscoe, Jr.	181	vs. Texas Tech, 10-31-09
14.	Johnathan Wilson, So.	179	vs. USF, 9-12-08
15.	Isaac Byrd, Sr.	178	vs. Kansas State, 11-9-96
16.	Dezmon Briscoe, So.	176	vs. Nebraska, 11-8-08
17.	Bob Johnson, Sr.	175	vs. Missouri, 11-19-83
18.	Richard Estell, Sr.	174	vs. Vanderbilt, 9-14-85
19.	Quintin Smith, Sr.	169	vs. Nebraska, 11-11-89
	Richard Estell, Sr.	169	vs. Missouri, 11-23-85

169	vs. Missouri, 11-23-85
No.	Opponent, Date
16	vs. Iowa State, 10-10-09
14	vs. Missouri, 11-28-09
14	vs. Minnesota, 12-31-08
14	vs. Missouri, 11-29-08
12	vs. Iowa State, 10-10-09
12	at Oklahoma, 10-18-08
11	at Colorado, 10-17-09
11	at South Florida, 9-12-08
11	vs. Iowa State, 11-17-07
11	vs. Iowa State, 11-2-96
11	vs. Louisville, 9-9-89
11	vs. Colorado, 11-8-86
10	vs. Arkansas, 12-28-22
10	vs. Oklahoma State, 9-29-18
10	vs. Missouri, 11-28-09
10	vs. Southern Miss., 9-26-09
10	vs. Minnesota, 12-31-08
	No. 16 14 14 12 12 12 11 11 11 11 10 10 10 10 10

at USF, 9-12-08

Johnathan Wilson, So. 10

To	uchdown Receptions	No.	Opponent, Date
1.	Quintin Smith, Sr.	4	vs. Louisville, 9-9-89
2.	Dezmon Briscoe, So.	3	vs. Minnesota, 12-31-08
	Dezmon Briscoe, So.	3	vs. FIU, 8-30-08
	Marcus Henry, Sr.	3	vs. Oklahoma State, 11-10-07
	Dezmon Briscoe, Fr.	3	vs. Nebraska, 11-03-07

Average Yards Per Catc

Average Yar	as Per Catcn	
(Min. 5 catche	es)	
32.2	Willie Vaughn	vs. Oklahoma, 1988 (5 for 161)
(Min. 8 catche	es)	
25.8	Steven Sims Jr.	vs. Kansas State, 2017 (9 for 233)
(Min. 10 catch	nes)	
20.8	Bob Johnson	vs. Kansas State, 1983 (10 for 208)

Longest Pass Play	Yards	Opponent, Date
Kelly Donohoe to Willie Vaughn	98	vs. Colorado, 1987
Bill Fenton to Willie Smith	97	vs. Texas Tech, 1965
3. Carter Stanley to LaQuvionte Gonzalez	95	vs. Kansas State, 2016
4. Kelly Donohoe to Willie Vaughn	89	vs. Nebraska, 1988
5. Mike Norseth to Richard Estell	87	vs. Missouri, 1984
6. Todd Reesing to Marcus Henry	82	vs. Oklahoma St., 2007
7. Kelly Donohoe to Quintin Smith	80†	vs. Nebraska, 1989
Frank Seurer to Bob Johnson	80	vs. Oklahoma St., 1982
Norris Banks to David Verser	80	vs. Texas A&M, 1977
Larry McKown to Homer Floyd	80	vs. Missouri, 1958
Dick Gilman to Bryan Sperry	80	vs. Nebraska, 1948
12. Phil Basler to Ron Jessie	79	vs. Missouri, 1969
13. Michael Cummings to Nigel King	78	vs. TCU, 2014
Adam Barmann to Brandon Rideau	78	vs. Oklahoma, 2004
15. Peyton Bender to Steven Sims Jr.	77	vs. SEMO, 2017
Jake Heaps to Tony Pierson	77	vs. Rice, 2013
Mario Kinsey to Roger Ross	77	vs. Oklahoma, 2001
Dylen Smith to Roger Ross	77	vs. Oklahoma, 2000
Dylen Smith to Michael Chandler	77	vs. Nebraska, 1999
Zac Wegner to Termaine Fulton	77	vs. Texas, 1997
Matt Johner to Isaac Byrd	77	vs. Nebraska, 1996
Kelly Donohoe to Kenny Drayton	77	vs. Kent State, 1989
† - non-scoring		

100 YARD RECEIVING GAMES

Opponent Florida State 1974 4-107 Emmett Edwards Sr 1974 5-121 Emmett Edwards. Sr. Texas A&M 3-123 Waddell Smith, Sr Wisconsin 1976 David Verser, So. 3-102 1978 Kansas State 5-100 David Verser, Jr. 1979 Syracuse 4-109 David Verser, Sr. 1980 Svracuse 1980 3-103 David Verser Sr Kansas State 2-107 David Verser, Sr. Colorado 1980 Wayne Capers, Jr. 5-131 Colorado 1981 4-128 Robert Johnson, Jr. TCU 1982 7-197 USC 1983 Darren Green, Sr. 3-154 Robert Johnson Sr. Iowa State 1983 10-208 1983 Robert Johnson Sr. Kansas State 8-105 Robert Johnson, Sr. Okla. State 1983 5-144 Richard Estell, So. Nebraska 1983 7-108 Sandy McGee, Jr. Missouri 1983 8-175 Robert Johnson, Sr. 1983 Missouri 6-141 Johnny Holloway, So. Florida State 1984 3-120 Richard Estell, Jr. Missouri 1984 6-107 Johnny Holloway, Jr. Hawai'l 1985 Vanderbilt 6-153 Willie Vaughn, Fr. 9-174 Richard Estell, Sr. Vanderbilt 1985 7-187 Richard Estell, Sr. Indiana State 1985 F. Illinois Willie Vaughn, Fr. 1985 5-117 8-126 Richard Estell, Sr. Colorado 1985 8-169 Richard Estell, Sr. 1985 Missouri 5-156 Willie Vaughn, Jr. Kansas State 1987 6-120 Quintin Smith, So. Iowa State 1987 6-106 Willie Vaughn, Jr. Okla, State 1987 5-113 Willie Vaughn, Sr. N.M. State 1988 4-114 Willie Vaughn, Sr. Nebraska 1988 6-110 Willie Vaughn, Sr. 1988 Colorado Willie Vaughn, Sr. 5-161 Oklahoma 1988 1989 11-22 Quintin Smith, Sr. Louisville 2-120 Kenny Drayton, So. Kansas State 1989 6-152 Jim New, So. Iowa State 1989 4-100 Kenny Drayton, So. Okla. State 1989 Quintin Smith, Sr. 9-169 Nebraska 1989 5-105 1990 Chad Fette, So. Louisville 4-116 1990 Rob Licursi, Jr. Kansas State 9-102 Rob Licursi. Jr. Okla, State 1990 5-111 Kenny Drayton, Jr. Okla. State 1990 4-115 Dwayne Chandler, Jr. Ball State 1992 5-100 Dwayne Chandler, Jr. 1992 Iowa State 3-101 Dwayne Chandler, Sr. 1993 W. Carolina 5-153 Ashaundai Smith, Jr. Colorado 1994 6-118 Ashaundai Smith, Sr North Texas 1995 5-104 Isaac Byrd, Jr. Missouri 1995 7-129 Isaac Byrd, Sr. Texas Tech 1996 4-111 Nebraska 1996 Isaac Byrd, Sr. 11-158 Isaac Byrd, Sr. Iowa State 1996 9-178 Isaac Byrd, Sr. Kansas State 1996 4-138 Termaine Fulton, Fr. 1997 1998 4-113 Termaine Fulton, So. Illinois 5-107 Harrison Hill, Jr. San Diego State 1999 5-122 Harrison Hill Ir Missouri 1999 8-144 Harrison Hill, Sr. Oklahoma 2000 8-114 Harrison Hill, Sr. Kansas State 2000 6-101 2002 Byron Gasaway, Si Missouri 5-106 Brandon Rideau, Jr. Jacksonville St. 2003 2003 5-107 Brandon Rideau. Jr. Colorado 6-152 Mark Simmons So. Colorado 2003 9-109 Brandon Rideau, Jr. N.C. State 2003 8-135 Mark Simmons, Jr. 2004 8-100 Brandon Rideau, Sr. 2004 Missouri 6-106 Mark Simmons, Sr. 2005 La. Tech 6-100 Mark Simmons Sr Nebraska 2005 8-108 Dexton Fields, So. Nebraska 2006 8-129 Brian Murph, Sr. Nebraska 2006 C. Michigan 7-103 Marcus Henry, Sr. 2007 5-119 Marcus Henry, Sr. Southeastern La. 2007 7-133 2007 Marcus Henry, Sr. Toledo 6-101 Marcus Henry, Sr. Nebraska 2007 8-199 Marcus Henry, Sr. Oklahoma State 2007 11-109 Dexton Fields, Jr. Iowa State 2007 8-116 Dexton Fields, Jr. 2007 Missouri

7-101	Dexton Fields, Jr.	Virginia Tech	2007
7-146	Dezmon Briscoe, So.	Louisiana Tech	2008
8-130	Daymond Patterson, Fr.	Louisiana Tech	2008
10-179	Johnathan Wilson, So.	South Florida	2008
11-120	Kerry Meier, Jr.	South Florida	2008
8-136	Kerry Meier, Jr.	Sam Houston State	2008
5-124	Dezmon Briscoe, So.	Sam Houston State	2008
7-125	Kerry Meier, Jr.	Iowa State	2008
3-107	Jake Sharp, Jr.	Iowa State	2008
12-269	Dezmon Briscoe, So.	Oklahoma	2008
6-176	Dezmon Briscoe, So.	Nebraska	2008
9-115	Dezmon Briscoe, So.	Texas	2008
9-115	Dezmon Briscoe, So.	Missouri	2008
14-106		Missouri	2008
	Kerry Meier, Jr.		
14-201	Dezmon Briscoe, So.	Minnesota	2008
10-113	Kerry Meier, Jr.	Minnesota	2008
5-115	Kerry Meier, Sr.	No. Colorado	2009
8-154	Dezmon Briscoe, Jr.	UTEP	2009
6-117	Dezmon Briscoe, Jr.	Duke	2009
10-141	Kerry Meier, Sr.	So. Mississippi	2009
12-186	Dezmon Briscoe, Jr.	Iowa State	2009
16-142	Kerry Meier, Sr.	Iowa State	2009
8-154	Dezmon Briscoe, Jr.	Colorado	2009
11-103	Kerry Meier, Sr.	Colorado	2009
9-181	Dezmon Briscoe, Jr.	Texas Tech	2009
10-127	Kerry Meier, Sr.	Nebraska	2009
5-101	Dezmon Briscoe, Jr.		2009
		Texas	
14-242	Dezmon Briscoe, Jr.	Missouri	2009
3-107	JaCorey Shepherd, Fr.	McNeese State	2011
3-100	Andrew Turzilli, So.	TCU	2012
6-118	Tony Pierson, Jr.	Texas Tech	2013
5-101	Nigel King, Jr.	Iowa State	2014
5-128	Nigel King, Jr.	TCU	2014
7-137	Jimmay Mundine, Sr.	TCU	2014
6-115	Tre' Parmalee, Sr.	Oklahoma State	2015
5-124	Steven Sims Jr., So.	Rhode Island	2016
4-114	Steven Sims Jr., So.	Ohio	2016
8-131	LaQuvionte Gonzalez, Jr.	TCU	2016
9-101	Steven SIms Jr., So.	TCU	2016
6-106	LaQuvionte Gonzalez, Jr.		2016
		Oklahoma State	
9-124	Steven Sims Jr., So.	West Virginia	2016
5-127	LaQuvionte Gonzalez, Jr.	Kansas State	2016
4-147	Steven Sims Jr., Jr.	SEMO	2017
5-102	Steven Sims Jr., Jr.	Texas Tech	2017
9-233	Steven Sims Jr., Jr.	Kansas State	2017
5-113	Steven Sims Jr., Sr.	Kansas State	2018
7-102	Pooka Williams Jr., Fr.	TCU	2018
8-121	Andrew Parchment, Jr.	Indiana State	2019
8-100	Andrew Parchment, Jr.	Boston College	2019
5-132	Andrew Parchment, Jr.	West Virginia	2019
5-131	Stephon Robinson Jr., Jr.	Oklahoma	2019
7-109	Andrew Parchment, Jr.	Texas Tech	2019
6-186			2019
	Stephon Robinson Jr., Jr. Kwamie Lassiter II, Sr.	Texas Tech	
7-116		TCU	2020
5-122	Trevor Wilson, So.	Duke	2021
7-101	Kwamie Lassiter II, Sr.	Oklahoma	2021
8-101	Kwamie Lassiter II, Sr.	TCU	2021
4-105	Luke Grimm, So.	West Virginia	2021
5-113	Lawrence Arnold, RS-So.	Oklahoma	2022
6-106	Mason Fairchild, Sr.	Oklahoma	2022
6-110	Devin Neal, So.	Oklahoma St.	2022
10-167	Luke Grimm, Jr.	Arkansas	2022

YE!	IRLY LEADERS		
Year 1937	Player	No.	Yds.
1938	Max Replogle, Jr. Max Replogle, Sr.	18 12	180 259
1939	Jake Fry, So.	11	137
1940 1941	Don Pollom, So. Ray Evans, So.	14 18	158 235
1942	Otto Schnellbacher, So.	25	366
1943 1944	Charlie Moffatt, Fr. Dwight Sutherland, Sr.	15 8	230 148
1945	Norm Pumphrey	12	212
1946	Otto Schnellbacher, Jr.	16	342
1947 1948	Otto Schnellbacher, Sr. Bryan Sperry, Sr.	17 21	361 343
1949	Lyn Smith, So.	20	358
1950 1951	Lyn Smith, Jr. Orban Tice, Sr.	14 19	309 363
1952	Charlie Hoag, Sr.	16	380
1953 1954	Harold Patterson, Sr.	10	179
1954	Joe Held, So. Jim Letcavits, So.	5 9	116 169
1956	Jim Letcavits, Jr.	14	246
1957 1958	Jim Letcavits, Jr. Homer Floyd, Sr.	10 15	176 307
1959	John Hadl, So.	7	126
1960	Curtis McClinton, Jr.	11 10	184
1961 1962	Curtis McClinton, Sr. Lloyd Buzzi, Jr.	6	166 118
1963	Gale Sayers, Jr.	11	155
1964 1965	Gale Sayers, Sr. Sim Stokes, Jr.	17 25	182 271
1966	Halley Kampschroeder, Sr.	18	278
1967	John Mosier, So.	37 32	495
1968 1969	George McGowan, Jr. John Mosier, Sr.	32 25	592 339
1970	Ron Jessie, Sr.	18	308
1971 1972	John Schroll, Jr. Bruce Adams, So.	40 39	491 704
1973	Emmett Edwards, Jr.	49	802
1974 1975	Emmett Edwards, Sr.	30 9	542
1976	Waddell Smith, Jr. Waddell Smith, Sr.	10	197 221
1977	David Verser, Fr.	11	220
1978 1979	Kevin Murphy, Fr. David Verser, Jr.	20 21	346 463
1980	David Verser, Sr.	30	576
1981	Wayne Capers, Jr. Wayne Capers, Sr.	36 25	629 383
1982 1983	Bob Johnson, Sr.	58	1,144
1984	Richard Estell, Jr.	25	500
1985 1986	Richard Estell, Sr. Willie Vaughn, So.	70 41	1,109 341
1987	John Baker, So.	27	300
1988 1989	Willie Vaughn, Sr. Quintin Smith, Sr.	39 50	812 898
1990	Kenny Drayton, Jr.	34	506
1991	Kenny Drayton, Sr.	34 30	439
1992 1993	Matt Gay, Sr. Ashaundai Smith, So.	27	425 256
1994	Ashaundai Smith, Jr.	22	426
1995 1996	Isaac Byrd, Jr. Isaac Byrd, Sr.	48 53	604 840
1997	Michael Chandler, So.	21	311
1998	Harrison Hill, Fr.	28 36	391 473
1999 2000	Michael Chandler, Sr. Harrison Hill, Jr.	47	473 591
2001	Roger Ross, Sr.	39	493
2002 2003	Byron Gasaway, Sr. Charles Gordon, Fr.	39 57	490 769
2004	Brandon Rideau, Sr.	51	597
2005 2006	Mark Simmons, Sr.	44 45	631 455
2006	Dexton Fields, So. Dexton Fields, Jr.	63	455 834
2008	Kerry Meier, Jr.	97	1,045
2009 2010	Kerry Meier, Sr. Daymond Patterson, Jr.	102 60	985 487
2011	D.J. Beshears, Jr.	40	437
2012 2013	Kale Pick, Sr.	26 24	390 333
2013	Tony Pierson, Jr. Jimmay Mundine, Sr.	24 45	584 584
2015	Tre' Parmalee, Sr.	41	599
2016 2017	Steven Sims Jr., So. Steven Sims Jr., Jr.	72 59	859 839
2018	Steven Sims Jr., Sr.	53	535
2019 2020	Andrew Parchment, Jr. Kwamie Lassiter II, Jr.	65 43	831 458
2020	Kwamie Lassiter II, Sr.	59	653
2022	Luke Grimm, Jr.	52	623

TOTAL OFFENSE SEASON LEADERS



TODD REESING

	PASS	KUSH	IUIAL
Florida International	256	15	271
Louisiana Tech	412	3	415
South Florida	381	13	394
Sam Houston State	356	17	373
Iowa State	319	20	339
Colorado	256	33	389
Oklahoma	342	9	351
Texas Tech	154	11	165
K-State	162	47	209
Nebraska	304	35	339
Texas	258	-34	224
Missouri	375	17	392
Minnesota	313	38	351
TOTALS	3,888	224	4,112



	PASS	RUSH	TOTAL
Northern Colorado	208	79	287
Texas - El Paso	260	-15	245
Duke	338	51	389
Southern Mississippi	331	-26	305
lowa State	442	12	454
Colorado	401	-40	361
Oklahoma	224	17	241
Texas Tech	181	-11	170
K-State	241	25	266
Nebraska	236	42	472
Texas	256	-23	233
Missouri	498	8	506
TOTALS	3.616	119	3.735



TODD REESING

	PASS	KUSH	IUIAL
Central Michigan	261	8	269
Southeastern Louisiana	257	31	288
Toledo	313	19	332
Florida International	368	47	415
K-State	267	12	279
Baylor	186	14	200
Colorado	153	84	237
Texas A&M	180	-22	158
Nebraska	354	10	364
Oklahoma State	318	-б	312
lowa State	253	5	258
Missouri	349	1	350
Virginia Tech	227	-6	221
TOTALS	3.486	197	3.683



	PASS	RUSH	TOTAL
1985	2,995	219	3,214
TOTALS	2,995	219	3,214



	PASS	RUSH	TOTAL
Northwestern	240	7	247
Nevada - Las Vegas	270	65	335
Wyoming	269	69	338
Jacksonville State	319	62	381
Missouri	111	76	187
Colorado	422	45	487
Baylor	252	34	386
K-State	38	7	45
Iowa State	221	85	306
North Carolina State	243	84	327
TOTALS	2 725	53/	2 010



	PASS	RUSH	TOTAL
Indiana State	241	-12	229
Coastal Carolina	107	-12	95
Boston College	238	23	261
West Virginia	275	39	314 86
TCU	84	2	86
Oklahoma	230	-12	218
Texas	310	65	375
Texas Tech	415	1	416
K-State	115	-27	88
Oklahoma State	226	6	232 327
Iowa State	328	-1	
Baylor	95	-4	91
TOTALS	2,664	68	2,732



	PASS	RUSH	TOTAL
1983	2,789	-129	2,660
TOTALS	2,789	-129	2,660



JALON DANIELS

2,439 YARDS | 2,014 PASS | 425 RUSH

	PASS	RUSH	TOTAL
Tennessee Tech	189	29	218
West Virginia	219	85	305
Houston	158	123	288 407
Duke	324	89	407
Iowa State	93	9	102
TCU	89	6	95
Texas	230	12	242
Kansas State	168	51	219
Arkansas	544	21	565
TOTALS	2,014	425	2,439



	PASS	RUSH	TOTAL
Southern Methodist	207	24	231
Alabama - Birmingham	152	56	208
Southern Illinois	112	40	152
Oklahoma	258	-27	231
K-State	123	34	157 311 236 360
Missouri	234	77	311
Colorado	152	84	236
Texas Tech	327	33	360
Nebraska	129	-1	128
Texas	111	-1	110
Iowa State	158	52	210
TOTALS	1,963	371	2,334



Iowa State	31	29	60
Nevada - Las Vegas	225	3	228
Missouri State	112	55	167
Bowling Green	188	31	219
Tulsa	218	177	395
Baylor	246	79	324
Colorado	217	121	338
Texas A&M	187	27	214
Missouri	242	27	269
TOTALS	1,666	549	2,215

TOTAL OFFENSE RECORDS



TODD REESING - In his three years with the Jayhawks, Reesing set the top three marks for total yards in a season, while setting the school record for most offensive yards in a career, with 11,840.

CAREER RECORDS

	KEEK KECON			
Offe	nsive Yards	Yards	Years	Breakdown
1.	Todd Reesing	11,840	2006-09	(11,194 pass, 646 rush)
2.	Frank Seurer	6,112	1980-83	(6,410 pass, -298 rush)
3.	Chip Hilleary	5,888	1989-92	(4,598 pass, 1,290 rush)
4.	Carter Stanley	5,356	2016-19	(5,035 pass, 321 rush)
5.	Kelly Donohoe	5,228	1986-89	(5,382 pass, 154 rush)
6.	Bill Whittemore	5,134	2002-03	(4,051 pass, 1,083 rush)
7.	Mike Norseth	4,996	1984-85	(4,677 pass, 319 rush)
8.	David Jaynes	4,639	1971-73	(5,132 pass, 493 rush)
9.	Jalon Daniels	4,120	2020-Pres.	(3,592 pass, 528 rush)
10.	Dylen Smith	4,084	1999-2000	(3,562 pass, 522 rush)
11.	June Henley	3,841	1993-96	(3,841 rush)
12.	Bobby Douglass	3,832	1966-68	(2,817 pass, 1,015 rush)
13.	Ray Evans	3,799	1941-42, 46-47	(2,368 pass, 1,431 rush)
14.	Tony Sands	3,788	1988-91	(3,788 rush)
15.	James Sims	3,592	2010-13	(3,592 rush)

By a Freshman

1,640	Ryan Willis, 2015	(1,719 pass, -79 rush)
1,539	Kerry Meier, 2006	(1,193 pass, 346 rush)

Jon Cornish, 2006

Tony Sands, 1991

By a Running Back 1,457

1,442

Offe	nsive Plays	No.	Years	Breakdown
1.	Todd Reesing	1,796	2006-09	(1,461 pass, 335 rush in 41 g)
2.	Frank Seurer	1,181	1980-83	(934 pass, 247 rush in 42 g)
3.	David Jaynes	986	1971-73	(754 pass, 232 rush in 28 g)
4.	Montell Cozart	968	2013-16	(487 pass, 481 rush in 27 g)
	Kelly Donohoe	968	1986-89	(754 pass, 223 rush in 34 g)
6.	Carter Stanley	934	2016-19	(759 pass, 321 rush in 34 g)
7.	Chip Hilleary	926	1989-92	(636 pass, 290 rush in 38 g)
8.	Mike Norseth	876	1984-85	(647 pass, 229 rush in 23 g)
9.	Bill Whittemore	832	2002-03	(568 pass, 264 rush in 19 g)
10.	June Henley	823	1993-96	(823 rush in 42 g)

Touchdowns No. (Pass, Rush, Return) Years 105 (90 pass, 15 rush) **Todd Reesing** 2006-09 Bill Whittemore 50 (29 pass, 21 rush) 2002-03 Chip Hilleary 48 (25 pass, 23 rush) 1989-92 June Henley 43 (42 rush, 1 kick return) 1993-96 David Jaynes 40 (35 pass, 5 rush) 1971-73

Tota	l Offensive Yards Per Game	Avg.	Years		
1.	Todd Reesing	288.8	2006-09		
2.	Bill Whittemore	270.2	2002-03		
3.	Mike Norseth	217.2	1984-85		
4.	Jalon Daniels	187.27	2020-Pres.		
5.	Dylen Smith	177.5	1999-2000		

GAME RECORDS

Na	me	Yards	Game, Date
1.	Jalon Daniels, Jr.	565 (544 pass, 21 rush)	vs. Arkansas, 12-28-22
2.	Mike Norseth, Sr.	509 (480 pass, 29 rush)	vs. Vanderbilt, 9-9-85
3.	Todd Reesing, Sr.	506 (498 pass, 8 rush)	vs. Missouri, 11-28-09
4.	Bill Whittemore, Sr.	467 (422 pass, 45 rush)	vs. Colorado, 10-11-03
5.	Todd Reesing, Sr.	454 (442 pass, 12 rush)	vs. Iowa State, 10-10-09
6.	Kelly Donohoe, Sr.	439 (411 pass, 28 rush)	vs. Iowa State, 10-7-89
7.	Carter Stanley, So.	441 (418 pass, 23 rush)	vs. Kansas State, 10-28-17
8.	Carter Stanley, Sr.	416 (415 pass, 1 rush)	vs. Texas Tech, 10-26-19
9.	Todd Reesing, Jr.	415 (412 pass, 4 rush)	vs. La. Tech, 9-6-08
	Todd Reesing, So.	415 (368 pass, 47 rush)	vs. FIU, 9-22-07
11.	Jalon Daniels, Jr.	413 (334 pass, 89 rush)	vs. Duke, 9-24-22
12.	Adam Barmann, Sr.	410 (405 pass, 5 rush)	vs. Nebraska, 9-30-06
13.	David Jaynes, Jr.	402 (401 pass, 1 rush)	vs. Washington State, 9-9-72
14.	Tony Sands, Sr.	396 (396 rush)	vs. Missouri, 11-23-91
15.	Montell Cozart, Jr.	395 (291 pass, 94 rush)	vs. S.D. State, 9-5-15
	Bill Whittemore, Jr.	395 (218 pass, 177 rush)	vs. Tulsa, 9-28-02

By a Freshman

(1,457 rush)

(1,442 rush)

Adam Barmann	339 (294 pass, 45 rush)	vs. Texas A&M, 2003

By a Running Back

Total Plays	No.	Game. Date
Tony Sands	398 (396 rush)	vs. Missouri, 1991
by a Railling back		

To	tal Plays	No.	Game, Date	
1.	Jalon Daniels, Jr.	69 (55 pass, 14 rush)	vs. Arkansas, 12-28-22	
2.	Peyton Bender, Jr.	65 (62 pass, 3 rush)	vs. SEMO, 9-2-17	
	Bill Whittemore, Jr.	65 (44 pass, 21 rush)	vs. Texas A&M, 10-19-02	
4.	David Jaynes, Sr.	64 (58 pass, 6 rush)	vs. Tennessee, 10-6-73	
5.	Todd Reesing, Sr.	63 (55 pass, 8 rush)	vs. Missouri, 11-28-09	
6.	Carter Stanley, So.	62 (48 pass, 14 rush)	vs. Kansas State, 10-28-17	
	Todd Reesing, Jr.	62 (51 pass, 11 rush)	vs. Missouri, 11-29-08	
8.	Todd Reesing, Jr.	61 (52 pass, 9 rush)	vs. FIU, 8-30-08	
9.	Todd Reesing, Jr.	60 (51 pass, 9 rush)	vs. USF, 9-12-08	
	Kerry Meier, Fr.	60 (41 pass, 19 rush)	vs. Toledo, 9-15-06	
	Bill Whittemore, Jr.	60 (33 pass, 27 rush)	vs. Colorado, 10-12-02	

To	uchdowns	No.		
1.	Jalon Daniels, Jr.	6 (5 pass, 1 rush)		
	Todd Reesing, So.	6 (6 pass)		
 Jalon Daniels, Jr. 		5 (4 pass, 1 rush)		

Bi	II Whittemore, Sr.	5 (3 pass, 2 rush)
Dy	len Smith, Sr.	5 (2 pass, 3 rush)
Cł	nip Hilleary, Sr.	5 (4 pass, 1 rush)
Mi	ke Norseth, Sr.	5 (4 pass, 1 rush)
R:	alnh Miller So	5 (5 nass)

Game, Date vs. Arkansas, 12-28-22 vs. Nebraska, 11-03-07 vs. Duke, 9-24-22 vs. Colorado, 10-11-03 vs. Texas Tech, 10-28-00

vs. Iowa State, 10-17-92

vs. Eastern Illinois, 10-5-85 vs. Washburn, 10-8-38

ALL-PURPOSE RECORDS YEARLY LEADERS Year Leader Yds. Plays



JAMES SIMS -

Ranks second on KU's career all-purpose list without ranking in the top-15 on the single-season chart. Sims finished his KU career with 4,189 all-purpose yards, 3,592 of which came in the rushing attack.

CAREER RECORDS

U	AREER RECU	KD3	
All	-Purpose Yard	No.	Years
1.	June Henley		1993-97
	(3,841 rush, 622 r	ec., 694 ret.)	
2.	James Sims		2010-13
	(3,592 rush, 587 r	ec., 10 ret.)	
3.	Clark Green	4,068	2002-05
	(2,754 rush, 1,229	rec., 85 ret.)	
4.	Dezmon Briscoe	3,928	2007-09
	(37 rush, 3,240 re	c., 651 ret.)	
5.	Gale Sayers		1962-64
	(2,675 rush, 398 r	ec., 844 ret.)	
6.	David Winbush	.,	1997-2000
	(2,608 rush, 505	rec., 797 ret.)	
7.	Tony Sands	3,894	1988-91
	(3,788 rush, 106 r		
	Laverne Smith	3,402	1973-76
	(3,074 rush, 211 re		
9.	Ray Evans		
	(1,365 rush, 353 re		
10.	Charlie Hoag		1950-52
	(1,914 rush, 579 re		
11.	Don Shanklin		1966-68
	(1,630 rush, 276 r	ec., 1,265 ret.)	
	D.J. Behsears	3,120	2009-12
	(369 rush, 550 re	c., 2,201 ret.)	
13.	Jake Sharp		2006-09
	(2,239 rush, 785 r	ec., 76 ret.)	
14.	Pooka Williams Jr.		2018-2020
	(2,186 rush, 503 r	ec., 246 ret.)	
15.	John Riggins		1968-70
	(2,659 rush, 67 re	c., 165 ret.)	

Plays	No.	Years
1. June Henley	917	1993-96
2. James Sims	871	2010-13
Tony Sands	789	1988-91
4. David Winbush	642	1997-2000
5. Clark Green	586	2002-05
6. John Riggins	535	1968-70
7. Gale Sayers	496	1962-64
8. Laverne Smith	491	1973-76
9. Kerwin Bell	487	1980-83
10. Pooka Williams Jr.	435	2018-2020

SEASON RECORDS

Tot	al Yards	No.	Year
1.	Dezmon Briscoe, Jr.	1,788	2009
	(19 rush, 1,337 rec., 432 ret.)		
2.	June Henley, Sr.	1,773	1996
	(1,349 rush, 215 rec.)		
3.	Pooka Williams Jr., Fr.	1,660	2018
	(1,125 rush, 289 rec., 246 ret.))	
4.	Jon Cornish, Sr.	1,651	2006
	(1,457 rush, 194 rec.)		
5.	Dezmon Briscoe, So.	1,644	2008
	(18 rush,1,407 rec., 219 ret.)		
6.	D.J. Behsears, Jr.	1,587	2011
	(64 rush, 437 rec., 1,014 ret.)		
7.	Clark Green, So.	1,452	2003
	(968 rush, 464 rec., 20 ret.)		
8.	Tony Sands, Sr.	1,449	1991
	(1,442 rush, 7 rec.)		
9.	Brandon McAnderson, Sr.	1,386	2007
	(1,125 rush, 213 rec., 48 ret.)		
	Gale Sayers, Jr.	1,386	1963
	(917 rush, 155 rec., 333 ret.)		
11.	Gale Sayers, Sr.	1,383	1964
	(1,125 rush, 61 rec., 197 ret.)		
12.	Don Shanklin, So.	1,373	1966
	(732 rush, 42 rec., 595 ret.)		
13.	June Henley, Fr.	1,314	1993
	(1,127 rush, 53 rec., 134 ret.)		
14.	LaQuvionte Gonzalez	1,311	2016
	(-9 rush, 729 rec., 601 ret.)		
15.	Ron Jessie, Jr.	1,301	1969
	(603 rush, 336 rec., 362 ret.)		

All-Purpose Plays	No.	Year
1. June Henley, Sr.	336	1996
2. Jon Cornish, Sr.	274	2006
Tony Sands, Sr.	274	1991
4. James Sims, Sr.	255	2013
5. Clark Green, So.	249	2003
6. June Henley, Fr.	244	1993
7. Delvin Williams, Sr.	240	1973
8. Kerwin Bell, So.	236	1980
9. Clark Green, Fr.	234	2002
10. James Sims, Jr.	232	2012

YE	ARLY LEA	DE	RS				
Year	Leader	Yds.	Plays	Rush	Rec.	Ret.	Avg.
1958	Homer Floyd, HB	1040	141	391	307	342	7.4
1959	John Hadl, HB	956	98	348	126	482	9.8
1960	Bert Coan, HB	710	84	488	184	38	8.5
1961	Curtis McClinton, FB	866	145	553	166	147	6.0
1962	Gale Sayers, RB	1383	178	1125	61	197	7.8
1963	Gale Sayers, RB	1386	157	917	155	314	8.8
1964	Gale Sayers, RB	1148	161	633		333	7.1
1965 1966	Robert Miller, RB Donnie Shanklin, HB	364	68 224	356 732	3 42	<u>5</u> 595	5.4
1967	Donnie Shanklin, WR	1373 744	64	126	169	449	6.1 11.6
1968	Donnie Shanklin, TB	1054	139	772	65	217	7.6
1969	Ron Jessie, TB	1301	164	603	336	362	7.9
1970	John Riggins, RB	1175	216	1131	44	0	5.4
1971	Delvin Williams, RB	696	121	509	67	120	5.8
1972	Bruce Adams, WR	951	61	0	704	247	15.6
1973	Delvin Williams, RB	1201	240	762	272	167	5.0
1974	Laverne Smith, RB	1300	188	1181	119	0	6.9
1975	Nolan Cromwell, QB	1124	218	1124	0	0	5.2
1976	Laverne Smith, HB	1024	151	978	46	0	6.8
1977	Norris Banks, FB	671	164	655	16	0	4.1
1978	Mike Higgins, TB	624	89	270	91	263	7.0
1979	Harry Sydney, RB	768	146	578	149	41	5.3
1980 1981	Dino Bell, TB Garfield Taylor, TB	1179	236 181	1114	65 106	0	5.0
1982	Darren Green, WR	834 697	27	728 7	220	0 470	4.6 25.8
1983	Bob Johnson, SE	1154	<u>27</u> 58	0	1154	0	19.9
1984	Robert Mimbs, TB	941	139	494	291	156	6.8
1985	Richard Estell, WR	1109	70	0	1109	0	15.8
1986	Arnold Snell, TB	731	174	672	34	25	4.2
1987	Arnold Snell, TB	767	199	691	14	62	3.9
1988	Willie Vaughn, WR	1054	60	27	812	215	17.6
1989	Tony Sands, RB	1163	222	1109	54	0	5.2
1990	Tony Sands, RB	775	187	757	18	0	4.1
1991	Tony Sands. RB	1449	274	1442	7	0	5.7
1992	Maurice Douglass, RB	1178	219	899	156	123	5.4
1993	June Henley, RB	1314	244	1127	. 53	134	5.4
1994	L.T. Levine, RB	984	135	803	31	15	7.3
1995	June Henley, RB	1270	195	766	312	192	6.5
1996	June Henley, RB	1773	336	1349	215	209	5.3
1997 1998	Eric Vann, RB David Winbush, RB	910 1195	209 225	796 974	114	0 146	4.4 5.3
1999	Mitch Bowles, RB	897	119	444	75 50	403	7.3
2000	David Winbush. RB	1165	192	701	268	196	6.1
2001	Reggie Duncan, RB	783	185	739	44	0	4.0
2002	Clark Green, RB	1221	234	813	408	0	5.2
2003	Clark Green, RB	1452	249	968	464	20	5.8
2004	John Randle. RB	1065	193	540	274	251	5.5
2005	Clark Green, RB	948	178	664	219	65	5.3
2006	Jon Cornish, RB	1651	274	1457	194	0	6.0
2007	Brandon McAnderson, RB	1386	214	1125	213	48	6.5
2008	Dezmon Briscoe, WR	1644	102	18	1407	219	16.1
2009	Dezmon Briscoe, WR	1788	105	19	1337	432	17.0
2010	D.J. Beshears, WR/RB	1210	102	213	69	928	11.9
2011	D.J. Beshears, WR/RB	1587	108	1.017	437	1,086	10.1
2012	James Sims, RB	1181	232	1,013	168	0	5.1
2013	James Sims, RB	1276	255	1,110	166	0	5.0
2014 2015	Corey Avery, RB Ryan Schadler, RB	848 850	169 53	631	217 0	0 750	5.0 14.2
2015	LaQuvionte Gonzalez, WR	1311	99	-9	850	591	13.2
2017	Steven Sims Jr., WR	1276	90		839	432	14.2
2018	Pooka Williams Jr., RB	1660	205	1125	289	246	8.1
2019	Pooka Williams Jr., RB	1275	230	1061	214	0	5.5
2020	Kwamie Lassiter II, WR	472	48	0	458	14	9.8
2021	Devin Neal, RB	764	158	707	57	0	4.8
2022	Devin Neal, RB	1273	190	1090	183	0	6.7

SCORING RECORDS

	AREER RECORD		
Tot	t al Points Dan Eichloff	No. 302	Years
١.	(62 FGs, 116 PATs)	302	1990-93
2.	Scott Webb	300	2004-07
	(47 FGs, 159 PATs)		
3.	June Henley	258	1993-96
4.	(43 TDs) Bruce Kallmeyer	233	1980-83
4.	(53 FGs, 74 PATs)	233	1900-03
5.	Joe Garcia	223	1997-2000
	(40 FGs, 103 PATs)		
6.	James Sims	216	2010-13
7.	(36 TDs) Jacob Branstetter	208	2008-10
7.	(30 FGs, 118 PATs)	200	2000 10
8.	Dezmon Briscoe	198	2007-09
	(33 TDs)		
9.	Jeff McCord	179	1994-96
10	(25 FGs, 104 PATs) Jake Sharp	174	2006-09
10.	(29 TDs)	17-7	2000 03
11.	Tony Sands	168	1988-91
	(28 TDs)		
12.	Matthew Wyman	155	2013-16
13.	(29 FG, 68 PATs) Jacob Borcila	151	2019-22
15.	(22 FG, 85 PATs)	131	2013 22
12.	Kerry Meier	148	2006-09
21211	(24 TDs, 2 PATs)		
13.	David Winbush (24 TDs)	144	1997-2000
14	Gabriel Rui	138	2017-18
	(29 FGs, 51 PATs)	150	2017 10
	Chip Hilleary	138	1989-92
16	(23 TDs) Mike Hubach	135	1976-79
10.	(21 FGs, 72 PATs)	133	1970-79
17.	Bill Bell	132	1967-69
	(16 FGs, 78 PATs)		
18.	Bill Whittemore	126	2002-03
	(21 TDs) L.T. Levine	126	1992-95
	(21 TDs)	120	1992-93
	John Riggins	126	1968-70
	(21 TDs)		
To	ıchdowns	No.	Years
1.	June Henley	4 3	1993-96
2.	Bobby Douglass	39	1966-68
3. 4.	James Sims	36	2010-13
4.	Dezmon Briscoe	33	2007-09
5.	Jake Sharp	29 28	2006-09
6. 7.	Tony Sands Kerry Meier	24	1988-91 2006-09
٠.	David Winbush	24	1997-2000
9.	Brandon McAnderson	23	2004-07
	Chip Hilleary	23	1989-92
12.	Laverne Smith Bill Whittemore	23 21	1973-76
ıZ.	L.T. Levine	21	2002-03 1992-95
	John Riggins	21	1968-70
15.	Gale Sayers	20	1962-64
Ma	et Comoe with a Tarre	hdo	
7/	st Games with a Touc	i naown Ina Hanla	v 1007-06

SEASON	RECO	RDS
Total Dainte		

To	tal Points	No.	Year
1.	Scott Webb*, Sr.	120	2007
2.	June Henley, Sr.	108	1996
3.	Bruce Kallmeyer*, Sr.	98	1983
4.	Dezmon Briscoe, So.	90	2008
5.	Dan Eichloff*, Jr.	86	1992
6.	Dan Eichloff*, So.	85	1991
7.	Chip Hilleary, Jr.	84	1991
	John Riggins, Sr.	84	1970
	Wade Stinson, Jr.	84	1950
10.	Jeff Johnson*	83	1985
* -	Indicates place kicker		

Touchdowns	No.	Year
1. June Henley, Sr.	18	1996
2. Brandon McAnderson, Sr.	10	2007
3. Dezmon Briscoe, So.	15	2000
4. Chip Hilleary, Jr.	14	1991
John Riggins, Sr.	14	1970
Wade Stinson, Jr.	14	1950
7. Jake Sharp, Jr.	13	2008
June Henley, Fr.	13	1993
Bud Laughlin, So.	13	1951
10. Maurice Douglas, Sr.	12	1992
Bobby Douglass, Sr.	12	1968
12. Dezmon Briscoe, Jr.	11	2009
Jon Cornish, Jr.	11	2005
Bill Whittemore, Jr.	11	2002
L.T. Levine, Jr.	11	1994
Tony Sands, So.	11	1989
Bud French, Sr.	11	1949

Most Games with a TD	No.	Year
1. Dezmon Briscoe, So.	10	2008
2. Maurice Douglas, Sr.	9	1992
Wade Stinson, Jr.	9	1950

GAME RECORDS

Total Points	Pts.	Game, Date
1. James Sims, Fr.	24	vs. Colorado, 11-6-10
Jake Sharp, Jr.	24	vs. Kansas State, 11-1-08
Brandon McAnderson, Sr.	24	vs. Nebraska, 11-10-07
June Henley, Sr.	24	vs. TCU, 9-14-96
Tony Sands, Sr.	24	vs. Missouri, 11-23-91
Quintin Smith, Sr.	24	vs. Louisville, 9-9-89
Curtis McClinton, Sr.	24	vs. California, 11-18-61
Charlie Black	24	vs. Washington (Mo.), 11-10-23

Total Points by a Kicker Pts.

Touchdowns	No.	Game, Date
 James Sims, Fr. 	4	vs. Colorado, 11-6-10
Jake Sharp, Jr.	4	vs. Kansas State, 11-1-08
Brandon McAnderson, Sr.	4	vs. Nebraska, 11-10-07
Tony Sands, Sr.	4	vs. Missouri, 11-23-91
Quintin Smith, Sr.	4	vs. Louisville, 9-9-89
Curtis McClinton, Sr.	4	vs. California, 11-18-61
Charlio Plack	1	vs Wachington (Ma.) 11 10 27

1. Bruce Kallmeyer, Sr. 21 vs. Wichita State, 9-17-83

Vear Player TD PAT (1) PAT (2) FG TP	YEARLY LEAD	ER	S			
1938 Bill Bunsen, FB				PAT (2		
Jake Fry, RB	1938 Bill Bunsen, FB	4	0-0			24
1940 Ed Hall, RB		2				
1941 Denizel Gibbeins, RB		4	3-5			
1943 80b Carson, RB	1941 Denzel Gibbens, RB	3	0-0			
1944 Charlie Moffatt, RB		4				
1946 Ray Évans, RB 7	1944 Charlie Moffatt, RB	7			0-0	43
1947 Forrest Grifftth, RB 9 0-0 -0 0-0 37 1948 Forrest Grifftth, RB 6 1-2 -0 0-0 37 1949 Bud Freinch II 0-0 -0 0-0 66 1950 Wade Stinson, RB II 0-0 -0 0-0 66 1951 Bud Laughlin II 0-0 -0 0-0 0-0 1952 Bob Brandeberry 9 0-0 -0 0-0 54 1953 Don't Hess, RB 3 2-2 -0 0-0 12 Joe Held, E/RB 2 0-0 -0 0-0 12 Ralph Moody, RB 2 0-0 -0 0-0 12 Ralph Moody, RB 2 0-0 -0 0-0 12 1955 Johin Francisco, RB 4 0-0 -0 0-0 48 1957 Homer Floyd, RB 5 0-0 -0 0-0 30 1958 Homer Floyd, RB 5 0-0 -0 0-0 48 1957 Homer Floyd, RB 5 0-0 0 0-0 64 1958 Homer Floyd, RB 5 0-0 0 0-0 64 1958 Homer Floyd, RB 5 0-0 0 0-0 64 1950 Bert Coan, RB 9 0-0 0 0-0 64 1961 Gaile Sayiers, RB 7 0-0 0 0-0 64 1962 Gaile Sayiers, RB 8 0-0 0 0-0 64 1963 Gaile Sayiers, RB 8 0-0 0 0-0 24 1966 Rick Abernethy, LB 4 0-0 0 0-0 24 1967 Bobby Douglass, OB 7 0-0 0 0-0 24 1968 Bobby Douglass, OB 7 0-0 0 0-0 30 1975 Bruice Adams, WR 8 0-0 0 0-0 50 1971 Bruice Adams, WR 8 0-0 0 0-0 50 1972 Bruice Adams, WR 8 0-0 0 0-0 60 1973 Bruice Adams, WR 8 0-0 0 0-0 60 1974 Babby Bruing, RB 14 0-0 0 0-0 60 1975 Robby Douglass, OB 7 0-0 0 0-0 60 1975 Robby Douglass, OB 7 0-0 0 0-0 60 1975 Robby Douglass, OB 7 0-0 0 0-0 60 1975 Robby Douglass, OB 7 0-0 0 0-0 60 1975 Robby Douglass, OB 7 0-0 0 0-0 60 1975 Robby Douglass, OB 7 0-0 0 0 0-0 1976 Robby Douglass, OB 7 0-0 0 0 0-0 1977 Mike Hubach, K/P 0 0 0-0 0 0-0						
Section 11 0-0 0-0 64	1947 Forrest Griffith, RB	9	0-0		0-0	54
1951 Bud Laughlin						
September Sept	1950 Wade Stinson, RB	14	0-0		0-0	84
1954 John Anderson, FB						
Joe Held, E/RB Terry McIntosh, RB/QB 2 0-0 0-0 12 Raplah Moody, RB 2 0-0 0-0 12 Raplah Moody, RB 2 0-0 0-0 12 Raplah Moody, RB 3 0-0 0-0 12 Raplah Moody, RB 4 0-0 0-0 24 1955 John Francisco, RB 8 0-0 0-0 30 1958 Homer Floyd, RB 5 0-0 0-0 30 1958 Homer Floyd, RB 9 0-0 0 0-0 42 1960 Bert Coan, RB 9 0-0 0 0-0 54 1960 Curitis McCliniton, FB 10 0-0 0 0-0 60 1961 Curitis McCliniton, FB 10 0-0 0 0-0 60 1962 Gale Sayers, RB 7 0-0 0 0-0 60 1963 Gale Sayers, RB 7 0-0 0 0-0 24 1963 Gale Sayers, RB 8 0-0 1 0-0 50 1964 Gale Sayers, RB 8 0-0 0 0-0 24 1965 Rick Abernethy, LB 8 0-0 0 0-0 24 1966 Thermus Butler, HB 3 0-0 0 0-0 24 1966 Thermus Butler, HB 3 0-0 0 0-1 1-1 1967 Bobby Douglass, QB 12 0-0 0 0-0 42 1968 Bobby Douglass, QB 17 0-0 0 0-0 42 1968 Bobby Douglass, QB 17 0-0 0 0-0 42 1969 Bill Bell, K 0 17-19 0 5-14 132 1970 John Riggins, RB 14 0-0 0 0-0 32 1971 Steve Conley, RB 1971 Steve Conley, RB 1972 John Schroll, TE 1973 Delvim Williams, RB 10 0-0 0 0-0 32 1973 Delvim Williams, RB 10 0-0 0 0-0 32 1973 Delvim Williams, RB 10 0-0 0 0-0 32 1975 Mike Hubach, K/P 1977 Mike Hubach, K/P 1978 Mike Hubach, K/P 1978 Mike Hubach, K/P 1979 Mike Hubach, K/P 1979 Mike Hubach, K/P 1970 John Scholl, RB 1970 John Scholl, RB 1971 Steve Calleneyer, K 1972 Brüce Kallmeyer, K 1974 Mike Hubach, K/P 1977 Mike Hubach, K/P 1978 Mike Hubach, K/P 1979 Mike Hubach, K/P 1979 Mike Hubach, K/P 1970 John Scholl, RB 10 0-0 0-0 0-0 30 1975 John Scholl, RB 10 0-0 0-0 0-0 30 1976 Mike Hubach, K/P 1977 Mike Hubach, K/P 1978 Mike Hubach, K/P 1979 Mike Hubach, K/P 1979 Mike Hubach, K/P 1970 John Scholl, RB 10 0-0 0-0 0-0 0-0 0-0 0-0 0-0 0-0 0-0 0		3	2-2			<u>20</u>
Terry McIntosh, RB/QB		2				12
Ralph Moody, RB						
1955	Ralph Moody, RB	2				
1958						
1988 Homer Hoyd, RB	1957 Homer Floyd, RB		0-0		0-0	30
1960 Bert Coan, RB	1958* Homer Floyd, RB					
1962 Gaile Sayeirs, RB						
1963 Gale Sayers, RB	1961 Curtis McClinton, FB					
1965 Rick Abernethy, LB						
Bill Fenton, QB	1964 Gale Sayers, RB		0-0		0-0	
1966 Thermus Butler, HB						
1968 Bobby Douiglass, OB	1966 Thermus Butler, HB	3	0-0	0	7-7	21
1969 Bill Béll, K		7	0-0			
1971 Steve Conley, RB	1969 Bill Bell, K					
John Schroll, TE	1970 John Riggins, RB	14				
1973 Delvin Williams, RB						
1975 Nofan Cromwell, QB 9 0-0 0 0-0 30 1975 Nofan Cromwell, QB 9 0-0 0 0-0 54 1976 Mike Hubach, K/P 0 28-30 0 7-14 1977 Mike Hubach, K/P 0 16-16 0 3-8 25 1978 Mike Hubach, K/P 0 10-10 0 4-12 1977 Mike Hubach, K/P 0 18-20 0 7-14 1978 Mike Hubach, K/P 0 18-20 0 7-14 1980 Kerwin Bell, RB 8 0-0 0 0-0 48 1981 Bruce Kallmeyer, K 0 16-16 0 12-14 1982 Brüce Kallmeyer, K 0 16-16 0 12-14 1983 Brüce Kallmeyer, K 0 14-14 0 10-14 1983 Brüce Kallmeyer, K 0 26-29 0 24-29 1984 Dodge Schwartzburg, K 0 21-22 0 15-18 1985 Jeff Johnson, K 0 29-32 0 18-25 1986 Arnold Snell, FB 5 0-0 0 0-0 30 1987 Louis Klemp, K 0 14-14 0 7-13 35 1988 Brad Fleeman, PK 0 12-22 0 15-21 67 1991 Dan Eichloff, P/PK 0 22-22 0 15-21 67 1991 Dan Eichloff, P/PK 0 23-22 0 15-21 67 1991 Dan Eichloff, P/PK 0 33-33 0 18-24 1993 June Henley, RB 13 0-0 0 0-0 66 1995 Jeff McCord, K 0 33-36 0 9-12 60 1995 Jeff McCord, K 0 33-36 0 9-12 60 1995 Jeff McCord, K 0 33-36 0 9-12 60 1996 June Henley, RB 18 0-0 0 0-0 66 1997 Joe Garcia, K 0 18-20 0 11-14 51 1998 Joe Garcia, K 0 27-29 0 12-17 63 2001 Johnny Beck, PK 0 16-17 0 14-20 58 2002 Bill Whittemore, QB 10 0-0 0 0-0 60 2003 Bill Whittemore, QB 10 0-0 0 0-0 60 2004 James Sims, RB 0 0-0 0 0-0 60 2015 James Sims, RB 0 0-0 0 0-0 60 2016 Matthew Wyman, PK 0 25-27 0 9-15 52 2017 Gabriel Rui, PK 0 28-28 0 17-20 74 2018 James Sims, RB 0 0-0 0 0-0 60 2019 Jacob Brainstether, PK 0 26-26 0 13-19 65 2010 Jacob Brainstether, PK 0 26-26 0 13-19 65 2011 James Sims, RB 0	1972 Bruce Adams, WR		0-0	1	0-0	50
1975 Nolan Cromwell, QB						
1977 Mike Hubach, K/P	1975 Nolan Cromwell, QB	9	0-0	0	0-0	54
1978 Mike Hubach, K/P 0 10-10 0 4-12 22 1979 Mike Hubach, K/P 0 18-20 0 7-14 39 1980 Kerwin Bell, RB 8 0-0 0 0-0 48 48 1981 Bruce Kallmeyer, K 0 16-16 0 12-14 52 1982 Bruce Kallmeyer, K 0 16-16 0 12-14 52 1982 Bruce Kallmeyer, K 0 14-14 0 10-14 44 1983 Bruce Kallmeyer, K 0 26-29 0 24-29 98 984 Dodge Schwartzburg, K 0 21-22 0 15-18 66 1985 Jeff Johnson, K 0 29-32 0 18-25 83 1986 Arnold Snell, FB 5 0-0 0 0-0 30 1987 Louis Klemp, K 0 14-14 0 7-13 35 1988 Brad Fleeman, PK 0 14-14 0 7-13 35 1988 Brad Fleeman, PK 0 14-14 0 7-13 35 1988 Brad Fleeman, PK 0 12-22 0 15-21 67 1991 Dan Eichloff, P/PK 0 22-22 0 15-21 67 1991 Dan Eichloff, P/PK 0 23-23 0 18-24 85 1993 June Henley, RB 13 0-0 0 0-0 66 1995 Jeff McCord, K 0 33-35 0 0-0 0 66 1995 Jeff McCord, K 0 33-35 0 0 0-0 108 1995 June Henley, RB 18 0-0 0 0-0 108 1995 June Henley, RB 18 0-0 0 0-0 108 1995 June Henley, RB 18 0-0 0 0-0 108 1999 Joe Garcia, K 0 18-20 0 11-14 51 1998 Joe Garcia, K 0 18-20 0 11-14 51 1998 Joe Garcia, K 0 27-29 0 12-17 63 2001 Johnny Beck, PK 0 16-17 0 14-20 58 2002 Bill Whittemore, QB 10 0-0 0 0-0 60 2004 John Raindle, RB/DB 9 0-0 0 0-0 60 2004 John Raindle, RB/DB 9 0-0 0 0-0 60 2005 James Sims, RB 0 0-0 0 0-0 60 2014 Matthew Wyman, PK 0 25-27 0 0-15 52 2015 Keaun Kinner, RB 5 0-0 0 0-0 60 2015 James Sims, RB 0 0-0 0 0-0 60 2015 James Sims, RB 0 0-0 0 0-0 60 2016 Matthew Wyman, PK 0 26-26 0 13-19 65 2017 Gabriel Rui, PK 0 28-28 0 12-17 64 2019 Liam Jones, PK 0 26-30 0 11-18 59 2020 Jacob Borcila, PK 0 26-30 0 11-18 59						
1979 Mike Hubach, K/P 0 18-20 0 7-14 39 1980 Kerwin Bell, RB 8 0-0 0 0-0 48 1981 Brüce Kallmeyer, K 0 16-16 0 12-14 52 1982 Brüce Kallmeyer, K 0 16-16 0 12-14 52 1982 Brüce Kallmeyer, K 0 16-14 0 10-14 44 1983 Brüce Kallmeyer, K 0 26-29 0 24-29 98 1984 Dodge Schwartzburg, K 0 21-22 0 15-18 66 1985 Jeff Johnson, K 0 29-32 0 18-25 83 1986 Arnold Snell, FB 5 0-0 0 0-0 30 1987 Louis Klemp, K 0 14-14 0 7-13 35 1988 Brad Fleeman, PK 0 22-22 0 7-9 43 1989 Tony Sands, RB 11 0-0 0 0-0 66 1990 Dan Eichloff, P/PK 0 22-22 0 15-21 67 1991 Dan Eichloff, P/PK 0 31-33 0 18-24 85 1992 Dan Eichloff, P/PK 0 31-33 0 18-24 85 1992 Dan Eichloff, P/PK 0 38-38 0 16-20 86 1995 Jeff McCord, K 0 33-36 0 9-12 60 1995 Jeff McCord, K 0 33-36 0 9-12 60 1995 Jeff McCord, K 0 33-36 0 9-12 60 1995 June Henley, RB 11 0-0 0 0-0 66 1995 June Henley, RB 18 0-0 0 0-0 56 1995 June Henley, RB 18 0-0 0 0-0 56 1995 June Henley, RB 18 0-0 0 0-0 54 2000 Johnny Beck, PK 0 16-17 0 14-20 58 2001 Johnny Beck, PK 0 16-17 0 14-20 58 2002 Bill Whittemore, QB 11 0-0 0 0-0 54 2005 Scott Webb, PK 0 27-29 0 13-18 76 2005 Scott Webb, PK 0 27-29 0 13-18 76 2001 James Sims, RB 0 0-0 0 0-0 50 2014 Mattfhew Wyman, PK 0 26-26 0 13-19 65 2015 James Sims, RB 0 0-0 0 0-0 54 2015 James Sims, RB 0 0-0 0 0-0 54 2015 James Sims, RB 0 0-0 0 0-0 54 2015 James Sims, RB 0 0-0 0 0-0 54 2016 Mattfhew Wyman, PK 0 26-26 0 13-19 65 2017 Gabriel Rui, PK 0 28-28 0 12-17 64 2019 Liam Jones, PK 0 26-30 0 1-18 59 2020 Jacob Borcila, PK 0 26-30 0 1-18 59 2020 Jacob Bo	1978 Mike Hubach, K/P					
1981 Bruce Kallmeyer, K 0 16-16 0 12-14 52 1982 Bruce Kallmeyer, K 0 14-14 0 10-14 44 1983 Bruce Kallmeyer, K 0 26-29 0 24-29 98 1984 Dödge Schwartzburg, K 0 21-22 0 15-18 66 1985 Jeff Johnson, K 0 29-32 0 18-25 83 1986 Arriold Snell, FB 5 0-0 0 0-0 30 1987 Löuis Klemp, K 0 14-14 0 7-13 35 1988 Brad Fleeman, PK 0 12-22 0 15-21 67 1988 Brad Fleeman, PK 0 12-22 0 15-21 67 1999 Dan Eichloff, P/PK 0 13-33 0 18-24 85 1990 Dan Eichloff, P/PK 0 22-22 0 15-21 67 1991 Dan Eichloff, P/PK 0 31-33 0 18-24 85 1992 Dan Eichloff, P/PK 0 31-33 0 18-24 85 1992 Dan Eichloff, P/PK 0 33-36 0 0-0 78 1993 June Henley, RB 13 0-0 0 0-0 66 1995 Jeff McCord, K 0 33-36 0 9-12 60 1995 Jeff McCord, K 0 33-36 0 0-12 60 1995 Jeff McCord, K 0 33-36 0 0-12 60 1995 Jeff McCord, K 0 38-20 0 11-14 51 1998 Joe Garcia, K 0 18-20 0 11-14 51 1998 Joe Garcia, K 0 18-20 0 11-14 51 1998 Joe Garcia, K 0 27-29 0 12-17 63 1999 Moran Norris, RB 9 0-0 0 0-0 56 2002 Bill Whittemore, QB 10 0-0 0 0-0 60 2004 John Randle, RB/DB 9 0-0 0 0-0 60 2004 John Randle, RB/DB 9 0-0 0 0-0 60 2004 John Randle, RB/DB 9 0-0 0 0-0 60 2004 James Sims, RB 0 0-0 0 0-0 60 2001 James Sims, RB 9 0-0 0 0-0 60 2013 James Sims, RB 9 0-0 0 0-0 60 2014 Matthew Wyman, PK 0 22-27 0 9-15 52 2015 Ke'aun Kinner, RB 5 0-0 0 0-0 60 2014 Matthew Wyman, PK 0 26-26 0 13-19 65 2015 Jacob Borcila, PK 0 26-30 0 11-18 59 2020 Jacob Borcila, PK 0 26-30 0 11-18 59 2020 Jacob Borcila, PK 0 26-30 0 11-18 59 2020 Jacob Borcila, PK 0 26-30 0 11-18 59 2020 Jacob Borcila, PK 0 26-30 0 11-1	1979 Mike Hubach, K/P					
1982 Bruce Kallmeyer, K 0 14-14 0 10-14 44 1983 Bruce Kallmeyer, K 0 26-29 0 24-29 98 1984 Dodge Schwartzburg, K 0 21-22 0 15-18 66 1985 Jeff Johnson, K 0 29-32 0 18-25 83 1986 Arriold Snell, FB 5 0-0 0 0-0 30 30 30 30 3						
1984 Dodge Schwartzburg, K 0 21-22 0 15-18 66 1985 Jeff Johnson, K 0 29-32 0 18-25 83 1986 Arnold Snell, FB 5 0-0 0 0-0 30 1987 Louis Klemp, K 0 14-14 0 7-13 35 1988 Brad Fleeman, PK 0 22-22 0 7-9 45 1989 Tony Sands, RB 11 0-0 0 0-0 66 1990 Dan Eichloff, P/PK 0 22-22 0 15-21 67 1991 Dan Eichloff, P/PK 0 31-33 0 18-24 1992 Dan Eichloff, P/PK 0 38-38 0 16-20 1993 June Henley, RB 13 0-0 0 0-0 66 1995 Juff McCord, K 0 33-35 0 0-0 0 1995 Juff McCord, K 0 33-35 0 0-0 0 1995 Juff McCord, K 0 33-36 0 9-12 60 1996 June Henley, RB 18 0-0 0 0-0 108 1997 Joe Garcia, K 0 18-20 0 11-14 51 1998 Joe Garcia, K 0 27-29 0 12-17 63 1999 Moran Norris, RB 9 0-0 0 0-0 54 2001 Johnny Beck, PK 0 16-17 0 14-20 58 2002 Bill Whittemore, QB 10 0-0 0 0-0 60 2003 Bill Whittemore, QB 10 0-0 0 0-0 60 2004 John Raindle, RB/DB 9 0-0 0 0-0 60 2005 Scott Webb, PK 0 27-39 0 13-18 76 2006 Scott Webb, PK 0 27-39 0 13-18 76 2007 James Sims, RB 9 0-0 0 0-0 60 2011 James Sims, RB 9 0-0 0 0-0 60 2013 James Sims, RB 7 0-0 0 0-0 60 2014 Matthew Wyman, PK 0 26-26 0 13-19 65 2016 Matthew Wyman, PK 0 26-30 0 11-18 59 2020 Jacob Borcila, PK 0 26-30 0 11-18 59 2021 Jacob Borcila, PK 0 26-30 0 11-18 59 2022 Jacob Borcila, PK 0 48-48 0 7-13 69 2021 Jacob Borcila, PK 0 48-48 0 7-13 69 2022 Jacob Borcila, PK 0 48-48 0 7-13 69 2022 Jacob Borcila, PK 0 48-48 0 7-13 69 2022 Jacob Borcila, PK 0 48-48 0 7-13 69 2022 Jacob Borcila, PK 0 48-48 0 7-13 69 2022 Jacob Borcila, PK 0 48-48 0 7-13 69	1982 Bruce Kallmeyer, K	0	14-14	0	10-14	44
1985 Jeff Johnson, K 0 29-32 0 18-25 83 1986 Arnold Snell, FB 5 0-0 0 0-0 30 1987 Louis Kleimp, K 0 14-14 0 7-13 35 1988 Brad Fleeman, PK 0 22-23 0 7-9 43 1988 Tony Sands, RB 11 0-0 0 0-0 66 1990 Dan Eichloff, P/PK 0 22-22 0 15-21 67 1991 Dan Eichloff, P/PK 0 31-33 0 18-24 85 1992 Dan Eichloff, P/PK 0 38-38 0 16-20 86 1993 June Heniek, RB 13 0-0 0 0-0 78 1994 L.T. Levine, RB 11 0-0 0 0-0 66 1995 June Heniek, RB 18 0-0 0 0-0 60 1995 Joe Garcia, K 0 18					24-29	
1986 Arnold Snell, FB 5 0-0 0 0-0 30 1987 Louis Klemp, K 0 14-14 0 7-13 35 1988 Brad Fleeman, PK 0 22-223 0 7-9 43 1989 Tony Sands, RB 11 0-0 0 0-0 66 1990 Dan Eichloff, P/PK 0 22-22 0 15-21 66 1990 Dan Eichloff, P/PK 0 33-33 0 16-20 86 1993 June Henley, RB 13 0-0 0 0-0 76 66 1994 L.T. Levine, RB 11 0-0 0 0-0 76 66 1995 Jeff McCord, K 0 33-36 0 9-12 60 1996 June Henley, RB 18 0-0 0 0-0 76 1996 1997 Joë Garcia, K 0 82-29 0 12-17 63 1999 0 <	1985 Jeff Johnson, K	0	29-32	0	18-25	83
1988 Brad Fleeman, PK	1986 Arnold Snell, FB	5	0-0		0-0	
1989 Tony Sands, RB	1988 Brad Fleeman, PK		22-23		7-9	
1991 Dain Eichloff, P/PK 0 31-33 0 18-24 85 1992 Dain Eichloff, P/PK 0 38-38 0 16-20 86 1993 Jurie Henley, RB 13 0-0 0 0-0 78 1994 L.T. Levine, RB 11 0-0 0 0-0 66 1995 Jeff McCord K 0 33-36 0 9-12 60 1996 Jurie Henley, RB 18 0-0 0 0-0 108 1996 Jurie Henley, RB 18 0-0 0 0-0 108 1997 Joë García, K 0 18-20 0 11-14 51 1998 Joë García, K 0 27-29 0 12-17 63 1999 Moran Norris, RB 9 0-0 0 0-0 54 2000 Joë García, K 0 29-31 0 10-14 59 2001 Johnny Beck, PK 0 16-17 0 14-20 58 2002 Bill Whittemore, QB 10 0-0 0 0-0 60 2003 Bill Whittemore, QB 10 0-0 0 0-0 54 2004 John Randle, RB/DB 9 0-0 0 0-0 54 2005 Scott Webb, PK 0 27-29 0 14-19 69 2006 Scott Webb, PK 0 37-39 0 13-18 76 2008 Dezmon Briscoe, WR 15 0-0 0 0-0 00 2010 James Sims, RB 9 0-0 0 0-0 60 2011 James Sims, RB 9 0-0 0 0-0 60 2013 James Sims, RB 9 0-0 0 0-0 60 2014 Mattfiew Wyman, PK 0 25-27 0 9-15 52 2015 Ke'aun Kinner, RB 5 0-0 0 0-0 30 2016 Mattfiew Wyman, PK 0 28-28 0 12-17 64 2019 Liam Jones, PK 0 26-30 0 1-18 59 2020 Jacob Borcila, PK 0 48-48 0 7-13 69 2021 Jacob Borcila, PK 0 48-48 0 7-15 69 2022 Jacob Borcila, PK 0 48-48 0 7-15 69 2022 36-20 36			0-0			
1992 Dain Eichloff, P/PK 0 38-38 0 16-20 86 1993 Junie Henley, RB 13 0-0 0 0-0 78 1994 L.T. Levinie, RB 11 0-0 0 0-0 66 1995 Jeff McCord, K 0 33-36 0 9-12 60 1996 Junie Henley, RB 18 0-0 0 0-0 108 1997 Joë Garcia, K 0 18-20 0 11-14 51 1998 Joë Garcia, K 0 18-20 0 12-17 63 1999 Moran Norris, RB 9 0-0 0 0-0 54 1990 Johnny Beck, PK 0 16-17 0 14-20 58 2000 Joé Garcia, K 0 29-31 0 10-14 59 2001 Johnny Beck, PK 0 16-17 0 14-20 58 2002 Bill Whittemore, GB 11 0-0 0 0-6 2003 Bill Whittemore, GB 10 0-0 0 0-0 54 2003 Scott Webb, PK 0 27-29 0 14-19 69 2005 Scott Webb, PK 0 37-39 0 13-18 76 2007 Scott Webb, PK 0 66-67 0 18-26 120 2008 Dezmion Briscoe, WR 15 0-0 0 0-0 60 2010 James Sims, RB 9 0-0 0 0-0 60 2011 James Sims, RB 9 0-0 0 0-0 60 2012 James Sims, RB 9 0-0 0 0-0 60 2013 James Sims, HB 7 0-0 0 0-0 60 2014 Matthew Wyman, PK 0 25-27 0 9-15 52 2015 Ke'aun Kinner, RB 5 0-0 0 0-0 52 2016 Matthew Wyman, PK 0 28-28 0 12-17 64 2019 Liam Jones, PK 0 28-28 0 12-17 64 2020 Jacob Borcila, PK 0 48-48 0 7-13 69		A	71-77-		101313	
1994 LT. Levine, RB	1992 Dan Eichloff, P/PK		38-38		16-20	86
1995 Jeff McCord K						
1998 Joe Garcia, K 0 18-20 0 11-14 51 51 51 51 51 51 51	1995 Jeff McCord, K	0	33-36	0	9-12	60
1998 Joe Garcia, K 0 27-29 0 12-17 63 1999 Moran Norris, RB 9 0-0 0 0-0 54 2000 Joe Garcia, K 0 29-31 0 10-14 59 2001 Johnny Beck, PK 0 16-17 0 14-20 58 2002 Bill Whittemore, QB 11 0-0 0 0 66 2003 Bill Whittemore, QB 10 0-0 0 0-0 60 2004 John Randle, RB/DB 9 0-0 0 0-0 54 2005 Scott Webb, PK 0 27-29 0 14-19 69 2006 Scott Webb, PK 0 37-39 0 13-18 76 2005 Scott Webb, PK 0 37-39 0 14-19 69 2008 Dezmon Briscoe, WR 0 66-67 0 18-26 120 2009 Jacob Branstetter, PK 0	1996 June Henley, RB		0-0			
1999 Moran Norris, RB 9 0-0 0 0-5 54 2000 Joé García, K 0 29-31 0 10-14 59 2001 Johinny Beck, PK 0 16-17 0 14-20 58 2002 Bill Whittemore, QB 11 0-0 0 0 66 2004 John Randle, RB/DB 9 0-0 0 0-0 54 2005 Scott Webb, PK 0 27-29 0 14-19 69 2005 Scott Webb, PK 0 27-29 0 14-19 69 2005 Scott Webb, PK 0 27-29 0 14-19 69 2007 Scott Webb, PK 0 66-67 0 13-26 120 2008 Dezmon Briscoe, WR 15 0-0 0 0 9 2009 Jacob Branstetter, PK 0 42-44 0 13-19 81 2010 James Sims, RB 10 <	1998 Joe Garcia, K					
2001 Johnny Beck, PK 0 16-17 0 14-20 58 2002 Bill Whittemore, QB 11 0-0 0 0 66 2003 Bill Whittemore, QB 10 0-0 0 0-0 60 2004 John Randle, RB/DB 9 0-0 0 0-0 54 2005 Scott Webb, PK 0 27-29 0 14-19 69 2006 Scott Webb, PK 0 37-39 0 13-18 76 2007 Scott Webb, PK 0 66-67 0 18-26 120 2008 Dezmon Briscoe, WR 15 0-0 0 0-0 90 2009 Jacob Branstetter, PK 0 42-44 0 13-19 81 2010 James Sims, RB 10 0-0 0 0-0 54 2011 James Sims, RB 9 0-0 0 0-0 54 2012 James Sims, RB 9 0-0 0 0-0 54 2013 James Sims, HB 7 0-0 0 0-0 60 2013 James Sims, HB 7 0-0 0 0-0 42 2014 Matthew Wyman, PK 0 25-27 0 9-15 52 2015 Kefaun Kinner, RB 5 0-0 0 0-0 30 2016 Matthew Wyman, PK 0 26-26 0 13-19 65 2017 Gabriel Rui, PK 0 28-28 0 12-17 64 2019 Liam Jones, PK 0 26-30 0 11-18 59 2020 Jacob Borcila, PK 0 48-48 0 7-13 69 2022 Jacob Borcila, PK 0 48-48 0 7-13 69 2022 Jacob Borcila, PK 0 48-48 0 7-13 69 2022 Jacob Borcila, PK 0 48-48 0 7-13 69 2022 Jacob Borcila, PK 0 48-48 0 7-13 69 2022 Jacob Borcila, PK 0 48-48 0 7-13 69 2022 3400 30	1999 Moran Norris, RB					
2002 Bill Whittemore, QB						
2004 John Randle, RB/DB 9	2002 Bill Whittemore, QB	11	0-0	0	0	66
2005 Scott Webb, PK 0 27-29 0 14-19 69 2006 Scott Webb, PK 0 37-39 0 13-18 76 2007 Scott Webb, PK 0 66-67 0 18-26 120 2008 Dezmon Briscoe, WR 15 0-0 0 0-0 90 2009 Jacob Branstetter, PK 0 42-44 0 13-19 81 2010 James Sims, RB 9 0-0 0 0-0 54 2011 James Sims, HB 9 0-0 0 0-0 54 2012 James Sims, HB 7 0-0 0 0-0 60 2013 James Sims, HB 7 0-0 0 0-0 46 2014 Matthew Wyman, PK 0 25-27 0 9-15 52 2015 Ke'aun Kinner, RB 5 0-0 0 0-0 30 2016 Matthew Wyman, PK 0 26-26<						
2007 Scott Webb, PK 0 66-67 0 18-26 120 2008 Dezmon Briscoe, WR 15 0-0 0 0-0 90 0009 Jacob Branstetter, PK 0 42-44 0 13-19 81 2010 James Sims, RB 10 0-0 0 0-0 60 2011 James Sims, RB 9 0-0 0 0-0 54 2012 James Sims, HB 10 0-0 0 0-0 60 2013 James Sims, HB 10 0-0 0 0-0 60 2013 James Sims, HB 7 0-0 0 0-0 42 2014 Matthew Wyman, PK 0 25-27 0 9-15 52 2015 Ke'sun Kinner, RB 5 0-0 0 0-0 30 2016 Matthew Wyman, PK 0 26-26 0 13-19 65 2017 Gabriel Rui, PK 0 23-23 0 17-20 74 2018 Gabriel Rui, PK 0 28-28 0 12-17 64 2019 Liam Jones, PK 0 26-30 0 11-18 59 2020 Jacob Borcila, PK 0 10-10 0 6-9 28 2021 Devin Neal, RB 9 0-0 0-0 54 2022 Jacob Borcila, PK 0 48-48 0 7-13 69 2020 3600 30 30 30 30 30 30	2005 Scott Webb, PK	0	27-29	0	14-19	69
2008 Dezmon Briscoe, WR 15 0-0 0 0-0 90 2009 Jacob Branstetter, PK 0 42-44 0 13-19 81 2010 James Sims, RB 10 0-0 0 0-0 60 2011 James Sims, RB 9 0-0 0 0-0 54 2012 James Sims, HB 7 0-0 0 0-0 60 2013 James Sims, HB 7 0-0 0 0-0 46 2013 James Sims, HB 7 0-0 0 0-0 46 2013 James Sims, HB 7 0-0 0 0-0 46 2014 Mattfhew Wyman, PK 0 25-27 0 9-15 52 2015 Ke'aun Kinner, RB 5 0-0 0 0-0 30 2016 Mattfhew Wyman, PK 0 26-26 0 13-19 65 2017 Gabriel Rui, PK 0 28-28						
2010 James Sims, RB 0 0-0 0 0-0 60 2011 James Sims, RB 9 0-0 0 0-0 60 2012 James Sims, HB 10 0-0 0 0-0 60 2013 James Sims, HB 7 0-0 0 0-0 42 2014 Matthew Wyman, PK 0 25-27 0 9-15 52 2015 Ke'aun Kinner, RB 5 0-0 0 0-0 30 2016 Matthew Wyman, PK 0 26-26 0 13-19 65 2017 Gabriel Rui, PK 0 23-23 0 17-20 74 2018 Gabriel Rui, PK 0 28-28 0 12-17 64 2019 Liam Jones, PK 0 26-30 0 11-18 59 2020 Jacob Borcila, PK 0 10-10 0 6-9 28 2021 Devin Neal, RB 9 0			0-0			
2011 James Sims, RB 9 0-0 0 0-0 54 2012 James Sims, HB 10 0-0 0 0-0 60 62 2013 James Sims, HB 7 0-0 0 0-0 42 2014 Matthew Wyman, PK 0 25-27 0 9-15 52 2015 Ke'aun Kinner, RB 5 0-0 0 0-0 30 2016 Matthew Wyman, PK 0 26-26 0 13-19 65 2017 Gabriel Rui, PK 0 23-23 0 17-20 74 2018 Gabriel Rui, PK 0 28-28 0 12-17 64 2019 Liam Jones, PK 0 26-30 0 11-18 59 2020 Jacob Borcila, PK 0 10-10 0 6-9 28 2021 Devin Neal, RB 9 0-0 0 0 5-0 54 2022 Jacob Borcila, PK 0 48-48 0 7-13 69	2009 Jacob Branstetter, PK					
2012 James Sims, HB 10 0-0 0 0-0 60 2013 James Sims, HB 7 0-0 0 0-0 46 2014 Matthew Wyman, PK 0 25-27 0 9-15 52 2015 Ke'aun Kinner, RB 5 0-0 0 0-0 30 2016 Matthew Wyman, PK 0 26-26 0 13-19 65 2017 Gabriel Rui, PK 0 23-23 0 17-20 74 2018 Gabriel Rui, PK 0 28-28 0 12-17 64 2019 Liam Jones, PK 0 26-30 0 11-18 59 2020 Jacob Borcila, PK 0 10-10 0 6-9 28 2021 Devin Neal, RB 9 0-0 0 0-0-5 54 2022 Jacob Borcila, PK 0 48-48 0 7-13 69	2011 James Sims, RB	9				
2013 James Sims, HB 7 0-0 0-0-0 42 2014 Matthew Wyman, PK 0 25-27 0 9-15-52 2015 Ke'auin Kinner, RB 5 0-0 0 0-0 30 2016 Matthew Wyman, PK 0 26-26 0 13-19-65 65 2017 Gabriel Rui, PK 0 28-28 0 17-20-74 2018 Gabriel Rui, PK 0 28-28 0 12-17-64 2019 Liam Jones, PK 0 26-30 0 11-18-59 2020 Jacob Borcila, PK 0 10-10 0 6-9-28 2021 Devin Neal, RB 9 0-0 0 0-5-54 2022 Jacob Borcila, PK 0 48-48 0 7-13 69	2012 James Sims, HB		0-0	0	0-0	60
2015 Ke'aun Kinner, RB 5 0-0 0 0-0 30 2016 Matthew Wyman, PK 0 26-26 0 13-19 65 2017 Gabriel Rui, PK 0 23-23 0 17-20 74 2018 Gabriel Rui, PK 0 28-28 0 12-17 64 2019 Liam Jones, PK 0 26-30 0 11-18 59 2020 Jacob Borcila, PK 0 10-10 0 6-9 28 2021 Devin Neal, RB 9 0-0 0 0 54 2022 Jacob Borcila, PK 0 48-48 0 7-13 69	2013 James Sims, HB	7				
2016 Matthew Wyman, PK 0 26-26 0 13-19 65 2017 Gabriel Rui, PK 0 23-23 0 17-20 74 2018 Gabriel Rui, PK 0 28-28 0 12-17 64 2019 Liam Jones, PK 0 26-30 0 11-18 59 2020 Jacob Borcila, PK 0 10-10 0 6-9 28 2021 Devin Neal, RB 9 0-0 0 0-0 54 2022 Jacob Borcila, PK 0 48-48 0 7-13 69	2015 Ke'aun Kinner, RB	5	0-0	0	0-0	30
2018 Gabriel Rui, PK 0 28-28 0 12-17 64 2019 Liam Jones, PK 0 26-30 0 11-18 59 2020 Jacob Borcila, PK 0 10-10 0 6-9 28 2021 Devin Neal, RB 9 0-0 0 0-0 54 2022 Jacob Borcila, PK 0 48-48 0 7-13 69	2016 Matthew Wyman, PK		26-26			
Z019 Liam Jones, PK 0 26-50 0 11-18 59 Z020 Jacob Borcila, PK 0 10-10 0 6-9 28 Z021 Devin Neal, RB 9 0-0 0 0 54 Z022 Jacob Borcila, PK 0 48-48 0 7-13 69	2018 Gabriel Rui, PK					
2021 Devin Neal, RB 9 0-0 0 0-0 54 2022 Jacob Borcila, PK 0 48-48 0 7-13 69	2019 Liam Jones, PK	0	26-30	0	11-18	59
2022 Jacob Borcila, PK 0 48-48 0 7-13 69						
iwo-point conversion rule adopted in 1958	2022 Jacob Borcila, PK	0	48-48			
	rwo-point conversion rule add	ppred	111 1958			

FIELD GO

CAPEED DECORDS		
CAREER RECORDS		V
Field Goal Attempts	No.	Years
 Dan Eichloff Johnny Beck 	87 69	1990-93 2001-04
Bruce Kallmeyer	69	1980-83
	68	2004-07
 Scott Webb Joe Garcia 	63	1997-2000
6. Matthew Wyman	48	2013-16
Mike Hubach	48	1976-79
8. Jacob Branstetter	45	2008-10
Field Goals Made	M-A	Years
 Dan Eichloff 	62-87	1990-93
2. Bruce Kallmeyer	53-69	1980-83
Scott Webb	47-68	2004-07
4. Johnny Beck	40-69	2001-04
Joe Garcia	40-63	1997-2000
6. Jacob Branstetter	30-45	2008-10
Field Goal Percentage (Mi		
1 Calarial Dui	Pct.	Years
 Gabriel Rui Bruce Kallmeyer 	78.4 (29-37) 77.9 (53-69)	2017-18 1980-83
 Bruce Kallmeyer Dan Eichloff 	71.3 (62-87)	1990-93
4. Scott Webb	69.1 (47-68)	2004-07
5. Jacob Branstetter	66.7 (30-45)	2004-07
J. Jacob Dianstettei	00.7 (30-43)	2000-10
PATs Attempted	M-A	Years
1. Scott Webb	159-164	2004-07
2. Jacob Branstetter	118-122	2008-10
3. Dan Eichloff	116-119	1990-93
4. Joe Garcia	103-111	1997-2000
Jeff McCord	104-109	1994-96
PATs Made	No.	Years
 Scott Webb Jacob Branstetter 	159	2004-07 2008-10
	118 116	1990-93
 Dan Eichloff Jeff McCord 	104	1990-93
5. Joe Garcia	103	1997-2000
6. Jacob Borcila	87	2019-2022
7. Bill Bell	78	1967-69
8. Bruce Kallmeyer	74	1980-83
9. Mike Hubach	72	1976-79
PAT Percentage (min. 100	attempts)	
	Pct.	Years
1. Dan Eichloff	97.5 (116-119)	1990-93
2. Scott Webb	97.0 (159-164)	2004-07
3. Jacob Branstetter	96.7 (112-122)	2008-10
Consecutive PATs Made	No.	Years
1. Jacob Borcila	72	2021-22
SEASON RECORDS	5	
Field Goals Attempted	M-A	Year
1. Bruce Kallmeyer, Sr.	24-29	1983
2. Scott Webb, Sr.	18-26	2007
7 leff lebases !:	10 25	1005

	ASON RECORDS		
Fiel	ld Goals Attempted	M-A	Year
1.	Bruce Kallmeyer, Sr.	24-29	1983
2.	Scott Webb, Sr.	18-26	2007
3.	Jeff Johnson, Jr.	18-25	1985
4.	Dan Eichloff, So.	18-24	1991
5.	Dan Eichloff, Fr.	15-21	1990
6.	Gabriel Rui, Jr.	17-20	2017
	Johnny Beck, Fr.	14-20	2001
	Dan Eichloff, Jr.	16-20	1992
9.	Matthew Wyman, Sr.	13-19	2016
	Jacob Branstetter, Jr.	13-19	2009
	Scott Webb, So.	14-19	2005

Field Goals Made	M-A	Year
 Bruce Kallmeyer, Sr. 	24-29	1983
2. Scott Webb, Sr.	18-26	2007
Dan Eichloff, So.	18-24	1991
Jeff Johnson, Jr.	18-25	1985
5. Gabriel Rui, Jr. 6. Dan Eichloff, Jr. 7. Dan Eichloff, Fr.	17-20	2017
6. Dan Eichloff, Jr.	16-20	1992
	15-21	1990
Dodge Schwartzburg, Sr.	15-18	1984
9. Scott Webb, So.	14-19	2005
Johnny Beck, Fr.	14-20	2001
Field Goal Percentage	Pct.	Year
Bruce Kallmeyer, So.	85.7 (12-14)	1981
2. Gabriel Rui, Jr.	85.0 (17-20)	2017
 Gabriel Rui, Jr. D. Schwartzburg, Sr. 	83.3 (15-18)	1984
4. Bruce Kallmeyer, Sr.	82.8 (24-29)	1983
5. Dan Eichloff, Jr.	80.0 (16-20)	1992
J. Dun Elemon, Jr.	00.0 (10.20)	1332
Most Consecutive Field Goa	als Made	
	No.	Year
 Dodge Schwartzburg, Sr. 	. 11	1984
PATs Attempted	M-A	Year
 Scott Webb, Sr. Bill Bell, Jr. 	66-67	2007
2. Bill Bell, Jr.	48-53	1968
 Jacob Branstetter, So. Jacob Borcila, R-Jr. 	51-52 50-50	2008 2022
4. Jacob Borcila, R-Jr.	50-50	2022
 Jacob Branstetter, Jr. John Konek, Sr. 	42-44 33-43	2009
 John Konek, Sr. Scott Webb, Jr. 	33-43 37-39	1952
7. Scott Webb, Jr.	38-38	2006
8. Dan Eichloff, Jr.	37-37	1992
Jeff McCord, Fr. Bill Rinehart, Jr.	25-37	1994 1949
bili Killeridit, Ji.	25-31	1949
PATs Made	No.	Year
1. Scott Webb, Sr.	66	2007
Jacob Branstetter, So.	51	2008
3. Bill Bell, Jr.	48	1968
4. Jacob Branstetter, Jr.	42	2009
5. Dan Eichloff, Jr.	38	1992
 Dan Eichloff, Jr. Scott Webb, Jr. 	37	2006
Jeff McCord, Fr.	37	1994
8. John Konek, So.	33	1952
Bob Helmbacher, So.	32	1970
10. Johnny Beck, Jr.	31	2003
Dan Eichloff, So.	31	1991
PAT Percentage	Pct.	Year
1. Jacob Borcila, R-Jr.	100.0 (50-50)	2022
Jacob Borcila, Fr.	100.0 (10-10)	2020
Gabriel Rui, Sr.	100.0 (28-28)	2018
Gabriel Rui, Jr.	100.0 (23-23)	2017
Matthew Wyman, Sr.	100.0 (26-26)	2016
Nick Prolago, Fr.	100.0 (14-14)	2012
Scott Webb, Fr.	100.0 (29-29)	2004
Jeff McCord, Fr.	100.0 (37-37)	1994
Dan Eichloff, Jr.	100.0 (38-38)	1992
10. Jacob Branstetter, So.	98.0 (51-52)	2008
11. Jacob Branstetter, Sr.	96.2 (25-26)	2010
Dan Eichloff, Sr.	96.2 (25-26)	1993
Consecutive PATs Made	No.	Year
1 Jacob Porcila D- Ir	50	2022

Jacob Borcila, R-Jr.

Scott Webb, Sr. 4. Dan Eichloff, Jr.

5. Jeff McCord, Fr.

Jacob Branstetter, So.

50

49

44

38

37

2022

2008

2007

1992

GAI	ME RECORDS		
Field	Goals Made	No	o. Game, Date
1.	Bruce Kallmeyer, Sr.	5	vs. Wichita State, 9-17-83
	Bruce Kallmeyer, Sr.	5	vs. Nebraska, 10-31-81
3.	Scott Webb, Jr.	4	vs. Kansas St., 11-18-06
	Johnny Beck, Jr.	4	vs. UNLV, 9-6-03
	Johnny Beck, Fr.	4	vs. Texas Tech, 10-6-01
	Dan Eichloff, Sr.	4	vs. W. Carolina, 9-4-93
	Dan Eichloff, Jr.	4	vs. Oklahoma St., 11-2-92
	Dan Eichloff, Jr.	4	vs. Tulsa, 9-19-92
	Dodge Schwartzburg, Sr.	4	vs. Oklahoma, 10-27-84
	Bruce Kallmeyer, Sr.	4	vs. USC, 9-24-83
	Dennis Kerbel, Fr.	4	vs. Oregon St., 9-27-75
	est Field Goal	Yd 61	
1.	Dan Eichloff, Jr.	61 59	vs. Ball State, 9-12-92
2.	Johnny Beck, Fr.		at Colorado, 9-22-01
3. 4.	Dan Eichloff, Fr. Jacob Branstetter, Jr.	58 57	vs. Kansas St., 10-27-90 vs. Oklahoma, 10-24-09
4.	Bruce Kallmeyer, Sr.	57	at Iowa State, 10-8-83
6.	Dan Eichloff, Jr.	55	vs. Ball State, 9-12-92
7.	Gabriel Rui, Sr.	54	vs. Nicholls, 9-1-18
7.	Brad Fleeman, Jr.	54	vs. Kansas St., 11-5-88
	Jeff Johnson, Jr.	54	at Oklahoma, 11-2-85
	Bruce Kallmeyer, Sr.	54	vs. Missouri, 11-19-83
11.	Jeff Johnson, Jr.	53	vs. Indiana St. 9-21-85
	Mike Hubach, Sr.	53	vs. Oklahoma St., 10-27-79
13.	Matthew Wyman, Fr.	52	vs. LA Tech, 9-21-13
	Johnny Beck, Fr.	52	vs. UCLA, 9-8-01
	Joe Garcia, Sr.	52	vs. Colorado, 10-21-00
	Dan Eichloff, Sr.	52	at Michigan St., 9-11-93
	Bruce Kallmeyer, Jr.	52	at Oklahoma St., 10-9-82
	Mike Hubach, Sr.	52	vs. Colorado, 11-17-79
	Time Hubach, on		
PATs	Attempted	No	. Game, Date
PATs		No	vs. Nebraska, 11-3-07
-	Attempted Scott Webb, Sr. Bill Bell, Jr.	11 10	vs. Nebraska, 11-3-07 vs. New Mexico, 10-5-68
1.	Attempted Scott Webb, Sr.	11	vs. Nebraska, 11-3-07
1. 2.	Attempted Scott Webb, Sr. Bill Bell, Jr. Scott Webb, Fr. Jacob Borcila, R-Jr.	11 10	vs. Nebraska, 11-3-07 vs. New Mexico, 10-5-68 vs. Toledo, 9-11-04 vs. Tennessee Tech, 9-2-22
1. 2. 3.	Attempted Scott Webb, Sr. Bill Bell, Jr. Scott Webb, Fr.	11 10 9 8 8	vs. Nebraska, 11-3-07 vs. New Mexico, 10-5-68 vs. Toledo, 9-11-04 vs. Tennessee Tech, 9-2-22 vs. UAB, 9-24-94
1. 2. 3.	Attempted Scott Webb, Sr. Bill Bell, Jr. Scott Webb, Fr. Jacob Borcila, R-Jr. Jeff McCord, Fr. Dan Eichloff, Jr.	11 10 9 8 8 8	vs. Nebraska, 11-3-07 vs. New Mexico, 10-5-68 vs. Toledo, 9-11-04 vs. Tennessee Tech, 9-2-22 vs. UAB, 9-24-94 vs. Ball State, 9-12-92
1. 2. 3. 4.	Attempted Scott Webb, Sr. Bill Bell, Jr. Scott Webb, Fr. Jacob Borcila, R-Jr. Jeff McCord, Fr. Dan Eichloff, Jr. Bill Weidlein	11 10 9 8 8 8	vs. Nebraska, 11-3-07 vs. New Mexico, 10-5-68 vs. Toledo, 9-11-04 vs. Tennessee Tech, 9-2-22 vs. UAB, 9-24-94 vs. Ball State, 9-12-92 vs. St. Mary's, 10-5-1912
1. 2. 3.	Attempted Scott Webb, Sr. Bill Bell, Jr. Scott Webb, Fr. Jacob Borcila, R-Jr. Jeff McCord, Fr. Dan Eichloff, Jr. Bill Weidlein Jacob Borcila, R-Jr.	11 10 9 8 8 8 8 7	vs. Nebraska, 11-3-07 vs. New Mexico, 10-5-68 vs. Toledo, 9-11-04 vs. Tennessee Tech, 9-2-22 vs. UAB, 9-24-94 vs. Ball State, 9-12-92 vs. St. Mary's, 10-5-1912 at West Virginia, 9-10-22
1. 2. 3. 4.	Attempted Scott Webb, Sr. Bill Bell, Jr. Scott Webb, Fr. Jacob Borcila, R-Jr. Jeff McCord, Fr. Dan Eichloff, Jr. Bill Weidlein Jacob Borcila, R-Jr. Gabriel Rui, Sr.	11 10 9 8 8 8 8 7 7	vs. Nebraska, 11-3-07 vs. New Mexico, 10-5-68 vs. Toledo, 9-11-04 vs. Tennessee Tech, 9-2-22 vs. UAB, 9-24-94 vs. Ball State, 9-12-92 vs. St. Mary's, 10-5-1912 at West Virginia, 9-10-22 vs. Rutgers, 9-15-18
1. 2. 3. 4.	Attempted Scott Webb, Sr. Bill Bell, Jr. Scott Webb, Fr. Jacob Borcila, R-Jr. Jeff McCord, Fr. Dan Eichloff, Jr. Bill Weidlein Jacob Borcila, R-Jr. Gabriel Rui, Sr. Matthew Wyman, Sr.	11 10 9 8 8 8 8 7 7	vs. Nebraska, 11-3-07 vs. New Mexico, 10-5-68 vs. Toledo, 9-11-04 vs. Tennessee Tech, 9-2-22 vs. UAB, 9-24-94 vs. Ball State, 9-12-92 vs. St. Mary's, 10-5-1912 at West Virginia, 9-10-22 vs. Rutgers, 9-15-18 vs. Rhode Island, 9-3-16
1. 2. 3. 4.	Attempted Scott Webb, Sr. Bill Bell, Jr. Scott Webb, Fr. Jacob Borcila, R-Jr. Jeff McCord, Fr. Dan Eichloff, Jr. Bill Weidlein Jacob Borcila, R-Jr. Gabriel Rui, Sr. Matthew Wyman, Sr. Jacob Branstetter, So.	11 10 9 8 8 8 8 7 7 7	vs. Nebraska, 11-3-07 vs. New Mexico, 10-5-68 vs. Toledo, 9-11-04 vs. Tennessee Tech, 9-2-22 vs. UAB, 9-24-94 vs. Ball State, 9-12-92 vs. St. Mary's, 10-5-1912 at West Virginia, 9-10-22 vs. Rutgers, 9-15-18 vs. Rhode Island, 9-3-16 vs. Kansas State, 11-1-08
1. 2. 3. 4.	Attempted Scott Webb, Sr. Bill Bell, Jr. Scott Webb, Fr. Jacob Borcila, R-Jr. Jeff McCord, Fr. Dan Eichloff, Jr. Bill Weidlein Jacob Borcila, R-Jr. Gabriel Rui, Sr. Matthew Wyman, Sr. Jacob Branstetter, So. Scott Webb, Sr.	11 10 9 8 8 8 7 7 7 7	vs. Nebraska, 11-3-07 vs. New Mexico, 10-5-68 vs. Toledo, 9-11-04 vs. Tennessee Tech, 9-2-22 vs. UAB, 9-24-94 vs. Ball State, 9-12-92 vs. St. Mary's, 10-5-1912 at West Virginia, 9-10-22 vs. Rutgers, 9-15-18 vs. Rhode Island, 9-3-16 vs. Kansas State, 11-1-08 vs. SELA, 9-8-07
1. 2. 3. 4.	Attempted Scott Webb, Sr. Bill Bell, Jr. Scott Webb, Fr. Jacob Borcila, R-Jr. Jeff McCord, Fr. Dan Eichloff, Jr. Bill Weidlein Jacob Borcila, R-Jr. Gabriel Rui, Sr. Matthew Wyman, Sr. Jacob Branstetter, So. Scott Webb, Sr. Scott Webb, Jr.	11 10 9 8 8 8 7 7 7 7 7	vs. Nebraska, 11-3-07 vs. New Mexico, 10-5-68 vs. Toledo, 9-11-04 vs. Tennessee Tech, 9-2-22 vs. UAB, 9-24-94 vs. Ball State, 9-12-92 vs. St. Mary's, 10-5-1912 at West Virginia, 9-10-22 vs. Rutgers, 9-15-18 vs. Rhode Island, 9-3-16 vs. Kansas State, 11-1-08 vs. SELA, 9-8-07 vs. NW State, 9-2-06
1. 2. 3. 4.	Attempted Scott Webb, Sr. Bill Bell, Jr. Scott Webb, Fr. Jacob Borcila, R-Jr. Jeff McCord, Fr. Dan Eichloff, Jr. Bill Weidlein Jacob Borcila, R-Jr. Gabriel Rui, Sr. Matthew Wyman, Sr. Jacob Branstetter, So. Scott Webb, Sr.	11 10 9 8 8 8 7 7 7 7	vs. Nebraska, 11-3-07 vs. New Mexico, 10-5-68 vs. Toledo, 9-11-04 vs. Tennessee Tech, 9-2-22 vs. UAB, 9-24-94 vs. Ball State, 9-12-92 vs. St. Mary's, 10-5-1912 at West Virginia, 9-10-22 vs. Rutgers, 9-15-18 vs. Rhode Island, 9-3-16 vs. Kansas State, 11-1-08 vs. SELA, 9-8-07
1. 2. 3. 4.	Attempted Scott Webb, Sr. Bill Bell, Jr. Scott Webb, Fr. Jacob Borcila, R-Jr. Jeff McCord, Fr. Dan Eichloff, Jr. Bill Weidlein Jacob Borcila, R-Jr. Gabriel Rui, Sr. Matthew Wyman, Sr. Jacob Branstetter, So. Scott Webb, Sr. Scott Webb, Jr. Joe Garcia, So. Bill Rinehart, Jr.	11 10 9 8 8 8 7 7 7 7 7 7 7	vs. Nebraska, 11-3-07 vs. New Mexico, 10-5-68 vs. Toledo, 9-11-04 vs. Tennessee Tech, 9-2-22 vs. UAB, 9-24-94 vs. Ball State, 9-12-92 vs. St. Mary's, 10-5-1912 at West Virginia, 9-10-22 vs. Rutgers, 9-15-18 vs. Rhode Island, 9-3-16 vs. Kansas State, 11-1-08 vs. SELA, 9-8-07 vs. NW State, 9-2-06 vs. Illinois State, 9-19-98 vs. Oklahoma, 10-22-49
1. 2. 3. 4. 8. PATs	Attempted Scott Webb, Sr. Bill Bell, Jr. Scott Webb, Fr. Jacob Borcila, R-Jr. Jeff McCord, Fr. Dan Eichloff, Jr. Bill Weidlein Jacob Borcila, R-Jr. Gabriel Rui, Sr. Matthew Wyman, Sr. Jacob Branstetter, So. Scott Webb, Sr. Scott Webb, Jr. Joe Garcia, So. Bill Rinehart, Jr.	11 10 9 8 8 8 7 7 7 7 7 7 7	vs. Nebraska, 11-3-07 vs. New Mexico, 10-5-68 vs. Toledo, 9-11-04 vs. Tennessee Tech, 9-2-22 vs. UAB, 9-24-94 vs. Ball State, 9-12-92 vs. St. Mary's, 10-5-1912 at West Virginia, 9-10-22 vs. Rutgers, 9-15-18 vs. Rhode Island, 9-3-16 vs. Kansas State, 11-1-08 vs. SELA, 9-8-07 vs. NW State, 9-2-06 vs. Illinois State, 9-19-98 vs. Oklahoma, 10-22-49
1. 2. 3. 4. 8. PATS 1.	Attempted Scott Webb, Sr. Bill Bell, Jr. Scott Webb, Fr. Jacob Borcila, R-Jr. Jeff McCord, Fr. Dan Eichloff, Jr. Bill Weidlein Jacob Borcila, R-Jr. Gabriel Rui, Sr. Matthew Wyman, Sr. Jacob Branstetter, So. Scott Webb, Sr. Scott Webb, Jr. Joe Garcia, So. Bill Rinehart, Jr. Made Scott Webb, Sr.	11 10 9 8 8 8 7 7 7 7 7 7 7 7 7 7	vs. Nebraska, 11-3-07 vs. New Mexico, 10-5-68 vs. Toledo, 9-11-04 vs. Tennessee Tech, 9-2-22 vs. UAB, 9-24-94 vs. Ball State, 9-12-92 vs. St. Mary's, 10-5-1912 at West Virginia, 9-10-22 vs. Rutgers, 9-15-18 vs. Rhode Island, 9-3-16 vs. Kansas State, 11-108 vs. SELA, 9-8-07 vs. NW State, 9-2-06 vs. Illinois State, 9-19-98 vs. Oklahoma, 10-22-49 Game, Date vs. Nebraska, 11-3-07
1. 2. 3. 4. 8. PATs	Attempted Scott Webb, Sr. Bill Bell, Jr. Scott Webb, Fr. Jacob Borcila, R-Jr. Jeff McCord, Fr. Dan Eichloff, Jr. Bill Weidlein Jacob Borcila, R-Jr. Gabriel Rui, Sr. Matthew Wyman, Sr. Jacob Branstetter, So. Scott Webb, Sr. Scott Webb, Jr. Joe Garcia, So. Bill Rinehart, Jr. Made Scott Webb, Sr. Scott Webb, Fr.	11 10 9 8 8 8 7 7 7 7 7 7 7 7 7 7	vs. Nebraska, 11-3-07 vs. New Mexico, 10-5-68 vs. Toledo, 9-11-04 vs. Tennessee Tech, 9-2-22 vs. UAB, 9-24-94 vs. Ball State, 9-12-92 vs. St. Mary's, 10-5-1912 at West Virginia, 9-10-22 vs. Rutgers, 9-15-18 vs. Rhode Island, 9-3-16 vs. Kansas State, 11-108 vs. SELA, 9-8-07 vs. NW State, 9-2-06 vs. Illinois State, 9-19-98 vs. Oklahoma, 10-22-49 Game, Date vs. Nebraska, 11-3-07 vs. Toledo, 9-11-04
1. 2. 3. 4. 8. PATs 1. 2.	Attempted Scott Webb, Sr. Bill Bell, Jr. Scott Webb, Fr. Jacob Borcila, R-Jr. Jeff McCord, Fr. Dan Eichloff, Jr. Bill Weidlein Jacob Borcila, R-Jr. Gabriel Rui, Sr. Matthew Wyman, Sr. Jacob Branstetter, So. Scott Webb, Sr. Scott Webb, Jr. Joe Garcia, So. Bill Rinehart, Jr. Made Scott Webb, Sr. Scott Webb, Fr. Jacob Borcila, R-Jr.	11 10 9 8 8 8 7 7 7 7 7 7 7 7 7 7	vs. Nebraska, 11-3-07 vs. New Mexico, 10-5-68 vs. Toledo, 9-11-04 vs. Tennessee Tech, 9-2-22 vs. UAB, 9-24-94 vs. Ball State, 9-12-92 vs. St. Mary's, 10-5-1912 at West Virginia, 9-10-22 vs. Rutgers, 9-15-18 vs. Rhode Island, 9-3-16 vs. Kansas State, 11-108 vs. SELA, 9-8-07 vs. NW State, 9-2-06 vs. Illinois State, 9-19-98 vs. Oklahoma, 10-22-49 Game, Date vs. Nebraska, 11-3-07 vs. Toledo, 9-11-04 vs. Tennessee Tech, 9-2-22
1. 2. 3. 4. 8. PATs 1. 2.	Attempted Scott Webb, Sr. Bill Bell, Jr. Scott Webb, Fr. Jacob Borcila, R-Jr. Jeff McCord, Fr. Dan Eichloff, Jr. Bill Weidlein Jacob Borcila, R-Jr. Gabriel Rui, Sr. Matthew Wyman, Sr. Jacob Branstetter, So. Scott Webb, Sr. Scott Webb, Jr. Joe Garcia, So. Bill Rinehart, Jr. Made Scott Webb, Sr. Scott Webb, Fr.	11 10 9 8 8 8 8 7 7 7 7 7 7 7 7 7 7 7 8	vs. Nebraska, 11-3-07 vs. New Mexico, 10-5-68 vs. Toledo, 9-11-04 vs. Tennessee Tech, 9-2-22 vs. UAB, 9-24-94 vs. Ball State, 9-12-92 vs. St. Mary's, 10-5-1912 at West Virginia, 9-10-22 vs. Rutgers, 9-15-18 vs. Rhode Island, 9-3-16 vs. Kansas State, 11-108 vs. SELA, 9-8-07 vs. NW State, 9-2-06 vs. Illinois State, 9-19-98 vs. Oklahoma, 10-22-49 Game, Date vs. Nebraska, 11-3-07 vs. Toledo, 9-11-04 vs. Tennessee Tech, 9-2-22 vs. UAB, 9-24-94
1. 2. 3. 4. 8. PATs 1. 2.	Attempted Scott Webb, Sr. Bill Bell, Jr. Scott Webb, Fr. Jacob Borcila, R-Jr. Jeff McCord, Fr. Dan Eichloff, Jr. Bill Weidlein Jacob Borcila, R-Jr. Gabriel Rui, Sr. Matthew Wyman, Sr. Jacob Branstetter, So. Scott Webb, Sr. Scott Webb, Jr. Joe Garcia, So. Bill Rinehart, Jr. Made Scott Webb, Sr. Scott Webb, Fr. Jacob Borcila, R-Jr. Jeff McCord, Fr.	11 10 9 8 8 8 8 7 7 7 7 7 7 7 7 7 7 7 10 9	vs. Nebraska, 11-3-07 vs. New Mexico, 10-5-68 vs. Toledo, 9-11-04 vs. Tennessee Tech, 9-2-22 vs. UAB, 9-24-94 vs. Ball State, 9-12-92 vs. St. Mary's, 10-5-1912 at West Virginia, 9-10-22 vs. Rutgers, 9-15-18 vs. Rhode Island, 9-3-16 vs. Kansas State, 11-108 vs. SELA, 9-8-07 vs. NW State, 9-2-06 vs. Illinois State, 9-19-98 vs. Oklahoma, 10-22-49 Game, Date vs. Nebraska, 11-3-07 vs. Toledo, 9-11-04 vs. Tennessee Tech, 9-2-22
1. 2. 3. 4. 8. PATs 1. 2.	Attempted Scott Webb, Sr. Bill Bell, Jr. Scott Webb, Fr. Jacob Borcila, R-Jr. Jeff McCord, Fr. Dan Eichloff, Jr. Bill Weidlein Jacob Borcila, R-Jr. Gabriel Rui, Sr. Matthew Wyman, Sr. Jacob Branstetter, So. Scott Webb, Sr. Scott Webb, Jr. Joe Garcia, So. Bill Rinehart, Jr. Made Scott Webb, Sr. Scott Webb, Fr. Jacob Borcila, R-Jr. Jeff McCord, Fr. Dan Eichloff, Jr.	11 10 9 8 8 8 7 7 7 7 7 7 7 7 7 7 8 8 8 8 8 8	vs. Nebraska, 11-3-07 vs. New Mexico, 10-5-68 vs. Toledo, 9-11-04 vs. Tennessee Tech, 9-2-22 vs. UAB, 9-24-94 vs. Ball State, 9-12-92 vs. St. Mary's, 10-5-1912 at West Virginia, 9-10-22 vs. Rutgers, 9-15-18 vs. Rhode Island, 9-3-16 vs. Kansas State, 11-108 vs. SELA, 9-8-07 vs. NW State, 9-2-06 vs. Illinois State, 9-19-98 vs. Oklahoma, 10-22-49 - Game, Date vs. Nebraska, 11-3-07 vs. Toledo, 9-11-04 vs. Tennessee Tech, 9-2-22 vs. UAB, 9-24-94 vs. Ball State, 9-12-92
1. 2. 3. 4. 8. PATs 1. 2.	Attempted Scott Webb, Sr. Bill Bell, Jr. Scott Webb, Fr. Jacob Borcila, R-Jr. Jeff McCord, Fr. Dan Eichloff, Jr. Bill Weidlein Jacob Borcila, R-Jr. Gabriel Rui, Sr. Matthew Wyman, Sr. Jacob Branstetter, So. Scott Webb, Sr. Scott Webb, Jr. Joe Garcia, So. Bill Rinehart, Jr. Made Scott Webb, Fr. Jacob Borcila, R-Jr. Jeff McCord, Fr. Dan Eichloff, Jr. Bill Bell, Jr.	11 10 9 8 8 8 7 7 7 7 7 7 7 7 7 7 7 8 8 8 8 8	vs. Nebraska, 11-3-07 vs. New Mexico, 10-5-68 vs. Toledo, 9-11-04 vs. Tennessee Tech, 9-2-22 vs. UAB, 9-24-94 vs. Ball State, 9-12-92 vs. St. Mary's, 10-5-1912 at West Virginia, 9-10-22 vs. Rutgers, 9-15-18 vs. Rhode Island, 9-3-16 vs. Kansas State, 11-108 vs. SELA, 9-8-07 vs. NW State, 9-2-06 vs. Illinois State, 9-19-98 vs. Oklahoma, 10-22-49 Game, Date vs. Nebraska, 11-3-07 vs. Toledo, 9-11-04 vs. Tennessee Tech, 9-2-22 vs. UAB, 9-24-94 vs. Ball State, 9-12-92 vs. New Mexico, 10-5-68

7

Gabriel Rui, Sr.

Scott Webb, Jr.

Joe Garcia, So.

Matthew Wyman, Sr. 7

Jacob Branstetter, So. 7

vs. Rutgers, 9-15-18

vs. Rhode Island, 9-3-16

vs. Kansas State, 11-1-08

vs. NW State, 9-2-06 7 vs. Illinois State, 9-19-98

PUNTING RECORDS

~ •	DEED	DEC	\sim	
			··	
LA	REER	ML.	UR	

Punts	No.	Years
 Mike Hubach 	259	1976-79
2. Kyle Tucker	228	2004-07
Bucky Scribner	217	1980-82
Marc Harris	217	1971-73
5. Dan Eichloff	207	1990-93
6. Alonso Rojas	174	2008-10
7. Trevor Pardula	167	2013-14
8. Cole Moos	156	2016-17
9. Joey Pelfanio	137	1999-2000
Dean Royal	137	1996-97

Punting Yardage	Yards	Years
Mike Hubach	10,618	1976-79
Bucky Scribner	9,670	1980-82
3. Kyle Tucker	9,222	2004-07
4. Dan Eichloff	8,631	1990-93
5. Marc Harris	7,881	1971-73
6. Trevor Pardula	7,341	2013-14
7. Alonso Rojas	7,223	2008-10
8. Cole Moos	6,276	2016-17
9. Joey Pelfanio	6,005	1999-2000
10. Kyle Thompson	5,671	2017-Pres.

Punting Average (Min. 75 punts)

		Avg.	Years
1.	Bucky Scribner	44.6	1980-82
2.	Trevor Pardula	44.0	2013-14
3.	Kyle Thompson	43.6	2017-Pres.
4.	Ted Rohde	42.6	1954-56
5.	Ron Doherty	41.7	2010-12
	Darrin Simmons	41.7	1994-95
	Dan Eichloff	41.7	1990-93
	B.J. Lohsen	41.7	1988-89
9.	Alonso Rojas	41.5	2008-10

SEASON RECORDS

Pu	nts	No.	Year
1.	Trevor Pardula, Jr.	84	2013
2.	Cole Moos, Sr.	83	2017
	Trevor Pardula, Sr.	83	2014
4.	Curtis Ansel, Jr.	82	2002
5.	Mike Hubach, So.	80	1977
6.	Dean Royal, Sr.	79	1997
7.	Bucky Scribner, Jr.	76	1981
	Mike Hubach, Jr.	76	1978
	Marc Harris, So.	76	1971
10.	Bucky Scribner, Sr.	75	1982
	Marc Harris, Jr.	75	1972

Punting Yardage	Yards	Year
1. Trevor Pardula, Sr.	3,673	2014
2. Trevor Pardula, Jr.	3,668	2013
3. Bucky Scribner, Sr.	3,478	1982
4. Curtis Ansel, Jr.	3,459	2002
5. Dean Royal, Sr.	3,435	1997
6. Cole Moos, Sr.	3,287	2017
7. Bucky Scribner, Jr.	3,283	1981
8. Mike Hubach, So.	3,245	1977
9. Mike Hubach, Jr.	3,146	1978
10. Kyle Thompson, So.	3,133	2018

Punting Average (Min. 35 punts)

	Avg.	Year
Bucky Scribner, Sr.	45.8	1982
John Hadl, So.	45.6	1959
Kyle Thompson, Jr.	44.5	2019
Trevor Pardula, Sr.	44.3	2014
Bucky Scribner, So.	44.1	1980
Darrin Simmons, Sr.	43.8	1995
Bucky Scribner, Jr.	43.8	1981
Trevor Pardula, Jr.	43.7	2013
Dean Royal, Sr.	43.5	1997
Kyle Thompson, So.	43.3	2018
	John Hadl, So. Kyle Thompson, Jr. Trevor Pardula, Sr. Bucky Scribner, So. Darrin Simmons, Sr. Bucky Scribner, Jr. Trevor Pardula, Jr. Dean Royal, Sr.	John Hadl, So. 45.6 Kyle Thompson, Jr. 44.5 Trevor Pardula, Sr. 44.3 Bucky Scribner, So. 44.1 Darrin Simmons, Sr. 43.8 Bucky Scribner, Jr. 43.8 Trevor Pardula, Jr. 43.7 Dean Royal, Sr. 43.5

GAME RECORDS

OALIE MECOMPO				
	Pu	nts	No.	Game, Date
	1.	David Harris, Jr.	15	vs. Nebraska, 10-21-72
	2.	Trevor Pardula, Sr.	14	at West Virginia, 10-4-14
	3.	Cole Moos, Sr.	13	at Iowa State, 1-14-18
	4.	Matthew Wyman, Jr.	12	vs. West Virginia, 11-21-15
		Dean Royal, Sr.	12	vs. Nebraska, 10-25-97
		Rob Dickerson, Jr.	12	vs. Nebraska, 11-16-85
	7.	Cole Moos, Sr.	11	at TCU, 10-21-18
		Trevor Pardula, Sr.	11	at Oklahoma, 11-22-14
		Trevor Pardula, Jr.	11	vs. Baylor, 10-21-13
		Ron Doherty, So.	11	vs. Oklahoma, 10-15-11
		Kyle Tucker, So.	11	vs. Texas, 11-12-05
		Chris Tyrrell, Fr.	11	vs. Oklahoma, 10-13-01
		Rich Reith, Sr.	11	vs. Auburn, 9-12-87
		John Brehm, So.	11	vs. Oklahoma St., 10-25-86
		Bucky Scribner, Jr.	11	vs. Missouri, 11-21-81
		Bucky Scribner, Jr.	11	vs. Oklahoma, 10-17-81
		Bucky Scribner, Jr.	11	vs. Kentucky, 9-19-81
		Mike Hubach, Jr.	11	vs. Washington, 9-16-78
		Bob Swift, Jr.	11	vs. Oklahoma, 11-16-74
		Marc Harris, Sr.	11	vs. Washington St., 9-15-73
		Marc Harris, So.	11	vs. Florida State, 9-25-71

Punting Yardage	Yards	Game, Date
1. Trevor Pardula, Sr.	621	at West Virginia, 10-4-14
2. Dean Royal, Sr.	535	vs. Nebraska, 10-25-97
3. Trevor Pardula, Jr.	515	vs. Baylor, 10-21-13
4. Marc Harris, Jr.	497	vs. Nebraska, 10-21-72
Cole Moos, Sr.	495	at Iowa State, 10-14-17

Punting Average (Min. 5 punts)

		Avg.	Gaine, Date
1.	Trevor Pardula, Jr.	57.6	vs. LA Tech, 9-21-13
	(5 for 288 yards)		

Punting Average (Min. 8 punts)

1.	Trevor Pardula, Sr.	51.8	at Duke, 9-4-14
	(8 for 414 yards)		

Longest Punt	Yds.	Game, Date
 John Hadl, So. 	94	vs. Oklahoma, 10-24-59
2. Ted Rohde, Jr.	84	vs. Iowa State, 10-8-55
3. Curtis Ansel, Jr.	83	at Baylor, 10-5-02
Mike Hubach, Sr.	83	vs. Iowa State, 10-20-79
5. Cole Moos, Jr.	82	at Baylor, 10-15-16
Curtis Ansel, Jr.	82	at UNLV, 9-7-02
Dean Royal, Sr.	82	vs. Missouri, 9-13-97
8. B.J. Lohsen, Sr.	79	vs. Oklahoma St., 11-4-89
9. Trevor Pardula, Jr.	78	vs. LA Tech, 9-21-13
Rich Reith, Jr.	78	vs. Kansas State, 10-18-86
11. Kyle Thompson, So.	76	vs. Texas, 11-23-18

YEA	RLY LEADER	2S	
Year	Player	No.	Avg.
1937	Max Replogle	44	37.5
1938 1939	Ralph Miller Frank Bukaty	17 42	40.3 40.3
1940	Don Pollom	26	32.0
1941	Ralph Miller	47	39.1
1942	Hoyt Baker	30	35.9
1943 1944	Don Barrington Leroy Robison	45 30	28.1 36.0
1945	Frank Pattee	20	32.3
1946	Frank Pattee	44	33.1
1947 1948	Tom Scott Dolph Simons, Fr.	13 34	35.0 36.9
1949	Dolph Simons, Fr. Bill Mace, Fr.	34	38.1
1950	Dolph Simons, Jr.	32	41.1
1951	George Mrkonic, Jr.	42 26	35.3
1952 1953	Gil Reich, Sr. Ralph Moody, So.	26 34	35.6 37.9
1954	Ted Rohde, So.	29	43.7
1955	Ted Rohde, Jr.	20	42.3
1956 1957	Ted Rohde, Sr. Jim Letcavits, Sr.	26 48	41.6 36.6
1958	Doyle Schick, So.	16	39.9
1959	John Hadl, So.	43	45.6
1960	John Hadl, Jr.	43	40.5
1961 1962	John Hadl, Sr. Tony Leiker, Jr.	50 49	36.1 39.2
1963	Tony Leiker, Sr.	30	39.7
1964	Mike Johnson, Jr.	15	39.7
1965	Bill Lynch	46	41.5
1966 1967	Dave Morgan, So. Dave Morgan, Jr.	46 22	42.4 39.2
1968	Bill Bell, Jr.	41	41.9
1969	Bill Bell, Sr.	65	36.5
1970	Keith Lieppman, Sr.	75	40.4
1971 1972	Marc Harris, So. Marc Harris, Jr.	76 75	37.5 33.9
1973	Marc Harris, Sr.	66	37.7
1974	Bob Swift, Jr.	58	38.1
1975 1976	John O'Rear, Sr.	50 34	38.0 38.0
1976	Mike Hubach, Fr. Mike Hubach, So.	34 80	40.6
1978	Mike Hubach, Jr.	76	41.4
1979	Mike Hubach, Sr.	69	42.5
1980 1981	Bucky Scribner, So. Bucky Scribner, Jr.	66 76	44.1 42.8
1982	Bucky Scribner, Sr.	75 75	45.8
1983	Clint Colburn, Fr.	47	37.3
1984	Tom Becker, Fr.	50	37.3
1985 1986	Rob Dickerson, Jr. Rich Rieth, Jr.	69 69	41.1 39.1
1987	John Brehm, Jr.	15	41.7
1988	B.J. Lohsen, Jr.	55	41.0
1989 1990	B.J. Lohsen, Sr. Dan Eichloff, Fr.	48 39	42.5 42.6
1991	Dan Eichloff, So.	54	42.3
1992	Dan Eichloff, Jr.	55	40.6
1993	Dan Eichloff, Sr.	59	41.5
1994 1995	Darrin Simmons, Jr. Darrin Simmons, Sr.	41 51	39.1 43.8
1996	Dean Royal, Jr.	58	38.4
1997	Dean Royal, Sr.	79	43.5
1998	Matt Tyler, Fr.	63 72	37.1 47.0
1999 2000	Joey Pelfanio, Jr. Joey Pelfanio, Sr.		43.0 38.5
2001	Chris Tyrrell, Fr.	65 53	40.5
2002	Curtis Ansel, Jr.	82	42.2
2003 2004	Curtis Ansel, Sr.	47 58	41.2 40.1
2004	Kyle Tucker, Fr. Kyle Tucker, So.	50 66	40.1
2006	Kyle Tucker, Jr.	58	39.2
2007	Kyle Tucker, Sr.	46	38.9
2008 2009	Alonso Rojas, So. Alonso Rojas, Jr.	58 52	40.7 41.4
2010	Alonso Rojas, Sr.	64	42.4
2011	Ron Doherty, So.	64	42.8
2012	Ron Doherty, Jr.	56 84	40.5
2013 2014	Trevor Pardula, Jr. Trevor Pardula, Sr.	84 83	43.7 44.3
2015	Matthew Wyman, Jr.	53 73	41.5
2016	Cole Moos, Jr.		41.4
2017 2018	Cole Moos, Sr. Kyle Thompson, So.	83 69	39.6 43.3
2019	Kyle Thompson, Jr.	57	44.5
2020	Reis Vernon, Fr.	38	37.8
2021 2022	Reis Vernon, So. Reis Vernon, Jr.	49 34	40.4 39.9
2022	itela terliuli, al.		33.3

KICK RETURN RECORDS



D.J. Beshears -Holds the Kansas career records for kick returns (94), kick return yards (2,123) and season kick return records for kick returns (49), and kick return yards (1,014).

CAREER RECORDS

Kick Returns		No.	Years
1.	D.J. Beshears	94	2008-12
2.	Marcus Herford	88	2005-08
3.	Greg Heaggans	80	2002-05
4.	JaCorey Shepherd	61	2011-14
5.	Ryan Schadler	59	2015, 20017-18

Kick Return Yards	Yards	Years
1. D.J. Beshears	2,123	2009-12
2. Marcus Herford	2,075	2005-08
Greg Heaggans	1,885	2002-05
4. Ryan Schadler	1,336	2015, 2017-18
5. JaCorey Shepherd	1,320	2011-14

Kick Return Average (Min. 25 Returns)

25.7	Charlie Hoag (26 for 669)	1950-52
(Min. 50 F	Returns)	
23.6	Marcus Herford (88 for 2,075)	2005-08
23.6	Greg Heaggans (80 for 1,885)	2002-04

SEASON RECORDS

NICK RETUILIS	NO.	Tear
1. D.J. Beshears, Jr.	49	2011
2. JaCorey Shepherd, Sr.	37	2014
3. D.J. Beshears, So.	36	2010
4. Ryan Schadler, RFr.	33	2015
5. Marcus Herford, Jr.	31	2007

Kick Return Yards	Yards	Year
1. D.J. Beshears, Jr.	1,014	2011
2. D.J. Beshears, So.	922	2010
3. Marcus Herford, Jr.	888	2007
4. JaCorey Shepherd, Sr.	773	2014
Marcus Herford, So.	757	2006

Kick Return Average

(MIN. 10)		
29.6	John Hadl (10 for 296)	1959
(Min. 15)		
26.3	Ashaundai Smith (17 for 448)	1994
(Min. 25)		
28.6	Marcus Herford (31 for 888)	2007

GAME RECORDS

Kick Returns		No.	Game, Date
1.	JaCorey Shepherd, Sr.	8	at Baylor, 11-1-14
2.	D.J. Beshears, Jr.	7	vs. Oklahoma, 10-15-11
	D.J. Beshears, Jr.	7	vs. N. Illinois, 9-10-11
	Dezmon Briscoe, So.	7	vs. Missouri, 11-29-08
5.	Ryan Schadler, Jr.	6	at Oklahoma St., 11-25-17
	Steven Sims Jr., Jr.	6	vs. Baylor, 11-4-17
	LaQuvionte Gonzalez, Jr.	6	at West Virginia, 11-5-16
	LaQuvionte Gonzalez, Jr.	6	vs. Ohio, 9-10-16
	Ryan Schadler, RFr.	6	vs. Kansas State, 11-28-15
	JaCorey Shepherd, Sr.	6	vs. TCU, 11-15-14
	D.J. Beshears, Jr.	6	vs. Texas Tech, 10-1-11
	Marcus Herford, Sr.	6	vs. Nebraska, 11-8-08
	Marcus Herford, Jr.	6	vs. Nebraska, 11-3-07
	Marcus Herford, So.	6	vs. Missouri, 11-25-06

Kick Return Yards

		NoYards	Game, Date
1.	Marcus Herford, Jr.	6-203	vs. Nebraska, 11-3-07
2.	LaQuvionte Gonzalez, Jr.	6-201	vs. Ohio, 9-10-16
3.	D.J. Beshears, Jr.	7-197	vs. No. Illinois, 9-10-11
4.	Dezmon Briscoe, So.	7-195	vs. Missouri, 11-29-08
	Greg Heaggans, So.	4-195	vs. Missouri St., 9-14-02
6.	JaCorey Shepherd, Jr.	5-169	vs. Oklahoma St., 11-9-13

Longest Kick Returns

		Yard	s Game, Date
1.	Art Pooler	108	vs. Oklahoma, 10-21-1905
2.	Kenny Logan Jr., So.	100	vs. Iowa State, 10-31-20
	Greg Heaggans, So.	100	vs. Missouri State, 9-14-02
	Eric Vann, Jr.	100	vs. Oklahoma, 10-5-96
	June Henley, Fr.	100	vs. Colorado, 11-13-93
6.	LaQuvionte Gonzalez, Jr.	99	vs. Ohio, 9-10-16
7.	Dezmon Briscoe, Jr.	98	vs. Texas, 11-21-09
8.	Carl Nesmith, Jr.	97*	vs. Colorado, 9-18-99
	John Hadl, So.	97	vs. Syracuse, 9-26-59
10.	Vince O'Neil, So.	96	vs. Nebraska, 10-17-70
11.	Ashaundai Smith, Jr.	93	vs. UAB, 9-24-94
	Gale Sayers, Sr.	93	vs. Oklahoma, 10-17-64
12.	Pooka Williams Jr., Jr	92	at West Virginia, 10-17-20
*- [oid not score		

Vear Player No. Yds. Avg. 1948 Forrest Griffith, Jr. 7 159 22.7 1950 Charlie Hoag, So. 11 259 23.5 1950 Charlie Hoag, Sr. 5 152 22.8 1951 Charlie Hoag, Sr. 5 152 26.4 1953 Don Hess, Jr. 6 220 36.7 1954 Terry McIntosh, So. 9 172 191. 1955 Bew Buller, Sr. 9 126 14.0 1956 Homer Floyd, Jr. 12 260 21.7 1957 Homer Floyd, Sr. 9 22 23.6 1956 Homer Floyd, Sr. 9 22 23.6 1957 Homer Floyd, Sr. 19 212 23.6 1958 Homer Floyd, Sr. 12 260 21.7 1958 Homer Floyd, Sr. 19 212 23.6 1960 John Hadl, Jr. 4 84 22.2	YE!	RLY LEADER	RS		
1949 Forrest Griffith, Sr. 12 280 23.5 1951 Charlie Hoag, Sr. 10 278 27.8 1952 Charlie Hoag, Sr. 5 132 26.4 1953 Don Hess, Jr. 6 220 36.7 1954 Terry McIntosh, So. 9 172 191 1955 Bev Buller, Sr. 9 126 14.0 1956 Homer Floyd, So. 11 261 23.7 1957 Homer Floyd, Sr. 9 126 24.0 1956 Homer Floyd, Sr. 9 212 23.6 1959 John Hadl, Sr. 9 212 23.6 1959 John Hadl, Sr. 8 165 20.6 1960 John Hadl, Sr. 8 165 20.6 1962 Gale Sayers, Sr. 7 195 27.8 1966 John Hadl, Sr. 9 184 20.4 1964 Gale Sayers, Sr. 7 195 27.8 1965 Mike Johnson, Sr. 10 156 15.		Player	No.		
1950 Charlie Hoag, Is. 10 278 278 278 1951 Charlie Hoag, Is. 10 278 278 1952 Charlie Hoag, Is. 5 132 264 1953 Don Hess, Ir. 6 220 36.7 1954 Terry McIntosh, So. 9 172 191 1955 Bev Buller, Sr. 9 126 14.0 1956 Homer Floyd, Is. 12 260 21.7 1957 Homer Floyd, Is. 12 260 21.7 1958 Homer Floyd, Is. 12 260 21.7 1958 Homer Floyd, Is. 12 260 21.7 1958 Homer Floyd, Is. 10 296 29.6 1960 John Hadl, Is. 4 87 21.8 1959 John Hadl, Is. 4 87 21.8 1952 John Hadl, Is. 5 20.6 1962 Gale Sayers, So. 6 141 23.5 1963 Gale Sayers, Sr. 9 184 20.4 20.5 20.6 1965 Mike Johnson, Sr. 10 156 15.6 1966 Donnie Shanklin, So. 20 387 194 1965 Mike Johnson, Sr. 10 156 15.6 1966 Donnie Shanklin, Sr. 13 217 16.7 1969 Steve Conley, So. 15 279 18.6 1970 Ron Jessie, Sr. 21 494 23.5 20.4 1970 20.5 1971 Steve Conley, Sr. 12 212 17.7 1972 Delvin Williams, Jr. 15 257 17.1		Forrest Griffith, Jr.			
1952 Charlie Hoag, Jr. 10 278 278 1952 Charlie Hoag, Sr. 5 132 26.4 1953 Don Hess, Jr. 6 220 36.7 1954 Terry McIntosh, So. 9 172 191 1955 Bev Buller, Sr. 9 126 14.0 1956 Homer Floyd, So. 11 261 23.7 1957 Homer Floyd, Sr. 9 212 23.6 23.7 1957 Homer Floyd, Jr. 12 260 21.7 1958 Homer Floyd, Sr. 9 212 23.6 23.6 1959 John Hadl, So. 10 296 29.		Charlie Hoad So		280 259	
1952 Charlie Hoag, Sr. 5 132 26.4 1954 Terry McIntosh, So. 9 172 191 1955 Bev Buller, Sr. 9 126 14.0 1956 Homer Floyd, So. 11 261 23.7 1957 Homer Floyd, Sr. 9 212 23.6 1959 Homer Floyd, Sr. 9 212 23.6 1959 John Hadl, So. 10 296 29.6 1960 John Hadl, Jr. 4 87 21.8 1961 John Hadl, Jr. 4 87 21.8 1962 Gale Sayers, Sr. 9 184 20.4 1964 Gale Sayers, Jr. 9 184 20.4 1965 Mike Johnson, Sr. 10 156 15.6 1966 Donnie Shanklin, So. 20 387 19.4 1967 Junior Riggins, Jr. 14 285 20.4 1968 Donnie Shanklin, Sr. 15 217 16.7 1970 Ron Jessie, Sr. 21 494 23.5 1971 Steve Conley, So. 15 279 18.6 1970 Ron Jessie, Sr. 21 212 17.7 1972 Delvin Williams, Jr. 15 257 17.1 1973 Laverne Smith, Fr. 10 117 11.7 1974 Eddic Lewis, Jr. 10 180 18.0 1975 Eric Franklin, Fr. 16 369 23.1 1976 Mike Higgins, Jr. 12 263 21.9 1977 Jimmy Little, So. 11 179 16.3 1978 Mike Higgins, Jr. 12 263 21.9 1980 Wayne Capers, Sr. 11 201 18.3 1980 Wayne Capers, Sr. 13 234 21.3 1982 Darren Green, Jr. 12 265 21.9 1983 Darren Green, Jr. 12 276 23.0 1985 Undra Lofton, So. 8 83 10.4 1986 Scott Shriner, Jr. 15 325 32.1 1989 Maurice Douglas, So. 17 326 32.1 1989 Maurice Douglas, So. 17 326 32.1 1999 Maurice Douglas, So. 17 326 32.1 1999 Maurice Douglas, So. 17 326 32.2 1999 Maurice Douglas, So. 18 451 25.1 1990 Carl Nesmith, Jr. 15 350 22.0 1991 George White, Jr. 15 350 22.0 1992 George White, Jr. 15 350 22.0 1993 Darien Green, Jr. 17 448 26.4 1995 Ashaundai Smith, Jr. 21 455 23.1 1990 Maurice Douglas, So. 17 326 32.9 2000 David Winbush, Fr. 21 454 23.0 2001 Termaine Fulton, Sr. 36 655 33.8 2002 George White, Jr. 15 359 23.9 2005 Kenny		Charlie Hoag, Jr.	10	278	
1954 Terry McIntosh, So. 9 172 19.1 1955 Bev Buller, Sr. 9 126 14.0 1956 Homer Floyd, So. 11 261 23.7 1957 Homer Floyd, Sr. 12 260 21.7 1958 Homer Floyd, Sr. 9 212 23.6 1960 John Hadl, Sr. 4 87 21.8 1961 John Hadl, Sr. 8 165 20.6 1962 Gale Sayers, Sr. 6 141 23.5 1963 Gale Sayers, Sr. 7 195 27.8 1964 Gale Sayers, Sr. 7 195 27.8 1965 Monnie Shanklin, So. 20 387 19.4 1966 Donnie Shanklin, Sr. 13 217 16.7 1967 Junior Riggins, Jr. 14 285 20.4 1968 Donnie Shanklin, Sr. 15 279 18.6 1979 Steve Conley, Sr. 12 212		Charlie Hoag, Sr.			26.4
1955 Bev Buller, Sr. 9 126 14.0 1956 Homer Floyd, So. 11 261 23.7 1957 Homer Floyd, Jr. 12 260 21.7 1958 Homer Floyd, Sr. 9 212 23.6 1959 John Hadl, Jr. 4 8.7 21.8 1961 John Hadl, Jr. 8 165 20.6 1962 Gale Sayers, So. 6 141 23.5 1963 Gale Sayers, Jr. 9 1844 20.4 20.4 20.4 20.6 2			6	220	36.7
1956 Homer Floyd, Jr. 12 260 21.7 1958 Homer Floyd, Sr. 9 212 23.6 1959 John Hadl, So. 10 296 29.6 1960 John Hadl, Jr. 4 87 21.8 1961 John Hadl, Sr. 8 165 20.6 1962 Gale Sayers, So. 6 141 23.5 1963 Gale Sayers, Sr. 7 195 27.8 1964 Gale Sayers, Sr. 7 195 27.8 1965 Mike Johnson, Sr. 10 156 156 1966 Donnie Shanklin, So. 20 387 19.4 1967 Junior Riggins, Jr. 14 285 20.4 1968 Donnie Shanklin, Sr. 13 217 16.7 1969 Steve Conley, So. 15 279 18.6 1970 Ron Jessie, Sr. 21 494 23.5 1971 Steve Conley, Sr. 12 212 17.7 1972 Delvin Williams, Jr. 15 257 17.1 1974 Eddie Lewis, Jr. 10 180 18.0 1975 Eric Franklin, Fr. 10 117 11.7 1974 Eddie Lewis, Jr. 10 180 18.0 1975 Eric Franklin, Fr. 11 214 19.5 1977 Jimmy Little, So. 11 179 16.3 1980 Wayne Capers, Sr. 11 201 18.3 1980 Wayne Capers, So. 6 124 20.7 1981 Bobby Johnson, Jr. 13 234 21.3 1982 Darren Green, Jr. 12 276 23.0 1983 Darren Green, Jr. 12 276 23.0 1985 Undra Lofton, So. 8 83 10.4 1986 Sato State Stat				126	
1958 Homer Floyd, Sr. 9 212 236 1959 John Hadl, So. 10 296 296 1960 John Hadl, Sr. 8 165 20.6 1961 John Hadl, Sr. 8 165 20.6 1962 Gale Sayers, Sr. 9 184 20.4 1964 Gale Sayers, Sr. 9 184 20.4 1965 Mike Johnson, Sr. 10 156 15.6 1966 Donnie Shanklin, So. 20 387 19.4 1967 Junior Riggins, Jr. 14 285 20.4 1968 Donnie Shanklin, Sr. 13 217 16.7 1969 Steve Conley, So. 15 279 18.6 1970 Ron Jessie, Sr. 21 494 23.5 1971 Steve Conley, Sr. 12 212 17.7 1972 Delvin Williams, Jr. 15 257 17.1 1973 Laverne Smith, Fr. 10 117 11.7 1974 Eddie Lewis, Jr. 10 180 18.0 1975 Eric Franklin, Fr. 16 369 23.1 1976 Mike Higgins, Jr. 12 263 21.9 1977 Jimmy Little, So. 11 179 16.3 1978 Mike Higgins, Jr. 12 263 21.9 1979 Wayne Capers, Fr. 11 201 18.3 1980 Wayne Capers, Fr. 11 201 18.3 1980 Wayne Capers, Fr. 13 254 21.3 1981 Bobby Johnson, Jr. 13 234 21.3 1982 Darren Green, Jr. 12 276 23.0 1983 Darren Green, Jr. 12 276 23.0 1984 Milt Garner, Fr. 19 380 20.0 1985 Undra Lofton, So. 8 83 10.4 1986 Scott Shriner, Jr. 15 282 18.8 1987 Frank Hatchett, Fr. 17 293 17.2 1988 Arnold Snell, Sr. 24 531 22.1 1989 Maurice Douglas, Jr. 21 422 20.1 1991 George White, Jr. 15 330 22.0 1992 George White, Jr. 15 330 22.0 1993 Dorian Brew, So. 11 250 22.8 1994 Mitch Bouds, Jr. 13 344 23.5 2000 David Winbush, Fr. 21 455 21.7 1998 Mitch Bouds, Jr. 18 451 25.1 1999 David Winbush, Fr. 21 455 21.7 1991 George White, Jr. 15 330 22.0 2001 Termaine Fulton, Sr. 28 430 15.4 2002 Greg Heaggans, Jr. 28 665 23.8 2003 Greg Heaggans, Jr. 28 661 22.4 2004 Greg Heaggans, Jr		Homer Floyd, So.	11	261	23.7
1959		Homer Floyd, Jr.		260	
1960		Homer Floyd, Sr.	9		
1961 John Hadl, Sr. 8 165 20.6 1962 Gale Sayers, So. 6 141 23.5 1963 Gale Sayers, Sr. 7 195 27.8 1964 Gale Sayers, Sr. 7 195 27.8 1965 Mike Johnson, Sr. 10 156 15.6 1966 Donnie Shanklin, So. 20 387 19.4 1967 Junior Riggins, Jr. 14 285 20.4 1968 Donnie Shanklin, Sr. 13 217 16.7 1969 Steve Conley, So. 15 279 18.6 1970 Ron Jessie, Sr. 21 494 23.5 1971 Steve Conley, Sr. 12 212 17.1 1972 Delvin Williams, Jr. 15 257 17.1 1973 Laverne Smith, Fr. 10 117 11.7 1974 Eddie Lewis, Jr. 10 180 18.0 1975 Eric Franklin, Fr. 10 117 11.7 1976 Mike Higgins, Fr. 11 214 19.5 1977 Jimmy Little, So. 11 179 16.3 1978 Mike Higgins, Jr. 12 263 21.9 1979 Wayne Capers, So. 6 124 20.7 1981 Bobby Johnson, Jr. 13 234 21.3 1982 Darren Green, Jr. 12 276 23.0 1985 Undra Lofton, So. 8 83 10.4 1986 Scott Shriner, Jr. 15 282 18.8 1987 Frank Hatchelt, Fr. 17 293 17.2 1988 Arnold Snell, Sr. 24 531 22.1 1989 Maurice Douglas, So. 17 326 19.2 1990 Maurice Douglas, Jr. 21 422 20.1 1991 George White, Jr. 15 330 22.0 1993 Dorian Brew, So. 11 250 22.8 1994 Ashaundai Smith, Jr. 17 448 26.4 1995 Ashaundai Smith, Jr. 17 448 26.4 1995 Ashaundai Smith, Jr. 17 448 26.4 2000 David Winbush, Fr. 21 455 21.7 1998 Mitch Bowles, Jr. 16 377 23.6 1990 Maurice Douglas, So. 17 326 19.2 2001 Termaine Fulton, Sr. 15 330 22.0 1993 Dorian Brew, So. 11 250 22.8 1994 Ashaundai Smith, Jr. 17 448 26.4 2005 Kenneth Thompson, Jr. 18 451 25.1 1997 David Winbush, Fr. 21 455 21.7 1998 Mitch Bowles, Jr. 16 377 23.6 2001 Termaine Fulton, Sr. 15 330 22.4 2002 Greg Heaggans, Sr. 5 559		John Hadl, Jr.			
1963 Gale Sayers, Jr. 9 184 20.4 1964 Gale Sayers, Sr. 7 195 27.8 1965 Mike Johnson, Sr. 10 156 1966 Donnie Shanklin, So. 20 387 19.4 1967 Junior Riggins, Jr. 14 285 20.4 1968 Donnie Shanklin, Sr. 13 217 16.7 1969 Steve Conley, So. 15 279 18.6 1970 Ron Jessie, Sr. 21 494 23.5 1971 Steve Conley, Sr. 12 212 17.7 1972 Delvin Williams, Jr. 15 257 17.1 1973 Laverne Smith, Fr. 10 117 11.7 1974 Eddie Lewis, Jr. 10 180 18.0 1975 Eric Franklin, Fr. 16 369 23.1 1976 Mike Higgins, Jr. 11 214 19.5 1977 Jimmy Little, So. 11 179 16.3 1978 Mike Higgins, Jr. 12 263 21.9 1979 Wayne Capers, Fr. 11 201 18.3 1980 Wayne Capers, So. 6 124 20.7 1981 Bobby Johnson, Jr. 13 234 21.3 1982 Darren Green, Jr. 12 276 276 1983 Darren Green, Jr. 12 276 276 1984 Milt Garner, Fr. 19 380 20.0 1985 Undra Lofton, So. 8 83 10.4 1986 Scott Shriner, Jr. 15 282 18.8 1987 Frank Hatchett, Fr. 17 293 17.2 1988 Arnold Snell, Sr. 24 531 22.1 1989 Maurice Douglas, Jr. 12 422 20.1 1990 George White, Jr. 15 330 22.0 1993 Dorian Brew, So. 11 250 22.8 1994 Ashaundal Smith, Jr. 17 488 26.4 1995 Ashaundal Smith, Jr. 17 488 26.4 1996 Eric Vann, Jr. 18 451 25.1 1997 David Winbush, Fr. 21 455 21.7 1998 Mitch Bowles, Jr. 16 377 23.6 1999 George White, Jr. 15 331 22.4 2000 David Winbush, Fr. 21 455 21.7 1998 Mitch Bowles, Jr. 16 377 23.6 1999 George White, Jr. 15 331 22.4 2000 Termaine Fulton, Sr. 15 331 22.4 2001 Termaine Fulton, Sr. 15 331 22.4 2002 Grey Heaggans, Sr. 15 359 23.9 2005 Kenneth Thompson, Jr. 11 246 22.4 2006 Marcus Herford, Sr. 28 430 15.4 2007 David Winbush, Fr. 21 455 21.7 2008 Pooka Williams Jr., Fr. 11 246 22	1961	John Hadl, Sr.	8	165	20.6
1964 Gale Sayers, Sr. 7 195 27.8 1965 Mike Johnson, Sr. 10 156 15.6 1966 Donnie Shanklin, So. 20 387 19.4 1967 Junior Riggins, Jr. 14 285 20.4 1968 Donnie Shanklin, Sr. 13 217 16.7 1969 Steve Conley, So. 15 279 18.6 1970 Ron Jessie, Sr. 21 494 23.5 1971 Steve Conley, Sr. 12 212 17.7 1972 Delvin Williams, Jr. 15 257 17.1 1973 Laverne Smith, Fr. 10 117 11.7 1974 Eddie Lewis, Jr. 10 180 18.0 1975 Eric Franklin, Fr. 16 369 23.1 1976 Mike Higgins, Jr. 11 214 19.5 1977 Jimmy Little, So. 11 179 16.3 1978 Mike Higgins, Jr. 12	1962	Gale Sayers, So.			
1965 Mike Johnson, Sr. 10 156 15.6 1966 Donnie Shanklin, So. 20 387 19.4 1967 Junior Riggins, Jr. 14 285 20.4 1968 Donnie Shanklin, Sr. 13 217 16.7 16.9 Steve Conley, So. 15 279 18.6 1970 Ron Jessie, Sr. 21 494 23.5 1971 Steve Conley, Sr. 12 212 17.7 1972 Delvin Williams, Jr. 15 257 17.1 1973 Laverne Smith, Fr. 10 117 11.7 11.7 1974 Eddie Lewis, Jr. 10 180 18.0 1975 Eric Franklin, Fr. 16 369 23.1 1976 Mike Higgins, Fr. 11 214 19.5 1977 Jimmy Little, So. 11 179 16.3 1978 Mike Higgins, Jr. 12 263 21.9 1979 Wayne Capers, Fr. 11 201 18.3 1980 Wayne Capers, So. 6 124 20.7 1981 Bobby Johnson, Jr. 13 234 21.3 1982 Darren Green, Jr. 12 276 23.0 1983 Darren Green, Sr. 13 254 19.5 1984 Milt Garner, Fr. 19 380 20.0 1985 Undra Lofton, So. 8 83 10.4 1986 Scott Shriner, Jr. 15 282 18.8 1987 Frank Hatchett, Fr. 17 293 17.2 1989 Maurice Douglas, Jr. 21 22 20.1 1991 George White, So. 15 263 17.5 1992 George White, So. 15 263 17.5 1992 George White, Jr. 15 330 22.0 1993 Dorlan Brew, So. 11 250 22.8 1994 Ashaundal Smith, Jr. 17 448 26.4 1995 Ashaundal Smith, Jr. 17 448 26.4 20.1 1995 Ashaundal Smith, Jr. 21 485 21.7 1998 Mitch Bowles, Jr. 21 485 23.7 200 David Winbush, Fr. 21 485 23.7 200 Greg Heaggans, So. 28 691 24.7 200 200 Marcus Herford, So. 29 757 26.1 200 200 Marcus Herford, So. 29 757 26.1 200 200 Marcus Herford, So. 29 757 26.1 200					
1966 Donnie Shanklin, So. 20 387 19.4 1967 Junior Riggins, Jr. 14 285 20.4 1968 Donnie Shanklin, Sr. 13 217 16.7 1969 Steve Conley, So. 15 279 18.6 1970 Ron Jessie, Sr. 21 494 23.5 1971 Steve Conley, Sr. 12 212 17.7 1972 Delvin Williams, Jr. 15 257 17.1 1973 Laverne Smith, Fr. 10 117 11.7 1974 Eddie Lewis, Jr. 10 180 18.0 1975 Eric Franklin, Fr. 16 369 23.1 1976 Mike Higgins, Jr. 12 263 21.9 1977 Jimmy Little, So. 11 179 16.3 1978 Mike Higgins, Jr. 12 263 21.9 1979 Wayne Capers, Fr. 11 201 18.3 1980 Wayne Capers, So. 6			/ 10	156	
1968 Donnie Shanklin, Sr. 13 217 16.7 1969 Steve Conley, So. 15 279 18.6 1970 Ron Jessie, Sr. 21 494 23.5 1971 Steve Conley, Sr. 12 212 17.7 1972 Delvin Williams, Jr. 15 257 17.1 1973 Laverne Smith, Fr. 10 117 11.7 1974 Eddie Lewis, Jr. 10 180 18.0 18.0 1975 Eric Franklin, Fr. 16 369 23.1 1976 Mike Higgins, Fr. 11 214 19.5 1977 Jimmy Little, So. 11 179 16.3 1978 Mike Higgins, Jr. 12 263 21.9 1979 Wayne Capers, Fr. 11 201 18.3 1980 Wayne Capers, Fr. 11 201 18.3 1980 Wayne Capers, So. 6 124 20.7 1981 Bobby Johnson, Jr. 13 234 21.3 1982 Darren Green, Jr. 12 276 23.0 1983 Darren Green, Sr. 13 254 19.5 1984 Milt Garner, Fr. 19 380 20.0 1985 Undra Lofton, So. 8 83 10.4 1986 Scott Shriner, Jr. 15 282 18.8 1987 Frank Hatchett, Fr. 17 293 17.2 1988 Arnold Snell, Sr. 24 531 22.1 1989 Maurice Douglas, So. 17 326 19.2 1991 George White, Jr. 15 330 22.0 1993 Dorian Brew, So. 11 250 22.8 1994 Ashaundal Smith, Jr. 17 448 26.4 1995 Ashaundal Smith, Jr. 17 448 26.4 1995 Ashaundal Smith, Jr. 17 448 25.1 1996 Eric Vann, Jr. 18 451 251 251 200 200 200 David Winbush, Fr. 21 455 21.7 1998 Mitch Bowles, Jr. 16 377 23.6 22.0 200 Greg Heaggans, Sr. 15 330 22.0 200 David Winbush, Fr. 21 484 23.0 200 200 200 200 200 200 200 200 200 20		Donnie Shanklin, So.	20	387	19.4
1969 Steve Conley, So. 15 279 18.6 1970 Ron Jessie, Sr. 21 494 23.5 1971 Steve Conley, Sr. 12 212 17.7 1972 Delvin Williams, Jr. 15 257 17.1 1973 Laverne Smith, Fr. 10 117 11.7 1974 Eddie Lewis, Jr. 10 180 18.0 18.0 1975 Eric Franklin, Fr. 16 369 23.1 1976 Mike Higgins, Fr. 11 214 19.5 1977 Jimmy Little, So. 11 179 16.3 1978 Mike Higgins, Jr. 12 263 21.9 1979 Wayne Capers, Fr. 11 201 18.3 1980 Wayne Capers, So. 6 124 20.7 1981 Bobby Johnson, Jr. 13 234 21.3 1982 Darren Green, Jr. 12 276 23.0 1983 Darren Green, Jr. 12 276 23.0 1984 Milt Garner, Fr. 19 380 20.0 1985 Undra Lofton, So. 8 83 10.4 1986 Scott Shriner, Jr. 15 282 18.8 1987 Frank Hatchett, Fr. 17 293 17.2 1988 Arnold Snell, Sr. 24 531 22.1 1989 Maurice Douglas, So. 17 326 19.2 1990 Maurice Douglas, Jr. 21 422 20.1 1991 George White, Jr. 15 330 22.0 1992 George White, Jr. 15 330 22.0 1993 Dorian Brew, So. 11 250 22.8 1995 Ashaundal Smith, Jr. 17 448 26.4 1995 Ashaundal Smith, Jr. 17 448 26.4 1995 Ashaundal Smith, Jr. 21 455 21.7 1998 Mitch Bowles, Jr. 21 455 21.7 1998 Mitch Bowles, Jr. 21 484 23.0 20.0 20.0 David Winbush, Fr. 21 485 23.9 20.0 20.0 David Winbush, Fr. 21 484 23.0 20.0 20.0 David Winbush, Fr. 21 484 23.0 20.0 20.0 David Winbush, Fr. 21 484 23.0 20.0		Junior Riggins, Jr.	14	285	
1970 Ron Jessie, Sr. 21 494 23.5 1971 Steve Conley, Sr. 12 212 17.7 1972 Delvin Williams, Jr. 15 257 17.1 1973 Laverne Smith, Fr. 10 180 18.0 1975 Eric Franklin, Fr. 16 369 23.1 1976 Mike Higgins, Fr. 11 214 19.5 1977 Jimmy Little, So. 11 179 16.3 1978 Mike Higgins, Jr. 12 263 21.9 1979 Wayne Capers, Fr. 11 201 18.3 1980 Wayne Capers, So. 6 124 20.7 1981 Bobby Johnson, Jr. 13 234 21.3 1982 Darren Green, Jr. 12 276 23.0 1981 Bobby Johnson, Jr. 13 254 19.5 1982 Darren Green, Jr. 12 276 23.0 1983 Darren Green, Jr. 19		Donnie Shanklin, Sr.	13 15	21/	
1971 Steve Conley, Sr. 12 212 17.7 1972 Delvin Williams, Jr. 15 257 17.1 1973 Laverne Smith, Fr. 10 117 11.7 1974 Eddie Lewis, Jr. 10 180 18.0 1975 Eric Franklin, Fr. 16 369 23.1 1976 Mike Higgins, Fr. 11 214 19.5 1977 Jimmy Little, So. 11 179 16.3 1978 Mike Higgins, Jr. 12 263 21.9 1979 Wayne Capers, Fr. 11 201 18.3 1980 Wayne Capers, So. 6 124 20.7 1981 Bobby Johnson, Jr. 13 234 21.3 1982 Darren Green, Jr. 12 276 23.0 1983 Darren Green, Sr. 13 254 19.5 1984 Milt Garner, Fr. 19 380 20.0 1985 Undra Lofton, So. 8 <t< td=""><td></td><td></td><td><u>13</u></td><td></td><td></td></t<>			<u>13</u>		
1973 Laverne Smith, Fr. 10 117 11.7 1974 Eddie Lewis, Jr. 10 180 18.0 1975 Eric Franklin, Fr. 16 369 23.1 1976 Mike Higgins, Fr. 11 214 19.5 1977 Jimmy Little, So. 11 179 16.3 1978 Mike Higgins, Jr. 12 263 21.9 1979 Wayne Capers, Fr. 11 201 18.3 1980 Wayne Capers, So. 6 124 20.7 1981 Bobby Johnson, Jr. 13 234 21.3 1982 Darren Green, Jr. 12 276 23.0 1983 Darren Green, Jr. 13 254 19.5 1984 Milt Garner, Fr. 19 380 20.0 1985 Undra Lofton, So. 8 83 10.4 1986 Scott Shriner, Jr. 15 282 18.8 1987 Frank Hatchett, Fr. 17 <td< td=""><td>1971</td><td>Steve Conley, Sr.</td><td>12</td><td>212</td><td>17.7</td></td<>	1971	Steve Conley, Sr.	12	212	17.7
1974 Eddie Lewis, Jr. 10 180 18.0 1975 Eric Franklin, Fr. 16 369 23.1 1976 Mike Higgins, Fr. 11 214 19.5 1977 Jimmy Little, So. 11 179 16.3 1978 Mike Higgins, Jr. 12 263 21.9 1979 Wayne Capers, Fr. 11 201 18.3 1980 Wayne Capers, So. 6 124 20.7 1981 Bobby Johnson, Jr. 13 234 21.3 1982 Darren Green, Jr. 12 276 23.0 1983 Darren Green, Jr. 13 254 19.5 1984 Milt Garner, Fr. 19 380 20.0 1985 Undra Lofton, So. 8 83 10.4 1986 Scott Shriner, Jr. 15 282 18.8 1987 Frank Hatchett, Fr. 17 293 17.2 1988 Arnold Snell, Sr. 24		Delvin Williams, Jr.			
1975 Eric Franklin, Fr. 16 369 23.1 1976 Mike Higgins, Fr. 11 214 19.5 1977 Jimmy Little, So. 11 179 16.3 1978 Mike Higgins, Jr. 12 263 21.9 1979 Wayne Capers, So. 6 124 20.7 1981 Bobby Johnson, Jr. 13 234 21.3 1982 Darren Green, Jr. 12 276 23.0 1983 Darren Green, Sr. 13 254 19.5 1984 Milt Garner, Fr. 19 380 20.0 1985 Undra Lofton, So. 8 83 10.4 1986 Scott Shriner, Jr. 15 282 18.8 1987 Frank Hatchett, Fr. 17 293 17.2 1988 Arnold Snell, Sr. 24 531 22.1 1989 Maurice Douglas, Jr. 21 422 20.1 1991 George White, So. 15		Laverne Smith, Fr.	10		
1976 Mike Higgins, Fr. 11 214 19.5 1977 Jimmy Little, So. 11 179 16.3 1978 Mike Higgins, Jr. 12 263 21.9 1979 Wayne Capers, Fr. 11 201 18.3 1980 Wayne Capers, So. 6 124 20.7 1981 Bobby Johnson, Jr. 13 234 21.3 1982 Darren Green, Jr. 12 276 23.0 1983 Darren Green, Sr. 13 254 19.5 1984 Milt Garner, Fr. 19 380 20.0 1985 Undra Lofton, So. 8 83 10.4 1986 Scott Shriner, Jr. 15 282 18.8 1987 Frank Hatchett, Fr. 17 293 172 1988 Arnold Snell, Sr. 24 531 22.1 1989 Maurice Douglas, Jr. 21 422 20.1 1991 George White, Jr. 15 <t< td=""><td></td><td></td><td></td><td></td><td></td></t<>					
1977 Jimmy Little, So. 11 179 16.3 1978 Mike Higgins, Jr. 12 263 21.9 1979 Wayne Capers, Fr. 11 201 18.3 1980 Wayne Capers, So. 6 124 20.7 1981 Bobby Johnson, Jr. 13 234 21.3 1982 Darren Green, Jr. 12 276 23.0 1983 Darren Green, Sr. 13 254 19.5 1984 Milt Garner, Fr. 19 380 20.0 1985 Undra Lofton, So. 8 83 10.4 1986 Scott Shriner, Jr. 15 282 18.8 1987 Frank Hatchett, Fr. 17 293 17.2 1988 Arnold Snell, Sr. 24 531 22.1 1989 Maurice Douglas, Jr. 21 422 20.1 1991 George White, So. 15 263 17.5 1992 George White, So. 15 <	1976		11	214	19.5
1979 Wayne Capers, Fr. 11 201 18.3 1980 Wayne Capers, So. 6 124 20.7 1981 Bobby Johnson, Jr. 13 234 21.3 1982 Darren Green, Jr. 12 276 23.0 1983 Darren Green, Sr. 13 254 19.5 1984 Milt Garner, Fr. 19 380 20.0 1985 Undra Lofton, So. 8 83 10.4 1986 Scott Shriner, Jr. 15 282 18.8 1987 Frank Hatchett, Fr. 17 293 17.2 1988 Arnold Snell, Sr. 24 531 22.1 1989 Maurice Douglas, Jr. 21 422 20.1 1991 George White, So. 15 263 17.5 1992 George White, So. 15 263 17.5 1991 George White, So. 11 250 22.8 1994 Ashaundai Smith, Jr. 17		Jimmy Little, So.		179	16.3
1980 Wayne Capers, So. 6 124 20.7 1981 Bobby Johnson, Jr. 13 234 21.3 1982 Darren Green, Jr. 12 276 23.0 1983 Darren Green, Jr. 13 254 19.5 1984 Milt Garner, Fr. 19 380 20.0 1985 Undra Lofton, So. 8 83 10.4 1986 Scott Shriner, Jr. 15 282 18.8 1987 Frank Hatchett, Fr. 17 293 17.2 1988 Arnold Snell, Sr. 24 531 22.1 1989 Maurice Douglas, Jr. 21 422 20.1 1990 Maurice Douglas, Jr. 21 422 20.1 1991 George White, So. 15 263 17.5 1991 George White, So. 15 263 17.5 1992 George White, Jr. 15 330 22.0 1993 Dorian Brew, So. 11					
1981 Bobby Johnson, Jr. 13 234 21.3 1982 Darren Green, Jr. 12 276 23.0 1983 Darren Green, Sr. 13 254 19.5 1984 Milt Garner, Fr. 19 380 20.0 1985 Undra Lofton, So. 8 83 10.4 1986 Scott Shriner, Jr. 15 282 18.8 1987 Frank Hatchett, Fr. 17 293 17.2 1988 Arnold Snell, Sr. 24 531 22.1 1989 Maurice Douglas, So. 17 326 19.2 1990 Maurice Douglas, Jr. 21 422 20.1 1991 George White, So. 15 263 17.5 1992 George White, So. 15 263 17.5 1993 Dorian Brew, So. 11 250 22.8 1994 Ashaundai Smith, Jr. 17 448 26.4 1995 Ashaundai Smith, Sr. 15	1980			124	
1982 Darren Green, Jr. 12 276 23.0 1983 Darren Green, Sr. 13 254 19.5 1984 Milt Garner, Fr. 19 380 20.0 1985 Undra Lofton, So. 8 83 10.4 1986 Scott Shriner, Jr. 15 282 18.8 1987 Frank Hatchett, Fr. 17 293 17.2 1988 Arnold Snell, Sr. 24 531 22.1 1989 Maurice Douglas, Jr. 21 422 20.1 1991 George White, So. 15 263 17.5 1991 George White, So. 15 263 17.5 1992 George White, So. 11 250 22.8 1993 Dorian Brew, So. 11 250 22.8 1994 Ashaundai Smith, Jr. 17 448 26.4 1995 Ashaundai Smith, Sr. 15 340 22.7 1996 Eric Vann, Jr. 18		Bobby Johnson, Jr.	13	234	
1984 Milt Garner, Fr. 19 380 20.0 1985 Undra Lofton, So. 8 83 10.4 1986 Scott Shriner, Jr. 15 282 18.8 1987 Frank Hatchett, Fr. 17 293 17.2 1988 Arnold Snell, Sr. 24 551 22.1 1989 Maurice Douglas, Jr. 21 422 20.1 1990 Maurice Douglas, Jr. 21 422 20.1 1991 George White, So. 15 263 17.5 1992 George White, Jr. 15 330 22.0 1993 Dorian Brew, So. 11 250 22.8 1994 Ashaundai Smith, Jr. 17 448 26.4 1995 Ashaundai Smith, Jr. 17 448 26.4 1995 Eric Vann, Jr. 18 451 25.1 1996 Eric Vann, Jr. 18 451 25.1 1997 David Winbush, Fr. 21		Darren Green, Jr.		276	
1985 Undra Lofton, So. 8 83 10.4 1986 Scott Shriner, Jr. 15 282 18.8 1987 Frank Hatchett, Fr. 17 293 17.2 1988 Arnold Snell, Sr. 24 531 22.1 1989 Maurice Douglas, So. 17 326 19.2 1990 Maurice Douglas, Jr. 21 422 20.1 1991 George White, So. 15 263 17.5 1992 George White, Jr. 15 330 22.0 1993 Dorian Brew, So. 11 250 22.8 1994 Ashaundai Smith, Jr. 17 448 26.4 1995 Ashaundai Smith, Jr. 17 448 26.4 1995 Ashaundai Smith, Jr. 18 451 25.1 1997 David Winbush, Fr. 21 455 21.7 1998 Mitch Bowles, Jr. 16 377 23.6 1997 David Winbush, Sr. 9 </td <td></td> <td></td> <td></td> <td>254</td> <td></td>				254	
1986 Scott Shriner, Jr. 15 282 18.8 1987 Frank Hatchett, Fr. 17 293 17.2 1988 Arnold Snell, Sr. 24 531 22.1 1989 Maurice Douglas, So. 17 326 19.2 1990 Maurice Douglas, Jr. 21 422 20.1 1991 George White, So. 15 263 17.5 1992 George White, Jr. 15 330 22.0 1993 Dorian Brew, So. 11 250 22.8 1994 Ashaundai Smith, Jr. 17 448 26.4 1995 Ashaundai Smith, Jr. 15 340 22.7 1996 Eric Vann, Jr. 18 451 251 1997 David Winbush, Fr. 21 455 21.7 1998 Mitch Bowles, Jr. 16 377 23.6 1999 Carl Nesmith, Jr. 21 484 23.0 2001 Termaine Fulton, Sr. 15 <td></td> <td>Undra Lofton So</td> <td></td> <td></td> <td></td>		Undra Lofton So			
1988 Arnold Snell, Sr. 24 531 22.1 1989 Maurice Douglas, So. 17 326 19.2 1990 Maurice Douglas, Jr. 21 422 20.1 1991 George White, So. 15 263 17.5 1992 George White, Jr. 15 330 22.0 1993 Dorian Brew, So. 11 250 22.8 1994 Ashaundai Smith, Jr. 17 448 26.4 1995 Ashaundai Smith, Sr. 15 340 22.7 1996 Eric Vann, Jr. 18 451 25.1 1997 David Winbush, Fr. 21 455 21.7 1998 Mitch Bowles, Jr. 16 377 23.6 1999 Carl Nesmith, Jr. 21 484 23.0 2000 David Winbush, Sr. 9 196 21.8 2001 Termaine Fulton, Sr. 15 331 22.4 2000 David Winbush, Sr. 9	1986	Scott Shriner, Jr.	15	282	
1989 Maurice Douglas, So. 17 326 19.2 1990 Maurice Douglas, Jr. 21 422 20.1 1991 George White, So. 15 263 17.5 1992 George White, So. 11 250 22.0 1993 Dorian Brew, So. 11 250 22.8 1994 Ashaundai Smith, Jr. 17 448 26.4 1995 Ashaundai Smith, Sr. 15 340 22.7 1996 Eric Vann, Jr. 18 451 25.1 1997 David Winbush, Fr. 21 455 21.7 1998 Mitch Bowles, Jr. 16 377 23.6 2000 David Winbush, Sr. 21 484 23.0 2000 David Winbush, Sr. 9 196 21.8 2000 Carl Nesmith, Jr. 21 484 23.0 2000 David Winbush, Sr. 9 196 21.8 2001 Termaine Fulton, Sr. 15				293	
1990 Maurice Douglas, Jr. 21 422 20.1 1991 George White, So. 15 263 17.5 1992 George White, Jr. 15 330 22.0 1993 Dorian Brew, So. 11 250 22.8 1994 Ashaundai Smith, Jr. 17 448 26.4 1995 Ashaundai Smith, Sr. 15 340 22.7 1996 Eric Vann, Jr. 18 451 25.1 1997 David Winbush, Fr. 21 455 21.7 1998 Mitch Bowles, Jr. 16 377 23.6 1999 Carl Nesmith, Jr. 21 484 23.0 2000 David Winbush, Sr. 9 196 21.8 2001 Termaine Fulton, Sr. 15 331 22.4 2002 Greg Heaggans, So. 28 691 24.7 2003 Greg Heaggans, Sr. 15 359 23.8 2004 Greg Heaggans, Sr. 15			24	531	
1991 George White, So. 15 263 17.5 1992 George White, Jr. 15 330 22.0 1993 Dorian Brew, So. 11 250 22.8 1994 Ashaundai Smith, Jr. 17 448 26.4 1995 Ashaundai Smith, Jr. 15 340 22.7 1996 Eric Vann, Jr. 18 451 25.1 1997 David Winbush, Fr. 21 455 21.7 1998 Mitch Bowles, Jr. 16 377 23.6 1999 Carl Nesmith, Jr. 21 484 23.0 2000 David Winbush, Sr. 9 196 21.8 2001 Termaine Fulton, Sr. 15 331 22.4 2002 Greg Heaggans, So. 28 691 24.7 2003 Greg Heaggans, Sr. 15 359 23.8 2004 Greg Heaggans, Sr. 15 359 23.9 2005 Kenneth Thompson, Jr. 11		Maurice Douglas, 50.			
1993 Dorian Brew, So. 11 250 22.8 1994 Ashaundai Smith, Jr. 17 448 26.4 1995 Ashaundai Smith, Jr. 15 340 22.7 1996 Eric Vann, Jr. 18 451 25.1 1997 David Winbush, Fr. 21 455 21.7 1998 Mitch Bowles, Jr. 16 377 23.6 1999 Carl Nesmith, Jr. 21 484 23.0 2000 David Winbush, Sr. 9 196 21.8 2001 Termaine Fulton, Sr. 15 331 22.4 2002 Greg Heaggans, Sr. 15 331 22.4 2002 Greg Heaggans, Jr. 28 665 23.8 2004 Greg Heaggans, Jr. 28 665 23.8 2005 Kenneth Thompson, Jr. 11 246 22.4 2006 Marcus Herford, So. 29 757 26.1 2007 Marcus Herford, Sr. 28<	1991	George White, So.	15	263	
1994 Ashaundai Smith, Jr. 17 448 26.4 1995 Ashaundai Smith, Sr. 15 340 22.7 1996 Eric Vann, Jr. 18 451 25.1 1997 David Winbush, Fr. 21 455 21.7 1998 Mitch Bowles, Jr. 16 377 23.6 1999 Carl Nesmith, Jr. 21 484 23.0 2000 David Winbush, Sr. 9 196 21.8 2001 Termaine Fulton, Sr. 15 331 22.4 2002 Greg Heaggans, Sr. 15 331 22.4 2003 Greg Heaggans, Jr. 28 665 23.8 2004 Greg Heaggans, Sr. 15 359 23.9 2005 Kenneth Thompson, Jr. 11 246 22.4 2006 Marcus Herford, So. 29 757 26.1 2007 Marcus Herford, Jr. 31 888 28.6 2008 Marcus Herford, Sr.		George White, Jr.	15	330	22.0
1995 Ashaundai Smith, Sr. 15 340 22.7 1996 Eric Vann, Jr. 18 451 25.1 1997 David Winbush, Fr. 21 455 21.7 1998 Mitch Bowles, Jr. 16 377 23.6 1999 Carl Nesmith, Jr. 21 484 23.0 2000 David Winbush, Sr. 9 196 21.8 2001 Termaine Fulton, Sr. 15 331 22.4 2002 Greg Heaggans, Sr. 15 331 22.4 2003 Greg Heaggans, Sr. 15 359 23.8 2004 Greg Heaggans, Sr. 15 359 23.9 2005 Kenneth Thompson, Jr. 11 246 22.4 2006 Marcus Herford, So. 29 757 26.1 2007 Marcus Herford, Jr. 31 888 28.6 2008 Marcus Herford, Sr. 28 430 15.4 2009 Dezmon Briscoe, Jr. 1			 17	250	22.8
1996 Eric Vann, Jr. 18 451 251 1997 David Winbush, Fr. 21 455 21.7 1998 Mitch Bowles, Jr. 16 377 23.6 1999 Carl Nesmith, Jr. 21 484 23.0 2000 David Winbush, Sr. 9 196 21.8 2001 Termaine Fulton, Sr. 15 331 22.4 2002 Greg Heaggans, So. 28 691 24.7 2003 Greg Heaggans, Jr. 28 665 23.8 2004 Greg Heaggans, Sr. 15 359 23.9 2004 Greg Heaggans, Sr. 15 359 23.9 2004 Greg Heaggans, Sr. 15 359 23.9 2005 Kenneth Thompson, Jr. 11 246 22.4 2006 Marcus Herford, So. 29 757 26.1 2007 Marcus Herford, Sr. 28 430 15.4 2009 Dezmon Briscoe, Jr. 19 <td></td> <td></td> <td>15</td> <td></td> <td>22.7</td>			15		22.7
1998 Mitch Bowles, Jr. 16 377 23.6 1999 Carl Nesmith, Jr. 21 484 23.0 2000 David Winbush, Sr. 9 196 21.8 2001 Termaine Fulton, Sr. 15 331 22.4 2002 Greg Heaggans, So. 28 691 24.7 2003 Greg Heaggans, Jr. 28 665 23.8 2004 Greg Heaggans, Sr. 15 359 23.9 2005 Kenneth Thompson, Jr. 11 246 22.4 2006 Marcus Herford, So. 29 757 26.1 2007 Marcus Herford, Jr. 31 888 28.6 2008 Marcus Herford, Sr. 28 430 15.4 2009 Dezmon Briscoe, Jr. 19 432 22.7 2010 D.J. Beshears, So. 36 922 25.6 2011 D.J. Beshears, Jr. 49 1,014 20.7 2012 Tre Parmalee, Fr. <t< td=""><td></td><td>Eric Vann, Jr.</td><td>18</td><td></td><td>25.1</td></t<>		Eric Vann, Jr.	18		25.1
1999 Carl Nesmith, Jr. 21 484 23.0 2000 David Winbush, Sr. 9 196 21.8 2001 Termaine Fulton, Sr. 15 331 22.4 2002 Greg Heaggans, So. 28 691 24.7 2003 Greg Heaggans, Sr. 15 359 23.9 2004 Greg Heaggans, Sr. 15 359 23.9 2005 Kenneth Thompson, Jr. 11 246 22.4 2006 Marcus Herford, So. 29 757 26.1 2007 Marcus Herford, Jr. 31 888 28.6 2008 Marcus Herford, Sr. 28 430 15.4 2009 Dezmon Briscoe, Jr. 19 432 22.7 2010 D.J. Beshears, So. 36 922 25.6 2011 D.J. Beshears, So. 36 922 25.6 2012 Tre' Parmalee, Fr. 13 260 20.0 2013 JaCorey Shepherd, Jr.		David Winbush, Fr.	21	455	21.7
2000 David Winbush, Sr. 9 196 21.8 2001 Termaine Fulton, Sr. 15 331 22.4 2002 Greg Heaggans, So. 28 691 24.7 2003 Greg Heaggans, Jr. 28 665 23.8 2004 Greg Heaggans, Sr. 15 359 23.9 2005 Kenneth Thompson, Jr. 11 246 22.4 2006 Marcus Herford, So. 29 757 26.1 2007 Marcus Herford, Jr. 31 888 28.6 2008 Marcus Herford, Sr. 28 430 15.4 2009 Dezmon Briscoe, Jr. 19 432 22.7 2010 D.J. Beshears, So. 36 922 25.6 2011 D.J. Beshears, Jr. 49 1,014 20.7 2012 Tre' Parmalee, Fr. 13 260 20.0 2013 JaCorey Shepherd, Jr. 24 547 22.8 2014 JaCorey Shepherd, Sr.				377	
2001 Termaine Fulton, Sr. 15 331 22.4 2002 Greg Heaggans, So. 28 691 24.7 2003 Greg Heaggans, Jr. 28 665 23.8 2004 Greg Heaggans, Jr. 15 359 23.9 2005 Kenneth Thompson, Jr. 11 246 22.4 2006 Marcus Herford, So. 29 757 26.1 2007 Marcus Herford, Jr. 31 888 28.6 2008 Marcus Herford, Sr. 28 430 15.4 2009 Dezmon Briscoe, Jr. 19 432 22.7 2010 D.J. Beshears, So. 36 922 25.6 2011 D.J. Beshears, Jr. 49 1,014 20.7 2012 Tre' Parmalee, Fr. 13 260 20.0 2013 JaCorey Shepherd, Jr. 24 547 22.8 2014 JaCorey Shepherd, Sr. 37 773 20.9 2015 Ryan Schadler, RFr.					
2003 Greg Heaggans, Jr. 28 665 23.8 2004 Greg Heaggans, Sr. 15 359 23.9 2005 Kenneth Thompson, Jr. 11 246 22.4 2006 Marcus Herford, So. 29 757 26.1 2007 Marcus Herford, Jr. 31 888 28.6 2008 Marcus Herford, Sr. 28 430 15.4 2009 Dezmon Briscoe, Jr. 19 432 22.7 2010 D.J. Beshears, So. 36 922 25.6 2011 D.J. Beshears, Jr. 49 1,014 20.7 2012 Tre' Parmalee, Fr. 13 260 20.0 2013 JaCorey Shepherd, Jr. 24 547 22.8 2014 JaCorey Shepherd, Jr. 37 773 20.9 2015 Ryan Schadler, RFr. 33 750 22.7 2016 LaQuvionte Gonzalez, Jr. 28 601 21.5 2017 Ryan Schadler, Jr.<		Termaine Fulton, Sr.	15	331	22.4
2004 Greg Heaggans, Sr. 15 359 23.9 2005 Kenneth Thompson, Jr. 11 246 22.4 2006 Marcus Herford, So. 29 757 26.1 2007 Marcus Herford, Jr. 31 888 28.6 2008 Marcus Herford, Sr. 28 430 15.4 2009 Dezmon Briscoe, Jr. 19 432 22.7 2010 D.J. Beshears, So. 36 922 25.6 2011 D.J. Beshears, Jr. 49 1,014 20.7 2012 Tre' Parmalee, Fr. 13 260 20.0 2013 JaCorey Shepherd, Jr. 24 547 22.8 2014 JaCorey Shepherd, Jr. 33 750 22.7 2015 Ryan Schadler, RFr. 33 750 22.7 2016 LaQuvionte Gonzalez, Jr. 28 601 21.5 2017 Ryan Schadler, Jr. 25 562 22.5 2018 Pooka Williams Jr.,					
2005 Kenneth Thompson, Jr. 11 246 22.4 2006 Marcus Herford, So. 29 757 26.1 2007 Marcus Herford, Jr. 31 888 28.6 2008 Marcus Herford, Sr. 28 430 15.4 2009 Dezmon Briscoe, Jr. 19 432 22.7 2010 D.J. Beshears, So. 36 922 25.6 2011 D.J. Beshears, Jr. 49 1,014 20.7 2012 Tre Parmalee, Fr. 13 260 20.0 2013 JaCorey Shepherd, Jr. 24 547 22.8 2014 JaCorey Shepherd, Sr. 37 773 20.9 2015 Ryan Schadler, RFr. 33 750 22.7 2016 LaQuvionte Gonzalez, Jr. 28 601 21.5 2018 Pooka Williams Jr., Fr. 11 246 22.4 2019 Jamahl Horne, Fr. 20 442 22.1 2020 Kenny Logan Jr.,					23.8
2006 Marcus Herford, So. 29 757 26.1 2007 Marcus Herford, Jr. 31 888 28.6 2008 Marcus Herford, Sr. 28 430 15.4 2009 Dezmon Briscoe, Jr. 19 432 22.7 2010 D.J. Beshears, So. 36 922 25.6 2011 D.J. Beshears, Jr. 49 1,014 20.7 2012 Tre' Parmalee, Fr. 13 260 20.0 2013 JaCorey Shepherd, Jr. 24 547 22.8 2014 JaCorey Shepherd, Sr. 37 773 20.9 2015 Ryan Schadler, RFr. 33 750 22.7 2016 LaQuvionte Gonzalez, Jr. 28 601 21.5 2017 Ryan Schadler, Jr. 25 562 22.5 2018 Pooka Williams Jr., Fr. 11 246 22.4 2019 Jamahl Horne, Fr. 20 442 22.1 2020 Kenny Logan Jr., F				246	
2007 Marcus Herford, Jr. 31 888 28.6 2008 Marcus Herford, Sr. 28 430 15.4 2009 Dezmon Briscoe, Jr. 19 432 22.7 2010 D.J. Beshears, So. 36 922 25.6 2011 D.J. Beshears, Jr. 49 1,014 20.7 2012 Tre' Parmalee, Fr. 13 260 20.0 2013 JaCorey Shepherd, Jr. 24 547 22.8 2014 JaCorey Shepherd, Sr. 37 773 20.9 2015 Ryan Schadler, RFr. 33 750 22.7 2016 LaQuvionte Gonzalez, Jr. 28 601 21.5 2017 Ryan Schadler, Jr. 25 562 22.5 2018 Pooka Williams Jr., Fr. 11 246 22.4 2019 Jamahl Horne, Fr. 20 442 22.1 2020 Kenny Logan Jr., Fr. 13 345 26.5 2021 Kenny Logan Jr.,		Marcus Herford, So.			
2009 Dezmon Briscoe, Jr. 19 432 22.7 2010 D.J. Beshears, So. 36 922 25.6 2011 D.J. Beshears, Jr. 49 1,014 20.7 2012 Tre' Parmalee, Fr. 13 260 20.0 2013 JaCorey Shepherd, Jr. 24 547 22.8 2014 JaCorey Shepherd, Sr. 37 773 20.9 2015 Ryan Schadler, RFr. 33 750 22.7 2016 LaQuvionte Gonzalez, Jr. 28 601 21.5 2017 Ryan Schadler, Jr. 25 562 22.5 2018 Pooka Williams Jr., Fr. 11 246 22.4 2019 Jamah Horne, Fr. 20 442 22.1 2020 Kenny Logan Jr., Fr. 13 345 26.5 2021 Kenny Logan Jr., So. 15 419 27.9		Marcus Herford, Jr.		888	
2010 D.J. Beshears, So. 36 922 25.6 2011 D.J. Beshears, Jr. 49 1,014 20.7 2012 Tre' Parmalee, Fr. 13 260 20.0 2013 JaCorey Shepherd, Jr. 24 547 22.8 2014 JaCorey Shepherd, Jr. 37 773 20.9 2015 Ryan Schadler, RFr. 33 750 22.7 2016 LaQuvionte Gonzalez, Jr. 28 601 21.5 2017 Ryan Schadler, Jr. 25 562 22.5 2018 Pooka Williams Jr., Fr. 11 246 22.4 2019 Jamahl Horne, Fr. 20 442 22.1 2020 Kenny Logan Jr., Fr. 13 345 26.5 2021 Kenny Logan Jr., So. 15 419 27.9		Marcus Herford, Sr.			
2011 D.J. Beshears, Jr. 49 1,014 20.7 2012 Tre' Parmalee, Fr. 13 260 20.0 2013 JaCorey Shepherd, Jr. 24 547 22.8 2014 JaCorey Shepherd, Sr. 37 773 20.9 2015 Ryan Schadler, RFr. 33 750 22.7 2016 LaQuvionte Gonzalez, Jr. 28 601 21.5 2017 Ryan Schadler, Jr. 25 562 22.5 2018 Pooka Williams Jr., Fr. 11 246 22.4 2019 Jamahl Horne, Fr. 20 442 22.1 2020 Kenny Logan Jr., Fr. 13 345 26.5 2021 Kenny Logan Jr., So. 15 419 27.9		D I Beshears So			25.6
2012 Tre' Parmalee, Fr. 13 260 20.0 2013 JaCorey Shepherd, Jr. 24 547 22.8 2014 JaCorey Shepherd, Sr. 37 773 20.9 2015 Ryan Schadler, RFr. 33 750 22.7 2016 LaQuvionte Gonzalez, Jr. 28 601 21.5 2017 Ryan Schadler, Jr. 25 562 22.5 2018 Pooka Williams Jr., Fr. 11 246 22.4 2019 Jamahl Horne, Fr. 20 442 221 2020 Kenny Logan Jr., Fr. 13 345 26.5 2021 Kenny Logan Jr., So. 15 419 27.9	2011		49	1,014	20.7
2014 JaCorey Shepherd, Sr. 37 773 20.9 2015 Ryan Schadler, RFr. 33 750 22.7 2016 LaQuvionte Gonzalez, Jr. 28 601 21.5 2017 Ryan Schadler, Jr. 25 562 22.5 2018 Pooka Williams Jr., Fr. 11 246 22.4 2019 Jamahl Horne, Fr. 20 442 22.1 2020 Kenny Logan Jr., Fr. 13 345 26.5 2021 Kenny Logan Jr., So. 15 419 27.9		Tre' Parmalee, Fr.	13		20.0
2015 Ryan Schadler, RFr. 33 750 22.7 2016 LaQuvionte Gonzalez, Jr. 28 601 21.5 2017 Ryan Schadler, Jr. 25 562 22.5 2018 Pooka Williams Jr., Fr. 11 246 22.4 2019 Jamahl Horne, Fr. 20 442 22.1 2020 Kenny Logan Jr., Fr. 13 345 26.5 2021 Kenny Logan Jr., So. 15 419 27.9					
2016 LaQuvionte Gonzalez, Jr. 28 601 21.5 2017 Ryan Schadler, Jr. 25 562 22.5 2018 Pooka Williams Jr., Fr. 11 246 22.4 2019 Jamahl Horne, Fr. 20 442 22.1 2020 Kenny Logan Jr., Fr. 13 345 26.5 2021 Kenny Logan Jr., So. 15 419 27.9			33		
2017 Ryan Schadler, Jr. 25 562 22.5 2018 Pooka Williams Jr., Fr. 11 246 22.4 2019 Jamahl Horne, Fr. 20 442 22.1 2020 Kenny Logan Jr., Fr. 13 345 26.5 2021 Kenny Logan Jr., So. 15 419 27.9			28	601	21.5
2019 Jamahl Horne, Fr. 20 442 22.1 2020 Kenny Logan Jr, Fr. 13 345 26.5 2021 Kenny Logan Jr., So. 15 419 27.9				562	22.5
2020 Kenny Logan Jr, Fr. 13 345 26.5 2021 Kenny Logan Jr., So. 15 419 27.9					22.4
2021 Kenny Logan Jr., So. 15 419 27.9					
2022 Kenny Logan Jr., Jr. 12 237 19.8	2021	Kenny Logan Jr., So.	15	419	27.9
	2022		12	237	19.8

2023 KANSAS FOOTBALL

PUNT RETURN RECORDS YEARLY LEADERS YEARLY LEADERS 10/10 Plud Example 15 PLUS 10/10 Plud Example 15 PLU



CHARLES GORDON - Holds a number of career and season punt return records, recording a career-best 96 punt returns from 2002-05, while recording 999 return yards in his career.

1995-96

CAREER RECORDS

Punt Returns	No.	Years
 Charles Gordon 	96	2002-05
2. Bruce Adams	69	1972-74
3. Donnie Shanklin	57	1966-68
4. Daymond Patterson	56	2008-12

Pu	nt Return Yards	Yards	Years
1.	Charles Gordon	999	2002-05
2.	Donnie Shanklin	606	1966-68
3.	Bud French	600	1946-49

Punt Return Avera	ige	
(Min. 15)	Avg.	Years
Ralph Moody	19.5 (15-293)	1953-55
(Min. 18)		

Punt Return Touchdowns	No.	Years
1. Donnie Shanklin	3	1966-68

14.6 (18-262)

No.

SEASON RECORDS

Isaac Byrd

Punt Returns

1. Charles Gordon, Sr.	41	2005
2. Dutch Lonborg, Sr.	32	1920
3. Charles Gordon, Jr.		2004
4. LeRoy Irvin, Sr.	27	1979
Bruce Adams, Sr.	27	1974
6. Charles Gordon, So.	20	2003
Punt Return Yards	Yards	Year
1. Charles Gordon, Sr.	398	2005
2. Charles Gordon, So.		2003
3. Gil Reich, Sr.	327	1952
4. LeRoy Irvin, Sr.	321	1979
	_	///
Punt Return Average	Avg.	Year
(Min. 10)		
Isaac Byrd, Sr.	19.5 (11-214)	1996
(Min. 15)		

Punt Return Touchdowns

		No.	Year
1.	Milt Garner, Jr.	2	1986
	LeRoy Irvin, Sr.	2	1979
	Gil Reich, Sr.	2	1952
	Gil Reich, Sr.	Z	1952

GAME RECORDS

Game, Date
vs. Drake, 10-16-20

Punt Return Yards	Yards	Game, Date
1. Dutch Lonborg, Sr.	277	vs. Drake, 10-16-20
2. Donnie Shanklin, Sr.	139	vs. Indiana, 9-28-68

Punt Return Average		
(Min. 4)	Avg.	Game, Date
Donnie Shankin, Sr.	34.8 (4-139)	vs. Indiana, 1968

Punt Return Touchdowns No. 1. Several times (Most recent: Nick Harwell at West Virginia, 10-4-14)

Longest Punt Return

		tarus	Game, vate
1.	Isaac Byrd, Sr.	94	vs. Oklahoma, 10-5-96
2.	Bob Marshall, Jr.	90	vs. Oklahoma St., 10-26-56
3.	Lee Hawkins, Sr.	88	vs. Iowa State, 10-23-71
4.	Brian Murph, So.	85	vs. Houston, 12-23-05
5.	Charles Gordon, So.	82*	vs. UNLV, 9-6-03
	Ralph Moody, Jr.	82	vs. UCLA, 9-25-54
7.	Harrison Hill, Fr.	81	vs. UAB, 9-26-98
	Dorian Brew, Jr.	81	vs. UAB, 9-24-94
9.	Henri Childs, Fr.	79	vs. Missouri, 9-12-98
10.	Dick Blowey, Jr.	78*	vs. SMU, 10-23-54
* -	Did not score		

	RLY LEADE			
Year	Player	No.	Yds.	Avg.
1948	Bud French, Jr. Bud French, Sr.	25	307	12.3 13.9
1949 1950	Marion Wells, Jr.	21 12	293 193	16.1
1951	Marion Wells, Sr.	14	148	10.6
1952	Gil Reich, Sr.	19	327	17.2
1953	Don Hess, Jr.	7	83	11.9
1954	Ralph Moody, Jr.	9	150	16.7
1955 1956	Ralph Moody, Sr.	3	64	21.3
1956	Bob Marshall, Jr. Larry Carrier, Jr.	6	124 73	20.7
1958	Homer Floyd, Sr.	14	130	12.2 9.3
1959	John Hadl, So.	10	81	8.1
1960	Roger McFarland, So.	15	134	8.9
1961	John Hadl, Sr.	17	191	11.2
1962	Ron Oelschlager, So.	9 5 15 19	113	12.6
1963	Gale Sayers, Jr.	5	130	26.0
1964 1965	Gale Sayers, Sr. Charlie Hess, Sr.	 10	138 46	9.2 2.4
1966	Donnie Shanklin, So.	17	212	12.5
1967	Donnie Shanklin, Jr.	25	271	10.8
1968	Donnie Shanklin, Sr.	15	213	14.2
1969	Steve Conley, So.	13	120	9.2
1970	Steve Conley, Jr.	18	155	8.6
1971	Lee Hawkins, Sr.	11	151	13.7
1972 1973	Bruce Adams, So. Bruce Adams, Jr.	16 26	123 292	7.7 11.2
1974	Bruce Adams, Sr.	27	132	4.9
1975	Eddie Lewis, Sr.	11	32	2.9
1976	Skip Sharp, Sr.	24	173	7.2
1977	Jimmy Little, So.	24	142	5.9
1978	Jimmy Little, Jr.	11	95	8.6
1979	LeRoy Irvin, Sr.	27	321	11.9
1980	Dan Wagoner, Jr.	12 11	25 43	2.1 3.9
1981 1982	Dan Wagoner, Sr. Darren Green, So.	21	194	9.2
1983	Darren Green, Jr.	8	89	11.1
1984	C.J. Eanes, Fr.	13	83	6.3
1985	C.J. Eanes, So.	26	194	7.5
1986	Milt Garner, Jr.	14	193	13.8
1987	Milt Garner, Sr.	13 4 10 9 15	134	10.3
1988 1989	Tim Hill, Fr. Matt Gay, Fr.	10	12 66	3.0 6.6
1990	Charley Bowen, So.	9	86	9.6
1991	Matt Gay, Jr.	15	182	12.1
1992	Charley Bowen, Sr.	17	122	7.2
1993	Dorian Brew, So.	7 12	97	13.9
1994	Dorian Brew, Jr.	12	152	12.7
1995	Isaac Byrd, Jr.	7 11	48	6.6
1996	Isaac Byrd, Sr.	24	214	19.5 5.1
1997 1998	Tony Blevins, Sr. Henrí Childs, Fr.	15	122 166	11.1
1999	Henrí Childs, So.	20	226	11.3
2000	Roger Ross, Jr.	23	189	8.2
2001	Roger Ross, Sr.	25	269	10.8
2002	Remuise Johnson, Jr.	19	124	6.5
2003	Charles Gordon, So.	26	341	13.1
2004	Charles Gordon, Jr.	29 41	260	9.0 9.7
2005	Charles Gordon, Sr. Jonathan Lamb, Sr.	15	398 165	11.0
2007	Raimond Pendleton, Sc	!3). 14	170	12.1
2008	Daymond Patterson, Fr		243	11.0
2009	Daymond Patterson, So		168	8.0
2010	Daymond Patterson, Jr.		49	3.8
2011	D.J. Beshears, Jr.	10	72	7.2
2012	Daymond Patterson, Sr		45 102	7.5
2013 2014	Connor Embree, Jr. Nick Harwell, Sr.	16 8	182 155	11.4 19.4
2014	Tre' Parmalee, Sr.	10	28	2.8
2016	LaQuvionte Gonzalez, J		-10	-1.7
2017	Steven Sims Jr., Jr.	12	77 79	6.4
2018	Kwamie Lassiter II, Jr.	14		5.6
2019	Kenny Logan Jr., Fr.	5	28	5.6
2020	Kwamie Lassiter II, Sr.		-5 100	-1.2
2021 2022	Kwamie Lassiter II, Sr. O.J. Burroughs, So.	8 3	108 18	13.5 6.0
2022	o.J. purrougils, 50.		10	0.0

Gil Reich, Sr.

TACKLES RECORDS

CAREER RECORD	S	
Tackles By a Lineman	No.	Years
 Eldridge Avery 	268	1983, 85-87
Gregg Smith Mike Butler	256	1977-78, 80-81
Mike Butler	208	1973-77
4. John Zook	202	1966-68
Tackles By a Linebacker		Years
1. Willie Pless	633	1982-85
Nick Reid Rick Bredesen	416	2002-05
3. Rick Bredesen	403	1984-87
4. Joe Dineen Jr.	386	2015-18
5. Kyle McNorton	381	1978-81
Tackles By a Defensive		
	No.	Years
LeRoy Irvin	347	1976-79
2. Darrell Stuckey	295	2006-09
3. Chris Harris	290	2007-10
Tackles for a Loss	No.	Years
1. Joe Dineen Jr.	45.5	2015-18
2. Daniel Wise	44.0	2015-18
3. Willie Pless	41.0	1982-85
4. Nick Reid	40.0	2002-05
Jim Zidd	40.0	1977-79
6. Ben Heeney	35.5	2011-14
7. Algie Atkinson 8. Dorance Armstrong Jr.	35.0 34.0	1998-2001 2015-17
Dorance Armstrong Jr. Jake Laptad	33.5	2007-10
10. Mike Butler	33.0	1973-76
io. Plike Dutiel		1975-70
Quarterback Sacks	No.	Years
1. Algie Atkinson	24.0	1998-2001
2. Jake Laptad	21.0	2007-10
3. Ron Warner	20.5	1996-97
4. Brandon Perkins	20.0	2002-05
Phil Forte	20.0	1983-86
6. Daniel Wise 7. Nate Dwyer	18.5	2015-18
7. Nate Dwyer Dana Stubblefield	17.0 17.0	1998-2001 1990-92
9. Kyle Moore	15.5	1990-92
10. Dorance Armstrong Jr.	15.0	2015-17
IO. Dordince Affiliation Jr.	15.0	2015-17

SEA			

David McMillan 15.0

SEASON KELUKUS		
Total Tackles	No.	Year
 Willie Pless, Jr. 	206	1984
Willie Pless, Sr.		
Willie Pless, So.	191 188	1983
4. Curtis Moore, So.	170 155 147	1988
Steve Towle, Sr.	155	1974
6. Joe Dineen Jr., Sr.	147	2018
Darnell Williams, Fr.	147	1983
8. Roger Robben, So.	146	1989
Joe Dineen Jr., RJr.	137	2017
8. Roger Robben, So. 9. Joe Dineen Jr., RJr. 10. Nick Reid, So. 11. Kyle McNorton, Sr.	133	2003
11. Kyle McNorton, Sr.	132	1981
Kyle McNorton, Jr.	132	1980
Tackles By a Lineman	No.	Year
 Michael Lemon, Sr. 	106	1974
2. Jeffrey Fox, Sr.	102	1980
3. Gregg Smith, Jr.	91	1980
Dean Zook, Jr.	91	1973
Tackles By a Linebacker	No.	Year
1. Willie Pless, Jr.		
2. Willie Pless, Sr.		1985
3. Willie Pless, So.	188	1983
5. Willie 1 1033, 30.		1303

Tackles By a Defensive Back

	NO.	tear
 LeRoy Irvin, Jr. 	127	1978
2. Michael Allen, Sr.	120	1998
Clint Bowen, Śr.	114	1993
Tackles for a Loss	No.	Year
1. Joe Dineen Jr., RJr.	25.0	2017
 Charlton Keith, Sr. Greg Cole, Sr. 	23.0	2005
	21.0	2002
4. Ron Warner, Sr.	20.5	1997
Dorance Armstrong Jr., So.	20.0	2016
6. James Holt, Sr.	19.5	2008
7. Jím Židd, Jr.	19.0	1978
8. Algie Atkinson, Sr.	18.0	2001
Stanley Gardner, Jr.	17.0	1979
10. Daniel Wise, Jr.	16.0	2017
Willie Pless, So.	16.0	1984
Quarterback Sacks	No.	Year
1. Ron Warner, Sr.	14.5	1997
 Ron Warner, Sr. Algie Atkinson, Sr. 	14.5 11.0	1997 2001
 Ron Warner, Sr. Algie Atkinson, Sr. Dorance Armstrong Jr., So. 	14.5 11.0 10.0	1997 2001 2016
 Ron Warner, Sr. Algie Atkinson, Sr. Dorance Armstrong Jr., So. James Holt, Sr. 	14.5 11.0 10.0 10.0	1997 2001 2016 2008
 Ron Warner, Sr. Algie Atkinson, Sr. Dorance Armstrong Jr., So. James Holt, Sr. Brandon Perkins, Sr. 	14.5 11.0 10.0 10.0 10.0	1997 2001 2016 2008 2005
 Ron Warner, Sr. Algie Atkinson, Sr. Dorance Armstrong Jr., So. James Holt, Sr. Brandon Perkins, Sr. Dana Stubblefield, Jr. 	14.5 11.0 10.0 10.0 10.0 10.0	1997 2001 2016 2008 2005 1991
 Ron Warner, Sr. Algie Atkinson, Sr. Dorance Armstrong Jr., So. James Holt, Sr. Brandon Perkins, Sr. Dana Stubblefield, Jr. Kyle Moore, Sr. 	14.5 11.0 10.0 10.0 10.0 10.0 9.5	1997 2001 2016 2008 2005 1991
 Ron Warner, Sr. Algie Atkinson, Sr. Dorance Armstrong Jr., So. James Holt, Sr. Brandon Perkins, Sr. Dana Stubblefield, Jr. Kyle Moore, Sr. Charlton Keith, Sr. 	14.5 11.0 10.0 10.0 10.0 10.0 9.5 9.0	1997 2001 2016 2008 2005 1991 1992 2005
 Ron Warner, Sr. Algie Atkinson, Sr. Dorance Armstrong Jr., So. James Holt, Sr. Brandon Perkins, Sr. Dana Stubblefield, Jr. Kyle Moore, Sr. Charlton Keith, Sr. Phil Forte, So. 	14.5 11.0 10.0 10.0 10.0 10.0 9.5 9.0	1997 2001 2016 2008 2005 1991 1992 2005
 Ron Warner, Sr. Algie Atkinson, Sr. Dorance Armstrong Jr., So. James Holt, Sr. Brandon Perkins, Sr. Dana Stubblefield, Jr. Kyle Moore, Sr. Charlton Keith, Sr. Phil Forte, So. Lonnie Phelps, R-Jr. 	14.5 11.0 10.0 10.0 10.0 10.0 9.5 9.0 8.0 7.0	1997 2001 2016 2008 2005 1991 1992 2005 1984 2022
 Ron Warner, Sr. Algie Atkinson, Sr. Dorance Armstrong Jr., So. James Holt, Sr. Brandon Perkins, Sr. Dana Stubblefield, Jr. Kyle Moore, Sr. Charlton Keith, Sr. Phil Forte, So. Lonnie Phelps, R-Jr. Daniel Wise, Jr. 	14.5 11.0 10.0 10.0 10.0 10.0 9.5 9.0 8.0 7.0	1997 2001 2016 2008 2005 1991 1992 2005 1984 2022 2017
 Ron Warner, Sr. Algie Atkinson, Sr. Dorance Armstrong Jr., So. James Holt, Sr. Brandon Perkins, Sr. Dana Stubblefield, Jr. Kyle Moore, Sr. Charlton Keith, Sr. Phil Forte, So. Lonnie Phelps, R-Jr. Daniel Wise, Jr. Michael Reynolds, Sr. 	14.5 11.0 10.0 10.0 10.0 10.0 9.5 9.0 8.0 7.0 7.0	1997 2001 2016 2008 2005 1991 1992 2005 1984 2022 2017 2014
 Ron Warner, Sr. Algie Atkinson, Sr. Dorance Armstrong Jr., So. James Holt, Sr. Brandon Perkins, Sr. Dana Stubblefield, Jr. Kyle Moore, Sr. Charlton Keith, Sr. Phil Forte, So. Lonnie Phelps, R-Jr. Daniel Wise, Jr. Michael Reynolds, Sr. Jake Laptad, So. 	14.5 11.0 10.0 10.0 10.0 10.0 9.5 9.0 8.0 7.0 7.0 7.0 7.0	1997 2001 2016 2008 2005 1991 1992 2005 1984 2022 2017 2014 2008
 Ron Warner, Sr. Algie Atkinson, Sr. Dorance Armstrong Jr., So. James Holt, Sr. Brandon Perkins, Sr. Dana Stubblefield, Jr. Kyle Moore, Sr. Charlton Keith, Sr. Phil Forte, So. Lonnie Phelps, R-Jr. Daniel Wise, Jr. Michael Reynolds, Sr. 	14.5 11.0 10.0 10.0 10.0 10.0 9.5 9.0 8.0 7.0 7.0	1997 2001 2016 2008 2005 1991 1992 2005 1984 2022 2017 2014

7.0

7.0 7.0 7.0 7.0

7.0

GAME RECORDS

2001-04

Phil Forte, Sr.

Willie Pless, Jr.

Brandon Perkins, So.

Nate Dwyer, Jr.

Algie Atkinson, Jr. Hanson Caston, Sr. Keith Rodgers, Sr.

101	ai iackies	NO.	Game, Date
1.	Curtis Moore, So.	25	vs. Iowa State, 10-22-88
	Willie Pless, Jr.	25	vs. Oklahoma St., 10-20-84
	Steve Towle, Sr.	25	vs. Colorado, 11-9-74
4.	Marcus Rogers, Sr.	22	vs. Texas Tech, 10-6-01
	Curtis Moore, So.	22	vs. Missouri, 11-19-88
	Curtis Moore, So.	22	vs. Colorado, 10-15-88
	Willie Pless, Jr.	22	vs. Kansas St., 10-13-84
	Willie Pless, So.	22	vs. Missouri, 11-19-83
9.	Ben Heeney, Sr.	21	at Texas Tech, 10-18-14
	LeRoy Irvin, Sr.	21	vs. Missouri, 11-22-79
	Scellars Young, So.	21	vs. Colorado. 10-7-78
	Emery Hicks, Jr.	21	vs. Oklahoma, 11-9-68
Tac	kles Bv A Lineman	No.	Game, Date
1.	Sylvester Wright, Sr.	15	vs. Oklahoma, 10-22-94
1.			
	John Zook, Jr.	15	vs. Nebraska, 10-14-67
Taci	kles By A Linebacker	No.	Game, Date
1.	Curtis Moore, So. (19 UT. 6 AT)	25	vs. Iowa State, 10-22-88
	Willie Pless, Jr.	25	vs. Oklahoma St., 10-20-84
	(10 LIT 15 AT)	23	vs. Oriai 1011 la 31., 10-20-04

Tackles By A Defensive Back No.

(10 UT, 15 AT) Steve Towle, Sr.

(11 UT, 14 AT)

1. LeRoy Irvin, Sr.

Qu	arterback Sacks	No.	Game, Date
	Brandon Perkins, Sr.		vs. LA Tech, 9-17-05
2.	Lonnie Phelps, R-Jr.	4.0	vs. Tenn. Tech, 9-2-22
	Ron Warner, Sr.	4.0	vs. Texas Tech, 10-11-97

25

vs. Colorado, 11-9-74

vs. Missouri, 11-22-79

Game, Date

Vear

2003

2000 2000 1998

1995

1986

1984

YEA	RLY LEADERS	
Year	Player Ta	ckles
1965	Mike Sweatman, So.	115
1966	Mike Sweatman, Jr.	116
1967	Mickey Doyle, Jr.	114
1968	Emery Hicks, Jr.	117
1969	Kenny Page, So.	122
1970	Gary Davenport, Sr.	90
1971	Kenny Page, Sr.	119
1972	Steve Towle, So.	93
1973	Dean Zook, Jr.	91
1974	Steve Towle, Sr.	155
1975	Terry Beeson, Jr.	103
1976	Terry Beeson, Sr.	130
1977	LeRoy Irvin, So.	106
1978	LeRoy Irvin, Jr.	127
1979	Scellars Young, Jr.	107
1980	Kyle McNorton, Jr.	132
1981	Kyle McNorton, Sr.	132
1982	Eddie Simmons, So.	111
1983	Willie Pless, So.	188
1984	Willie Pless, Jr.	206
1985	Willie Pless, Sr.	191
1986	Rick Bredesen, Jr.	106
1987	Curtis Moore, Fr.	103
1988	Curtis Moore, So.	170
1989	Roger Robben, So.	146
1990	Hassan Bailey, So.	89
1991	Doug Terry, Sr.	93
1992	Hassan Bailey, Sr.	79
1993	Clint Bowen, Sr.	114
1994	Ronnie Ward, Jr.	98
1995	Jason Thoren, So.	119
1996	Ronnie Ward, Sr.	121
1997	Tony Blevins, Sr.	97
1998	Michael Allen, Sr.	120
1999	Andrew LeClair, So.	102
2000	Carl Nesmith, Sr.	103
2001	Marcus Rogers, Sr.	97
2002	Greg Cole, Sr.	106
2003	Nick Reid, So.	133
2004	Nick Reid, Jr.	109
2005		112
2006		90
2007	Joe Mortensen, Sr. James Holt, Sr.	106
2009	Darrell Stuckey, Sr.	93
2010	Steven Johnson, Jr.	95
2011	Steven Johnson, Sr.	124
2012	Ben Heeney, So.	112
2013	Ben Heeney, Jr	88
2014	Ben Heeney, Sr.	127
2015	Fish Smithson, Jr.	111
2016	Fish Smithson, Sr.	93
2017	Joe Dineen Jr., RJr.	137
2018	Joe Dineen Jr., Sr.	147
2019	Mike Lee, Sr.	72
2020	Kenny Logan Jr., Fr.	58
2021	Kenny Logan Jr., So.	110
2022	Kenny Logan Jr., Jr.	106

R TACKLES RECORDS



1982-85

YEAR	G	SOLO	ASSISTS	TOTAL
1982				53
1983	11			183
1984	11			206
1985	12			191
TOTALS	34			633



SOLO **ASSISTS** TOTAL YEAR 2002 67 2003 133 109 2005 112



RICK BREDESEN

1984-87

YEAR SOLO **ASSISTS** TOTAL TOTALS



2015-18

YEAR	G	SOLO	ASSISTS	TOTAL
2014	8	4	1	5
2015	12	66	20	86
2016	3	10	6	16
2017	12	89	44	133
2018	12	109	37	144
TOTALS	A7	270	104	706



E MCNORTON

1978-81

YEAR SOLO TOTAL **ASSISTS TOTALS** 381



1976-79

SOLO **ASSISTS** TOTAL 347



MIKE SWEATMAN 1965-67

YEAR TOTALS

TOTALS

SOLO

ASSISTS

TOTAL 341



YEAR	G	SOLO	ASSISTS	TOTAL
2011	12	5	3	8
2012	12	69	43	112
2013	10	55	32	87
2014	12	92	35	127
TOTALS	46	221	113	334



YEAR

YEAR

TOTALS

YEAR

TOTALS

TOTALS

SOLO **ASSISTS** TOTAL 332



1978-81

SOLO **ASSISTS** TOTAL 332



G

1969-71

SOLO **ASSISTS** TOTAL 313



1986-87.90

YEAR **SOLO ASSISTS** TOTAL TOTALS

INTERCEPTIONS RECORDS



AQIB TALIB - Recorded 13 interceptions in his three seasons with the Jayhawks, where he set the school record in interception return yards (322) and tied the record for interception touchdowns in a career (2).

CAREER RECORDS

CARLER RECORDS					
Interceptions		No.	Years		
1. Ray Evans		17	1941-42, 46-47		
2. Aqib Talib		13	2005-07		
3. Hal Cleavin	iger	12	1950-52		
4. Milt Garner		11	1984-87		
5. Wayne Zie	gler	10	1983-86		
LeRoy Irvin	1	10	1976-79		
Gary Adam	ns	10	1970-72		
John Kone	k	9	1951-52		
9. Charles Go	rdon	9	2003-05		
10. Darrell Stu	ckey	8	2006-09		
Justin Thor	nton	8	2006-09		
Richard Be	rtuzzi	8	1945-48		

Interception Return Yards

		Yards	Years
1.	Aqib Talib	322	2005-07
2.	Hasan Defense	192	2017-19
3.	Bradley McDougald	189	2009-12

Touchdown Returns		No.	Years	
1.	Cobee Bryant	2	2021-Pres.	
	Aqib Talib	2	2005-07	
	Patrick Brown	2	1995-98	
	Roger Foote	2	1978, 80-82	

SEASON RECORDS

Interceptions		erceptions	No.	Year	
	1.	John Konek, So.	10	1951	
		Ray Evans, So.	10	1942	
	3.	Charles Gordon, Jr.	7	2004	
	4.	Aqib Talib, Jr.	6	2006	
		Remuise Johnson, Jr.	6	2002	
		Jeff Colter, Sr.	6	1983	
		Skip Sharp, Sr.	6	1976	
		Hal Cleavinger, Sr.	6	1952	
	9.	Isaiah Johnson, So.	5	2013	
		Darrell Stuckey, Jr.	5	2008	

Aqib Talib, Sr.	5	2007
Justin Thornton, So.	5	2007
Milt Garner, So.	5	1985
Wayne Ziegler, So.	5	1984
Joe Tumpich, Sr.	5	1980
LeRoy Irvin, Sr.	5	1979
Tom Fitch, Sr.	5	1977
Rocky Bron, Sr.	5	1973
 Hal Cleavinger, So.	5	1950

Interception Returns	Yards	Year	
1. Aqib Talib, Sr.	195	2007	
2. John Konek, So.	180	1951	

Touchdown Returns	No.	Year	
 Aqib Talib, Sr. 	2	2007	
Patrick Brown, Jr.	2	1997	
Roger Foote, Jr.	2	1981	

interceptions		NO.	Game, Date
1.	Bill Crank, So.	3	vs. Tulane, 10-25-58
	Duane Morris, So.	3	vs. Oklahoma St., 11-16-57
	John Konek, So.	3	vs. Oklahoma St., 11-17-51
4.	Several players	2	
(Most recent: Hasan Defense, Jr. vs. WVU, 10-6-18)			

Interception Returns	Yard	ls Game, Date
1. Aqib Talib, Sr.	100	vs. FIU, 9-22-07
2. John Hadl, So.	98	vs. TCU, 9-19-59
3. James Bowman, Sr.	92	vs. Oklahoma, 11-17-73
4. Cobee Bryant, So.	86	at West Virginia, 9-10-22
5. Marcquis Roberts, Jr.	83	at Iowa State, 10-3-15
6. Deral Boykin, So.	78	vs. Montana State, 9-2-89
7. Tom Fitch, Sr.	75	vs. Washington St., 9-24-77
Dale Holt, So.	75	vs. Illinois, 9-21-68

Touchdown Returns	No.	Game, Date
1. Patrick Brown, Jr.	2	vs. UAB, 8-28-97

YEAI Year	RLY LEADERS Player N	o. Yards	
1942	Ray Evans, So. 1		
1946	Dick Bertuzzi, So.		
1947	Tom Scott Dick Berfuzzi, Sr.		
1940	Forrest Griffith, Jr.		
1949	Cliff McDonald, Sr.	3 26	
		87	
1950 1951	Hal Cleavinger, So. John Konek, So.		
1952	Hal Cleavinger, Sr.		
1953	Dan Hess, Jr.	49	
1954	Ralph Moody, Jr.	2 7	
1955		31 89	
1956 1957	Charles McCue Duane Morris, So.		
1958	Bill Crank, So.		
1959		105	
1960		24 7 2 7	
	Roger McFarland, So.		
1961	Doyle Schick, Sr. Roger McFarland, Jr.	2 9 2 33	
	Kent Staab, Sr.	2 11	
1962	Jim Marshall, Sr.	2 22	
1963		3 56	
1964	Dave Crandall, Sr.	347	
1965	Charles Hess, Sr.	3 22	
1966		18	
	Bill Hunt, So. Bill Lynch, Jr.	2 79 2 5	
1967	Tommy Ball, Jr.		
1968	Dave Holt, So.	1 88	
1969	George McGowan Sr	19	
1970 1971		46 3 30	
1371		3 3	
1972	Gary Adams, Sr.	3 109	
	Rick Mudge, So.	86	
1973		3 17 3 34	
1974	Nolan Cromwell, So.	319-	
1975	John O'Rear	1 76	
1070	Chris Golub, Jr. Skip Sharp, Sr. 6		
1976 1977	Skip Sharp, Sr. Thomas Fitch, Sr.	5 75 5 75	
1978	LeRoy Irvin, Jr.		
1979	LeRoy Irvin, Sr.	58	
1980		52	
1981 1982	Eddie Simmons, Jr.	1 92 2 27	
1302		2 3	
1983	Jeff Colter, Sr.	5 61	
1984		5 106 5 47	
1985 1986		5 47 3 6	
1987		žŏ-	
	Milt Garner, Sr.	2 0	
1988	Peda Samuel, Sr.		
1989	Deral Boykin, So. Tim Hill, Jr.		
1550	Hassan Bailey, So.	2 19	
1991	Tim Hill, Sr.		
1992		4 83 4 53	
1993	Kwamie Lassiter, So. Dorian Brew, So.	2 0	
1555	Clint Bowen, Sr.	2 8	
	Tony Blevins, Fr.		
1994	Kwamie Lassiter, Sr.	30 30 79	
1995 1996	Dorian Brew, Sr. Jason Harris, Jr. 4		
1997	Jamie Harris, Jr.	64	
	Patrick Brown, Jr.	3 74	
1998		5 68	
1999		3 72	
	Quincy Roe, Jr.	3 25	
2001	Andrew Davison, Sr.		
2002	Remuise Johnson, Jr. 6	5 7 2 37	
2003		2 3/	
	Remuise Johnson, Sr.		
	Rodney Fowler, So.	2 35	
2004	Rodney Fowler, So. Charles Gordon, Jr.	2 35 7 52	
2005	Rodney Fowler, So. Charles Gordon, Jr. Theo Baines, Sr.	2 35 7 52 4 48	
	Rodney Fowler, So. Charles Gordon, Jr. Theo Baines, Sr.	2 35 7 52 4 48	
2005 2006 2007	Rodney Fowler, So. Charles Gordon, Jr. Théo Baines, Sr. Agib Talib, Jr. Agib Talib, Jr. Justin Thornton, So.	2 35 7 52 4 48 5 82 5 79 5 74	
2005 2006 2007 2008	Rodney Fowler, So. Charles Gordon, Jr. Theo Baines, Sr. Aqib Talib, Jr. Aqib Talib, Sr. Justin Thornton, So. Darrell Stückey, Jr.	2 35 7 52 4 48 5 82 5 195 5 74 5 33	
2005 2006 2007 2008 2009	Rodney Fowler, So. Charles Gordon, Jr. Theo Baines, Sr. Aqib Talib, Jr. Aqib Talib, Sr. Justin Thornton, So. Darrell Stückey, Jr.	2 35 7 52 4 48 5 82 5 195 5 74 5 33 2 0	
2005 2006 2007 2008	Rodney Fowler, So. Charles Gordon, Jr. Thieo Baines, Sr. Agib Talib, Jr. Agib Talib, Jr. Justin Thornton, So. Darriel Stückey, Jr. Ryyan Murphy, So. Isiah Bartield, Jr.	2 35 7 52 4 48 5 82 5 195 5 74 5 33	
2005 2006 2007 2008 2009	Rodney Fowler, So. Chairles Gordon, Jr. Théo Baines, Sr. Agib Talib, Jr. Agib Talib, Sr. Justin Thornton, So. Dairrell Stückey, Jr. Ryan Murphy, So. Islan Bartield, Jr. Tyler Patmon, Fr. Bradley McDougald, Jr.	2 35 7 52 4 48 5 82 5 195 6 74 5 33 2 0 2 8 2 8	
2005 2006 2007 2008 2009 2010 2011	Rodney Fowler, So. Charles Gordon, Jr. Thieo Baines, Sr. Agib Talib, Jr. Agib Talib, Jr. Justin Thornton, So. Darriel Stückey, Jr. Ryan Murphy, So. Isiah Barrield, Jr. Tyler Patmon, Fr. Bradley McDougald, Jr. Greg Brown, Jr.	2 35 7 52 4 48 5 82 5 74 5 74 5 33 2 0 6 2 8 2 8 2 8 2 8 2 8 2 8 2 8 2 8	
2005 2006 2007 2008 2009 2010	Rodney Fowler, So. Chairles Gordon, Jr. Theo Baines, Sr. Aqib Talib, Jr. Aqib Talib, Sr. Justin Thornton, So. Darriell Stückey, Jr. Ryan Murphy, So. Isian Bartield, Jr. Tyler Patmon, Fr. Brädley McDoügald, Jr. Greg Brown, Jr. Brädley McDoügald, Sr.	2 35 7 52 4 48 6 82 6 195 6 74 5 33 2 0 2 8 2 8 2 8 2 8 3 63	
2005 2006 2007 2008 2009 2010 2011	Rodney Fowler, So. Chairles Gordon, Jr. Théo Bames, Sr. Agib Talib, Jr. Agib Talib, Sr. Justin Thornton, So. Darriell Stuckey, Jr. Ryan Murphy, So. Isiah Bartield, Jr. Tyler Patmon, Fr. Brädley McDougald, Jr. Greg Brown, Jr. Brädley McDougald, Sr. Tyler Patmon, Jr. Slejáh Johnson, So.	2 35,7 52,2 44 48,5 82,5 195,5 74,5 33,3 22 00,2 2 8,2 8,2 86,2 20,3 5,5 63,5 45,5 45,5	
2005 2006 2007 2008 2009 2010 2011 2012 2013 2014	Rodney Fowler, So. Chairles Gordón, Jr. Théo Baines, Sr. Agib Talib, Jr. Agib Talib, Jr. Justin Thornton, So. Dairrell Stückey, Jr. Ryjan Murphy, So. Isián Bartield, Jr. Tyler Patmon, Fr. Bradley McDougald, Jr. Greg Brown, Jr. Bradley McDougald, Sr. Tyler Patmon, Jr. Isián Bardield, Sr. Jyler Patmon, Jr. Bradley McDougald,	2 35 5 52 4 48 5 82 5 74 5 74 5 33 2 0 8 2 8 2 8 2 8 6 5 54 5 54 5 74 7 86 7 86 8 7 86 8 7 86 8 7 86 8 7 86 8 7 86 8 7 8 8 8 8 8 8 8 8 8 8 8 8 8 8 8 8 8 8	
2005 2006 2007 2008 2009 2010 2011 2012	Rodney Fowler, So. Chairles Gordon, Jr. Theo Bames, Sr. Agib Talib, Jr. Agib Talib, Sr. Justin Thornton, So. Darriell Stuckey, Jr. Ryan Murphy, So. Isiah Bartield, Jr. Tyler Patmon, Fr. Brädley McDougald, Jr. Greg Brown, Jr. Brädley McDougald, Sr. Tyler Patmon, Jr. Jr. Jesiah Darrien, Sr. Jesiah Darrien, Sr. Jesiah Spr. Jesiah Johnson, So. JaCorey Shepherd, Sr.	2 35 5 52 4 48 5 82 6 74 5 33 2 0 6 33 2 8 2 8 2 8 2 86 2 20 3 63 5 54 5 45 5 35 6 74 6 74 6 74 7 86 7 95 8 95 8 95 9 95	
2005 2006 2007 2008 2009 2010 2011 2012 2013 2014 2015	Rodney Fowler, So. Chairles Gordon, Jr. Theo Bames, Sr. Agib Talib, Jr. Agib Talib, Sr. Justin Thornton, So. Darriell Stuckey, Jr. Ryan Murphy, So. Isiah Bartield, Jr. Tyler Patmon, Fr. Brädley McDougald, Jr. Greg Brown, Jr. Brädley McDougald, Sr. Tyler Patmon, Jr. Jr. Jesiah Darrien, Sr. Jesiah Darrien, Sr. Jesiah Spr. Jesiah Johnson, So. JaCorey Shepherd, Sr.	2 35 7 52 4 48 5 82 5 74 5 73 6 74 6 33 2 86 2 86 2 20 3 63 5 45 6 3 3 6 3 3 6 3 3 6 4 5 6 3 3 7 4 6 7 4 7 7 8 8 8 8 8 8 8 8 8 8 8 8 8 8 8 8	
2005 2006 2007 2008 2009 2010 2011 2012 2013 2014	Rodney Fowler, So. Chairles Gordon, Jr. Théo Bames, Sr. Agib Talib, Jr. Agib Talib, Sr. Justin Thornton, So. Darriell Stuckey, Jr. Ryan Murphy, So. Isiah Bartield, Jr. Tyler Patmon, Fr. Brädley McDougald, Jr. Greg Brown, Jr. Brädley McDougald, Sr. Tyler Patmon, Jr. Siajah Johnson, So. JaCorey Shepherd, Sr. Grég Allen, Jr. Fish Smithson, Jr. Fish Smithson, Jr. Fish Smithson, Jr. Fish Smithson, Sr.	2 35, 7 52; 4 48 48 5 82; 5 95; 6 74 4 88 5 82; 6 95; 6 74 95; 6 74 95; 6 96;	
2005 2006 2006 2007 2008 2009 2010 2011 2012 2013 2014 2015 2016 2017	Rodney Fowler, So. Chairles Gordón, Jr. Théo Baines, Sr. Agib Talib, Jr. Agib Talib, Jr. Agib Talib, Sr. Justin Thornton, So. Dairell Stückey, Jr. Ryjan Murphy, So. Isian Bartield, Jr. Tyler Patmon, Fr. Bradley McDougald, Jr. Greg Brown, Jr. Bradley McDougald, Sr. Tyler Patmon, Jr. Isiafah Johnson, So. JaCorey Shephierd, Sr. Grég Allen, Jr. Fish Smithson, So.	2 35,7 52; 4 48,6 82; 5 95; 5 74,7 55; 5 74,7 55; 6 74,7 55; 7 2 8,7 2 86; 2 86; 2 86; 2 86; 3 55,4 55; 5 70; 2 13; 5 70; 2 13; 5 70	
2005 2006 2007 2008 2009 2010 2011 2012 2013 2014 2015 2016	Rodney Fowler, So. Chairles Gordón, Jr. Chairles Gordón, Jr. Chairles Gordón, Jr. Agib Talib, Jr. Agib Talib, Sr. Justin Thornton, So. Dairell Stückey, Jr. Ryán Múribly, So. Isiah Bartleid, Jr. Tyler Patmon, Fr. Bradley McDougald, Jr. Greg Brown, Jr. Bradley McDougald, Jr. Greg Brown, Jr. Isiaiah Johnson, So. JaCořey Shepherd, Sr. Tyler Patmon, Jr. Isiaiah Johnson, So. JaCořey Shepherd, Sr. Grég Allen, Jr. Fish Smithson, Jr. Fish Smithson, Jr. Fish Smithson, Jr. Hasan Defense, So. Mike Lee, So. Mike Lee, So.	2 35 7 522 4 488 5 82 5 74 5 33 5 33 5 33 6 33 6 3 6 4 5 4 5 4 5 4 5 4 5 4 5 4 5 3 6 3 7 4 6 4 7	
2005 2006 2006 2007 2007 2010 2010 2011 2012 2013 2014 2015 2016 2017 2018	Rodney Fowler, So. Chairles Gordón, Jr. Théo Baines, Sr. Agib Talib, Jr. Agib Talib, Sr. Justin Thornton, So. Darriell Stückey, Jr. Ryan Murphy, So. Isian Bartield, Jr. Tyler Patmon, Fr. Brädley McDoügald, Jr. Greg Brown, Jr. Brädley McDoügald, Sr. Tyler Patmon, Jr. Isian Bartield, Sr. Tyler Patmon, Jr. Isian Bartield, Sr. Tyler Stander, Jr. Fish Smithson, So. JaCorey Shepherd, Sr. Greg Allen, Jr. Fish Smithson, Jr. Fish Smithson, Jr. Fish Smithson, Sr. Hasan Defense, So. Mike Lee, So. Hakain Defense, Jr. Shakial Taylor, Sr.	2 35,7 52; 4 48,6 82; 5 95; 5 74,7 55; 5 74,7 55; 6 74,7 55; 7 2 8,7 2 86; 2 86; 2 86; 2 86; 3 55,4 55; 5 70; 2 13; 5 70; 2 13; 5 70	
2005 2006 2007 2007 2008 2009 2010 2011 2012 2013 2014 2015 2016 2017 2018 2019 2019 2019	Rodney Fowler, So. Chairles Gordon, Jr. Théo Baines, Sr. Agib Talib, Jr. Agib Talib, Sr. Justin Thornton, So. Darriell Stuckey, Jr. Ryan Murphy, So. Isiah Bartield, Jr. Tyler Patmon, Fr. Brädley McDougald, Jr. Greg Brown, Jr. Brädley McDougald, Sr. Tyler Patmon, Jr. Siaáh Johnson, So. JaCorey Shepherd, Sr. Grég Allen, Jr. Fish Smithson, Jr. Fish Smithson, Jr. Fish Smithson, Jr. Fish Smithson, Sr. Mike Lee, So. Mike Lee, So. Mike Lee, So. Hašan Defense, Jr. Shakial Taylor, Sr. Najee Stevens-McKenzie, Sr. Kenny Logan Jr., So.	2 35, 7 52; 14 48 68 82; 195; 195; 195; 195; 195; 195; 195; 195	
2005 2006 2007 2008 2009 2010 2011 2012 2012 2013 2014 2015 2016 2017 2018	Rodney Fowler, So. Chairles Gordón, Jr. Thiéo Baines, Sr. Agib Talib, Jr. Agib Talib, Sr. Justin Thornton, So. Dairell Stückey, Jr. Ryjan Mürphy, So. Isian Bartield, Jr. Tyler Patmon, Fr. Bradley McDougald, Jr. Greg Brown, Jr. Bradley McDougald, Sr. Tyler Patmon, Jr. Isiafah Johnson, So. JaCorey Shephierd, Sr. Grég Allen, Jr. Fish Smithson, Jr. Fish Smithson, Jr. Fish Smithson, Jr. Fish Smithson, So. JaBacorey Shephierd, Sr. Grég Allen, Jr. Fish Smithson, Jr. Fish Smithson, Jr. Fish Smithson, Jr. Fish Smithson, Sr. Hašain Defense, Jr. Shakial Taylor, Sr. Najee Stevens-McKenzie, Sr. Keniny Logan Jr., So. Cobbe Bryant, Fr.	2 35, 7 52; 4 48, 6 82; 6 82; 6 82; 6 82; 6 82; 6 82; 6 82; 6 82; 6 82; 6 82; 6 82; 6 82; 6 83;	

Rushing Yards	
662	Washington (Mo.), 1923
556	Missouri, 1975
513	Missouri, 1991
499	Oklahoma State, 1962
467	Washington State, 1976
467	Kansas State, 1950
452	Wisconsin, 1975
450	Denver, 1950
444	Oklahoma State, 1963
440	Oregon State, 1975
428	Colorado, 1968
425	Colorado, 1980
421	Missouri, 1976
420	Kansas State, 1975
418	IIAR 1994
414	Kansas State, 1951
405	Rutgers, 2018

405	Rutgers, 2018
D!	
Passing Yards	
544	Arkansas, 2022
	Missouri, 2009
498	Vanderbilt, 1985
442	Iowa State, 2009
422	Colorado, 2003
418	Kansas State, 2017
415	Toyac Toch 2010
412	Louisiana Tech, 2008
411	Iowa State, 1989
405	Nebraska, 2006
401	Nebraska, 2006 Washington State, 1972
399	Dhodo Island 2016
396	Jacksonville State, 2003
394	Colorado, 1983
394	Tennessee, 1973
701	FIU, 2007
385	IISC 1097
381	South Florida, 2008
375	Missouri, 2008
367	Sam Houston State, 2008
364	SEMO 2017
362	Oklahoma State, 2007
357	Oklahoma, 2008
354	Iowa State, 2007
354	Nebraska, 2007
354	Missouri, 1983
751	TCU, 2022
7.40	Missouri, 2007
7.45	Minnesota, 2008
3/13	Ohio, 2017
7.12	TCU, 2014
740	Houston, 2005

Total Offense	Yards
651	Vanderbilt, 1985
648	Missouri, 1991
641	Jacksonville State, 2003
626	Missouri, 1975
615	FIU, 2007
615	Kansas State, 1950
603	Arkansas, 2022
598	South Dakota State, 1947
	UAB, 1987
586	Colorado, 2003
586	Colorado, 1980
582	Ball State, 1992
576	South Dakota State, 2015
	UTEP, 2009
	Nebraska, 2006
	Nebraska, 2007
	Rhode Island, 2016
569	Texas, 2019
567	Boston College, 2019

Rushing Ya	rds
-56	Kansas State, 1992
-31	Southeastern Louisiana, 2007
-23	Denver, 1947
-10	Kansas State, 1961
-9	Boston University, 1959
_0	Utah State, 1986
-6	Missouri, 2004
Λ	Kansas State, 1960
4	UTEP, 2009
6	UAB, 1993
7	Nebraska, 1952
10	Missouri, 2000
11	Iowa State, 1937
12	Kansas State, 1947
17	Florida State, 1973
21	Nebraska, 2005
23	Washington State, 1973
23	Minnesota, 1966
23	Missouri, 1931

<u></u>	111330411, 1331
Passing Yards	
0	Colorado, 1988
0	Oklahoma, 1976
0	Missouri, 1963
0	Missouri, 1957
0	TCU, 1953
0	Kansas State, 1953
0	Kansas State, 1949
0	Oklahoma, 1936
0	Nebraska, 1913
1	Iowa State, 1916, 1928
4	Oklahoma State, 1960
5	Arizona, 1949
6	
9	TCU, 1947
11	Colorado, 1985
11	Tulsa, 1982
14	Kansas State, 1935
15	Oklahoma State, 1972
16	Oklahoma, 1982
16	
17	
18	Oklahoma State, 1992
18	New Mexico, 1969

Total Defense Yards

17	Denver, 1947
35	Kansas State, 1961
46	Missouri, 1958
50	Nebraska, 1960
62	TCU, 1947
62	Kansas State, 1947
69	Kansas State, 1992
75	Southeastern Louisiana, 2007
78	Utah State, 1987
78	Kansas State, 1960
78	Kansas State, 1946
82	Boston University, 1959
98	Oklahoma, 1961
98	Iowa State, 1953

Oklahoma State, 1923

Oklahoma, 1990

F	Rushing Yards	
6	504	Georgia Tech, 2011
5	67	Nebraska, 1983
5	66	Oklahoma, 1986
5	65	Oklahoma, 1987
5	547	Nebraska, 1988
5	537	Oklahoma, 1953
5	36	Oklahoma State, 1988
5	533	Oklahoma, 1954
5	516	Nebraska, 1978
5	515	Nebraska, 1989
5	510	Oklahoma, 2014
5	502	Oklahoma, 1971
	Passing Vards	

Passing Yards	
548	Texas Tech, 2016
508	Texas Tech, 2012
494	Oklahoma State, 2017
494	Oklahoma State, 2011
481	North Carolina State, 2003
476	Utah, 1996
468	Oklahoma, 2008
467	Central Michigan, 2017
445	Oklahoma, 2015
444	Missouri, 1989
441	Texas Tech, 2018
437	Baylor, 2013
434	Baylor, 2010
429	Oklahoma State, 1989
428	Texas A&M, 2002

Total Offense Yard	S
799	Nebraska, 1978
768	Coorgia Toch 2011
743	Raylor 2013
717	Oklahoma State, 1988
710	Oklahoma, 2015
701	Oklahoma, 2022
683	Arkansas, 2022
680	Auburn, 1988
680	Nebraska, 1983
678	Baylor, 2010
674	Oklahoma, 2008
669	Baylor, 2014
667	Missouri, 1949
666	Baylor, 2012
665	Nebraska, 1988
665	Missouri, 1948

INDIVIDUAL

Kusning	Yarus
427	Samaje Perine, Oklahoma, 2014
319	Devin West, Missouri, 1998
313	Barry Sanders, Okla. St., 198
309	Chris Brown, Colorado, 200
294	Calvin Jones, Nebraska, 199
285	Mike Rozier, Nebraska, 198

Passing	Yards
476	Seth Doege, Texas Tech, 2012
476	Mike Fouts, Utah, 1996
475	Phillip Rivers, NC State, 2003
467	Shane Morris, Central Michigan, 2017
444	Kent Kiefer, Missouri, 1989

VECEI	ring rarus
300	Adarius Bowman, Okla. St., 2006
233	Denario Alexander, Missouri, 2009
231	Linzy Collins, Missouri, 1990
219	Jonathan Giles, Texas Tech, 2016

PER-GAME BESTS

Rushing Yards Per Game						
	Avg.	Yards	G	Year		
1.	311.6	3116	10	1950		
2.	297.4	3721	11	1976		
3.	290.7	3488]]	1975		
4.	272.6	2999]]	1968		
5.	261.0	2610	0	1962		
6.	247.1	2718	11	1994		
7.	245.2	2698	11	1991		
8.	243.1	2431	10	1963		
9.	232.1	2553	11	1992		
10.	228.6	2286	10	1961		
		_				
Passii	Passing Yards Per Game					

Passing Yards Per Game						
	Avg.	Yards	G	Year		
1.	310.3	3724	12	2009		
2.	305.6	3973	13	2008		
3.	291.0	3783	13	2007		
4.	286.0	3146		1983		
5.	255.9	3327	13	2003		
6.	254.8	3057		1985		
7.	254.4	3307	13	2022		
8.	240.4	2885	12	2016		
9.	226.4	2717	12	2017		
10.	220.5	2425	11	2004		

Total Yards Per Game					
	Avg.	Yards	G	Year	
1.	479.8	6237	13	2007	
2.	438.6	5702	13	2022	
3.	432.4	3973	13	2008	
4.	422.4	5069	12	2009	
5.	421.5	5479	13	2003	
б.	403.1	4434	11	1983	
7.	401.8	4420	11	1968	
8.	396.8	3968		1950	
9.	395.1	4346	11	1992	
10.	393.2	4325	11	1995	

Point	s Per Game			
	Avg.	Pts.	G	Year
1.	42.7	556	13	2007
2.	35.6	463	13	2022
3.	34.5	380	11	1968
4.	33.4	434	13	2008
5.	31.8	350	11	1992
6.	31.6	316	10	1951
7.	29.5	384	13	2003
8.	29.4	353	12	2009
9.	29.0	348	12	2006
	20 N	200	10	10.47

Rushi	ng Yards Per			
	Avg.	Yards	G	Year
1.	83.2	999	12	2005
2.		1232	13	2007
3.	109.0	1308	12	2006
4.	109.2	1092	10	1947
5.	113.9	1139	10	1961
6.	117.6	1234	11	2004
7.			13	2008
8.			11	
9.		1357	J0	1962
10.	138.2	1659	12	2009

Passing	Yards Per Gan	ne		
_	Avg.	Yards	G	Year
1.	48.3	483	10	1960
2.	61.0	610	10	1953
3.	61.2	612	10	1957
4.	74.1	741	10	1955
5.	77.7	777	10	1954
6.	82.0	820	10	1947
7.	86.6	866	10	1963
8.	90.4	994	11	1973
9.	92.8	1114	11	1975
10.	94.4	944	10	1945

Total	Yards Per Ga	me		
	Avg.	Yards	G	Year
1.	187.2	1872	10	1960
2.	189.1	1891	10	1947
3.	215.1	2151	10	1961
4.	235.8	2358	10	1962
5.	240.4	2404	10	1948
6.	240.7	2407	10	1946
7.	253.6	2536	10	1963
8.	255.9	2559	10	1952
9.	258.7	3104	11	1973
10.	272.0	3264	11	1975

r viiit	r onits rei danie						
	Avg.	Pts.	G	Year			
1.	7.8	78	10	1960			
2.	8.1	81	01	1961			
3.	8.2	82	01	1947			
4.	11.0	110	10	1952			
5.	11.6	116	10	1962			
6.	12.2	122	10	1963			
7.	12.3	147	11	1975			
8.	13.4	134	10	1959			
9.	13.5	135	10	1946			
10.	13.7	137	10	1948			

MISCELLANEOUS RECORDS

Plays in a Season

988; 512 rush, 476 pass (2007)

Plays in a Game

96; 82 rush, 14 pass vs. Missouri (1991) 96: 63 rush. 33 pass vs. North Texas (1979)

Yards in a Season

6,237 (13 games in 2007)

Yards Per Game in a Season

479.8 (13 games in 2007)

Yards Per Play in a Season

7.0 (13 games in 2022)

Yards in a Game 983 vs. Washington (Mo.) (1923)

Yards vs. a Conference Opponent

648 vs. Missouri (1991)

Yards Gained in a Loss

603 vs. Arkansas (2022)

Yards Gained, Both Teams

1286; KU - 603, Arkansas - 683 (2022)

FIRST DOWNS

Season 326 (13 games in 2007)

Rushing First Downs (In a Season)

159 (11 games in 1976)

Passing First Downs (In a Season)

170 (13 games in 2007)

34 vs. Nebraska, 2007 34 vs. Washington (Mo.) (1923)

Rushing First Downs (In a Game)

26 vs. Missouri (1975)

Passing First Downs (In a Game)

25 vs. Arkansas (2022) 25 vs. Tennessee (1973)

SCORING Points in a Season

556 (13 games in 2007)

Season Average

42.7 (13 games in 2007)

Points in a Game 86 vs. South Dakota State (1947)

Points in a Conference Game 76 vs. Nebraska (2007)

49 (1st) vs. Toledo (2004)

49 (1st) vs. Illinois State (1998) 49 (1st) vs. St. Mary's (1912)

Points in a Quarter

32 (4th) vs. Washington (Mo.) (1923)

Combined Points (in a Game)

115: KU 76. Nebraska 39 (2007)

Touchdowns in a Season

72 (13 games in 2007)

Touchdowns in a Game

13 vs. South Dakota State (1947)

Points By Kicking in a Season

120 (13 games in 2007)

Consecutive Wins ALL-TIME (1907-09)

Home Winning Streak

Wins in a Season

Consecutive Wins SEASON (2007)

Consecutive Wins vs. One Opponent

Shutouts in a Season

Consecutive Shutouts IN A SEASON (1904-05)

Points By Kicking in a Game

21 vs. Wichita State (1983)

Field Goals in a Season

24 (11 games in 1983)

Field Goals in a Game

5 vs. Wichita State (1983) 5 vs. Nebraska (1981)

MARGINS

Victory Margin

83; KU 83, Washington (Mo.) 0 (1923)

Conference Game Victory Margin

55; KU 55, Kansas State 0 (1947)

RUSHING

Attempts in a Season

701 (11 games in 1976)

Fewest Attempts in a Season

337 (11 games in 1986)

Attempts in a Game 84 vs. Colorado (1977)

Fewest Attempts in a Game

16 vs. Auburn (1987)

Season Yards

3.488 (11 games in 1975)

Season Per Carry Average

6.0: 3.116 on 516 (1950)

Yards in a Game

662 vs. Washington (Mo.) (1923)

Yards in a Conference Game

556 vs. Missouri (1975)

Yards in a Road Game

499 at Oklahoma State (1962)

Rushing Touchdowns in a Season

33 (10 games in 1968)

Rushing Touchdowns in a Game

7 vs. Illinois State (1998) 7 vs. Missouri (1991) 7 vs. New Mexico (1968)

PASSING

Attempts in a Season

476 (13 games in 2007)

Attempts in a Game

62 vs. Central Michigan (2017)

Completions in a Season

302 (13 games in 2007)

Completions in a Game 37 vs. Arkansas (2022)

Yards in a Season 3,783 (13 games in 2007)

Yards Per Game

291.0 (13 games in 2007)

Yards in a Game

544 vs. Arkansas (2022)

Yards in a Conference Game

422 vs. Colorado (2003)

Yards in a Road Game 422 at Colorado (2003)

Touchdown Passes in a Season 36 (13 games in 2007)

Touchdown Passes in a Game

6 vs. Nebraska (2007)

6 vs. Washburn (1938)

Interceptions Thrown in a Season

24 (11 games in 1983)

Interceptions Thrown in a Game

5 vs. Colorado (1983) 5 vs. Louisville (1980) 5 vs. Florida State (1973)

PUNTING

Punts in a Season

87 (12 games in 2017)

Punts in a Game

15 vs. Nebraska (1972)

Punting Yards in a Season 3,673 (12 games in 2014)

Punting Yards in a Game 621 at West Virginia (2014)

Fewest Yards Allowed in a Season 2,914 (1964)

Fewest Yards Allowed Per Game

278.9 (1966)

Fewest Yards Per Play Allowed in a Season 4.0 (1981)

Fewest Total Yards Allowed in a Game 17 by Denver (1947)

Fewest Yards Allowed in a Conference Game

35 by Kansas State (1961)

Fewest Rushing Yards Allowed in a Season

999 (2005)

Fewest Rushing Yards Allowed Per Game in a Season

83.2 (2005)

Fewest Rushing Yards Allowed Per Attempt

24 (2005)

Fewest Rushing Yards Allowed in a Game -56 vs. Kansas State (1992)

Fewest Completions Allowed in a Season

3.7 (37 in 10 games) (1954)

Lowest Completion Percentage in a Season

Fewest Passing Yards Allowed Per Game

48.3 (483 in 10 games)

Fewest Passing Yards Allowed in a Game O numerous times (most recent vs. Colorado, 1988)

TURNOVERS Forced in a Season

52 (11 games in 1973)

Forced in a Game

8 vs. Florida State (1973)

8 vs. Grinnell (1926)

Fumbles Forced in a Season 46 (11 games in 1971)

Fumbles Forced in a Game

15 vs. Oklahoma State (1974)

Fumbles Recovered in a Season 27 (11 games in 1973)

Fumbles Recovered in a Game 7 vs. Oklahoma (1950)

7 vs. Missouri (1949) Interceptions in a Season

25 (11 games in 1973)

Interceptions in a Game 8 vs. Grinnell (1926)

Interception Yards in a Season 363 (11 games in 1972)

Interception Yards in a Game

127 vs. Oklahoma State (1949)

TEAM YEAR-BY-YEAR

		VERALL		CONFER		TOTAL OF		RUSHING		PASSING					SCORING
YEAR		/-L PC				YDS.	AVG.	ATTYDS.	AVG.	ATTCOMP.	INT.	PCT.	YDS.	AVG.	PTSAVG.
1945		-5-1 .40				2,651	265.1	- 1,859	185.9	132-49		.371	792	79.2	139-13.9
1946		2-1 .70				2,212	221.2	- 1,477	147.7	92-36	9	391	735	73.5	157-15.7
1947 1948	10 8- 10 7-	-1-1 .80 -3 .70				3,365 2,769	336.5 276.9	414-2,153 451-1.698	202.7 169.8	124-63 157-57	5 17	.508 .372	1,212 1,071	121.2 107.1	304-27.6 199-19.9
1949	10 7-					2,769 3,446	344.6	- 1,913	191.3	203-84	17 26	.413	1,533	153.3	259-25.9
1950	10 6-					3,968	396.8	516-3,116	311.6	121-44	14	.363	852	85.2	284-28.4
1951	10 8-					3,517	351.7	- 2,412	241.2	155-61	12	.393	1,105	110.5	316-31.6
1952	10 7-					3,189	318.9	534-1,951	195.1	179-82	14	.458	1,238	123.8	214-21.4
1953	10 2-	-8 .20	00 2			2,322	232.2	481-1,732	173.2	114.38	16	.333	590	59.0	83-8.3
1954	10 0-	-10 .00	00 0)-6 .	000	1,881	188.1	411-1,238	123.8	128-40	18	.312	643	64.3	93-9.3
1955	10 3-	-6-1 .30	00 1	-4-1 .	167	2,041	204.1	448-1,253	125.3	119-39	18	.327	788	78.8	93-9.3
1956		-6-1 .30				2,641	264.1	539-1,960	196.0	116-37	16	.319	681	68.1	163-16.3
1957		-4-1 .50				2,322	232.2	479-1,501	150.1	112-52	12	.464	821	82.1	115-11.5
1958		-5-1 .40				2,248	224.8	465-1,753	175.3	102-32	11	.314	495	49.5	87-8.7
1959	10 5-					2,244	224.4	373-1,678	167.8	78-37	6	.474	566	56.6	163-16.3
1960		2-1 .70				2,762	276.2	504-2,068	206.8	103-53	5	.515	694	69.4	219-21.9
1961 1962		-3-1 .60 -3-1 .60				2,962 3,291	296.2 329.1	604-2,286 522-2,610	228.6 261.0	102-46 108-47	б	.451	676 681	67.6 68.1	245-24.5 214-21.4
1963	10 5-					3,038	303.8	491-2,431	243.1	110-37	<u></u> 11	.435 .336	607	60.7	207-20.7
1964	10 6-					2,607	260.7	468-1,896	189.6	122-54	4	.443	711	71.1	136-13.6
1965	10 2-					2,349	234.9	400-1.405	140.5	202-78		.386	944	94.4	119-11.9
1966		-7-1 .20				2,517	251.7	506-1,608	160.8	162-81	14	.500	909	90.9	106-10.6
1967	10 5-					2,877	287.7	457-1,503	150.3	184-85	12	.462	1,374	137.4	166-16.6
1968	11 9-	-2 .81	8 6	5-1 .	857	4,420	401.8	594-2,999	272.6	183-90	6	.492	1,421	129.2	394-35.8
1969	10 1-					3,056	305.6	517-1,776	177.6	204-79	16	.387	1,280	128.0	176-17.6
1970	11 5-					3,599	327.2	554-2,345	213.2	202-85	16	.421	1,254	114.0	270-24.5
1971	11 4-					2,892	262.9	541-1,639	149.0	224-104	13	.464	1,253	113.9	187-17.0
1972	11 4-					3,717	337.9	472-1,430	130.0	315-159	23	.505	2,287	207.9	208-18.9
1973		3-1 .63				3,182	265.2	430-1,043	86.9	337-174	11	.516	2,139	194.5	253-21.1
1974 1975	11 4- 11 7-					3,596 3,934	326.9 327.8	507-2,310 670-3,488	210.0 290.7	198-86 83-32	18 5	.434 .386	1,286 446	116.9 37.2	157-14.3 262-21.8
1976	11 6-					3,804	345.8	701-3,400	290.7	120-36	15	.300	533	48.5	260-23.6
1977		-7-1 .27				2,993	272.1	633-2,329	211.7	118-42	12	.356	664	60.4	131-11.9
1978		10 .09				2,663	242.1	473-1,229	111.7	260-110	18	.423	1.434	130.4	124-11.3
1979	11 3-					2,935	266.8	474-1,273	115.7	274-124	16	.453	1,662	151.1	172-15.6
1980	11 4-	-5-2 .36	3	3-3-1 .	429	3,339	303.5	520-2,079	189.0	212-98	15	.462	1,260	114.5	171-15.5
1981	11 8-	-3 .72	7 4	1-3 .	571	3,003	273.0	544-1,642	149.3	206-101	11	.490	1,361	123.7	188-15.7
1982	11 2-	-7-2 .182				2,920	265.5	441-1,184	107.6	296-139	20	.470	1,736	157.8	150-13.6
1983		-6-1 .36				4,434	403.1	398-1,288	117.1	407-216	24	.531	3,146	286.0	296-26.9
1984	11 5-					3,673	333.9	452-1,520	138.2	304-169	14	.556	2,153	195.7	218-19.8
1985	12 6-					4,523	376.9	444-1,466	122.2	426-235	13	.552	3,057	254.8	262-21.9
1986 1987	11 3-	-8 .27 9-1 .09				2,786 3,015	253.3 274.1	337- 806 453-1,220	73.3 110.9	378-192 288-163	20	.508 .566	1,980 1,795	180.0 163.2	112-10.1 135-12.3
1988	11 1- 11 1-					3,442	312.9	434-1,577	143.4	270-133	23 15	.493	1.865	169.5	189-17.2
1989	11 4-					3,951	359.2	492-1,787	189.7	268-144	15	.537	2,164	196.7	248-22.5
1990		-7-1 .27				4.070	370.0	576-2,162	196.5	257-145	14	.564	1.908	173.5	213-19.4
1991	11 6-					4,228	384.4	614-2,698	245.2	231-114	 7	.493	1,530	139.1	303-27.5
1992	12 8-	-4 .66	57 4	1-3 .		4,346	395.1	563-2,553	232.1	249-118	13	.474	1,793	163.0	380-31.7
1993	12 5-	-7 .41	7 3	3-4 .	429	4,276	356.3	581-2,567	213.9	252-137	8	.544	1,709	142.4	242-20.2
1994	11 6-				429	4,268	388.0	558-2,718	247.1	196-114	6	.582	1,550	140.9	324-29.5
1995)-2 .83				4,325	393.2	493-2,276	206.9	303-182	11	.601	2,049	170.8	345-28.8
1996	11 4-	-7 .36		2-6 .	250	3,850	350.0	514-1,795	163.2	290-155	8	.534	2,055	186.8	300-27.3
1997	11 5-					2,656	241.5	411-1,267	115.2	219-98	8	.447	1,389	126.3	177-16.1
1998 1999	11 4- 12 5-	-7 .36 -7 .36)4 // 7			3,517 3,992	319.7 332.7	429-1,638 512-2,053	148.9 171.1	270-133 316-164	9 10	.493 .518	1,879 1,939	170.8 161.6	280-25.5 294-24.5
2000	12 3-	-7 .36 -7 .36			250	3,755	341.4	471-1,732	157.5	321-145	11	.452	2,023	183.9	294-24.5
2000	11 3-			-7 .		2,968	269.8	438-1,288	117.1	295-132	 15	.432	1,680	152.7	182-16.5
2002		-10 .16			000	3,801	316.8	472-1,515	126.3	430-200	12	.465	2,286	190.5	248-20.7
2003	12 2- 13 6-					5,479	421.5	492-2,152	165.5	414-255	15	.594	3,327	255.9	384-29.5
2004	11 4-		4 2	2-6 .	333	3,459	314.5	378-1,034	94.0	420-234	19	.557	2,425	220.5	262-23.8
2005	12 7-	-5 .58	3 3	3-5 .	375	3,956	329.7	425-1,608	134.0	396-211	19	.533	2,348	195.7	269-22.4
2006	12 6- 13 12					4,491	374.2	438-2,387	176.6	363-203	19	.559	2,372	197.7	348-29.0
2007	13 12					6,237	479.8	512-2,454	188.8	476-302	7	.634	3,783	291.0	556-42.7
2008	13 8-					5,621	432.4	445-1,648	126.8	500-333	13	.666	3,973	305.6	434-33.4
2009	12 5-					5,069	422.4	379-1,345	112.1	506-320	10	.632	3,724	310.3	353-29.4
2010 2011	12 3- 12 2-	-9 .25 -10 .20				3,557 3,922	296.4 326.8	470-1,615 543-2,314	134.6 159.4	353-203 301-191	14 12	.575 .635	1,942 2,009	161.8 167.4	205-17.1 268-22.3
2012	12 2-					5,922 4,324	360.3	543-2,314	211.7	313-148	13	.635	1,784	148.7	219-18.2
2012	12 1-	-9 .25				3,534	294.5	496-1,849	154.1	329-154	12	.468	1,685	140.7	184-15.3
2014				-8 .		3,889	324.1	466-1,454	121.2	376-204	13	.542	2,435	202.9	214-17.8
2015	12 3- 12 0-	-12 .00				3,978	331.5	444-1,355	112.9	452-243	14	.538	2,623	218.6	183-15.2
2016	12 2-					4,134	359.5	405-1,429	119.1	465-278	16	.597	2,885	240.4	243-20.2
2017		11 .09	91 C)-9 .	000	3,948	329.0	391-1,231	102.6	460-249	17	.541	2,717	226.4	224-18.7
2018	12 1- 12 3- 12 3-	-9 .25		-8 .	111 111	4,210	350.8	423-2,313	158.6	392-229	4	.584	2,307	192.25	286-23.8
2019		-9 .25				4,527	377.2	383-1,749	145.8	390-235	14	.602	2,778	231.5	282-23.5
2020	9 0-	-9 .00)-8 .		2,333	259.2	354-944	104.9	283-155	10	.541	1,389	154.3	142-15.8
2021		10 .16	/ 1	-8 . 3-6 .		3,890	324.2	435-1,672	139.3	319-195	10 8	.611	2,218	184.8	249-20.8
2022	13 6-	-7 .46)Z 3	o-b .	333	5,702	438.6	446-2,395	184.2	242-371	ď	.639	3,307	254.4	463-35.6

TOTAL DI	EFENSE		RUSHING		PASSING					SCORING
YEAR (G YDS.	AVG.	ATTYDS.	AVG.	ATTCOMP.	INT.	PCT.	YDS.	AVG.	PTSAVG.
1946 1	10 2,980	298.0	– 2,036	203.6	143-60		.420	944	94.4	175-17.5
	10 2,407	240.7	— 1,454	145.4	154-56	12	.363	953	95.3	135-13.5
	10 1,891	189.1	- 1,092	109.2	106-52	14	.490	820	82.0	82-8.2
	10 2,404 10 3,561	240.4 356.1	- 1,528 - 2,232	152.8 223.2	158-74 195-85	15 21	.468 .430	876 1,329	87.6 132.9	137-13.7 183-18.3
	10 3,186	318.6	- 2,057	205.7	182-92	14	.510	1,129	112.9	188-18.8
1952 1	10 3,023	302.3	— 1,930	193.0	205-93	15	.453	1,098	109.8	208-20.8
	10 2,559	255.9	- 1,534	153.4	161-80	12 9	.490	1,025	102.5	110-11.0
	10 2,760 10 4,005	276.0 400.5	- 2,150 - 3,228	215.0 322.8	105-44 81-37	9 5	.419 .456	610 777	61.0 77.7	179-17.9 376-37.6
	10 4,003	286.8	- 3,226 - 2,127	212.7	128-51	10	.398	741	77.7 74.1	222-22.2
	10 3,105	310.5	- 2,082	208.2	148-64	11	.432	1,023	102.3	215-21.5
1958 1	10 3,453	345.3	- 2,841	284.1	97-42	14	.433	612	61.2	230-23.0
	10 3,367	336.7	- 2,384	238.4	161-70	13	.435	983	98.3	162-16.2
	10 2,744	274.4	- 1,705	170.5	180-82	7	.456	1,039	103.9	134-13.4
	10 1,872 10 2,151	187.2 215.1	— 1,389 — 1,139	138.9 113.9	113-43 172-77	11 7	.381 .448	483 1,012	48.3 101.2	78-7.8 81-8.1
	10 2,358	235.8	— 1,357	135.7	186-81	 8	.435	1,001	100.1	116-11.6
	10 2,536	253.6	– 1,670	167.0	164-64	14	.390	866	86.6	122-12.2
	10 2,914	291.4	490-1,853	185.3	148-71	12	.480	1,061	106.1	146-14.6
	10 2,934	293.4	533-1,955	195.5	151-69	17	.457	979	97.9	215-21.5
	10 2,789	278.9	486-1,495	149.5	177-103	8	.582	1,294	129.4	188-18.8
	11 2,948 10 3,210	294.8 291.8	503-1,454 482-1,607	145.4 146.1	219-113 267-128	10 14	.516 .480	1,494 1,603	149.4 145.7	146-14.6 175-15.9
	11 3,657	365.7	562-2,228	228.8	198-102	9	.540	1,429	142.9	290-29.0
	11 4,551	413.7	661-2,994	272.2	243-124	18	.510	1,557	141.5	277-25.2
	11 3,856	350.5	581-2,448	222.5	234-96	17	.410	1408	128.0	286-26.0
	11 4,201	381.9	597-2,267	206.1	278-128	19	.460	1,934	175.8	305-27.7
	11 3,104 11 3,467	258.7 315.2	587-2,110 655-2,324	175.8 211.3	165-73 195-101	25 9	.442 .518	994 1,143	90.4	189-15.8 247-22.5
	11 3,467	272.0	596-2,150	179.2	191-89	18	.466	1,143	92.8	147-12.3
	11 3,691	335.5	575-2,260	205.5	245-105	19	.429	1,431	130.1	251-22.8
1978 1	11 4,318	392.5	654-3,141	285.5	190-84	12	.442	1,177	107.0	269-24.5
1979 1	11 4,988	453.5	719-3,680	334.5	172-101	6	.587	1,309	118.9	345-31.4
	11 4,619	419.9	585-2,737	253.5	266-139	14	.523	1,882	171.1	346-31.5
	11 3,793 11 3,112	344.8 282.9	572-2,178 534-1,962	198.0 178.4	244-118 237-110	12 15	.484 .464	1,615 1,150	146.9 104.5	208-18.9 185-16.8
	11 4,305	391.4	634-2,903	263.9	201-87	13 7	.433	1,402	127.5	276-25.1
	11 4,506	409.6	542-3,008	250.5	252-134	13	.531	1,750	159.1	320-29.1
1985 1	12 4,271	388.3	500-2,138	194.4	295-158	11	.536	2,133	193.9	298-27.1
	11 4,622	383.4	522-2,119	176.6	345-184	19	.535	2,482	206.8	280-23.3
	11 4,370	397.3	628-2,770	251.8	239-136	11	.569	1,600	145.5	326-29.6
	11 4,467 11 5,896	406.1 536.0	619-3,255 642-3,937	295.9 357.9	193-92 245-157	6 11	.477 .641	1,212 1,959	110.2 178.1	395-35.9 502-45.6
	11 5,285	480.5	583-2,928	266.2	258-152		.585	2,357	214.3	383-34.8
	11 4,568	415.2	452-2,207	200.6	295-158	8	.535	2,361	214.6	365-33.2
	12 4,228	384.4	426-1,660	150.9	297-162	10	.545	1,879	170.8	244-22.2
	12 3,506	318.7	459-1,383	125.7	307-158	16	.515	2,141	194.6	242-22.0
	11 4,608 12 4,408	384.0 400.0	514-2,360 448-1,883	196.7 171.2	313-176 322-195	8 8	.562 .606	2,248 2,525	187.3 135.8	256-21.3 242-22.0
	12 4,408 11 4,248	386.2	466-2,043	185.7	326-168		.515	2,323	200.5	231-21.0
	11 4,823	438.5	477-2,367	215.2	279-152	15 12 8	.545	2,456	223.3	358-32.5
1998 1	11 3,976	361.5	546-2,270	206.4	256-141	8	.551	1,706	155.1	279-25.4
	12 4,262	387.5	560-2,592	235.6	239-123	12 11	.515	1,670	151.8	341-31.0
	12 4,407	400.6	491-2,178	198.0	299-173	11	.579	2,229	202.6	359-32.6
	11 4,702 12 5,669	427.5 472.4	536-2,607 533-3,075	237.0 256.3	311-165 302-167	12 12	.531 .555	2,095 2,594	190.5 216.2	398-36.2 507-42.3
	13 5,364	412.6	518-2,531	194.7	390-242	12	.602	2,833	217.9	396-30.5
	11 3,800	345.5	389-1,294	117.6	375-202	16	.539	2,506	227.8	235-21.4
	12 3,639	303.2	414- 999	83.2	420-238	15	.567	2,640	220.0	264-22.0
	12 4,537	378.1	373-1,308	109.0	470-248	12	.528	3,229	269.1	306-25.5
	13 4,125 13 5,157	317.3 396.7	401-1,232 406-1,600	94.8 123.1	528-303 521-318	12 23 15	.574 .610	2,893 3,557	222.5 273.6	213-16.3 375-28.8
2009 1	12 4,599	383.3	413-1,659	138.2	423-260		.615	2,940	245.0	341-28.4
	12 5,132	427.7	491-2,462	205.2	341-224	7	.657	2,670	222.5	413-34.4
2011 1	12 6,197	516.4	491-3,052	238.5	375-261	8	.696	3,335	277.9	525-43.8
	12 5,782	481.8	450-2,311	192.6	403-272	11	.675	3,471	289.2	433-36.1
	12 5,191	432.6	485-2,287	190.6	407-235	14	.577	2,904	242.0	382-31.8
	12 5,438 12 6,730	453.2 560.8	466-2,516 565-3,206	209.7 267.2	399-233 402-267	9	.583 .664	2,922 3,524	243.5 293.7	399-33.2 553-46.1
	12 6,730 12 5,474	456.2	549-2,837	236.4	357-211	9 26	.591	2,637	219.8	448-37.3
	12 5,620	468.3	491-2,059	171.6	382-265	4	.694	3,561	296.8	521-43.4
2018 1	12 5,022	418.5	423-2,313	171.8	392-229	4	.584	2,961	246.8	360-30.0
	12 5,736	478.0	551-2,742	228.5	376-240	6	.638	2,994	249.5	433-36.1
	9 4,133	459.2	366-2,281	236.2	257-159	4	.619	2,007	223.0	414-46.0
	12 5,841 13 6,102	486.8	496-2,999 564-2,720	249.9 209.2	314-221 428-277	7 12	.703 .630	2,842	236.8 260.2	506-42.2
۷۷۷۷	الالال دا	469.4	JU4-Z,/ZU	LUJ.L	428-211	IΖ	.030	3,382	۷.۷۷.۷	461-35.5



FIRST TEAM AP ALL-AMERICANS



RAY EVANS - 1947 ALL-AMERICAN

Ray Evans, KU's first All-America selection (along with Otto Schnellbacher), qualifies as one of the greatest athletes in Kansas history.

Evans is the only player in NCAA history to lead the nation in both passing (1,117 yards) and interceptions (10) in the same season (1942). His single-season interception mark, in fact, still remains a KU record. In addition to being an All-American in football, Evans was also a two-time selection as a Helms Foundation basketball All-American for head coach Phog Allen.

He is the only athlete in KU history to have both his football jersey number (42) and basketball jersey (15) retired. Evans was a key performer in helping the Jayhawks to an 8-1-2 record, a first-place tie in the Big Six Conference and a spot in the 1948 Orange Bowl his senior season. Evans once owned the NCAA record of consecutive passing attempts (60) without an interception. He played professionally for one season with Pittsburgh.



OTTO SCHNELLBACHER - 1947 ALL-AMERICAN

Known as the "Double Threat from Sublette," Otto Schnellbacher excelled during his days as an athlete at Kansas in both football and basketball. Schnellbacher served as a co-captain of the 1947 Jayhawk team that won a share of the conference title and earned a spot in the Orange Bowl.

He is one of just three KU athletes to serve as a captain in both football and basketball. A two-time All-Big Six selection, Schnellbacher was credited with 58 career pass receptions for 1,069 yards and both marks stood as school records for 22 years. He averaged 18.4 yards per reception. Schnellbacher was a regular in 1942 and had his career put on hold during World War II. A four-time all-conference selection in basketball, Schnellbacher played both football and basketball professionally. He played football for four seasons with the New York Yankees of the All-America Football Conference and the New York Giants of the NFL. He intercepted 34 passes and was named All-Pro defensive back three times before retiring after the 1951 season.



GEORGE MRKONIC - 1951 ALL-AMERICAN

George Mrkonic teamed with Oliver Spencer to anchor one of the great lines in Kansas football history during the early 1950s.

Mrkonic, a two-time (1950-51) all-conference selection, played left guard on offense and defensive tackle. Mrkonic also handled punting duties during his KU career and led the Jayhawks in punting statistics in 1951.

During his three years in the lineup, Kansas compiled a combined 21-9 record, including an 8-2 mark in 1951 and 7-3 record in 1952. Mrkonic was selected to play in the East-West Shrine Game in 1952 and had a brief stint in professional football as a member of the Philadelphia Eagles. He also played one season in the Canadian Football League.



OLIVER SPENCER - 1952 ALL-AMERICAN

A dominating blocker and outstanding athlete, Spencer and teammate George Mrkonic were recognized as two of college football's premier linemen during the early 1950s. Spencer excelled at right offensive tackle, helping the Jayhawks to a combined 15-5 mark during his two seasons as a regular on the offensive front.

As a sophomore, Spencer was a backup at KU behind future pro football hall of famer Mike McCormack. Following his senior season, Spencer was selected to play in both the East-West Shrine Game and the Senior Bowl.

He played in the National Football League for the Detroit Lions and Green Bay Packers from 1953-61, and served as an offensive line coach for the Oakland Raiders for 19 seasons (1967-79)



GIL REICH - 1952 ALL-AMERICAN

Although he played just one season at Kansas after transferring from the United States Military Academy, Gil Reich quickly established himself as one of the most determined performers in Jayhawk history.

He was a standout as a cornerback, excelling in run support and as a punt returner. Reich earned all-conference and All-America honors for his performance as a defensive back. In addition, Reich split time as the starting quarterback with Jerry Robertson. He accounted for 428 yards in total offense and was credited with five touchdown passes. He averaged 17.2 yards on 19 punt returns and also served as the Jayhawks' punter and kicked extra points.

Reich was also a two-sport standout, playing a significant role on the Jayhawks' 1952-53 basketball team. As a starting guard, Reich helped direct the Jayhawks to the 1953 National Championship game -- a 69-68 loss to Indiana.



JOHN HADL - 1960-61 ALL-AMERICAN

John Hadl easily represents one of the greatest all-around performers in Kansas history. The Jayhawks' first two-time All-America selection, Hadl excelled in the Jayhawk offense as a quarterback and part-time halfback.

He was also a highly effective defensive back, return specialist and one of the nation's top punters during his three-year career. His jersey No. 21 is one of just three retired in Kansas football history. A three-time all-conference selection, Hadl ended his career with 1,281 yards passing and 1,016 yards rushing. He still holds the school record for longest punt (94 yards vs. Oklahoma in 1959, third-longest in NCAA history) and has the third-longest interception return (98 yards vs. TCU in 1959).

Hadl, who led the nation in punting in 1959 with a 45.6 average, was a standout on some of KU's great teams. The Jayhawks were a combined 14-5-2 his junior and senior seasons with Hadl at the controls and ranked nationally in the top 20 each season. He concluded his senior season by leading KU to a 33-7 win over Rice in the Bluebonnet Bowl. Hadl was named Most Valuable Player in the East-West Shrine game and the College All-Star Game.

Hadl enjoyed a 16-year career in the NFL, passing for 33,513 yards. He was recognized as the NFL Man of the Year in 1971 and was inducted into the College Football Hall of Fame in 1994. Following a successful career in coaching, Hadl moved into administration and currently serves as an associate athletics director at his alma mater.

2023 KANSAS FOOTBALL ROCK CHALK JAYHAWK 175

FIRST TEAM AP ALL-AMERICANS



GALE SAYERS - 1963-64 ALL-AMERICAN

Gale Sayers, the "Kansas Comet," established himself in his collegiate and professional career as one of the great running backs in the history of football. A two-time All-America selection for the Jayhawks, Sayers concluded his KU career with 2,675 yards rushing and 3,917 all-purpose yards. Sayers led KU in rushing, touchdowns and kickoff returns all three years he was in the lineup. He also led the team in receiving and punt returns as a junior and senior. Sayers became the first player in NCAA Division IA history to record a 99-yard run when he broke loose against Nebraska in Lincoln during the 1963 season. He also had a 96-yard kickoff return in a 15-14 upset of Oklahoma his senior season.

Sayers was a first-round draft pick of the Chicago Bears (and Kansas City Chiefs) and had an abbreviated seven-year NFL career that was cut short by a knee injury. He led the league in rushing in 1966 and 1969. He retired in 1972 with a career total of 4,956 rushing yards. He was inducted into the Pro Football Hall of Fame in 1977 at age 34, the youngest person



BOBBY DOUGLASS - 1968 ALL-AMERICAN

Twice selected All-Big Eight Conference (1967-68), Douglass was named to both the United Press International (UPI) and Kodak All-America teams in 1968. In his senior season, Douglass directed the Pepper Rodgers-coached Jayhawks to a 9-2 record, a share of the Big Eight Conference title and a spot in the 1969 Orange Bowl. He passed for 1,316 yards and 12 touchdowns his final year as a Jayhawk. He threw for touchdowns in six-consecutive games in 1968 which represented a school record. He ranks eighth all-time in career passing

His 3,832 yards in total offense qualifies as the 10th-best mark in KU history and he was responsible for 39 touchdowns during his career, a mark that ranks sixth on KU's all-time listing. Douglass was selected to play in the Senior Bowl, American Bowl and the College All-Star game in Chicago following his senior season. He earned Most Valuable Player honors in the American Bowl. Douglass played professionally in the NFL for 13 years with Chicago, San Diego, New Orleans and Green Bay.



JOHN ZOOK - 1968 ALL-AMERICAN

A three-year letterman and two-time All-Big Eight Conference selection, John Zook anchored one of the top defensive units in Kansas football history.

700k earned All-America honors in 1968 as the defensive standout on a Kansas team that finished with a 9-2 record, shared the conference championship and faced Penn State in the Orange Bowl. The Jayhawks were ranked sixth nationally in the final Associated Press poll -- Zook's senior season.

He finished his career with 202 total tackles, which ranks as the fourth-best mark among defensive linemen in school history.

"He never played but full speed from snap one to snap 100. He was the most full-speed player on every snap that you could imagine," said Pepper Rodgers.



DAVID JAYNES - 1973 ALL-AMERICAN

David Jaynes brought a lethal arm to the Kansas offense in the early 1970s and broke virtually every season and career passing mark in the Jayhawk record book. A highly recruited high school quarterback at nearby Bonner Springs, Jaynes concluded his career ranked No. 1 all-time in passing yardage (a mark later broken by Frank Seurer) with 5.132 yards. His 35-career passing touchdowns stood as a school record for 34 years.

Jaynes, who earned All-America honors in 1973, had his greatest game as a senior in 1973 with a school-record performance against Tennessee in Knoxville. Jaynes connected on 35-of-58 attempts for 394 yards. "I've never seen him have a better day in his life." said then-head coach Don Fambrough. Jaynes directed the Jayhawks to a 7-4-1 record. his senior year, including a trip to the Liberty Bowl. Jaynes, who led KU in passing for three-consecutive seasons, finished fourth in the voting for the Heisman Trophy in 1973.



BRUCE KALLMEYER - 1993 ALL-AMERICAN

Bruce Kallmeyer is regarded as one of the most potent offensive weapons in Kansas history thanks to his talents as a placekicker. Kallmeyer concluded his four-year Jayhawk career with single-season marks of field goals made (24), attempted (29) and ranks first all-time in career field goal percentage (77.9). Kallmeyer also established new standards in the Kansas record book for most field goals in a game (five) which he recorded twice in his career, against Nebraska in 1981 and Wichita State in 1983. Kallmeyer also had four field goals in the Jayhawks' upset win over Southern California in 1983.

Kallmeyer, who had a career-long 57-yard field goal against lowa State as a senior, ranks fourth all-time in scoring with 233 points. His 98 points in 1983 qualifies as the thirdbest single-season mark in KU history and his 21 points against Wichita State in the same season represents the most single-game points by a KU kicker in history.



ANTHONY COLLINS - 2007 ALL-AMERICAN

Big, strong, and fast, Anthony Collins became one of the nation's premier offensive linemen in his junior season, his final year at Kansas before declaring early for the NFL Draft. The 6-6, 310-pounder was named All-America First Team by the Associated Press, Walter Camp Foundation and Football Writer's Association of America, among others, in

The Beaumont, Texas native was also one of three finalists for the Outland Trophy given to the nation's top interior linemen. Collins helped pave the way for consecutive 1,000yard rushers in Jon Cornish and Brandon McAnderson during his last two years, while anchoring an offensive unit that was among the nation's most productive his junior year. Collins played both right and left tackle during his career. He earned All-Big 12 Honorable Mention honors as a sophomore at right tackle and then was named an All-Big 12 First Team pick as a junior after switching to the left side. He was drafted in the fourth round by the Cincinnati Bengals in 2008.



AQIB TALIB - 2007 ALL-AMERICAN

A versatile performer, Aqib Talib capped off his Kansas career by being named a consensus All-America selection after his junior season. In that junior campaign he helped lead the Jayhawks to a 12-1 record, a regular season national ranking of second and a FedEx Orange Bowl victory. A tremendous cornerback, Talib led the country in passes defended as a sophomore with 28 and then recorded 18 more the following season.

He finished his career with 13 interceptions, second all-time at KU, and added 45 passes broken up despite leaving for the NFL after his junior season. He also recorded 66 tackles as a junior as he was the Jack Tatum Award winner, a Bronko Nagurski finalist, a Jim Thorpe semifinalist and a Walter Camp watch list selection in addition to his All-America honors in 2007. Not only did Talib excel on the defensive side of the football, he saw action as a wide receiver as well. In 2007 he caught eight passes for 182 yards and four touchdowns, giving him five touchdowns on nine career receptions. In his final game at KU he was named the MVP of the FedEx Orange Bowl. He was drafted 20th overall by Tampa Bay in the 2008 NFL Draft after his junior campaign.

NATIONAL HONORS

ALL-A	MERICA		
1935	Rutherford Haves	2nd	NEA
	,	HM	AP
1947	Ray Evans	1st	AP
		3rd	FWAA
1947	Otto Schnellbacher	1st	AP
1951	George Mrkonic	1st	AP
1952	Gil Reich	1st	AP
		1st	FWAA
1952	Oliver Spencer	1st	AP
1960	John Hadl	1st	AP
		1st	FWAA
1961	John Hadl	1st	AP
		1st	FWAA
1961	Curtis McClinton	1st	TSN
1963	Gale Sayers	1st	AP
		1st	AFCA
		1st	WC
1964	Gale Sayers	1st	AP
		1st	AFCA
		1st	FWAA
		1st	WC
1968	Bobby Douglass	1st	AP
		1st	AFCA
1968	John Zook	1st	AP
		1st	AFCA
		1st	FWAA
1973	David Jaynes	1st	AP
		1st	AFCA
		1st	WC
1975	Nolan Cromwell	HM	AP
1983	Bruce Kallmeyer	1st	AP
		1st	AFCA
1984	Willie Pless	2nd	AP
1991	Tony Sands	3rd	AP
1992	Dana Stubblefield	2nd	AP
2004	Charles Gordon	3rd	AP
2005	Nick Reid	3rd	AP.
2007	Aqib Talib	1st	AP
		1st	FWAA
2007	A th C - III	1st	WC
2007	Anthony Collins	1st	AP
		1st	FWAA
2007	lamas McClinton	1st	WC
	James McClinton	2nd	AP
2018	Joe Dineen Jr.	2nd	AP
2010	Dooks Williams In	2nd	TSN
2018	Pooka Williams Jr.	2nd	FWAA

AP - Associated Press; FWAA - Football Writer's Association of America; TSN - The Sporting News; WC - Walter Camp; AFCA - American Football Coaches Association; NEA - Newspaper Enterprise Association

FWAA FRESHMAN ALL-AMERICA

2018 Pooka Williams Jr.

247 SPORTS FRESHMAN ALL-AMERICA

2020 Karon Prunty

THE SPORTING NEWS FRESHMAN ALL-AMERICA

2003	Charles Gordon
2003	Jonathan Lamb
2003	Bob Whitaker

COLLEGE FOOTBALL HALL OF FAME

1951	Fielding H. Yost, coach (1899)
1954	Jim Bausch, HB (1929-30)
1964	Ray Evans, HB (1941-42, 46-47)
1964	Gale Sayers, HB (1962-64)
1994	John Hadl, QB (1959-61)
2001	John Outland, OT (1895)



ACADEMIC ALL-AMERICA - COSIDA

1964	Fred Elder
1967	Mike Sweatman
1968	Dave Morgan
1970	Mike McCoy (2nd Team)
1971	Mike McCoy
1976	Tom Fitch
1982	Bruce Kallmeyer (2nd Team)
1995	Darrin Simmons
2007	Russell Brorsen
2007	John Larson (2nd Team)
2022	Earl Bostick Jr. (2nd Team)
2022	Sam Burt (2nd Team)
2022	Jalon Daniels (2nd Team)

NATIONAL FOOTBALL FOUNDATION AND HALL OF FAME GRADUATE FELLOWSHIPS

1964 Ron Oelschlager

NCAA POSTGRADUATE SCHOLARSHIP

1964	Ron Oelschlager
1968	David Morgan
1971	Mike McCoy
1972	John Schroll
1978	Tom Fitch
1986	Mark Henderson

NATIONAL FOOTBALL FOUNDATION SCHOLAR-ATHLETES

1964	Ron Oelschlager
1971	Mike McCoy
1977	Tom Fitch

NATIONAL ASSOCIATION OF COLLEGE DIRECTORS OF ATHLETICS

1995 Greg Ballard

NFL HALL OF FAME

1977	Gale Sayers, Chicago
1985	Mike McCormack, Cleveland
1992	John Riggins, Washington

CANADIAN FOOTBALL HALL OF FAME

5 Willie Pless, LB

NATIONAL COACH OF THE YEAR

2007 Mark Mangino

HEISMAN VOTING

1961	John Hadl (7th)
1968	Bobby Douglass (7th)
1973	David Jaynes (4th)

BOWL GAME MVPS

1961 BLUEBONNET BOWL

Ken Coleman, FB (Offensive MVP)

1969 ORANGE BOWL

Donnie Shanklin, RB (Offensive MVP)

1973 LIBERTY BOWL

David Jaynes, QB (Offensive MVP)

1992 ALOHA BOWL

Dana Stubblefield, DT (MVP)

1995 ALOHA BOWL

Mark Williams, QB (MVP)

2005 FORT WORTH BOWL

Jason Swanson, QB (MVP)

2008 FEDEX ORANGE BOWL

Aqib Talib, CB (MVP)

2008 INSIGHT BOWL

Dezmon Briscoe, WR (Offensive MVP)

James Holt, LB (Defensive MVP)

ALL-STAR GAME SELECTIONS

ALL-AMERICAN - ((TUCSON, ARIZ.)

Elvin Basham, guard

AMERICAN BOWL - (TAMPA, FLA.)

1968	Bobby Douglass, quarterback
1968	John Zook, end
1968	Dave Morgan, defensive back
1970	Steve Lawson, tackle
1971	Kenny Page, linebacker
1973	Don Goode, defensive end
1975	Steve Taylor, cornerback
1976	Chris Golub, free safety

BLUE-GRAY - (MONTGOMERY, ALA.)

DLUE-UK	AT - (MUNICUMERT, ALA.)
1953	Joe Lundy, tackle
1060	Roger Hill, halfback
1060	Doyle Schick, fullback
1062	Marvin Clothier, tackle
1067	Ken Coleman, fullback
1964	Brian Schweda, tackle
1971	Kenny Page, linebacker
1072	Eddie Sheats, linebacker
1072	Roger Bernhardt, guard
1072	Gery Palmer, tackle
1974	Steve Towle, linebacker
1976	Terry Beeson, linebacker
1983	Paul Fairchild, guard
1983	Reggie Smith, tackle
1984	Bennie Simecka, center
1985	Mike Norseth, quarterback (MVP)
1985	Willie Pless, linebacker
1985	Sylvester Byrd, tight end
1986	Paul Oswald, center
1988	Willie Vaughn, wide receiver
1990	Chip Budde, center
1994	Kwamie Lassiter, defensive back
1994	Gerald McBurrows, defensive back
1996	Scott Whittaker, offensive tackle
1998	Justin Glasgow, offensive guard
2000	Carl Nesmith, defensive back
2001	Algie Atkinson, linebacker
2001	Justin Hartwig, offensive line

CASINO DEL SOL BOWL - (TUCSON, ARIZ.)

2013 Dayne Crist, quarterback

CHALLENGE BOWL - (SEATTLE, WASH.)

1978 Franklin King, defensive	tackie
(Corpus Christi,	Texas)
1962 Rodger McFarland, quart	erback
1963 Armand Baughman, f	ullback

COACHES ALL-AMERICA GAME

1961	Fred Hageman, center
1965	Gale Sayers, halfback
1965	Brian Schweda, tackle
1969	John Zook, end
1969	Bobby Douglass, quarterback
1969	Keith Christensen, tackle
1975	Emmett Edwards, receiver
1976	Dave Scott, offensive tackle
1976	Steve Taylor, cornerback

COLLEGE ALL-STAR - (CHICAGO, ILL.)

1934	Pete Mehringer, tackle
1944	George Dick, end
1951	Mike McCormack, tackle
1954	Bob Hantla, guard
1961	Fred Hageman, center
1962	John Hadl, quarterback
1962	Curtis McClinton, halfback
1965	Gale Sayers, halfback
1969	Bobby Douglass, quarterback
1971	Steve Lawson, tackle
1971	John Riggins, fullback
1971	Larry Brown, end
1974	David Jaynes, quarterback
1975	Emmett Edwards, receiver

COLLEGE GRIDIRON SHOWCASE (ARLINGTON, TEXAS)

2015	Nigel King, wide receiver
2015	Jimmay Mundine, tight end/fullback
2015	Dexter McDonald, cornerback

DIXIE GRIDIRON CLASSIC (ST. GEORGE, UTAH)

Chris Harris, defensive back

EACT_WEST	SHRINE - (TAMPA , FLA.)
1930	Jim Bausch, fullback
1932	George Atkeson, guard
1932	
	Dick Sklar, guard
1937	Clarence Douglass, fullback
1946	Don Fambrough, guard
1950	Mike McCormack, tackle
1951	Oliver Spencer, tackle
1951	George Mrkonic, guard
1953	Bob Hantla, guard
1953	Morris Kay, end
1956	Galen Wahlmeier, center
1959	John Peppercorn, end
1960	Fred Hageman, center
1961	John Hadl, quarterback
1961	Curtis McClinton, halfback
1964	Gale Sayers, halfback
1966	George Harvey, linebacker
1967	Mike Sweatman, linebacker
1973	David Jaynes, quarterback
1973	Don Goode, defensive end
1976	Terry Beeson, linebacker
1977	Tom Dinkel, defensive end
1977	
	Mike Wellman, center
1979	Mike Hubach, kicker
1979	Jim Zidd, defensive end
1980	David Verser, wide receiver
1981	Kyle McNorton, linebacker
1985	Willie Pless, linebacker
1985	Sylvester Byrd, tight end
1988	Willie Vaughn, wide receiver
1991	Tony Sands, running back*
1992	Matt Gay, wide receiver
1993	Dan Eichloff, kicker*
1994	John Jones, offensive guard*
1995	Rod Jones, tackle
1995	L.T. Levine, running back
1996	Ronnie Ward, linebacker*
1997	Ron Warner, linebacker*
1998	Dan Dercher, offensive tackle*
2000	Carl Nesmith, defensive back
2000	(Houston)
2006	Jon Cornish, running back
2008	Marcus Henry, wide receiver
2008	Brandon McAnderson, run. back
2008	James McClinton, defensive tackle
2008	
2010	(Orlando, Fla.)
2010	Todd Reesing, quarterback
2010	Kerry Meier, wide receiver
2010	Darrell Stuckey, safety
2012	Steven Johnson, linebacker
2013	Tanner Hawkinson, offensive line
2013	Bradley McDougald, safety
2015	Ben Heeney, linebacker
2017	Fish Smithson, safety
2019	loe Dineen Ir linebacker
2019	Daniel Wise, defensive line
2022	Earl Bostick Jr., tackle
	yed in Palo Alto, Calif.)
,piu	,

HULA BOWL	- (HONOLULU, HAWAI'I)
1959	John Peppercorn, end
1961	John Hadl, quarterback
1961	Curtis McClinton, halfback
1964	Gale Sayers, halfback
1966	George Harvey, linebacker
1967	Mike Sweatman, linebacker
1971	Mike McCoy, center
1973	David Jaynes, quarterback
1979	Mike Hubach, kicker
1980	Joe Tumpich, safety
1981	Bryan Horn, defensive end

1982	Wayne Capers, receiver
1982	Don Fambrough, coach
1983	Bruce Kallmeyer, kicker
1985	Mike Norseth, quarterback
1985	Richard Estell, wide receiver
1991	Tony Sands, tailback
1991	Christopher Perez, off. tackle
1992	Dana Stubblefield, def. tackle
1993	Chris Maumalanga, def. tackle
1994	John Jones, offensive guard
1995	Mark Williams, quarterback
1996	Isaac Byrd, wide receiver
2004	David McMillan, defensive end
2004	Brandon Rideau, wide receiver
2004	Joe Vaughn, offensive line

JAPAN BOWL - (TOKYO, JAPAN)

1979	Mike Hubach, kicker
1981	Kyle McNorton, linebacker
1983	Paul Fairchild, guard

LAS VEGAS BOWL - (LAS VEGAS, NEV.)

2005 Nick Reid, linebacker

MEDAL OF HONOR BOWL (CHARLESTON, S.C.)

2015 Cassius Sendish, safety

NFLPA - (C	ARSON, CALIF.)
2011	Brad Thorson, tackle
2013	Dayne Crist, quarterback
2013	Trevor Marrongelli, offensive line
2013	Toben Opurum, defensive line
2013	Josh Williams, defensive line
2013	Duane Zlatnik, offensive line
2014	James Sims, running back
2015	Nick Harwell, wide receiver
2019	Steven Sims Jr., wide receiver
2019	Dwayne Wallace, offensive line
2022	Earl Bostick Jr., offensive line

NORTH-SOUTH - (MIAMI, FLA.)

1948	Hugh Johnson, tackle
1949	Forrest Griffith, halfback
1950	Wade Stinson, halfback
1952	Bob Brandeberry, halfback
1970	Larry Brown, end
1970	John Riggins, fullback

PARADISE BOWL - (ST. GEORGE, UTAH)

2002	Leo Etienne, linebacker
2002	Greg Cole, linebacker

PRO BOUND SPORTS BOWL (LITTLE ROCK, ARK.)

2010	Angus Quigley, running bac	.K
2010	Johnathan Wilson, wide receive	er

ROTARY GRIDIRON CLASSIC (ORLANDO, FLA.)

Justin Sands, offensive tackle

REESE'S SENIOR BOWL - (MOBILE, ALA.) Oliver Spencer, tackle

1954	Bob Hantla, guard
1961	Fred Hageman, center
1963	Marvin Clothier, tackle
1964	Ken Coleman, fullback
1969	John Zook, end
1969	Bobby Douglass, quarterback
1968	Keith Christensen, tackle
1971	John Riggins, fullback
1973	Eddie Sheats, linebacker
1973	Roger Bernhardt, guard
1973	Gery Palmer, tackle
1973	Don Goode, defensive end
1973	Mitch Sutton, defensive tackle
1974	David Jaynes, quarterback
1974	Emmett Edwards, receiver
1976	Eddie Lewis, cornerback
1977	Terry Beeson, linebacker
1977	Mike Butler, defensive tackle

1	977	Laverne Smith, halfback
1	979	Mike Wellman, offensive line
1	980	LeRoy Irvin safety
1	980	David Verser, wide receiver
1	983	Wayne Capers, wide receiver
1	984	Bruce Kallmeyer, kicker
1	984	Frank Seurer, quarterback
1	986	Mike Norseth, quarterback
1	986	Willie Pless, linebacker
1	989	Willie Vaughn, wide receiver
	993	Gilbert Brown, defensive tackle
	993	Keith Loneker, offensive tackle
	994	Dan Eichloff, kicker
	996	Dorian Brew, defensive back
	996	June Henley, running back
2	001	Moran Norris, fullback
2	002	Nate Dwyer, defensive tackle
	015	JaCorey Shepherd, cornerback
	020	Hakeem Adeniji, offensive line
		Azur Kamara, outside linebacker
2	022	Lonnie Phelps Jr., defensive line

SPIRAL TROPICAL BOWL -

(DAI	IUNA DEACH, FLA.)
2016	Damani Mosby, defensive end
2016	Marnez Ogletree, cornerback
2016	Tevin Shaw, safety
2018	Jayson Rhodes, offensive line
2019	Brian Lipscomb, linebacker
2019	Mavin Saunders, tight end
2019	Ryan Schadler, wide receiver-kick returner
2019	Dwayne Wallace, offensive line
2020	Codey Cole III, defensive lineman*
2020	Darrius Moragne, defensive lineman*
2020	Carter Stanley, quarterback*
2020	Bryce Torneden, safety*
(* - G	ame played in DeLand, Fla.)

STATE FARM ALL-STAR FOOTBALL **CHALLENGE - (ARLINGTON, TEXAS)**

Carter Stanley, quarterback

TEXAS CENTENNIAL ALL-STAR (DALLAS, TEXAS)

1936	Dick Sklar, guard
1936	John Peterson, back

TEXAS VS. THE NATION - (EL PASO, TEXAS)

James Holt, linebacker Greg Brown, cornerback

U.S. BOWL - (WASHINGTON, D.C.)

Elvin Basham, guard

ALL-CONFERENCE HONORS

(first-tear 1907	RI VALLEY - 1907-28			VEN - 1948 - 57			Nolan Cromwell	QB		Chris Enneking	OL (H
907	m honorees listed)			m honorees listed)			Kurt Knoff	SS		Harrison Hill	WR (H
	Howard "Tub" Reed	G	1948	Dick Gilman	QB	1976	Terry Beeson	LB		Dion Johnson	DL (H
908	Swede Carlson	C		Forrest Griffith	FB		Chris Golub	FS		Andrew LeClair	LB (H
	Carl Pleasant	E		Bryan Sperry	E	1977	Tom Fitch	SS		Dion Rayford	DL (H
	Howard "Tub" Reed	G		Dick Tomlinson	G	1978	Mike Hubach	K K		Dylen Smith	QB (H
909	Ellis Davidson	G	1949	Bill Schaake	E	1979	Mike Hubach	K	2000	Nate Dwyer	DL (2n
	Swede Carlson	C		Dick Tomlinson	G		David Verser	WR		Carl Nesmith	DB (2n
	Carl Pleasant		1950	Mike McCormack	T	1980	Kerwin Bell	TB		David Winbush	RB (2n
910	Earl Ammons	F	1550	George Mrkonic	Ġ	.500	Stan Gardner	NG		Moran Norris	RB (3r
310		G					Bucky Scribner	P		Marc Owen	OL (3r
	Ellis Davidson		***************************************	Wade Stinson	HB			S			
911	Earl Ammons	FB	1951	Bob Brandeberry	НВ		Joe Tumpich			Andrew Davison	DB (H
912	Harold Brownlee	E		Bob Hantla	G		David Verser	WR		Harrison Hill	WR (H
	H. E. Burnham	G		Charlie Hoag	HB	1981	Wayne Capers	WR		Chaz Murphy	DL (H
	Bill Weidlein	T		George Kennard	G		David Lawrence	OG		Marcus Rogers	LB (H
913	Will Burton	T		John Konek	HB		Kyle McNorton	LB		Dylen Smith	WB (H
3.0	Butch Stuewe	FB		George Mrkonic	T		Bucky Scribner	P P K	2001	Nate Dwyer	DT (1
	Bill Weidlein	G		Bill Schaake	Ė	1982	Bucky Scribner		200.	Justin Hartwig	OL (2n
						1983		<u>г</u>			
914	Andy Groft	G		Oliver Spencer	Ţ	1983	Bruce Kallmeyer	, K		Marcus Rogers	LB (3r
	Tony James	G/T		Orban Tice	E		Willie Pless	LB		Algie Atkinson	LB (H
	Ad Lindsey	HB	1952	Galen Fiss	FB	1984	Willie Pless	LB		Andrew Davison	DB (H
916	Will Burton	G		Bob Hantla	G	1985	Richard Estell	WR		Roger Ross	WR (H
	Ad Lindsey	НВ		Charlie Hoag	НВ		Willie Pless	LB	2002	Byron Gasaway	WR (H
917		QB				1986	Willie Vaughn	WR	2002	Justin Sands	OL (H
71/	Stem Foster			Paul Leoni	E				2003		
	Dutch Lonborg	E		Gil Reich	DB	1988	Willie Vaughn	WR	2005	Curtis Ansel	P (31
	George Nettels	T		Oliver Spencer	T	1989	Quintin Smith	WR		Charles Gordon	KR (3)
919	Scrubby Laslett	E	1956	Frank Gibson	T	1990	Dan Eichloff	Р		Adrian Jones	OL (3r
	Dutch Lonborg	Ē		Jim Letcavits	E	1991	Dan Eichloff	P/K		Gabriel Toomey	LB (3r
	Frank Mandeville	FB	1957	Jim Letcavits	····		Christopher Perez	OT		Joe Vaughn	OL (3)
20		QB	1331	JIIII ECICUVIIJ	L		Tony Sands	TB		Bill Whittemore	QB (3)
920	Dutch Lonborg		DIA TO	TIT 1050 05							
921	Pete Jones	G		iHT - 1958-95			Dana Stubblefield	DT		Clark Green	RB (H
23	Charles Black	E	(first-tea	nm honorees listed)			Doug Terry	S		John Randle	DB (H
	Bob Mosby	T	1958	Homer Floyd	HB	1992	Dwayne Chandler	TE		Nick Reid	LB (H
24	Babe Smith			John Peppercorn	T		Dan Eichloff	K		Mark Simmons	WR (H
	Dabe Silliti		1959	John Hadl	HB		Chip Hilleary	QB		Tony Stubbs	DB (H
IC CIV	1020 47		1959						2004		
	- 1929-47			Fred Hageman	C		John Jones	OG	2004	Charles Gordon	CB (1:
irst-tear	m honorees listed)			Curtis McClinton	HB		Kwamie Lassiter	S		David McMillan	DE (1:
929	Jim Bausch	FB		John Peppercorn	E		Keith Loneker	OT		Nick Reid	LB (2n
	John Schopflin	T	1960	Elvin Basham	E G		Dana Stubblefield	DT		Joe Vaughn	OL (2n
930	Jim Bausch	HB	.500	John Hadl	QB	1993	Hessley Hempstead	OG		Jermial Ashley	DL (H
730	Ormand Beach	FB				1555	June Henley	RB		Charles Gordon	WR (H
				Fred Hageman	C						
	Forrest Cox	НВ		Curtis McClinton	НВ		John Jones	OG		Rodney Harris	DB (H
	Earl Foy	T	1961	Elvin Basham	G		Chris Maumalanga	DT		Brandon Rideau	WR (H
	Charles Smoot	C		John Hadl	QB	1994	Hessley Hempstead	OG		Tony Stubbs	DB (H
931	Otto Rost	T		Curtis McClinton	HB	1995	Chris Banks	OG		Gabriel Toomey	LB (H
932	George Atkeson		1962	Gale Sayers	HB	.555	Dorian Brew	DB	2005	Charles Gordon	KR/PR (1:
JJZ							Donail Dicw		2003	Charlton Keith	
	Pete Mehringer	Ţ	1963	Pete Quatrochi	C	DIC 10	1006 PRESENT				DL (1:
	Elmer Schaake	HB		Gale Sayers	HB		- 1996-PRESENT			Nick Reid	LB (1:
933	Ernest Casini	E		Mike Shinn	E	1996	Isaac Byrd	WR (2nd)		Jermial Ashley	DL (2n
	Pete Mehringer	T	1964	Gary Duff	НВ		June Henley	RB (2nd)		Charles Gordon	DB (2n
934	Milo Clawson			Gale Sayers	HB		Ronnie Ward	LB (2nd)		Rodney Allen	DL (H
	George Hapgood	T		Brian Schweda							
734		Т								Banks Floodman	IR/U
734		HB	1005		T		Tony Blevins	DB (3rd)		Banks Floodman	LB (H
	Dick Sklar	G	1965	Dick Pratt	T G		Tony Blevins Ron Warner	DB (3rd) DL (3rd)		Rodney Fowler	DB (H
	Dick Sklar Rutherford Hayes	G E	1966	Dick Pratt Mike Sweatman	T G LB		Tony Blevins Ron Warner Jason Harris	DB (3rd) DL (3rd) DB (HM)		Rodney Fowler Charles Gordon	DB (H WR (H
	Dick Sklar	G		Dick Pratt	T G		Tony Blevins Ron Warner	DB (3rd) DL (3rd)		Rodney Fowler	DB (H WR (H
	Dick Sklar Rutherford Hayes John Peterson	G E FB	1966	Dick Pratt Mike Sweatman Bobby Douglass	T G LB QB	1997	Tony Blevins Ron Warner Jason Harris Scott Whittaker	DB (3rd) DL (3rd) DB (HM) OL (HM)		Rodney Fowler Charles Gordon Clark Green	DB (H WR (H RB (H
	Dick Sklar Rutherford Hayes John Peterson Ed Phelps	G E FB C	1966	Dick Pratt Mike Sweatman Bobby Douglass John Greene	T G LB QB G	1997	Tony Blevins Ron Warner Jason Harris Scott Whittaker Ron Warner	DB (3rd) DL (3rd) DB (HM) OL (HM) LB (1st)		Rodney Fowler Charles Gordon Clark Green Kevin Kane	DB (H WR (H RB (H LB (H
935	Dick Sklar Rutherford Hayes John Peterson Ed Phelps Dick Sklar	G E FB C G	1966	Dick Pratt Mike Sweatman Bobby Douglass John Greene Mike Sweatman	T G LB QB G LB	1997	Tony Blevins Ron Warner Jason Harris Scott Whittaker Ron Warner Tony Blevins	DB (3rd) DL (3rd) DB (HM) OL (HM) LB (1st) DB (2nd)		Rodney Fowler Charles Gordon Clark Green Kevin Kane David Ochoa	DB (H WR (H RB (H LB (H OL (H
935	Dick Sklar Rutherford Hayes John Peterson Ed Phelps Dick Sklar Clarence Douglass	G E FB C G FB	1966 1967	Dick Pratt Mike Sweatman Bobby Douglass John Greene Mike Sweatman John Zook	T G LB QB G	1997	Tony Blevins Ron Warner Jason Harris Scott Whittaker Ron Warner Tony Blevins Dean Royal	DB (3rd) DL (3rd) DB (HM) OL (HM) LB (1st) DB (2nd) P (2nd)		Rodney Fowler Charles Gordon Clark Green Kevin Kane David Ochoa Brandon Perkins	DB (H WR (H RB (H LB (H OL (H LB (H
35	Dick Sklar Rutherford Hayes John Peterson Ed Phelps Dick Sklar Clarence Douglass Lewis Ward	G E FB C G FB	1966	Dick Pratt Mike Sweatman Bobby Douglass John Greene Mike Sweatman John Zook Keith Christensen	T G LB QB G LB DE T	1997	Tony Blevins Ron Warner Jason Harris Scott Whittaker Ron Warner Tony Blevins Dean Royal Brett McGraw	DB (3rd) DL (3rd) DB (HM) OL (HM) LB (1st) DB (2nd) P (2nd) DL (3rd)		Rodney Fowler Charles Gordon Clark Green Kevin Kane David Ochoa Brandon Perkins Mark Simmons	DB (H WR (H RB (H LB (H OL (H LB (H WR (H
935	Dick Sklar Rutherford Hayes John Peterson Ed Phelps Dick Sklar Clarence Douglass	G E FB C G	1966 1967	Dick Pratt Mike Sweatman Bobby Douglass John Greene Mike Sweatman John Zook	T G LB QB G LB	1997	Tony Blevins Ron Warner Jason Harris Scott Whittaker Ron Warner Tony Blevins Dean Royal	DB (3rd) DL (3rd) DB (HM) OL (HM) LB (1st) DB (2nd) P (2nd) DL (3rd) LB (HM)		Rodney Fowler Charles Gordon Clark Green Kevin Kane David Ochoa Brandon Perkins	DB (HI WR (HI RB (HI LB (HI OL (HI LB (HI WR (HI DB (HI
935 937 938	Dick Sklar Rutherford Hayes John Peterson Ed Phelps Dick Sklar Clarence Douglass Lewis Ward Ferrell Anderson	G E FB C G FB T G	1966 1967	Dick Pratt Mike Sweatman Bobby Douglass John Greene Mike Sweatman John Zook Keith Christensen	T G LB QB G LB DE T QB	1997	Tony Blevins Ron Warner Jason Harris Scott Whittaker Ron Warner Tony Blevins Dean Royal Brett McGraw	DB (3rd) DL (3rd) DB (HM) OL (HM) LB (1st) DB (2nd) P (2nd) DL (3rd)		Rodney Fowler Charles Gordon Clark Green Kevin Kane David Ochoa Brandon Perkins Mark Simmons	DB (H WR (H RB (H LB (H OL (H LB (H WR (H DB (H
935 937 938 940	Dick Sklar Rutherford Hayes John Peterson Ed Phelps Dick Sklar Clarence Douglass Lewis Ward Ferrell Anderson Don Pierce	G E FB C G FB T G	1966 1967	Dick Pratt Mike Sweatman Bobby Douglass John Greene Mike Sweatman John Zook Keith Christensen Bobby Douglass Emery Hicks	T G LB G G LB DE T QB LB LB LB	1997	Tony Blevins Ron Warner Jason Harris Scott Whittaker Ron Warner Tony Blevins Dean Royal Brett McGraw Patrick Brown Maurice Gaddie	DB (3rd) DL (3rd) DB (HM) OL (HM) LB (1st) DB (2nd) P (2nd) DL (3rd) LB (HM) DB (HM)		Rodney Fowler Charles Gordon Clark Green Kevin Kane David Ochoa Brandon Perkins Mark Simmons Aqib Talib Kyle Tucker	DB (H WR (H RB (H LB (H OL (H LB (H WR (H DB (H
935 937 938 940	Dick Sklar Rutherford Hayes John Peterson Ed Phelps Dick Sklar Clarence Douglass Lewis Ward Ferrell Anderson Don Pierce Hub Ulrich	G E FB C G FB T G C	1966 1967	Dick Pratt Mike Sweatman Bobby Douglass John Greene Mike Sweatman John Zook Keith Christensen Bobby Douglass Emery Hicks John Mosier	T G LB G LB DE T G G LB TE	1997	Tony Blevins Ron Warner Jason Harris Scott Whittaker Ron Warner Tony Blevins Dean Royal Brett McGraw Patrick Brown Maurice Gaddie Joe Garcia	DB (3rd) DL (3rd) DB (HM) OL (HM) LB (ist) DB (2nd) P (2nd) DL (3rd) LB (HM) DB (HM) PK (HM)	2006	Rodney Fowler Charles Gordon Clark Green Kevin Kane David Ochoa Brandon Perkins Mark Simmons Aqib Talib Kyle Tucker Bob Whitaker	DB (H WR (H RB (H LB (H OL (H LB (H WR (H DB (H P (H OL (H
935 937 938 940 941	Dick Sklar Rutherford Hayes John Peterson Ed Phelps Dick Sklar Clarence Douglass Lewis Ward Ferrell Anderson Don Pierce Hub Ulrich Ray Evans	G E FB C G T T C E HB	1966 1967	Dick Pratt Mike Sweatman Bobby Douglass John Greene Mike Sweatman John Zook Keith Christensen Bobby Douglass Emery Hicks John Mosier John Riggins	T G LB QB LB DE T G B LB LB TE FB	1997	Tony Blevins Ron Warner Jason Harris Scott Whittaker Ron Warner Tony Blevins Dean Royal Brett McGraw Patrick Brown Maurice Gaddie Joe Garcia Justin Glasgow	DB (3rd) DL (3rd) DB (HM) OL (HM) LB (ist) DB (2nd) P (2nd) DL (3rd) LB (HM) DB (HM) DB (HM) DOL (HM)	2006	Rodney Fowler Charles Gordon Clark Green Kevin Kane David Ochoa Brandon Perkins Mark Simmons Aqib Talib Kyle Tucker Bob Whitaker Jon Cornish	DB (H WR (H RB (H LB (H OL (H LB (H WR (H DB (H P (H OL (H
937 937 938 940 941 942 943	Dick Sklar Rutherford Hayes John Peterson Ed Phelps Dick Sklar Clarence Douglass Lewis Ward Ferrell Anderson Don Pierce Hub Ulrich Ray Evans Frank Gruden	G E FB C G FB T G C HB	1966 1967 1968	Dick Pratt Mike Sweatman Bobby Douglass John Greene Mike Sweatman John Zook Keith Christensen Bobby Douglass Emery Hicks John Mosier John Riggins John Zook	T G G LB G LB DE T G B LB LB LB LB LB LB LB LB LB T E F B DE	1997	Tony Blevins Ron Warner Jason Harris Scott Whittaker Ron Warner Tony Blevins Dean Royal Brett McGraw Patrick Brown Maurice Gaddie Joe Garcia Justin Glasgow Jason Harris	DB (3rd) DL (3rd) DB (HM) OL (HM) LB (1st) DB (2nd) P (2nd) DL (3rd) LB (HM) DB (HM) DK (HM) DK (HM) DB (HM) DB (HM)	2006	Rodney Fowler Charles Gordon Clark Green Kevin Kane David Ochoa Brandon Perkins Mark Simmons Aqib Talib Kyle Tucker Bob Whitaker Jon Cornish Aqib Talib	DB (H WR (H RB (H LB (H OL (H UR (H DB (H P (H OL (H DB (1 DB (1
335 337 338 340 341 342 343	Dick Sklar Rutherford Hayes John Peterson Ed Phelps Dick Sklar Clarence Douglass Lewis Ward Ferrell Anderson Don Pierce Hub Ulrich Ray Evans Frank Gruden Charlie Moffatt	G E FB C G FB T G C HB	1966 1967	Dick Pratt Mike Sweatman Bobby Douglass John Greene Mike Sweatman John Zook Keith Christensen Bobby Douglass Emery Hicks John Mosier John Riggins John Zook Dale Evans	T G LB OB G LB DE T OB LB TE FB DE C	1997	Tony Blevins Ron Warner Jason Harris Scott Whittaker Ron Warner Tony Blevins Dean Royal Brett McGraw Patrick Brown Maurice Gaddie Joe Garcia Justin Glasgow Jason Harris Mike Lies	DB (3rd) DL (3rd) DB (HM) OL (HM) LB (1st) DB (2nd) P (2nd) DL (3rd) LB (HM) DB (HM) PK (HM) OL (HM) OL (HM) OD (HM)	2006	Rodney Fowler Charles Gordon Clark Green Kevin Kane David Ochoa Brandon Perkins Mark Simmons Aqib Talib Kyle Tucker Bob Whitaker Jon Cornish Aqib Talib Brandon McAnderson	DB (H WR (H RB (H LB (H OL (H LB (H WR (H DB (H P (H OL (H DB (1 FB (2r
35 37 38 40 41 42 43 44	Dick Sklar Rutherford Hayes John Peterson Ed Phelps Dick Sklar Clarence Douglass Lewis Ward Ferrell Anderson Don Pierce Hub Ulrich Ray Evans Frank Gruden	G E FB C G FB T G C HB	1966 1967 1968	Dick Pratt Mike Sweatman Bobby Douglass John Greene Mike Sweatman John Zook Keith Christensen Bobby Douglass Emery Hicks John Mosier John Riggins John Zook	T G LB G C LB DE T QB LB TE FB DE C LB	1997	Tony Blevins Ron Warner Jason Harris Scott Whittaker Ron Warner Tony Blevins Dean Royal Brett McGraw Patrick Brown Maurice Gaddie Joe Garcia Justin Glasgow Jason Harris	DB (3rd) DL (3rd) DB (HM) OL (HM) LB (1st) DB (2nd) P (2nd) DL (3rd) LB (HM) DB (HM) PK (HM) OL (HM) OL (HM) OD (HM)	2006	Rodney Fowler Charles Gordon Clark Green Kevin Kane David Ochoa Brandon Perkins Mark Simmons Aqib Talib Kyle Tucker Bob Whitaker Jon Cornish Aqib Talib	DB (H WR (H RB (H LB (H OL (H LB (H WR (H DB (H P (H OL (H DB (1 FB (2r
35 37 38 40 41 42 43 44 45	Dick Sklar Rutherford Hayes John Peterson Ed Phelps Dick Sklar Clarence Douglass Lewis Ward Ferrell Anderson Don Pierce Hub Ulrich Ray Evans Frank Gruden Charlie Moffatt Dave Schmidt	G E FB C G G C E HB HB HB	1966 1967 1968	Dick Pratt Mike Sweatman Bobby Douglass John Greene Mike Sweatman John Zook Keith Christensen Bobby Douglass Emery Hicks John Mosier John Riggins John Zook Dale Evans Emery Hicks	T G LB G C LB DE T QB LB TE FB DE C LB	1997	Tony Blevins Ron Warner Jason Harris Scott Whittaker Ron Warner Tony Blevins Dean Royal Brett McGraw Patrick Brown Maurice Gaddie Joe Garcia Justin Glasgow Jason Harris Mike Lies Eric Vann	DB (3rd) DL (3rd) DB (HM) OL (HM) LB (1st) DB (2nd) P (2nd) DL (3rd) LB (HM) DB (HM) PK (HM) OL (HM) DB (HM) PK (HM) OL (HM) DB (HM) RB (HM)	2006	Rodney Fowler Charles Gordon Clark Green Kevin Kane David Ochoa Brandon Perkins Mark Simmons Aqib Talib Kyle Tucker Bob Whitaker Jon Cornish Aqib Talib Brandon McAnderson David Ochoa	DB (H WR (H RB (H LB (H OL (H UR (H DB (H P (H OL (H RB (1 DB (1 DB (1 C) (2 C) (2 C) (2 C) (1 C) (1 C
35 37 38 40 41 42 43 44 45	Dick Sklar Rutherford Hayes John Peterson Ed Phelps Dick Sklar Clarence Douglass Lewis Ward Ferrell Anderson Don Pierce Hub Ulrich Ray Evans Frank Gruden Charlie Moffatt Dave Schmidt Ray Evans	G E FB C G T G G HB HB HB	1966 1967 1968	Dick Pratt Mike Sweatman Bobby Douglass John Greene Mike Sweatman John Zook Keith Christensen Bobby Douglass Emery Hicks John Mosier John Riggins John Zook Dale Evans Emery Hicks Steve Lawson	T G LB QB G LB DE T QB LB TE FB DE C LB G		Tony Blevins Ron Warner Jason Harris Scott Whittaker Ron Warner Tony Blevins Dean Royal Brett McGraw Patrick Brown Maurice Gaddie Joe Garcia Justin Glasgow Jason Harris Mike Lies Eric Vann Michael Allen	DB (3rd) DL (3rd) DB (HM) OL (HM) LB (ist) DB (2nd) P (2nd) DL (3rd) LB (HM) DB (HM) PK (HM) OL (HM) DB (Srd)	2006	Rodney Fowler Charles Gordon Clark Green Kevin Kane David Ochoa Brandon Perkins Mark Simmons Aqib Talib Kyle Tucker Bob Whitaker Jon Cornish Aqib Talib Brandon McAnderson David Ochoa Jerome Kemp	DB (H WR (H RB (H LB (H LB (H WR (H DB (H P (H OL (H RB (I DB (I FB (2T OL (2r DB (H
35 37 38 40 41 42 43 44 45	Dick Sklar Rutherford Hayes John Peterson Ed Phelps Dick Sklar Clarence Douglass Lewis Ward Ferrell Anderson Don Pierce Hub Ulrich Ray Evans Frank Gruden Charlie Moffatt Dave Schmidt Ray Evans Don Fambrough	G E FB C G FB T G E HB G HB G HB G	1966 1967 1968 1969 1970	Dick Pratt Mike Sweatman Bobby Douglass John Greene Mike Sweatman John Zook Keith Christensen Bobby Douglass Emery Hicks John Mosier John Riggins John Zook Dale Evans Emery Hicks Steve Lawson John Riggins	G LB G LB		Tony Blevins Ron Warner Jason Harris Scott Whittaker Ron Warner Tony Blevins Dean Royal Brett McGraw Patrick Brown Maurice Gaddie Joe Garcia Justin Glasgow Jason Harris Mike Lies Eric Vann Michael Allen Dan Dercher	DB (3rd) DL (3rd) DB (HM) OL (HM) LB (1st) DB (2nd) P (2nd) DL (3rd) LB (HM) DB (HM) DB (HM) OL (HM) DB (HM) DB (HM) OL (HM) DB (HM) OL (HM) DB (3rd) OL (3rd)	2006	Rodney Fowler Charles Gordon Clark Green Kevin Kane David Ochoa Brandon Perkins Mark Simmons Aqib Talib Kyle Tucker Bob Whitaker Jon Cornish Aqib Talib Brandon McAnderson David Ochoa Jerome Kemp James McClinton	DB (H WR (H RB (H LB (H OL (H UB (H DB (H P (H DB (I FB (2r OL (2r DB (H DL (H
35 37 38 40 41 42 43 44 45	Dick Sklar Rutherford Hayes John Peterson Ed Phelps Dick Sklar Clarence Douglass Lewis Ward Ferrell Anderson Don Pierce Hub Ulrich Ray Evans Frank Gruden Charlie Moffatt Dave Schmidt Ray Evans Don Fambrough Lynne McNutt	G E FB C G FB T G C HB G HB G HB G G G G	1966 1967 1968	Dick Pratt Mike Sweatman Bobby Douglass John Greene Mike Sweatman John Zook Keith Christensen Bobby Douglass Emery Hicks John Mosier John Riggins John Zook Dale Evans Emery Hicks Steve Lawson John Riggins	T G LB OB G LB DE T OB LB TE FB DE C LB G FB LB		Tony Blevins Ron Warner Jason Harris Scott Whittaker Ron Warner Tony Blevins Dean Royal Brett McGraw Patrick Brown Maurice Gaddie Joe Garcia Justin Glasgow Jason Harris Mike Lies Eric Vann Michael Allen Dan Dercher Steve Bratten	DB (3rd) DL (3rd) DB (HM) OL (HM) LB (1st) DB (2nd) P (2nd) P (2nd) DL (3rd) LB (HM) DB (HM) PK (HM) OL (HM) DB (HM) OL (HM) DB (HM) OL (HM) CD (3rd) OL (3rd) OL (3rd) OL (3rd) OL (3rd) OL (3rd) OL (4M)	2006	Rodney Fowler Charles Gordon Clark Green Kevin Kane David Ochoa Brandon Perkins Mark Simmons Aqib Talib Kyle Tucker Bob Whitaker Jon Cornish Aqib Talib Brandon McAnderson David Ochoa Jerome Kemp James McClinton Mike Rivera	DB (H WR (H RB (H LB (H OL (H LB (H DB (H DB (H P (H OL (H FB (Zr OL (Zr DB (H LB (H RB (H
35 37 38 40 41 42 43 44 45	Dick Sklar Rutherford Hayes John Peterson Ed Phelps Dick Sklar Clarence Douglass Lewis Ward Ferrell Anderson Don Pierce Hub Ulrich Ray Evans Frank Gruden Charlie Moffatt Dave Schmidt Ray Evans Don Fambrough	G E FB C G G C E HB G HB G G G HB G G G G HB G G G G G G	1966 1967 1968 1969 1970	Dick Pratt Mike Sweatman Bobby Douglass John Greene Mike Sweatman John Zook Keith Christensen Bobby Douglass Emery Hicks John Mosier John Riggins John Zook Emery Hicks Steve Lawson John Riggins Kenny Page John Schroll	T G LB QB G LB DE T QB LB TE FB DC C LB G FB LB TF		Tony Blevins Ron Warner Jason Harris Scott Whittaker Ron Warner Tony Blevins Dean Royal Brett McGraw Patrick Brown Maurice Gaddie Joe Garcia Justin Glasgow Jason Harris Mike Lies Eric Vann Michael Allen Dan Dercher Steve Bratten Pat Brown	DB (3rd) DL (3rd) DB (HM) OL (HM) LB (1st) DB (2nd) P (2nd) DL (3rd) LB (HM) DB (HM) PK (HM) OL (HM) DB (HM) OL (HM) DB (HM) DB (3rd) OL (3rd) LB (HM) DB (3rd) OL (3rd) LB (HM) DE (HM)		Rodney Fowler Charles Gordon Clark Green Kevin Kane David Ochoa Brandon Perkins Mark Simmons Aqib Talib Kyle Tucker Bob Whitaker Jon Cornish Aqib Talib Brandon McAnderson David Ochoa Jerome Kemp James McClinton Mike Rivera Bob Whitaker	DB (H WR (H RB (H LB (H LB (H LB (H LB (H DB (H P (H OL (H C)
35 37 38 40 41 42 43 44 45	Dick Sklar Rutherford Hayes John Peterson Ed Phelps Dick Sklar Clarence Douglass Lewis Ward Ferrell Anderson Don Pierce Hub Ulrich Ray Evans Frank Gruden Charlie Moffatt Dave Schmidt Ray Evans Don Fambrough Lynne McNutt	G E FB C G G T HB G G HB G G G B HB E HB G G G G E HB G G G G G E E	1966 1967 1968 1969 1970	Dick Pratt Mike Sweatman Bobby Douglass John Greene Mike Sweatman John Zook Keith Christensen Bobby Douglass Emery Hicks John Mosier John Riggins John Zook Dale Evans Emery Hicks Steve Lawson John Riggins	T G LB QB G LB DE T QB LB TE FB DE C LB G FB LB TE LB TE LB		Tony Blevins Ron Warner Jason Harris Scott Whittaker Ron Warner Tony Blevins Dean Royal Brett McGraw Patrick Brown Maurice Gaddie Joe Garcia Justin Glasgow Jason Harris Mike Lies Eric Vann Michael Allen Dan Dercher Steve Bratten	DB (3rd) DL (3rd) DB (HM) OL (HM) LB (1st) DB (2nd) P (2nd) P (2nd) DL (3rd) LB (HM) DB (HM) PK (HM) OL (HM) DB (HM) OL (HM) DB (HM) OL (HM) CD (3rd) OL (3rd) OL (3rd) OL (3rd) OL (3rd) OL (3rd) OL (4M)	2006	Rodney Fowler Charles Gordon Clark Green Kevin Kane David Ochoa Brandon Perkins Mark Simmons Aqib Talib Kyle Tucker Bob Whitaker Jon Cornish Aqib Talib Brandon McAnderson David Ochoa Jerome Kemp James McClinton Mike Rivera	DB (H WR (H RB (H LB (H LB (H LB (H LB (H DB (H P (H OL (H C)
335 337 338 440 441 42 443 444 445 446	Dick Sklar Rutherford Hayes John Peterson Ed Phelps Dick Sklar Clarence Douglass Lewis Ward Ferrell Anderson Don Pierce Hub Ulrich Ray Evans Frank Gruden Charlie Moffatt Dave Schmidt Ray Evans Don Fambrough Lynne McNutt Dave Schmidt Otto Schnellbacher	G E FB C G G T HB G G HB G G G B HB E HB G G G G E HB G G G G G E E	1966 1967 1968 1969 1970 1971	Dick Pratt Mike Sweatman Bobby Douglass John Greene Mike Sweatman John Zook Keith Christensen Bobby Douglass Emery Hicks John Mosier John Riggins John Zook Dale Evans Emery Hicks Steve Lawson John Riggins Kenny Page John Schroll Eddie Sheats	T G LB QB G LB DE T QB LB TE FB DE C LB G FB LB TE LB TE LB		Tony Blevins Ron Warner Jason Harris Scott Whittaker Ron Warner Tony Blevins Dean Royal Brett McGraw Patrick Brown Maurice Gaddie Joe Garcia Justin Glasgow Jason Harris Mike Lies Eric Vann Michael Allen Dan Dercher Steve Bratten Pat Brown Termaine Fulton	DB (3rd) DL (3rd) DB (HM) OL (HM) LB (1st) DB (2nd) P (2nd) DL (3rd) LB (HM) PK (HM) OL (HM) PK (HM) OL (HM) DB (3rd) OL (3rd) LB (HM) DE/OLB (HM) WR (HM)		Rodney Fowler Charles Gordon Clark Green Kevin Kane David Ochoa Brandon Perkins Mark Simmons Aqib Talib Kyle Tucker Bob Whitaker Jon Cornish Aqib Talib Brandon McAnderson David Ochoa Jerome Kemp James McClinton Mike Rivera Bob Whitaker Anthony Collins	DB (H WR (H RB (H LB (H LB (H LB (H LB (H UR (H DB (H OL (H OL (H RB (T DB (1 FB (27 DB (H DL (H LB (H OL (H C) (H
35 37 38 40 41 42 43 44 45 46	Dick Sklar Rutherford Hayes John Peterson Ed Phelps Dick Sklar Clarence Douglass Lewis Ward Ferrell Anderson Don Pierce Hub Ulrich Ray Evans Frank Gruden Charlie Moffatt Dave Schmidt Ray Evans Don Fambrough Lynne McNutt Dave Schmidt Otto Schnellbacher Ray Evans	G E FB C G G T HB G HB G G HB G HB HB	1966 1967 1968 1969 1970	Dick Pratt Mike Sweatman Bobby Douglass John Greene Mike Sweatman John Zook Keith Christensen Bobby Douglass Emery Hicks John Mosier John Riggins John Zook Dale Evans Emery Hicks Steve Lawson John Riggins Kenny Page John Schroll Eddie Sheats Emmett Edwards	T G LB OB C LB DE T OB C LB TE FB DE C LB G FB LB UB C LB C LB C LB C LB C LB C C LB C C LB C C LB C C C C		Tony Blevins Ron Warner Jason Harris Scott Whittaker Ron Warner Tony Blevins Dean Royal Brett McGraw Patrick Brown Maurice Gaddie Joe Garcia Justin Glasgow Jason Harris Mike Lies Eric Vann Michael Allen Dan Dercher Steve Bratten Pat Brown Termaine Fulton Justin Glasgow	DB (3rd) DL (3rd) DB (HM) OL (HM) LB (ist) DB (2nd) P (2nd) DL (3rd) LB (HM) PK (HM) OL (HM) DB (HM) DB (HM) OL (HM) DB (HM) DB (HM) OL (3rd) LB (HM) DB (3rd) OL (3rd) LB (HM) DE (3rd) OL (4rd) DE (3rd) OL (4rd) UB (4rd		Rodney Fowler Charles Gordon Clark Green Kevin Kane David Ochoa Brandon Perkins Mark Simmons Aqib Talib Kyle Tucker Bob Whitaker Jon Cornish Aqib Talib Brandon McAnderson David Ochoa Jerome Kemp James McClinton Mike Rivera Bob Whitaker Anthony Collins James McClinton	DB (H WR (H RB (H LB (H OL (H LB (H OL (H
35 37 38 40 41 42 43 44 45 46	Dick Sklar Rutherford Hayes John Peterson Ed Phelps Dick Sklar Clarence Douglass Lewis Ward Ferrell Anderson Don Pierce Hub Ulrich Ray Evans Frank Gruden Charlie Moffatt Dave Schmidt Ray Evans Don Fambrough Lynne McNutt Dave Schmidt Otto Schnellbacher Ray Evans Don Ettinger	G E FB C G FB T G E HB G G HB G HB G HB G HB G HB G HB	1966 1967 1968 1969 1970 1971	Dick Pratt Mike Sweatman Bobby Douglass John Greene Mike Sweatman John Zook Keith Christensen Bobby Douglass Emery Hicks John Mosier John Riggins John Zook Dale Evans Emery Hicks Steve Lawson John Riggins Kenny Page John Schroll Eddie Sheats Emmett Edwards David Jaynes	T G LB CB		Tony Blevins Ron Warner Jason Harris Scott Whittaker Ron Warner Tony Blevins Dean Royal Brett McGraw Patrick Brown Maurice Gaddie Joe Garcia Justin Glasgow Jason Harris Mike Lies Eric Vann Michael Allen Dan Dercher Steve Bratten Pat Brown Termaine Fulton Justin Glasgow Mike Lies	DB (3rd) DL (3rd) DB (HM) OL (HM) LB (1st) DB (2nd) P (2nd) P (2nd) DL (3rd) LB (HM) DB (HM) OL (HM) PK (HM) OL (HM) DB (HM) OL (HM) DB (3rd) LB (HM) DB (3rd) LB (HM) DL (3rd) LB (HM) DL (3rd) LB (HM) DL (4rd)		Rodney Fowler Charles Gordon Clark Green Kevin Kane David Ochoa Brandon Perkins Mark Simmons Aqib Talib Kyle Tucker Bob Whitaker Jon Cornish Aqib Talib Brandon McAnderson David Ochoa Jerome Kemp James McClinton Mike Rivera Bob Whitaker Anthony Collins James McClinton Joe Mortensen	DB (H WR (H RB (H LB (H LB (H LB (H LB (H DB (H P (H DB (1)
35 37 38 40 41 42 43 44 45 46	Dick Sklar Rutherford Hayes John Peterson Ed Phelps Dick Sklar Clarence Douglass Lewis Ward Ferrell Anderson Don Pierce Hub Ulrich Ray Evans Frank Gruden Charlie Moffatt Dave Schmidt Ray Evans Don Fambrough Lynne McNutt Dave Schmidt Otto Schnellbacher Ray Evans Don Ettinger Don Fambrough	G E FB C G G T HB HB G QB E HB T T G T T G T G T G T G T G T G T G G T G T G G T G T G G G T G G T G G G G T G G T G G G T G G G G T G	1966 1967 1968 1969 1970 1971	Dick Pratt Mike Sweatman Bobby Douglass John Greene Mike Sweatman John Zook Keith Christensen Bobby Douglass Emery Hicks John Mosier John Riggins John Zook Evans Emery Hicks Steve Lawson John Riggins Kenny Page John Schroll Eddie Sheats Emmett Edwards David Jaynes Kurt Knoff	T G LB CB CC	1998	Tony Blevins Ron Warner Jason Harris Scott Whittaker Ron Warner Tony Blevins Dean Royal Brett McGraw Patrick Brown Maurice Gaddie Joe Garcia Justin Glasgow Jason Harris Mike Lies Eric Vann Michael Allen Dan Dercher Steve Bratten Pat Brown Termaine Fulton Justin Glasgow Mike Lies David Winbush	DB (3rd) DL (3rd) DB (HM) OL (HM) LB (1st) DB (2nd) P (2nd) P (2nd) DL (3rd) LB (HM) DB (HM) PK (HM) OL (HM) RB (HM) OL (HM) RB (HM) DB (3rd) OL (3rd) LB (HM) DB (3rd) OL (3rd) LB (HM) OL (HM) RB (HM) OL (HM) RB (HM) OL (HM) RB (HM) OL (HM) RB (HM)		Rodney Fowler Charles Gordon Clark Green Kevin Kane David Ochoa Brandon Perkins Mark Simmons Aqib Talib Kyle Tucker Bob Whitaker Jon Cornish Aqib Talib Brandon McAnderson David Ochoa Jerome Kemp James McClinton Mike Rivera Bob Whitaker Anthony Collins James McClinton Joe Mortensen Aqib Talib	DB (H WR (H RB (H LB (H LB (H LB (H LB (H DB (H P (H OL (H C) C) C) DB (1 DB (1 C) C) DB (H LB (H C) C) L (1 DB (1
35 38 40 41 42 43 44 45 46	Dick Sklar Rutherford Hayes John Peterson Ed Phelps Dick Sklar Clarence Douglass Lewis Ward Ferrell Anderson Don Pierce Hub Ulrich Ray Evans Frank Gruden Charlie Moffatt Dave Schmidt Ray Evans Don Fambrough Lynne McNutt Dave Schmidt Otto Schnellbacher Ray Evans Don Ettinger	G E FB C G G C E HB G G G G HB T HB G G RB HB G G RB F HB G G G F F HB T G G F F HB T G G F HB T G G G G G G G G G G G G G G G G G G	1966 1967 1968 1969 1970 1971	Dick Pratt Mike Sweatman Bobby Douglass John Greene Mike Sweatman John Zook Keith Christensen Bobby Douglass Emery Hicks John Mosier John Riggins John Zook Dale Evans Emery Hicks Steve Lawson John Riggins Kenny Page John Schroll Eddie Sheats Emmett Edwards David Jaynes	T G LB CB		Tony Blevins Ron Warner Jason Harris Scott Whittaker Ron Warner Tony Blevins Dean Royal Brett McGraw Patrick Brown Maurice Gaddie Joe Garcia Justin Glasgow Jason Harris Mike Lies Eric Vann Michael Allen Dan Dercher Steve Bratten Pat Brown Termaine Fulton Justin Glasgow Mike Lies David Winbush Carl Nesmith	DB (3rd) DL (3rd) DB (HM) OL (HM) LB (1st) DB (2nd) P (2nd) P (2nd) DL (3rd) LB (HM) DB (HM) OL (HM) PK (HM) OL (HM) DB (HM) OL (HM) DB (3rd) LB (HM) DB (3rd) LB (HM) DL (3rd) LB (HM) DL (3rd) LB (HM) DL (4rd)		Rodney Fowler Charles Gordon Clark Green Kevin Kane David Ochoa Brandon Perkins Mark Simmons Aqib Talib Kyle Tucker Bob Whitaker Jon Cornish Aqib Talib Brandon McAnderson David Ochoa Jerome Kemp James McClinton Mike Rivera Bob Whitaker Anthony Collins James McClinton Joe Mortensen Aqib Talib Marcus Henry	DB (H WR (H RB (H LB (H LB (H LB (H LB (H DB (H P (H OL (H RB (T DB (T D
335 337 338 440 441 42 443 444 445 446	Dick Sklar Rutherford Hayes John Peterson Ed Phelps Dick Sklar Clarence Douglass Lewis Ward Ferrell Anderson Don Pierce Hub Ulrich Ray Evans Frank Gruden Charlie Moffatt Dave Schmidt Ray Evans Don Fambrough Lynne McNutt Dave Schmidt Otto Schnellbacher Ray Evans Don Ettinger Don Fambrough Forrest Griffith	G E FB C G G C E HB G G G G HB T HB G G RB HB G G RB F HB G G G F F HB T G G F F HB T G G F HB T G G G G G G G G G G G G G G G G G G	1968 1968 1969 1970 1971 1972 1973	Dick Pratt Mike Sweatman Bobby Douglass John Greene Mike Sweatman John Zook Keith Christensen Bobby Douglass Emery Hicks John Mosier John Riggins John Zook Dale Evans Emery Hicks Steve Lawson John Riggins Kenny Page John Schroll Eddie Sheats Emmett Edwards David Jaynes Kurt Knoff Dean Zook	T G LB QB CG LB DE T QB LB TE FB CC LB G FB TE LB TE CC CD CC CD	1998	Tony Blevins Ron Warner Jason Harris Scott Whittaker Ron Warner Tony Blevins Dean Royal Brett McGraw Patrick Brown Maurice Gaddie Joe Garcia Justin Glasgow Jason Harris Mike Lies Eric Vann Michael Allen Dan Dercher Steve Bratten Pat Brown Termaine Fulton Justin Glasgow Mike Lies David Winbush	DB (3rd) DL (3rd) DB (HM) OL (HM) LB (1st) DB (2nd) P (2nd) DL (3rd) LB (HM) PK (HM) OL (HM) OL (HM) DB (HM) OL (HM) DB (HM) OL (HM) RB (HM) DB (3rd) OL (3rd) LB (HM) DE/OLB (HM) OL (HM) OL (HM) OL (HM) OL (HM) OL (HM) OL (HM) DB (1st)		Rodney Fowler Charles Gordon Clark Green Kevin Kane David Ochoa Brandon Perkins Mark Simmons Aqib Talib Kyle Tucker Bob Whitaker Jon Cornish Aqib Talib Brandon McAnderson David Ochoa Jerome Kemp James McClinton Mike Rivera Bob Whitaker Anthony Collins James McClinton Joe Mortensen Aqib Talib	DB (H WR (H RB (H LB (H LB (H LB (H LB (H DB (H P (H OL (H RB (T DB (T D
35 37 38 40 41 42 43 44 45 46	Dick Sklar Rutherford Hayes John Peterson Ed Phelps Dick Sklar Clarence Douglass Lewis Ward Ferrell Anderson Don Pierce Hub Ulrich Ray Evans Frank Gruden Charlie Moffatt Dave Schmidt Ray Evans Don Fambrough Lynne McNutt Dave Schmidt Otto Schnellbacher Ray Evans Don Ettinger Don Fambrough	G E FB C G G T HB HB G QB E HB T T G T T G T G T G T G T G T G T G G T G T G G T G T G G G T G G T G G G G T G G T G G G T G G G G T G	1966 1967 1968 1969 1970 1971	Dick Pratt Mike Sweatman Bobby Douglass John Greene Mike Sweatman John Zook Keith Christensen Bobby Douglass Emery Hicks John Mosier John Riggins John Zook Dale Evans Emery Hicks Steve Lawson John Riggins Kenny Page John Schroll Eddie Sheats Emmett Edwards David Jaynes Kurt Knoff Dean Zook Emmett Edwards	T G LB QB G LB DE T QB LB TE FB DE C LB G FB LB TE LB TE LB TE LB WR QB CB DE WR	1998	Tony Blevins Ron Warner Jason Harris Scott Whittaker Ron Warner Tony Blevins Dean Royal Brett McGraw Patrick Brown Maurice Gaddie Joe Garcia Justin Glasgow Jason Harris Mike Lies Eric Vann Michael Allen Dan Dercher Steve Bratten Pat Brown Termaine Fulton Justin Glasgow Mike Lies David Winbush Carl Nesmith Dameon Hunt	DB (3rd) DL (3rd) DB (HM) OL (HM) LB (1st) DB (2nd) P (2nd) DL (3rd) LB (HM) PK (HM) OL (HM) PK (HM) OL (HM) DB (HM) DB (HM) DB (HM) DB (HM) DB (HM) OL (HM) RB (HM) DB (3rd) OL (3rd) DE/OLB (HM) WR (HM) OL (HM) OL (HM) DB (1st) OL (3rd)		Rodney Fowler Charles Gordon Clark Green Kevin Kane David Ochoa Brandon Perkins Mark Simmons Aqib Talib Kyle Tucker Bob Whitaker Jon Cornish Aqib Talib Brandon McAnderson David Ochoa Jerome Kemp James McClinton Mike Rivera Bob Whitaker Anthony Collins James McClinton Joe Mortensen Aqib Talib Marcus Henry Marcus Herford	DB (H WR (H RB (H LB (H LB (H LB (H LB (H DB (H OL (H RB () DB () DB () DB () DB () DB (H DL (H LB (H OL (H DB () LB () CL (Z KR/PR (2)
935 937 938 940 941 942 943 944 945 946	Dick Sklar Rutherford Hayes John Peterson Ed Phelps Dick Sklar Clarence Douglass Lewis Ward Ferrell Anderson Don Pierce Hub Ulrich Ray Evans Frank Gruden Charlie Moffatt Dave Schmidt Ray Evans Don Fambrough Lynne McNutt Dave Schmidt Otto Schnellbacher Ray Evans Don Ettinger Don Fambrough Forrest Griffith	G E FB C G G C E HB G G G G HB T HB G G RB HB G G RB F HB G G G F F HB T G G F F HB T G G F HB T G G G G G G G G G G G G G G G G G G	1968 1968 1969 1970 1971 1972 1973	Dick Pratt Mike Sweatman Bobby Douglass John Greene Mike Sweatman John Zook Keith Christensen Bobby Douglass Emery Hicks John Mosier John Riggins John Zook Dale Evans Emery Hicks Steve Lawson John Riggins Kenny Page John Schroll Eddie Sheats Emmett Edwards David Jaynes Kurt Knoff Dean Zook Emmett Edwards Dean Zook	T G LB OB G LB DE T OB LB TE LB C LB G G B CB C	1998	Tony Blevins Ron Warner Jason Harris Scott Whittaker Ron Warner Tony Blevins Dean Royal Brett McGraw Patrick Brown Maurice Gaddie Joe Garcia Justin Glasgow Jason Harris Mike Lies Eric Vann Michael Allen Dan Dercher Steve Bratten Pat Brown Termaine Fulton Justin Glasgow Mike Lies Carl Nesmith Dameon Hunt Moran Norris	DB (3rd) DL (3rd) DB (HM) OL (HM) LB (1st) DB (2nd) P (2nd) P (2nd) DL (3rd) LB (HM) DB (HM) OL (HM) EB (HM) OL (HM) DB (HM) OL (HM) DB (HM) OL (HM) DB (3rd) LB (HM) DE (3rd) LB (HM) DE (4m)		Rodney Fowler Charles Gordon Clark Green Kevin Kane David Ochoa Brandon Perkins Mark Simmons Aqib Talib Kyle Tucker Bob Whitaker Jon Cornish Aqib Talib Brandon McAnderson David Ochoa Jerome Kemp James McClinton Mike Rivera Bob Whitaker Anthony Collins James McClinton Joe Mortensen Aqib Talib Marcus Henry Marcus Henry Marcus Herford Brandon McAnderson	DB (HI WR (HI RB (HI LB (HI LB (HI DB
935 937 938 940	Dick Sklar Rutherford Hayes John Peterson Ed Phelps Dick Sklar Clarence Douglass Lewis Ward Ferrell Anderson Don Pierce Hub Ulrich Ray Evans Frank Gruden Charlie Moffatt Dave Schmidt Ray Evans Don Fambrough Lynne McNutt Dave Schmidt Otto Schnellbacher Ray Evans Don Ettinger Don Fambrough Forrest Griffith	G E FB C G G C E HB G G G G HB T HB G G RB HB G G RB F HB G G G F F HB T G G F F HB T G G F HB T G G G G G G G G G G G G G G G G G G	1968 1968 1969 1970 1971 1972 1973	Dick Pratt Mike Sweatman Bobby Douglass John Greene Mike Sweatman John Zook Keith Christensen Bobby Douglass Emery Hicks John Mosier John Riggins John Zook Dale Evans Emery Hicks Steve Lawson John Riggins Kenny Page John Schroll Eddie Sheats Emmett Edwards David Jaynes Kurt Knoff Dean Zook Emmett Edwards Kurt Knoff Mike Lemon	T G LB OB G LB DE T G C LB TE FB LB G G G C C C C C C C C C C C C C C C C	1998	Tony Blevins Ron Warner Jason Harris Scott Whittaker Ron Warner Tony Blevins Dean Royal Brett McGraw Patrick Brown Maurice Gaddie Joe Garcia Justin Glasgow Jason Harris Mike Lies Eric Vann Michael Allen Dan Dercher Steve Bratten Pat Brown Termaine Fulton Justin Glasgow Mike Lies David Winbush Carl Nesmith Dameon Hunt Moran Norris Joey Pelfanio	DB (3rd) DL (3rd) DB (HM) OL (HM) LB (1st) DB (2nd) P (2nd) P (2nd) DL (3rd) LB (HM) DB (HM) OL (HM) RB (HM) OL (HM) RB (HM) DB (3rd) OL (3rd) LB (HM) WR (HM) OL (HM) RB (HM) DE (JSrd) UL (3rd) LB (HM) DE (JSrd) UL (HM) RB (HM) RB (HM) DE (JSrd) RB (3rd) RB (3rd) P (3rd)		Rodney Fowler Charles Gordon Clark Green Kevin Kane David Ochoa Brandon Perkins Mark Simmons Aqib Talib Kyle Tucker Bob Whitaker Jon Cornish Aqib Talib Brandon McAnderson David Ochoa Jerome Kemp James McClinton Mike Rivera Bob Whitaker Anthony Collins James McClinton Joe Mortensen Aqib Talib Marcus Henry Marcus Herford Brandon McAnderson Todd Reesing	DB (H WR (H RB (H LB (H LB (H LB (H P (H OL (H P (H OL (H C)
935 937 938 940 941 942 943 944 945 946	Dick Sklar Rutherford Hayes John Peterson Ed Phelps Dick Sklar Clarence Douglass Lewis Ward Ferrell Anderson Don Pierce Hub Ulrich Ray Evans Frank Gruden Charlie Moffatt Dave Schmidt Ray Evans Don Fambrough Lynne McNutt Dave Schmidt Otto Schnellbacher Ray Evans Don Ettinger Don Fambrough Forrest Griffith	G E FB C G G C E HB G G G G HB T HB G G RB HB G G RB F HB G G G F F HB T G G F F HB T G G F HB T G G G G G G G G G G G G G G G G G G	1968 1968 1969 1970 1971 1972 1973	Dick Pratt Mike Sweatman Bobby Douglass John Greene Mike Sweatman John Zook Keith Christensen Bobby Douglass Emery Hicks John Mosier John Riggins John Zook Dale Evans Emery Hicks Steve Lawson John Riggins Kenny Page John Schroll Eddie Sheats Emmett Edwards David Jaynes Kurt Knoff Dean Zook Emmett Edwards Dean Zook	T G LB G C LB DE T G C LB TE FB G FB TE LB TE LB TE C LB TE	1998	Tony Blevins Ron Warner Jason Harris Scott Whittaker Ron Warner Tony Blevins Dean Royal Brett McGraw Patrick Brown Maurice Gaddie Joe Garcia Justin Glasgow Jason Harris Mike Lies Eric Vann Michael Allen Dan Dercher Steve Bratten Pat Brown Termaine Fulton Justin Glasgow Mike Lies David Winbush Carl Nesmith Dameon Hunt Moran Norris Joey Pelfanio Tim Bowers	DB (3rd) DL (3rd) DB (HM) OL (HM) LB (1st) DB (2nd) P (2nd) P (2nd) DL (3rd) LB (HM) PK (HM) OL (HM) DB (HM) OL (HM) RB (HM) DB (3rd) OL (3rd) LB (HM) DE (1st) OL (HM) RB (HM) DE (1st) OL (HM) PK (HM) DE (1st) OL (3rd) RB (3rd) OL (3rd) RB (3rd) DB (3rd) CL (4m) DB (3rd) DB (4m)		Rodney Fowler Charles Gordon Clark Green Kevin Kane David Ochoa Brandon Perkins Mark Simmons Aqib Talib Kyle Tucker Bob Whitaker Jon Cornish Aqib Talib Brandon McAnderson David Ochoa Jerome Kemp James McClinton Mike Rivera Bob Whitaker Anthony Collins James McClinton Joe Mortensen Aqib Talib Marcus Henry Marcus Herford Brandon McAnderson Todd Reesing Ryan Cantrell	DB (H WR (H RB (H LB (H LB (H LB (H LB (H P (H OL (H OL (H C) (H C
935 937 938 940 941 942 943 944 945 946	Dick Sklar Rutherford Hayes John Peterson Ed Phelps Dick Sklar Clarence Douglass Lewis Ward Ferrell Anderson Don Pierce Hub Ulrich Ray Evans Frank Gruden Charlie Moffatt Dave Schmidt Ray Evans Don Fambrough Lynne McNutt Dave Schmidt Otto Schnellbacher Ray Evans Don Ettinger Don Fambrough Forrest Griffith	G E FB C G G C E HB G G G G HB T HB G G RB HB G G RB F HB G G G F F HB T G G F F HB T G G F HB T G G G G G G G G G G G G G G G G G G	1968 1968 1969 1970 1971 1972 1973	Dick Pratt Mike Sweatman Bobby Douglass John Greene Mike Sweatman John Zook Keith Christensen Bobby Douglass Emery Hicks John Mosier John Riggins John Zook Dale Evans Emery Hicks Steve Lawson John Riggins Kenny Page John Schroll Eddie Sheats Emmett Edwards David Jaynes Kurt Knoff Dean Zook Emmett Edwards Kurt Knoff Mike Lemon	T G LB OB G LB DE T G C LB TE FB LB G G G C C C C C C C C C C C C C C C C	1998	Tony Blevins Ron Warner Jason Harris Scott Whittaker Ron Warner Tony Blevins Dean Royal Brett McGraw Patrick Brown Maurice Gaddie Joe Garcia Justin Glasgow Jason Harris Mike Lies Eric Vann Michael Allen Dan Dercher Steve Bratten Pat Brown Termaine Fulton Justin Glasgow Mike Lies David Winbush Carl Nesmith Dameon Hunt Moran Norris Joey Pelfanio	DB (3rd) DL (3rd) DB (HM) OL (HM) LB (1st) DB (2nd) P (2nd) P (2nd) DL (3rd) LB (HM) DB (HM) OL (HM) RB (HM) OL (HM) RB (HM) DB (3rd) OL (3rd) LB (HM) WR (HM) OL (HM) RB (HM) DE (JSrd) UL (3rd) LB (HM) DE (JSrd) UL (HM) RB (HM) RB (HM) DE (JSrd) RB (3rd) RB (3rd) P (3rd)		Rodney Fowler Charles Gordon Clark Green Kevin Kane David Ochoa Brandon Perkins Mark Simmons Aqib Talib Kyle Tucker Bob Whitaker Jon Cornish Aqib Talib Brandon McAnderson David Ochoa Jerome Kemp James McClinton Mike Rivera Bob Whitaker Anthony Collins James McClinton Joe Mortensen Aqib Talib Marcus Henry Marcus Herford Brandon McAnderson Todd Reesing	DB (H WR (H RB (H LB (H LB (H UR (H OL (H OL (H DB (H DL (H DL (H OL (E DB (L DB (L DB (L C C C C C C C C C C C C C C C C C C C

	Cesar Rodriguez	OL (HM)
	Darrell Stuckey	DB (HM)
2008	Scott Webb Darrell Stuckey	PK (HM) S (1st)
2000	Dezmon Briscoe	WR (2nd)
	James Holt	LB (2nd)
	Caleb Blakesley	DT (HM)
	Ryan Cantrell Jake Laptad	OL (HM) DE (HM)
	Adrian Mayes	OL (HM)
	Kerry Meier	WR (HM)
	Mike Rivera	LB (HM)
2009	Jake Sharp Dezmon Briscoe	RB (HM) WR (1st)
2003	Kerry Meier	WR (2nd)
	Tanner Hawkinson	OT (HM)
	Jake Laptad	DE (HM)
	Todd Reesing Alonso Rojas	QB (HM) P (HM)
	Darrell Stuckey	S (HM)
2010	D.J. Beshears	KR (HM)
	Jake Laptad	DE (HM)
2011	Alonso Rojas Jeremiah Hatch	P (HM)
2011	Tim Biere	OL (2nd) TE (HM)
	Ron Doherty	P (HM)
	Steven Johnson	LB (HM)
	Bradley McDougald	DB (HM)
	Toben Opurum Duane Zlatnik	DE (HM) OL (HM)
2012	Tanner Hawkinson	OL (2nd)
	Ben Heeney	LB (2nd)
	Bradley McDougald	S (2nd)
	James Sims Jimmay Mundine	HB (2nd) TE (HM)
	Tony Pierson	HB (HM)
	Duane Zlatnik	OL (HM)
2013	Ben Heeney	LB (2nd)
	James Sims Ngalu Fusimalohi	RB (2nd) OL (HM)
	Isaiah Johnson	S (HM)
	Dexter McDonald	CB (HM)
	Jimmay Mundine	TE (HM)
	Trevor Pardula JaCorey Shepherd	P (HM) CB/KR (HM)
2014	Ben Heeney	LB (1st)
	Trevor Pardula	P/K (1st)
	JaCorey Shepherd	CB (1st)
	Jimmay Mundine Michael Reynolds	TE (2nd) DE (HM)
	Cassius Sendish	S (HM)
2015	Fish Smithson	S (2nd)
	Ben Goodman Jr.	DE (HM)
	Ben Johnson Michael Zunica	TE (HM) FB (HM)
2016	Dorance Armstrong Jr.	DE (1st)*
	Fish Smithson	S (1st)
	Hakeem Adeniji	OL (HM)
	D'Andre Banks LaQuvionte Gonzalez	OL (HM) WR (HM)
	Mike Lee	S (HM)
	Cole Moos	P (HM)
	Steven Sims Jr.	WR (HM)
	Daniel Wise Matthew Wyman	DT (HM) K (HM)
	Michael Zunica	FB (HM)
2017	Daniel Wise	DT (1st)
	Dorance Armstrong Jr.	DE (2nd)
	Joe Dineen Jr. Ben Johnson	LB (2nd) TE (2nd)
	Hakeem Adeniji	OL (HM)
	Gabriel Rui	K (HM)
	Steven Sims Jr.	WR (HM)
2018	Bryce Torneden Joe Dineen Jr.	S (HM) LB (1st)
2010	Daniel Wise	DT (1st)
	Pooka Williams Jr.	RB/AP (1st)
	Hakeem Adeniji	OL (2nd)
	Kyle Thompson Hasan Defense	P (2nd) DB (HM)
	Corione Harris	CB (HM)
	Mike Lee	DB (HM)
	Stephon Robinson Jr.	WR (HM)
	Gabriel Rui	PK (HM)
	Bryce Torneden	S (HM)

2019	Pooka Williams Jr.	RB (1st)
	Hakeem Adeniji	OL (1st)
	Jelani Brown	DL (HM)
	Hasan Defense	DB (HM)
	Azur Kamara	DL (HM)
	Mike Lee	DB (HM)
	Ben Miles	FB (HM)
	Andrew Parchmen	
		comer of the Year)
	Gavin Potter	LB (HM &
	Defensive Newcor	ner of the Year)
2020	Kyle Thompson	P (HM)
2020	Kyron Johnson Kwamie Lassiter II	LB (HM) WR (HM)
	Kenny Logan Jr.	KR/PR (HM)
2021	Kvron Johnson	CB (HM) DL (2nd)
2021	Kenny Logan Jr.	DB (2nd)
	Earl Bostick Jr.	OL (HM)
	Kwamie Lassiter II	
	Kenny Logan Jr.	DPOY (HM)
	Devin Neal	RB, OFOY (HM)
	Mike NovitksyOL,	OLOY, ONOY (HM)
	Rich Miller	DNOY (HM)
2022	Cobee Bryant	CB (1st)
	Jalon Daniels	QB (2nd)
	Mason Fairchild	TE (2nd)
	Mike Novitsky	C (2nd)
	Lonnie Phelps Jr. Earl Bostick Jr.	DL (2nd)
	Kenny Logan Jr.	OL (HM) S (HM)
	Devin Neal	RB (HM)
	Dominick Puni	OL (HM)
	Devin Neal	OPoY (HM)
	Lonnie Phelps	DNoY, DLoY (HM)
	Dominick Puni	ONoY (HM)
*Unanimous		
/	4	A

*Unanimous selection	n
----------------------	---

CONFERENCE HONORS COACH OF THE YEAR

1967	Pepper Rodgers
1975	Bud Moore
1981	Don Fambrough
1984	Mike Gottfried
1991	Glen Mason
1995	Glen Mason
2007	Mark Mangino

OFFENSIVE PLAYER OF THE YEAR

1967	Bobby Douglass
1975	Nolan Cromwell
1991	Tony Sands
.991	Tony Sands

DEFENSIVE PLAYER OF THE YEAR Nick Reid

OFFENSIVE NEWCOMER OF THE YEAR

196/	John Mosier
1980	Kerwin Bell
2002	Bill Whittemore
2003	Joe Vaughn

DEFENSIVE NEWCOMER OF THE YEAR

1987	Curtis Moore
1988	Deral Boykin
1991	Steve Harvey
1999	Carl Nesmith
2007	Chris Harris (AP)
2013	Isaiah Johnson (C)

OFFENSIVE FRESHMAN OF THE YEAR

1993	June Henley
2018	Pooka Williams Jr.

DEFENSIVE FRESHMAN OF THE YEAR 1993 Tony Blevins

PRESEAS	ON DEFENSIVE PLAYER OF THE YEA	
2017	Dorance Armstrong Jr.	

CONFERENCE PLAYER OF THE WEEK

COM	TRUCK LEWITH OF THE	A FFIX
(Big 12 (Only - 1996-present)	
1996	Ronnie Ward	LB
	Nov. 3 at Iowa State	

1997	Patrick Brown	LB
	Sept. 1 vs. UAB Eric Vann	RB
	Sept. 15 vs. Missouri	KD
	Jason Harris Special Tea	ams
1000	Nov. 3 vs. Iowa State	,
1998	Harrison Hill Special Tea	ams
	Sept. 28 at UAB David Winbush	НВ
	Oct. 26 vs. Colorado	
	Steve Bratten	LB
1000	Oct. 26 vs. Colorado Carl Nesmith Special Tea	
1999	Nov. 22 vs. Iowa State	ams
2000	Algie Atkinson	LB
	Sept. 16 vs. UAB	
	Marcus Rogers	LB
2001	Oct. 21 vs. Colorado Reggie Duncan	RB
2001	Oct. 6 at Texas Tech	ΝD
		ams
2002	Johnny Beck Special Tea Oct. 6 at Texas Tech Gregg Heaggans Sp. Tea	
2002	Gregg Heaggans Sp. le	ams
2003	Sept. 14 vs. Missouri State Rodney Fowler	ς
2003	Nov. 24 vs. Iowa State	
2004	Brandon Rideau Sp. Tea	ams
	Sept. 6 vs. Tulsa	DE
	David McMillan Nov. 22 at Missouri	DE
2005	Brandon Perkins	LB
	Sept. 19 vs. Louisiana Tech	
	Charlton Keith	DE
	Nov. 7 vs. Nebraska Scott Webb PK/Sp. Tea	ame
	Nov. 28 vs. Iowa State	allis
2006	Jon Cornish	ŔB
****	Nov. 20 vs. Kansas State Marcus Herford KR/Sp. Te	
2007	Sept. 20 vs. Southeastern La.	ams
	Scott Webb PK/Sp. Tea	
	Oct. 22 vs. Colorado	
	Todd Reesing QB (Co)
2008	Nov. 19 vs. Iowa State Todd Reesing	QB
2006	Dec. 1 vs. Missouri	QD
	Darrell Stuckey	S
~~~~	Dec. 1 vs. Missouri	
2009	Maxwell Onyegbule Sept. 12 vs. UTEP	DE
2010	Justin Springer	LB
20.0	Sept. 11 vs. Georgia Tech	
	D.J. Beshears KR/Sp. Te	ams
2011	Sept. 25 vs. New Mexico State D.J. Beshears KR/Sp. Te	5 
2011	Sept 10 vs. Northern Illinois	
2013	Trevor Pardula P/Sp. Tea	ams
	Sept. 23 vs. Louisiana Tech	DD.
	James Sims Nov. 18 vs. West Virginia	RB
2014	Dexter McDonald	СВ
	Sept. 6 vs. SEMO	
2016	Cole Moos	Р
	Oct. 17 at Baylor Dorance Armstrong Jr.	DE
	Nov. 19 vs. Texas	DL
	Matthew Wyman	K
	Nov 19 vs Texas	

Nov. 19 vs. Texas

Joe Dineen Jr. Sept. 2 vs. SEMO

Steven Sims Jr. Oct. 28 vs. Kansas State

Joe Dineen Jr.

Oct. 27 vs. TCU

Joe Dineen Jr.

Nov. 10 at K-State

Sept. 23 at West Virginia

Sept. 8 at Central Michigan Pooka Williams Jr. RB/Newcomer Sept. 8 at Central Michigan Pooka Williams Jr. RB/Newcomer

odoriel Rui K/Special Teams
Oct. 27 vs. TCU
Poole We''' Sept. 29 vs. Oklahoma State

Pooka Williams Jr. RB/Newcomer

Pooka Williams Jr. RB/Newcomer Nov. 17 at Oklahoma Andrew Parchment WR/Newcomer

2017

2018

2019

LB

WR

ĹB

	Carter Stanley	QB
	Oct. 28 vs. Texas Tech	n
	Liam Jones K/Sp	ecial Teams
	Oct. 28 vs. Texas Tecl	h
2020	Pooka Williams Jr.	Special Teams
	Oct. 19 at West Virgin	nia
2021	Devin Neal	Offense
	Nov. 15 at Texas	
	Devin Neal	Newcomer
	Oct. 25 vs. Oklahoma	1
2022	Lonnie Phelps Jr.	Defense
	Sept. 5 vs. Tennessee	Tech
	Cobee Bryant	Defense
	Sept. 12 at West Virg	inia
	Jalon Daniels	Offense
	Sept. 19 at Houston	
	Devin Neal	Offense
	Nov. 7 vs Oklahoma S	State

### **WILLY PLESS TACKLER OF THE YEAR**

Willie Pless, the all-time leading tackler at Kansas and in the Big Eight, was honored in 1985 with the establishment of an annual award in his name. The Willie Pless Tackler of the Year Award is presented to the KU leader in tackles each season. The award was established as a gift from Gene, Bernie and Todd Morgan of Kansas City.

1985	Willia Diago (101 to aldos)
1986	Willie Pless (191 tackles) Rick Bredesen (106)
1987	Curtis Moore (103)
1988	Curtis Moore (170)
1989	Roger Robben (146)
1990	
1991	Hassan Bailey (89) Doug Terry (93)
1991	
1993	Hassan Bailey (79)
1994	Clint Bowen (114)
1994	Ronnie Ward (98)
1996	Jason Thoren (119)
1997	Ronnie Ward (121) Tony Blevins (97)
1998	
1998	Michael Allen (120)
	Andrew LeClair (102)
2000	Carl Nesmith (103)
	arcus Rogers (97 tackles)
2002	Greg Cole (106)
2003	Nick Reid (133)
2004	Nick Reid (109)
2005	Nick Reid (112)
2006	Mike Rivera (90)
2007	Joe Mortensen (106)
2008	James Holt (105)
2009	Darrell Stuckey (93)
2010	Steven Johnson (95)
2011	Steven Johnson (120)
2012	Ben Heeney (112)
2013	Ben Heeney (88)
2014	Ben Heeney (127)
2015	Fish Smithson (111)
2016	Fish Smithson (93)
2017	Joe Dineen Jr. (137)
2018	Joe Dineen Jr. (147)
2019	Mike Lee (72)
2020	Kenny Logan Jr. (58)
2021	Kenny Logan Jr. (113)
2022	Kenny Logan Jr. (106)

# **ACADEMIC ALL-CONFERENCE**

RST TEAM 4	Terry McIntosh	1996 B 1997	Jim Moore Tim Bowers	TE.	Trevor Marrongelli OL Quinn Mecham QB		Jacob Borcila
5	George Remsberg	Ğ	Steve Bratten	LB	Shane Smith DT		Earl Bostick Jr. Krishawn Brown
6	Ron Claiborne	Ğ	Greg Erb	DE	Keeston Terry S		Sam Burt
7 8	Dale Remsberg Bill Blasi	E T	Tanner Hancock Hamilton Hill	WR 2012	Dylan Admiré OL Ryan Burton HB		Jared Casey
50	Sam Simpson	Ė	Shane Rooney	TE	Brandon Hawks S		Nick Channel Mac Copeland
2	Ron Oelschlager	B 1998	Tim Bowers	TB	Gavin Howard OL		Jalon Daniels
3 4	Ron Oelschlager Fred Elder	B.	Greg Erb Charlie Hoag	DB WR	Trevor Marrongelli OL		Ra'Mello Dotson
14	Ron Oelschlager	В	Jason Stevenson	OL OL	Tyler Patmon CB Justin Puthoff LS		Dylan Downing
3	Bruce Peterson	T	Brandon Wier	DB	James Sims HB		Mason Fairchild Miles Fallin
	Mike Shinn	T 1999	Tim Bowers	TB.	Shane Smith DL		Luke Grimm
6	Bill Wohlford Bruce Peterson	G	Greg Erb Charlie Hoag	DB 2013	Brandon Bourbon RB		Colin Grunhardt
00		B	Justin Sands	OL	Gavin Howard OL Blake Jablonski H/QB		Jamahl Horne
		G	Brandon Wier	DB	Reilly Jeffers LS		Kwinton Lassiter Adagio Lopeti
7		G 2000	Tim Bowers	TB.	Jonathan Jones WR		Ben Miles
		B B	Jake Letourneau Brandon Wier	DB DB	Pat Lewandowski OL Dexter Linton S		Kyler Pearson
8	Dale Evans	2001	Jason Farley	·····TE	Alex Matlock S		Spencer Roe Jackson Satterwhite
	Dave Morgan D	B.	Barry Goodrich	WR	T.J. Semke DL		Reis Vernon
	John Mosier	E	Jake Letourneau	DB	Riley Spencer OL	2022	Tabor Allen
9	Ken Wertzberger Dave Aikins	G 2002	Brandon Wier Zach Dyer		Trent Smiley TE Shane Smith DL		Jelani Arnold
9	Steve Carmichael	E 2002	Barry Goodrich	WR	Kevin Young DL		Earl Bostick Jr.
	Dale Evans	Ċ	Justin Henry	OL	Zackary Young LS		Cobee Bryant Sam Burt
0	Mike McCoy	C	Jake Letourneau	S 2014	Scott Baron TE		Jared Casey
		OT C	Derick Mills Darren Rus	WR LB	Pat Lewandowski OL T.J. Millweard QB		Mac Copeland
	John Schroll	E	Travis Watkins	DT	T.J. Millweard QB Trevor Pardula P/K		Cam'ron Dabney
	John Bryant	T 2003	Johnny Beck	PK	Preston Randall RB		Jalon Daniels Ra'Mello Dotson
	Ken Saathoff W		Kevin Kane	LB	Trent Smiley TE		Dylan Downing
	John Schroll T Steve Towle L	E B	Jonathan Lamb Derick Mills	SS WR 2015	Colin Spencer CB Seth Conway WR		Emory Duggar
······		S 2004	Kevin Kane	LB 2015	Seth Conway WR Taylor Cox RB		Tommy Dunn Jr.
	Ken Saathoff 1	Έ	Jonathan Lamb	WR	Joe Gibson OL		Mason Fairchild Micahel Ford Jr.
4		Z.	John Nielsen	QB	Michael Glatczak S		Donovan Gaines
5	Ken Saathoff W Nolan Cromwell C	к B	Matt Thompson Brandon Watkins	OL TE	Matt Hentges WR		Luke Grimm
)		iS S	Travis Watkins	DT	T.J. Millweard QB Bryan Peters OL		Hayden Hatcher
7	Tom Fitch	S 2005	Kevin Kane	ĽB	Preston Randall RB		Kwinton Lassiter Devin Neal
3		S	Jonathan Lamb	WR	Cameron Rosser LB		Mike Novitsky
9		B. 2005	Matt Thompson	piz 3032	Colin Spencer CB		Cole Petrus
0		SS 2006	Dane Broadie Russell Brorsen	PK 2016 DE	Shakiem Barbel WR Montell Cozart QB		Kelan Robinson
) 1	Dan Wagoner C	B	Jeff Foster	WR	Joe Gibson OL		Jackson Satterwhite Quentin Skinner
2	Tim Friess	B	Zack Hood	LS	Larry Hughes OL		Kevin Terry
<del>-,</del>	Bruce Kallmeyer	K S	Jonathan Lamb	WR	Keith Loneker Jr. LB		Reis Vernon
3	Steve Cole Mark Henderson F	B B	John Larson Scott Webb	DE PK	Austin Moses WR		
1	Mark Henderson F	B 2007	Russell Brorsen	DE	Tyler Patrick WR Cameron Rosser LB	THREE-TIME TIME	ACADEMIC ALL-BIO
	Quintin Schonewise	T	Micah Brown	WR	Colin Spencer CB	FIRST TEAM HON Ron Oelschalager	1962
		K	Jeff Foster	WR	Ryan Willis QB	Ken Saathoff	1902
5	Kevin Harder	S B	John Larson Sadig Muhammed	DE 2017	Jeremiah Booker WR	Jim Moore	1992
		В	Todd Reesing	QB	Chris Hughes OL Larry Hughes OL	Greg Erb	1997 2000
		S	Mike Rivera	LB	Keith Loneker Jr. LB	Jake Letourneau Kevin Kane	2000
6	Kevin Harder	5	Brian Seymour	DB	Cole Moos P	Russell Brorsen	2003
		В	Jake Sharp	RB	Keaton Perry WR	John Larson	
7		S B	Scott Webb Jeff Wheeler	PK DE 2018	Bryce Torneden S Jeremiah Booker WR	John Larson Jacob Branstetter	200
, 3		G 2008	Jacob Branstetter	PK 2018	Joe Dineen Jr. LB	Drew Dudley	200
	Curtis Moore L	В	Russell Brorsen	DE	Keith Loneker Jr. LB	Justin Springer Tim Biere	200 200
,	Rob Newson	S	Drew Dudley	LB	Clyde McCauley OL		20
9		E T	John Larson Todd Reesing	DE QB	Kameron McQueen WR	Gavin Howard Shane Smith	20
)		B.	Mike Rivera	UB LB	Reese Randall RB Bryce Torneden S	Colin Spencer	201
•	Curtis Moore L	В	Justin Springer	LB	John Wirtel LS	Keith Loneker Jr.	201
	Christopher Perez C	T 2009	Tim Biere	TE 2019	Sam Burt DL	FOUR TIME ACAD	EMIC ALL-BIG 12 FI
r	Smith Holland O		Jacob Branstetter	PK	Mac Copeland TE	TEAM HONOREES	
	Gilbert Brown E Kenny Drayton W	)T P	Drew Dudley Trevor Marrongelli	LB OL	Donovan Franklin RB Cody McNerney LB	Tim Bowers	1997-2
	Dan Eichloff P/		Olaitan Oguntodu	S	Cody McNerney LB Cooper Root LB	Brandon Wier	1998-2
	Paul Friday D	В	Todd Reesing	QB 2021	Jefani Arnold DL	Jonathan Lamb Trevor Marrongelli	2003 200
		B	Justin Springer	LB	Cole Brungardt ST	Sam Burt	2019
	Dan Eichloff P/		Brad Thorson	TE	Sam Burt DL	Mac Copeland	2019
	Chad Fette T Chip Hilleary G	E 2010	Tim Biere Brian Blackwell	TE S	Nick Channel LB Mac Copeland TE		
	Trace Liggett 0		Jacob Branstetter	PK	Mac Copeland TE Mason Fairchild TE		ETIC AND ACADEMIC. E IN THE SAME SEAS
	Dave Marcum	C	Drew Dudley	LB	Marcus Harris DL	Mike Sweatman	E IN THE SAME SEAS
	Pete Vang 1	E	Steven Foster	FB	Jamahl Horne WR	Mike Sweatman	
	Greg Ballard W Derek Brown C	R T	Trevor Marrongelli Olaitan Oguntodu	OL S	Chris Hughes OL	John Mosier	
		)I E	Tyler Patmon	S CB	Miles Kendrick QB Logan Klusman LS	Dale Evans	
	Joe Hornback	C	Reece Petty	WR	Thomas MacVittie QB	John Schroll Kurt Knoff	
	Jim Moore 1	E	Justin Puthoff	FB	Cody McNerney S	Kurt Knoff Kurt Knoff	
		В	Alex Smith	OL OL	Kameron McQueen WR	Tom Fitch	
		E E	Riley Spencer	OL IR	Ezra Naylor WR	Willie Pless	
		E B	Justin Springer Brad Thorson	LB OL	Cooper Root LB Sam Schroeder FB	Dan Eichloff	
		B 2011	Tim Biere	TE Z021	Tabor Allen K	Dan Eichloff	
	Darrin Simmons	P	Brian Blackwell	LB	Jelani Arnold DL	Chip Hilleary Joe Dineen Jr.	
5	Jim Moore 1	E P	Gavin Howard	OL	Nate Betts LB	Cobee Bryant	2
			Chase Knighton	WR			

# **NCAA RANKINGS**

TEAM (TOP	15)	
<b>RUSHING</b>	OFFENSE	
1950	4th	(311.6)
1961	13th	(228.6)
1963	5th	(243.1)
1968	5th	(299.9)
1975	7th	(317.1)
1976	4th	(297.4)
1992	13th	(232.1)
1994	8th	(247.1)
<b>PASSING</b>	OFFENSE	
1939	10th	(101.1)
1941	11th	(119.6)
1942	12th	(115.9)
1949	12th	(153.3)
		(100.0)
1972	13th	(207.9)
1973	10th	(194.5)
1983	4th	(286.0)
1985	15th	(254.7)
2008	8th	(305.6)
2009	7th	(310.33)
	7 411	(310.33)
PASSES H	AD INTERCEP	TED
2018	3rd	(4)
	Jiu	(+)
TOTAL OF	FENSE	
		(770.0)
1947	11th	(336.6)
1950	11th	(396.8)
1968	9th	(442.0)
2007	8th	(479.77)
RED ZONI	E OFFENSE	
2017	9th	(0.938)
· · · · · · · · · · · · · · · · · · ·		
CORING		
968	3rd	(38.0)
992	11th	(31.8)
992		
2007	2nd	(42.77)
		(117.0)
1961	14th	(113.9)
1961 1992	14th 20th	(125.7)
1961 1992	14th	(125.7) (83.3)
1961 1992 2005	14th 20th	(125.7)
1961 1992 2005	14th 20th 3rd	(125.7) (83.3)
1961 1992 2005 2007	14th 20th 3rd 8th	(125.7) (83.3)
1961 1992 2005 2007 PASSING 1	14th 20th 3rd 8th	(125.7) (83.3) (94.77)
961 992 2005 2007 <b>PASSING</b> 1 939	14th 20th 3rd 8th  DEFENSE 1st	(125.7) (83.3) (94.77) (34.1)
961 992 2005 2007 PASSING 1 939 953	14th 20th 3rd 8th  DEFENSE 1st 8th	(125.7) (83.3) (94.77) (34.1) (61.0)
961 992 2005 2007 PASSING 1 939 953	14th 20th 3rd 8th  DEFENSE 1st 8th 15th	(125.7) (83.3) (94.77) (34.1) (61.0) (61.2)
961 992 2005 2007 PASSING 1 939 953 957 960	14th 20th 3rd 8th  DEFENSE 1st 8th 15th 3rd	(125.7) (83.3) (94.77) (34.1) (61.0) (61.2) (48.3)
1961 1992 2005 2007 PASSING 1 1939 1953 1957 1960 1973	14th 20th 3rd 8th  DEFENSE 1st 8th 15th 3rd 10th	(125.7) (83.3) (94.77) (34.1) (61.0) (61.2) (48.3) (90.4)
1961 1992 2005 2007 <b>PASSING</b> 1 1939 1953 1957 1960 1973	14th 20th 3rd 8th  DEFENSE 1st 8th 15th 3rd 10th 4th	(125.7) (83.3) (94.77) (34.1) (61.0) (61.2) (48.3) (90.4) (104.5)
1961 1992 2005 2007 <b>PASSING</b> 1 1939 1953 1957 1960 1973	14th 20th 3rd 8th  DEFENSE 1st 8th 15th 3rd 10th 4th	(125.7) (83.3) (94.77) (34.1) (61.0) (61.2) (48.3) (90.4) (104.5)
961 992 2005 2007 PASSING 1 939 953 957 960 973 981	14th 20th 3rd 8th  DEFENSE 1st 8th 15th 3rd 10th 4th 2nd	(125.7) (83.3) (94.77) (34.1) (61.0) (61.2) (48.3) (90.4) (104.5)
961 992 2005 2007 PASSING 1 939 953 957 960 973 981 982 986	14th 20th 3rd 8th  DEFENSE 1st 8th 15th 3rd 10th 4th 2nd 12th	(125.7) (83.3) (94.77) (34.1) (61.0) (61.2) (48.3) (90.4) (104.5) (127.5)
1961 1992 2005 2007 PASSING 1 1939 1953 1957 1960 1973 1981 1982	14th 20th 3rd 8th  DEFENSE 1st 8th 15th 3rd 10th 4th 2nd	(125.7) (83.3) (94.77) (34.1) (61.0) (61.2) (48.3) (90.4) (104.5)
1961 1992 2005 2007 PASSING 1 1939 1953 1957 1960 1973 1981 1982 1986 1987	14th 20th 3rd 8th  DEFENSE 1st 8th 15th 3rd 10th 4th 2nd 12th 3rd	(125.7) (83.3) (94.77) (34.1) (61.0) (61.2) (48.3) (90.4) (104.5) (127.5)
1961 1992 2005 2007 PASSING 1 1939 1957 1960 1973 1981 1982 1986 1987	14th 20th 3rd 8th  DEFENSE 1st 8th 15th 3rd 10th 4th 2rd 12th 3rd	(125.7) (83.3) (94.77) (34.1) (61.0) (61.2) (48.3) (90.4) (104.5) (127.5) (145.5) (110.2)
1961 1992 2005 2007 PASSING 1 1939 1953 1957 1960 1973 1981 1982 1986 1987 TOTAL DE	14th 20th 3rd 8th  DEFENSE 1st 8th 15th 3rd 10th 4th 2nd 12th 3rd  FENSE 7th	(125.7) (83.3) (94.77) (34.1) (61.0) (61.2) (48.3) (90.4) (104.5) (127.5) (145.5) (110.2)
1961 1992 2005 2007 PASSING 1 1939 1953 1957 1960 1982 1986 1987 TOTAL DE 1960 2005	14th 20th 3rd 8th  DEFENSE 1st 8th 15th 3rd 10th 4th 2nd 12th 3rd  12th 3rd	(125.7) (83.3) (94.77) (34.1) (61.0) (61.2) (48.3) (90.4) (104.5) (127.5) (145.5) (110.2) (189.5) (303.3)
961 992 005 007 PASSING 1 939 953 957 960 973 981 982 986 987	14th 20th 3rd 8th  DEFENSE 1st 8th 15th 3rd 10th 4th 2nd 12th 3rd  FENSE 7th	(125.7) (83.3) (94.77) (34.1) (61.0) (61.2) (48.3) (90.4) (104.5) (127.5) (145.5) (110.2) (189.5) (303.3)
961 992 2005 2007 PASSING 1 939 953 957 960 973 981 982 986 987 FOTAL DE 960	14th 20th 3rd 8th  DEFENSE 1st 8th 15th 3rd 10th 4th 2nd 12th 3rd  12th 3rd	(125.7) (83.3) (94.77) (34.1) (61.0) (61.2) (48.3) (90.4) (104.5) (127.5) (145.5) (110.2)
961 992 2005 2007 PASSING 1 939 953 957 960 973 981 982 986 987 FOTAL DE 960 2005	14th 20th 3rd 8th  DEFENSE 1st 8th 15th 3rd 10th 2nd 12th 3rd 12th 3rd	(125.7) (83.3) (94.77) (34.1) (61.0) (61.2) (48.3) (90.4) (104.5) (127.5) (145.5) (110.2) (189.5) (303.3)
961 992 0005 0007 PASSING 1 939 953 957 960 973 981 982 986 987 FOTAL DE 960 0005	14th 20th 3rd 8th  DEFENSE 1st 8th 15th 3rd 10th 4th 2nd 12th 3rd 12th 3rd 12th 15th 15th 3rd 12th 3rd	(125.7) (83.3) (94.77) (34.1) (61.0) (61.2) (48.3) (90.4) (104.5) (104.5) (105.5) (105.5) (110.2) (189.5) (303.3) (317.31)
961 992 0005 0007 PASSING 1 939 953 957 960 973 981 982 986 987 FOTAL DE 960 0005	14th 20th 3rd 8th  DEFENSE 1st 8th 15th 3rd 10th 2nd 12th 3rd 12th 3rd	(125.7) (83.3) (94.77) (34.1) (61.0) (61.2) (48.3) (90.4) (104.5) (127.5) (145.5) (110.2) (189.5) (303.3)
961 992 2005 2007 PASSING 1 939 953 957 960 973 981 982 986 987 FOTAL DE 960 2005 2007	14th 20th 3rd 8th  DEFENSE 1st 8th 15th 3rd 10th 4th 2nd 12th 3rd  FENSE 7th 11th 12th  DEFENSE 4th	(125.7) (83.3) (94.77) (34.1) (61.0) (61.2) (48.3) (90.4) (104.5) (104.5) (105.5) (105.5) (110.2) (189.5) (303.3) (317.31)
961 992 2005 2007 PASSING 1939 953 957 960 973 981 982 986 987 FOTAL DE 960 2005 2007	14th 20th 3rd 8th  DEFENSE 1st 8th 15th 3rd 10th 4th 2nd 12th 3rd  FENSE 7th 11th 12th  DEFENSE 4th	(125.7) (83.3) (94.77) (34.1) (61.0) (61.2) (48.3) (90.4) (104.5) (127.5) (145.5) (10.2) (189.5) (303.3) (317.31)
1961 1992 2005 2007 PASSING 1 1939 1957 1960 1973 1981 1982 1986 1987 TOTAL DE 1960 2005 2007 SCORING 2007	14th 20th 3rd 8th  DEFENSE 1st 8th 15th 3rd 10th 4th 2nd 12th 3rd 12th 3rd 12th 3rd 12th 4th 12th 5ree 4th 15th 15th 15th 5rd 16th 17th 18th 18th 18th 18th 18th 18th 18th 18	(125.7) (83.3) (94.77) (34.1) (61.0) (61.2) (48.3) (90.4) (102.5) (145.5) (10.2) (189.5) (303.3) (317.31) (16.38)
961 992 2005 2007 PASSING 1 939 953 957 960 973 981 982 986 987 FOTAL DE 960 2005 2007 SCORING 2007	14th 20th 3rd 8th  DEFENSE 1st 8th 15th 3rd 10th 4th 2nd 12th 3rd  FENSE 7th 11th 12th  DEFENSE 4th	(125.7) (83.3) (94.77) (34.1) (61.0) (61.2) (48.3) (90.4) (104.5) (127.5) (145.5) (10.2) (189.5) (303.3) (317.31)
1961 1992 2005 2007 PASSING 1939 1953 1957 1960 1973 1981 1982 1986 1987 TOTAL DE 1960 2005 2007 SCORING 2007	14th 20th 3rd 8th  DEFENSE 1st 8th 15th 15th 2rd 10th 4th 2rd 12th 3rd 12th 3rd 12th 12th 12th 12th 12th 15th 15th  DEFENSE 4th 15th	(125.7) (83.3) (94.77) (34.1) (61.0) (61.2) (48.3) (90.4) (102.5) (145.5) (10.2) (189.5) (303.3) (317.31) (16.38)
961 992 2005 2007 PASSING   939 953 957 960 973 981 982 986 987 FOTAL DE 960 2005 2007 FACKLES 2005	14th 20th 3rd 8th  DEFENSE 1st 8th 15th 3rd 10th 4th 2nd 12th 3rd 12th 3rd  EFENSE 7th 11th 12th  DEFENSE 4th  FOR LOSS 6th 15th	(125.7) (83.3) (94.77) (34.1) (61.0) (61.2) (48.3) (90.4) (104.5) (127.5) (145.5) (100.2) (189.5) (303.3) (317.31) (16.38) (8.67)
961 992 2005 2007 PASSING 1 939 953 957 960 973 981 982 986 987 FOTAL DE 960 2005 2007 SCORING 2007	14th 20th 3rd 8th  DEFENSE 1st 8th 15th 15th 2rd 10th 4th 2rd 12th 3rd 12th 3rd 12th 12th 12th 12th 12th 15th 15th  DEFENSE 4th 15th	(125.7) (83.3) (94.77) (34.1) (61.0) (61.2) (48.3) (90.4) (102.5) (145.5) (10.2) (189.5) (303.3) (317.31) (16.38)
1961 1992 2005 2007 PASSING 1 1939 1953 1957 1960 1973 1981 1982 1986 1987 TOTAL DE 1960 2005 2007 SCORING 2007	14th 20th 3rd 8th  DEFENSE 1st 8th 15th 3rd 10th 4th 2nd 12th 3rd 12th 3rd  EFENSE 7th 11th 12th  DEFENSE 4th  FOR LOSS 6th 15th	(125.7) (83.3) (94.77) (34.1) (61.0) (61.2) (48.3) (90.4) (104.5) (127.5) (145.5) (100.2) (189.5) (303.3) (317.31) (16.38) (8.67)
1961 1992 2005 2007 PASSING 1 1939 1953 1957 1960 1973 1981 1982 1986 1987 TOTAL DE 1960 2005 2007 SCORING 2007 TACKLES 2005 2017	14th 20th 3rd 8th  DEFENSE 1st 8th 15th 3rd 10th 4th 2nd 12th 3rd 12th 3rd  EFENSE 7th 11th 12th  DEFENSE 4th  FOR LOSS 6th 15th	(125.7) (83.3) (94.77) (34.1) (61.0) (61.2) (48.3) (90.4) (104.5) (127.5) (145.5) (100.2) (189.5) (303.3) (317.31) (16.38) (8.67)
1961 1992 2005 2007  PASSING 1 1939 1953 1957 1960 1973 1981 1982 1986 1987  TOTAL DE 1960 2005 2007  SCORING 2007  TACKLES 2005 2017  NET PUNT 1995	14th 20th 3rd 8th  DEFENSE 1st 8th 15th 3rd 10th 4th 2nd 12th 3rd 12th 3rd 12th 3rd 15th 15th 15th 15th 15th 17th 18th 19th 18th 19th 19th 19th 19th 19th 19th 19th 19	(125.7) (83.3) (94.77) (34.1) (61.0) (61.2) (48.3) (90.4) (104.5) (127.5) (145.5) (100.2) (189.5) (303.3) (317.31) (16.38) (8.67) (7.4)
1961 1992 2005 2007  PASSING 1939 1953 1957 1960 1973 1981 1982 1986 1987  TOTAL DE 1960 2005 2007  SCORING 2007  TACKLES 2007  TACKLES 2017  NET PUNT 1995  PUNTING 1959	14th 20th 3rd 8th  DEFENSE 1st 8th 15th 10th 4th 2nd 12th 3rd 12th 3rd 12th 12th 12th 12th 15th 15th  DEFENSE 4th 15th  FOR LOSS 6th 15th  FING 8th	(125.7) (83.3) (94.77) (34.1) (61.0) (61.2) (48.3) (90.4) (104.5) (127.5) (145.5) (10.2) (189.5) (303.3) (317.31) (16.38) (8.67) (7.4)
PASSING   1939   1953   1955   1960   1973   1981   1982   1986   1987   TOTAL DE 1960   2005   2007   SCORING 2007   TACKLES 2005   2017   NET PUNT 1995   PUNTING 1959   1960   1960   1950   1960   1950   1960   1953   1960   1953   1960   1953   1955   1955   1955   1955   1955   1955   1955   1955   1955   1955   1955   1955   1955   1955   1955   1955   1955   1955   1955   1955   1955   1955   1955   1955   1955   1955   1955   1955   1955   1955   1955   1955   1955   1955   1955   1955   1955   1955   1955   1955   1955   1955   1955   1955   1955   1955   1955   1955   1955   1955   1955   1955   1955   1955   1955   1955   1955   1955   1955   1955   1955   1955   1955   1955   1955   1955   1955   1955   1955   1955   1955   1955   1955   1955   1955   1955   1955   1955   1955   1955   1955   1955   1955   1955   1955   1955   1955   1955   1955   1955   1955   1955   1955   1955   1955   1955   1955   1955   1955   1955   1955   1955   1955   1955   1955   1955   1955   1955   1955   1955   1955   1955   1955   1955   1955   1955   1955   1955   1955   1955   1955   1955   1955   1955   1955   1955   1955   1955   1955   1955   1955   1955   1955   1955   1955   1955   1955   1955   1955   1955   1955   1955   1955   1955   1955   1955   1955   1955   1955   1955   1955   1955   1955   1955   1955   1955   1955   1955   1955   1955   1955   1955   1955   1955   1955   1955   1955   1955   1955   1955   1955   1955   1955   1955   1955   1955   1955   1955   1955   1955   1955   1955   1955   1955   1955   1955   1955   1955   1955   1955   1955   1955   1955   1955   1955   1955   1955   1955   1955   1955   1955   1955   1955   1955   1955   1955   1955   1955   1955   1955   1955   1955   1955   1955   1955   1955   1955   1955   1955   1955   1955   1955   1955   1955   1955   1955   1955   1955   1955   1955   1955   1955   1955   1955   1955   1955   1955   1955   1955   1955   1955   1955   1955   1955   1955   1955   1955   1955   1955   1955   1955   1955   1955   1955   1955   1955   1955	14th 20th 3rd 8th  DEFENSE 1st 8th 15th 3rd 10th 4th 2nd 12th 3rd 8FENSE 7th 11th 12th DEFENSE 4th  FOR LOSS 6th 15th 15th 15th	(125.7) (83.3) (94.77) (34.1) (61.0) (61.2) (48.3) (90.4) (104.5) (127.5) (145.5) (100.2) (189.5) (303.3) (317.31) (16.38) (8.67) (7.4) (39.4)
1961 1992 2005 2007 PASSING 1939 1953 1957 1960 1973 1981 1982 1986 1987 TOTAL DE 1960 2005 2005 2007 SCORING 2007 TACKLES 2005 2017 NET PUNT 1995	14th 20th 3rd 8th  DEFENSE 1st 8th 15th 10th 4th 2nd 12th 3rd 12th 3rd 12th 12th 12th 12th 15th 15th  DEFENSE 4th 15th  FOR LOSS 6th 15th  FING 8th	(125.7) (83.3) (94.77) (34.1) (61.0) (61.2) (48.3) (90.4) (104.5) (127.5) (145.5) (10.2) (189.5) (303.3) (317.31) (16.38) (8.67) (7.4)
1961   1992   1960   1992   1993   1993   1995   1995   1995   1995   1995   1995   1995   1995   1995   1995   1995   1995   1995   1995   1995   1995   1995   1995   1995   1995   1995   1995   1995   1995   1995   1995   1995   1995   1995   1995   1995   1995   1995   1995   1995   1995   1995   1995   1995   1995   1995   1995   1995   1995   1995   1995   1995   1995   1995   1995   1995   1995   1995   1995   1995   1995   1995   1995   1995   1995   1995   1995   1995   1995   1995   1995   1995   1995   1995   1995   1995   1995   1995   1995   1995   1995   1995   1995   1995   1995   1995   1995   1995   1995   1995   1995   1995   1995   1995   1995   1995   1995   1995   1995   1995   1995   1995   1995   1995   1995   1995   1995   1995   1995   1995   1995   1995   1995   1995   1995   1995   1995   1995   1995   1995   1995   1995   1995   1995   1995   1995   1995   1995   1995   1995   1995   1995   1995   1995   1995   1995   1995   1995   1995   1995   1995   1995   1995   1995   1995   1995   1995   1995   1995   1995   1995   1995   1995   1995   1995   1995   1995   1995   1995   1995   1995   1995   1995   1995   1995   1995   1995   1995   1995   1995   1995   1995   1995   1995   1995   1995   1995   1995   1995   1995   1995   1995   1995   1995   1995   1995   1995   1995   1995   1995   1995   1995   1995   1995   1995   1995   1995   1995   1995   1995   1995   1995   1995   1995   1995   1995   1995   1995   1995   1995   1995   1995   1995   1995   1995   1995   1995   1995   1995   1995   1995   1995   1995   1995   1995   1995   1995   1995   1995   1995   1995   1995   1995   1995   1995   1995   1995   1995   1995   1995   1995   1995   1995   1995   1995   1995   1995   1995   1995   1995   1995   1995   1995   1995   1995   1995   1995   1995   1995   1995   1995   1995   1995   1995   1995   1995   1995   1995   1995   1995   1995   1995   1995   1995   1995   1995   1995   1995   1995   1995   1995   1995   1995   1995   1995   1995   1995   1995   1995   1995   1995	14th 20th 3rd 8th  DEFENSE 1st 8th 15th 3rd 10th 4th 2nd 12th 3rd 8FENSE 7th 11th 12th DEFENSE 4th  FOR LOSS 6th 15th 15th 15th	(125.7) (83.3) (94.77) (34.1) (61.0) (61.2) (48.3) (90.4) (104.5) (127.5) (145.5) (100.2) (189.5) (303.3) (317.31) (16.38) (8.67) (7.4) (39.4)

	N	K	IR
1978	11th		(39.0)
1979	12th		(38.1)
1980 1982	15th		(39.2)
1982	4th		(41.5)
PUNT RETU	IRNS		
1994	9th		(12.1)
1996	1st		(19.45)
2003	9th		(13.85)
2006 2014	11th 15th		(13.50) (12.43)
2014	13111		(12.43)
KICK OFF F	RETURNS	5	
1993	11th		(23.7)
1994	12th		(22.8)
2007	7th		(25.21)
TURNOVER	MARGII	N	
1996	9th		(1.00)
2007	1st		(1.62)
2018	2nd		(1.33)
TURNOVER	S I OST		
2018	4th		(11)
TURNOVER		D	(27)
2018	8th		(27)
FEWEST PE	NALTIE	S	
2021	2nd		(49)
/			
FEWEST FU 2021	6th	LOST	(3)
2021			(3)
INDIVIDUAL (	TOP 10)		
RUSHING		<b>1</b> .	
1950 Wade	Stinson	5th 3rd	(1,129)
1962 Gale S 1963 Gale S	ayers	3rd	(1,125) (917)
1991 Tony S	ands	7th	(1,442)
1996 June H	lenley	10th	(1,349)
2006 Jon Co	rnish	7th	*(121.42)
RUSH YARD 2018 Pooka	Williams Jr.	10th	(6.99)
2010 1 0014	***************************************		(0.55)
PASSING			
1942 Ray Ev	ans	1st	(1,117)
1973 David 2008 Todd F		4th 7th *(	(2,131) (299.08)
	Reesing Reesing		(301.33)
2003 10001	iccomig		(301.33)
PASSING E		CY	
2003 Bill Wh	nittemore	9th	*(154.7)
COMPLETIC	ONE		
	Reesina	9th	*(25.31)
	Reesing	4th	*(26.05)
RECEPTION		or0th	(2E)
	chnellbach d Estell	8th	(25) (70)
2008 Kerry I	Meier	T-6th	*(7.46)
2009 Kerry I	Meier	4th	*(8.50)
2009 Dezmo	n Briscoe	9th	*(7.64)
DECENTRA	VADDO		
	YARDS on Briscoe	4th	*(108.2)
	n Briscoe		*(121.55)
TOTAL OFF		412	(1.410)
1942 Ray Ev		4th	(1,410) (1,741)
1967 Bobby 1983 Frank S	Douglass Seurer	10th 10th	(2,660)
1985 Mike N		5th	(3,214)
	Reesing	8th	*(316.31)
	Reesing	4th	*(311.25)
			_

ALL-PURPOSE YARDS           1996         June Henley         6th         *(117.3)           2018         Pooka Williams Jr.         7th         *(150.9)
SCORING           1951         Bud Laughlin         10th         (78)           1983         Bruce Kallmeyer         6th         (98)
POINTS RESPONSIBLE FOR 2003 Bill Whittemore 10th *(17.2)
FIELD GOALS           1958         John Suder         2nd         (3)           1983         Bruce Kallmeyer         2nd         (24)           1991         Dan Eichloff         2nd         (18)
FIELD GOALS PER GAME 2017 Gabriel Rui 9th (1.7)
TOTAL TACKLES           2017         Joe Dineen Jr.         3rd         *(11.4)           2018         Joe Dineen Jr.         4th         *(12.3)
SOLO TACKLES           2014         Ben Heeney         2nd         *(7.30)           2015         Fish Smithson         1st         *(7.90)           2016         Mike Lee         4th         *(6.40)           2017         Joe Dineen Jr.         1st         *(7.8)           2018         Joe Dineen Jr.         1st         *(9.0)           2021         Kenny Logan Jr.         2nd         *(6.6)           2022         Kenny Logan Jr.         10th         *(5.5)
TACKLES FOR LOSS           2005         Charlton Keith         9th         *(1.75)           2016         Dorance Armstrong Jr.         6th         *(1.70)           2017         Joe Dineen Jr.         3rd         *(2.10)
INTERCEPTIONS   1942   Ray Evans   1st   (10)   2004   Charles Gordon   1st   (7)   2006   Aqib Talib   4th   *(0.60)
FORCED FUMBLES           2008         James Holt         3rd         *(0.46)           2014         Michael Reynolds         4th         *(0.42)
PASSES DEFENDED           2006         Aqib Talib         1st         *(2.80)           2014         JaCorey Shepherd         4th         *(1.50)
BLOCKED KICKS 2016 Daniel Wise 5th (2)
KICK OFF RETURNS 1994 Ashaundai Smith 6th *(26.4)
PUNTING           1950         Dolph Simons         7th         (41.2)           1954         Ted Rohde         2nd         (44.7)           1955         Ted Rohde         3rd         (42.3)           1956         Ted Rohde         6th         (41.6)           1959         John Hadl         1st         (45.6)           1966         Dave Morgan         7th         (42.4)           1968         Bill Bell         7th         (41.8)           1979         Mike Hubach         8th         (42.5)           1980         Bucky Scribner         6th         (44.1)           1981         Bucky Scribner         12th         (43.8)           1982         Bucky Scribner         3rd         (45.8)           1995         Darrin Simmons         6th         (43.8)
PUNT RETURNS           1949         Bud French         5th         (15.2)           1952         Gil Reich         6th         (17.2)           1961         John Hadl         7th         (11.2)           1986         Milt Garner         5th         (13.8)

NCAA RECORDS RUSHING ATTEMPTS (HALF) 34 Tony Sands vs. Missouri 1991
RUSHING ATTEMPTS (GAME) 58 Tony Sands vs. Missouri 1991
MOST RUSHING YARDS TWO PLAYERS SAME TEAM (GAME) 476 Tony Sands (396)/Chip Hilleary (80) vs. Missouri 1991
RANK IN TOP 12 IN PUNTING AND FIELD GOALS Dan Eichloff 1991 (12th/3rd)
INTERCEPTION RETURNS FOR TD BY A LB (GAME) 2 Patrick Brown vs. UAB 1997
ALL-PURPOSE PLAYS (GAME) 58 Tony Sands vs. Missouri 1991
OTHER NCAA RANKINGS
INDIVIDUAL RUSHING YARDS (GAME) 4 396 Tony Sands vs. Missouri, 1991
RUSHING YARDS BY A QB (SEASON) 19 1,124 Nolan Cromwell, 1975
SACKS (GAME) 5 4.5 Brandon Perkins vs. La.Tech, 2005
LONGEST RUSH 1 99 Eric Vann vs. Oklahoma, 1997 1 99 Gale Sayers vs. Nebraska, 1963
LONGEST PASS 21 98 Kelly Donahoe to Willie Vaughn vs. Colorado, 1987
LONGEST PUNT 3 94 John Hadl vs. Oklahoma, 1959
LONGEST FIELD GOAL  19 61 Dan Eichloff vs. Ball St., 1992
SOLO TACKLES (SEASON) 11 108 Joe Dineen Jr., 2018
PASSES DEFENDED PER GAME (SEASON)  1 *2.80 Aqib Talib, 2006
PASSES DEFENDED (SEASON) 8 28 Aqib Talib, 2006
TEAM TACKLES FOR LOSS (GAME) 5 18 vs. SW Missouri St., 2001

# **CONFERENCE LEADERS**



TEAM	
RUSHING OFFENSE	
1950	311.6
1961	228.6
1968	299.9
1973	JI/.I
PASSING OFFENSE	
1939	101.1
1941	119.6
1942	115.9
1947	121.2
1949	153.3
1952	123.8
1973	194.5
1983	286.0
1985	254.7
TOTAL OFFENSE	
1968	442.0
SCORING OFFENSE	
2007	42.77
RED ZONE OFFENSE	
RED ZONE OFFENSE 2017	0.938
2017	0.938
2017  RUSHING DEFENSE	
2017  RUSHING DEFENSE 1947	109.2
2017 <b>RUSHING DEFENSE</b> 1947 1992	109.2 125.7
2017 <b>RUSHING DEFENSE</b> 1947 1992	109.2 125.7
2017 <b>RUSHING DEFENSE</b> 1947 1992	109.2
2017 <b>RUSHING DEFENSE</b> 1947 1992	109.2
2017  RUSHING DEFENSE 1947 1992 2005	109.2 125.7 83.2
2017  RUSHING DEFENSE 1947 1992 2005  PASSING DEFENSE 1939	109.2 125.7 83.2
2017  RUSHING DEFENSE 1947 1992 2005  PASSING DEFENSE 1939 1945	109.2 125.7 83.2 34.1 94.4
2017  RUSHING DEFENSE 1947 1992 2005  PASSING DEFENSE 1939 1945 1983	109.2 125.7 83.2 34.1 94.4 159.1
2017  RUSHING DEFENSE 1947 1992 2005  PASSING DEFENSE 1939 1945	109.2 125.7 83.2 34.1 94.4
2017  RUSHING DEFENSE 1947 1992 2005  PASSING DEFENSE 1939 1945 1983	109.2 125.7 83.2 34.1 94.4 159.1
2017  RUSHING DEFENSE 1947 1992 2005  PASSING DEFENSE 1939 1945 1983 2016  TOTAL DEFENSE	109.2 125.7 83.2 34.1 94.4 159.1 219.8
2017  RUSHING DEFENSE 1947 1992 2005  PASSING DEFENSE 1939 1945 1983 2016  TOTAL DEFENSE 1947	109.2 125.7 83.2 34.1 94.4 159.1 219.8
2017  RUSHING DEFENSE 1947 1992 2005  PASSING DEFENSE 1939 1945 1983 2016  TOTAL DEFENSE 1947 1960	109.2 125.7 83.2 34.1 94.4 159.1 219.8 189.1 187.5
2017  RUSHING DEFENSE 1947 1992 2005  PASSING DEFENSE 1939 1945 1983 2016  TOTAL DEFENSE 1947	109.2 125.7 83.2 34.1 94.4 159.1 219.8
2017  RUSHING DEFENSE 1947 1992 2005  PASSING DEFENSE 1939 1945 1983 2016  TOTAL DEFENSE 1947 1960 2007	109.2 125.7 83.2 34.1 94.4 159.1 219.8 189.1 187.5
2017  RUSHING DEFENSE 1947 1992 2005  PASSING DEFENSE 1939 1945 1983 2016  TOTAL DEFENSE 1947 1960 2007  SCORING DEFENSE	109.2 125.7 83.2 34.1 94.4 159.1 219.8 189.1 187.5 317.31
2017  RUSHING DEFENSE 1947 1992 2005  PASSING DEFENSE 1939 1945 1983 2016  TOTAL DEFENSE 1947 1960 2007	109.2 125.7 83.2 34.1 94.4 159.1 219.8 189.1 187.5

TACKLES-FOR-LOSS           2017         7.4           3RD DOWN CONVERSION DEFENSE         2016           356         356
TT::
PUNT RETURN AVERAGE           1996         19.5           2006         13.5
TURNOVER MARGIN           1996         1.00           2007         1.62           2018         1.33
TURNOVERS GAINED 2018 27
TURNOVERS LOST           2018         4           2021         13
<b>FEWEST PENALTIES</b> 2021 49
<b>FUMBLES LOST</b> 2021 3
INTERCEPTIONS 2018 16
PASSES HAD INTERCEPTED 2018 3
FUMBLES RECOVERED 2018 11
DEFENSIVE TDS 2018 3
INDIVIDUAL RUSHING
1937   Clarence Douglass   376     1962   Gale Sayers   1,125     1963   Gale Sayers   917     1970   John Riggins   *102.8     1975   Nolan Cromwell, QB   *102.1     1991   Tony Sands   *131.9     2006   Jon Cornish   *121.4     2007   2007   2007     2007   2007   2007     2007   2007   2007     2007   2007   2007     2007   2007   2007     2007   2007   2007     2007   2007     2007   2007     2007   2007     2007   2007     2007   2007     2007   2007     2007   2007     2007   2007     2007   2007     2007   2007     2007   2007     2007   2007     2007   2007     2007   2007     2007   2007     2007   2007     2007   2007     2007   2007     2007   2007     2007   2007     2007   2007     2007   2007     2007   2007     2007   2007     2007   2007     2007   2007     2007   2007     2007   2007     2007   2007     2007   2007     2007   2007     2007   2007     2007   2007     2007   2007     2007   2007     2007   2007     2007   2007     2007   2007     2007   2007     2007   2007     2007   2007     2007   2007     2007   2007     2007   2007     2007   2007     2007   2007     2007   2007     2007   2007     2007   2007     2007   2007     2007   2007     2007   2007     2007   2007     2007   2007     2007   2007     2007   2007     2007   2007     2007   2007     2007   2007     2007   2007     2007   2007     2007   2007     2007   2007     2007   2007     2007   2007     2007   2007     2007   2007     2007   2007     2007   2007     2007   2007     2007   2007     2007   2007     2007   2007     2007   2007     2007   2007     2007   2007     2007   2007     2007   2007     2007   2007     2007   2007     2007   2007     2007   2007     2007   2007     2007   2007     2007   2007     2007   2007     2007   2007     2007   2007     2007   2007     2007   2007     2007   2007     2007   2007     2007   2007     2007   2007     2007   2007     2007   2007     2007   2007     2007   2007     2007   2007     2007   2007     2007   2007     2007   2007     2007   2007     2007   2007     2007   2007
2012 James Sims *112.6

3		
4		88
		88.
		138
		-
PASSIN	ic.	
1941	Ralph Miller	657
1942	Ray Evans	1,117
1948	Dick Gilman	945
1952	Jerry Robertson	868
1956 1958	Wally Stauch Les Krull	596 661
1972	David Jaynes	*204.8
1973	David Jaynes	*193.7
PASSIN 1981	Frank Seuer	102.8
1985	Mike Norseth	124.0
1937		10
1937	Max Replogle Otto Schnellbacher	18 25
1943	Charlie Moffet	15
1945	Norm Pumphrey	12
1946	Otto Schnellbacher	16
1947	Otto Schnellbacher	17
1952	Charlie Hoag	16
1958	Homer Floyd	15
1973 1981	Emmett Edwards Wayne Capers	*4.45 *3.27
1985	Richard Estell	*5.83
1989	Quintin Smith	*6.36
TOTAL	OFFENSE	
1945	Frank Pattee	480
1947	Ray Evans	1,018
1967	Bobby Douglas	1,741
1973	David Jaynes	*175.7
1985	Mike Norseth	*267.8
SCORI	NG	
1947	Forrest Griffith	54
1951	Bud Laughlin	78
1961	Curtis McClinton	54
ALL PL	JRPOSE	
2018	Pooka Williams Jr.	*150.9
TACKL		
2011	Steven Johnson	
2014	Ben Heeney	127
2015	Fish Smithson	111

2017 2018 2021	Joe Dineen Jr. Joe Dineen Jr. Kenny Logan Jr.	137 147 113
SOLO 1	TACKLES	
2014	Ben Heeney	*7.3
2015	Fish Smithson	*7.9
		*6.4
2016	Mike Lee	
2017	Joe Dineen Jr.	*7.8
2018	Joe Dineen Jr.	*9.0
2021	Kenny Logan Jr.	*6.6
	ES FOR LOSS	
2000	Chris Johnson	24
2005	Charlton Keith	21
2016	Dorance Armstrong Jr.	20
2017	Joe Dineen Jr.	25
SACKS		
1997	Ron Warner	14.5
2000	Chris Johnson	10.5
2005	Brandon Perkins	9.5
FORCE		***
2014	Michael Reynolds	*0.42
2016	Dorance Armstrong Jr.	*0.25
FORCE		
2018	Joe Dineen Jr.	2 2
2018	Bryce Torneden	2
	CEPTIONS	
2004	Charles Gordon	*0.64
2006	Aqib Talib	*0.60
DACCE	C DEFENDED	
PASSE		
2006	Agih Talih	*2 00
2006	Agib Talib	*2.80
2007	Aqib Talib	*1.38
2007 2014	Aqib Talib JaCorey Shepherd	*1.38
2007 2014 PASSE	Aqib Talib JaCorey Shepherd S BROKEN UP	*1.38 *1.50
2007 2014 PASSE 2004	Aqib Talib JaCorey Shepherd S BROKEN UP Charles Gordon	*1.38 *1.50
2007 2014 PASSE	Aqib Talib JaCorey Shepherd S BROKEN UP	*1.38 *1.50
2007 2014 PASSE 2004	Aqib Talib JaCorey Shepherd  S BROKEN UP Charles Gordon JaCorey Shepherd	*1.38 *1.50
2007 2014 PASSE: 2004 2014	Aqib Talib JaCorey Shepherd  S BROKEN UP Charles Gordon JaCorey Shepherd	*1.38 *1.50
2007 2014 PASSE: 2004 2014 PUNTII	Aqib Talib JaCorey Shepherd  S BROKEN UP Charles Gordon JaCorey Shepherd	*1.38 *1.50 15
2007 2014 PASSE: 2004 2014 PUNTII 1937	Aqib Talib JaCorey Shepherd  S BROKEN UP Charles Gordon JaCorey Shepherd  NG Max Replogle	*1.38 *1.50 15 15 37.5 42.6
2007 2014 PASSE: 2004 2014 PUNTII 1937 1938	Aqib Talib JaCorey Shepherd  S BROKEN UP Charles Gordon JaCorey Shepherd  NG Max Replogle Jack Blanke Frank Bukaty	*1.38 *1.50 15 15 37.5
2007 2014 PASSE: 2004 2014 PUNTII 1937 1938 1939	Aqib Talib JaCorey Shepherd  S BROKEN UP Charles Gordon JaCorey Shepherd  NG Max Replogle Jack Blanke	*1.38 *1.50 15 15 37.5 42.6 40.3
2007 2014 PASSE 2004 2014 PUNTII 1937 1938 1939 1944	Aqib Talib JaCorey Shepherd  S BROKEN UP Charles Gordon JaCorey Shepherd  NG Max Replogle Jack Blanke Frank Bukaty Leroy Robinson Ted Rohde	*1.38 *1.50 15 15 37.5 42.6 40.3 36.0 43.8
2007 2014 PASSE 2004 2014 PUNTII 1937 1938 1939 1944 1954 1955	Aqib Talib JaCorey Shepherd  S BROKEN UP Charles Gordon JaCorey Shepherd  NG Max Replogle Jack Blanke Frank Bukaty Leroy Robinson Ted Rohde Ted Rohde	*1.38 *1.50 15 15 37.5 42.6 40.3 36.0 43.8 42.3
2007 2014 PASSE: 2004 2014 PUNTII 1937 1938 1939 1944 1954 1955 1959	Aqib Talib JaCorey Shepherd  S BROKEN UP Charles Gordon JaCorey Shepherd  NG Max Replogle Jack Blanke Frank Bukaty Leroy Robinson Ted Rohde Ted Rohde John Hadl	*1.38 *1.50 15 15 37.5 42.6 40.3 36.0 43.8 42.3 45.6
2007 2014 PASSE: 2004 2014 PUNTII 1937 1938 1939 1944 1955 1959 1960	Aqib Talib JaCorey Shepherd  S BROKEN UP Charles Gordon JaCorey Shepherd  NG Max Replogle Jack Blanke Frank Bukaty Leroy Robinson Ted Rohde Ted Rohde John Hadl John Hadl	*1.38 *1.50 15 15 37.5 42.6 40.3 36.0 43.8 42.3 45.6 40.5
2007 2014 PASSE: 2004 2014 PUNTII 1937 1938 1939 1944 1955 1959 1960 1965	Aqib Talib JaCorey Shepherd  S BROKEN UP Charles Gordon JaCorey Shepherd  NG Max Replogle Jack Blanke Frank Bukaty Leroy Robinson Ted Rohde Ted Rohde John Hadl John Hadl Bill Lynch	*1.38 *1.50 15 15 37.5 42.6 40.3 36.0 43.8 42.3 45.6 40.5 41.5
2007 2014 PASSE: 2004 2014 PUNTII 1937 1938 1939 1944 1955 1959 1960 1965 1966	Aqib Talib JaCorey Shepherd  S BROKEN UP Charles Gordon JaCorey Shepherd  NG Max Replogle Jack Blanke Frank Bukaty Leroy Robinson Ted Rohde Ted Rohde John Hadl John Hadl Bill Lynch Dave Morgan	*1.38 *1.50 15 15 37.5 42.6 40.3 36.0 43.8 42.3 45.6 40.5 41.5
2007 2014 PASSE 2004 2014 PUNTII 1937 1938 1939 1944 1955 1959 1960 1965 1966 1967	Aqib Talib JaCorey Shepherd  S BROKEN UP Charles Gordon JaCorey Shepherd  NG Max Replogle Jack Blanke Frank Bukaty Leroy Robinson Ted Rohde Ted Rohde John Hadl John Hadl Bill Lynch Dave Morgan Bob Coble	*1.38 *1.50 15 15 37.5 42.6 40.3 36.0 43.8 42.3 45.6 40.5 41.5 42.4
2007 2014 PASSE 2004 2014 PUNTII 1937 1938 1939 1944 1955 1959 1960 1965 1966 1967 1968	Aqib Talib JaCorey Shepherd  S BROKEN UP Charles Gordon JaCorey Shepherd  NG Max Replogle Jack Blanke Frank Bukaty Leroy Robinson Ted Rohde Ted Rohde John Hadl John Hadl Bill Lynch Dave Morgan Bob Coble Bob Coble	*1.38 *1.50 15 15 37.5 42.6 40.3 36.0 43.8 42.3 45.6 40.5 41.5 42.7 42.4
2007 2014 PASSE 2004 2014 PUNTII 1937 1938 1939 1944 1955 1959 1960 1965 1966 1967 1968 1979	Aqib Talib JaCorey Shepherd  S BROKEN UP Charles Gordon JaCorey Shepherd  NG Max Replogle Jack Blanke Frank Bukaty Leroy Robinson Ted Rohde Ted Rohde John Hadl John Hadl John Hadl Bill Lynch Dave Morgan Bob Coble Bob Coble Mike Hubach	*1.38 *1.50 15 15 37.5 42.6 40.3 36.0 43.8 42.3 45.6 40.5 41.4 42.7 42.4 42.5
2007 2014 PASSE: 2004 2014 PUNTII 1937 1938 1939 1944 1955 1959 1960 1965 1966 1967 1968 1979 1980	Aqib Talib JaCorey Shepherd  S BROKEN UP Charles Gordon JaCorey Shepherd  NG Max Replogle Jack Blanke Frank Bukaty Leroy Robinson Ted Rohde John Hadl John Hadl John Hadl Bill Lynch Dave Morgan Bob Coble Bob Coble Mike Hubach Bucky Scribner	*1.38 *1.50 15 15 37.5 42.6 40.3 36.0 43.8 42.3 45.6 40.5 41.5 42.4 42.4 42.5 44.1
2007 2014 PASSE: 2004 2014 PUNTII 1937 1938 1939 1944 1955 1959 1960 1965 1966 1967 1968 1979 1980 1981	Aqib Talib JaCorey Shepherd  S BROKEN UP Charles Gordon JaCorey Shepherd  NG Max Replogle Jack Blanke Frank Bukaty Leroy Robinson Ted Rohde Ted Rohde John Hadl John Hadl Bill Lynch Dave Morgan Bob Coble Bob Coble Mike Hubach Bucky Scribner Bucky Scribner	*1.38 *1.50 15 15 37.5 42.6 40.3 36.0 43.8 42.3 45.6 40.5 41.5 42.4 42.4 42.7 42.4 42.5 44.1
2007 2014 PASSE: 2004 2014 PUNTII 1937 1938 1939 1944 1955 1959 1960 1965 1966 1967 1968 1979 1980 1981	Aqib Talib JaCorey Shepherd  S BROKEN UP Charles Gordon JaCorey Shepherd  NG Max Replogle Jack Blanke Frank Bukaty Leroy Robinson Ted Rohde Ted Rohde John Hadl John Hadl Bill Lynch Dave Morgan Bob Coble Bob Coble Mike Hubach Bucky Scribner Bucky Scribner Bucky Scribner	*1.38 *1.50 15 15 37.5 42.6 40.3 36.0 43.8 42.3 45.6 40.5 41.5 42.4 42.7 42.4 42.5 44.1 43.8 45.8
2007 2014 PASSE: 2004 2014 PUNTII 1937 1938 1939 1944 1955 1959 1960 1965 1966 1967 1968 1979 1980 1981 1982	Aqib Talib JaCorey Shepherd  S BROKEN UP Charles Gordon JaCorey Shepherd  NG Max Replogle Jack Blanke Frank Bukaty Leroy Robinson Ted Rohde Ted Rohde John Hadl John Hadl Bill Lynch Dave Morgan Bob Coble Bob Coble Mike Hubach Bucky Scribner Bucky Scribner Bucky Scribner Dan Eichloff	*1.38 *1.50 15 15 37.5 42.6 40.3 36.0 43.8 42.3 45.6 40.5 41.5 42.4 42.7 42.4 42.7 42.4 42.5 43.8 45.8 45.8
2007 2014 PASSE: 2004 2014 PUNTII 1937 1938 1939 1944 1955 1959 1960 1965 1966 1967 1968 1979 1980 1981 1982 1991 2014	Aqib Talib JaCorey Shepherd  S BROKEN UP Charles Gordon JaCorey Shepherd  NG Max Replogle Jack Blanke Frank Bukaty Leroy Robinson Ted Rohde Ted Rohde John Hadl John Hadl Bill Lynch Dave Morgan Bob Coble Bob Coble Bob Coble Bucky Scribner Bucky Scribner Bucky Scribner Dan Eichloff Trevor Pardula	*1.38 *1.50 15 15 37.5 42.6 40.3 36.0 43.8 42.3 45.6 40.5 41.5 42.4 42.7 42.4 42.5 44.1 43.8 45.8 45.8 45.8 45.8 45.8 45.8 45.8 45
2007 2014 PASSE: 2004 2014 PUNTII 1937 1938 1939 1944 1955 1959 1960 1965 1966 1967 1968 1979 1980 1981 1982	Aqib Talib JaCorey Shepherd  S BROKEN UP Charles Gordon JaCorey Shepherd  NG Max Replogle Jack Blanke Frank Bukaty Leroy Robinson Ted Rohde Ted Rohde John Hadl John Hadl Bill Lynch Dave Morgan Bob Coble Bob Coble Mike Hubach Bucky Scribner Bucky Scribner Bucky Scribner Dan Eichloff	*1.38 *1.50 15 15 37.5 42.6 40.3 36.0 43.8 42.3 45.6 40.5 41.5 42.4 42.7 42.4 42.7 42.4 42.5 43.8 45.8 45.8
2007 2014 PASSE: 2004 2014 PUNTII 1937 1938 1939 1944 1955 1959 1960 1965 1966 1967 1968 1979 1980 1981 1982 1991 2014 2018	Aqib Talib JaCorey Shepherd  S BROKEN UP Charles Gordon JaCorey Shepherd  NG Max Replogle Jack Blanke Frank Bukaty Leroy Robinson Ted Rohde John Hadl John Hadl John Hadl John Hadl Bill Lynch Dave Morgan Bob Coble Bob Coble Mike Hubach Bucky Scribner Bucky Scribner Bucky Scribner Bucky Scribner Dan Eichloff Trevor Pardula Kyle Thompson	*1.38 *1.50 15 15 37.5 42.6 40.3 36.0 43.8 42.3 45.6 40.5 41.4 42.7 42.4 42.5 44.1 43.8 45.8 45.8 45.8
2007 2014  PASSE 2004 2014  PUNTII 1937 1938 1939 1944 1954 1955 1959 1960 1965 1966 1967 1968 1979 1980 1981 1982 1991 2014 2018  KICKO	Aqib Talib JaCorey Shepherd  S BROKEN UP Charles Gordon JaCorey Shepherd  NG Max Replogle Jack Blanke Frank Bukaty Leroy Robinson Ted Rohde John Hadl John Hadl John Hadl Bill Lynch Dave Morgan Bob Coble Bob Coble Mike Hubach Bucky Scribner Bucky Scribner Bucky Scribner Dan Eichloff Trevor Pardula Kyle Thompson	*1.38 *1.50  15 15 15 37.5 42.6 40.3 36.0 43.8 42.3 45.6 40.5 41.5 42.4 42.7 42.4 42.5 44.1 43.8 45.8 42.3 44.3 44.3
2007 2014 PASSE: 2004 2014 PUNTII 1937 1938 1939 1944 1955 1959 1960 1965 1966 1967 1968 1979 1980 1981 1982 1991 2014 2018	Aqib Talib JaCorey Shepherd  S BROKEN UP Charles Gordon JaCorey Shepherd  NG Max Replogle Jack Blanke Frank Bukaty Leroy Robinson Ted Rohde John Hadl John Hadl John Hadl John Hadl Bill Lynch Dave Morgan Bob Coble Bob Coble Mike Hubach Bucky Scribner Bucky Scribner Bucky Scribner Bucky Scribner Dan Eichloff Trevor Pardula Kyle Thompson	*1.38 *1.50 15 15 37.5 42.6 40.3 36.0 43.8 42.3 45.6 40.5 41.4 42.7 42.4 42.5 44.1 43.8 45.8 45.8 45.8
2007 2014  PASSE: 2004 2014  PUNTII 1937 1938 1939 1944 1955 1959 1960 1965 1966 1967 1968 1979 1980 1981 1982 1991 2014 2018  KICKO 1996	Aqib Talib JaCorey Shepherd  S BROKEN UP Charles Gordon JaCorey Shepherd  NG Max Replogle Jack Blanke Frank Bukaty Leroy Robinson Ted Rohde John Hadl John Hadl John Hadl Bill Lynch Dave Morgan Bob Coble Bob Coble Mike Hubach Bucky Scribner Bucky Scribner Bucky Scribner Bucky Scribner Dan Eichloff Trevor Pardula Kyle Thompson  FF RETURN AVERAGI Eric Vann	*1.38 *1.50  15 15 15 37.5 42.6 40.3 36.0 43.8 42.3 45.6 40.5 41.5 42.4 42.7 42.4 42.5 44.1 43.8 45.8 42.3 44.3 44.3
2007 2014  PASSE: 2004 2014  PUNTII 1937 1938 1939 1944 1955 1959 1960 1965 1966 1967 1968 1979 1980 1981 1982 1991 2014 2018  KICKO 1996	Aqib Talib JaCorey Shepherd  S BROKEN UP Charles Gordon JaCorey Shepherd  NG Max Replogle Jack Blanke Frank Bukaty Leroy Robinson Ted Rohde John Hadl John Hadl John Hadl Bill Lynch Dave Morgan Bob Coble Bob Coble Mike Hubach Bucky Scribner Bucky Scribner Bucky Scribner Dan Eichloff Trevor Pardula Kyle Thompson	*1.38 *1.50  15 15 15 37.5 42.6 40.3 36.0 43.8 42.3 45.6 40.5 41.5 42.4 42.7 42.4 42.5 44.1 43.8 45.8 42.3 44.3 44.3

# **NFL JAYHAWKS**

NAME	AT KU	TEAM (POSITION)	YEARS
Adeniji, Hakeem	2016-19	Cincinnati Bengals (OL)	2020-Present
Amberg, John Armstrong Jr., Dorance	1948-50	New York Giants (B) Dallas Cowboys (DE)	1951-52 2018-Present
Bailey, Jim	1968-69	Baltimore Colts (DT)	1970-74
Daney, Jan.	1500 05	New York Jets	1975
· · · · · · · · · · · · · · · · · · ·		Atlanta Falcons	1976-78
Banks, Chris	1992-94	Denver Broncos (OG)	1998-99 2000-01
Bausch, Frank	1929-31	Atlanta Falcons Boston Redskins (C)	1934-36
Dauscii, i idilk	1323 31	Chicago Bears	1937-40
		Philadelphia Eagles	1940-41
Bausch, Jim	1929-30	Chicago Cardinals (B)	1934-36
Beeson, Terry Bell, Bill S.	1973-76 1968-69	Seattle Seahawks (LB) Atlanta Falcons (PK)	1977-81 1971-72
Deli, Dili 3.	1300 03	New England Patriots	1973
Bernhardt, Roger	1971-72	New York Jets (G)	1974
MC1Mp	- 3 × 44 · 64 · · · · · · · · · · · · · · · ·	Kansas City Chiefs	1975
Black, Charlie	1921-23 1993-94, 1996-97	Duluth Kelleys (E) San Francisco 49ers (DB)	1925 1998
Blevins, Tony	1333-34, 1330-37	Indianapolis Colts	1999-2000
Bostick Jr., Earl	2017-22	Dallas Cowboys (OL)	2023-Present
Brew, Dorian	1992-95	Baltimore Ravens (DB)	1996-97
Driacos Dormon	3007.00	San Diego Chargers	1997 2010-11
Briscoe, Dezmon	2007-09	Tampa Bay Buccaneers (WR) Washington Redskins	2010-11
Brown, Gilbert	1989-92	Green Bay Packers (DT)	1993-99, 2001-03
Brown, Larry	1968-70	Pittsburgh Steelers (E/T)	1971-84
Bukaty, Fred	1958-60	Denver Broncos (FB)	1961
Butler, Mike Byrd, Isaac	1973-76 1995-96	Green Bay Packers (DT) Tennessee Titans (WR)	1977-82, 1985 1997-99
Dyru, isaac	1333 30	Carolina Panthers	2000-02
Campfield, Billy	1974-77	Philadelphia Eagles (RB)	1978-82
×		New York Giants	1983
Capers, Wayne	1979-82	Pittsburgh Steelers (WR) Indianapolis Colts	1983-84 1985-86
Coan, Bert	1961	San Diego Chargers (RB)	1962
ooding Dere	.501	Kansas City Chiefs	1963-68
Collins, Anthony	2005-07	Cincinnati Bengals (OT)	2008-13
Callean Toff	1001.07	Tampa Bay Buccaneers (OT)	2014 1984
Colter, Jeff	1981-83	Minnesota Vikings (DB) Kansas City Chiefs	1984
Conley, Steve	1969-71	Cincinnati Bengals (RB)	1972
		St. Louis Cardinals	1973
Criswell, Kirby	1977-79	St. Louis Cardinals (DE)	1980-81
Cromwell, Nolan Davis, Dick	1973-76 1959-61	Los Angeles Rams (DB) Kansas City Chiefs (DE)	1977-87 1962
Davis, Dick Davis, Don	1991-94	New Orleans Saints (LB)	1996-98
		Tampa Bay Buccaneers	1998-2000
		St. Louis Rams	2001-02
Davison, Andrew	1998-2001	New England Patriots New York Jets (DB)	2003-06 2002, 2004
Davison, Andrew	1330-2001	Dallas Cowboys	2002, 2004
Dercher, Dan	1996-98	San Francisco 49ers (OT)	1999-2000
Detwiler, John	1912-14	Hammond Pros (HB/QB)	1923-24
Dineen Jr., Joe Dinkel, Tom	2014-18 1974-77	Denver Broncos (LB) Cincinnati Bengals (LB)	2019 1978-83, 1985
Douglass, Bobby	1966-68	Chicago Bears (QB)	1969-75
		San Diego Chargers	1975
		New Orleans Saints	1976-77
Bunor Noto	1997-2001	Green Bay Packers	1978 2001-02
Dwyer, Nate Edwards, Emmett	1972-74	Arizona Cardinals (DT) Houston Oilers (WR)	1975
Edwards, Emmett	1372 74	Buffalo Bills	1976
Estell, Richard	1982-85	Kansas City Chiefs (WR)	1987
Ettinger, Don	1941, 1946-47	New York Giants (G)	1948-50
Evans, Ray R. Fairchild, Paul	1941-42, 1946-47 1981-83	Pittsburgh Steelers (RB) New England Patriots (G)	1948 1984-90
Fine, Derek	2003-07	Buffalo Bills (TE)	2008
Fiss, Galen	1950-52	Cleveland Browns (LB)	1956-66
Gay, Matt	1989-92	Kansas City Chiefs (S)	1994
Golub, Chris Goode, Don	1974-76 1971-73	Kansas City Chiefs (DB) San Diego Chargers (LB)	1977 1974-79
doode, Doll	13/1 /3	Cleveland Browns	1980-81
Gordon, Charles	2003-05	Minnesota Vikings (WR)	2006-08
Griffith, Forrest	1946-49	New York Giants (RB)	1950-51
Hadl, John	1959-61	San Diego Chargers (QB) Los Angeles Rams	1962-72 1973-74
		Green Bay Packers	1974-75
		Houston Oilers	1976-77
Hageman, Fred	1959-60	Washington Redskins (C)	1961-64
Hantla, Bob Harris Jr., Chris	1951-53 2007-10	San Francisco 49ers (G) Denver Broncos (CB)	1954-55 2011-Present
Hartwig, Justin	1997-2001	Tennessee Titans (C/G)	2002-05
<u>.</u> ,		Carolina Panthers (G)	2006-07
110000000000000000000000000000000000000	3064.66	Pittsburgh Steelers (C)	2008
Harvey, George Harwell, Nick	1964, 66 2013-14	New Orleans Saints (G) Tennessee Titans (WR)	1967 2015
Hawkinson, Tanner	2009-12	Cincinnati Bengals (OL)	2013-14
		Philadelphia Eagles (OL)	2015

NAME Heeney, Ben	<b>AT KU</b> 2011-14	TEAM (POSITION) Oakland Raiders (LB)	YEARS 2015-16
		New Orleans Saints Houston Texans	2017 2017-18
Hempstead, Hessley	1990-94	Detroit Lions (OG)	1995-97
Henley, June	1993-95	St. Louis Rams (RB)	1998
Henry, Marcus	2004-07	New York Jets (WR)	2008
Holloway, Johnny	1985	Dallas Cowboys (DB) St. Louis Cardinals	1986 1987
Hubach, Mike	1976-79	New England Patriots (PK)	1980-81
Irvin, LeRoy	1976-79	Los Angeles Rams (DB)	1980-89
Jaynes, David	1971-73	Kansas City Chiefs (QB)	1974
Jessie, Ron	1969-70	Detroit Lions (WR)	1971-74
		Los Angeles Rams	1975-79
Johnson, Ben	2014-17	Buffalo Bills Los Angeles Chargers (TE)	1980-81 2018
Johnson, Bobby	1981-83	New York Giants (WR)	1984-86
Johnson, Mike	1963-65	Dallas Cowboys (RB)	1966-69
Johnson, Steven	2008-11	Denver Broncos (LB)	2012-14
		Tennessee Titans	2015
		Pittsburg Steelers	2016
Johnson Kuron	2017-21	Baltimore Ravens Philadelphia Eagles (LB)	2017 2021-Present
Johnson, Kyron Jones, Adrian	2000-03	New York Jets (OT)	2004-07
3011C3, 7 tariari	2000 05	Kansas City Chiefs (OT)	2008
Jones, E.J.	1981-83	Kansas City Chiefs (RB)	1985
		Dallas Cowboys	1987
Jones, Rod	1992-95	Cincinnati Bengals (OT)	1996-2000
		St. Louis Rams Washington Redskins	2001 2002-03
Kamara, Azur	2018-19	Dallas Cowbovs (OLB)	2020-2022
Keith, Charlton	2004-05	Cleveland Browns (DL)	2020 2022
Kennard, George	1949-51	New York Giants (G)	1952-55
Knoff, Kurt	1972-75	Houston Oilers (DB)	1977-78
		Minnesota Vikings	1979-82
Kvaternick, Zvonmir	1931-33	Pittsburgh Steelers (RB)	1934
Lassiter, Kwamie	1992-94	Arizona Cardinals (DB) San Diego Chargers	1995-2002 2003
Lassiter II, Kwamie	2017-21	Cincinnati Bengals (WR)	2021-Present
Laughlin, Henry	1950-51, 1954	San Francisco 49ers (B)	1955
Lawson, Steve	1968-70	Cincinnati Bengals (G)	1971-72
		Minnesota Vikings	1973-75
Lemon, Mike	1973-74	New Orleans Saints (LB)	1975
Lewis, Eddie	1973-75	Tampa Bay Buccaneers San Francisco 49ers (DB)	1976-77 1976-79
Lewis, Ludie	1373 73	Detroit Lions	1979-80
Loneker, Keith	1989-92	St. Louis Rams (OT)	1993-95
Mason, Lindsay	1975-77	Los Angeles Raiders (T)	1978-81
Manuscalanas Chris		San Francisco 49ers	1982
Maumalanga, Chris	1990-93	New York Giants (DT) Arizona Cardinals	1994 1994-95
		St. Louis Rams	1997
McBurrows, Gerald	1991-94	St. Louis Rams (DB)	1995-98
		Atlanta Falcons	1999-2003
McClinton, Curtis	1959-61	Kansas City Chiefs (RB)	1962-67
McCormack, Mike McDermott, Sean	1948-50 1995-99	Cleveland Browns (T) Tampa Bay Buccaneers (LS)	1954-62 2001
ricberriott, Sear	1333-33	Houston Texans	2001
		New England Patriots	2003-04
McDonald, Dexter	2011, 2013-14	Oakland Raiders (S)	2015-18
McDouglad, Bradley	2009-12	Kansas City Chiefs (S)	2013
		Tampa Bay Buccaneers (S)	2014-16
McMillan, David	2001-04	Seattle Seahawks (S) Cleveland Browns (LB)	2017-2022 2005-08
Mehringer, Pete	1931-33	St. Louis Browns (T)	1934-36
		Los Angeles Bulldogs	1936-40
		Hollywood Bears	1941-42
Meier, Kerry	2006-09	Atlanta Falcons (WR)	2010-12
Merkel, Monte	1938-41	Chicago Bears (G)	1942-43
Miller, Robert L. Mosier. John E.	1972-74 1967-69	Minnesota Vikings (RB) Denver Broncos (TE)	1975 1971
riosici, John L.	1307-03	Baltimore Colts	1972
		New England Patriots	1973
Mrkonic, George	1950-52	Philadelphia Eagles (T)	1953
Nave, Stevan	1982-83, 1985-86	Cleveland Browns (LB)	1987
Nesmith, Dean	1933-35	New York Yankees (G)	1936
Nesmith, Ole	1932-34	Brooklyn Dodgers (FB) New York Yankees	1935 1936-40
Norris, Moran	1996-2000	New Orleans Saints (RB)	2001-02
, 31011		Houston Texans	2002-05
		San Francisco 49ers	2006-07, 2009-11
Margate Vet	1007.0E	Detroit Lions	2008
Norseth, Mike	1984-85	Cincinnati Bengals (QB) New York Jets	1987-88 1992
Opurum, Toben	2009-12	Kansas City Chiefs (FB)	2013
oparam, robert	2003 12	Houston Texans (FB)	2014
		New Orleans Saints (FB)	2014-15
Oswald, Paul	1983-86	Pittsburgh Steelers (C)	1987
Dalmor Gara	רבי מדמו	Atlanta Falcons (G)	1988
Palmer, Gerry	1970-72	Kansas City Chiefs (G)	1975

NAME Patterson, Elvis	<b>AT KU</b> 1981-83	TEAM (POSITION) New York Giants (DB) San Diego Chargers	<b>YEARS</b> 1984-87 1987-89
		Los Angeles Raiders	1990-93
B( B	1070.40	Dallas Cowboys	1993
Pierce, Don	1939-40	Brooklyn Dodgers (C) St. Louis Cardinals	1942 1943
Phelps, Lonnie	2022	Cleveland Browns	2023-Present
Rideau, Brandon	2001-04	Cleveland Browns (WR)	2005
Riggins, John	1968-70	Chicago Bears New York Jets (RB)	2006-08 1971-75
Niggins, John	1300 70	Washington Redskins	1976-79, 1981-85
Rivera, Mike	2005-08	New England Patriots	2012
Roberts, Gene Sampson, Caleb	1942 2018-22	New York Giants (B) Indianapolis Colts (DL)	1947-50 2023-Present
Sayers, Gale	1962-64	Chicago Bears (RB)	1965-71
Schaake, Elmer	1929-31	Portsmouth Spartans (B)	1932
Schick, Doyle	1958-60	Washington Redskins (LB)	1961
Schnellbacher, Otto Schweda, Brian	1942, 1946-47 1962-64	New York Giants (B) Chicago Bears (DE)	1950-51 1966
Scott, Arthur (Dave)	1973-75	Atlanta Falcons (T)	1976-82
Scribner, Bucky	1980-82	Green Bay Packers (P)	1983-84
Seurer, Frank	1980-83	Kansas City Chiefs (QB)	1986-87
Shepherd, JaCorey	2011-14	Philadelphia Eagles (CB) San Francisco 49ers (CB/KR)	2015-16 2016
Short, Kevin	2013	New York Jets (S)	2015-16
		Los Angeles Rams	2016
Sims Jr., Steven	2015-18	Washington Redskins (WR)	2019-21
		Pittsburgh Steelers (WR) Houston Texans (WR)	2021-2022 2022-Present
Smith, Greg	1977-78	Minnesota Vikings (DL)	1980-81, 1984
Smith, Hugh	1960	Denver Broncos (E)	1962
80000010000000	1077 70	Washington Redskins	1962
Smith, Laverne Smith, Quintin	1973-76 1986-89	Pittsburgh Steelers (RB) Chicago Bears (WR)	1977 1990
Smith, Reggie	1981-83	Tampa Bay Buccaneers (OL)	1987
Smithson, Fish	2014-16	Washington Redskins (S)	2017-18
Chancar Oliver	1950-52	Los Angeles Chargers (s)	2018
Spencer, Oliver	1950-52	Detroit Lions (T) Green Bay Packers	1953, 1956, 1959-61 1957-58
		Oakland Raiders	1963
Stapelton, George	1935-37	Phoenix Bulldogs (G)	1938
Stokes, Sims Stubblefield, Dana	1964 1990-92	Dallas Cowboys (WR)	1967 1993-97, 2001-02
Studdieneid, Dana	1990-92	San Francisco 49ers (DT) Washington Redskins	1993-97, 2001-02
		Oakland Raiders	2003
Stuckey, Darrell	2006-09	Los Angeles Chargers (S)	2010-16
Sutton, Mitch Sydney, Harry	1972-73 1978-80	Philadelphia Eagles (DT) San Francisco 49ers (RB)	1974-75 1987-91
Syuriey, riairy	1370-00	Green Bay Packers	1992
Talib, Aqib	2005-07	Tampa Bay Bucs (CB)	2008-11
		New England Patriots	2012-13
		Denver Broncos Los Angeles Rams	2014-17 2018-2020
Taylor, Shakial	2017-18	Indianapolis Colts (CB)	2010-2020
		Denver Broncos (CB)	2019-2021
Taylor, Steve	1973-75	Kansas City Chiefs (S)	1976
Terry, Doug Thompson, Broderick	1989-91	Kansas City Chiefs (S) Dallas Cowboys (OT)	1992-95 1985
mornpson, brouence	1301-02	San Diego Chargers	1987-92
		Philadelphia Eagles	1993-94
¥		Denver Broncos	1995-96
Tomlinson, Dick Towle, Steve	1947-49 1972-74	Pittsburgh Steelers (G) Miami Dolphins (LB)	1950-51 1975-80
Ulrich, Hubert	1939-41	Miami Seahawks (E)	1946
Vanoy, Vernon	1967-68	New York Giants (DT)	1971
		Green Bay Packers	1972
Verser, David	1977-80	Houston Oilers Cincinnati Bengals (WR)	1973 1981-84
versei, bavia	1377 00	Tampa Bay Buccaneers	1985
Wagoner, Danny	1978, 1980-81	Detroit Lions (DB)	1982-84
Weigner wood	1004	Atlanta Falcons	1985
Walton, Alvin Ward, Ronnie	1984 1992-94, 1996	Washington Redskins (DB) Miami Dolphins (LB)	1986-91 1997
Warner, Ron	1996-97	New Orleans Saints (LB)	1998
		Tampa Bay Buccaneers	2002-03
Wattlet, Frank	1978-80	New Orleans Saints (DB)	1981-87
Wellman, Mike	1976-77	Los Angeles Rams Green Bay Packers (C)	1987 1979-80
Whittaker, Scott	1993-96	Oakland Raiders (OG)	1997
Whitten, Bobby	1978-80	Cincinnati Bengals (T)	1981
Williams, Delvin	1971-73	San Francisco 49ers (RB)	1974-77
		Miami Dolphins Green Bay Packers	1978-80 1981
Williams Jr., Pooka	2017-20	Cincinnati Bengals (RB)	2020-2022
Wirtel, John	2013-18	Chicago Bears (LS)	2019
Wise, Daniel	2015-18	Dallas Cowboys (DE)	2019-21
		Washington Commanders (DE) Kansas City Chiefs (DE)	2021-2022 2022-Present
Wright, Sylvester	1991-94	Philadelphia Eagles (LB)	1995-96
Zook, John	1966-68	Atlanta Falcons (DT)	1969-75
		St. Louis Cardinals (DE)	1976-80

<b>JAYHAWKS</b>	IN THE SUI	PER BOWL

PLAYER	TEAM	GAMES
Hakeem Adeniji	Cincinnati	LVI
Jim Bailey	Indianapolis	V*
Chris Banks	Denver	XXXIII*
Gilbert Brown	Green Bay	XXXI*, XXXII
Larry Brown	Pittsburgh	IX*, X*, XIII*, XIV*
Isaac Byrd	Tennessee	XXXIV
Billy Campfield	Philadelphia	XV
Bert Coan	Kansas City	·····
Nolan Cromwell	Los Angeles	XIV
Don Davis	St. Louis	XXXVI
	New England	XXXVIII*, XXXIX*
Tom Dinkel	Cincinnati	XVI
Paul Fairchild	New England	XX
Chris Harris Jr.	Denver	XLVIII, 50*
Justin Hartwig	Pittsburgh	XLIII*
Ron Jessie	Los Angeles	XIV
Bobby Johnson	New York Giants	XXI*
Kyron Johnson	Philadelphia Eagles	LVII
Steven Johnson	Denver	XLVIII
Rod Jones	St. Louis	XXXVI
Steve Lawson	Minnesota	VIII, IX
Lindsey Mason	Oakland	XV*
Curtis McClinton	Kansas City	I, IV*
Sean McDermott	New England	XXXVIII*
Robert Miller	Minnesota	XII
Mike Norseth	Cincinnati	XXIII
Elvis Patterson	New York Giants	XXI*
	Dallas	XXVIII*
John Riggins	Washington	XVII*, XVIII
Dana Stubblefield	San Francisco	XXIX*
Harry Sydney	San Francisco	XXIII*, XXIV*
Aqib Talib	Denver	50*
	Los Angeles Rams	LIII
David Verser	Cincinnati	XVI
Alvin Walton	Washington	XXII*, XXVI*
Ron Warner	Tampa Bay	XXXVII*
Bobby Whitten	Cincinnati	XVI
Pooka Williams Jr.	Cincinnati	LVI
* - Indicates Super Bowl Champion		

IAVHAWKS IN THE DDO ROWI

THE PRU BUWL	
TEAM	YEARS
Chicago	1940
Dittaburah	1007
Los Angeles	1001 02 07 04
San Diego	1965-66-69-70-73
Los Angeles	1974
Denver	2014-15-16-18
Los Angeles	1986-87
Dallas Texans	1963
Kansas City	1967-68
New York Yankees	1952
Cleveland	1957-58-61-62-63
Los Angeles Bulldogs	1939
New York Jets	19/6
Cnicago	1966-67-68-70
San Francisco	1000 00 00
San Diego	2014
Denver	2013-14-15-16-17
San Francisco	1977
Miami	1979
Atlanta	1974
	TEAM Chicago Pittsburgh Los Angeles Cleveland San Diego Los Angeles Denver Los Angeles Los Angeles Dallas Texans Kansas City New York Yankees Cleveland Los Angeles Bulldogs New York Jets Chicago San Francisco San Diego Denver San Francisco Miami Atianta

# **JAYHAWKS IN THE NFL DRAFT**

YEAR		RD	TEAM
1938	Clarence Douglass (B)	9	Lions
1939	Dave Shirk (E)	18	Steelers
	Ferrel Anderson (G)	19	Brooklyn
1940	Bill Bunson (B)	14	Eagles
1942	Hubert Ulrich (E)	9	Browns
10.44	Ralph Miller (B)	16	Brooklyn
1944	Ray Evans (B)	1	Bears
	Gene Long (G)	9	Patriots
	Warren Hodges (T)	26	Cardinals
1947	George Dick (E) Otto Schnellbacher (E)	30 23	Lions Cardinals
1947	Bill Hogan (B)	23 29	Packers
1948	Otto Schnellbacher (E)	3	Yankees (AAFC)
1340	Don Ettinger (T)	11	Colts (AAFC)
	Don Ettinger (1)	19	Giants
	Dick Monroe (C)	20	Cardinals
1949	Frank Pattee (B)	6	Colts (AAFC)
		23	Redskins
	Dick Monroe (C)	16	Hornets (AAFC)
	Dick Bertuzzi (B)	22	Bears
1950	Forrest Griffith (B)	5	Giants
	Bud French (B)	21	Bulldogs
	Dick Tomlinson (G)	21	Steelers
	Ed Lee (T)	27	Redskins
1951	Mike McCormack (T)	3	Yankees
	Wade Stinson (B)	5	Packers
	S.P. Garnett (T)	29	49ers
1952	Bob Brandenberry (B)	20	Browns
	Bud Laughlin (B)	25	49ers
1953	Gil Reich (B)	2	Packers
	George Mrkonic (G)	4	Eagles
	Ollie Spencer (T)	6	Lions
	Galen Fiss (B)	13	Browns
	Merlin Gish (C)	22	Colts
105.4	Charlie Hoag (B)	26	Browns
1954	Bob Hantla (G)	5	49ers
	Harold Patterson (B)	14	Eagles
	Morris Kay (E)	18 26	49ers Browns
1955	Joe Lundy (G) John Anderson (E)	21	Eagles
1956	Ralph Moody (B)	13	49ers
1330	Bev Butler (B)	26	Giants
1957	Bob Kraus (G)	11	Cardinals
1557	Don Feller (B)	14	Browns
	Ed Pretock (T)	16	Colts
	Tom Horner (T)	20	Cardinals
	Chet Van Alta (T)	22	Colts
	Ted Rohde (B)	26	Cardinals
	Frank Gibson (T)	30	Cardinals
1958	Ron Clairborne (T)	12	Rams
	Larry Carmer (B)	18	Lions
1959	John Peppercorn (E)	14	Steelers
	Homer Floyd (B)	26	Browns
1960	Fred Hagerman (C)	8	Giants (NFL)
1961	Curtis McClinton (HB)	14	Texans (AFL)
	Doyle Schick (B)	14	Redskins (NFL)
1962	John Hadl (QB)	3	Chargers (AFL)
		1	Lions (NFL)
	Bert Coan (HB)	14	Chargers (AFL)
	El : D (C)	7	Redskins (NFL)
	Elvin Baenam (G)	23	Raiders (AFL)
	Roger McFarland (HB)	27	Oilers (AFL)
1963	Mary Clothiar (C)	20	49ers (NFL)
1965	Mary Clothier (G)	<u>7</u> 1	Cowboys Chiefs (AFL)
1303	Gale Sayers (RB)	1	Bears (NFL)
	Mike Shinn (E)	8	Packers
	Brian Schweda (T)	16	Broncos (AFL)
	(1)	11	Bears (NFL)
	Ron Oelschlager (HB)	 19	Broncos (AFL)
1966	Willie Ray Smith (DB)	11	Chiefs (AFL)
	Mike Johnson (HB)	14	Raiders (AFL)
1967	George Harvey (G)	6/134	Saints
	Jeff Elias (TE)	17/444	Packers
	Steve Renko (FB)	15	Raiders (AFL)
1968	Bert Olson (WR)	10/266	Cowboys

1969	Bobby Douglass (QB)	2/41	Bears
	Vernon Vanoy (DE)	3/60	Giants
	John Zook (DE)	4/99	Rams
	Keith Christensen (T)	5/117	Saints
	Billy Hunt (DB)	12/341	Falcons
	Junior Riggins (RB)	16/409	Cardinals
1971	John Riggins (RB)	1/6	Jets
	Steve Lawson (G)	2/41	Bengals
	Larry Brown (TE)	5/106	Steelers
	Ron Jessie (WR)	8/206	Cowboys
1972	Bob Childs (G)	5/120	Rams
	Steve Conley (RB)	7/158	Bengals
	Karl Salb (DT)	14/340	Bills
	Steve Roach (LB)	15/380	Lions
	Kenny Page (LB)	15/381	Rams
1973	Roger Bernhardt (G)	3/76	Steelers
	Gary Palmer (T)	4/83	Colts
	Eddie Shears (LB)	9/233	Redskins
	Vince O'Neal (RB)	15/379	Bills
1974	Don Goode (LB)	1/15	Browns
	Delvin Williams (RB)	2/49	49ers
	Mitch Sutton (DT)	3/63	Eagles
	David Jaynes (QB)	3/66	Chiefs
	Delano Robinson (WR)	16/409	Raiders
1975	Emmett Edwards (WR)	2/40	Oilers
	Bruce Adams (WR)	4/103	Vikings
	Robert Miller (RB)	5/129	Vikings
	Steve Towle (LB)	6/143	Dolphins
	Mike Lemon (LB)	6/149	Saints
1976	Kurt Knoff (DB)	2/43	Broncos
.570	Eddie Lewis (DB)	2/57	49ers
	Dave Scott (T)	3/71	Falcons
	Steve Taylor (DB)	6/165	Chiefs
	Jeff Turner (LB)	9/241	Bills
1977	Mike Butler (DE)	1/9	Packers
1377	Nolan Cromwell (DB)	2/31	Rams
	Terry Beeson (LB)	2/41	Seahawks
	Laverne Smith (RB)	4/99	Steelers
	Skip Sharp (DB)	5/119	Eagles
	Chris Golub (DB)	7/177	Chiefs
	Waddell Smith (WR)	8/215	Chiefs
1978	Lindsay Martin (T)	3/82	Raiders
1370	Tom Dinkel (LB)	5/126	Bengals
	Norris Banks (RB)	5/130	Eagles
	Bill Campfieldd (RB)	11/288	Eagles
1979	Mike Wellman (C)	3/81	Rams
1980	Kirby Criswell (LB)	2/31	Bengals
1300	LeRoy Irvin (DB)	3/70	Rams
	Jim Zidd (LB)	5/123	Jets
	Mike Hubach (P)	11/293	Patriots
1981	David Verser (WR)	1/10	
1981	, ,		Bengals
	Lester Mickens (WR)	11/277	Saints

1982	Greg Smith (DT)	7/184	Chiefs
	Danny Wagoner (DB)	9/231	Lions
1983	Wayne Capers (WR)	2/52	Steelers
	Bucky Scribner (P)	11/299	Packers
1984	Paul Fairchild (G)	5/124	Patriots
	Bruce Kallmeyer (K)	7/184	Patriots
	Renwick Atkins (T)	7/187	Lions
1986	Alvin Walton (DB)	3/75	Redskins
	Lvnn Williams (RB)	6/160	Rams
	Mike Norseth (QB)	7/174	Browns
	Johnny Holloway (WR)	7/185	Cowboys
1987	Paul Oswald (C)	11/289	Steelers
1991	Curtis Moore (LB)	10/267	Oilers
1992	Chris Perez (OT)	5/124	Dolphins
1992	Dana Stubblefield (DT)	1/26	49ers
1993			
	Gilbert Brown (DT)	3/79	Vikings
1994	Chris Maumalanga (DT)	4/128	Giants
1995	Gerald McBurrows (DB)	7/214	Rams
	Hessley Hempstead (OG)	7/228	Lions
1996	Dorian Brew (DB)	3/79	Dolphins
	Chris Banks (OG)	7/226	Broncos
	Rod Jones (OT)	7/219	Bengals
	L.T. Levine (RB)	7/235	Broncos
1997	Ronnie Ward (LB)	3/93	Dolphins
	June Henley (RB)	5/163	Chiefs
	Isaac Byrd (WR)	6/195	Chiefs
1998	Ron Warner (LB)	7/239	Saints
2001	Moran Norris (RB)	4/115	Saints
2002	Nate Dwyer (DT)	4/113	Cardinals
2002	Justin Hartwig (OT)	6/187	Titans
2004	Adrian Jones (OT)	4/132	Jets
2005	David McMillan (DE)	5/139	Browns
2008	Agib Talib (CB)	1/20	Buccaneers
2000	Anthony Collins (OT)	4/112	Bengals
	Derek Fine (TE)	4/112	Bills
		6/174	
2010	Marcus Henry (WR)		Jets
2010	Darrell Stuckey (S)	4/110	Chargers
	Kerry Meier (WR)	5/165	Falcons
	Dezmon Briscoe (WR)	6/191	Bengals
2012	Tanner Hawkinson (OL)	5/156	Bengals
2015	Ben Heeney (LB)	5/140	Raiders
	JaCorey Shepherd (CB)	6/191	Eagles
	Dexter McDonald (CB)	7/242	Raiders
2018	Dorance Armstrong Jr. (DE)	4/116	Cowboys
2020	Hakeem Adeniji (OL)	6/180	Bengals
2021	Kyron Johnson (LB)	6/181	Eagles

# **KANSAS VS. AP RANKED OPPONENTS**

DATE	RK	OPPONENT	RESULT	SCORE
Nov. 7, 1936	8	NEBRASKA	. L	0-26
Nov. 6, 1937	6	NEBRASKA	T	13-13
Oct. 21, 1939	3	at Oklahoma	L	27-7
Nov. 25, 1939	10	MISSOURI	. <u>L</u>	0-20
Nov. 22, 1941 Nov. 24, 1945	18 16	MISSOURI	L	6-45 12-33
Nov. 24, 1945 Nov. 9, 1946	16	MISSOURI OKLAHOMA	W	16-13
Jan. 1, 1948	13	GEORGIA TECH	<u></u>	14-20
Nov. 20, 1948	8	OKLAHOMA	Ĺ	7-60
Nov. 11, 1950	3	OKLAHOMA	·· <u>i</u> ······	13-33
Oct. 18, 1952	6	OKLAHOMA	L	20-42
Sept. 25, 1953	4	at UCLA		7-19
Sept. 25, 1954	8	UCLA	L	7-32
Oct. 16, 1954	1	OKLAHOMA	L	0-65
Nov. 6, 1954	20	NEBRASKA	L	20-41
Oct. 15, 1955	3	at Oklahoma	L	6-44
Oct. 20, 1956	1	OKLAHOMA	<u> </u>	12-34
Sept. 28, 1957	9	OREGON STATE	L	6-34
Oct. 19, 1957	 8	at Oklahoma TCU	L L	0-47
Sept. 20, 1958				0-42
Oct. 18, 1958 Sept. 19, 1959	11 7	OKLAHOMA at TCU	. <u>L</u> 	0-43 7-14
Oct. 24, 1959	18	at Oklahoma	Ĺ	6-7
Oct. 1, 1960	2	SYRACUSE	<u></u>	7-14
Oct. 29, 1960	1	at Iowa	Ĺ	7-21
Nov. 19, 1960	i	at Missouri	W	23-7
Oct 19 1963	6	at Oklahoma	L	18-21
Nov. 7, 1964	6	at Nebraska	L	7-14
Nov. 5, 1966	6	NEBRASKA	L	13-24
Nov. 12, 1966	16	COLORADO	L	18-35
Oct. 14, 1967	8	NEBRASKA	W	10-0
Nov. 18, 1967	7	at Oklahoma	L	10-14
Oct. 12, 1968	9	at Nebraska	W	23-13
Nov. 23, 1968	13	MISSOURI		21-19
Jan. 1, 1969	3	vs. Penn State	L	14-15
New 22 1000	7	(Orange Bowl)		21.00
Nov. 22, 1969 Oct. 17, 1970	 5	MISSOURI NEBRASKA	L L	21-69
Oct. 16, 1971	1	at Nebraska	<u></u>	0-55
Nov. 6, 1971	13	COLORADO	Ĺ	14-35
Nov. 13, 1971	2	at Oklahoma	Ĺ	10-56
Sept. 30, 1972	16	FLORIDA STATE	<u>-</u>	22-44
Oct. 21, 1972	5	NEBRASKA	Ĺ	0-56
Oct. 28, 1972	15	IOWA STATE	L	8-34
Nov. 11, 1972	16	at Colorado	L	8-33
Nov. 18, 1972	4	OKLAHOMA	L	7-31
Oct. 6, 1973	9	at Tennessee	L	27-28
Oct. 20, 1973	11	at Nebraska	L	9-10
Nov. 17, 1973	3	at Oklahoma	L	20-48
Nov. 24, 1973	19	MISSOURI	W	14-13
Dec. 17, 1973	16	vs. NC State	L	18-31
Cont 21 1074	17	(Liberty Bowl)		7 17
Sept. 21, 1974		at Tennessee	L	3-17
Oct. 5, 1974 Oct. 19, 1974	5 12	TEXAS A&M NEBRASKA	W L	28-10 0-56
Nov. 16, 1974	1	OKLAHOMA	Ĺ	14-45
Oct. 11, 1975	4	at Nebraska	<u></u>	0-16
Nov. 8, 1975	12	at Oklahoma	W	23-3
Nov. 15, 1975	10	COLORADO	L	21-24
Nov. 22, 1975	18	MISSOURI	W	42-24
Oct. 16, 1976	6	OKLAHOMA	L	10-28
Oct. 30, 1976	9	NEBRASKA	L	3-31
Nov. 13, 1976	19	at Colorado	L	17-40
Nov. 20, 1976	19	at Missouri	W	41-14
Sept. 10, 1977	9	at Texas A&M	L	14-28
Sept. 17, 1977	14	at UCLA	L	7-17
Sept. 24, 1977	15	WASH. ST.	W	14-12
Oct. 1, 1977	1	at Oklahoma	L	9-42
Oct. 15, 1977	3 12	COLORADO at Nobraska	T	17-17 7-52
Nov. 12, 1977 Sept 9 1978	13	at Nebraska TEXAS A&M	<u>L</u> 	7-52 10-37
Sept. 9, 1978 Sept. 16, 1978	18	at Washington	L	2-31
Sept. 16, 1978 Sept 23, 1978	8	UCLA	W	28-24
Oct. 7, 1978	13	at Colorado	L	7-17
Oct. 14, 1978	1	OKLAHOMA	Ĺ	16-17
Nov. 4, 1978	4	NEBRASKA	Ĺ	21-63
Sept. 15, 1979	16	at Pittsburgh	<u>.</u>	0-24
Sept. 22, 1979	11	at Michigan	L	7-28
Oct. 13, 1979	5	at Nebraska	L	0-42
Nov. 10, 1979	6	at Oklahoma	L	0-38

AP	K	ANK		U
DATE	RK	OPPONENT	RESULT	SCORE
Sept. 20, 1980	5	PITTSBURGH	L	3-18
Oct. 11, 1980	10	NEBRASKA	L	0-54
Oct. 18, 1980	19	IOWA STATE	W	28-17
Nov. 8, 1980 Oct. 31, 1981	. 11 12	OKLAHOMA at Nebraska	L	19-21 15-31
Oct. 30, 1982	6	NEBRASKA	<u> </u>	0-52
Sept. 24, 1983	10	at USC		26-20
Oct. 29, 1983	14	at Oklahoma	Ľ	14-45
Nov. 12, 1983	1	at Nebraska	Ĺ	13-67
Nov. 19, 1983	19	MISSOURI	W	37-27
Sept. 15, 1984	18	FLORIDA STATE	L	16-42
Oct. 20, 1984	12	at Okla. State	L	10-47
Oct. 27, 1984	2	OKLAHOMA	W	28-11
Nov. 10, 1984	2	NEBRASKA	L	7-41
Sept. 28, 1985	4	at Fla. State	L	20-24
Oct. 26, 1985	12 9	OKLA. STATE at Oklahoma	L	10-17 6-48
Nov. 2, 1985 Nov. 16, 1985	2	at Nebraska	L	6-56
Nov. 1, 1986	<u>.</u> 4	OKLAHOMA	- <u>-</u>	3-64
Nov. 15, 1986	6	NEBRASKA	Ĺ	0-70
Sept. 12, 1987	4	at Auburn	- <u>T</u>	0-49
Oct. 10, 1987	2	at Nebraska	Ĺ	2-54
Oct. 31, 1987	1	OKLAHOMA	Ī	10-71
Sept. 17, 1988	6	at Auburn	L	7-56
Oct. 8, 1988	9	NEBRASKA	L	10-63
Oct. 29, 1988	8	at Oklahoma	L	14-63
Nov. 12, 1988	14	at Okla. State	L	24-63
Sept. 30, 1989	16	OKLAHOMA	L	6-45
Oct. 21, 1989	3	at Colorado	L	17-49
Nov. 11, 1989	6	at Nebraska	<u>L</u>	14-51
Sept. 1, 1990	15	VIRGINIA	L	10-59
Sept. 29, 1990	9	at Oklahoma	L	17-31
Oct. 13, 1990	3	at Miami	L	0-34
Oct. 20, 1990	14 13	COLORADO	L	10-41
Nov. 10, 1990	21	NEBRASKA at Oklahoma	L	9-41 3-41
Oct. 26, 1991 Nov. 9, 1991	11	NEBRASKA	L	23-59
Nov. 16, 1991	16	COLORADO	Ĺ	24-30
Nov. 9, 1992	7	at Nebraska	- <u>-</u>	7-49
Nov. 16, 1992	18	COLORADO	Ĺ	18-25
Dec. 25, 1992	25	vs. BYU	W	23-20
		(Aloha Bowl)		
Aug. 28, 1993	1	vs. Florida State	L	0-42
		(Kickoff Classic, N.J.)		
Oct. 23, 1993	14	at Oklahoma	L	25-38
Nov. 6, 1993	6	NEBRASKA	L	20-21
Nov. 13, 1993	18	at Colorado	<u>L</u>	14-38 13-21
Oct. 6, 1994 Nov. 5, 1994	19 1	KANSAS STATE at Nebraska	L L	17-45
Nov. 12, 1994	7	COLORADO	Ĺ	26-51
Oct. 7, 1995	4	at Colorado		40-24
Oct. 21, 1995	15	at Oklahoma	W	38-17
Oct. 28, 1995	14	at Kansas State	Ľ	7-41
Nov. 11, 1995	1	NEBRASKA	L	3-41
Dec. 25, 1995	25	vs. UCLA	W	51-30
		(Aloha Bowl)		
Oct. 19, 1996	9	COLORADO	L	7-20
Oct. 26, 1996	5	at Nebraska	L	7-63
Nov. 9, 1996	13	KANSAS STATE	<u>L</u>	12-38
Oct. 25, 1997	1	NEBRASKA	L	0-35
Nov. 8, 1997	11	at Kansas State	<u>L</u>	16-48
Sept. 25, 1998	25	at Missouri	L	23-41
Oct. 3, 1998 Oct. 17, 1998	18 8	TEXAS A&M at Nebraska	L	21-24 0-41
Oct. 24, 1998	17	COLORADO	W	33-17
Oct. 31, 1998	4	KANSAS STATE	L	54-6
Oct. 16, 1999	13	at Texas A&M	. <u>.</u>	17-34
Oct. 30, 1999	8	NEBRASKA	Ĺ	17-24
Sept. 30, 2000	14	at Oklahoma	Ĺ	16-34
Oct. 7, 2000	4	KANSAS STATE	Ĺ	13-52
Nov. 4, 2000	6	at Nebraska	L	17-56
Nov. 11, 2000	19	TEXAS	L	16-51
Sept. 8, 2001	14	UCLA	L	17-41
Oct. 13, 2001	3	OKLAHOMA	L	10-38
Nov. 3, 2001	2	NEBRASKA	L	7-51
Nov. 10, 2001	5	at Texas	L	0-59
Nov. 2, 2002	14	KANSAS STATE	L	0-64
Sept. 27, 2003 Nov. 8, 2003	23 19	MISSOURI NERRASKA	W L	35-14 3-34
Oct. 23, 2004	. 19 2	NEBRASKA at Oklahoma	<u>. L</u>	3-34 10-41
221. 23, 2007	-	at Omanomu	-	15 -11

DATE	RK	OPPONENT	RESULT	SCORE
Nov. 13, 2004	6	TEXAS	L	23-27
Oct.1, 2005	13	at Texas Tech	<u>.</u>	17-30
Nov. 12, 2005	2	at Texas	Ĺ	14-66
Nov. 26, 2005	25	IOWA STATE (OT)	W	24-21
Sept. 30, 2006	21	at Nebraska (OT)	<u>::</u>	32-39
Oct. 6, 2007	24	at Kansas State		30-24
Nov. 24, 2007	4	vs. Missouri (K.C.)	Ľ	28-36
Jan. 3. 2008	5	vs. Virginia Tech	W	24-21
3011. 3, 2000	,	(Orange Bowl)	**	27 21
Sept. 12, 2008	19	at South Florida		34-37
Oct. 18, 2008	4	at Oklahoma	Ĺ	31-45
Oct. 25, 2008	8	TEXAS TECH	Ĺ	21-63
Nov. 15, 2008	4	TEXAS	Ĺ	7-35
Nov. 29, 2008	12	vs. Missouri (K.C.)	W	40-37
Oct. 24, 2009	25	OKLAHOMA	L	13-35
Nov. 21, 2009	3	at Texas	Ĺ	20-51
Sept. 11, 2010	15	GEORGIA TECH	W	28-25
Nov. 13, 2010	9	at Nebraska	i.	3-20
Nov. 20, 2010	12	OKLA. STATE	L	14-48
Nov. 27, 2010	15	vs. Missouri (K.C.)	Ĺ	7-35
Oct.8, 2011	6	at Oklahoma State	<u>-</u>	28-70
Oct. 15, 2011	3	OKLAHOMA	Ĺ	17-47
Oct. 22, 2011	12	KANSAS STATE	Ĺ	21-59
Sept. 15, 2012	16	TCU	<u>T</u>	6-20
Oct. 6, 2012	7	at Kansas State	Ĺ	16-56
Oct. 20, 2012	10	at Oklahoma	Ĺ	7-52
Nov. 10, 2012	25	at Texas Tech (20T)	Ĺ	34-41
Oct. 5, 2013	20	TEXAS TECH	- <u>-</u>	16-54
Oct. 19, 2013	18	OKLAHOMA	Ĺ	34-19
Oct. 26, 2013	6	BAYLOR	Ĺ	14-59
Nov. 9, 2013	15	at Oklahoma State	Ĺ	6-42
Oct. 11, 2014	16	OKLAHOMA STATE	<u>-</u>	20-27
Nov. 1, 2014	12	at Baylor	Ĺ	14-60
Nov. 15, 2014	5	TCU	Ĺ	30-34
Nov. 22, 2014	23	at Oklahoma	L	7-44
Nov. 29, 2014	11	at Kansas State	Ĺ	13-51
Oct. 10, 2015	3	BAYLOR		7-66
Oct. 24, 2015	14	at Oklahoma State	L	10-58
Oct. 31, 2015	14	OKLAHOMA	L	7-62
Nov. 14, 2015	15	at TCU	L	17-23
Oct. 15, 2016	11	at Baylor		7-49
Oct. 29, 2016	16	at Oklahoma	L	3-56
Nov. 5, 2016	14	at West Virginia	L	21-48
Oct. 21, 2017	4	at TCU	L	0-43
Nov. 18, 2017	3	OKLAHOMA	L	3-41
Nov. 25, 2017	18	at Oklahoma State	L	17-58
Sep. 29, 2018	21	OKLAHOMA STATE	L	28-48
Oct. 6, 2018	8	WEST VIRGINIA	L	22-38
Nov. 17, 2018	6	at Oklahoma	L	40-55
Oct. 5, 2019	6	OKLAHOMA	L	20-45
Nov. 2, 2019	22	KANSAS STATE	L	10-38
Nov. 16, 2019	25	at Oklahoma State	L	13-31
Nov. 30, 2019	9	BAYLOR	L	6-61
Oct. 3, 2020	17	OKLAHOMA STATE	L	7-47
Oct. 24, 2020	24	Kansas State	L	14-55
Oct. 31, 2020	23	IOWA STATE	L	22-52
Nov. 7, 2020	19	Oklahoma	L	9-62
Sept. 17, 2021	17	Coastal Carolina	L	22-49
Oct. 23, 2021	3	OKLAHOMA	L	23-35
Oct. 30, 2021	15	Oklahoma State	L	3-55
Oct. 8, 2022	17	TCU	L	31-38
Nov. 5, 2022	18	OKLAHOMA STATE	W	37-16
Nov. 26, 2022	15	Kansas State	L	27-47

### **VS. AP RANKED TEAMS**

vs. AP Ranked Teams	27-182-2
vs. Top 10	9-95-2
vs. Top 5	5-53-1
vs. No. 1	1-12
at Home	16-89-2
on Road	8-88
Neutral	3-5

**2023 KANSAS FOOTBALL** ROCK CHALK JAYHAWK

# **KANSAS IN THE POLLS**

YEAR	DATE	RK	OPPONENT	RESULT	SCORE
1947	Nov. 22	17	MISSOURI	W	20-14
	Nov. 29	13	at Arizona	W	54-28
	Jan. 1	.13	vs. Georgia Tech*	L	14-20
1950 1951	Nov. 11 Oct. 6	. 19 20	OKLAHOMA at Colorado	L	13-33 27-35
1952	Sept. 20	17	TCU	W	13-0
1332	Sept. 27	17	SANTA CLARA	W	21-9
	Oct. 4	9	COLORADO	W	21-12
	Oct. 11	9	at Iowa State	W	43-0
	Oct. 18 Oct. 25	8 15	OKLAHOMA at SMU	L W	20-42 26-0
	Nov. 1	9	at Kansas State	W	26-6
	Nov. 8	7	NEBRASKA	L	13-14
	Nov. 15	19	OKLAHOMA STATE	W	12-7
	Nov. 22	18	at Missouri	L	19-20
1960	Sept. 24 Oct. 1	7 5	at Kansas State SYRACUSE	W L	41-0 7-14
	Oct. 8	10	at Iowa State	W	28-14
	Oct. 15	9	OKLAHOMA	T	13-13
	Oct. 22	15	at Oklahoma State	W	14-7
	Oct. 29	19	at Iowa	L	7-21
	Nov. 5 Nov. 12	10	NEBRASKA COLORADO	W	31-0
	Nov. 12 Nov. 19	10 11	at Missouri	W	34-6 23-7
1961	Sept. 23	'' 8	at TCU	<u></u>	16-17
	Nov. 25	10	MISSOURI	L	7-10
1968	Sept. 21	12	at Illinois	W	47-7
	Sept. 28	12	INDIANA	W	38-20
	Oct. 5 Oct. 12	8 6	NEW MEXICO at Nebraska	W	68-7 23-13
	Oct. 12	4	OKLAHOMA STATE	W	49-19
	Oct. 26	3	at Iowa State	W	46-25
	Nov. 2	3	COLORADO	W	27-14
	Nov. 9	3	OKLAHOMA	L	23-27
	Nov. 16 Nov. 23	7 7	at Kansas State MISSOURI	W	38-29 21-19
	Jan. 1	6	vs. Penn State*	L	14-15
1973	Oct. 13	19	KANSAS STATE	W	25-18
	Oct. 20	18	at Nebraska	L	9-10
	Oct. 27	17	at Iowa State	W	22-20
	Nov. 3 Nov. 10	18 18	OKLAHOMA STATE COLORADO	T W	10-10 17-15
	Nov. 17	20	at Oklahoma	L VV	20-48
	Nov. 24	17	MISSOURI	W	14-13
	Dec. 17	19	vs. N.C. State*	L	18-31
1974	Oct. 12	19	at Kansas State	W	20-13
1975	Oct. 19 Nov. 15	13 17	NEBRASKA COLORADO	L	0-56 21-24
1975	Dec. 26	19	vs. Pittsburgh	L	19-33
1976	Sept. 4	19	at Oregon State	W	28-16
	Sept. 18	13	KENTUCKY	W	37-16
	Oct. 2	9	WISCONSIN	W	34-24
	Oct. 9	8	at Oklahoma State	L	14-21
1992	Oct. 16 Sept. 24	.15 .24	OKLAHOMA CALIFORNIA	L L	10-28 23-27
1332	Oct. 17	25	at Iowa State	W	50-47
	Oct. 24	22	OKLAHOMA	W	27-10
	Nov. 2	18	OKLAHOMA STATE	W	26-18
	Nov. 9	13	at Nebraska COLORADO	L	7-49 18-25
	Nov. 16 Nov. 23	20 22	at Missouri	L L	17-22
	Dec. 25	22	vs. BYU*	W	23-20
1995	Oct. 7	24	at Colorado	W	40-24
	Oct. 14	10	IOWA STATE	W	34-7
	Oct. 21	7	at Oklahoma	W	38-17
	Oct. 28 Nov. 4	6 11	at Kansas State MISSOURI	L W	7-41 42-23
	Nov. 4 Nov. 11	10	NEBRASKA	L VV	42-23 3-41
	Nov. 18	15	at Oklahoma State	W	22-17
	Dec. 25	11	vs. UCLA*	W	51-30
1996	Aug. 29	25	vs. Ball State	W	35-10
	Sept. 14 Sept. 28	24 20	at TCU at Utah	W L	52-17 42-45
2007	Oct. 7	20	BAYLOR	W W	58-10
	Oct. 14	15	at Colorado	W	19-14

YEAR	DATE	RK	OPPONENT	RESULT	SCORE
	Oct. 21	12	at Texas A&M	W	19-11
	Oct. 28	8	NEBRASKA	W	76-39
	Nov. 4	5	at Oklahoma State	W	43-28
	Nov. 11	4	IOWA STATE	W	45-7
	Nov. 18	2	vs. Missouri	L	28-36
	Nov. 25	7	BYE		
	Dec. 2	8	vs. Virginia Tech*	W	24-21
2008	Aug. 30	14	FIU	W	40-10
	Sept. 6	14	LOUISIANA TECH	W	29-0
	Sept. 12	13	at South Florida	L	34-37
	Sept. 20	19	SAM HOUSTON ST.	W	38-14
	Sept. 27	16	BYE		
	Oct. 4	16	at Iowa State	W	35-33
	Oct. 11	16	COLORADO	W	30-14
	Oct. 18	16	at Oklahoma	L	31-45
	Oct. 25	19	TEXAS TECH	L	21-63
2009	Sept. 5	25	NO. COLORADO	W	49-3
	Sept. 12	24	at UTEP	W	34-7
	Sept. 19	22	DUKE	W	44-16
	Sept. 26	20	SO. MISSISSIPPI	W	36-28
	Oct. 3	18	BYE		
	Oct. 10	16	IOWA STATE	W	41-36
	Oct. 17	17	at Colorado	L	30-34
	Oct. 24	24	OKLAHOMA	L	13-35
2022	Oct. 2	19	TCU	L	31-38
	Oct. 12	19	at Oklahoma	L	42-52
*- Denotes a Bowl Game					

#### **FINAL RANKINGS**

YEAR	RANKING
1947	12 (AP)
1951	20 (UPI)
1960	11 (AP), t9 (UPI)
1961	15 (UPI)
1968	7 (AP), 6 (UPI)
1973	18 (AP), t15 (UPI)
1992	22 (AP), 22 (UPI), 23 (CNN/ <i>USA Today</i> )
1995	9 (AP), 10 (UPI), (CNN/ <i>USA Today</i> )
2007	7 (AP), 7 ( <i>USA Today</i> ), 8 (Harris), 8 (BCS)

#### **HOME ATTENDANCE AVERAGE**

50,907	2008 (seven games)
50,581	2009 (six games)
46,784	2007 (seven games)
44,850	2010 (seven games)
44,137	2006 (seven games)
43,675	2005 (six games)
43,076	2022 (six games)
42,283	2011 (six games)
42,161	1969 (five games)

#### **COMEBACK VICTORIES**

TRAIL	QTR	OPPONENT, YEAR	FINAL
28 (45-17)	4th	Colorado, 2010	52-45
26 (21-47)	3rd	at Iowa State, 1992	50-47
21 (0-21)	3rd	Colorado, 1950	27-21
20 (0-20)	2nd	at Iowa State, 2008	35-33
20 (0-20)	1st	Loyola (Calif.), 1951	34-26
19 (7-26)	2nd	Iowa State, 1953	53-33
15 (0-15)	2nd	at Oklahoma State, 1967	26-15
15 (7-21)	2nd	at West Virginia, 2022	55-42
14 (0-14)	1st	at Oklahoma, 1995	38-17
14 (0-14)	1st	at Missouri, 1989	46-44
14 (7-21)	3rd	at Wyoming, 1963	25-21
14 (0-14)	1st	at Oklahoma State, 1962	36-17
13 (14-27)	4th	Texas Tech, 2019	37-34
13 (0-13)	1st	at Tulsa, 2002	43-33
13 (0-13)	3rd	Missouri, 1973	14-13
13 (0-13)	2nd	at Kansas State, 1956	20-15

#### **COMEBACK TIES**

TRAIL	QTR	OPPONENT, YEAR	FINAL
20 (0-20)	2nd	Nebraska, 1920	20-20
13 (0-13)	4th	at Missouri, 1958	13-13

#### **COMEBACKS BY OPPONENT**

TRAIL	QTR	OPPONENT, YEAR	FINAL
25 (30-5)	2nd	Texas Tech, 2004	30-31
20 (20-0)	1st	Texas Tech, 2011	34-45
19 (19-0)	4th	at Colorado, 1961	19-20

#### **VICTORY MARGINS**

MARGIN	SCORE	OPPONENT	YEAR
83	83-0	Washington (Mo.)	1923
80	86-6	South Dakota State	1947
72	72-0	UAB	1994
62	62-0	Southeastern La.	2007
62	62-0	St. Mary's	1912
61	68-7	New Mexico	1968
56	56-0	lowa	1897
56	56-0	Midland	1895
55	55-0	Kansas State	1947
55	55-0	Emporia State	1909
52	55-3	Florida International	2007
52	52-0	Ball State	1992
51	57-6	Wichita State	1983

#### **CONFERENCE VICTORY MARGINS**

MARGIN	SCORE	OPPONENT	YEAR
55	55-0	Kansas State	1947
48	58-10	Baylor	2007
43	43-0	at Iowa State	1952
41	41-0	Iowa State	1991
41	41-0	at Kansas State	1960
41	55-14	at Oklahoma State	1949
40	47-7	at Kansas State	1950
39	42-3	Colorado	1980

#### **ROAD VICTORY MARGINS**

MARGIN	SCORE	OPPONENT	YEAR
48	48-0	at Washington (Mo.)	1924
46	53-7	at California	1961
46	46-0	at Arizona	1949
43	43-0	at Iowa State	1952
42	49-7	at Oregon State	1992
42	42-0	at South Dakota	1900

#### **MARGINS OF DEFEAT**

MARGIN	SCORE	OPPONENT	YEAR
70	0-70	Nebraska	1986
65	0-65	Oklahoma	1954
64	0-64	Kansas State	2002
61	10-71	Oklahoma	1987
61	3-64	Oklahoma	1986
61	0-61	Iowa Navy Pre-Flight	1942

## **BOWL SUMMARIES**



## 1948 ORANGE BOWL

JAN. 1, 1948 MIAMI, FLA.

GEORGIA TECH 20 KANSAS 14

14

20

**KANSAS** 



# 1961

## **BOWL**

DEC. 16, 1961 HOUSTON, TEXAS

8

33

KANSAS 33 RICE 7

13



## 1969 ORANGE BOWI

JAN. 1, 1969 MIAMI, FLA.

PENN STATE 15 KANSAS 14

KANSAS 0 7 0 GEORGIA TECH 0 7 13

> GTU – Patton 24 pass from Still (Bowen kick), 9:53 – 2 KAN – Evans 12 run (Fambrough kick), 6:30 – 2 GTU – Queen 16 pass from Still (Bowen kick), 9:08 – 3 GTU – Patton 4 pass from Still (kick failed), 1:20 – 3 KAN – Evans 12 pass from Hogan (Fambrough kick), 6:55 – 4

 STATISTICS
 KU
 GI

 First Downs
 14
 0

 Rushing Yards
 77
 .7°

 Passing Yards
 158
 12°

 Passes (Alt-Comp)
 19-10
 19-1

 Had Intercepted
 1
 .0°

 Punts & Average
 .7-34
 .9-44

#### **GAME SUMMARY**

Yards Penalized

Trailing 20-14 to Georgia Tech with the final minutes ticking away, Kansas appeared ready to upset the favored Engineers in the 14th annual Orange Bowl, only to have a lost fumble at the two-foot line dash all hopes. Georgia Tech scored first on a 24-yard pass play to take a 7-0 lead in the second quarter. Kansas answered, however, with a 65-yard drive, finished by Ray Evans' 12-yard scoring burst and the extra point by Don Fambrough.

37

The third quarter proved pivotal, however, as Georgia Tech scored twice to take a 20-7 lead into the final stanza. Finding it difficult to move on the ground, Tech resorted to the air. As a result, Georgia Tech's quarterback Jim Still set an Orange Bowl record for most touchdown passes and best passing percentage, a .769 mark based on 10 completions in 13 attempts.

The Jayhawks, though, were not finished. A long pass from quarterback Bill Hogan to end Bryan Sperry moved the ball to the Georgia Tech 12. Hogan then lobbed a 12-yard scoring pass to Ray Evans. Soon afterwards Dick Monroe of Kansas recovered a Georgia Tech fumble at the Tech 42. Three plays later, Hogan completed a pass to end Otto Schnellbacher, putting the ball at the 26. Evans then sliced off three yards before pitching to Schnellbacher, who was forced out at the 10. Evans bolted nine yards to the one, and it appeared Kansas was ready to upset the Engineers.

But then disaster struck. Quarterback Lynne McNutt, attempting to sneak it in for the game-tying touchdown, lost the ball and the officials ruled that Tech's Rollo Phillips recovered it. Controversy raged as to whether McNutt actually fumbled or Phillips took it away from him amidst the pileup at the goal line.

RICE	7	0	0	

KAN – Coleman 1 run (kick failed), 5:05 – 1 RICE – Burrell 5 pass from Kerbow (Blume kick). 0:45 – 1

RICE – Burrell 5 pass from Kerbow (Blume kick), 0:45 – 1 KAN – Coleman 1 run (pass failed), 1:16 – 2

KAN – McClinton 6 run (Barnes kick), 9:02 – 3

KAN – McFarland 13 run (kick failed), 2:08 – 3 KAN – McFarland 12 run (Boydston pass from Hadl), 7:40 – 4

STATISTICS		
First Downs	21	11
Rushes & Yards	66-293	27-58
Passing Yards	64	. 163
Passes (Att-Comp)	10-7	20-11
Had Intercepted	2	0
Punts & Average	3-37	.6-31
Fumbles Lost	0	3
Yards Penalized	15	0

#### KANSAS

Rushing: Hadl 8-25, McFarland 12-60, McClinton 13-37, Coleman 18-107, Jarrett 5-23, Baughman 5-16, Wilson 4-20, Leiker 1-5 Passing: Hadl 10-7-2, 64

Passing: Hadl 10-7-2, 64

Receiving: Leiker 2-21, McFarland 1-14, McClinton 1-15, Boydston 1-5, Wilson 1-9, Deer 1-0

#### DICE

Rushing: Blume 6-26 Passing: Kerbow 16-10-0, 156

#### **GAME SUMMARY**

Sparked by a 41-yard run by quarterback John Hadl out of deep punt formation late in the first half, Kansas swept by Rice, 33-7, to claim the third annual Bluebonnet Bowl. Trailing 7-6 at the time and facing a fourth-and-six situation from the KU 40, Hadl faked the punt and raced 41 yards before being dropped at the Rice 19. Two plays later fullback Ken Coleman crashed over from the one to give the Jayhawks a 12-7 halftime lead.

The Jayhawks controlled the ball in the second half, scoring on drives of 50, 36 and 68 yards, while finishing the day with 76 offensive plays compared to only 47 for Rice. Hadl completed seven of 10 attempts for 64 yards. Coleman, voted the game's Most Outstanding Offensive Performer, finished with 107 yards rushing and two touchdowns.

The Jayhawks scored first with 5:05 remaining in the initial quarter, when Coleman went over from a yard out. It climaxed a 59-yard, nine-play drive. The extra point attempt by Bill Barnes was blocked. Rice answered that score with just 45 seconds left in the first quarter, when quarterback Randy Kerbow completed a five-yard scoring pass to flanker Johnny Burrell. The extra point was good to put the Owls on top for the one and only time. That set the stage for Hadl's heroics and the Kansas domination.

KANSAS	7	0	0	7	14
<b>PENN STATE</b>	0	7	0	8	15

KAN – Reeves 2 run (Bell kick), 3:05 – 1 PSU – Pitman 13 run (Garthwaite kick), 11:08 – 2 KAN – John Riggins 1 run (Bell kick), 12:38 – 4 PSU – Burkhart 3 run (Campbell run), 0:15 – 4

STATISTICS	
First Downs	16
Rushes & Yards	59-7655-207
	165
Passes (Att-Comp)	18-923-12
	1
	52
Punts & Average	10-38 9-38
Fumbles Lost	0
Penalties & Yards	2-101-15

#### KANSAS

Rushing: Riggins 18-47, Shanklin 15-20, Reeves 3-7, Jackson 1-5, Jr. Riggins 2-5, Douglass 20-(-8)

Passing: Douglass 17-9-4, 165, Shanklin 1-0-0, 0

Receiving: Mosier 5-77, Shanklin 1-42, Jackson 1-19, McGowan 1-16, Jr. Riggins 1-11

#### PENN STATE

Rushing: Campbell 18-101 Passing: Burkhart 23-12-2, 154 Receiving: Kwalick 6-74

#### **GAME SUMMARY**

In the never-to-be-forgotten "Twelfth Man Game," Penn State narrowly defeated Kansas, 15-14, with a second-chance two-point conversion in the waning seconds of the 35th annual Orange Bowl Classic. The Jayhawks thought they had won the game when they broke up Chuck Burkhart's conversion pass following Penn State's frantic touchdown with just 15 seconds remaining. Kansas was penalized, however, for having 12 men on the field, and the Nittany Lions received another chance — this time from only one-and-a-half yards out instead of three. On that attempt Bob Campbell's thrust at the left side of his line produced the winning margin.

Kansas, playing in its third bowl game, scored in the opening quarter when Mike Reeves capped a nine-play, 45-yard drive by ramming over from the two. Pat Hutchens set the drive in motion by intercepting a Burkhart pass

The Jayhawks took a 14-7 lead early in the fourth quarter, when Donnie Shanklin returned a punt 46 yards to the seven to set up a touchdown by John Riggins. The Jayhawks nursed the lead for nearly 12 minutes, once missing a first down by inches at the Penn State five while driving for what would have been a wrap-up touchdown. The game still appeared to be under control when Kansas kicked to the Nittany Lions at the 50 with 1:16 remaining. But on the next play Burkhart hit Campbell with a 47-yard pass that KU defender Billy Hunt lost in the lights. It took three plays to score from the three, but Burkhart finally got across on a bootleg play around left end to set the stage for the hectic finish.

# **BOWL SUMMARIES**




DEC. 17. 1973 MEMPHIS, TENN.

NC STATE 31 KANSAS 18



DEC. 26. 1975 EL PASO, TEXAS

PITTSBURGH 33 KANSAS 19



## 1981

DEC. 31, 1981 BIRMINGHAM, ALA.

MISSISSIPPI ST. 10 KANSAS 0

**KANSAS NC STATE**  10 8 3

14 31

18 **KANSAS PITTSBURGH** 

12 14

19 **KANSAS** 33

O 10 O

0

NCSU - Fritz 2 run (Sewell kick), 4:09 - 1 KAN - Miller 12 pass from Jaynes (Love kick), 14:15 - 2

NCSU – FG Sewell 33, 4:54 – 2 KAN – FG Love 28, 0:37 – 2

NCSU – Fritz 8 run (Sewell kick), 9:20 – 3

NCSU – Young 12 run (Sewell kick), 4:50 – 4 NCSU – Henderson 31 INT return (Sewell kick), 4:03 – 4 KAN - Miller 12 run (Adams pass from Jaynes), 0:34 - 4

STATISTICS	KU	NCST
First Downs	24	17
Rushes & Yards	31-130	. 56-188
Passing Yardage	218	86
Passes (Att-Comp)	38-24	14-7
Had Intercepted	2	1
Return Yardage	7	44
Punts & Average	2-37	1-38
Fumbles Lost	1	0
Penalties & Yards	4-37	3-35

#### KANSAS

Rushing: Miller 15-104, Williams 10-26, Jaynes 6-0 Passing: Jaynes 38-24-2, 218

Receiving: Adams 8-73, Edwards 4-38. Williams 4-31, Miller 4-19, Hosack 1-20, Saathoff 1-17, Ross 1-14, Smith 1-6

Rushing: Fritts 18-83 Passing: Shaw 8-5-1, 71 Receiving: Gargano 4-48

#### **GAME SUMMARY**

Playing in a bowl game for the fourth time in its history, Kansas was upset by North Carolina State, 31-18, in the 15th annual Liberty Bowl. The Jayhawks fell after a controversial decision by an official in the third quarter, which was followed by three unanswered N.C. State

The play in question came early in the third quarter with the score tied, 10-10. N.C. State punted to KU's Bruce Adams at the 19. In heavy traffic Adams called for a fair catch, but fell to the ground as the ball glanced off him. N.C. State's Ralph Stringer fell on the ball and the Wolfpack scored two plays later. Adams argued with officials that he was tripped on the fair catch, but the officials refused to change their ruling.

The Wolfpack scored twice more before the Javhawks' offense responded with a late fourth quarter scoring drive of its own.

David Jaynes, KU's All-American quarterback playing his last game for the Jayhawks, finished the game with 24 completions in 38 attempts for 218 yards. All of those figures represented Liberty Bowl records, and for his efforts Jaynes was named the game's Outstanding Offensive

PITT - Walker 60 run (Long kick), 2:11 - 1
PITT – Dorsett 8 run (kick failed), 14:42 – 2
PITT - Dorsett 2 run (run failed), 0:26 - 2
KAN - Smith 55 run (Swift kick), 4:32 - 3
PITT – Walker 2 run (Long kick), 12:49 – 4
KAN – Smith 17 run (kick failed), 6:11 – 4
DITT - Jones 7 pass from Haygood (Long kick) 3:15 - 4

STATISTICS First Downs.		
Rushes & Yards		
Passing Yardage		
Passes (Att-Comp)	14-4	13-8
Had Intercepted	1	2
Return Yardage	3	4
Punts & Average		
Fumbles Lost	2	0
Penalties & Yards	5-25	10-95

KAN – Sharp 38 pass from McMichael (run failed), 2:02 – 4

#### KANSAS

Rushing: Smith 16-118, Cromwell 24-99, Banks 13-64, Sharp 3-21, Wright 4-19, McMichael 1-8, Campfield 5-8, McCamy 1-5 Passing: McMichael 8-4-0, 76, Cromwell 6-0-1, 0

Receiving: Sharp 1-38, Fender 1-16, McCamy 1-14, Smith 1-8

#### PITTSBURGH

Rushing: Tony Dorsett 27-142, Elliott Walker 11-123, Robert Haygood

Passing: Haygood 13-8-1, 60

#### **GAME SUMMARY**

Playing in its fifth bowl game ever and second in three years, Kansas dropped a 33-19 decision to Pittsburgh in the 41st annual Sun Bowl. Behind three 100-plus yard rushing performances by All-American halfback Tony Dorsett (142), fullback Elliott Walker (123) and quarterback Robert Haygood (101), the Panthers built a 19-0 halftime lead and made that lead hold up in the second half to claim the

The Jayhawks did score first in the second half, giving some hope of a comeback, Halfback Laverne Smith, who finished the day with 118 yards rushing, dazzled the Panther defense with a 55-yard burst up the middle with 4:32 remaining in the third quarter. That made it 19-7, but with 12:49 remaining in the game Walker scored again for Pittsburgh, this time from two yards out, to erase all hopes of a KU comeback.

Smith later added a 17-yard touchdown run, which was followed by a 38-yard scoring pass from quarterback Scott McMichael to halfback Skip Sharp to close out the Kansas scoring. Nearly 4,000 KU faithful made the trip to El Paso to help comprise the record turnout of 30,272.

3 MISSISSIPPI ST

MSU - Bond 17 run (Morgan kick), 14:48 - 1 MSU - Moore 14 FG, 10:55 - 2

STATISTICS	KU MS	U
First Downs	14	12
Rushes & Yards	40-106	0
Passing Yardage	171	51
Passes (Att-Comp)	31-15 16-	-5
Had Intercepted	2	0
Return Yardage	19	35
Punts & Average	9-45 9-4	4
Fumbles & Lost	1-1	-1
Penalties & Yards	7-82	55

#### KANSAS

Rushing: Jones 7-20, Taylor 20-61, Smith 7-(-9), Frederick 5-(-35), Green

Passing: Smith 22-8-2, 61, Frederick 9-7-0, 110

Receiving: Taylor 7-41, Bastin 2-20, Capers 2-57, Johnson 3-34, Jones 1-19 Tackles: McNorton 16, Toburen 10, Foote 7, Wagoner 6

#### MISSISSIPPI STATE

Rushing: Bond 17-90 Passing: Bond 16-5-0, 51 Receiving: Haddix 2-16

#### **GAME SUMMARY**

It will be remembered by Jayhawk fans as the 12-second game. Playing in its first postseason game in six years, Kansas players, coaches and fans watched as a nightmare unfolded before their eyes. KU's Darren Green took the opening kickoff and returned it 15 yards before colliding with a teammate. The result was a turnover and Mississippi State's ball on the KU 17. On the ensuing play, MSU quarterback John Bond rolled right on an option play, turned up field and went unscathed into the end zone for the first and last TD of the day. A mere dozen ticks of the clock had gone by and already KU was trailing, 7-0.

Following the quick score the Jayhawk defense stiffened, however, allowing just a field goal for the remainder of the game.

The offense was a different story. The Jayhawks' only real scoring threat was nullified by a strange penalty. With a little under five minutes left in the game, KU's Bucky Scribner punted from deep in KU territory; the Bulldogs' Cookie Jackson fumbled and Kansas recovered on the MSU 22. However, a flag had been thrown; the Jayhawks were called for clipping. Rather than moving the ball back 15 yards to the Bulldog 37, the officials decided the clip had occurred during the punt, and assessed the penalty from the line of scrimmage. Kansas had to punt again from its own 11.

## OWL SUMMARIES



DEC. 25, 1992 HONOLULU, HAWAI'I

KANSAS 23 **BYU 20** 



DEC. 25, 1995 HONOLULU, HAWAI'I

KANSAS 51 UCLA 30



DEC. 22, 2003 ORLANDO, FLA.

NC STATE 56 KANSAS 26

**KANSAS** 

0

23 11 20

**KANSAS** 

**UCLA** 

7

KAN - Vann 67 run (McCord kick), 2:05 - 4

20 10 7

14 23

51 **30**  **KANSAS** 

**NC STATE** 

7 21

3 10 7 14 6

14

26

56

NCST

BYU - Heimuli 94 kickoff return (Lauder kick) KAN – Harris 74 pass from Gay (Eichloff kick) KAN – Safety, Willis tackled in the end zone

BYU - Willis 29 run (Luader kick) KAN - FG Fichloff 42

BYU - Sterling 10 pass from Young (conversion failed)

KAN - Hilleary 1 run (Hilleary run)

KAN - FG Eichloff 48

STATISTICS	KU	BYU
First Downs	18	19
Rushes & Yards	49-172	32-142
Passing Yardage	200	. 262
Passes (Att-Comp)	12-24	15-31
Had Intercepted	0	1
Return Yardage	12	18
Punts & Average	8-48.3	4-48.3
Fumbles & Lost	0-0	. 1-0
Penalties & Yards	7-55	7-73

#### **KANSAS**

Rushing: Douglas 18-68, White 8-37, Levine 6-26, Hilleary 14-23, Cozzens

Passing: Hilleary 23-11-0, 126, Gay 1-1-0, 74

Receiving: R. Harris 4-142, Licursi 3-17, White 2-15, Fette 1-16, Powell 1-6, Cozzens 1-4

#### BYU

Rushing: Willis 11-52 Passing: Young 31-15-1, 262 Receiving: Daman 4-99

#### **GAME SUMMARY**

Playing in its first bowl game in 11 years, Kansas surrendered a kickoff return touchdown to Brigham Young on the first play of the game. Just two plays later, KU answered right back as receiver Matt Gay caught a lateral from quarterback Chip Hilleary and then hit a wide-open Rodney Harris for a 74-yard touchdown pass.

KU defensive lineman Chris Maumalanga tackled BYU's Jamal Willis for a safety and a 9-7 lead. The Kansas defensive line had a strong day as senior Dana Stubblefield led the Javhawks with three sacks, three hurries and one tackle for loss. For his efforts, Stubblefield was named the game's Most Valuable Player.

Willis soon gained revenge with a 29-yard touchdown romp with 10:16 left to play in the half. Following his score, BYU led, 14-9, but Jayhawk kicker Dan Eichloff hammered a 41-yard field goal that capped the first-half scoring at 14-12.

BYU carried a 20-12 lead into the final quarter. Hilleary then scored on a one-yard run and capped it with a two-point conversion that tied the game at 20. On the following drive, the Jayhawk defense stopped the Cougars on three straight plays and BYU was forced to punt. Hilleary then led the Jayhawks on a drive that lasted nearly seven minutes and resulted in Eichloff's 48-yard field goal, giving Kansas the lead.

BYU mounted a drive late in the game, but senior safety Charley Bowen secured the Jayhawks' first bowl win in 31 years by picking off Young's pass at the Kansas 29-vard line with 2:11 to play.

KAN - Moore 9 pass from Williams (McCord kick), 9:36 - 1
KAN – Henley 49 run (McCord kick), 13:33 – 2
KAN - FG McCord, 1:29 - 2
KAN - Henley 2 run, 11:17 - 3
UCLA - Melsby 8 pass from McNown (Merten kick), 7:40 - 3
KAN - Byrd 77 pass from Williams (McCord kick), 6:35 - 3
KAN – Carter 27 pass from Williams (McCord kick), 3:14 – 3
UCLA - Jordan 8 pass from McNown (Merten kick), 13:44 - 4
UCLA - Abdul-Jabbar 5 run (Melsby from Merten), 12:43 - 4
KAN – Williams 6 run (McCord kick), 4:30 – 4
UCLA - Melsby 7 pass from McNown (run Jabbar), 3:07 - 4

STATISTICS	KU L	JCLA
First Downs	21	21
Rushes & Yards	43-277	5-286
Passing Yardage	292	. 136
Passes (Att-Comp)	28-19	38-15
Had Intercepted	1	0
Return Yardage	05	. 170
Punts & Average	2-48.0 4	-44.8
Fumbles & Lost	0-0	1-1
Penalties & Yards	4-32	6-37

Rushing: Henley 13-107, Vann 5-78, Williams 11-48, Levine 11-22, A. Smith 2-4, Galbreath 1-(-3)

Passing: Williams 27-18-1, 288, Rutz 1-1-0, 4

Receiving: Byrd 4-116, Henley 3-41, A. Smith 3-22, Moore 2-19, Carter 2-32, Friday 2-32, Foy 1-4, Vann 1-7, Levine 1-19

#### UCLA

Rushing: Abdul-Jabbar 26-157 Passing: McNown 34-13-3, 121 Receiving: Helsby 5-35

#### **GAME SUMMARY**

Preparing for its second bowl game in four seasons and its eighth in school history, the Jayhawks set several bowl records in running over the favored UCLA Bruins to win their second-straight postseason game.

Kansas struck first and often in taking a 17-0 lead into halftime. Senior quarterback Mark Williams capped an 11-play, 72-yard drive with a nine-yard pass to tight end Jim Moore for the touchdown. On its first drive of the second quarter junior running back June Henley outran the Bruin defenders for a touchdown. Henley carried the ball 13 times for 107 yards on the afternoon. Jeff McCord booted a 27-yard field goal late in the second quarter to give the Jayhawks a 17-0 lead at halftime.

In the third quarter KU's Ashaundai Smith returned a punt 43 yards and five plays later Williams found Andre Carter open in the left corner of the end zone for a score. Carter's first career TD gave Kansas a 37-7 lead late in the third quarter

Williams finished the day 18-for-27 passing for 288 yards and three touchdowns. He also had 11 carries for 48 yards, including a fourthquarter touchdown run. Following the game he was named Kansas' Most Valuable Player of the game. When the final gun sounded, the Jayhawks had set a bowl record for most points scored by a team with their 51-30 victory.

NCSU – Washington 45 pass from Rivers (Kiker kick), 13:58 – 1 KU – Gordon 23 pass from Whittemore (Brooks kick), 10:41 – 1 NCSU – Washington 14 pass from Rivers (Kiker kick), 8:43 – 1 NCSU - McClendon 1 run (Kiker kick), 1:23 - 1 KU – Brooks 28 yard field goal, 4:01 – 2 NCSU – McClendon 3 pass from Rivers (Kiker kick), :45 – 2 KU – Green 11 pass from Whittemore (Brooks kick), 10:45 – 3 NCSU – Clark 40 pass from Rivers (Kiker kick), 7:24 – 3 NCSU – Davis 10 run (Kiker kick), 6:03 – 3 KU - Beck 39 yard field goal, 3:42 - 3

	ittemore pass failed) 14:18 – 4 m Rivers (Kiker kick), 12:57 – 4 Kiker kick), 10:06 – 4
TATISTICS	KU
irst Downs	28
ushes & Yards	40-220
assing Yardage	243
asses (Att-Comp)	42-20

#### 22-172 481 . . 0 Had Intercepted . Return Yardage . . 86. Punts & Average. . . . . . . . . 4-30.8 Fumbles & Lost 0-0 0-0Penalties & Yards 9-86

#### KANSAS

Rushing: Green 14-87, Whittemore 17-84, Gordon 3-36, Simmons 1-9,

Passing: Whittemore 20-41-2, 243, Green 0-1-0, 0

Receiving: Rideau 9-109, Gordon 4-73, Green 3-30, M. Johnson 2-21, Anderson 1-12, Simmons 1-(-2)

#### NC STATE

Rushing: McLendon 7-72 Passing: Rivers 37-45-0, 475 Receiving: Cotchery 13-171

#### **GAME SUMMARY**

Kansas, playing in its first bowl game since 1995, fell to the North Carolina State Wolfpack, 56-26, in the Mazda Tangerine Bowl in Orlando, Fla.

N.C. State opened the scoring with a three-play, 64-yard drive which took just 1:02, capped by a 45-yard touchdown pass from Tangerine Bowl MVP Philip Rivers to Richard Washington.

The Jayhawks answered with 10:41 left in the first quarter, as senior quarterback Bill Whittemore found freshman wide receiver Charles Gordon in the end zone on a 23-yard pass play.

KU scored again with 4:01 remaining in the half, capping off a 10-play, 66-yard drive with a 28-yard field goal by Jerod Brooks to make the score 21-10. But NCSU closed out the first-half scoring with a three-yard touchdown pass from Rivers to McLendon to make the score 28-10 at the break.

The Jayhawks opened the scoring in the second half, marching down the field on a nine-play, 79-yard drive that culminated with an 11-yard touchdown pass from Whittemore to sophomore running back Clark Green. N.C. State answered right back with two straight scores to take a 42-17 lead.

A nine-yard Whittemore rush for a score made the score 42-26 with 14:18 left in the game. But that's as close at KU would get. Brandon Rideau led the Jayhawk receivers with a KU-bowl record nine catches

# **BOWL SUMMARIES**




DEC. 23,2005 FORT WORTH, TEXAS

KANSAS 42 **HOUSTON 13** 



JAN. 3, 2008 MIAMI, FLA.

KANSAS 24 VIRGINIA TECH 21



DEC. 31, 2008 TEMPE, ARIZ.

KANSAS 42 MINNESOTA 21

#### **KANSAS** HOUSTON

7 0

0

14 42 13 **KANSAS** VIRGINIA TECH 0 10 0 7

24 21

10

14 3

KU - Murph 85 punt return (Webb kick), 10:26 - 1

UH – Bell 32 yard field goal, 14:22 – 2 KU – Cornish 13 pass from Swanson (Webb kick), 12:49 – 2

UH - Kolb 1 run (Bell kick), 00:57 - 2

KU – Cornish 30 pass from Swanson (Webb kick), 12:43 – 3 UH – Lawrence 44 yard field goal, 8:29 – 3 KU – Simmons 32 pass from Swanson (Webb kick), 4:57 – 3

KIJ - Keith 14 int return (Webb kick) 12:23 - 4

KU - Murph 48 pass from Swanson (Webb kick), 9:08 - 4

STATISTICS	KU	UH
First Downs	29	15
Rushes & Yards	39-198	24-30
Passing Yardage	340	214
Passes (Att-Comp)	32-21	44-20
Had Intercepted	0	3
Return Yardage	45	0
Punts & Average	2-43.0	7-44.9
Fumbles & Lost	1-1	1-0
Penalties & Yards	14-138	. 4-54

Rushing: Cornish 16-101, McAnderson 7-41, Swanson 7-33, C. Green 9-23

Passing: Swanson 29-19-0, 307, Luke 3-2-0, 33

Receiving: Gordon 6-86, SImmons 5-77, Murph 4-78, Cornish 2-43, Henry 2-33, Fine 2-23

#### HOUSTON

Rushing: Battle 3-8 Passing: Kolb 43-20-3, 214 Receiving: Avery 5-71

Kansas closed out the 2005 season with a 42-13 victory over Houston in the Fort Worth Bowl at Amon G. Carter Stadium. The win gave the Jayhawks their first bowl victory since the 1995 Aloha Bowl and the most wins (seven) in a decade.

Junior Brian Murph put Kansas on the board early when he returned a Houston punt 85 yards for a touchdown.

Houston scored its first points of the game in the second quarter when freshman Ben Bell kicked a 32-yard field goal. Kansas made it 14-3 on the ensuing possession with a five-play, 60-yard drive that resulted in a 13-yard touchdown shovel pass from senior Jason Swanson to junior

The Cougars capped a 42-yard, seven-play drive with a touchdown when junior Kevin Kolb scored on a one-yard keeper with 57 seconds remaining in the half. KU headed into the break leading 14-10.

The KU defense struck early in the second half when senior Theo Baines intercepted a Kolb pass and ran it 16 yards to KU's 30-yard line. Two plays later, Cornish took another shovel pass from Swanson 30 yards for his second touchdown of the day making it 21-10 in favor of the Javhawks

On KU's next possession, Swanson connected with senior Mark Simmons on a 32-yard pass to cap an 80-yard, 3:32 scoring drive. The touchdown gave KU a 28-13 lead with 4:57 left in the third quarter.

KU pulled away scoring twice following interceptions by Charlton

Swanson threw for four touchdowns and had 19 completions on 29 attempts for 307 yards and was named KU's 2005 Fort Worth Bowl Most Valuable Player.

 		-	-	-	-	J=
KU - 1st	(5:15) -	Talib,	60 intercep	otion ret	urn (Webb I	(ick)

7

KU – 2nd (12:00) – Webb, 32 FG KU – 2nd (7:03) – Henry, 13 pass from Reesing (Webb kick)

VT - 2nd (1:24) - Ore, 1 run (Dunlevy kick)

VT – 3rd (11:35) – Harper, 84 punt return (Dunlevy kick) KU – 4th (10:57) – Reesing, 2 run (Webb kick)

VT - 4th (3:00) - Harper, 20 pass (Dunlevy kick)

STATISTICS	KU	VT
First Downs	19	20
Rushes & Yards	36-95	42-135
Passing Yardage	249	171
Passes (Att-Comp)	38-21	31-14
Had Intercepted	1	3
Return Yardage	4-64	7-222
Punts & Average	5-50.0	5-38.6
Fumbles & Lost	1-0	0-0
Penalties & Yards	5-70	4-27

#### **KANSAS**

Rushing: McAnderson 15-75, Sharp 9-33, Team 1-(-1), Reesing 10-(-6), Talib 1-(-6)

Passing: Reesing 37-20-1, 227

Receiving: Fields 7-101, Sharp 4-30, Meier 2-24, Briscoe 2-20, Henry 2-20,

Fine 2-14, Brown 1-22, McAnderson 1-18 Interceptions: Talib 1-60, Thornton 1-30, Harris 1-0

#### **VIRGINIA TECH**

Rushing: Ore 23-116 Passing: Glennon 28-13-2, 160 Receiving: Harper 4-64

#### **GAME SUMMARY**

Playing in its first BCS game, No. 8 Kansas earned a 24-21 victory over No. 3 Virginia Tech in the 2008 Orange Bowl championship. Sophomore QB Todd Reesing threw a touchdown pass and ran for another, while Orange Bowl MVP Aqib Talib returned an interception

The Jayhawk defense and special teams were the story of the game. The Jayhawks matched a KU bowl game record with three INTs, while five different Jayhawks collected guarterback sacks. Of the three interceptions, none was bigger than Talib's first-quarter pick that gave Kansas a 7-0 advantage.

With 12 minutes remaining in the first half, senior place kicker Scott Webb stretched KU's lead to 10-0 with a 32-yard field goal, capitalizing on a Chris Harris interception.

KU increased its lead to 17-0 when Reesing led the Jayhawks on a 10-play, 59-yard drive that he culminated with a 13-yard strike to Marcus Henry. Virginia Tech answered that touchdown with a one-yard plunge by Brandon Ore with 1:24 to go in the half.

The Hokies cut the lead to 17-14 on an 86-yard punt return by Justin Harper early in the second half. Tech threatened again in the third quarter, but KU held onto its lead when junior Joe Mortensen blocked a 25-yard field goal attempt with 6:41 to go in the quarter.

Following a Justin Thornton pick-off deep in Tech territory, Reesing stretched the KU lead to 24-14 with a two-yard bootleg run

But Virginia Tech was not done. With 5:51 to go, the Hokies held Kansas on a fourth-down try from the Tech 23. They then marched the ball 77 yards on 14 plays, drawing to within three with three minutes remaining. The Hokies tried an onside kick, but KU's Raimond Pendleton recovered the ball. From there, the Jayhawks ran out the clock.

KANSAS	14	14	7	7	42
MINNESOTA	14	0	0	7	21

KU - 1st (14:49) Briscoe, 80 pass from Reesing (Branstetter kick)

UM - 1st (13:18) - Hoese, 1 run (Monroe kick) UM - 1st (4:48) - Hoese, 2 run (Monroe kick)

KU - 1st (0:12) - Meier, 4 pass from Reesing (Branstetter kick)

KU - 2nd (8:49) - Briscoe, 6 pass from Reesing (Branstetter kick) KU - 2nd (1:07) - Wilson, 4 pass from Reesing (Branstetter kick)

KU - 3rd (8:033) - Briscoe, 32 pass from Meier (Branstetter kick)

UM - 4th (13:01) - Decker, 6 pass from Weber (Monroe kick) KU - 4th (1:33) - Sharp, 2 run (Branstetter kick)

STATISTICS	KU	UM
First Downs	26	20
Rushes & Yards	29-101	3-80
Passing Yards	345	251
Passes (Att-Comp)	28-36	ე-35
Had Intercepted	1	. 0
Return Yardage	9-470 5-	-254
Punts and Average	4-47.5 5-	41.0
Fumbles & Lost	0-0	.1-1
Penalties & Yards	4-33	7-41

Rushing: Sharp 16-64, Reesing 12-38 Passing: Reesing 27-35-1, 313, Meier 1-1-0, 32

Receiving: Briscoe 14-201, Meier 10-113, Wilson 2-17, Biere 1-9, Fields 1-5

#### MINNESOTA

Rushing: Weber 12-31 Passing: Weber 19-34-0, 176 Receiving: Decker 8-149

#### **GAME SUMMARY**

Todd Reesing completed 27-of-35 passes for 313 yards and four touchdowns, while Dezmon Briscoe set Insight Bowl records for receptions (14) and TD catches (three), to lead the Jayhawks to a 42-21 victory over Minnesota in the 20th Insight Bowl. The win gave the Jayhawks their third-straight bowl.

On defense KU's trio of senior linebackers shined. Mike Rivera matched a career high with 14 tackles, while Joe Mortensen also tied his career best with 13 stops. James Holt added eight tackles, with four for loss,

Briscoe was named the game's offensive MVP, while Holt was tabbed the game's top defender.

Kansas struck first, scoring on a 60-yard pass play from Reesing to Briscoe on the game's opening play from scrimmage. Minnesota responded on its first possession, however, converting on a 75-yard pass on their opening play to set up a quick score.

Trailing 14-7, in the first guarter, Kansas scored the game's next 28 points to take a 35-14 lead in the third period.

The Jayhawks scored on four of their first five possessions while shutting Minnesota down after the Gophers scored the first two times they had the ball. Reesing was nearly flawless in the first half, throwing four touchdown passes and at one point completing a school-record 14 straight passes. He finished the first 30 minutes hitting 19-of-23 passes for 221 yards and the four scores.

KU scored in the third quarter on a 32-yard pass from Meier to Briscoe and then closed out the game's scoring with a two-yard rushing TD from Jake Sharp.

# **BOWL SUMMARIES**



DEC. 28.2022 MEMPHIS, TENN.

**ARKANSAS 55** Kansas 53

#### **KANSAS ARKANSAS**

18 7 8 0 53 24 7 7 0 7 8 0 55

ARK - Little 37 yard field goal, 11:12 -KU – Thomas 29 pass from Daniels, 8:40 –1 ARK – Landers 59 pass from Jefferson, 6:05 – 1 ARK - Washington 17 pass from Jefferson, 5:57 - 1 ARK – Jefferson 3 run (Little kick), 00:23 – 1 ARK – Green 20 run (Little kick), 5:02 – 2

KU - Fairchild 24 pass from Daniels, 1:18 - 2 ARK – Dubinion 2 run (Little kick), 8:43 – 3 KU – Thomas 2 run (Piepergerdes kick), 3:15 – 3 KU - Piepergerdes 36 yard field goal, 14:07 - 4

KU - Emilien 10 pass from Daniels, 1:05 -4 KU - Grimm 21 pass from Daniels, 00:41 -4

KU - Casey 2 pass from Daniels, 00:00 - OT 1 ARK - Dubinion 6 run (Little kick), 00:00 - OT 1 ARK – Jefferson 20 run (Wilson pass from Jefferson), 00:00 – OT 2

KU – Daniels 2 run (Casey pass from Daniels), 00:00 – OT 2 ARK – Dubinion oass from Jefferson – FINAL

STATISTICS	KU ARK
First Downs	31
Rushes & Yards	34-5952-394
Passing Yardage	544
Passes (Att-Comp)	56-37
Had Intercepted	2
Return Yardage	7
Punts & Average	5-41.2 6-37.0
Fumbles & Lost	3-1
Penalties & Yards	4-34 7-61

#### KANSAS

Rushing: Neal 9-29, Daniels 14-21, Thomas 10-11 Passing: Daniels 55-37-2, 544, Bean 1-0-0, 0 Receiving: Grimm 10-167, Arnold 8-119, Fairchild 6-80, Locklin 3-50, Thomas 2-35, Neal 2-23, Casey 2-6, Terry 1-30, Scott 1-20, Emilien 1-10, Skinner 1-4

#### ARKANSAS

Rushing: Jefferson 14-130 Passing: Jefferson 29-19-1, 287 Receiving: Avery 4-30



Kansas came back from a 25-point deficit to force overtime in the 64th AutoZone Liberty Bowl, but came up short in three overtimes, falling

Kansas guarterback Jalon Daniels set a plethora of single-game and KU bowl records, leading the Jayhawks back from a 25-point deficit to force overtime. Kansas scored the last 25 points of regulation, including an 18-0 advantage in the fourth quarter to force overtime after trailing 38-13 with 8:43 to play in the third quarter. The Jayhawks forced a turnover, recovered an onside kick and scored two touchdowns in the final 1:05 to tie the game at 38-all.

Daniels, who became the first Kansas quarterback to ever top the 500-yard mark, set the Kansas single-game school record for passing yards (544) and yards of total offense (565), setting new AutoZone Liberty Bowl records for both as well. Daniels also set the Liberty Bowl record for touchdown passes with five, which is a KU bowl record and matches the second-most in school history for a single game. Daniels finished the game 37-for-55 for 544 yards and five touchdowns while adding 21 yards and a touchdown on 14 rushing attempts.

Daniels was named KU's Outstanding Offensive Player, while OJ Burroughs, with eight tackles and an interception, earned the Outstanding Defensive Player honor.

Arkansas scored midway through the third quarter to go up 38-13, but momentum swung the way of the Jayhawks after that. KU covered 86 yards in just five plays on its next drive, using long receptions from wide receiver Luke Grimm and Mason Fairchild to get into position for running back Ky Thomas to score on a two-yard touchdown run. The touchdown from Thomas, his second score of the game and second rushing touchdown of the season, put the Jayhawks down 38-20 at the end of the third quarter.

Kansas had possession near the Arkansas red zone at the start of the fourth quarter and ended the drive with a 37-yard field goal from Owen Piepergerdes, which made it 38-23 with 14:07 to play. Things appeared bleak for the Jayhawks after they turned it over on downs with 3:52 to play, but the defense came up big with a turnover to again swing momentum. Marvin Grant forced a fumble that was recovered by Cobee Bryant and returned 37 yards, giving the Jayhawks new life with 2:43 to play.

Daniels led the Jayhawks down the field in seven plays and found Douglas Emilien for a 10-yard touchdown to make it 38-30 with 1:05 to play. On the ensuing kickoff, safety Kenny Logan made the onside recovery for the Jayhawks, giving KU a chance to tie the game in the final minute. That's exactly what happened as Daniels again led his team right down the field and scored on a 21-yard touchdown pass to Grimm with 41 seconds to play. Needing a two-point conversion to tie the game, the Jayhawks went for it and Daniels found Lawrence Arnold for the conversion to complete the comeback.

Arkansas had time for five plays, but they only crossed midfield on the final play as time ran out in regulation.

In overtime, Kansas got the ball first and scored on fourth and goal from the two-yard line as Daniels found Jared Casey to give the Jayhawks a 45-38 lead, KU's first lead since 7-3 in the first quarter. Arkansas needed just two plays to tie the game at 45-all, sending the game into a second

The Razorbacks got the ball first in double overtime and again scored in two plays, taking a 53-45 lead after a successful two-point conversion. Daniels scored on a two-yard touchdown run, setting up for a crucial twopoint play to tie the game. On KU's attempt, Daniels again rushed the ball and was stopped short, but Arkansas was flagged for targeting, giving the Jayhawks a second chance. KU made the most of it as Daniels again found Casey in the flat to tie the game at 53-53.

Triple overtime meant two-point attempts only, with Arkansas going first. The Razorbacks were successful on their attempt, while Kansas' fell incomplete to end the Jayhawks longest bowl game in history.

Kansas set new bowl game records for first downs (32), pass attempts (56), pass completions (37), touchdown passes (5), total offense plays (90), and total offense yards (603).

Daniels led the way offensively with a single-game school record 544 passing yards and five passing touchdowns, breaking the previous record of 498 yards by Todd Reesing against Missouri on Nov. 28, 2009. He also set a new single-game school record with 565 yards of total offense, surpassing the mark of 509 set by Mike Norseth against Vanderbilt on Sept. 9, 1985.

Kansas had two receivers over the century mark as Grimm had career-highs of 10 receptions and 167 yards and a touchdown, while Lawrence Arnold had eight receptions for 119 yards. Fairchild, Thomas, Casey and Emilien each had touchdown receptions as 11 different Jayhawks caught a pass from Daniels in the win.

# **BOWL GAME RECORDS**

KANSAS RECORDS FIRST DOWNS	TOTAL OFFENSE YARDS 681 by Arkansas 2022 Autozone Liberty Bowl	FIELD GOALS 2 by Dan Eichloff vs. Brigham Young 1992 Aloha Bowl
31 vs. Arkansas 2022 Autozone Liberty Bowl RUSHING ATTEMPTS	FEWEST TOTAL OFFENSE YARDS 205 by Georgia Tech 1948 Orange Bowl	LONGEST TOUCHDOWN RUSH 67 by Eric Vann vs. UCLA 1995 Aloha Bowl
67 vs. Pittsburgh 1975 Sun Bowl	TOUCHDOWNS	LONGEST TOUCHDOWN PASS 77 by Isaac Byrd vs. UCLA 1995 Aloha Bowl
RUSHING YARDS 342 vs. Pittsburgh 1975 Sun Bowl	8 by North Carolina State 2003 Tangerine Bowl  POINTS SCORED	LONGEST FIELD GOAL
PASS ATTEMPTS 56 vs. Arkansas 2022 Autozone Liberty Bowl	56 by North Carolina State 2003 Tangerine Bowl  FEWEST POINTS SCORED	48 by Dan Eichloff vs. Brigham Young 1992 Aloha Bowl  MOST POINTS SCORED
PASS COMPLETIONS	7 by Rice 1961 Bluebonnet Bowl	18 by Dezmon Briscoe vs. Minnesota 2008 Insight Bowl
37 vs. Arkansas 2022 Autozone Liberty Bowl	INDIVIDUAL RECORDS RUSHING ATTEMPTS	KANSAS BOWL BESTS
PASS YARDS 544 vs. Arkansas 2022 Autozone Liberty Bowl	24 by Nolan Cromwell vs. Pittsburgh 1975 Sun Bowl	INDIVIDUAL TOP FIVE
TOUCHDOWN PASSES 5 vs. Arkansas 2022 Autozone Liberty Bowl 5 vs. Minnesota 2008 Insight Bowl	RUSHING YARDS 118 by Laverne Smith vs. Pittsburgh 1975 Sun Bowl	RUSHING YARDS         1.         16-118         Laverne Smith         vs. Pittsburgh         1975 Sun           2.         13-107         June Henley         vs. UCLA         1995 Aloha           3.         18-107         Ken Coleman         vs. Rice         1961 Bluebonnet
TOTAL OFFENSE PLAYS 91 (67 rush, 14 pass) vs. Pittsburgh 1975 Sun Bowl	LONGEST RUN 67 by Eric Vann vs. UCLA 1995 Aloha Bowl	4. 15-104 Robert Miller vs. NC State 1973 Liberty 5. 16-101 Jon Cornish vs. Houston 2005 Fort Worth
TOTAL OFFENSE YARDS	PASS ATTEMPTS 55 by Jalon Daniels vs. Arkansas 2022 Autozone Liberty Bowl	PASSING YARDS 1. 544 (37-of-55) Jalon Daniels vs. Arkansas 2022 Liberty
603 vs. Arkansas 2022 Autozone Liberty Bowl TOUCHDOWNS	PASS COMPLETIONS 37 by Jalon Daniels vs. Arkansas 2022 Autozone Liberty Bowl	2.     313 (27-of-35)     Todd Reesing     vs. Minnesota     2008 Insight       3.     307 (19-of-29)     Jason Swanson     vs. Houston     2005 Fort Worth       4.     288 (18-of-27)     Mark Williams     vs. UCLA     1995 Aloha
7 vs. Arkansas 2022 Autozone Liberty Bowl 7 vs. UCLA 1995 Aloha Bowl	PASSING YARDS 544 by Jalon Daniels vs. Arkansas 2022 Autozone Liberty Bowl	5. 243 (20-of-44) Bill Whittemore vs. NC State 2003 Tangerine RECEIVING YARDS
POINTS SCORED 53 vs. Arkansas 2022 Autozone Liberty Bowl	TOUCHDOWN PASSES 5 by Jalon Daniels vs. Arkansas 2022 Autozone Liberty Bowl	1.         14-201         Dezmon Briscoe         vs. Minnesota         2008 Insight           2.         10-167         Luke Grimm         vs. Arkansas         2022 Liberty           3.         4-142         Rodney Harris         vs. Brigham Young         1992 Aloha
COMBINED POINTS 108 vs. Arkansas 2022 Autozone Liberty Bowl	CONSECUTIVE PASSES COMPLETED  14 by Todd Reesing vs. Minnesota 2008 Insight Bowl	4. 4-116 Isaac Byrd vs. UCLA 1995 Aloha 5. 10-113 Kerry Meier vs. Minnesota 2008 Insight
FEWEST POINTS ALLOWED 7 by Rice 1961 Bluebonnet Bowl	LONGEST PASS 77 by Mark Williams to Isaac Byrd vs. UCLA 995 Aloha Bowl	TEAM TOP FIVE RUSHING OFFENSE
INTERCEPTIONS           3         vs. Virginia Tech         2008 Orange Bowl           3         vs. Houston         2005 Fort Worth Bowl	RECEPTIONS 14 by Dezmon Briscoe vs. Minnesota 2008 Insight Bowl	1.     342     vs. Pittsburgh     1975 Sun       2.     293     vs. Rice     1961 Bluebonnet       3.     277     vs. UCLA     1995 Aloha       4.     220     vs. NC State     2003 Tangerine
OPPONENT RECORDS FIRST DOWNS	RECEIVING YARDS 201 by Dezmon Briscoe vs. Minnesota 2008 Insight Bowl	5. 198 vs. Houston 2005 Fort Worth  PASSING OFFENSE
34 by North Carolina State 2003 Tangerine Bowl	TOTAL OFFENSE YARDS 351 by Todd Reesing vs. Minnesota 2008 Insight Bowl	1.     544     vs. Arkansas     2022 Liberty       2.     345     vs. Minnesota     2008 Insight       3.     340     vs. Houston     2005 Fort Worth
FEWEST FIRST DOWNS 9 by Georgia Tech 1948 Orange Bowl	PUNTS	3.     340     vs. Houston     2005 Fort Worth       4.     292     vs. UCLA     1995 Aloha       5.     249     vs. Viriginia Tech     2008 Orange
RUSHING ATTEMPTS 56 by North Carolina State 1973 Liberty Bowl	9 by Bucky Scribner vs. Mississippi State 1981 Hall of Fame Bowl	TOTAL OFFENSE
56 by North Carolina State 1973 Liberty Bowl  RUSHING YARDS	PUNTING YARDS 407 by Bucky Scribner vs. Mississippi State 1981 Hall of Fame Bowl	1.         603         vs. Arkansas         2022 Liberty           2.         569         vs. UCLA         1995 Aloha
394 by Arkansas 2022 Autozone Liberty Bowl	PUNTING AVERAGE	3.         538         vs. Houston         2005 Fort Worth           4.         463         vs. NC State         2003 Tangerine
FEWEST RUSHING YARDS 30 by Houston 2005 Fort Worth Bowl	48.3 by Dan Eichloff vs. Brigham Young 1992 Aloha Bowl	5. 446 vs. Minnesota 2008 Insight
PASS ATTEMPTS	LONGEST PUNT 63 by Bucky Scribner vs. Mississippi State 1981 Hall of Fame Bowl	RUSHING DEFENSE         2005 Fort Worth           1. 30 vs. Houston         2005 Fort Worth           2. 58 vs. Rice         1961 Bluebonnet
46 by North Carolina State 2003 Tangerine Bowl	INTERCEPTIONS	2. 56 vs. Rice 1991 Bidebullet 3. 75 vs. Georgia Tech 1948 Orange 4. 135 vs. Virginia Tech 2008 Orange
PASS COMPLETIONS 38 by North Carolina State 2003 Tangerine Bowl	1 by several  INTERCEPTION RETURN	5. 142 vs. Brigham Young 1992 Aloha
INTERCEPTIONS THROWN 3 by Virginia Tech 2008 Orange Bowl 3 by Houston 2005 Fort Worth Bowl	60 by Aqib Talib vs. Virginia Tech 2008 Orange Bowl PUNT RETURNS	PASSING DEFENSE         1. 51 vs. Mississippi State         1981 Hall of Fame           2. 60 vs. Pittsburgh         1975 Sun
PASSING YARDS 481 by North Carolina State 2003 Tangerine Bowl	4 by Charles Gordon vs. Houston 2005 Fort Worth Bowl PUNT RETURN YARDS	3.     86     vs. NC State     1973 Liberty       4.     129     vs. Georgia Tech     1948 Orange       5.     136     vs. UCLA     1995 Aloha
FEWEST PASSING YARDS	85 by Brian Murph vs. Houston 2005 Fort Worth Bowl	TOTAL DEFENSE
60 by Pittsburgh 1975 Sun Bowl	LONGEST PUNT RETURN  85 by Brian Murph vs. Houston 2005 Fort Worth Bowl	1.         204         vs. Georgia Tech         1948 Orange           2.         221         vs. Rice         1961 Bluebonnet           3.         244         vs. Houston         2005 Fort Worth
TOUCHDOWN PASSES 5 by North Carolina State 2003 Tangerine Bowl	LONGEST KICKOFF RETURN 54 by Maurice Douglas vs. Brigham Young 1992 Aloha Bowl	4.         274         vs. NC State         1973 Liberty           5.         301         vs. Mississippi State         1981 Hall of Fame
TOTAL OFFENSE PLAYS		

A			
Ab	dul-Rahim, Muhammad	DB	1998-99
AD	ernethy, Richard karman, Carl	LB G/T	1965-66, 68 1902-04
Δd	ams Garv	S	1970-72
Ad	ams, James (Bruce)	FL	1972-74
Ad	ams, James (Bruce) ams, Kenneth ams, Terry	DE DE	1942 1973
	ams, Terry eniji, Hakeem (Capt.)	OL	2016-19
	mire, Dylan	OL	2012
	ee, John	T	1943
	ostinho, Keba Iborn, Karl	DE G	2010-13 1905
	rens, Henry	Ť/Ċ	1940
Aik	ins, David	E/C	1968-69
	ers, John oert, Duane	Š	1927 1975
	dridge, Tywanne	DB	1998
Ale	xander, Carky	LB/DE	1980, 82-83
Ale	xander, Jay xander, Marky	QB LB/DE	1998 1980, 82-83
Alf	ord, Joseph	HB	1902-03
Alg	jee, John	FB	1977-78
Alg	jie, John	E 1	899-1900, 1902
Alle	jee, John jie, John en, Greg en, Harry	CB/S	2014-16 1902-03
	en, Jay	ÖL	1985-87
Alle	en, Larry	E	1960-61
Alle	en, Michael en, Mongo	DB LB	1995-98 1988
Alle	en. Rodnev	DL	2005-06
Alle	en, Tabor	K	2021-22
	en, Tim en, William	DT E	2002-05 1960
ΛÜ	con Ellic	FB	1920
Alli	son, Mark	OL	1992-94
AIII	ISON, WINIDM	FB.	1953
	phin, Clyde paugh, Richard	.pE	1900-02 2008
	man, Harlan	.ØB	1941-42
	nadi, Donnie	DB	2002-05 2002-05
	nadi, Ronnie nberg, John (Capt.)	DB FB	1948-50
Am	nerine, Randall	DT	1982
Am	nerine, Richard	QB	1937-39
	nison, Willie nmons, Earl (Capt.)	WB	1969-70 1909-11
	dalikiewicz, Tom	ĽΒ	1976
	derson, Ferrel	T/HB	1936-38
An	derson, Jeff derson, John	TE FB	1983-84, 86 1952-54
	derson, Kayl	LS	2006-09
An	derson, Lyonel	TE DL	2003-04 2007
An	derson, Marcus derson, Robert derson, Thomas	.ØB	1924-26
A11	ucison, momus	HB/DB	1966-68
	derson, William drews, Michael	QB G	1923-24 1938
An	gney, Urbin	QB	1905-07
An	sel, Curtis	P	2001-03
	I, Mazin Danas, Mike	DE LB	2017 1980, 82-83
	eo, Rameses	OL	2007
Arc	l, Gary	FL.	1967
۸rr	nour, Charles nstrong Jr., Dorance	DE	1894-96 2015-17
Arr	nstrong, Hugh	G	1951-53
Arr	ndt, Luke	CB	2005
AΠ	nick, Courtney hold Telani	DI	2013-16 70 pmc
Arr	nold, Lawrence	WR	2020-22
Arr	nold, William	HB/E	1938-39
ASI	n, Edmun n Kallan	/UL/	1927-29
Ash	nley, Jermial	DE	2004-05
Atk	keson, George	T/G	1929-30, 32
Atk	kins, Renwick	Д	1980, 82-83
Atk	rinson, Aigie	DI	2000-01
Au	ngst, Donald	G	1952-53
Ave	ery, Corey	RB	2014
AV	ery, Eldridge ery, Herbert	DL T	1983, 85-87
Ave	ery, Hubert (Capt.)	FB/T	1898-99
В	nistrong, Rugh ndt, Luke nick, Courtney nold, Jelani nold, Lawrence nold, William n, Edmun n, Kellein ley, Jermial reson, George tins, Renwick tinson, Algie tinson, Ryan ngst, Donald ery, Corey ery, Eldridige ery, Herbert ery, Hubert (Capt.)		
Bad	cheyie, Tang	RB/S	2005-08
Bac	chmann, Sid	DT	2002-03
Bac Bac	con, Kichard Nev Hassan	DB ⊦R	1964-66 30_001
Bai	iley, Loyce	TB	1964
Bai	inė, William		1896
Bai	ines, Theo	DΒ	2004-05
Bai	ird, Elvin	LB	1903
Bai	rd, Spencer	T/G	1910-11
Bal Rai	kare, lunde ker Arthur	T.	2011-12 1031-35
Bal	ker, Harold	Ė	1924-26
Bal	cheyie, Tang chmann, Sid con, Richard ley, Hassan ley, Loyce nie, William nies, Theo rid, Alfred rid, Elvin rid, Spencer ker, Harold ker, Arthur ker, Harold ker, Hoyt	RB	1942, 46-47

Baker, J		G	1973
Baker, J	erald	FB TE	1955-57
Baker, J Balagna	i, Dennis	DL	1975-76
Baldridg	ge, Charles	÷	1890-91
Bales, V Ball, Bra	viirea ad	ļ	1959 1989
Ball, The	omas	DB	1967-68
Ballard, Banks.	Greg Alexander	WR E	1993 1943
Banks, C	_nris	OL	1992-94
Banks, I Banks, I		OL FB	2015-16 1975-77
Banta, F	hilip	E	1918
Barbel, Barcus,	Shakiem William	WR T	2015-16
Barfield	, Isiah	CB	2008-11
Barker, Barman		LB QB	1987-88
Barnes,	Leslie	DE	1974, 76
Barnes, Barnes,	Ray Wallace	HB T/G	1957 1961-62
Barnett,	, Jerry		1964-66
Barrens	, Melvin ton, Donald	QB FB/T	1974 1943-44
Barrow,	Carlos	LB	1985
Barrow, Bartolot	Robert Ha Nick	TB K	1977-79
Basham	i, Elvin	G	1959-61
Basler, F Bastin, I	Philip	QB/T WR	1969-71 1978, 80-82
Bates IV		ζ	2015-16
	nan, Wesley	FB C	1961-63 1929-31
Bausch, Bausch,	James	FB	1929-30
Beach, (	Ormand (Capt.)	FB	1930, 32-33
Beal, Mi Bean, Is		DT DE	1976-77
Bean, Ja	ason	QB	2021-2022
Beamar Beck, Jo	n, Jay ohnny	G/T 1 PK	2001-04
Becker,	James	C	1962-64
Becker, Beeson,	iom	P LB	1984
Begay, L	Les	DE/LB	1975
Beggs, ( Bell, Arr	Gregory hold	C E/G	1973
Bell, Be	au	LB	2014-15
Bell, Dir	10	TB	
Bell. Ker			1981-82, 84
Bell, Kei Bell, Ter	rwin ry	TB WR	1980-81, 83
Bell, Ter Bell, Wi	rwin ry Iliam E.	TB WR E	1980-81, 83 1990 1954-56
Bell, Ter Bell, Wi Bell, Wi Bender,	rwin ry Illiam E. Illiam S. Peyton	TB WR E K QB	1980-81, 83 1990 1954-56 1968-69 2017-18
Bell, Ter Bell, Wi Bell, Wi Bender, Bergin,	rwin ry Iliam E. Iliam S. Peyton John	TB WR É K QB HB	1980-81, 83 1990 1954-56 1968-69 2017-18 1943
Bell, Ter Bell, Wi Bell, Wi Bender, Bergin, Berry, D Berry, Te	rwin ry Illiam E. Illiam S. Peyton John erek ony	TB WR E K QB HB S DB	1980-81, 83 1990 1954-56 1968-69 2017-18 1943 1983, 85
Bell, Ter Bell, Wi Bell, Wi Bender, Bergin, Berry, To Berry, To Berryhil	ry ry Iliam E. Iliam S. Peyton John erek ony I, Taiwan	TB WR È K QB HB S DB LB	1980-81, 83 1990 1954-56 1968-69 2017-18 1943 1983, 85 1984, 85 2021-22
Bell, Ter Bell, Wil Bell, Wil Bender, Bergin, Berry, D Berry, Ti Berryhil Berrsch,	iwin Try Iliam E. Iliam S. Peyton John erek ony I, Taiwan df, Roger Albert	TB WR E K GB HB S DB LB G	1980-81, 83 1990 1954-56 1968-69 2017-18 1943 1983, 85 1984, 85 2021-22 1971-72
Bell, Ter Bell, Wil Bell, Wil Bender, Bergin, Berry, Ti Berryhil Bernhar Bertsch, Bertuzz	rwin Try Illiam E. Illiam S. Peyton John Gerek ony J, Talwan dt, Roger Albert J, Richard	TB WR E K GB HB S O D B LB G LB RB	1980-81, 83 1990 1954-56 1968-69 2017-18 1943 1983, 85 1984, 85 2021-22 1971-72 1979-80
Bell, Ter Bell, Wil Bell, Wil Bender, Bergin, Berry, Ti Berry, Hil Bernhar Bertsch, Bertuzz Beshear Bethke,	iwin Try Illiam E. Illiam S. Peyton John John John John John John John Jo	TB WR E K GB HB S DB LB G LB RB RB WR	1980-81, 83 1990- 1954-56 1968-69 2017-18 1943 1983, 85 2021-22 1971-72 1979-80 1945-48 2010-12 1977-79
Bell, Ter Bell, Wil Bell, Wil Bender, Bergin, Berry, D Berry, Ti Berryhil Bernhar Bertsch, Bertuzz Beshear Bethke, Biere, Ti	iwin Try Illiam E. Illiam S. Peyton John John Gerek Ony I, Talwan dt, Roger Albert I, Richard S, D.J. Brian	TB WR E K K GB HB S OB LB G LB RB WR QB TE	1980-81, 83 1990 1954-56 1968-69 2017-18 1943 1983, 85 2021-22 1971-72 1979-80 1945-48 2010-12 1977-79
Bell, Ter Bell, Wil Bell, Wil Bender, Berry, D Berry, Ti Berryhill Bernhar Bertsch, Bertuzz Beshear Bethke, Biere, Til Bird, Ivo	iwin Ty Ty Illiam E. Illiam S. Peyton John John John John John John John Jo	TB WR E K C G B HB S D B L B G L B R B R B WR C G G G G G G G G G G G G G G G G G G	1980-81, 83 1990-1954-56 1968-69 2017-18 1983, 85 1984, 85 2021-22 1971-72 1979-80 1945-48 2010-12 1977-79 2008-11
Bell, Ter Bell, Wil Bell, Wil Bender, Berry, D Berry, Ti Berryhill Bernhar Bertsch, Bertuzz Beshear Bethke, Biere, Til Bird, Ivo	iwin Ty Ty Illiam E. Illiam S. Peyton John John John John John John John Jo	TB WR E K C G B HB S D B L B G L B R B R B WR C G G G G G G G G G G G G G G G G G G	1980-81, 83 1990-1954-56 1968-69 2017-18 1983, 85 1984, 85 2021-22 1971-72 1979-80 1945-48 2010-12 1977-79 2008-11
Bell, Ter Bell, Wil Bell, Wil Bender, Berry, D Berry, Ti Berryhill Bernhar Bertsch, Bertuzz Beshear Bethke, Biere, Til Bird, Ivo	iwin Ty Ty Illiam E. Illiam S. Peyton John John John John John John John Jo	TB WR E K C G B HB S D B L B G L B R B R B WR C G G G G G G G G G G G G G G G G G G	1980-81, 83 1990-1954-56 1968-69 2017-18 1983, 85 1984, 85 2021-22 1971-72 1979-80 1945-48 2010-12 1977-79 2008-11
Bell, Ter Bell, Wil Bell, Wil Bender, Berry, D Berry, Ti Berryhill Bernhar Bertsch, Bertuzz Beshear Bethke, Biere, Til Bird, Ivo	iwin Ty Ty Illiam E. Illiam S. Peyton John John John John John John John Jo	TB WR E K C G B HB S D B L B G L B R B R B WR C G G G G G G G G G G G G G G G G G G	1980-81, 83 1990-1954-56 1968-69 2017-18 1983, 85 1984, 85 2021-22 1971-72 1979-80 1945-48 2010-12 1977-79 2008-11
Bell, Ter Bell, Wil Bell, Wil Bender, Berry, D Berry, Ti Berryhill Bernhar Bertsch, Bertuzz Beshear Bethke, Biere, Til Bird, Ivo	iwin Ty Ty Illiam E. Illiam S. Peyton John John John John John John John Jo	TB WR E K C G B HB S D B L B G L B R B R B WR C G G G G G G G G G G G G G G G G G G	1980-81, 83 1990-1954-56 1968-69 2017-18 1983, 85 1984, 85 2021-22 1971-72 1979-80 1945-48 2010-12 1977-79 2008-11
Bell, Ter Bell, Wil Bell, Wil Bender, Berry, D Berry, Ti Berryhill Bernhar Bertsch, Bertuzz Beshear Bethke, Biere, Til Bird, Ivo	iwin Ty Ty Illiam E. Illiam S. Peyton John John John John John John John Jo	TB WR E K C G B HB S D B L B G L B R B R B WR C G G G G G G G G G G G G G G G G G G	1980-81, 83 1990-1954-56 1954-56 1968-69 2017-18 1983, 85 1984, 85 2021-22 1971-72 1979-80 1945-48 2010-12 1977-79 2008-11
Bell, Ter Bell, Wil Bell, Wil Bender, Berry, D Berry, Ti Berryhill Bernhar Bertsch, Bertuzz Beshear Bethke, Biere, Til Bird, Ivo	iwin Ty Ty Illiam E. Illiam S. Peyton John John John John John John John Jo	TB WR E K C G B HB S D B L B G L B R B R B WR C G G G G G G G G G G G G G G G G G G	1980-81, 83 1990-1954-56 1954-56 1968-69 2017-18 1983, 85 1984, 85 2021-22 1971-72 1979-80 1945-48 2010-12 1977-79 2008-11
Bell, Ter Bell, Wil Bell, Wil Bender, Berry, D Berry, Ti Berryhill Bernhar Bertsch, Bertuzz Beshear Bethke, Biere, Til Bird, Ivo	iwin Ty Ty Illiam E. Illiam S. Peyton John John John John John John John Jo	TB WR E K C G B HB S D B L B G L B R B R B WR C G G G G G G G G G G G G G G G G G G	1980-81, 83 1990-1954-56 1954-56 1968-69 2017-18 1983, 85 1984, 85 2021-22 1971-72 1979-80 1945-48 2010-12 1977-79 2008-11
Bell, Ter Bell, Wil Bell, Wil Bender, Berry, D Berry, Ti Berryhill Bernhar Bertsch, Bertuzz Beshear Bethke, Biere, Til Bird, Ivo	iwin Ty Ty Illiam E. Illiam S. Peyton John John John John John John John Jo	TB WR E K C G B HB S D B L B G L B R B R B WR C G G G G G G G G G G G G G G G G G G	1980-81, 83 1990-1954-56 1954-56 1968-69 2017-18 1983, 85 1984, 85 2021-22 1971-72 1979-80 1945-48 2010-12 1977-79 2008-11
Bell, Ter Bell, Wil Bell, Wil Bender, Berry, D Berry, Ti Berryhill Bernhar Bertsch, Bertuzz Beshear Bethke, Biere, Til Bird, Ivo	iwin Ty Ty Illiam E. Illiam S. Peyton John John John John John John John Jo	TB WR E K C G B HB S D B L B G L B R B R B WR C G G G G G G G G G G G G G G G G G G	1980-81, 83 1990-1954-56 1954-56 1968-69 2017-18 1983, 85 1984, 85 2021-22 1971-72 1979-80 1945-48 2010-12 1977-79 2008-11
Bell, Ter Bell, Wil Bell, Wil Bender, Berry, D Berry, Ti Berryhill Bernhar Bertsch, Bertuzz Beshear Bethke, Biere, Til Bird, Ivo	iwin Ty Ty Illiam E. Illiam S. Peyton John John John John John John John Jo	TB WR E K C G B HB S D B L B G L B R B R B WR C G G G G G G G G G G G G G G G G G G	1980-81, 83 1990-1954-56 1954-56 1968-69 2017-18 1983, 85 1984, 85 2021-22 1971-72 1979-80 1945-48 2010-12 1977-79 2008-11
Bell, Ter Bell, Wil Bell, Wil Bender, Berry, D Berry, Ti Berryhil Bernhar Bertsch, Bertuzz Beshear Bethke, Biere, Til Bird, Ivo	iwin Ty Ty Illiam E. Illiam S. Peyton John John John John John John John Jo	TB WR E K C G B HB S D B L B G L B R B R B WR C G G G G G G G G G G G G G G G G G G	1980-81, 83 1990-1954-56 1954-56 1968-69 2017-18 1983, 85 1984, 85 2021-22 1971-72 1979-80 1945-48 2010-12 1977-79 2008-11
Bell, Ter Bell, Wil Bell, Wil Bender, Berry, D Berry, Ti Berryhil Bernhar Bertsch, Bertuzz Beshear Bethke, Biere, Til Bird, Ivo	iwin Ty Ty Illiam E. Illiam S. Peyton John John John John John John John Jo	TB WR E K C G B HB S D B L B G L B R B R B WR C G G G G G G G G G G G G G G G G G G	1980-81, 83 1990-1954-56 1954-56 1968-69 2017-18 1983, 85 1984, 85 2021-22 1971-72 1979-80 1945-48 2010-12 1977-79 2008-11
Bell, Ter Bell, Wil Bell, Wil Bender, Berry, D Berry, Ti Berryhil Bernhar Bertsch, Bertuzz Beshear Bethke, Biere, Til Bird, Ivo	iwin Ty Ty Illiam E. Illiam S. Peyton John John John John John John John Jo	TB WR E K C G B HB S D B L B G L B R B R B WR C G G G G G G G G G G G G G G G G G G	1980-81, 83 1990-1954-56 1954-56 1968-69 2017-18 1983, 85 1984, 85 2021-22 1971-72 1979-80 1945-48 2010-12 1977-79 2008-11
Bell, Ter Bell, Wil Bell, Wil Bender, Berry, D Berry, Ti Berryhil Bernhar Bertsch, Bertuzz Beshear Bethke, Biere, Til Bird, Ivo	iwin Ty Ty Illiam E. Illiam S. Peyton John John John John John John John Jo	TB WR E K C G B HB S D B L B G L B R B R B WR C G G G G G G G G G G G G G G G G G G	1980-81, 83 1990-1954-56 1954-56 1968-69 2017-18 1983, 85 1984, 85 2021-22 1971-72 1979-80 1945-48 2010-12 1977-79 2008-11
Bell, Ter Bell, Wil Bell, Wil Bender, Berry, D Berry, Ti Berryhil Bernhar Bertsch, Bertuzz Beshear Bethke, Biere, Til Bird, Ivo	iwin Ty Ty Illiam E. Illiam S. Peyton John John John John John John John Jo	TB WR E K C G B HB S D B L B G L B R B R B WR C G G G G G G G G G G G G G G G G G G	1980-81, 83 1990-1954-56 1968-69 2017-18 1983, 85 1984, 85 2021-22 1971-72 1979-80 1945-48 2010-12 1977-79 2008-11
Bell, Ter Bell, Wil Bell, Wil Bender, Berry, D Berry, Ti Berryhil Bernhar Bertsch, Bertuzz Beshear Bethke, Biere, Til Bird, Ivo	iwin Ty Ty Illiam E. Illiam S. Peyton John John John John John John John Jo	TB WR E K C G B HB S D B L B G L B R B R B WR C G G G G G G G G G G G G G G G G G G	1980-81, 83 1990-1954-56 1968-69 2017-18 1983, 85 1984, 85 2021-22 1971-72 1979-80 1945-48 2010-12 1977-79 2008-11
Bell, Ter Bell, Wil Bell, Wil Bender, Berry, D Berry, Ti Berryhil Bernhar Bertsch, Bertuzz Beshear Bethke, Biere, Til Bird, Ivo	iwin Ty Ty Illiam E. Illiam S. Peyton John John John John John John John Jo	TB WR E K C G B HB S D B L B G L B R B R B WR C G G G G G G G G G G G G G G G G G G	1980-81, 83 1990-1954-56 1968-69 2017-18 1983, 85 1984, 85 2021-22 1971-72 1979-80 1945-48 2010-12 1977-79 2008-11
Bell, Ter Bell, Wil Bell, Wil Bender, Berry, D Berry, Ti Berryhil Bernhar Bertsch, Bertuzz Beshear Bethke, Biere, Til Bird, Ivo	iwin Ty Ty Illiam E. Illiam S. Peyton John John John John John John John Jo	TB WR E K C G B HB S D B L B G L B R B R B WR C G G G G G G G G G G G G G G G G G G	1980-81, 83 1990-1954-56 1968-69 2017-18 1983, 85 1984, 85 2021-22 1971-72 1979-80 1945-48 2010-12 1977-79 2008-11
Bell, Ter Bell, Wil Bell, Wil Bender, Berry, D Berry, Ti Berryhil Bernhar Bertsch, Bertuzz Beshear Bethke, Biere, Til Bird, Ivo	iwin Ty Ty Illiam E. Illiam S. Peyton John John John John John John John Jo	TB WR E K C G B HB S D B L B G L B R B R B WR C G G G G G G G G G G G G G G G G G G	1980-81, 83 1990-1954-56 1968-69 2017-18 1983, 85 1984, 85 2021-22 1971-72 1979-80 1945-48 2010-12 1977-79 2008-11
Bell, Ter Bell, Wil Bell, Wil Bender, Berry, D Berry, Ti Berryhil Bernhar Bertsch, Bertuzz Beshear Bethke, Biere, Til Bird, Ivo	iwin Ty Ty Illiam E. Illiam S. Peyton John John John John John John John Jo	TB WR E K C G B HB S D B L B G L B R B R B WR C G G G G G G G G G G G G G G G G G G	1980-81, 83 1990-1954-56 1968-69 2017-18 1983, 85 1984, 85 2021-22 1971-72 1979-80 1945-48 2010-12 1977-79 2008-11
Bell, Ter Bell, Wil Bell, Wil Bender, Berry, D Berry, Ti Berryhil Bernhar Bertsch, Bertuzz Beshear Bethke, Biere, Til Bird, Ivo	iwin Ty Ty Illiam E. Illiam S. Peyton John John John John John John John Jo	TB WR E K C G B HB S D B L B G L B R B R B WR C G G G G G G G G G G G G G G G G G G	1980-81, 83 1990-1954-56 1968-69 2017-18 1983, 85 1984, 85 2021-22 1971-72 1979-80 1945-48 2010-12 1977-79 2008-11
Bell, Ter Bell, Wil Bell, Wil Bender, Berry, D Berry, Ti Berryhil Bernhar Bertsch, Bertuzz Beshear Bethke, Biere, Til Bird, Ivo	iwin Try Illiam E. Illiam S. Peyton John John John John John John John Jo	TB WR E K C G B HB S D B L B G L B R B R B WR C G G G G G G G G G G G G G G G G G G	1980-81, 83 1990-1954-56 1968-69 2017-18 1983, 85 1984, 85 2021-22 1971-72 1979-80 1945-48 2010-12 1977-79 2008-11

Davida David	OD	1005.0
Bouda, Dave	QB RB	1965-6 2011-1
Bourbon, Brandon		1980-8
Boushka, James Boutz, James	WR	193
Bowen, Charley	DB	1989-9
Rowen Clint	FS	1992-9
Bowen, Russ Bower, Paul Bower, Ray	ÖĞ	1988-9
Bower, Paul	WR	1973-7
Bower, Ray	-T/C	1954-5
Bowers, IIM	LB	1997-200
Bowles, MITCH	RB	1997-9
Bowman, James	CB	1971, 7
Boydston, Ace Boydston, Benny	Ţ	1973-7
Boydston, Benny	G	1959-6 1975-7
Boyer, Mark	LB	19/5-/
Boykin, Deral	DB	1988-8
Bracelin, Donald Bragg, Jacob	OL E	1952-5 2015-1
Dramfago Edwin	- RB	1928-2
Bramlage, Edwin Bramwell, Willis (Capt.)	T/C	1911-1
Brandeberry, James	FB	1950-5
Brannan, Thomas	Ë	195
Branstetter, Jacob	PK	2008-1
Brant, Chris	DL	2004-0
Bratten, Steve Brawley, Mark	LB	1995-9
Brawley, Mark	HB	190
Brazil, James	C/T	1930-3
Bredesen, Rick	LB	1984-8
Breese, Harris	E	190
Brehm, John	WR/P	1986-8
Brenner, Bruce	E	195
Brew, Dorian	CB WR	1992-9
Brewer, Keegan Browster, Dichard	FB	196
Brewster, Richard Briggs, Dean	T/G	190
Brinkman, Ray	- FB	192-3
Briscoe, Dezmon	WR	2007-0
Britt, Darnell	DT	1992-9
Broadie, Dane	PK	200
Bron, Rocky	DB	1971-7
Brooks, Charles	TE	201
Brooks, Jerod	PK	2003-0
Brooks, Willis	FB	1961-6
Brooks, Willis Brorsen, Russell	TE/DE	2005-0
Brown, Charles		1900-0
Brown, Derek	OT	1993-9
Brown, George	- >000	190
Brown, Gilbert	MG	1989-9
Brown, Greg	DB DE	2009-1 199
Brown Jeffery		
Brown, Jason Brown, Jeffery Brown, Jelani	DB	1982-8
Brown, Jelani		1982-8 2018-1
Brown, Jerry	DB DT L C	1982-8 2018-1 196
Brown, Jelani Brown, Jerry Brown, Joseph Brown, Kenneth (K.C.)	DT	1982-8 2018-1 196
Brown, Jelani Brown, Jerry Brown, Joseph Brown, Kenneth (K.C.)	DB DT L C	1982-8 2018-1 196 194 1980, 82-8
Brown, Jelani Brown, Jerry Brown, Joseph Brown, Kenneth (K.C.) Brown, Kiley Brown, Larry (Capt.)	DB DT C G	1982-8 2018-1 196 194 1980, 82-8 199 1968-7
Brown, Jelani Brown, Jerry Brown, Joseph Brown, Kenneth (K.C.) Brown, Kiley Brown, Larry (Capt.) Brown Micah	DB DT L C G WR T/E WR	1982-8 2018-1 196 194 1980, 82-8 199 1968-7 2007-0
Brown, Jelani Brown, Jerry Brown, Joseph Brown, Kenneth (K.C.) Brown, Kiley Brown, Larry (Capt.) Brown, Mah Brown, Mah	DB DT L C G WR T/E	1982-8 2018-1 196 194 1980, 82-8 1968-7 2007-0 1995-9
Brown, Jelani Brown, Joseph Brown, Joseph Brown, Kenneth (K.C.) Brown, Klley Brown, Larry (Capt.) Brown, Micah Brown, Pat Brown, Pat	DB DT L C G WR T/E WR OLB	1982-8 2018-1 196 194 1980, 82-8 1968-7 2007-0 1995-9 2005-0
Brown, Jelani Brown, Joseph Brown, Joseph Brown, Kenneth (K.C.) Brown, Klley Brown, Larry (Capt.) Brown, Micah Brown, Pat Brown, Pat	DB DT L C G WR T/E WR OLB S T	1982-8 2018-1 196 194 1980, 82-8 1968-7 2007-0 1995-9 2005-0
Brown, Jelani Brown, Jerry Brown, Joseph Brown, Keinneth (K.C.) Brown, Kley Brown, Larry (Capt.) Brown, Micah Brown, Micah Brown, Pat Brown, Raymond Brown, Richard Brown, Richard Brown, Richard	DB DT L C G WR T/E WR OLB S T	1982-8 2018-1 196 194 1980, 82-8 1968-7 2007-0 1995-9 2005-0 1931-9
Brown, Jelani Brown, Jerry Brown, Joseph Brown, Kenneth (K.C.) Brown, Kley Brown, Larry (Capt.) Brown, Micah Brown, Micah Brown, Pat Brown, Raymond Brown, Richard Brown, Robert Brownlee, Harold (Capt.)	DB	1982-8 2018-1 196 194 1980, 82-8 199 1968-7 2007-0 1995-9 2005-0 193 1891-9
Brown, Jelani Brown, Jerry Brown, Joseph Brown, Kenneth (K.C.) Brown, Kenneth (K.C.) Brown, Klary (Capt.) Brown, Mach Brown, Pat Brown, Raymond Brown, Robert Brown, Richard	DB DT L C G WR T/E WR OLB S T G T/E RB	1982-8 2018-1 196 1980, 82-8 1968-7 2007-0 1995-9 2005-0 1991-9 1891-9
Brown, Jelani Brown, Jerry Brown, Joseph Brown, Kenneth (K.C.) Brown, Key Brown, Larry (Capt.) Brown, Micah Brown, Micah Brown, Raymond Brown, Richard Brown, Richard Brown, Richard Brown, Elarold (Capt.) Brown, Elarold (Capt.) Bruce, Julius Bruce, Robert	DB DT L C C G WR T/FE WR OLB S T G T/FE RB RB C C	1982-8 2018-1 196 194 1980, 82-8 199 1968-7 2007-0 1995-9 2005-0 193 1891-9 1909-1
Brown, Jelani Brown, Jerry Brown, Joseph Brown, Kenneth (K.C.) Brown, Kley Brown, Larry (Capt.) Brown, Micah Brown, Micah Brown, Pat Brown, Raymond Brown, Richard Brown, Robert Brownlee, Harold (Capt.) Bruce, Julius Bruce, Robert Brucegning, Robert	DB DT L C G WR TJE WR OLB S T G T/E RB C C OB	1982-8 2018-1 196 194 1980, 82-8 199 1968-7 2007-0 1995-9 2005-0 1993-1 1997-1 1997-1
Brown, Jelani Brown, Jerry Brown, Joseph Brown, Kenneth (K.C.) Brown, Kley Brown, Larry (Capt.) Brown, Micah Brown, Micah Brown, Pat Brown, Raymond Brown, Richard Brown, Robert Brownlee, Harold (Capt.) Bruce, Julius Bruce, Robert Brucegning, Robert	DB DT L C G WR TJE WR OLB S T G T/E RB C C OB	1982-8 2018-1 196 194 1980, 82-8 199 1968-7 2007-0 1995-9 2005-0 1993-1 1997-1 1997-1
Brown, Jelani Brown, Jerry Brown, Joseph Brown, Kenneth (K.C.) Brown, Kley Brown, Larry (Capt.) Brown, Micah Brown, Micah Brown, Pat Brown, Raymond Brown, Richard Brown, Robert Brownlee, Harold (Capt.) Bruce, Julius Bruce, Robert Brucegning, Robert	DB DT L C G WR TJE WR OLB S T G T/E RB C C OB	1982-8 2018-1 196 194 1980, 82-8 199 1968-7 2007-0 1995-9 2005-0 1993-1 1997-1 1997-1
Brown, Jelani Brown, Jerry Brown, Joseph Brown, Kenneth (K.C.) Brown, Kley Brown, Larry (Capt.) Brown, Micah Brown, Micah Brown, Pat Brown, Raymond Brown, Richard Brown, Robert Brownlee, Harold (Capt.) Bruce, Julius Bruce, Robert Bruceging, Robert	DB DT L C G WR TJE WR OLB S T G T/E RB C C OB	1982-8 2018-1 196 194 1980, 82-8 199 1968-7 2007-0 1995-9 2005-0 1993-1 1997-1 1997-1
Brown, Jelani Brown, Jerry Brown, Joseph Brown, Kenneth (K.C.) Brown, Kley Brown, Larry (Capt.) Brown, Micah Brown, Micah Brown, Pat Brown, Raymond Brown, Richard Brown, Robert Brownlee, Harold (Capt.) Bruce, Julius Bruce, Robert Bruceging, Robert	DB DT L C G WR TJE WR OLB S T G T/E RB C C OB	1982-8 2018-1 196 194 1980, 82-8 199 1968-7 2007-0 1995-9 2005-0 1993-1 1997-1 1997-1
Brown, Jelani Brown, Jerry Brown, Joseph Brown, Kenneth (K.C.) Brown, Kley Brown, Larry (Capt.) Brown, Micah Brown, Micah Brown, Pat Brown, Raymond Brown, Richard Brown, Robert Brownlee, Harold (Capt.) Bruce, Julius Bruce, Robert Bruceging, Robert	DB DT L C G WR TJE WR OLB S T G T/E RB C C OB	1982-8 2018-1 196 194 1980, 82-8 199 1968-7 2007-0 1995-9 2005-0 1993-1 1997-1 1997-1
Brown, Jelani Brown, Jerry Brown, Joseph Brown, Kenneth (K.C.) Brown, Kley Brown, Larry (Capt.) Brown, Micah Brown, Micah Brown, Pat Brown, Raymond Brown, Richard Brown, Robert Brownlee, Harold (Capt.) Bruce, Julius Bruce, Robert Bruceging, Robert	DB DT L C G WR TJE WR OLB S T G T/E RB C C OB	1982-8 2018-1 196 194 1980, 82-8 199 1968-7 2007-0 1995-9 2005-0 1993-1 1997-1 1997-1
Brown, Jelani Brown, Jerry Brown, Joseph Brown, Kenneth (K.C.) Brown, Kley Brown, Larry (Capt.) Brown, Micah Brown, Micah Brown, Pat Brown, Raymond Brown, Richard Brown, Robert Brownlee, Harold (Capt.) Bruce, Julius Bruce, Robert Bruceging, Robert	DB DT L C G WR TJE WR OLB S T G T/E RB C C OB	1982-8 2018-1 196 194 1980, 82-8 199 1968-7 2007-0 1995-9 2005-0 1993-1 1997-1 1997-1
Brown, Jelani Brown, Jerry Brown, Joseph Brown, Kenneth (K.C.) Brown, Kley Brown, Larry (Capt.) Brown, Micah Brown, Micah Brown, Pat Brown, Raymond Brown, Richard Brown, Robert Brownlee, Harold (Capt.) Bruce, Julius Bruce, Robert Bruceging, Robert	DB DT L C G WR TJE WR OLB S T G T/E RB C C OB	1982-8 2018-1 196 194 1980, 82-8 199 1968-7 2007-0 1995-9 2005-0 1993-1 1997-1 1997-1
Brown, Jelani Brown, Jerry Brown, Joseph Brown, Kenneth (K.C.) Brown, Kley Brown, Larry (Capt.) Brown, Micah Brown, Micah Brown, Pat Brown, Raymond Brown, Richard Brown, Robert Brownlee, Harold (Capt.) Bruce, Julius Bruce, Robert Bruceging, Robert	DB DT L C G WR TJE WR OLB S T G T/E RB C C OB	1982-8 2018-1 196 194 1980, 82-8 199 1968-7 2007-0 1995-9 2005-0 1993-1 1997-1 1997-1
Brown, Jelani Brown, Jerry Brown, Joseph Brown, Kenneth (K.C.) Brown, Kley Brown, Larry (Capt.) Brown, Micah Brown, Micah Brown, Pat Brown, Raymond Brown, Richard Brown, Robert Brownlee, Harold (Capt.) Bruce, Julius Bruce, Robert Bruceging, Robert	DB DT L C G WR TJE WR OLB S T G T/E RB C C OB	1982-8 2018-1 196 194 1980, 82-8 199 1968-7 2007-0 1995-9 2005-0 1993-1 1997-1 1997-1
Brown, Jelani Brown, Jerry Brown, Joseph Brown, Kenneth (K.C.) Brown, Kley Brown, Larry (Capt.) Brown, Micah Brown, Micah Brown, Pat Brown, Raymond Brown, Richard Brown, Robert Brownlee, Harold (Capt.) Bruce, Julius Bruce, Robert Bruceging, Robert	DB DT L C G WR TJE WR OLB S T G T/E RB C C OB	1982-8 2018-1 196 194 1980, 82-8 199 1968-7 2007-0 1995-9 2005-0 1993-1 1997-1 1997-1
Brown, Jelani Brown, Jerry Brown, Joseph Brown, Kenneth (K.C.) Brown, Kley Brown, Larry (Capt.) Brown, Micah Brown, Micah Brown, Pat Brown, Raymond Brown, Richard Brown, Robert Brownlee, Harold (Capt.) Bruce, Julius Bruce, Robert Bruceging, Robert	DB DT L C G WR TJE WR OLB S T G T/E RB C C OB	1982-8 2018-1 196 194 1980, 82-8 199 1968-7 2007-0 1995-9 2005-0 1993-1 1997-1 1997-1
Brown, Jelani Brown, Jerry Brown, Joseph Brown, Kenneth (K.C.) Brown, Kley Brown, Larry (Capt.) Brown, Micah Brown, Micah Brown, Pat Brown, Raymond Brown, Richard Brown, Robert Brownlee, Harold (Capt.) Bruce, Julius Bruce, Robert Bruceging, Robert	DB DT L C G WR TJE WR OLB S T G T/E RB C C OB	1982-8 2018-1 196 194 1980, 82-8 199 1968-7 2007-0 1995-9 2005-0 1993-1 1997-1 1997-1
Brown, Jelani Brown, Jerry Brown, Joseph Brown, Kenneth (K.C.) Brown, Kley Brown, Larry (Capt.) Brown, Micah Brown, Micah Brown, Pat Brown, Raymond Brown, Richard Brown, Robert Brownlee, Harold (Capt.) Bruce, Julius Bruce, Robert Bruceging, Robert	DB DT L C G WR TJE WR OLB S T G T/E RB C C OB	1982-8 2018-1 196 194 1980, 82-8 199 1968-7 2007-0 1995-9 2005-0 1993-1 1997-1 1997-1
Brown, Jelani Brown, Jerry Brown, Joseph Brown, Kenneth (K.C.) Brown, Kley Brown, Larry (Capt.) Brown, Micah Brown, Micah Brown, Pat Brown, Raymond Brown, Richard Brown, Robert Brownlee, Harold (Capt.) Bruce, Julius Bruce, Robert Bruceging, Robert	DB DT L C G WR TJE WR OLB S T G T/E RB C C OB	1982-8 2018-1 196 194 1980, 82-8 199 1968-7 2007-0 1995-9 2005-0 1993-1 1997-1 1997-1
Brown, Jelani Brown, Jerry Brown, Joseph Brown, Kenneth (K.C.) Brown, Kley Brown, Larry (Capt.) Brown, Micah Brown, Micah Brown, Micah Brown, Pat Brown, Raymond Brown, Richard Brown, Robert Brownlee, Harold (Capt.) Bruce, Julius Bruce, Robert Bruceging, Robert	DB DT L C G WR TJE WR OLB S T G T/E RB C C OB	1982-8 2018-1 196 194 1980, 82-8 199 1968-7 2007-0 1995-9 2005-0 1993-1 1997-1 1997-1
Brown, Jelani Brown, Jerry Brown, Joseph Brown, Kenneth (K.C.) Brown, Kley Brown, Larry (Capt.) Brown, Micah Brown, Micah Brown, Micah Brown, Pat Brown, Raymond Brown, Richard Brown, Robert Brownlee, Harold (Capt.) Bruce, Julius Bruce, Robert Bruceging, Robert	DB DT L C G WR TJE WR OLB S T G T/E RB C C OB	1982-8 2018-1 196 194 1980, 82-8 199 1968-7 2007-0 1995-9 2005-0 1993-1 1997-1 1997-1
Brown, Jelani Brown, Jerry Brown, Joseph Brown, Kenneth (K.C.) Brown, Kley Brown, Larry (Capt.) Brown, Micah Brown, Micah Brown, Micah Brown, Pat Brown, Raymond Brown, Richard Brown, Robert Brownlee, Harold (Capt.) Bruce, Julius Bruce, Robert Bruceging, Robert	DB DT L C G WR TJE WR OLB S T G T/E RB C C OB	1982-8 2018-1 196 194 1980, 82-8 199 1968-7 2007-0 1995-9 2005-0 1993-1 1997-1 1997-1
Brown, Jelani Brown, Jerry Brown, Joseph Brown, Kenneth (K.C.) Brown, Kley Brown, Larry (Capt.) Brown, Micah Brown, Micah Brown, Micah Brown, Pat Brown, Raymond Brown, Richard Brown, Robert Brownlee, Harold (Capt.) Bruce, Julius Bruce, Robert Bruceging, Robert	DB DT L C G WR TJE WR OLB S T G T/E RB C C OB	1982-8 2018-1 196 194 1980, 82-8 199 1968-7 2007-0 1995-9 2005-0 1993-1 1997-1 1997-1
Brown, Jelani Brown, Jerry Brown, Joseph Brown, Kenneth (K.C.) Brown, Kley Brown, Larry (Capt.) Brown, Micah Brown, Micah Brown, Micah Brown, Pat Brown, Raymond Brown, Richard Brown, Robert Brownlee, Harold (Capt.) Bruce, Julius Bruce, Robert Bruceging, Robert	DB DT L C G WR TJE WR OLB S T G T/E RB C C OB	1982-8 2018-1 196 194 1980, 82-8 199 1968-7 2007-0 1995-9 2005-0 1993-1 1997-1 1997-1
Brown, Jelani Brown, Jerry Brown, Joseph Brown, Kenneth (K.C.) Brown, Kley Brown, Larry (Capt.) Brown, Micah Brown, Micah Brown, Micah Brown, Pat Brown, Raymond Brown, Richard Brown, Robert Brownlee, Harold (Capt.) Bruce, Julius Bruce, Robert Bruceging, Robert	DB DT L C G WR TJE WR OLB S T G T/E RB C C OB	1982-8 2018-1 196 194 1980, 82-8 199 1968-7 2007-0 1995-9 2005-0 1993-1 1997-1 1997-1
Brown, Jelani Brown, Jerry Brown, Joseph Brown, Kenneth (K.C.) Brown, Kley Brown, Larry (Capt.) Brown, Micah Brown, Micah Brown, Micah Brown, Pat Brown, Raymond Brown, Richard Brown, Robert Brownlee, Harold (Capt.) Bruce, Julius Bruce, Robert Bruceging, Robert	DB DT L C G WR TJE WR OLB S T G T/E RB C C OB	1982-8 2018-1 196 194 1980, 82-8 199 1968-7 2007-0 1995-9 2005-0 1993-1 1997-1 1997-1
Brown, Jelani Brown, Jerry Brown, Joseph Brown, Kenneth (K.C.) Brown, Kley Brown, Larry (Capt.) Brown, Micah Brown, Micah Brown, Micah Brown, Pat Brown, Raymond Brown, Richard Brown, Robert Brownlee, Harold (Capt.) Bruce, Julius Bruce, Robert Bruceging, Robert	DB DT L C G WR TJE WR OLB S T G T/E RB C C OB	1982-8 2018-1 196 194 1980, 82-8 199 1968-7 2007-0 1995-9 2005-0 1993-1 1997-1 1997-1
Brown, Jelani Brown, Jerry Brown, Joseph Brown, Kenneth (K.C.) Brown, Kley Brown, Larry (Capt.) Brown, Micah Brown, Micah Brown, Micah Brown, Pat Brown, Raymond Brown, Richard Brown, Robert Brownlee, Harold (Capt.) Bruce, Julius Bruce, Robert Bruceging, Robert	DB DT L C G WR TJE WR OLB S T G T/E RB C C OB	1982-8 2018-1 196 194 1980, 82-8 199 1968-7 2007-0 1995-9 2005-0 1993-1 1997-1 1997-1
Brown, Jelani Brown, Jerry Brown, Joseph Brown, Kenneth (K.C.) Brown, Kley Brown, Larry (Capt.) Brown, Micah Brown, Micah Brown, Micah Brown, Pat Brown, Raymond Brown, Richard Brown, Robert Brownlee, Harold (Capt.) Bruce, Julius Bruce, Robert Bruceging, Robert	DB DT L C G WR TJE WR OLB S T G T/E RB C C OB	1982-8 2018-1 196 194 1980, 82-8 199 1968-7 2007-0 1995-9 2005-0 1993-1 1997-1 1997-1
Brown, Jelani Brown, Jerry Brown, Joseph Brown, Kenneth (K.C.) Brown, Kley Brown, Larry (Capt.) Brown, Micah Brown, Micah Brown, Micah Brown, Pat Brown, Raymond Brown, Richard Brown, Robert Brownlee, Harold (Capt.) Bruce, Julius Bruce, Robert Bruceging, Robert	DB DT L C G WR TJE WR OLB S T G T/E RB C C OB	1982-8 2018-1 196 194 1980, 82-8 199 1968-7 2007-0 1995-9 2005-0 1993-1 1997-1 1997-1
Brown, Jelani Brown, Jerry Brown, Joseph Brown, Kenneth (K.C.) Brown, Kley Brown, Larry (Capt.) Brown, Micah Brown, Micah Brown, Micah Brown, Pat Brown, Raymond Brown, Richard Brown, Robert Brownlee, Harold (Capt.) Bruce, Julius Bruce, Robert Bruceging, Robert	DB DT L C G WR TJE WR OLB S T G T/E RB C C OB	1982-8 2018-1 196 194 1980, 82-8 199 1968-7 2007-0 1995-9 2005-0 1993-1 1997-1 1997-1
Brown, Jelani Brown, Jerry Brown, Joseph Brown, Kenneth (K.C.) Brown, Kley Brown, Larry (Capt.) Brown, Micah Brown, Micah Brown, Micah Brown, Pat Brown, Raymond Brown, Richard Brown, Robert Brownlee, Harold (Capt.) Bruce, Julius Bruce, Robert Bruceging, Robert	DB DT L C G WR TJE WR OLB S T G T/E RB C C OB	1982-8 2018-1 196 194 1980, 82-8 199 1968-7 2007-0 1995-9 2005-0 1993-1 1997-1 1997-1
Brown, Jelani Brown, Jerry Brown, Joseph Brown, Kenneth (K.C.) Brown, Kley Brown, Larry (Capt.) Brown, Micah Brown, Micah Brown, Micah Brown, Pat Brown, Raymond Brown, Richard Brown, Robert Brownlee, Harold (Capt.) Bruce, Julius Bruce, Robert Bruceging, Robert	DB DT L C G WR TJE WR OLB S T G T/E RB C C OB	1982-8 2018-1 196 194 1980, 82-8 199 1968-7 2007-0 1995-9 2005-0 1993-1 1997-1 1997-1
Brown, Jelani Brown, Jerry Brown, Joseph Brown, Kenneth (K.C.) Brown, Kley Brown, Larry (Capt.) Brown, Micah Brown, Micah Brown, Micah Brown, Pat Brown, Raymond Brown, Richard Brown, Robert Brownlee, Harold (Capt.) Bruce, Julius Bruce, Robert Bruceging, Robert	DB DT L C G WR TJE WR OLB S T G T/E RB C C OB	1982-8 2018-1 196 194 1980, 82-8 199 1968-7 2007-0 1995-9 2005-0 1993-1 1997-1 1997-1
Brown, Jelani Brown, Jerry Brown, Joseph Brown, Kenneth (K.C.) Brown, Kenneth (K.C.) Brown, Kley Brown, Larry (Capt.) Brown, Mcah Brown, Raymond Brown, Raymond Brown, Richard Brown, Richard Brown, Richard Brown, Richard Brown, Edward Brown, Edward Brown, Edward Brown, Edward Brown, Brown Brown, Brown Brown, Brown Brown, Brown Brown Brown, Brown B	DB DT L C G WR TJE WR OLB S T G T/E RB C C OB	1982-8 2018-1 196 194 1980, 82-8 199 1968-7 2007-0 1995-9 2005-0 1993-1 1997-1 1997-1

Butler, Michael	DT	1973-76
Butler, Thermus Butts, Bradley	HB	1966-67
Butts, Bradley	FB	1980-82
Buzzi, Antonio	HB 1	895, 98, 1901
Buzzi, Lloyd	RB	1962-64
Byrd, Isaac	WR	1995-96
Byrd, Sylvester	TE	1981-83, 85
C		
Cabeldue, Bryce	OL	2020-22
Cadwalader, Eldreth	ŔB	1937-39
	HB	1962
Cahill, Edward		
Caldwell, Kenneth	RB	1937-38
Caldwell, Ronnie	WR	1985-87
Caldwell, William	T/E	1907-09
	DE	1975-76
Calovich, Jerome Calovich, John Campbell, Jewell Campfield, William		1977-78
Calovicii, Joiiii	LB	
Campbell, Jewell	E	1931-32
Campfield, William	RB	1974-77
Cannady, Walter	FB	1936-37
Cannon John	DL	2004
Cannon, John Cantrell, Garland		1944
Cantrell, Garland	G	
Cantrell, Ryan	OL	2005, 07-08
Capers, Wayne	E	1979-82
Capra, Sal	OL	2008-10
Carbonell, Napoleon (Monte)	LB	1977-79
Carlson, John	C/T	1907-09
Carlson, Scott	DE	1985-86
Carmichael, Mark	DE	1968-69
Carnes lustin	LS	2010-12
Carrier, Larry	RB	1957
Carcon Dohort		
Carson, Robert	RB	1943
Carter, Andre	WR	1993-96
Carter, Kareem	DE	1998-99
Case, Erwin	Ē	1890
Casov Charles	ĽB	1977-79
Casey, Charles		
Casey, Charles Casey, Jared	TE	2021-22
Casey, Joseph	RB	1917
Cashell, Fox	QB	1950
Casini, Ernest	G/Ē	1931-33
Caston, Hanson	LB	1997-98
	G	
Catlin, Harley	U	1962-64
Caudle, Nick	S	2018-19
Cave, Reece	Ť	1922
Cerne, Mike	DB/RB	1970-72
Cernech, Kyle	TE	2002
	Ğ	1984
Certain, Doug Chaffez, Alex	PK	
Clidilez, Alex		1991
Champlin, Alfred (Capt.)	T/RB	1890-93
Chandler, Derrick	OT	1994-95, 97
Chandler, Dwayne	TE	1990-93
	CB	1990-93 2016-17, 19 1996-99
Chandler, Julian Chandler, Mike	WR	1006-00
Zandia: Tan		1930-33
Chandler, Troy	OT	1993-94
Channel, Lawrence	G	1945
Charlot, Daylon	WR/S	2017-19
Chappell, Walter	RB	1903-04
Chase, M. Daniel	ć	1943-45
Charry Hanny	·	1918
Cherry, Henry	DO:	
Chestnut, William	RB	1943
Childs, Henri	RB	1998-99
Childs, Robert (Capt.)	T/G	1969-71
Chiles, Marshell	RB	2001
Chitwood, Russell	Ē	1937-39
	±7:	1000 00
Christensen, Keith	T/E	1966-68
Christian, Brian	DE	1990-92
Chun, Michael		1965
Church, Basil	T/G	1919
Cierney, George	r	
Cindrich, Frank	C	1939
Claihourne Ronald D	RB	1939 1951-53
Clark Malik	RB T	1939 1951-53
Clair, Plair	RB T	1939 1951-53 1956-58
Claucon Mila	RB T OL	1939 1951-53 1956-58 2016-17, 19
Clawson, Milo	RB T OL	1939 1951-53 1956-58 2016-17, 19 1932-34
Clawson, Milo Clayton, Rick	RB T OL T LB	1939 1951-53 1956-58 2016-17, 19 1932-34 1985-88
Clawson, Milo Clayton, Rick Cleavenger, Hal	RB T OL T LB RB	1939 1951-53 1956-58 2016-17, 19 1932-34 1985-88 1950-52
Clawson, Milo Clayton, Rick Cleavenger, Hal Clemente, Michael	RB T OL T LB RB G	1939 1951-53 1956-58 2016-17, 19 1932-34 1985-88 1950-52
Clawson, Milo Clayton, Rick Cleavenger, Hal Clemente, Michael Clinton, Kevin	RB T OL T LB RB G	1939 1951-53 1956-58 2016-17, 19 1932-34 1985-88 1950-52 1974
Clawson, Milo Clayton, Rick Cleavenger, Hal Clemente, Michael Clinton, Kevin	RB T OL T LB RB G QB	1939 1951-53 1956-58 2016-17, 19 1932-34 1985-88 1950-52 1974
Clawson, Milo Clayton, Rick Cleavenger, Hal Clemente, Michael Clinton, Kevin Clothier, Gary	RB T OL T LB RB G QB	1939 1951-53 1956-58 2016-17, 19 1932-34 1985-88 1950-52 1974 1978-79
Clawson, Milo Clayton, Rick Cleavenger, Hal Clemente, Michael Clinton, Kevin Clothier, Gary Clothier, Marvin	RB T OL T LB RB G G G G	1939 1951-53 1956-58 2016-17, 19 1932-34 1985-88 1950-52 1974 1978-79 1958 1961-62
Clawson, Milo Clayton, Rick Cleavenger, Hal Clemente, Michael Clinton, Kevin Clothier, Gary Clothier, Marvin Cloud, Wade	TRB T OL T LB RB G G G G T G G G T T T T T T T T T T T	1939 1951-53 1956-58 2016-17, 19 1932-34 1985-88 1950-52 1978-79 1958 1961-62 1925-26
Clawson, Milo Clayton, Rick Cleavenger, Hal Clemente, Michael Clinton, Kevin Clothier, Gary Clothier, Marvin Cloud, Wade Coan, Elroy (Bert)	RB T OL T LB RB G G G G G G RB RB G RB	1939 1951-53 1956-58 2016-17, 19 1932-34 1985-88 1950-52 1974 1978-79 1958 1961-62
Clawson, Milo Clayton, Rick Cleavenger, Hal Clemente, Michael Clinton, Kevin Clothier, Gary Clothier, Marvin Cloud, Wade Coan, Elroy (Bert) Cochran, Allen	RB T OL T LB RB G G G G G T G RB G G RB G G G G G G G G G G G T G G G G G G G	1939 1951-53 1956-58 2016-17, 19 1932-34 1985-88 1950-52 1978-79 1958-79 1958-1961-62 1925-26 1961-1927-79
Clawson, Milo Clayton, Rick Cleaveriger, Hal Clemente, Michael Clinton, Kevin Clothier, Gary Clothier, Gary Clothier, Marvin Cloud, Wade Coan, Elroy (Bert) Cochran, Allen Coelliner, Chad	RB T OL T LB RB G G G G G G F RB G G G G F RB G G G G G RB RB E G RB RB G G G G RB RB RB E G RB RB E G RB RB E G RB RB E G RB E RB E	1939 1951-53 1956-58 2016-17, 19 1932-34 1985-88 1950-52 1974 1978-79 1958 1961-62 1925-26 1927-29
Clawson, Milo Clayton, Rick Cleavenger, Hal Clemente, Michael Clinton, Kevin Clothier, Gary Clothier, Gary Clothier, Marvin Cloud, Wade Coan, Elroy (Bert) Cochran, Allen Coelliner, Chad	RB T OL T LB RB G G G G G/T G G RB E	1939 1951-53 1956-58 2016-17, 19 1932-34 1985-88 1950-52 1974-1978-79 1958 1961-62 1925-26 1961-997-29 1926-99
Clawson, Milo Clayton, Rick Cleavenger, Hal Clemente, Michael Clinton, Kevin Clothier, Gary Clothier, Gary Clothier, Marvin Cloth, Marvin Cod, Wade Coan, Elroy (Bert) Cochran, Allen Cofeller, Chad Coffield, Ocasio	RB T OL T LB RB G G G G G/T G G RB E WR DB	1939 1951-53 1956-58 2016-17, 19 1932-34 1985-88 1950-52 1974 1978-79 1958 1961-62 1925-26 1961 1927-29 1996-99
Clawson, Milo Clayton, Rick Cleavenger, Hal Clemente, Michael Clinton, Kevin Clothier, Gary Clothier, Gary Clothier, Marvin Cloud, Wade Coan, Elroy (Bert) Cochran, Allen Coelliner, Chad Coffield, Ocasio Coghill, Robert	RB T OL T LB RB G G G/T G RR RB E WR DB	1939 1951-53 1956-58 2016-17, 19 1932-34 1985-88 1950-52 1978-79 1958 1961-62 1925-26 1927-29 1996-99 1998-99
Clawson, Milo Clayton, Rick Cleavenger, Hal Clemente, Michael Clinton, Kevin Clothier, Gary Clothier, Marvin Clothier, Marvin Clothier, Marvin Code, Elroy (Bert) Cochran, Allen Cochran, Allen Cofellier, Chad Coffeld, Ocasio Coghill, Robert Cohn, David	C R B T OL T T OL T OL T OL T OL T OL T OL	1939 1951-53 1956-58 2016-17, 19 1932-34 1965-88 1950-52 1974-1958-79 1958-1961-62 1927-29 1968-99 1998-99 1998-99 1920-21
Clawson, Milo Clayton, Rick Cleavenger, Hal Clemente, Michael Clinton, Kevin Clothier, Gary Clothier, Gary Clothier, Marvin Clothier, Marvin Cloud, Wade Coan, Elroy (Bert) Gochran, Allen Coffiner, Chad Coffield, Ocasio Goghill, Robert Cohn, David Cohn, David Cohn, Julius	TRB T T OOL T LB RB G G G G G G G F F B F F B F F B F F B F T T T G F F B T T T G F F B T T T G G G G G G G G G G G G G G G G	1939 1951-33 1956-58 2016-17, 19 1952-34 1958-58 1950-52 1974 1978-79 1958-79 1961-62 1957-79 1998-99 1920-21 1988-99
Clawson, Milo Clayton, Rick Cleavenger, Hal Clemente, Michael Clinton, Kevin Clothier, Gary Clothier, Gary Clothier, Gary Clothier, Marvin Cloud, Wade Coan, Elroy (Bert) Cochran, Allen Coelliner, Chad Coffeld, Ocasio Coghill, Robert Cohn, David Cohn, Julius Coke, Dan	CRB T T OIL T LB RRB G G G G G G T C G RRB E E F B T T T T T T T T T T T T T T T T T T	1939 1951-53 1956-58 2016-17.19 1932-34 1958-58 1950-52 1978-79 1958 1961-62 1952-26 1961-1972-29 1998-99 1998-99 1998-99 1998-99 1998-99
Clawson, Milo Clayton, Rick Cleavenger, Hal Clemente, Michael Clinton, Kevin Clothier, Gary Clothier, Gary Clothier, Marvin Cloth, Made Coan, Elroy (Bert) Gockinan, Allen Coelliner, Chad Coffield, Ocasio Coghill, Robert Cohn, David Cohn, Julius Coke, Dan Coker, Tony	C R B T T T T T T T T T T T T T T T T T T	1939 1951-53 1956-58 2016-1719 1952-34 1985-88 1950-52 1978-79 1958-79 1958-79 1957-79 1958-79 1957-79 1958-79 1958-79 1958-79 1958-79 1958-79 1958-79 1958-79 1958-79 1958-79 1958-79 1958-79 1958-79 1958-79 1958-79 1958-79 1958-79 1958-79 1958-79 1958-79 1958-79 1958-79 1958-79 1958-79 1958-79 1958-79 1958-79 1958-79 1958-79 1958-79 1958-79 1958-79 1958-79 1958-79 1958-79 1958-79 1958-79 1958-79 1958-79 1958-79 1958-79 1958-79 1958-79 1958-79 1958-79 1958-79 1958-79 1958-79 1958-79 1958-79 1958-79 1958-79 1958-79 1958-79 1958-79 1958-79 1958-79 1958-79 1958-79 1958-79 1958-79 1958-79 1958-79 1958-79 1958-79 1958-79 1958-79 1958-79 1958-79 1958-79 1958-79 1958-79 1958-79 1958-79 1958-79 1958-79 1958-79 1958-79 1958-79 1958-79 1958-79 1958-79 1958-79 1958-79 1958-79 1958-79 1958-79 1958-79 1958-79 1958-79 1958-79 1958-79 1958-79 1958-79 1958-79 1958-79 1958-79 1958-79 1958-79 1958-79 1958-79 1958-79 1958-79 1958-79 1958-79 1958-79 1958-79 1958-79 1958-79 1958-79 1958-79 1958-79 1958-79 1958-79 1958-79 1958-79 1958-79 1958-79 1958-79 1958-79 1958-79 1958-79 1958-79 1958-79 1958-79 1958-79 1958-79 1958-79 1958-79 1958-79 1958-79 1958-79 1958-79 1958-79 1958-79 1958-79 1958-79 1958-79 1958-79 1958-79 1958-79 1958-79 1958-79 1958-79 1958-79 1958-79 1958-79 1958-79 1958-79 1958-79 1958-79 1958-79 1958-79 1958-79 1958-79 1958-79 1958-79 1958-79 1958-79 1958-79 1958-79 1958-79 1958-79 1958-79 1958-79 1958-79 1958-79 1958-79 1958-79 1958-79 1958-79 1958-79 1958-79 1958-79 1958-79 1958-79 1958-79 1958-79 1958-79 1958-79 1958-79 1958-79 1958-79 1958-79 1958-79 1958-79 1958-79 1958-79 1958-79 1958-79 1958-79 1958-79 1958-79 1958-79 1958-79 1958-79 1958-79 1958-79 1958-79 1958-79 1958-79 1958-79 1958-79 1958-79 1958-79 1958-79 1958-79 1958-79 1958-79 1958-79 1958-79 1958-79 1958-79 1958-79 1958-79 1958-79 1958-79 1958-79 1958-79 1958-79 1958-79 1958-79 1958-79 1958-79 1958-79 1958-79 1958-79 1958-79 1958-79 1958-79 1958-79 1958-79 1958-79 1958-79 1958-79 1958-79 1958-79 1958-79 1958-79 1958-79 1958-79 1958-79 1958-79 1958-79
Clawson, Milo Clayton, Rick Cleavenger, Hal Clemente, Michael Clinton, Kevin Clothier, Gary Clothier, Marvin Clothier, Marvin Cloud, Wade Coan, Elroy (Bert) Cochran, Allen Coelliner, Chad Coffeld, Ocasio Cophill, Robert Cohn, David Cohn, Julius Coke, Dan Goker, Tony Clementer Condition	C R R R R R R R R R R R R E F WR D B R R R R R R R E F WR D B C R R R R R R R R R R R R R R R R R R	1939 1951-53 1956-58 2016-17.19 1932-34 1985-38 1950-52 1958-79 1958 1961-62 1925-26 1991-1997-29 1998-99 1998-99 1998-99 1998-90 1998-90 1998-90 1998-90 1998-90 1998-90 1998-90 1998-90 1998-90 1998-90 1998-90 1998-90 1998-90 1998-90 1998-90 1998-90 1998-90 1998-90 1998-90 1998-90 1998-90 1998-90 1998-90 1998-90 1998-90 1998-90 1998-90 1998-90 1998-90 1998-90 1998-90 1998-90 1998-90 1998-90 1998-90 1998-90 1998-90 1998-90 1998-90 1998-90 1998-90 1998-90 1998-90 1998-90 1998-90 1998-90 1998-90 1998-90 1998-90 1998-90 1998-90 1998-90 1998-90 1998-90 1998-90 1998-90 1998-90 1998-90 1998-90 1998-90 1998-90 1998-90 1998-90 1998-90 1998-90 1998-90 1998-90 1998-90 1998-90 1998-90 1998-90 1998-90 1998-90 1998-90 1998-90 1998-90 1998-90 1998-90 1998-90 1998-90 1998-90 1998-90 1998-90 1998-90 1998-90 1998-90 1998-90 1998-90 1998-90 1998-90 1998-90 1998-90 1998-90 1998-90 1998-90 1998-90 1998-90 1998-90 1998-90 1998-90 1998-90 1998-90 1998-90 1998-90 1998-90 1998-90 1998-90 1998-90 1998-90 1998-90 1998-90 1998-90 1998-90 1998-90 1998-90 1998-90 1998-90 1998-90 1998-90 1998-90 1998-90 1998-90 1998-90 1998-90 1998-90 1998-90 1998-90 1998-90 1998-90 1998-90 1998-90 1998-90 1998-90 1998-90 1998-90 1998-90 1998-90 1998-90 1998-90 1998-90 1998-90 1998-90 1998-90 1998-90 1998-90 1998-90 1998-90 1998-90 1998-90 1998-90 1998-90 1998-90 1998-90 1998-90 1998-90 1998-90 1998-90 1998-90 1998-90 1998-90 1998-90 1998-90 1998-90 1998-90 1998-90 1998-90 1998-90 1998-90 1998-90 1998-90 1998-90 1998-90 1998-90 1998-90 1998-90 1998-90 1998-90 1998-90 1998-90 1998-90 1998-90 1998-90 1998-90 1998-90 1998-90 1998-90 1998-90 1998-90 1998-90 1998-90 1998-90 1998-90 1998-90 1998-90 1998-90 1998-90 1998-90 1998-90 1998-90 1998-90 1998-90 1998-90 1998-90 1998-90 1998-90 1998-90 1998-90 1998-90 1998-90 1998-90 1998-90 1998-90 1998-90 1998-90 1998-90 1998-90 1998-90 1998-90 1998-90 1998-90 1998-90 1998-90 1998-90 1998-90 1998-90 1998-90 1998-90 1998-90 1998-90 1998-90 1998-90 1998-90 1998-90 1998-90 1998-90 1998-90 1998-90 1998-90 1998-90 1998-90 1998
Clawson, Milo Clayton, Rick Cleavenger, Hal Clemente, Michael Clinton, Kevin Clothier, Gary Clothier, Gary Clothier, Marvin Clothier, Marvin Clothier, Marvin Clothier, Marvin Clothier, Marvin Clothier, Marvin Codelliner, Chad Cochina, Allen Cochina, Allen Cochini, Robert Codhin, David Cohn, David Cohn, David Cohe, Dan Coker, Tony Collenn, Clint Cocker, Tony Collenn, Clint	C R R R T T C T C R R R R R R R R R R R	1939 1951-53 2016-712 1955-54 1957-34 1985-88 1950-52 1974-74 1978-79 1958-79 1955-26 1961-62 1967-29 1968-99 1970-71 1968-99 1970-71 1968-99 1970-71 1968-71 1968-71 1968-71 2000-03
Clawson, Milo Clayton, Rick Cleavenger, Hal Clemente, Michael Clinton, Kevin Clothier, Gary Clothier, Marvin Clothier, Marvin Cloud, Wade Coan, Elroy (Bert) Cochran, Allen Coelliner, Chad Coffred, Ocasio Coghill, Robert Cohn, Julius Coke, Dan Coker, Tony Colburn, Clint Cole, Bill	C R B B T T C C C C C C C C C C C C C C C C	1939 1951-53 1956-58 2016-17.19 1932-34 1985-88 1950-52 1974-1958 1958-79 1958-79 1958-79 1958-79 1958-79 1958-79 1958-79 1958-79 1958-79 1958-79 1958-79 1958-79 1958-79 1958-79 1958-79 1958-79 1958-79 1958-79 1958-79 1958-79 1958-79 1958-79 1958-79 1958-79 1958-79 1958-79 1958-79 1958-79 1958-79 1958-79 1958-79 1958-79 1958-79 1958-79 1958-79 1958-79 1958-79 1958-79 1958-79 1958-79 1958-79 1958-79 1958-79 1958-79 1958-79 1958-79 1958-79 1958-79 1958-79 1958-79 1958-79 1958-79 1958-79 1958-79 1958-79 1958-79 1958-79 1958-79 1958-79 1958-79 1958-79 1958-79 1958-79 1958-79 1958-79 1958-79 1958-79 1958-79 1958-79 1958-79 1958-79 1958-79 1958-79 1958-79 1958-79 1958-79 1958-79 1958-79 1958-79 1958-79 1958-79 1958-79 1958-79 1958-79 1958-79 1958-79 1958-79 1958-79 1958-79 1958-79 1958-79 1958-79 1958-79 1958-79 1958-79 1958-79 1958-79 1958-79 1958-79 1958-79 1958-79 1958-79 1958-79 1958-79 1958-79 1958-79 1958-79 1958-79 1958-79 1958-79 1958-79 1958-79 1958-79 1958-79 1958-79 1958-79 1958-79 1958-79 1958-79 1958-79 1958-79 1958-79 1958-79 1958-79 1958-79 1958-79 1958-79 1958-79 1958-79 1958-79 1958-79 1958-79 1958-79 1958-79 1958-79 1958-79 1958-79 1958-79 1958-79 1958-79 1958-79 1958-79 1958-79 1958-79 1958-79 1958-79 1958-79 1958-79 1958-79 1958-79 1958-79 1958-79 1958-79 1958-79 1958-79 1958-79 1958-79 1958-79 1958-79 1958-79 1958-79 1958-79 1958-79 1958-79 1958-79 1958-79 1958-79 1958-79 1958-79 1958-79 1958-79 1958-79 1958-79 1958-79 1958-79 1958-79 1958-79 1958-79 1958-79 1958-79 1958-79 1958-79 1958-79 1958-79 1958-79 1958-79 1958-79 1958-79 1958-79 1958-79 1958-79 1958-79 1958-79 1958-79 1958-79 1958-79 1958-79 1958-79 1958-79 1958-79 1958-79 1958-79 1958-79 1958-79 1958-79 1958-79 1958-79 1958-79 1958-79 1958-79 1958-79 1958-79 1958-79 1958-79 1958-79 1958-79 1958-79 1958-79 1958-79 1958-79 1958-79 1958-79 1958-79 1958-79 1958-79 1958-79 1958-79 1958-79 1958-79 1958-79 1958-79 1958-79 1958-79 1958-79 1958-79 1958-79 1958-79 1958-79 1958-79 1958-79 1958-79 1958-79 1958-79 1958-79 1958-79 1958-79 1958-79 1958
Clawson, Milo Clayton, Rick Cleavenger, Hal Clemente, Michael Cliemente, Michael Clinton, Kevin Clothier, Gary Clothier, Gary Clothier, Marvin Clothier, Marvin Clothier, Marvin Cood, Wade Coan, Elroy (Bert) Cochran, Allen Cocliner, Chad Coffeld, Ocasio Coghill, Robert Cohn, David Cohn, Julius Coke, Dan Coker, Tony Collourn, Clint Cole, Bill Cole, Bill Cole Ill, Codey	CRB T T OL T LB RB G G G G G G G F RB E T T G G G G F RB E T G G G G F RB E T G G G G F RB E D D D D D D D D D D D D D D D D D D	1939 1951-53 1956-58 2016-17.19 1932-34 1985-88 1950-52 1974 1978-79 1958-79 1958-79 1996-199 1998-99 1920-19 1998-99 1920-19 1998-99 1920-19 1998-99 1920-19 1998-99
Clawson, Milo Clayton, Rick Cleavenger, Hal Clemente, Michael Clinton, Kevin Clothier, Gary Clothier, Gary Clothier, Marvin Cloud, Wade Coan, Elroy (Bert) Cochran, Allen Coelliner, Chad Cofferd, Ocasio Coghill, Robert Cohn, David Cohe, Dan Coker, Yony Color, Clint Cole, Bill Cole (Fig (Capt.)	C R B B T T C I B C R B C G C G G G G G G G G G G G G G G G G	1939 1951-53 1956-58 2016-17.19 1932-34 1985-88 1950-52 1974-1978-79 1958-9 1966-9 1966-9 1968-9 1968-9 1900-03 2002-04 1983 1964 2010-102
Clawson, Milo Clayton, Rick Cleavenger, Hal Clemente, Michael Cliemente, Michael Clinton, Kevin Clothier, Gary Clothier, Gary Clothier, Marvin Clothier, Marvin Clothier, Marvin Clothier, Marvin Codellier, Cleave Coan, Elroy (Bert) Cochran, Allen Cocllier, Chad Coffeld, Ocasio Coghill, Robert Cohn, David Cohn, Julius Coke, Dan Coke, Tony Colburn, Clint Cole, Bill Cole, Greg (Capt.) Cole, Greg (Capt.) Cole, Steve	CRB T T OL T LB RB G G G G G G F RB G G G T T C RB G G T C RB G G T C RB G G T C RB G C RB G C RB C RB C RB C RB C RB	1939 1951-53 1956-58 2016-17,19 1932-34 1985-88 1950-52 1974-9 1978-9 1958-195-26 1996-19 1927-9 1998-9 1998-9 1998-9 1998-9 1998-9 1998-9 1998-9 1998-9 1998-9 1998-9 1998-9 1998-9 1998-9 1998-9 1998-9 1998-9 1998-9 1998-9 1998-9 1998-9 1998-9 1998-9 1998-9 1998-9 1998-9 1998-9 1998-9 1998-9 1998-9 1998-9 1998-9 1998-9 1998-9 1998-9 1998-9 1998-9 1998-9 1998-9 1998-9 1998-9 1998-9 1998-9 1998-9 1998-9 1998-9 1998-9 1998-9 1998-9 1998-9 1998-9 1998-9 1998-9 1998-9 1998-9 1998-9 1998-9 1998-9 1998-9 1998-9 1998-9 1998-9 1998-9 1998-9 1998-9 1998-9 1998-9 1998-9 1998-9 1998-9 1998-9 1998-9 1998-9 1998-9 1998-9 1998-9 1998-9 1998-9 1998-9 1998-9 1998-9 1998-9 1998-9 1998-9 1998-9 1998-9 1998-9 1998-9 1998-9 1998-9 1998-9 1998-9 1998-9 1998-9 1998-9 1998-9 1998-9 1998-9 1998-9 1998-9 1998-9 1998-9 1998-9 1998-9 1998-9 1998-9 1998-9 1998-9 1998-9 1998-9 1998-9 1998-9 1998-9 1998-9 1998-9 1998-9 1998-9 1998-9 1998-9 1998-9 1998-9 1998-9 1998-9 1998-9 1998-9 1998-9 1998-9 1998-9 1998-9 1998-9 1998-9 1998-9 1998-9 1998-9 1998-9 1998-9 1998-9 1998-9 1998-9 1998-9 1998-9 1998-9 1998-9 1998-9 1998-9 1998-9 1998-9 1998-9 1998-9 1998-9 1998-9 1998-9 1998-9 1998-9 1998-9 1998-9 1998-9 1998-9 1998-9 1998-9 1998-9 1998-9 1998-9 1998-9 1998-9 1998-9 1998-9 1998-9 1998-9 1998-9 1998-9 1998-9 1998-9 1998-9 1998-9 1998-9 1998-9 1998-9 1998-9 1998-9 1998-9 1998-9 1998-9 1998-9 1998-9 1998-9 1998-9 1998-9 1998-9 1998-9 1998-9 1998-9 1998-9 1998-9 1998-9 1998-9 1998-9 1998-9 1998-9 1998-9 1998-9 1998-9 1998-9 1998-9 1998-9 1998-9 1998-9 1998-9 1998-9 1998-9 1998-9 1998-9 1998-9 1998-9 1998-9 1998-9 1998-9 1998-9 1998-9 1998-9 1998-9 1998-9 1998-9 1998-9 1998-9 1998-9 1998-9 1998-9 1998-9 1998-9 1998-9 1998-9 1998-9 1998-9 1998-9 1998-9 1998-9 1998-9 1998-9 1998-9 1998-9 1998-9 1998-9 1998-9 1998-9 1998-9 1998-9 1998-9 1998-9 1998-9 1998-9 1998-9 1998-9 1998-9 1998-9 1998-9 1998-9 1998-9 1998-9 1998-9 1998-9 1998-9 1998-9 1998-9 1998-9 1998-9 1998-9 1998-9 1998-9 1998-9 1998-9 1998-9 1998-9 1998-9 1998-9 1998-9 1998-9 1998-9 1998-9 199
Clawson, Milo Clayton, Rick Cleavenger, Hal Clemente, Michael Cliemente, Michael Clinton, Kevin Clothier, Gary Clothier, Gary Clothier, Marvin Clothier, Marvin Clothier, Marvin Clothier, Marvin Cloud, Wade Coan, Elroy (Bert) Cochran, Allen Cochlent, Chad Coffield, Ocasio Coghill, Robert Cohn, David Cohn, Julius Coke, Dan Coker, Tony Colle III, Codey Cole (II, Codey Cole, Greg (Capt.) Cole, Steve Coleman Ben	C R B T T C T C T C T C T C T C T C T C T C	1939 1951-53 1956-58 2016-17.19 1932-34 1985-88 1950-52 1974-1978-79 1958-9 1961-62 1957-29 1998-99 1920-21 1988-99 1920-21 1988-96 2000-03 2002-04 2019-02 1984-99 1984-99 1984-99 1984-99 1984-99 1984-99 1984-99 1984-99 1984-99 1984-99 1984-99 1984-99 1984-99 1984-99 1984-99 1984-99 1984-99 1984-99 1984-99 1984-99 1984-99 1984-99 1984-99 1984-99 1984-99 1984-99 1984-99 1984-99 1984-99 1984-99 1984-99 1984-99 1984-99 1984-99 1984-99 1984-99 1984-99 1984-99 1984-99 1984-99 1984-99 1984-99 1984-99 1984-99 1984-99 1984-99 1984-99 1984-99 1984-99 1984-99 1984-99 1984-99 1984-99 1984-99 1984-99 1984-99 1984-99 1984-99 1984-99 1984-99 1984-99 1984-99 1984-99 1984-99 1984-99 1984-99 1984-99 1984-99 1984-99 1984-99 1984-99 1984-99 1984-99 1984-99 1984-99 1984-99 1984-99 1984-99 1984-99 1984-99 1984-99 1984-99 1984-99 1984-99 1984-99 1984-99 1984-99 1984-99 1984-99 1984-99 1984-99 1984-99 1984-99 1984-99 1984-99 1984-99 1984-99 1984-99 1984-99 1984-99 1984-99 1984-99 1984-99 1984-99 1984-99 1984-99 1984-99 1984-99 1984-99 1984-99 1984-99 1984-99 1984-99 1984-99 1984-99 1984-99 1984-99 1984-99 1984-99 1984-99 1984-99 1984-99 1984-99 1984-99 1984-99 1984-99 1984-99 1984-99 1984-99 1984-99 1984-99 1984-99 1984-99 1984-99 1984-99 1984-99 1984-99 1984-99 1984-99 1984-99 1984-99 1984-99 1984-99 1984-99 1984-99 1984-99 1984-99 1984-99 1984-99 1984-99 1984-99 1984-99 1984-99 1984-99 1984-99 1984-99 1984-99 1984-99 1984-99 1984-99 1984-99 1984-99 1984-99 1984-99 1984-99 1984-99 1984-99 1984-99 1984-99 1984-99 1984-99 1984-99 1984-99 1984-99 1984-99 1984-99 1984-99 1984-99 1984-99 1984-99 1984-99 1984-99 1984-99 1984-99 1984-99 1984-99 1984-99 1984-99 1984-99 1984-99 1984-99 1984-99 1984-99 1984-99 1984-99 1984-99 1984-99 1984-99 1984-99 1984-99 1984-99 1984-99 1984-99 1984-99 1984-99 1984-99 1984-99 1984-99 1984-99 1984-99 1984-99 1984-99 1984-99 1984-99 1984-99 1984-99 1984-99 1984-99 1984-99 1984-99 1984-99 1984-99 1984-99 1984-99 1984-99 1984-99 1984-99 1984-99 1984-99 1984-99 1984-99 1984-99 1984-99 1984-99 1984-99 1984-99 19
Clawson, Milo Clayton, Rick Cleavenger, Hal Clemente, Michael Cliemente, Michael Clinton, Kevin Clothier, Gary Clothier, Marvin Clothier, Marvin Clothier, Marvin Cobler, Marvin Cocklan, Allen Coelliner, Chad Cofrian, Allen Coelliner, Chad Coffield, Ocasio Coghill, Robert Cohn, David Cohn, Julius Coke, Dan Coker, Tony Colburn, Clint Cole, Bill Cole III, Codey Cole, Steve Coleman, Ben	C RB T T OL T LB RB G G G G G F F B F B F B F B F B F B F	1939 1951-53 1956-58 2016-17.19 1932-34 1985-88 1950-52 1956-52 1956-62 1957-62 1957-62 1957-63 1967-62 1967-62 1967-62 1967-63 1967-62 1967-63 1967-63 1967-63 1967-63 1967-63 1967-63 1967-63 1967-63 1967-63 1967-63 1967-63 1967-63 1967-63 1967-63 1967-63 1967-63 1967-63 1967-63 1967-63 1967-63 1967-63 1967-63 1967-63 1967-63 1967-63 1967-63 1967-63 1967-63 1967-63 1967-63 1967-63 1967-63 1967-63 1967-63 1967-63 1967-63 1967-63 1967-63 1967-63 1967-63 1967-63 1967-63 1967-63 1967-63 1967-63 1967-63 1967-63 1967-63 1967-63 1967-63 1967-63 1967-63 1967-63 1967-63 1967-63 1967-63 1967-63 1967-63 1967-63 1967-63 1967-63 1967-63 1967-63 1967-63 1967-63 1967-63 1967-63 1967-63 1967-63 1967-63 1967-63 1967-63 1967-63 1967-63 1967-63 1967-63 1967-63 1967-63 1967-63 1967-63 1967-63 1967-63 1967-63 1967-63 1967-63 1967-63 1967-63 1967-63 1967-63 1967-63 1967-63 1967-63 1967-63 1967-63 1967-63 1967-63 1967-63 1967-63 1967-63 1967-63 1967-63 1967-63 1967-63 1967-63 1967-63 1967-63 1967-63 1967-63 1967-63 1967-63 1967-63 1967-63 1967-63 1967-63 1967-63 1967-63 1967-63 1967-63 1967-63 1967-63 1967-63 1967-63 1967-63 1967-63 1967-63 1967-63 1967-63 1967-63 1967-63 1967-63 1967-63 1967-63 1967-63 1967-63 1967-63 1967-63 1967-63 1967-63 1967-63 1967-63 1967-63 1967-63 1967-63 1967-63 1967-63 1967-63 1967-63 1967-63 1967-63 1967-63 1967-63 1967-63 1967-63 1967-63 1967-63 1967-63 1967-63 1967-63 1967-63 1967-63 1967-63 1967-63 1967-63 1967-63 1967-63 1967-63 1967-63 1967-63 1967-63 1967-63 1967-63 1967-63 1967-63 1967-63 1967-63 1967-63 1967-63 1967-63 1967-63 1967-63 1967-63 1967-63 1967-63 1967-63 1967-63 1967-63 1967-63 1967-63 1967-63 1967-63 1967-63 1967-63 1967-63 1967-63 1967-63 1967-63 1967-63 1967-63 1967-63 1967-63 1967-63 1967-63 1967-63 1967-63 1967-63 1967-63 1967-63 1967-63 1967-63 1967-63 1967-63 1967-63 1967-63 1967-63 1967-63 1967-63 1967-63 1967-63 1967-63 1967-63 1967-63 1967-63 1967-63 1967-63 1967-63 1967-63 1967-63 1967-63 1967-63 1967-63 1967-63 1967-63 1967-63 1967-63 1967-63 1967-63 1967-63 1967-63 1967-6
Clawson, Milo Clayton, Rick Cleaveriger, Hal Clemente, Michael Clinton, Kevin Clothier, Gary Clothier, Gary Clothier, Marvin Clothier, Marvin Clothier, Marvin Clothier, Marvin Clothier, Marvin Clothier, Marvin Cochran, Allen Cochran, Allen Cochran, Allen Cochliner, Chad Coffield, Ocasio Coghill, Robert Cohn, David Cohn, Julius Coke, Dan Coker, Tony Colburn, Clint Cole, Bill Code, Greg (Capt.) Cole, Steve Coleman, Ben Coleman, Gerran (Capt.)	C R B T T C T C T C T C T C T C T C T C T C	1939 1951-53 1956-58 2016-171 1982-88 1950-52 1974-79 1958-79 1958-79 1957-79 1958-79 1957-79 1958-79 1957-79 1958-79 1958-79 1958-79 1958-79 1958-79 1958-79 1958-79 1958-79 1958-79 1958-79 1958-79 1958-79 1958-79 1958-79 1958-79 1958-79 1958-79 1958-79 1958-79 1958-79 1958-79 1958-79 1958-79 1958-79 1958-79 1958-79 1958-79 1958-79 1958-79 1958-79 1958-79 1958-79 1958-79 1958-79 1958-79 1958-79 1958-79 1958-79 1958-79 1958-79 1958-79 1958-79 1958-79 1958-79 1958-79 1958-79 1958-79 1958-79 1958-79 1958-79 1958-79 1958-79 1958-79 1958-79 1958-79 1958-79 1958-79 1958-79 1958-79 1958-79 1958-79 1958-79 1958-79 1958-79 1958-79 1958-79 1958-79 1958-79 1958-79 1958-79 1958-79 1958-79 1958-79 1958-79 1958-79 1958-79 1958-79 1958-79 1958-79 1958-79 1958-79 1958-79 1958-79 1958-79 1958-79 1958-79 1958-79 1958-79 1958-79 1958-79 1958-79 1958-79 1958-79 1958-79 1958-79 1958-79 1958-79 1958-79 1958-79 1958-79 1958-79 1958-79 1958-79 1958-79 1958-79 1958-79 1958-79 1958-79 1958-79 1958-79 1958-79 1958-79 1958-79 1958-79 1958-79 1958-79 1958-79 1958-79 1958-79 1958-79 1958-79 1958-79 1958-79 1958-79 1958-79 1958-79 1958-79 1958-79 1958-79 1958-79 1958-79 1958-79 1958-79 1958-79 1958-79 1958-79 1958-79 1958-79 1958-79 1958-79 1958-79 1958-79 1958-79 1958-79 1958-79 1958-79 1958-79 1958-79 1958-79 1958-79 1958-79 1958-79 1958-79 1958-79 1958-79 1958-79 1958-79 1958-79 1958-79 1958-79 1958-79 1958-79 1958-79 1958-79 1958-79 1958-79 1958-79 1958-79 1958-79 1958-79 1958-79 1958-79 1958-79 1958-79 1958-79 1958-79 1958-79 1958-79 1958-79 1958-79 1958-79 1958-79 1958-79 1958-79 1958-79 1958-79 1958-79 1958-79 1958-79 1958-79 1958-79 1958-79 1958-79 1958-79 1958-79 1958-79 1958-79 1958-79 1958-79 1958-79 1958-79 1958-79 1958-79 1958-79 1958-79 1958-79 1958-79 1958-79 1958-79 1958-79 1958-79 1958-79 1958-79 1958-79 1958-79 1958-79 1958-79 1958-79 1958-79 1958-79 1958-79 1958-79 1958-79 1958-79 1958-79 1958-79 1958-79 1958-79 1958-79 1958-79 1958-79 1958-79 1958-79 1958-79 1958-79 1958-79 1958-79 1958-79 1958-79 1958-79 1958-79 1958-79
Clawson, Milo Clayton, Rick Cleavenger, Hal Clemente, Michael Cliemente, Michael Clinton, Kevin Clothier, Gary Clothier, Marvin Clothier, Marvin Cloud, Wade Coan, Elroy (Bert) Cochran, Allen Coelliner, Chad Coffeld, Ocasio Coghill, Robert Cohn, David Cohn, Julius Coke, Dan Coke, Tony Cole, Cong Cole, Cong Cole, Cong Cole, Cong Cole, Cong Cole, Steve Coleman, Bern Coleman, Gerran (Capt.) Coleman, Kenneth (Capt.)	C R B T T OU. T T LB R B T T OU. T T LB R B G G G G G G G G G G G G G G G G G	1939 1951-33 1956-58 2016-17.19 1932-34 1985-88 1950-52 1974-1958 1961-62 1925-26 1996-99 1925-29 1996-99 1998-99 1920-01 1998-36 1900-03 2002-04 1981-3 1984-2018-19 2018-19 2018-19 2018-19 2018-19 2018-19 2018-19 2018-19 2018-19 2018-19 2018-19 2018-19 2018-19 2018-19 2018-19 2018-19 2018-19 2018-19 2018-19 2018-19 2018-19 2018-19 2018-19 2018-19 2018-19 2018-19 2018-19 2018-19 2018-19 2018-19 2018-19 2018-19 2018-19 2018-19 2018-19 2018-19 2018-19 2018-19 2018-19 2018-19 2018-19 2018-19 2018-19 2018-19 2018-19 2018-19 2018-19 2018-19 2018-19 2018-19 2018-19 2018-19 2018-19 2018-19 2018-19 2018-19 2018-19 2018-19 2018-19 2018-19 2018-19 2018-19 2018-19 2018-19 2018-19 2018-19 2018-19 2018-19 2018-19 2018-19 2018-19 2018-19 2018-19 2018-19 2018-19 2018-19 2018-19 2018-19 2018-19 2018-19 2018-19 2018-19 2018-19 2018-19 2018-19 2018-19 2018-19 2018-19 2018-19 2018-19 2018-19 2018-19 2018-19 2018-19 2018-19 2018-19 2018-19 2018-19 2018-19 2018-19 2018-19 2018-19 2018-19 2018-19 2018-19 2018-19 2018-19 2018-19 2018-19 2018-19 2018-19 2018-19 2018-19 2018-19 2018-19 2018-19 2018-19 2018-19 2018-19 2018-19 2018-19 2018-19 2018-19 2018-19 2018-19 2018-19 2018-19 2018-19 2018-19 2018-19 2018-19 2018-19 2018-19 2018-19 2018-19 2018-19 2018-19 2018-19 2018-19 2018-19 2018-19 2018-19 2018-19 2018-19 2018-19 2018-19 2018-19 2018-19 2018-19 2018-19 2018-19 2018-19 2018-19 2018-19 2018-19 2018-19 2018-19 2018-19 2018-19 2018-19 2018-19 2018-19 2018-19 2018-19 2018-19 2018-19 2018-19 2018-19 2018-19 2018-19 2018-19 2018-19 2018-19 2018-19 2018-19 2018-19 2018-19 2018-19 2018-19 2018-19 2018-19 2018-19 2018-19 2018-19 2018-19 2018-19 2018-19 2018-19 2018-19 2018-19 2018-19 2018-19 2018-19 2018-19 2018-19 2018-19 2018-19 2018-19 2018-19 2018-19 2018-19 2018-19 2018-19 2018-19 2018-19 2018-19 2018-19 2018-19 2018-19 2018-19 2018-19 2018-19 2018-19 2018-19 2018-19 2018-19 2018-19 2018-19 2018-19 2018-19 2018-19 2018-19 2018-19 2018-19 2018-19 2018-19 2018-19 2018-19 2018-19 2018-19 2018-19 2018-19 2018-19 2018-19 2018-19 2018-19
Chun, Michael Churh, Basil Churh, Basil Cierney, George Cindrich, Frank Claibourne, Ronald R. Claibourne, Ronald R. Claibourne, Ronald R. Clawson, Milo Clavson, Milo Clavson, Milo Clemente, Michael Cliemente, Marvin Clothier, Gary Clothier, Gary Clothier, Marvin Cloud, Wade Coan, Elroy (Bert) Cochran, Allen Coelliaer, Chad Coelliaer, Chad Coffeld, Ocasio Coghill, Robert Cohin, David Cohin, Julius Coke, Dan Goker, Tony Cole, Steve Colemin, Clint Cole, Steve Colemin, Ben Coelmin, Gerran (Capt.) Coleman, Kenneth (Capt.) Coleman, Reinneth (Capt.) Coleman, Reineth (Capt.) Coleman, Reineth (Capt.) Coleman, Reineth (Capt.) Coleman, Reineth (Capt.)	C R B T T C C C C C C C C C C C C C C C C C	1939 1951-53 2016-1719 1982-88 1985-88 1985-89 1985-89 1986-62 1927-29 1998-99 1927-29 1998-99 1920-21 1988-99 1920-21 1988-99 1944 2016-19 2001-02 1988-86 2002-03 1998-99 1944 2016-19 2016-02

Coleman, William	C	1890-93
Collard, Case	WR	2002
Collier, Verne		1923
Collins, Anthony	ŌΤ	2005-07
Collins, John	G/T	1960-62
Collins, Milford	FB	1945
Colovich, Jerome	DE	1975-78
Colter, Jeffrey	ĎB	1981-83
Como, Paul	<u>DE</u>	2005-06
Conley, Stephen	RB	1969-71
Conn, Robert	RB	1953-54
Conner, Larry	DL	1982-83
Connors, Patrick	LS	1980-81, 83-84
Conroy, Charles	QB	1945
Converse, Kent	G/C	1961-62
Conway, Seth	····WR	2015
Cook, Bilal	ĎΒ	1996, 1999-2000
Cook, Thornton	T	1890
Cook, William		1897
Cooke, Chester	ŔB	1902-03
Coolidge, James	RB/E	1911-12, 14
Cooper, Charles	RB	1982-83
Cooper, Gary	LB/G	1969-71
Cooper, Howard	RB	1927-28
Corbett, Michael	Ť	1970
Cornish, Jon	RB	2002-06
Coulter, Charles	····T	1925
Cowan, Hector		1893-95
Cowell, William	····T	1910
Cox, Forrest	RB	1928-30
Cox, Jake	ÖL	2005-06
Cox, Monte	FB	1950
Cox, Taylor	RB	2012, 2015
Cozart, Montell (Capt.)	QB	2013-16
Cozzens, Monte	FB	1989-92
Cramer, Wesley	···ˈĒ/T····	1926-27
Crandall, David	RB	1962-64
Crank, William	QB	1958-60
Crawford, Jocques	RB	2008
Crawford, Joe	G	1941-42, 46-47
Crawley, Darious	WR	2014-15
Crist, Dayne	QB	2012
Criswell, Kirby	E/T	1977-79
Cromwell, Nolan (Capt.)	QB	1973-76
Crooks, John		1896
Crossman, Dan	DB	1985
Crowell, George (Capt.)	T	1906-08
Crowell, Ward	····Ġ	1938-40
Cowell, Walu		
Culp, John	DE	2000
Cummings, Michael	QB	2012, 14-15
Curry, Dustin	FB	1997-98
Curry, Reggie	DE	2002-03
D		

Curry, Reggie	DE	2002-03
D		
Dahl, Grant	G/T	1066 69-60
Dahlene, Oscar	ER	1966, 68-69
Dahlin, Gary		1964
Daigenault, Charles	E E	1944
Dambach, Travis	<u>p</u> Г	2003-06
Damiani, Tony	OL OL	2002
Dangerfield, Deron	S	2013
Dangerneid, Deron	gB	2020-22
Daniels, Jalon Daniels, James	FB	1911-12
Daniels, James	В	1944
Dannenberg, Kenneth		
Darton, Matt	OL.	2005, 07-08
Davenport, Gary	DE/LB	1969-70
David, James	ĎΒ	1973
David, Richard		1959-61
Davidson, Alan	G	1921-23
Davidson, Ellis	Ç	1909-11
Davidson, Lewis	C	1924-26
Davies, Charles		1904
Davies, John		1904
Davis, Anthony	CB	2008-11
Davis, Ben		1910-11
Davis, Charles	DB	1993-95
Davis, Deelsaac	DΤ	2016-17
Davis, Don	OLB	1991-94
Davis, Donald	QB	1963, 65
Davis, Greg	FB	1997
Davis, Jim		1984-87
Davis, Lee	G	1929-30
Davis, Ronnie	CB	2014
Davis, Timothy	ŔB	1979, 82
Davis, Van	QB	1993-94
Davison, Andrew	DB	1998-2001
Davison, William	Ğ	1920
Dawson, Hilton	ĽB	1979-80
Day, Dudley	G	1944-45
DeBey, Albert	G	1963
DeBose, Zion	DE	2022
Decker, William	ØB	1934-35
Dedeaux, Bradley	ŢĖ	2007-10
Deer, John	E	1961
Dees, Elwyn	E G	1932-34
Defense, Hasan	CB/S	2017-19
Delaney, Carl	E	1911
Demerritte, Rodney	DB	1981-83
Dennis, Charlie	DE	2001-02
Dennis, Clarence	ŔB	1906-08

Dennis, Foster	G	191
Dent, Randall	OL.	2011-1
Dercher, Dan	DT	1995-9
Dercher, Lawrence	E/T	1965-6
Docmond William	G	191
Detwiler, John (Capt.)	RB	1912-1
Dezir, Jacky	DT	2015-1
DiBernardo, Randy	LB	107
DiDiaco Thomas	RB	196
Dick, George (Capt.)	Ē	1941-4
Dickerson, John	ŘB.	10/
Dickerson, Rob	75	100
Dickey, Joe	ŘB.	194
Dierking, Marc	LB	2004-0
Diggs, John	<u>FB</u>	198
Dillon, Fedro	- <del>-</del>	
Dineen, Jay	<u>i</u> B	2018-1
Dineen Jr., Joe (Capt.)		2014-15, 17-1
Dinkel Thomas (Capt.)	LB	1974-7
Dinkel, Thomas (Capt.) Dinnel, Mike	<u>DL</u>	1974-7
Diffile, Pike	- RB	1936-3
Diven, Lyman	DB	
Dixon, King		1988-9 1890-9
Dobson, Frederick	Ğ	
Dodds, Frank		190
Doherty, Ron	K	2010-1
Dole, Robert	Ē	1942, 4
Donald, Prentiss (Capt.) Donohoe, Kelly	7	1903-0
		1986-8
Doran, Clifton	FB	197
Dorsey, Patrick	DT	2009-1
Dotson, Mello	ČB E	2021-2
Doughty, Philip	. <u>.</u>	
Douglas, Hugii	Ţ	192
Douglas, Maurice Douglas, Steve	RB	1988-90, 9 199
Douglas, Steve		
Douglass, Clarence		1935-3
Douglass, Robert	QB	1966-6
Downing, Dylan	LB	202
Doyle, Chris	LB	1998-2000
Doyle, Michael	DE	1966-6
Drake, John	T	1954-5
Drayton, Kenny	WR	1988-9
Dreher, Richard	G	194
Drumm, Robert	C/T	1948-4
Duckworth, Kendall	LB	201
Dudley, Drew	LB	2007-10
Duff, Gary (Capt.)	RB	1962-6
Duggar, Emory	ĽŠ	202
Dumm, Chester Dumm, Ray	Ē	189
Dumm, Ray	RB	1931-3
Duncan, Reggie	RB	2000-0
Dunn, Tommy	DL	202
Dunne, David	OT	198
DVORK KODERT	E	194
Dwyer, Nate (Capt.)	NT	1998-200
Dyer, James	ŔŔ	1889-9
Dyer, Zach (Capt.)	QB/S	2000-0
E		

E		
Eaglowski, Joseph	G	1955
Eanes, C.J.	WR	1984-85
Ediger, Gregory (Max)	RB	1976-78
Edwards, Emmett	WR	1972-74
Edwards, Thurman	Ė	1965
Egnatic, Edward	Ť	1946
Ehambe, Josh	DE	2015-17
Eichloff, Dan	P/PK	1990-93
Eilerts, Roland	É	1948-49
Eiseman, Fred	Ť	1961-62
Elder, Frederick	T	1962-64
Elder, Robert	QB	1900-01
Elias, Jeffrey	Ē	1964-66
Elliott, Steve	FB	1973, 75
Ellis, Carl	Ť	1948-49
Ellis, Ralph	Ē	1901
Elmer, Charles	RB	1966
Elwell, Charles		1885-86
Embree, Connor	WR/PR	2013
Emerson, James	G/T	1975-77
Emilien, Doug	WR	2022
Endecott, Orace	RB	1944-45
Englebrake, Michael	Ğ	1973-74
Enneking, Chris	Ċ	1996-99
Erb, Greg	DB	1997-99
Estabrook, Robert	T	1979
Estell, Richard	WR	1982-85
Etchen, Frank	Ť	1902
Etienne, Leo (Capt.)	LB:	2001-02
Ettinger, Don	RB/T	1941, 46-47
Ettinger, Jim	QB	1968-69
Ettrick, Marc	OLB	1990
Evans, Dale	C	1967-69
Evans, Denzell	RB	2016
Evans, Jerry	DB	1970-72
Evans, Ray D.	DB	1979-80
Evans, Ray R. (Capt.)	RB	1941-42, 46-47
Exline, Ralph	C	1963
_		
F		
Fairchild, Derek	LB	1993-95

Fairchild Larry		
Fairchild, Larry	C	1962-64
Fairchild, Mason Fairchild, Paul	TE G	2019-22
Fairs, Evan	WR 2	016-17, 19
Fallin, Miles	QB G	2018-19 1946-47
Fambrough, Don (Capt.) Fast, John	RB	1914-16
Faulkner. Donald	G	1943
Feaster, Denzel Feder, Kevin	S 2019 OL	2018-19 2018-19
Feller, Donald	RB	1957
Fender, James	E LB	1975 1982
Fenlon, Andy Fenton, Billy	QB	1965-66
Fenton, Billy Ferguson, Davon	S	2019
Ferguson, Jay Fette, Chad	LB TE 198	1998-99 89-90, 92
Fetty, Carlos	£	1928-29
Fields, Arnold	SS/FB WR	1984-85 2005-08
Fields, Dexton Fields, Harvey	RB	1981-85
Fine, Derek (Capt.)	TÉ	2004-07
Fink, Ed Fink, Jack	FB 2	1947
Fink, Joseph	C/G	1951-53
Fiorentino, Rob Fischer, David	RB É	2019
Fischer, Howard	C C	1946-49
Fisher, Michael	FB/T	1960-61
Fisher, Mike Fisher, Paul	CB RB/QB	1986 1928-30
Fisk, Carroll Fiss, Galen	RB	1908
Fiss, Galen Fiss, Lawrence	FB/E	1950-52 1954
Fiss, Robert	C	1978-80
Fitch, Kenneth (Capt.)	G	1958-60
Fitch, Thomas (Capt.)	DB OB/RB	1975-77 1915
Fitzgerald, Linus Fitzpatrick, William		1896
Flachsbarth, Lance Flachsbarth, Leland	LB QB 19	1988-91 159, 61-62
Fleeman, Brad	PK 13	1988-89
Fleishman, John	Ĕ	1903-04
Fletcher, Charles Fletcher, David	Ţ	1894
Fletcher, Kapıl	DT	2014-15
Flomo, Gayflor	RB LB	2019
Floodman, Banks (Capt.) Florrell, Nate	QB	1990-91
Floyd Homer (Cant )	RB	1956-58
M-1		
Floyd, Homer (Capt.) Fluker, John Fontenot, Tyrus	G	1940-41
Fontenot, Tyrus Foote, Roger	G LB/FB RB 19	1940-41 1996-99 78, 80-82
Fontenot, Tyrus Foote, Roger Ford, DeAnte	G LB/FB RB 19 CB	1940-41 1996-99 78, 80-82 2016-19
Fontenot, Tyrus Foote, Roger Ford, DeAnte Ford, Deondre Ford, Frank	G LB/FB RB 19	1940-41 1996-99 78, 80-82
Fontenot, Tyrus Foote, Roger Ford, DeAnte Ford, Deondre Ford, Frank Ford, Josh	G LB/FB RB 19 CB QB E WR	1940-41 1996-99 78, 80-82 2016-19 2015-16 1909 2012-13
Fontenot, Tyrus Foote, Roger Ford, DeAnte Ford, Deondre Ford, Frank Ford, Josh Ford, Michael	G LB/FB RB 19 CB QB E WR	1940-41 1996-99 78, 80-82 2016-19 2015-16 1909 2012-13 2021-22
Fontenot, Tyrus Foole, Roger Ford, DeAnte Ford, Deondre Ford, Frank Ford, Michael Forsyth, Charles Forte, Phil	G LB/FB RB 19 CB QB E WR OL RB DL	1940-41 1996-99 78, 80-82 2016-19 2015-16 1909 2012-13 2021-22 1953 1983-86
Fontenot, Tyrus Foote, Roger Ford, DeAnte Ford, Deondre Ford, Frank Ford, Josh Ford, Michael Forsyth, Charles Forter, Sam	G LB/FB RB 19 CB OB E WR OL RB DL RB	1940-41 1996-99 78, 80-82 2016-19 2015-16 1909 2012-13 2021-22 1953 1983-86
Fontenot, Tyrus Foole, Roger Ford, DeAnte Ford, Deondre Ford, Josh Ford, Michael Ford, Michael Forter, Phil Forter, Sam Fortier, Richard Fortier, Richard Fortier, Richard	G LB/FB RB 19 CB GB E WR OL RB DL RB LB	1940-41 1996-99 78, 80-82 2016-19 2015-16 1909 2012-13 2021-22 1953 1983-86 1907 1967
Fontenot, Tyrus Foote, Roger Ford, DeAnte Ford, Deondre Ford, Deondre Ford, Frank Ford, Josh Ford, Michael Forsyth, Charles Forter, Phil Forter, Richard Forter, Richard Forter, Richard Forter, Richard Foster, Dean	G LB/FB 19 CB 19 CB CB C	1940-41 1996-99 78, 80-82 2016-19 2015-16 1909 2012-13 2021-22 1953 1983-86 1907 1967 1968 92, 94-95
Fontenot, Tyrus Foote, Roger Ford, DeAnte Ford, Deondre Ford, Deondre Ford, Frank Ford, Josh Ford, Michael Forsyth, Charles Forter, Pall Forter, Richard Forter, Richard Foster, Fleshert Foster,	G LB/FB RB 19 CB GB E WR OL RB DL RB LB	1940-41 1996-99 78, 80-82 2016-19 2015-16 1909 2012-13 2021-22 1953 1983-86 1907 1967
Fontenot, Tyrus Foole, Roger Ford, DeAnté Ford, Deondre Ford, Frank Ford, Josh Ford, Michael Fortsyth, Charles Forte, Phil Forter, Sam Fortier, Richard Fortier, Robert Foster, Dean Foster, Jean	G LB/FB 19 CB 08 CB 08 E WR 00L RB DL RB LB LB G 1891- B	1940-41 1996-99 78, 80-82 2016-19 2015-16 1909 2012-13 2021-22 1953 1983-86 1907 1967 1967 1968 2019-22 1949-95
Fontenot, Tyrus Foole, Roger Ford, DeAnté Ford, Deondre Ford, Frank Ford, Josh Ford, Michael Fortsyth, Charles Forte, Phil Forter, Sam Fortier, Richard Fortier, Robert Foster, Dean Foster, Jean	G LB/FB 19 CB 08 CB 08 E WR 00L RB DL RB LB LB G 1891- B	1940-41 1996-99 78, 80-82 2016-19 2015-16 1909 2012-13 2021-22 1953 1983-86 1907 1967 1967 1968 2019-22 1949-95
Fontenot, Tyrus Foole, Roger Ford, DeAnté Ford, Deondre Ford, Frank Ford, Josh Ford, Michael Fortsyth, Charles Forte, Phil Forter, Sam Fortier, Richard Fortier, Robert Foster, Dean Foster, Jean	G LB/FB 19 CB 08 CB 08 E WR 00L RB DL RB LB LB G 1891- B	1940-41 1996-99 78, 80-82 2016-19 2015-16 1909 2012-13 2021-22 1953 1983-86 1907 1967 1967 1968 2019-22 1949-95
Fontenot, Tyrus Foole, Roger Ford, DeAnté Ford, Deondre Ford, Frank Ford, Josh Ford, Michael Fortsyth, Charles Forte, Phil Forter, Sam Fortier, Richard Fortier, Robert Foster, Dean Foster, Jean	G LB/FB 19 CB 08 CB 08 E WR 00L RB DL RB LB LB G 1891- B	1940-41 1996-99 78, 80-82 2016-19 2015-16 1909 2012-13 2021-22 1953 1983-86 1907 1967 1967 1968 2019-22 1949-95
Fontenot, Tyrus Foole, Roger Ford, DeAnté Ford, Deondre Ford, Frank Ford, Josh Ford, Michael Fortsyth, Charles Forte, Phil Forter, Sam Fortier, Richard Fortier, Robert Foster, Dean Foster, Jean	G LB/FB 19 CB 08 CB 08 E WR 00L RB DL RB LB LB G 1891- B	1940-41 1996-99 78, 80-82 2016-19 2015-16 1909 2012-13 2021-22 1953 1983-86 1907 1967 1967 1968 2019-22 1949-95
Fontenot, Tyrus Foole, Roger Ford, DeAnté Ford, Deondre Ford, Frank Ford, Josh Ford, Michael Fortsyth, Charles Forte, Phil Forter, Sam Fortier, Richard Fortier, Robert Foster, Dean Foster, Jean	G LB/FB 19 CB 08 CB 08 E WR 00L RB DL RB LB LB G 1891- B	1940-41 1996-99 78, 80-82 2016-19 2015-16 1909 2012-13 2021-22 1953 1983-86 1907 1967 1967 1968 2019-22 1949-95
Fontenot, Tyrus Foole, Roger Ford, DeAnté Ford, Deondre Ford, Frank Ford, Josh Ford, Michael Fortsyth, Charles Forte, Phil Forter, Sam Fortier, Richard Fortier, Robert Foster, Dean Foster, Jean	G LB/FB 19 CB 08 CB 08 E WR 00L RB DL RB LB LB G 1891- B	1940-41 1996-99 78, 80-82 2016-19 2015-16 1909 2012-13 2021-22 1953 1983-86 1907 1967 1967 1968 2019-22 1949-95
Fontenot, Tyrus Foole, Roger Ford, DeAnté Ford, Deondre Ford, Frank Ford, Josh Ford, Michael Fortsyth, Charles Forte, Phil Forter, Sam Fortier, Richard Fortier, Robert Foster, Dean Foster, Jean	G LB/FB 19 CB 08 CB 08 E WR 00L RB DL RB LB LB G 1891- B	1940-41 1996-99 78, 80-82 2016-19 2015-16 1909 2012-13 2021-22 1953 1983-86 1907 1967 1967 1968 2019-22 1949-95
Fontenot, Tyrus Foole, Roger Ford, DeAnté Ford, Deondre Ford, Frank Ford, Josh Ford, Michael Fortsyth, Charles Forte, Phil Forter, Sam Fortier, Richard Fortier, Robert Foster, Dean Foster, Jean	G LB/FB 19 CB 08 CB 08 E WR 00L RB DL RB LB LB G 1891- B	1940-41 1996-99 78, 80-82 2016-19 2015-16 1909 2012-13 2021-22 1953 1983-86 1907 1967 1967 1968 2019-22 1949-95
Fontenot, Tyrus Foole, Roger Ford, DeAnté Ford, Deondre Ford, Frank Ford, Josh Ford, Michael Fortsyth, Charles Forte, Phil Forter, Sam Fortier, Richard Fortier, Robert Foster, Dean Foster, Jean	G LB/FB 19 CB 08 CB 08 E WR 00L RB DL RB LB LB G 1891- B	1940-41 1996-99 78, 80-82 2016-19 2015-16 1909 2012-13 2021-22 1953 1983-86 1907 1967 1967 1968 2019-22 1949-95
Fontenot, Tyrus Foole, Roger Ford, DeAnté Ford, Deondre Ford, Frank Ford, Josh Ford, Michael Fortsyth, Charles Forte, Phil Forter, Sam Fortier, Richard Fortier, Robert Foster, Dean Foster, Jean	G LB/FB 19 CB 08 CB 08 E WR 00L RB DL RB LB LB G 1891- B	1940-41 1996-99 78, 80-82 2016-19 2015-16 1909 2012-13 2021-22 1953 1983-86 1907 1967 1967 1968 2019-22 1949-95
Fontenot, Tyrus Foole, Roger Ford, DeAnté Ford, Deondre Ford, Frank Ford, Josh Ford, Michael Fortsyth, Charles Forte, Phil Forter, Sam Fortier, Richard Fortier, Robert Foster, Dean Foster, Jean	G LB/FB 19 CB 08 CB 08 E WR 00L RB DL RB LB LB G 1891- B	1940-41 1996-99 78, 80-82 2016-19 2015-16 1909 2012-13 2021-22 1953 1983-86 1907 1967 1967 1968 2019-22 1949-95
Fontenot, Tyrus Foole, Roger Ford, DeAnté Ford, Deondre Ford, Frank Ford, Josh Ford, Michael Fortsyth, Charles Forte, Phil Forter, Sam Fortier, Richard Fortier, Robert Foster, Dean Foster, Jean	G LB/FB 19 CB 08 CB 08 E WR 00L RB DL RB LB LB G 1891- B	1940-41 1996-99 78, 80-82 2016-19 2015-16 1909 2012-13 2021-22 1953 1983-86 1907 1967 1967 1968 2019-22 1949-95
Fontenot, Tyrus Foole, Roger Ford, DeAnté Ford, Deondre Ford, Frank Ford, Josh Ford, Michael Fortsyth, Charles Forte, Phil Forter, Sam Fortier, Richard Fortier, Robert Foster, Dean Foster, Jean	G LB/FB 19 CB 08 CB 08 E WR 00L RB DL RB LB LB G 1891- B	1940-41 1996-99 78, 80-82 2016-19 2015-16 1909 2012-13 2021-22 1953 1983-86 1907 1967 1967 1968 2019-22 1949-95
Fontenot, Tyrus Foole, Roger Ford, DeAnté Ford, Deondre Ford, Frank Ford, Josh Ford, Michael Fortsyth, Charles Forte, Phil Forter, Sam Fortier, Richard Fortier, Robert Foster, Dean Foster, Jean	G LB/FB 19 CB 08 CB 08 E WR 00L RB DL RB LB LB G 1891- B	1940-41 1996-99 78, 80-82 2016-19 2015-16 1909 2012-13 2021-22 1953 1983-86 1907 1967 1967 1968 2019-22 1949-95
Fontenot, Tyrus Foole, Roger Ford, DeAnté Ford, Deondre Ford, Frank Ford, Josh Ford, Michael Fortsyth, Charles Forte, Phil Forter, Sam Fortier, Richard Fortier, Robert Foster, Dean Foster, Jean	G LB/FB 19 CB 08 CB 08 E WR 00L RB DL RB LB LB G 1891- B	1940-41 1996-99 78, 80-82 2016-19 2015-16 1909 2012-13 2021-22 1953 1983-86 1907 1967 1967 1968 2019-22 1949-95
Fontenot, Tyrus Foole, Roger Ford, DeAnté Ford, Deondre Ford, Frank Ford, Josh Ford, Michael Fortsyth, Charles Forte, Phil Forter, Sam Fortier, Richard Fortier, Robert Foster, Dean Foster, Jean	G LB/FB 19 CB 08 CB 08 E WR 00L RB DL RB LB LB G 1891- B	1940-41 1996-99 78, 80-82 2016-19 2015-16 1909 2012-13 2021-22 1953 1983-86 1907 1967 1967 1968 2019-22 1949-95
Fontenot, Tyrus Foole, Roger Ford, DeAnté Ford, Deondre Ford, Frank Ford, Josh Ford, Michael Fortsyth, Charles Forte, Phil Forter, Sam Fortier, Richard Fortier, Robert Foster, Dean Foster, Jean	G LB/FB 19 CB 08 CB 08 E WR 00L RB DL RB LB LB G 1891- B	1940-41 1996-99 78, 80-82 2016-19 2015-16 1909 2012-13 2021-22 1953 1983-86 1907 1967 1967 1968 2019-22 1949-95
Fontenot, Tyrus Foole, Roger Ford, DeAnté Ford, Deondre Ford, Frank Ford, Josh Ford, Michael Fortsyth, Charles Forte, Phil Forter, Sam Fortier, Richard Fortier, Robert Foster, Dean Foster, Jean	G LB/FB 19 CB 08 CB 08 E WR 00L RB DL RB LB LB G 1891- B	1940-41 1996-99 78, 80-82 2016-19 2015-16 1909 2012-13 2021-22 1953 1983-86 1907 1967 1967 1968 2019-22 1949-95
Fontenot, Tyrus Foole, Roger Ford, DeAnté Ford, Deondre Ford, Frank Ford, Josh Ford, Michael Fortsyth, Charles Forte, Phil Forter, Sam Fortier, Richard Fortier, Robert Foster, Dean Foster, Jean	G LB/FB 19 CB 08 CB 08 E WR 00L RB DL RB LB LB G 1891- B	1940-41 1996-99 78, 80-82 2016-19 2015-16 1909 2012-13 2021-22 1953 1983-86 1907 1967 1967 1968 2019-22 1949-95
Fontenot, Tyrus Foole, Roger Ford, DeAnté Ford, Deondre Ford, Frank Ford, Josh Ford, Michael Fortsyth, Charles Forte, Phil Forter, Sam Fortier, Richard Fortier, Robert Foster, Dean Foster, Jean	G LB/FB 19 CB 08 CB 08 E WR 00L RB DL RB LB LB G 1891- B	1940-41 1996-99 78, 80-82 2016-19 2015-16 1909 2012-13 2021-22 1953 1983-86 1907 1967 1967 1968 2019-22 1949-95
Fontenot, Tyrus Foole, Roger Ford, DeAnté Ford, Deondre Ford, Frank Ford, Josh Ford, Michael Fortsyth, Charles Forte, Phil Forter, Sam Fortier, Richard Fortier, Robert Foster, Dean Foster, Jean	G LB/FB 19 CB 08 CB 08 E WR 00L RB DL RB LB LB G 1891- B	1940-41 1996-99 78, 80-82 2016-19 2015-16 1909 2012-13 2021-22 1953 1983-86 1907 1967 1967 1968 2019-22 1949-95
Fontenot, Tyrus Foote, Roger Ford, DeAnte Ford, DeAnte Ford, DeAnte Ford, Frank Ford, Josh Ford, Michael Forsyth, Charles Forte, Phil Forter, Sam Fortier, Richard Fortier, Richard Fortier, Robert Foster, Dean Foster, Herbert Foster, Jeff Foster, Lewis (Capt.) Foster, Herbert Foster, Lewis (Capt.) Foster, Herbert Foster, Ferbert Foster, Terman Foster, Ferbert Foster, Warvin Foster, Steven Foster, Warvin Foster, Rob Foster, Steven Foster, Rob Foster, Steven Foster, Rob Foster, Steven Foster, Steven Foster, Warvin Fowler, Rodney Fook, Jeffrey Foy, Ryan Franklin, Eric Franklin, Eric Franklin, Eric Franklin, Eric Franklin, Fric Franklin, Eric Frederick, Charles Frederick, Ch	G	1940-41   1996-99   78, 80-82   2016-16   1909   2012-13   2015-16   1909   2012-13   2015-16   1909   2012-13   2015-16   1967   1968   1967   2016-19   1968-91   1975-20   1975-20   1975-20   1975-20   1975-20   1975-20   1975-20   1975-20   1975-20   1975-20   1975-20   1975-20   1975-20   1975-20   1975-20   1975-20   1975-20   1975-20   1975-20   1975-20   1975-20   1975-20   1975-20   1975-20   1975-20   1975-20   1975-20   1975-20   1975-20   1975-20   1975-20   1975-20   1975-20   1975-20   1975-20   1975-20   1975-20   1975-20   1975-20   1975-20   1975-20   1975-20   1975-20   1975-20   1975-20   1975-20   1975-20   1975-20   1975-20   1975-20   1975-20   1975-20   1975-20   1975-20   1975-20   1975-20   1975-20   1975-20   1975-20   1975-20   1975-20   1975-20   1975-20   1975-20   1975-20   1975-20   1975-20   1975-20   1975-20   1975-20   1975-20   1975-20   1975-20   1975-20   1975-20   1975-20   1975-20   1975-20   1975-20   1975-20   1975-20   1975-20   1975-20   1975-20   1975-20   1975-20   1975-20   1975-20   1975-20   1975-20   1975-20   1975-20   1975-20   1975-20   1975-20   1975-20   1975-20   1975-20   1975-20   1975-20   1975-20   1975-20   1975-20   1975-20   1975-20   1975-20   1975-20   1975-20   1975-20   1975-20   1975-20   1975-20   1975-20   1975-20   1975-20   1975-20   1975-20   1975-20   1975-20   1975-20   1975-20   1975-20   1975-20   1975-20   1975-20   1975-20   1975-20   1975-20   1975-20   1975-20   1975-20   1975-20   1975-20   1975-20   1975-20   1975-20   1975-20   1975-20   1975-20   1975-20   1975-20   1975-20   1975-20   1975-20   1975-20   1975-20   1975-20   1975-20   1975-20   1975-20   1975-20   1975-20   1975-20   1975-20   1975-20   1975-20   1975-20   1975-20   1975-20   1975-20   1975-20   1975-20   1975-20   1975-20   1975-20   1975-20   1975-20   1975-20   1975-20   1975-20   1975-20   1975-20   1975-20   1975-20   1975-20   1975-20   1975-20   1975-20   1975-20   1975-20   1975-20   1975-20   1975-20   1975-20   1975-20   1975-20   1975-20   1975-20
Fontenot, Tyrus Foole, Roger Ford, DeAnté Ford, Deondre Ford, Frank Ford, Josh Ford, Michael Fortsyth, Charles Forte, Phil Forter, Sam Fortier, Richard Fortier, Robert Foster, Dean Foster, Jean	G	1940-41   1996-99   78, 80-82   2016-16   1909   2012-13   2015-16   1909   2012-13   2015-16   1909   2012-13   2015-16   1967   1968   1967   2016-19   1968-91   1975-20   1975-20   1975-20   1975-20   1975-20   1975-20   1975-20   1975-20   1975-20   1975-20   1975-20   1975-20   1975-20   1975-20   1975-20   1975-20   1975-20   1975-20   1975-20   1975-20   1975-20   1975-20   1975-20   1975-20   1975-20   1975-20   1975-20   1975-20   1975-20   1975-20   1975-20   1975-20   1975-20   1975-20   1975-20   1975-20   1975-20   1975-20   1975-20   1975-20   1975-20   1975-20   1975-20   1975-20   1975-20   1975-20   1975-20   1975-20   1975-20   1975-20   1975-20   1975-20   1975-20   1975-20   1975-20   1975-20   1975-20   1975-20   1975-20   1975-20   1975-20   1975-20   1975-20   1975-20   1975-20   1975-20   1975-20   1975-20   1975-20   1975-20   1975-20   1975-20   1975-20   1975-20   1975-20   1975-20   1975-20   1975-20   1975-20   1975-20   1975-20   1975-20   1975-20   1975-20   1975-20   1975-20   1975-20   1975-20   1975-20   1975-20   1975-20   1975-20   1975-20   1975-20   1975-20   1975-20   1975-20   1975-20   1975-20   1975-20   1975-20   1975-20   1975-20   1975-20   1975-20   1975-20   1975-20   1975-20   1975-20   1975-20   1975-20   1975-20   1975-20   1975-20   1975-20   1975-20   1975-20   1975-20   1975-20   1975-20   1975-20   1975-20   1975-20   1975-20   1975-20   1975-20   1975-20   1975-20   1975-20   1975-20   1975-20   1975-20   1975-20   1975-20   1975-20   1975-20   1975-20   1975-20   1975-20   1975-20   1975-20   1975-20   1975-20   1975-20   1975-20   1975-20   1975-20   1975-20   1975-20   1975-20   1975-20   1975-20   1975-20   1975-20   1975-20   1975-20   1975-20   1975-20   1975-20   1975-20   1975-20   1975-20   1975-20   1975-20   1975-20   1975-20   1975-20   1975-20   1975-20   1975-20   1975-20   1975-20   1975-20   1975-20   1975-20   1975-20   1975-20   1975-20   1975-20   1975-20   1975-20   1975-20   1975-20   1975-20   1975-20   1975-20   1975-20   1975-20

Galbreath, Eric	FB	1993-96
Gale, Robert	FL DL/LB	1974
Gamble, Guy Games, Moses	E E	1984, 86 1895, 97
Gant, Len	DL	1983
Garber, John Garcia, Joe	G/RB	1997-2000
Gardner Michael	LB	1972-73
Gardner, Stanley Gardner, Velton	NT RB	1979-80 2019
Garner, Milt	DB	1984-87
Garnett, Sherrel Garrett, Collin	T LB	1949-50
Garrett, Curtis Garrett, George	FB	1988
Garrett, George	E WR	1969
Gasaway, Byron Gaughan, Tom	T	1970-71
Gavin, Wyn	WR	1898-99 1989-92
Gay, Matt Gay, Michael	G/T	1977-79
Gear, George	E/B	1945
Gearhart, Herbert Gentry, Robert	G DB	1936-37 1981-82
George, Robert	RB	1943
Geraghty, Mark Gerhards, William	DB FB	1969-71 1963-65
Geroux, David	RB	1982
German, James Gervin, Kalon	DE CB	1977
Giannangelo, Joseph	RB/QB	1934-36
Gibas, Collin Gibbens Chester	LS RB/QB	2011 1939
Gibbens, Chester Gibbens, Denzel	RB	1939-41
Gibson, Frank Gibson, Joe	T OL	1955-57 2014-16
Gilbertson, Joseph	QL	2018-19
Gilliom, Jason	S/LB	2020, 2022
Gillespie, Lester Gillispie, Samuel	RB	1915 1892
Gilman, Joseph	QB	1948-49
Gish, Merlin Githens, Robert	C	1950-52 1941-42
Glasgow, Justin	ŌT	1996-98
Glatczak, Michael Goldenberg, Jordan	.[2	2014-15 2015
Golub, Christopher (Capt.)	DB	1974-76
Gonzalez, LaQuvionte Good, Costello	WR FB	2016 1993-94
Goode, Donald (Capt.)	LB	1971-73
Goodman, Ben (Capt.) Goodrich, Barry	DL WR	2012-15
Gorbett, Michael	Ť	1970
Gorbett, Michael Gordon, Charles (Capt.)	T WR/DB	1970 2003-05
Gorbett, Michael	Ť	1970
Gorbett, Michael Gordon, Charles (Capt.) Gordon, David Gordon, John Gosa, Bill	T WR/DB DL WR	1970 2003-05 1987-89 1996 1970-71
Gorbett, Michael Gordon, Charles (Capt.) Gordon, David Gordon, John Gosa, Bill Grady, Kyle	T WR/DB DL WR T OG	1970 2003-05 1987-89 1996
Gorbett, Michael Gordon, Charles (Capt.) Gordon, Javid Gordon, John Gosa, Bill Grady, Kyle Graham, Charles Graham, Chevy	WR/DB DL WR T OG E	1970 2003-05 1987-89 1996 1970-71 1999, 2001 1960-62 2014-16
Gorbett, Michael Gordon, Charles (Capt.) Gordon, David Gordon, John Gosa, Bill Grady, Kyle Graham, Charles Graham, Chevy Granderson, Johnny	T WR/DB DL WR T OG E CB DB S	1970 2003-05 1987-89 1996 1970-71 1999, 2001 1960-62
Gorbett, Michael Gordon, Charles (Capt.) Gordon, David Gordon, John Gosa, Bill Grady, Kyle Graham, Charles Graham, Chevy Granderson, Johnny Grant, Marvin Grattan, David	T WR/DB DL WR T OG E CB DB S OG	1970 2003-05 1987-89 1996 1970-71 1999; 2001 1960-62 2014-16 1985-87 2022 1987-88
Gorbett, Michael Gordon, Charles (Capt.) Gordon, David Gordon, John Gosa, Bil Grady, Kyle Graham, Charles Graham, Chevy Granderson, Johnny Grant, Marvin Grattan, David Graves, Vincent	T WR/DB DL WR T OG E CB DB S	1970 2003-05 1987-89 1996 1970-71 1999, 2001 1960-62 2014-16 1985-87 2022
Gorbett, Michael Gordon, Charles (Capt.) Gordon, David Gordon, John Gosa, Bil Grady, Kyle Graham, Charles Graham, Chevy Granderson, Johnny Grant, Marvin Grattan, David Graves, Vincent Gray, Brian Gray, William	T WR/DB DL WR T OG E CB DB S OG E TE RB	1970 2003-05 1987-89 1996 1970-71 1999, 2001 1960-62 2014-16 1985-87 2022 1987-88 1938-39 1996-98
Gorbett, Michael Gordon, Charles (Capt.) Gordon, David Gordon, John Gosa, Bil Grady, Kyle Graham, Charles Graham, Chevy Granderson, Johnny Grant, Marvin Grattan, David Graves, Vincent Gray, Brian Gray, William	T WR/DB DL WR T OG E CB DB S OG E TE RB	1970 2003-05 1987-89 1996 1970-71 1999, 2001 1960-62 2014-16 1985-87 2022 1987-88 1938-39 1996-98
Gorbett, Michael Gordon, Charles (Capt.) Gordon, David Gordon, John Gosa, Bil Grady, Kyle Graham, Charles Graham, Chevy Granderson, Johnny Grant, Marvin Grattan, David Graves, Vincent Gray, Brian Gray, William	T WR/DB DL WR T OG E CB DB S OG E TE RB	1970 2003-05 1987-89 1996 1970-71 1999, 2001 1960-62 2014-16 1985-87 2022 1987-88 1938-39 1996-98
Gorbett, Michael Gordon, Charles (Capt.) Gordon, David Gordon, John Gosa, Bil Grady, Kyle Graham, Charles Graham, Chevy Granderson, Johnny Grant, Marvin Grattan, David Graves, Vincent Gray, Brian Gray, William	T WR/DB DL WR T OG E CB DB S OG E TE RB	1970 2003-05 1987-89 1996 1970-71 1999, 2001 1960-62 2014-16 1985-87 2022 1987-88 1938-39 1996-98
Gorbett, Michael Gordon, Charles (Capt.) Gordon, David Gordon, John Gosa, Bil Grady, Kyle Graham, Charles Graham, Chevy Granderson, Johnny Grant, Marvin Grattan, David Graves, Vincent Gray, Brian Gray, William	T WR/DB DL WR T OG E CB DB S OG E TE RB	1970 2003-05 1987-89 1996 1970-71 1999, 2001 1960-62 2014-16 1985-87 2022 1987-88 1938-39 1996-98
Gorbett, Michael Gordon, Charles (Capt.) Gordon, David Gordon, John Gosa, Bil Grady, Kyle Graham, Charles Graham, Chevy Granderson, Johnny Grant, Marvin Grattan, David Graves, Vincent Gray, Brian Gray, William	T WR/DB DL WR T OG E CB DB S OG E TE RB	1970 2003-05 1987-89 1996 1970-71 1999, 2001 1960-62 2014-16 1985-87 2022 1987-88 1938-39 1996-98
Gorbett, Michael Gordon, Charles (Capt.) Gordon, David Gordon, John Gosa, Bil Grady, Kyle Graham, Charles Graham, Chevy Granderson, Johnny Grant, Marvin Grattan, David Graves, Vincent Gray, Brian Gray, William	T WR/DB DL WR T OG E CB DB S OG E TE RB	1970 2003-05 1987-89 1996 1970-71 1999, 2001 1960-62 2014-16 1985-87 2022 1987-88 1938-39 1996-98
Gorbett, Michael Gordon, Charles (Capt.) Gordon, David Gordon, John Gosa, Bil Grady, Kyle Graham, Charles Graham, Chevy Granderson, Johnny Grant, Marvin Grattan, David Graves, Vincent Gray, Brian Gray, William	T WR/DB DL WR T OG E CB DB S OG E TE RB	1970 2003-05 1987-89 1996 1970-71 1999, 2001 1960-62 2014-16 1985-87 2022 1987-88 1938-39 1996-98
Gorbett, Michael Gordon, Charles (Capt.) Gordon, David Gordon, John Gosa, Bil Grady, Kyle Graham, Charles Graham, Chevy Granderson, Johnny Grant, Marvin Grattan, David Graves, Vincent Gray, Brian Gray, William	T WR/DB DL WR T OG E CB DB S OG E TE RB	1970 2003-05 1987-89 1996 1970-71 1999, 2001 1960-62 2014-16 1985-87 2022 1987-88 1938-39 1996-98
Gorbett, Michael Gordon, Charles (Capt.) Gordon, David Gordon, John Gosa, Bil Grady, Kyle Graham, Charles Graham, Chevy Granderson, Johnny Grant, Marvin Grattan, David Graves, Vincent Gray, Brian Gray, William	T WR/DB DL WR T OG E CB DB S OG E TE RB	1970 2003-05 1987-89 1996 1970-71 1999, 2001 1960-62 2014-16 1985-87 2022 1987-88 1938-39 1996-98
Gorbett, Michael Gordon, Charles (Capt.) Gordon, David Gordon, John Gosa, Bil Grady, Kyle Graham, Charles Graham, Chevy Granderson, Johnny Grant, Marvin Grattan, David Graves, Vincent Gray, Brian Gray, William	T WR/DB DL WR T OG E CB DB S OG E TE RB	1970 2003-05 1987-89 1996 1970-71 1999, 2001 1960-62 2014-16 1985-87 2022 1987-88 1938-39 1996-98
Gorbett, Michael Gordon, Charles (Capt.) Gordon, David Gordon, John Gosa, Bil Grady, Kyle Graham, Charles Graham, Chevy Granderson, Johnny Grant, Marvin Grattan, David Graves, Vincent Gray, William	T WR/DB DL WR T OG E CB DB S OG E TE RB	1970 2003-05 1987-89 1996 1970-71 1999, 2001 1960-62 2014-16 1985-87 2022 1987-88 1938-39 1996-98
Gorbett, Michael Gordon, Charles (Capt.) Gordon, David Gordon, John Gosa, Bil Grady, Kyle Graham, Charles Graham, Chevy Granderson, Johnny Grant, Marvin Grattan, David Graves, Vincent Gray, William	T WR/DB DL WR T OG E CB DB S OG E TE RB	1970 2003-05 1987-89 1996 1970-71 1999, 2001 1960-62 2014-16 1985-87 2022 1987-88 1938-39 1996-98
Gorbett, Michael Gordon, Charles (Capt.) Gordon, David Gordon, John Gosa, Bil Grady, Kyle Graham, Charles Graham, Chevy Granderson, Johnny Grant, Marvin Grattan, David Graves, Vincent Gray, William	T WR/DB DL WR T OG E CB DB S OG E TE RB	1970 2003-05 1987-89 1996 1970-71 1999, 2001 1960-62 2014-16 1985-87 2022 1987-88 1938-39 1996-98
Gorbett, Michael Gordon, Charles (Capt.) Gordon, David Gordon, John Gosa, Bil Grady, Kyle Graham, Charles Graham, Chevy Granderson, Johnny Grant, Marvin Grattan, David Graves, Vincent Gray, William	T WR/DB DL WR T OG E CB DB S OG E TE RB	1970 2003-05 1987-89 1996 1970-71 1999, 2001 1960-62 2014-16 1985-87 2022 1987-88 1938-39 1996-98
Gorbett, Michael Gordon, Charles (Capt.) Gordon, David Gordon, John Gosa, Bil Grady, Kyle Graham, Charles Graham, Chevy Granderson, Johnny Grant, Marvin Grattan, David Graves, Vincent Gray, William	T WR/DB DL WR T OG E CB DB S OG E TE RB	1970 2003-05 1987-89 1996 1970-71 1999, 2001 1960-62 2014-16 1985-87 2022 1987-88 1938-39 1996-98
Gorbett, Michael Gordon, Charles (Capt.) Gordon, David Gordon, John Gosa, Bil Grady, Kyle Graham, Charles Graham, Chevy Granderson, Johnny Grant, Marvin Grattan, David Graves, Vincent Gray, William	T WR/DB DL WR T OG E CB DB S OG E TE RB	1970 2003-05 1987-89 1996 1970-71 1999, 2001 1960-62 2014-16 1985-87 2022 1987-88 1938-39 1996-98
Gorbett, Michael Gordon, Charles (Capt.) Gordon, David Gordon, John Gosa, Bil Grady, Kyle Graham, Charles Graham, Chevy Granderson, Johnny Grant, Marvin Grattan, David Graves, Vincent Gray, William	T WR/DB DL WR T OG E CB DB S OG E TE RB	1970 2003-05 1987-89 1996 1970-71 1999, 2001 1960-62 2014-16 1985-87 2022 1987-88 1938-39 1996-98
Gorbett, Michael Gordon, Charles (Capt.) Gordon, David Gordon, John Gosa, Bil Grady, Kyle Graham, Charles Graham, Chevy Granderson, Johnny Grant, Marvin Grattan, David Graves, Vincent Gray, William	T WR/DB DL WR T OG E CB DB S OG E TE RB	1970 2003-05 1987-89 1996 1970-71 1999, 2001 1960-62 2014-16 1985-87 2022 1987-88 1938-39 1996-98
Gorbett, Michael Gordon, Charles (Capt.) Gordon, David Gordon, John Gosa, Bil Grady, Kyle Graham, Charles Graham, Chevy Granderson, Johnny Grant, Marvin Grattan, David Graves, Vincent Gray, William	T WR/DB DL WR T OG E CB DB S OG E TE RB	1970 2003-05 1987-89 1996 1970-71 1999, 2001 1960-62 2014-16 1985-87 2022 1987-88 1938-39 1996-98
Gorbett, Michael Gordon, Charles (Capt.) Gordon, David Gordon, John Gosa, Bil Grady, Kyle Graham, Charles Graham, Chevy Granderson, Johnny Grant, Marvin Grattan, David Graves, Vincent Gray, William	T WR/DB DL WR T OG E CB DB S OG E TE RB	1970 2003-05 1987-89 1996 1970-71 1999, 2001 1960-62 2014-16 1985-87 2022 1987-88 1938-39 1996-98
Gorbett, Michael Gordon, Charles (Capt.) Gordon, David Gordon, John Gosa, Bil Grady, Kyle Graham, Charles Graham, Chevy Granderson, Johnny Grant, Marvin Grattan, David Graves, Vincent Gray, William	T WR/DB DL WR T OG E CB DB S OG E TE RB	1970 2003-05 1987-89 1996 1970-71 1999, 2001 1960-62 2014-16 1985-87 2022 1987-88 1938-39 1996-98
Gorbett, Michael Gordon, Charles (Capt.) Gordon, Charles (Capt.) Gordon, David Gordon, John Gosa, Bill Grady, Kyle Graham, Charles Graham, Chey Granderson, Johnny Grattan, David Grave, William Gray, William Gray, William Gray, William Green, Clark Green, Darren Green, Gary Green, Patrick Green, Richard Green, Wade (Capt.) Greene, John Greene	T WR/DB DL WR DL WR T T OG E E CB DB S OG E E T T E RB RB WR RB/CB RB T E G/E DT DT G G E E G G B B C C RB C C C C C C C C C C C C C C	1970 2003-05 1987-89 1996 1970-71 1999, 2001 1960-62 2014-16 1985-87 2022 1987-88 1938-39 1996-98 1996-98 1996-98 1996-98 1996-98 1995-96 1996-68 1996-98 1996-68 1996-98 1991-03 1997-98 1991-03 1997-98 1991-03 1997-98 1991-03 1997-98 1991-03 1997-98 1991-03 1997-98 1991-03 1997-98 1991-03 1997-98 1991-03 1997-98 1991-03 1997-98 1997-98 1997-98 1997-98 1998-98 1999-98 1998-98 1998-98 1999-98 1998-98 1998-98 1998-98 1998-98 1998-98 1998-98 1998-98 1998-98 1998-98 1998-98 1998-98 1998-98 1998-98 1998-98 1998-98 1998-98 1998-98 1998-98 1998-98 1998-98 1998-98 1998-98 1998-98 1998-98 1998-98 1998-98 1998-98 1998-98 1998-98 1998-98 1998-98 1998-98 1998-98 1998-98 1998-98 1998-98 1998-98 1998-98 1998-98 1998-98 1998-98 1998-98 1998-98 1998-98 1998-98 1998-98
Gorbett, Michael Gordon, Charles (Capt.) Gordon, Charles (Capt.) Gordon, David Gordon, John Gosa, Bill Grady, Kyle Graham, Charles Graham, Chey Granderson, Johnny Grattan, David Grave, William Gray, William Gray, William Gray, William Green, Clark Green, Darren Green, Gary Green, Patrick Green, Richard Green, Wade (Capt.) Greene, John Greene	T WR/DB DL WR DL WR T T OG E E CB DB S OG E E T T E RB RB WR RB/CB RB T E G/E DT DT G G E E G G B B C C RB C C C C C C C C C C C C C C	1970 2003-05 1987-89 1996 1970-71 1999, 2001 1960-62 2014-16 1985-87 2022 1987-88 1938-39 1996-98 1914 2002-05 1981-83 2005-08 19445 1961-1995-96 1966-67 1966-68 1962 1901-03 1934-36 1997-2000 1893-94 19907 2008-1991 1944 1987-88 1919 1930-1944 1987-88 1919 1930-1944 1987-88 1919 1930-1944 1987-88 1919 1930-1944 1987-88 1919 1930-1944 1987-88 1991-1944 1987-88 1991-1944 1987-88 1991-1944 1987-88 1991-1944 1987-88 1991-1944 1987-88 1991-1944 1987-88 1991-1944 1987-88 1991-1944 1987-88 1991-1944 1987-88 1991-1944 1987-88 1991-1944 1987-88 1991-1944 1997-2000
Gorbett, Michael Gordon, Charles (Capt.) Gordon, David Gordon, John Gosa, Bil Grady, Kyle Graham, Charles Graham, Chevy Granderson, Johnny Grant, Marvin Grattan, David Graves, Vincent Gray, William	T WR/DB DL WR DL WR T T OG E E CB DB S OG E E T T E RB RB WR RB/CB RB T E G/E DT DT G G E E G G B B C C RB C C C C C C C C C C C C C C	1970 2003-05 1987-89 1996 1970-71 1999, 2001 1960-62 2014-16 1985-87 2022 1987-88 1938-39 1996-98 1914 2002-05 1981-83 2005-08 19445 1961-1995-96 1966-67 1966-68 1962 1901-03 1934-36 1997-2000 1893-94 19907 2008-1991 1944 1987-88 1919 1930-1944 1987-88 1919 1930-1944 1987-88 1919 1930-1944 1987-88 1919 1930-1944 1987-88 1919 1930-1944 1987-88 1991-1944 1987-88 1991-1944 1987-88 1991-1944 1987-88 1991-1944 1987-88 1991-1944 1987-88 1991-1944 1987-88 1991-1944 1987-88 1991-1944 1987-88 1991-1944 1987-88 1991-1944 1987-88 1991-1944 1987-88 1991-1944 1997-2000

Hageman, Fred (Capt.)	C 1959-	60
	RB 1940	
Hagen, Robert		
Hager, Jay		84
Hale, George	1920	-2
Haley, Eldon Hall, Edward Hall, Edwin	G 1922-	
Han Famala		
ndii, Euwaiu	RB 1938-	40
Hall, Edwin	QB 19	33
Hall, Hudson	LB 2015, 17	-19
Hall, Jack	LB 2015, 17 C 1936- 1923-	37
	1930	37
Halpin, Edward	1923-	-25
Hamill, Bertrand (Capt.)	G 1892-93, 96-	98
Hamilton, Dwight (Capt.)	QB 1925-	5
Harrinton, Dwight (Capt.)	GD 1323	21
Hammers, Burt	QB 1925- E 1932-	-34
Hammers, James	E 1932-	37
Hammond, John	C/T 1913,	10
Hammond, Roger	G 1975-	-/b
Hammonds, Freddie	OLB 19	95
Hampton, Quan	WR 2017, DE 1996-	ìċ
	····BE························	72
Hanak, Jeremy	DE 1996-	95
Hancock, Tanner	WR 1997-	98
Handley, John	RB 1953-	
11		
Hannon, Zach		710
Hanson, Gilbert	E 1930-	-32
Hantla, Robert (Capt.)	T/G 1951-	57
Uangood Coorgo	02,02	72
пардооц, чеогде	QB/RB 1934-	. 20
Hapgood, George Hardacre, Forrest	T/G 1951- QB/RB 1934- RB/E 1935-	-31
Harder, Kevin	DB 1983-	86
Hardman, Paul	G/E 1940-	
Hardy Clamps and		
Hardy, Clemment Hardy, Travis	1 19	24
Hardy, Iravis	DB/DE 1982- DB 19	85
Harkless, Kevin Harmon, Harlan	DB 19	81
Harmon Harlan	G 19	45
1101111VII, 1101Idil	U 19	
Harper, Kendrick	CB 2007-	
Harper, Troy	OT 19	94
Harper, Troy Harrell, Chase		
Harren, Chase	WR 2016	1/
Harrington, George	RB/E 19	36
Harris, Chris	CB 2007	-10
Harrie Coriono	CB 2018	
Harris, Corione		
Harris, David D.	RB 1957-	
Harris, David M.	P 1971-	-73
Harris David D	DB 1978,	
Harris, David IX.		77
Harris, David R. Harris, Fred Harris, Harold		-35
Harris, Harold	DE 1991-	94
Harris Jamie	DB 1995-	ġ,
Harris, Jamie Harris, Jason		ō-
Hdffis, JdS0ff	DB 1994-	9/
Harris, Roderick	WR 20	)1C
Harris, Rodney Harris, Rodney Harris, Rodney	DB/WR 1986-	QQ.
Harris Dadaas		
Harris, Rouney	WR 1991-	
Harris, Rodney	FS 20	04
Hart, Eugene	1923- C/T 1919-	j.
Hart Cases	1025	50
		٠Z٧
Hart, George	C/T 1919-	
	QB 1900, 02-	05
Hart, Harry A.	QB 1900, 02-	05
Hart, Harry A. Hart, Harry W.	QB 1900, 02- QB 1902, 05-	05 06
Hart, Harry A. Hart, Harry W.	QB 1900, 02- QB 1902, 05- OG 2007-	05 06 08
Hart, Harry A. Hart, Harry W. Hartley, Chet Hartley, Irwin	QB 1900, 02- QB 1902, 05- OG 2007- 19	05 06 08 915
Hart, Harry A. Hart, Harry W. Hartley, Chet Hartley, Irwin	QB 1900, 02- QB 1902, 05- OG 2007- 19	05 06 08 915
Hart, Harry A. Hart, Harry W. Hartley, Chet Hartley, Irwin Hartman, Herbert	QB 1900, 02- QB 1902, 05- OG 2007- 19 G 1939-	05 06 08 915 40
Hart, Harry A. Hart, Harry W. Hartley, Chet Hartley, Irwin Hartman, Herbert Hartwig, Justin	QB 1900, 02- QB 1902, 05- QG 2007- 19 G 1939- QT 1999-20	05 08 915 40
Hart, Harry A. Hart, Harry W. Hartfey, Chet Hartfey, Irwin Hartman, Herbert Hartwig, Justin Hartzog, Bobby	OB 1900, 02- OB 1902, 05- OG 2007- 11: G 1939- OT 1999-20 WR 2014	05 06 08 915 40 00 -15
Hart, Harry A. Hart, Harry W. Hartfey, Chet Hartfey, Irwin Hartman, Herbert Hartwig, Justin Hartzog, Bobby	OB 1900, 02- OB 1902, 05- OG 2007- !! G 1939- OT 1999-22 WR 2014 LB 22	06 08 915 40 915 15
Hart, Harry A. Hart, Harry W. Hartfey, Chet Hartfey, Irwin Hartman, Herbert Hartwig, Justin Hartzog, Bobby	OB 1900, 02- OB 1902, 05- OG 2007- !! G 1939- OT 1999-22 WR 2014 LB 22	06 08 915 40 915 15
Hart, Harry A. Hart, Harry W. Hartley, Chet Hartley, Irwin Hartman, Herbert Hartwig, Justin Hartzog, Bobby Harvey, Drew Harvey, Edward	OB 1900, 02- OB 1902, 05- OG 2007- !! G 1939- OT 1999-22 WR 2014 LB 22	06 08 915 40 915 15
Hair, Harry K. Hair, Harry W. Hair, Harry W. Hair(Bey, Irwin Hairtman, Herbert Hartwig, Justin Hartzog, Bobby Harvey, Drew Harvey, Edward Harvey, George	OB 1900, 02- OB 1902, 05- OG 2007- I1 G 1939- OT 1999-2: WR 2014 LB 20 C 186 G 1964,	05 06 08 915 40 00 -15 018
Hair, Harry M. Hair Harry W. Hair Harry W. Hair Hair, Indian Hair Hair Hair Hair Hair Hair Hair Hair	OB 9000, 02- OB 9000, 02- OB 902, 05- OG 2007- II G 1939- OT 1999-2C WR 2014 LB 22 C 18 G 1964, OG 2001-	05 06 08 915 40 01 15 16 16 16 16 16 16 16 16 16 16 16 16 16
Hair, Harry M. Hair Harry W. Hair Harry W. Hair Hair, Indian Hair Hair Hair Hair Hair Hair Hair Hair	OB 1900, 02- OB 1902, 05- OG 2007- I1 G 1939- OT 1999-2: WR 2014 LB 20 C 186 G 1964,	05 06 08 915 40 01 15 16 16 16 16 16 16 16 16 16 16 16 16 16
Hair, Harry M. Hair Harry W. Hair Harry W. Hair Hair, Indian Hair Hair Hair Hair Hair Hair Hair Hair	OB 9000, 02- QB 1902, 05- QB 1902, 05- QB 1902, 05- QB 1903- QB 1903- QB 1903- QB 1903- QB 1903- QB 1903- QB 1904,	05 06 08 915 40 00 -15 018 02 94
Hair, Harry K. Hair, Harry W. Hair, Harry W. Hair, Harry W. Hair Harry W. Hair Harry M. Hair Harry M. Harry M. Harry M. Harry M. Harry M. Harry M. Harvey, Edward Harvey, George Harvey, John Harvey, Steve Harvey, Steve Harvey, Steve	OB 9000, 02- OB 1902, 05- OG 2007- I1 G 1939- OT 1999-2: WR 2014 LB 27 C 18 G 1964, OG 2001- LB 1991 WR 1991	05 06 08 915 40 00 -15 018 02 94
Hair, Harry K. Hair, Harry W. Hair(Eley, Irwin Hairtely, Irwin Hairtman, Herbert Hairtwig, Justin Hairtzog, Bobby Harvey, Drew Harvey, Edward Harvey, George Harvey, George Harvey, Stewe Harvey, Stewe Harvey, Tony Harwey, Tony	OB 900, 02-  QB 1902, 05-  QB 1902, 05-  QB 1902, 05-  QB 1909-  It 1999-20  WR 2014  LB 2014  C 18  G 1964,  QG 2001  LB 1991-  WR 19  WR 21	05 06 08 915 40 00 -15 018 66 02 94
Hair, Harry K. Hair, Harry W. Hair(Hey, Irwin Hartman, Herbert Hartman, Herbert Hartwing, Justin Hartzog, Bobby Harvey, Drew Harvey, George Harvey, George Harvey, John Harvey, John Harvey, Toky Harvey, Toky Harwel, Toky Harwell, Nick (Capt.) Haselhorst, Todd	OB 9000, 02- OB 1902, 05- OB 1902, 05- OB 1902, 05- OB 1909- OB 2001- LB 1991- WR 19 WR 204- OB 2004-	05 06 08 915 40 01 15 16 16 16 16 16 16 16 16 16 16 16 16 16
Hair, Harry K. Hair, Harry W. Hair(Hey, Irwin Hartman, Herbert Hartman, Herbert Hartwing, Justin Hartzog, Bobby Harvey, Drew Harvey, George Harvey, George Harvey, John Harvey, John Harvey, Toky Harvey, Toky Harwel, Toky Harwell, Nick (Capt.) Haselhorst, Todd	OB 9000, 02- OB 1902, 05- OB 1902, 05- OB 1902, 05- OB 1909- OB 2001- LB 1991- WR 19 WR 204- OB 2004-	05 06 08 915 40 01 15 16 16 16 16 16 16 16 16 16 16 16 16 16
Hair, Harry K. Hair, Harry W. Hair(Hey, Irwin Hartman, Herbert Hartman, Herbert Hartwing, Justin Hartzog, Bobby Harvey, Drew Harvey, George Harvey, George Harvey, John Harvey, John Harvey, Toky Harvey, Toky Harwel, Toky Harwell, Nick (Capt.) Haselhorst, Todd	OB 9000, 02- OB 1902, 05- OB 1902, 05- OB 1902, 05- OB 1909- OB 2001- LB 1991- WR 19 WR 204- OB 2004-	05 06 08 915 40 01 15 16 16 16 16 16 16 16 16 16 16 16 16 16
Hair, Harry K. Hair, Harry W. Hair(Hey, Irwin Hartman, Herbert Hartman, Herbert Hartwing, Justin Hartzog, Bobby Harvey, Drew Harvey, George Harvey, George Harvey, John Harvey, John Harvey, Toky Harvey, Toky Harwel, Toky Harwell, Nick (Capt.) Haselhorst, Todd	OB 9000, 02- OB 1902, 05- OB 1902, 05- OB 1902, 05- OB 1909- OB 2001- LB 1991- WR 19 WR 204- OB 2004-	05 06 08 915 40 01 15 16 16 16 16 16 16 16 16 16 16 16 16 16
Hair, Harry K. Hair, Harry W. Hair(Hey, Irwin Hartman, Herbert Hartman, Herbert Hartwing, Justin Hartzog, Bobby Harvey, Drew Harvey, George Harvey, George Harvey, John Harvey, John Harvey, Toky Harvey, Toky Harwel, Toky Harwell, Nick (Capt.) Haselhorst, Todd	OB 9000, 02- OB 1902, 05- OB 1902, 05- OB 1902, 05- OB 1909- OB 2001- LB 1991- WR 19 WR 204- OB 2004-	05 06 08 915 40 01 15 16 16 16 16 16 16 16 16 16 16 16 16 16
Hair, Harry K. Hair, Harry W. Hair(Hey, Irwin Hartman, Herbert Hartman, Herbert Hartwing, Justin Hartzog, Bobby Harvey, Drew Harvey, George Harvey, George Harvey, John Harvey, John Harvey, Toky Harvey, Toky Harwel, Toky Harwell, Nick (Capt.) Haselhorst, Todd	OB 9000, 02- OB 1902, 05- OB 1902, 05- OB 1902, 05- OB 1909- OB 2001- LB 1991- WR 19 WR 204- OB 2004-	05 06 08 915 40 01 15 16 16 16 16 16 16 16 16 16 16 16 16 16
Hair, Harry K. Hair, Harry W. Hair(Hey, Irwin Hartman, Herbert Hartman, Herbert Hartwing, Justin Hartzog, Bobby Harvey, Drew Harvey, George Harvey, George Harvey, John Harvey, John Harvey, Toky Harvey, Toky Harwel, Toky Harwell, Nick (Capt.) Haselhorst, Todd	OB 9000, 02- OB 1902, 05- OB 1902, 05- OB 1902, 05- OB 1909- OB 2001- LB 1991- WR 19 WR 204- OB 2004-	05 06 08 915 40 01 15 16 16 16 16 16 16 16 16 16 16 16 16 16
Hair, Harry K. Hair, Harry W. Hair(Hey, Irwin Hartman, Herbert Hartman, Herbert Hartwing, Justin Hartzog, Bobby Harvey, Drew Harvey, George Harvey, George Harvey, John Harvey, John Harvey, Toky Harvey, Toky Harwel, Toky Harwell, Nick (Capt.) Haselhorst, Todd	OB 9000, 02- OB 1902, 05- OB 1902, 05- OB 1902, 05- OB 1909- OB 2001- LB 1991- WR 19 WR 204- OB 2004-	05 06 08 915 40 01 15 16 16 16 16 16 16 16 16 16 16 16 16 16
Hair, Harry K. Hair, Harry W. Hair(Hey, Irwin Hartman, Herbert Hartman, Herbert Hartwing, Justin Hartzog, Bobby Harvey, Drew Harvey, George Harvey, George Harvey, John Harvey, John Harvey, Toky Harvey, Toky Harwel, Toky Harwell, Nick (Capt.) Haselhorst, Todd	OB 9000, 02- OB 1902, 05- OB 1902, 05- OB 1902, 05- OB 1909- OB 2001- LB 1991- WR 19 WR 204- OB 2004-	05 06 08 915 40 01 15 16 16 16 16 16 16 16 16 16 16 16 16 16
Hair, Harry K. Hair, Harry W. Hair(Hey, Irwin Hartman, Herbert Hartman, Herbert Hartwing, Justin Hartzog, Bobby Harvey, Drew Harvey, George Harvey, George Harvey, John Harvey, John Harvey, Toky Harvey, Toky Harwel, Toky Harwell, Nick (Capt.) Haselhorst, Todd	OB 9000, 02- OB 1902, 05- OB 1902, 05- OB 1902, 05- OB 1909- OB 2001- LB 1991- WR 19 WR 204- OB 2004-	05 06 08 915 40 01 15 16 16 16 16 16 16 16 16 16 16 16 16 16
Hair, Harry K. Hair, Harry W. Hair(Hey, Irwin Hartman, Herbert Hartman, Herbert Hartwing, Justin Hartzog, Bobby Harvey, Drew Harvey, Edward Harvey, George Harvey, John Harvey, John Harvey, Toky Harvey, Toky Harwel, Toky Harwell, Nick (Capt.) Haselhorst, Todd	OB 9000, 02- OB 1902, 05- OB 1902, 05- OB 1902, 05- OB 1909- OB 2001- LB 1991- WR 19 WR 204- OB 2004-	05 06 08 915 40 01 15 16 16 16 16 16 16 16 16 16 16 16 16 16
Hair, Harry K. Hair, Harry W. Hair(Hey, Irwin Hartman, Herbert Hartman, Herbert Hartwing, Justin Hartzog, Bobby Harvey, Drew Harvey, Edward Harvey, George Harvey, John Harvey, John Harvey, Toky Harvey, Toky Harwel, Toky Harwell, Nick (Capt.) Haselhorst, Todd	OB 9000, 02- OB 1902, 05- OB 1902, 05- OB 1902, 05- OB 1909- OB 2001- LB 1991- WR 19 WR 204- OB 2004-	05 06 08 915 40 01 15 16 16 16 16 16 16 16 16 16 16 16 16 16
Hair, Harry K. Hair, Harry W. Hair(Hey, Irwin Hartman, Herbert Hartman, Herbert Hartwing, Justin Hartzog, Bobby Harvey, Drew Harvey, Edward Harvey, George Harvey, John Harvey, John Harvey, Toky Harvey, Toky Harwel, Toky Harwell, Nick (Capt.) Haselhorst, Todd	OB 9000, 02- OB 1902, 05- OB 1902, 05- OB 1902, 05- OB 1909- OB 2001- LB 1991- WR 19 WR 204- OB 2004-	05 06 08 915 40 01 15 16 16 16 16 16 16 16 16 16 16 16 16 16
Hair, Harry K. Hair, Harry W. Hair(Hey, Irwin Hartman, Herbert Hartman, Herbert Hartwing, Justin Hartzog, Bobby Harvey, Drew Harvey, Edward Harvey, George Harvey, John Harvey, John Harvey, Toky Harvey, Toky Harwel, Toky Harwell, Nick (Capt.) Haselhorst, Todd	OB 9000, 02- OB 1902, 05- OB 1902, 05- OB 1902, 05- OB 1909- OB 2001- LB 1991- WR 19 WR 204- OB 2004-	05 06 08 915 40 01 15 16 16 16 16 16 16 16 16 16 16 16 16 16
Hair, Harry K. Hair, Harry W. Hair(Hey, Irwin Hartman, Herbert Hartman, Herbert Hartwing, Justin Hartzog, Bobby Harvey, Drew Harvey, Edward Harvey, George Harvey, John Harvey, John Harvey, Toky Harvey, Toky Harwel, Toky Harwell, Nick (Capt.) Haselhorst, Todd	OB 9000, 02- OB 1902, 05- OB 1902, 05- OB 1902, 05- OB 1909- OB 2001- LB 1991- WR 19 WR 204- OB 2004-	05 06 08 915 40 01 15 16 16 16 16 16 16 16 16 16 16 16 16 16
Hair, Harry K. Hair, Harry W. Hair(Hey, Irwin Hartman, Herbert Hartman, Herbert Hartwing, Justin Hartzog, Bobby Harvey, Drew Harvey, Edward Harvey, George Harvey, John Harvey, John Harvey, Toky Harvey, Toky Harwel, Toky Harwell, Nick (Capt.) Haselhorst, Todd	OB 9000, 02- OB 1902, 05- OB 1902, 05- OB 1902, 05- OB 1909- OB 2001- LB 1991- WR 19 WR 204- OB 2004-	05 06 08 915 40 01 15 16 16 16 16 16 16 16 16 16 16 16 16 16
Hair, Harry K. Hair, Harry W. Hair(Hey, Irwin Hartman, Herbert Hartman, Herbert Hartwing, Justin Hartzog, Bobby Harvey, Drew Harvey, Edward Harvey, George Harvey, John Harvey, John Harvey, Toky Harvey, Toky Harwel, Toky Harwell, Nick (Capt.) Haselhorst, Todd	OB 9000, 02- OB 1902, 05- OB 1902, 05- OB 1902, 05- OB 1909- OB 2001- LB 1991- WR 19 WR 204- OB 2004-	05 06 08 915 40 01 15 16 16 16 16 16 16 16 16 16 16 16 16 16
Hair, Harry K. Hair, Harry W. Hair(Hey, Irwin Hartman, Herbert Hartman, Herbert Hartwing, Justin Hartzog, Bobby Harvey, Drew Harvey, Edward Harvey, George Harvey, John Harvey, John Harvey, Toky Harvey, Toky Harwel, Toky Harwell, Nick (Capt.) Haselhorst, Todd	OB 9000, 02- OB 1902, 05- OB 1902, 05- OB 1902, 05- OB 1909- OB 2001- LB 1991- WR 19 WR 204- OB 2004-	05 06 08 915 40 01 15 16 16 16 16 16 16 16 16 16 16 16 16 16
Hair, Harry K. Hair, Harry W. Hair(Hey, Irwin Hartman, Herbert Hartman, Herbert Hartwing, Justin Hartzog, Bobby Harvey, Drew Harvey, Edward Harvey, George Harvey, John Harvey, John Harvey, Toky Harvey, Toky Harwel, Toky Harwell, Nick (Capt.) Haselhorst, Todd	OB 9000, 02- OB 1902, 05- OB 1902, 05- OB 1902, 05- OB 1909- OB 2001- LB 1991- WR 19 WR 204- OB 2004-	05 06 08 915 40 01 15 16 16 16 16 16 16 16 16 16 16 16 16 16
Hair, Harry K. Hair, Harry W. Hair(Hey, Irwin Hartman, Herbert Hartman, Herbert Hartwing, Justin Hartzog, Bobby Harvey, Drew Harvey, Edward Harvey, George Harvey, John Harvey, John Harvey, Toky Harvey, Toky Harwel, Toky Harwell, Nick (Capt.) Haselhorst, Todd	OB 9000, 02- OB 1902, 05- OB 1902, 05- OB 1902, 05- OB 1909- OB 2001- LB 1991- WR 19 WR 204- OB 2004-	05 06 08 915 40 01 15 16 16 16 16 16 16 16 16 16 16 16 16 16
Hair, Harry K. Hair, Harry W. Hair(Hey, Irwin Hartman, Herbert Hartman, Herbert Hartwing, Justin Hartzog, Bobby Harvey, Drew Harvey, George Harvey, George Harvey, John Harvey, John Harvey, Toky Harvey, Toky Harwel, Toky Harwell, Nick (Capt.) Haselhorst, Todd	OB 9000, 02- OB 1902, 05- OB 1902, 05- OB 1902, 05- OB 1909- OB 2001- LB 1991- WR 19 WR 204- OB 2004-	05 06 08 915 40 01 15 16 16 16 16 16 16 16 16 16 16 16 16 16
Hair, Harry K. Hair, Harry W. Hair(Hey, Irwin Hartman, Herbert Hartman, Herbert Hartwing, Justin Hartzog, Bobby Harvey, Drew Harvey, George Harvey, George Harvey, John Harvey, John Harvey, Toky Harvey, Toky Harwel, Toky Harwell, Nick (Capt.) Haselhorst, Todd	OB 9000, 02- OB 1902, 05- OB 1902, 05- OB 1902, 05- OB 1903- OB 2001- LB 1993- WR 19 WR 204- OB 2004-	05 06 08 915 40 01 15 16 16 16 16 16 16 16 16 16 16 16 16 16
Hair, Harry K. Hair, Harry W. Hair(Hey, Irwin Hartman, Herbert Hartman, Herbert Hartwing, Justin Hartzog, Bobby Harvey, Drew Harvey, George Harvey, George Harvey, John Harvey, John Harvey, Toky Harvey, Toky Harwel, Toky Harwell, Nick (Capt.) Haselhorst, Todd	OB 9000, 02- OB 1902, 05- OB 1902, 05- OB 1902, 05- OB 1903- OB 2001- LB 1993- WR 19 WR 204- OB 2004-	05 06 08 915 40 01 15 16 16 16 16 16 16 16 16 16 16 16 16 16
Hair, Harry K. Hair, Harry W. Hair(Hey, Irwin Hartman, Herbert Hartman, Herbert Hartwing, Justin Hartzog, Bobby Harvey, Drew Harvey, George Harvey, George Harvey, John Harvey, John Harvey, Toky Harvey, Toky Harwel, Toky Harwell, Nick (Capt.) Haselhorst, Todd	OB 9000, 02- OB 1902, 05- OB 1902, 05- OB 1902, 05- OB 1903- OB 2001- LB 1993- WR 19 WR 204- OB 2004-	05 06 08 915 40 01 15 16 16 16 16 16 16 16 16 16 16 16 16 16
Hair, Harry K. Hair, Harry W. Hair(Hey, Irwin Hartman, Herbert Hartman, Herbert Hartwing, Justin Hartzog, Bobby Harvey, Drew Harvey, George Harvey, George Harvey, John Harvey, John Harvey, Toky Harvey, Toky Harwel, Toky Harwell, Nick (Capt.) Haselhorst, Todd	OB 9000, 02- OB 1902, 05- OB 1902, 05- OB 1902, 05- OB 1903- OB 2001- LB 1993- WR 19 WR 204- OB 2004-	05 06 08 915 40 01 15 16 16 16 16 16 16 16 16 16 16 16 16 16
Hair, Harry K. Hair, Harry W. Hair(Hey, Irwin Hartman, Herbert Hartman, Herbert Hartwing, Justin Hartzog, Bobby Harvey, Drew Harvey, George Harvey, George Harvey, John Harvey, John Harvey, Toky Harvey, Toky Harwel, Toky Harwell, Nick (Capt.) Haselhorst, Todd	OB 9000, 02- OB 1902, 05- OB 1902, 05- OB 1902, 05- OB 1903- OB 2001- LB 1993- WR 19 WR 204- OB 2004-	05 06 08 915 40 01 15 16 16 16 16 16 16 16 16 16 16 16 16 16
Hair, Harry K. Hair, Harry W. Hair(Hey, Irwin Hartman, Herbert Hartman, Herbert Hartwing, Justin Hartzog, Bobby Harvey, Drew Harvey, George Harvey, George Harvey, John Harvey, John Harvey, Toky Harvey, Toky Harwel, Toky Harwell, Nick (Capt.) Haselhorst, Todd	OB 9000, 02- OB 1902, 05- OB 1902, 05- OB 1902, 05- OB 1903- OB 2001- LB 1993- WR 19 WR 204- OB 2004-	05 06 08 915 40 01 15 16 16 16 16 16 16 16 16 16 16 16 16 16
Hair, Harry K. Hair, Harry W. Hair(Hey, Irwin Hartman, Herbert Hartman, Herbert Hartwing, Justin Hartzog, Bobby Harvey, Drew Harvey, George Harvey, George Harvey, John Harvey, John Harvey, Toky Harvey, Toky Harwel, Toky Harwell, Nick (Capt.) Haselhorst, Todd	OB 9000, 02- OB 1902, 05- OB 1902, 05- OB 1902, 05- OB 1903- OB 2001- LB 1993- WR 19 WR 204- OB 2004-	05 06 08 915 40 01 15 16 16 16 16 16 16 16 16 16 16 16 16 16
Hair, Harry K. Hair, Harry W. Hair(Hey, Irwin Hartman, Herbert Hartman, Herbert Hartwing, Justin Hartzog, Bobby Harvey, Drew Harvey, George Harvey, George Harvey, John Harvey, John Harvey, Toky Harvey, Toky Harwel, Toky Harwell, Nick (Capt.) Haselhorst, Todd	OB 9000, 02- OB 1902, 05- OB 1902, 05- OB 1902, 05- OB 1903- OB 2001- LB 1993- WR 19 WR 204- OB 2004-	05 06 08 915 40 01 15 16 16 16 16 16 16 16 16 16 16 16 16 16
Hair, Harry K. Hair, Harry W. Hair(Hey, Irwin Hartman, Herbert Hartman, Herbert Hartwing, Justin Hartzog, Bobby Harvey, Drew Harvey, George Harvey, George Harvey, John Harvey, John Harvey, Toky Harvey, Toky Harwel, Toky Harwell, Nick (Capt.) Haselhorst, Todd	OB 9000, 02- OB 1902, 05- OB 1902, 05- OB 1902, 05- OB 1903- OB 2001- LB 1993- WR 19 WR 204- OB 2004-	05 06 08 915 40 01 15 16 16 16 16 16 16 16 16 16 16 16 16 16
Hair, Harry K. Hair, Harry W. Hair(Hey, Irwin Hartman, Herbert Hartman, Herbert Hartwing, Justin Hartzog, Bobby Harvey, Drew Harvey, George Harvey, George Harvey, John Harvey, John Harvey, Toky Harvey, Toky Harwel, Toky Harwell, Nick (Capt.) Haselhorst, Todd	OB 9000, 02- OB 1902, 05- OB 1902, 05- OB 1902, 05- OB 1903- OB 2001- LB 1993- WR 19 WR 204- OB 2004-	05 06 08 915 40 01 15 16 16 16 16 16 16 16 16 16 16 16 16 16
Hair, Harry K. Hair, Harry W. Hair(Hey, Irwin Hartman, Herbert Hartman, Herbert Hartwing, Justin Hartzog, Bobby Harvey, Drew Harvey, George Harvey, George Harvey, John Harvey, John Harvey, Toky Harvey, Toky Harwel, Toky Harwell, Nick (Capt.) Haselhorst, Todd	OB 9000, 02- OB 1902, 05- OB 1902, 05- OB 1902, 05- OB 1903- OB 2001- LB 1994- WR 19 WR 204- OB 2004-	05 06 08 915 40 01 15 16 16 16 16 16 16 16 16 16 16 16 16 16
Hair, Harry K. Hair, Harry W. Hair(Hey, Irwin Hartman, Herbert Hartman, Herbert Hartwing, Justin Hartzog, Bobby Harvey, Drew Harvey, George Harvey, George Harvey, John Harvey, John Harvey, Toky Harvey, Toky Harwel, Toky Harwell, Nick (Capt.) Haselhorst, Todd	OB 9000, 02- OB 1902, 05- OB 1902, 05- OB 1902, 05- OB 1903- OB 2001- LB 1994- WR 19 WR 204- OB 2004-	05 06 08 915 40 01 15 16 16 16 16 16 16 16 16 16 16 16 16 16
Hair, Harry K. Hair, Harry W. Hair(Hey, Irwin Hartman, Herbert Hartman, Herbert Hartwing, Justin Hartzog, Bobby Harvey, Drew Harvey, George Harvey, George Harvey, John Harvey, John Harvey, Toky Harvey, Toky Harwel, Toky Harwell, Nick (Capt.) Haselhorst, Todd	OB 9000, 02- OB 1902, 05- OB 1902, 05- OB 1902, 05- OB 1903- OB 2001- LB 1994- WR 19 WR 204- OB 2004-	05 06 08 915 40 01 15 16 16 16 16 16 16 16 16 16 16 16 16 16
Hair, Harry K. Hair, Harry W. Hair(Hey, Irwin Hartman, Herbert Hartman, Herbert Hartwing, Justin Hartzog, Bobby Harvey, Drew Harvey, George Harvey, George Harvey, John Harvey, John Harvey, Toky Harvey, Toky Harwel, Toky Harwell, Nick (Capt.) Haselhorst, Todd	OB 9000, 02- OB 1902, 05- OB 1902, 05- OB 1902, 05- OB 1903- OB 2001- LB 1994- WR 19 WR 204- OB 2004-	05 06 08 915 40 01 15 16 16 16 16 16 16 16 16 16 16 16 16 16
Hair, Harry K. Hair, Harry W. Hair(Hey, Irwin Hartman, Herbert Hartman, Herbert Hartwing, Justin Hartzog, Bobby Harvey, Drew Harvey, George Harvey, George Harvey, John Harvey, John Harvey, Toky Harvey, Toky Harwel, Toky Harwell, Nick (Capt.) Haselhorst, Todd	OB 9000, 02- OB 1902, 05- OB 1902, 05- OB 1902, 05- OB 1903- OB 2001- LB 1994- WR 19 WR 204- OB 2004-	05 06 08 915 40 01 15 16 16 16 16 16 16 16 16 16 16 16 16 16
Hair, Harry K. Hair, Harry W. Hair(Hey, Irwin Hartman, Herbert Hartman, Herbert Hartwing, Justin Hartzog, Bobby Harvey, Drew Harvey, George Harvey, George Harvey, John Harvey, John Harvey, Toky Harvey, Toky Harwel, Toky Harwell, Nick (Capt.) Haselhorst, Todd	OB 9000, 02- OB 1902, 05- OB 1902, 05- OB 1902, 05- OB 1903- OB 2001- LB 1994- WR 19 WR 204- OB 2004-	05 06 08 915 40 01 15 16 16 16 16 16 16 16 16 16 16 16 16 16
Hair, Harry K. Hair, Harry W. Hair(Hey, Irwin Hartman, Herbert Hartman, Herbert Hartwing, Justin Hartzog, Bobby Harvey, Drew Harvey, George Harvey, George Harvey, John Harvey, John Harvey, Toky Harvey, Toky Harwel, Toky Harwell, Nick (Capt.) Haselhorst, Todd	OB 9000, 02- OB 1902, 05- OB 1902, 05- OB 1902, 05- OB 1903- OB 2001- LB 1994- WR 19 WR 204- OB 2004-	05 06 08 915 40 01 15 16 16 16 16 16 16 16 16 16 16 16 16 16
Hair, Harry K. Hair, Harry W. Hair(Hey, Irwin Hartman, Herbert Hartman, Herbert Hartwing, Justin Hartzog, Bobby Harvey, Drew Harvey, George Harvey, George Harvey, John Harvey, John Harvey, Toky Harvey, Toky Harwel, Toky Harwell, Nick (Capt.) Haselhorst, Todd	OB 9000, 02- OB 1902, 05- OB 1902, 05- OB 1902, 05- OB 1903- OB 2001- LB 1994- WR 19 WR 204- OB 2004-	05 06 08 915 40 01 15 16 16 16 16 16 16 16 16 16 16 16 16 16
Hair, Harry K. Hair, Harry W. Hair(Hey, Irwin Hartman, Herbert Hartman, Herbert Hartwing, Justin Hartzog, Bobby Harvey, Drew Harvey, George Harvey, George Harvey, John Harvey, John Harvey, Toky Harvey, Toky Harwel, Toky Harwell, Nick (Capt.) Haselhorst, Todd	OB 9000, 02- OB 1902, 05- OB 1902, 05- OB 1902, 05- OB 1903- OB 2001- LB 1994- WR 19 WR 204- OB 2004-	05 06 08 915 40 01 15 16 16 16 16 16 16 16 16 16 16 16 16 16
Hair, Harry K. Hair, Harry W. Hair(Hey, Irwin Hartman, Herbert Hartman, Herbert Hartwing, Justin Hartzog, Bobby Harvey, Drew Harvey, George Harvey, George Harvey, John Harvey, John Harvey, Toky Harvey, Toky Harwel, Toky Harwell, Nick (Capt.) Haselhorst, Todd	OB 9000, 02- OB 1902, 05- OB 1902, 05- OB 1902, 05- OB 1903- OB 2001- LB 1994- WR 19 WR 204- OB 2004-	05 06 08 915 40 01 15 16 16 16 16 16 16 16 16 16 16 16 16 16
Hair, Harry K. Hair, Harry W. Hair(Hey, Irwin Hartman, Herbert Hartman, Herbert Hartwing, Justin Hartzog, Bobby Harvey, Drew Harvey, George Harvey, George Harvey, John Harvey, John Harvey, Toky Harvey, Toky Harwel, Toky Harwell, Nick (Capt.) Haselhorst, Todd	OB 9000, 02- OB 1902, 05- OB 1902, 05- OB 1902, 05- OB 1903- OB 2001- LB 1994- WR 19 WR 204- OB 2004-	05 06 08 915 40 01 15 16 16 16 16 16 16 16 16 16 16 16 16 16
Hair, Harry K. Hair, Harry W. Hair(Hey, Irwin Hartman, Herbert Hartman, Herbert Hartwing, Justin Hartzog, Bobby Harvey, Drew Harvey, George Harvey, George Harvey, John Harvey, John Harvey, Toky Harvey, Toky Harwel, Toky Harwell, Nick (Capt.) Haselhorst, Todd	OB 9000, 02- OB 1902, 05- OB 1902, 05- OB 1902, 05- OB 1903- OB 2001- LB 1994- WR 19 WR 204- OB 2004-	05 06 08 915 40 01 15 16 16 16 16 16 16 16 16 16 16 16 16 16
Hair, Harry K. Hair, Harry W. Hair(Hey, Irwin Hartman, Herbert Hartman, Herbert Hartwing, Justin Hartzog, Bobby Harvey, Drew Harvey, George Harvey, George Harvey, John Harvey, John Harvey, Toky Harvey, Toky Harwel, Toky Harwell, Nick (Capt.) Haselhorst, Todd	OB 9000, 02- OB 1902, 05- OB 1902, 05- OB 1902, 05- OB 1903- OB 2001- LB 1994- WR 19 WR 204- OB 2004-	05 06 08 915 40 01 15 16 16 16 16 16 16 16 16 16 16 16 16 16
Hair, Harry K. Hair, Harry W. Hair(Hey, Irwin Hartman, Herbert Hartman, Herbert Hartwing, Justin Hartzog, Bobby Harvey, Drew Harvey, George Harvey, George Harvey, John Harvey, John Harvey, Toky Harvey, Toky Harwel, Toky Harwell, Nick (Capt.) Haselhorst, Todd	OB 9000, 02- OB 1902, 05- OB 1902, 05- OB 1902, 05- OB 1903- OB 2001- LB 1994- WR 19 WR 204- OB 2004-	05 06 08 915 40 01 15 16 16 16 16 16 16 16 16 16 16 16 16 16
Hart, Harry M. Hart Harry W. Hart Harry W. Hartley, Chet Hartley, Irwin Hartman, Herbert Hartwig, Justin Hartzog, Bobby Harvey, Edward Harvey, Edward Harvey, George Harvey, John Harvey, Steve Harvey, Steve Harvey, Steve Harvey, John Harvey, God	OB 9000, 02- OB 1902, 05- OB 1902, 05- OB 1902, 05- OB 1903- OB 2001- LB 1994- WR 19 WR 204- OB 2004-	05 06 08 915 40 01 15 16 16 16 16 16 16 16 16 16 16 16 16 16

V			
Hend	erson, Patrick	DE	1973
Hend	erson, Willis		1896
Henle	ey, June	RB E	1993-95
Henr	esy, Richard v. Justin	OL	
Henr	y, Justin y, Marcus y, Robert	W	R 2004-07
Henr	y, Robert on, Stacy	G/ LB	T 1976 1985-87
Hent	ges, David	G	1974
Hent	ges. Matt	W	
Herb	ert, Khalil ord, Marcus	RB Wi	
Herm	ick, Donald	Ť	1957
Hero	d, Ricki	W	
	l, Richard Charles	DE QE	
Hess	Donald	RB	1952-53
Hess,	Henry	RB RB	
Hess.	Oscar William	C	1899-1901
Heste	er, Oran		1894
	, Albert (Capt.) , Darren	CB	1901-04 1983
Hicks	, Emery (Capt.) , Marcus	LB	/G 1967-69
Hicks	, Marcus	DE	
Higgi	ns, Michael ns, Severt (Capt	RB .) T/(	
High,	Kareem	CB	1999-2000
Hill, C	on Iamilton	G QE	1940 1997
Har, e	larrison (Capt.)	WI	
Hill, I	rving	QE	
Hill, F Hill, T		RB DB	
	yler	S	2011
Hillea	ry, Chip	QE	1989-92
Hines	s, Jeffrey naw, Wallace	QE QE	
Hird,	Carl	E/	T 1942
	Wayne	C	1943-45
Hixor	ıw, Daniel n. J.C.	RE De	
Hoag	, Charles C.	ĽB	1981
	, Charles M. (Car uli, Ernest	ot.) RB T	1950-52 1918
Hoda	es. Alexander	······································	
Hodg	es, Jerone	Ť	1972-73
Hodg	es, Jerone es, Merle es, Warren	<u>C</u>	1953 1941-42
Hoes	ing, Robert	RB	
Hoga	n, Joe n, William	QE	
Hoga	n, William i, Archie	QE RB	
Holar	ni, Isi	ĎŤ	2016, 18
	erman, Fred		1923
	nd, Smith lay, George	ÖĞ RB	
Hollo	man. Amonte	DE	1985
Hollo	man, Ervin way, James way, Johnny	DT T	2000-01 1939-40
Hollo	way, Jannes way, Johnny	w	
HOIII	es, J.J.	DT	2017-18
Holf,	es, Tyler Dale	DL DE	2014 1968-70
Holt	Dick	MI	R 1002-05
Holt,	Dick Hobart James	RB	1915
Hom.	James olka Cullen	LB RB	2005-08
Home	olka, Josh	LB	2002-03
Hood	, Zack	OL.	2003-06
Hoov	er. Rav	LB	1986-87
Horki	mans, David		1897
		DE	1980-81
Horn,	Bryan		1056
Horn, Horn,	, Bryan , William back, Joe	C	1956 1993
Horn, Horn, Horn	Bryan William back, Joe e, Jamahl	C Wi	1956 1993 R 2019
Horn Horn Horn Horn Horn	Bryan William back, Joe e, Jamahl er, Thomas	WI G/	1956 1993 R 2019 T 1956
Horn Horn Horn Horn Horn Horn	Bryan William back, Joe e, Jamahl er, Thomas ung, Byron ung, George	RB C Wi G/ Wi	1956 1993 R 2019 T 1956 R 1988 G 1963-65
Horn Horn Horn Horn Horn Horn Hosa	Bryan William back, Joe e, Jamahl er, Thomas ung, Byron ung, George ck, William	C Wi G/ Wi C/	1956 1993 R 2019 T 1956 R 1988 G 1963-65 1973-75
Horn, Horni Horni Horni Horni Hosa Hosa Hous	Bryan William back, Joe e, Jamahl er, Thomas ung, Byron ung, George ck, William ord, Luke	C WI G/ WI C/ TÉ LS	1956 1993 R 2019 T 1956 R 1988 G 1963-65 1973-75 2020-22
Horn, Horni Horni Horni Horni Hosa Hous Hous	Bryan William back, Joe e, Jamahl er, Thomas ung, Byron ung, George ck, William ord, Luke eholder, Victor ton, Dewey	C Wi G/ Wi C/ TÉ LS RB	1956 1993 R 2019 T 1956 R 1988 G 1963-65 1973-75 2020-22 1914 /TE 1994-97
Horn Horn Horn Horn Horn Hosa Hosa Hous Hous	Bryan William Dack, Joe E, Jamahl Er, Thomas Ling, Byron Ling, George Ck, William Ling, Like Eholder, Victor Lon, Dewey Ling, Bryan Ling,	RE C WIII G/ W/ C/ TE LS RE DT	1956   1993   1993   1993   1993   1993   1995   1995   1995   1995   1995   1995   1995   1995   1995   1995   1995   1995   1995   1995   1995   1995   1995   1995   1995   1995   1995   1995   1995   1995   1995   1995   1995   1995   1995   1995   1995   1995   1995   1995   1995   1995   1995   1995   1995   1995   1995   1995   1995   1995   1995   1995   1995   1995   1995   1995   1995   1995   1995   1995   1995   1995   1995   1995   1995   1995   1995   1995   1995   1995   1995   1995   1995   1995   1995   1995   1995   1995   1995   1995   1995   1995   1995   1995   1995   1995   1995   1995   1995   1995   1995   1995   1995   1995   1995   1995   1995   1995   1995   1995   1995   1995   1995   1995   1995   1995   1995   1995   1995   1995   1995   1995   1995   1995   1995   1995   1995   1995   1995   1995   1995   1995   1995   1995   1995   1995   1995   1995   1995   1995   1995   1995   1995   1995   1995   1995   1995   1995   1995   1995   1995   1995   1995   1995   1995   1995   1995   1995   1995   1995   1995   1995   1995   1995   1995   1995   1995   1995   1995   1995   1995   1995   1995   1995   1995   1995   1995   1995   1995   1995   1995   1995   1995   1995   1995   1995   1995   1995   1995   1995   1995   1995   1995   1995   1995   1995   1995   1995   1995   1995   1995   1995   1995   1995   1995   1995   1995   1995   1995   1995   1995   1995   1995   1995   1995   1995   1995   1995   1995   1995   1995   1995   1995   1995   1995   1995   1995   1995   1995   1995   1995   1995   1995   1995   1995   1995   1995   1995   1995   1995   1995   1995   1995   1995   1995   1995   1995   1995   1995   1995   1995   1995   1995   1995   1995   1995   1995   1995   1995   1995   1995   1995   1995   1995   1995   1995   1995   1995   1995   1995   1995   1995   1995   1995   1995   1995   1995   1995   1995   1995   1995   1995   1995   1995   1995   1995   1995   1995   1995   1995   1995   1995   1995   1995   1995   1995   1995   1995   1995   1995   1995   1995
Horn Horn Horn Horn Horn Hosa Hous Hous Howa Howa Howa Howa	Bryan William back, Joe e, Jamahl er, Thomas ung, Byron ung, George ck, William ord, Luke eholder, Victor ton, Dewey ird, Bryan urd, Cavan ird, Cavan ird, Gavin	RB C WI G7 WI C7 TE LS RB OT LS LB	1956   1993   2019   7
Horn Horn Horn Horn Horn Hosa Hous Howa Howa Howa Howa Howa	Bryan William back, Joe e, Jamahl er, Thomas ung, Byron ung, George ck, William ord, Luke eholder, Victor ton, Dewey ard, Bryan urd, Cavan urd, Gavin ard, Gavin ard, Gay (Capt.)	RB C Will G/ WW C/ TÉ LS RB DT OL LB OL	1956   1993   2019   7   1956   7   1958   6   1963-65     6   1973-75     2020-22   1914   7TE   1984-97     1985-87   1988   2011-13   1990-93
Horn, Horn Horn Horn Horn Hosa Hous Hous Howa Howa Howa Howa Howa Howa Howa Howa	Bryan William back, Joe e, Jamahl er, Thomas ung, Byron ung, George ck, William rid, Luke eholder, Victor ton, Dewey rid, Bryan rid, Cavan rid, Gavin rid, Guy (Capt.) et on Michael	RB C Will G/ W/ TÉ LS RB DT OL LB OL T' 127	1956   1993   1993   1994   1995   1995   1995   1995   1995   1995   1995   1995   1995   1995   1995   1995   1995   1995   1995   1995   1995   1995   1995   1995   1995   1995   1995   1995   1995   1995   1995   1995   1995   1995   1995   1995   1995   1995   1995   1995   1995   1995   1995   1995   1995   1995   1995   1995   1995   1995   1995   1995   1995   1995   1995   1995   1995   1995   1995   1995   1995   1995   1995   1995   1995   1995   1995   1995   1995   1995   1995   1995   1995   1995   1995   1995   1995   1995   1995   1995   1995   1995   1995   1995   1995   1995   1995   1995   1995   1995   1995   1995   1995   1995   1995   1995   1995   1995   1995   1995   1995   1995   1995   1995   1995   1995   1995   1995   1995   1995   1995   1995   1995   1995   1995   1995   1995   1995   1995   1995   1995   1995   1995   1995   1995   1995   1995   1995   1995   1995   1995   1995   1995   1995   1995   1995   1995   1995   1995   1995   1995   1995   1995   1995   1995   1995   1995   1995   1995   1995   1995   1995   1995   1995   1995   1995   1995   1995   1995   1995   1995   1995   1995   1995   1995   1995   1995   1995   1995   1995   1995   1995   1995   1995   1995   1995   1995   1995   1995   1995   1995   1995   1995   1995   1995   1995   1995   1995   1995   1995   1995   1995   1995   1995   1995   1995   1995   1995   1995   1995   1995   1995   1995   1995   1995   1995   1995   1995   1995   1995   1995   1995   1995   1995   1995   1995   1995   1995   1995   1995   1995   1995   1995   1995   1995   1995   1995   1995   1995   1995   1995   1995   1995   1995   1995   1995   1995   1995   1995   1995   1995   1995   1995   1995   1995   1995   1995   1995   1995   1995   1995   1995   1995   1995   1995   1995   1995   1995   1995   1995   1995   1995   1995   1995   1995   1995   1995   1995   1995   1995   1995   1995   1995   1995   1995   1995   1995   1995   1995   1995   1995   1995   1995   1995   1995   1995   1995   1995   1995   1995   1995   1995
Horn, Horn Horn Horn Horn Hosa Hous Hous Howa Howa Howa Howa Howa Howa Howa Howa	Bryan William back, Joe e, Jamahl er, Thomas ung, George ck, William ord, Luke eholder, Victor ton, Dewey ord, Bryan ord, Cavan ord, Gavin ord, Guy (Capt.) erton, David ch, Michael ard, Robert	RE C Will G G C T E C RE D O O O O T T G G G G G G G G G G G G G G	1956   1958   1958   1958   1958   1958   1958   1958   1958   1958   1958   1958   1958   1958   1958   1958   1958   1958   1958   1958   1958   1958   1958   1958   1958   1958   1958   1958   1958   1958   1958   1958   1958   1958   1958   1958   1958   1958   1958   1958   1958   1958   1958   1958   1958   1958   1958   1958   1958   1958   1958   1958   1958   1958   1958   1958   1958   1958   1958   1958   1958   1958   1958   1958   1958   1958   1958   1958   1958   1958   1958   1958   1958   1958   1958   1958   1958   1958   1958   1958   1958   1958   1958   1958   1958   1958   1958   1958   1958   1958   1958   1958   1958   1958   1958   1958   1958   1958   1958   1958   1958   1958   1958   1958   1958   1958   1958   1958   1958   1958   1958   1958   1958   1958   1958   1958   1958   1958   1958   1958   1958   1958   1958   1958   1958   1958   1958   1958   1958   1958   1958   1958   1958   1958   1958   1958   1958   1958   1958   1958   1958   1958   1958   1958   1958   1958   1958   1958   1958   1958   1958   1958   1958   1958   1958   1958   1958   1958   1958   1958   1958   1958   1958   1958   1958   1958   1958   1958   1958   1958   1958   1958   1958   1958   1958   1958   1958   1958   1958   1958   1958   1958   1958   1958   1958   1958   1958   1958   1958   1958   1958   1958   1958   1958   1958   1958   1958   1958   1958   1958   1958   1958   1958   1958   1958   1958   1958   1958   1958   1958   1958   1958   1958   1958   1958   1958   1958   1958   1958   1958   1958   1958   1958   1958   1958   1958   1958   1958   1958   1958   1958   1958   1958   1958   1958   1958   1958   1958   1958   1958   1958   1958   1958   1958   1958   1958   1958   1958   1958   1958   1958   1958   1958   1958   1958   1958   1958   1958   1958   1958   1958   1958   1958   1958   1958   1958   1958   1958   1958   1958   1958   1958   1958   1958   1958   1958   1958   1958   1958   1958   1958   1958   1958   1958   1958   1958   1958   1958   1958   1958   1958   1958
Horn Horn Horn Horn Horn Horn Hosa Hous Hous Howa Howa Howa Howa Howa Howa Howa Howa	Bryan William back, Joe a, Jamahl e, Jamahl er, Thomas ung, Byron ung, George ck, William ord, Luke eholder, Victor ton, Dewey ird, Bryan ird, Cavan ird, Gavin ird, Gavin ird, Guy (Capt.) erton, David ch, Michael ard, Robert leston, Arthur	RB CC WW GG GG WW TE TE TS RB RB RB DD DD DD DD T CD LB CD	1956   1958   1958   1958   1958   1958   1958   1958   1958   1958   1958   1958   1958   1958   1958   1958   1958   1958   1958   1958   1958   1958   1958   1958   1958   1958   1958   1958   1958   1958   1958   1958   1958   1958   1958   1958   1958   1958   1958   1958   1958   1958   1958   1958   1958   1958   1958   1958   1958   1958   1958   1958   1958   1958   1958   1958   1958   1958   1958   1958   1958   1958   1958   1958   1958   1958   1958   1958   1958   1958   1958   1958   1958   1958   1958   1958   1958   1958   1958   1958   1958   1958   1958   1958   1958   1958   1958   1958   1958   1958   1958   1958   1958   1958   1958   1958   1958   1958   1958   1958   1958   1958   1958   1958   1958   1958   1958   1958   1958   1958   1958   1958   1958   1958   1958   1958   1958   1958   1958   1958   1958   1958   1958   1958   1958   1958   1958   1958   1958   1958   1958   1958   1958   1958   1958   1958   1958   1958   1958   1958   1958   1958   1958   1958   1958   1958   1958   1958   1958   1958   1958   1958   1958   1958   1958   1958   1958   1958   1958   1958   1958   1958   1958   1958   1958   1958   1958   1958   1958   1958   1958   1958   1958   1958   1958   1958   1958   1958   1958   1958   1958   1958   1958   1958   1958   1958   1958   1958   1958   1958   1958   1958   1958   1958   1958   1958   1958   1958   1958   1958   1958   1958   1958   1958   1958   1958   1958   1958   1958   1958   1958   1958   1958   1958   1958   1958   1958   1958   1958   1958   1958   1958   1958   1958   1958   1958   1958   1958   1958   1958   1958   1958   1958   1958   1958   1958   1958   1958   1958   1958   1958   1958   1958   1958   1958   1958   1958   1958   1958   1958   1958   1958   1958   1958   1958   1958   1958   1958   1958   1958   1958   1958   1958   1958   1958   1958   1958   1958   1958   1958   1958   1958   1958   1958   1958   1958   1958   1958   1958   1958   1958   1958   1958   1958   1958   1958   1958   1958   1958   1958   1958   1958
Horn, Houst Houst How How How Huban How Huban Hu	Bryan William back, Joe e, Jamahl e, Jamahl er, Thomas ung, Byron ung, George ck, William ord, Luke eholder, Victor ton, Dewey ord, Bryan ord, Cavan ord, Gavin ord, Gavin ord, Gavin orth, Michael and, Robert leston, Arthur on, Paul oeth, Bobby	RB	1956   1958   1958   1958   1958   1958   1958   1958   1958   1958   1958   1958   1958   1958   1958   1958   1958   1958   1958   1958   1958   1958   1958   1958   1958   1958   1958   1958   1958   1958   1958   1958   1958   1958   1958   1958   1958   1958   1958   1958   1958   1958   1958   1958   1958   1958   1958   1958   1958   1958   1958   1958   1958   1958   1958   1958   1958   1958   1958   1958   1958   1958   1958   1958   1958   1958   1958   1958   1958   1958   1958   1958   1958   1958   1958   1958   1958   1958   1958   1958   1958   1958   1958   1958   1958   1958   1958   1958   1958   1958   1958   1958   1958   1958   1958   1958   1958   1958   1958   1958   1958   1958   1958   1958   1958   1958   1958   1958   1958   1958   1958   1958   1958   1958   1958   1958   1958   1958   1958   1958   1958   1958   1958   1958   1958   1958   1958   1958   1958   1958   1958   1958   1958   1958   1958   1958   1958   1958   1958   1958   1958   1958   1958   1958   1958   1958   1958   1958   1958   1958   1958   1958   1958   1958   1958   1958   1958   1958   1958   1958   1958   1958   1958   1958   1958   1958   1958   1958   1958   1958   1958   1958   1958   1958   1958   1958   1958   1958   1958   1958   1958   1958   1958   1958   1958   1958   1958   1958   1958   1958   1958   1958   1958   1958   1958   1958   1958   1958   1958   1958   1958   1958   1958   1958   1958   1958   1958   1958   1958   1958   1958   1958   1958   1958   1958   1958   1958   1958   1958   1958   1958   1958   1958   1958   1958   1958   1958   1958   1958   1958   1958   1958   1958   1958   1958   1958   1958   1958   1958   1958   1958   1958   1958   1958   1958   1958   1958   1958   1958   1958   1958   1958   1958   1958   1958   1958   1958   1958   1958   1958   1958   1958   1958   1958   1958   1958   1958   1958   1958   1958   1958   1958   1958   1958   1958   1958   1958   1958   1958   1958   1958   1958   1958   1958   1958   1958   1958   1958   1958   1958   1958   1958
Horn, Horn, Horni Horni Horni Horni Hossi House Howe Howe Howe Howe Howe Howe Howe How	Bryan William back, Joe e, Jamahl e, Jamahl er, Thomas ung, Byron ung, George ck, William ord, Luke eholder, Victor ton, Dewey ard, Bryan ard, Cavan ard, Gavin ard, Gavin ard, Gavin ard, Robert leston, Arthur on, Paul peth, Bobby es, Chris	RB	1956   1958   1958   1958   1958   1958   1958   1958   1958   1958   1958   1958   1958   1958   1958   1958   1958   1958   1958   1958   1958   1958   1958   1958   1958   1958   1958   1958   1958   1958   1958   1958   1958   1958   1958   1958   1958   1958   1958   1958   1958   1958   1958   1958   1958   1958   1958   1958   1958   1958   1958   1958   1958   1958   1958   1958   1958   1958   1958   1958   1958   1958   1958   1958   1958   1958   1958   1958   1958   1958   1958   1958   1958   1958   1958   1958   1958   1958   1958   1958   1958   1958   1958   1958   1958   1958   1958   1958   1958   1958   1958   1958   1958   1958   1958   1958   1958   1958   1958   1958   1958   1958   1958   1958   1958   1958   1958   1958   1958   1958   1958   1958   1958   1958   1958   1958   1958   1958   1958   1958   1958   1958   1958   1958   1958   1958   1958   1958   1958   1958   1958   1958   1958   1958   1958   1958   1958   1958   1958   1958   1958   1958   1958   1958   1958   1958   1958   1958   1958   1958   1958   1958   1958   1958   1958   1958   1958   1958   1958   1958   1958   1958   1958   1958   1958   1958   1958   1958   1958   1958   1958   1958   1958   1958   1958   1958   1958   1958   1958   1958   1958   1958   1958   1958   1958   1958   1958   1958   1958   1958   1958   1958   1958   1958   1958   1958   1958   1958   1958   1958   1958   1958   1958   1958   1958   1958   1958   1958   1958   1958   1958   1958   1958   1958   1958   1958   1958   1958   1958   1958   1958   1958   1958   1958   1958   1958   1958   1958   1958   1958   1958   1958   1958   1958   1958   1958   1958   1958   1958   1958   1958   1958   1958   1958   1958   1958   1958   1958   1958   1958   1958   1958   1958   1958   1958   1958   1958   1958   1958   1958   1958   1958   1958   1958   1958   1958   1958   1958   1958   1958   1958   1958   1958   1958   1958   1958   1958   1958   1958   1958   1958   1958   1958   1958   1958   1958   1958   1958   1958   1958   1958   1958
Horn, Horni Horni Horni Horni Horni Hosa Howa Howa Howa Howa Howa Howa Howa How	Bryan William back, Joe e, Jamahl er, Thomas Jing, Byron Jing, George ck, William ord, Luke eholder, Victor toin, Dewey ard, Bryan ard, Cavan ard, Gavin ard, Gavin ard, Gavin ch, Michael ard, Robert leston, Arthur on, Paul peth, Bobby es, Chris es, Larry Ismae	RES	1956   1993   1993   1994   1995   1995   1995   1995   1995   1995   1995   1995   1995   1995   1995   1995   1995   1995   1995   1995   1995   1995   1995   1995   1995   1995   1995   1995   1995   1995   1995   1995   1995   1995   1995   1995   1995   1995   1995   1995   1995   1995   1995   1995   1995   1995   1995   1995   1995   1995   1995   1995   1995   1995   1995   1995   1995   1995   1995   1995   1995   1995   1995   1995   1995   1995   1995   1995   1995   1995   1995   1995   1995   1995   1995   1995   1995   1995   1995   1995   1995   1995   1995   1995   1995   1995   1995   1995   1995   1995   1995   1995   1995   1995   1995   1995   1995   1995   1995   1995   1995   1995   1995   1995   1995   1995   1995   1995   1995   1995   1995   1995   1995   1995   1995   1995   1995   1995   1995   1995   1995   1995   1995   1995   1995   1995   1995   1995   1995   1995   1995   1995   1995   1995   1995   1995   1995   1995   1995   1995   1995   1995   1995   1995   1995   1995   1995   1995   1995   1995   1995   1995   1995   1995   1995   1995   1995   1995   1995   1995   1995   1995   1995   1995   1995   1995   1995   1995   1995   1995   1995   1995   1995   1995   1995   1995   1995   1995   1995   1995   1995   1995   1995   1995   1995   1995   1995   1995   1995   1995   1995   1995   1995   1995   1995   1995   1995   1995   1995   1995   1995   1995   1995   1995   1995   1995   1995   1995   1995   1995   1995   1995   1995   1995   1995   1995   1995   1995   1995   1995   1995   1995   1995   1995   1995   1995   1995   1995   1995   1995   1995   1995   1995   1995   1995   1995   1995   1995   1995   1995   1995   1995   1995   1995   1995   1995   1995   1995   1995   1995   1995   1995   1995   1995   1995   1995   1995   1995   1995   1995   1995   1995   1995   1995   1995   1995   1995   1995   1995   1995   1995   1995   1995   1995   1995   1995   1995   1995   1995   1995   1995   1995   1995   1995   1995   1995   1995   1995   1995   1995   1995   1995
Horn, Horni Horni Horni Horni Horni Housa Howa Howa Howa Howa Howa Howa Howa How	Bryan William back, Joe e, Jamahl er, Thomas Jing, Byron Jing, George ck, William ord, Luke eholder, Victor ton, Dewey Jing, George ck, William ord, Cuke eholder, Victor ton, Dewey Jing, Bryan Jing, Gavin Jing, Guy (Capt.) erton, David ch, Michael ard, Robert leston, Arthur on, Paul peth, Bobby es, Chris es, Carry James Larry James Louis	REB   REB	1956   1993   1993   1994   1995   1995   1995   1996   1996   1996   1996   1996   1996   1996   1996   1996   1996   1996   1996   1996   1996   1996   1996   1996   1996   1996   1996   1996   1996   1996   1996   1996   1996   1996   1996   1996   1996   1996   1996   1996   1996   1996   1996   1996   1996   1996   1996   1996   1996   1996   1996   1996   1996   1996   1996   1996   1996   1996   1996   1996   1996   1996   1996   1996   1996   1996   1996   1996   1996   1996   1996   1996   1996   1996   1996   1996   1996   1996   1996   1996   1996   1996   1996   1996   1996   1996   1996   1996   1996   1996   1996   1996   1996   1996   1996   1996   1996   1996   1996   1996   1996   1996   1996   1996   1996   1996   1996   1996   1996   1996   1996   1996   1996   1996   1996   1996   1996   1996   1996   1996   1996   1996   1996   1996   1996   1996   1996   1996   1996   1996   1996   1996   1996   1996   1996   1996   1996   1996   1996   1996   1996   1996   1996   1996   1996   1996   1996   1996   1996   1996   1996   1996   1996   1996   1996   1996   1996   1996   1996   1996   1996   1996   1996   1996   1996   1996   1996   1996   1996   1996   1996   1996   1996   1996   1996   1996   1996   1996   1996   1996   1996   1996   1996   1996   1996   1996   1996   1996   1996   1996   1996   1996   1996   1996   1996   1996   1996   1996   1996   1996   1996   1996   1996   1996   1996   1996   1996   1996   1996   1996   1996   1996   1996   1996   1996   1996   1996   1996   1996   1996   1996   1996   1996   1996   1996   1996   1996   1996   1996   1996   1996   1996   1996   1996   1996   1996   1996   1996   1996   1996   1996   1996   1996   1996   1996   1996   1996   1996   1996   1996   1996   1996   1996   1996   1996   1996   1996   1996   1996   1996   1996   1996   1996   1996   1996   1996   1996   1996   1996   1996   1996   1996   1996   1996   1996   1996   1996   1996   1996   1996   1996   1996   1996   1996   1996   1996   1996   1996   1996   1996   1996   1996
Horn, Horni Horni Horni Horni Horni Hosa Hosa Howa Howa Howa Howa Howa Howa Howa How	Bryan William back, Joe e, Jamahl er, Thomas Jing, Byron Jing, George ck, William ord, Luke eholder, Victor ton, Dewey Jind, Gayan Jind, Cavan Jind, C	RE	1915 2005-08 2005-08 2005-08 2003-05 2003-05 2003-06 1987-89 1986-87 1980-81 1956-87 1993-87 1995-87 1995-87 2002-22 1914 77E 1994-97 1985-87 1988 2011-13 8 1990-93 1975-79 1955-57 1955-57 1917 2017-18

Hundelt, Bill	OT	1986-89
Hunt, Dameon Hunt Tyler	OG FB/LB	1996-99 2010-12
Hunt, Tyler Hunt, William Hunter Grant	DB	1966-68
Hunter, Grant Hunter, Sam	Ţ	1966-68 1940, 42
Hunter, Sam	TE/OG	1944 1999-2002
Hurst, David Hutchens, Eddie	DB	1967-68
-		
		1070
Ice, Steven Idol, Milward	DB	1979 1918
Idoux, John		1948-50
Imwalle Scott	ÖĞ	1989-91
Ingram, Tertavian	WR	2008, 10
Irvin, Derrick Irvin, Leroy	WR DB	1994 1976-79
lse, Charles	RB	1903-05
Isham, Steve	G	1984, 86-87
Ivey, Carl	ĎΒ	2000-01
J		
Jablonski, Blake	H/QB	2012-13
Jack, William	T	1939-40
Jackson, James	TE/LB	1975, 77-79 1966-68
Jackson, John Jackson, Marquis	RB/E WR	2011
Jakobcic, Rudolph	G	1968-69
James, Darley (Capt.)	T/G	1913-15
	ŘB	1968
Jarrett, James Jarvis, Chuck	OF	1959-61 1997-2000
Jaynes, David	ÓB	1971-73
Jaynes, David Jeffers, Reilly	LS	2012-14
Jenkinson, J. (Capt.)	RB	1899-1902
Jennings, Drue Jessie, Ronnie	DB WR	1967 1969-70
Jewett, Frank	<del>Y</del> ''`	1891
Jobbins, Justin	TB	1989
Johner, Matt	QB	1995-97
Johnson, Ben Johnson, Buford	TE LB	2014-17 1978
Johnson, C. I.		1931
Johnson, C. I. Johnson, Chaka Johnson, Charles	ŘB	1990-92
Johnson, Charles	RB	1893
Juliisuli, Ciyue	DB	1983
Johnson, Dion Johnson, Don	DT T	1996-99 1942
Johnson, Hassan	WR	2004-05
Johnson, Hugh (Capt.) Johnson, Isaiah	Ť	1946-48
Johnson, Isaiah	S	2013-14
Johnson, J.J. Johnson, Jeff	OLB K	1995-98 1985
Johnson, Kenneth	<u>წ</u>	1965-66
Johnson Ir Karr	WR	2017-18
Johnson, Kyron	LB	2017-19 1963-65
Johnson, Kyron Johnson, Michael Johnson, Moderick Johnson, Pemuise	RB WR	2003
	DB	2002-03
Johnson, Richard	DT	2008-11
Johnson, Robert Johnson, Steven Johnson, Tedarian Johnson, Thomas (Capt.)	WR	1981-83
Johnson, Tedarian	LB DL	2008-11 2013-14
Johnson, Thomas (Capt.)	QB	1908-10
Johnson, Wardell	RB	1976-77
	RB TË	2016
Jones, Adrian (Capt.) Jones, Chris	DF	1993-96
Jones, Chuck	DE	2003
Jones, Daryl	DT	1993
Jones, Earnest (E.J.)	RB	1981-83
Iones Gregory	TF/G	1976
Jones, John (Capt.)	0G	1991-94
Jones, Jonathan	WR	2013
Jones, Liam	K	2017-19
Jones, Manolito	TF	1995-97
Jones, Marcellus	WR	1999-2002
Jones, Paul (Capt.)	T/G	1917-21
Jones, Richard	QB	1970
Jones Steve	DF	1992-95
Jones, Timothy		1978
Jones, Vearl	Ť	1965
Jones, Adrian (Capt.) Jones, Chris Jones, Chris Jones, Chris Jones, Daryl Jones, Baryl Jones, Earnest (E.J.) Jones, Elijäh Jones, Gregory Jones, John (Capt.) Jones, John Capt.) Jones, Marolito Jones, Marcellus Jones, Marcellus Jones, Richard Jones, Richard Jones, Richard Jones, Richard Jones, Steve Jones, Steve Jones, Timothy Jones, Wart Jones, Wart	CB	1999-2002
K		
Kabler, Jess	T	1916
Kabler, Levi	RB	1910-11
Kann, Eric	P/K	2014-15
Kamara, Azur	DF	1980-83 2018-19
Kampert, George	Ť	1919
Kampschroeder, Halley	QB	1964-66
Kande, Prinz	DB/LB	2010-11, 13
Kabler, Jess Kábler, Levi Kahn, Eric Kallmeyer, Kenneth (Bruce) Kamara, Azur Kampert, George Kampschröeder, Halley Kande, Prinz Kane, Herbert Kane, Kevin (Capt.)	1B	2002-05
(cupt.)		2002 03

Kay, Morris (Capt.)	RB	1951-53
Keating, Con	QB	1961-62
Keeler, Eric	LB	1984
Keeling, Ross	ζ	1913-15
Keith, Charlton	DE	2004-05
Kell, Kenneth	QB	1932, 34
Keller, Charles	Ğ	1943-44
Kelley, Pat	RB	1982-84
Kemp, Jerome Kemp, Lawrence	S	2003-06
Kemp, Lawrence	RB	1979-80
Kennard, George	G	1949-51
Kennaw, Michael	TE	1979-80
Kennedy, Albert (Capt.)	QB	1895-97
Kennedy, Archie Kennedy, Max	E	1931
Kennedy, Max	E	1945
Kerbel, Dennis	K	1975
Kern, Julius Kern, William	G	1939-41
Kern, William	Ţ	1940
Kerns, Kurt	OT	1986
King, Corey King, Franklin	DT	2015
King, Franklin	DT	1975-78
King, Gerald	DE	1970-72
King, Nigel King, Orville	WR	2014
King, Orville	Ť	1961
Kinner, Ke'aun	RB	2015-16
Kinsey, Mario	QB	2001
Kinzie, John (Capt.) Kinzie, Wilbur (Capt.)	QB	1891-92
	RB DT	1890-92
Kipp, Cory	υι ÷	2002-03
Kirschbaum, Craig	Ļ	1982-83
Kirshman, Stanley (Capt.)	T FB	1958-61
Kissell, Spencer	FB	1967 1930-31
Kite, Maurice	K	1930-31
Klemp, Louis	LS	2016-17, 19
Klusman, Logan	WR	2010-17, 19
Knighton, Chase Knighton, Kyle	DÉ	2003
Knoff, Kurt	DB	1972-75
Knowles, Richard	T/G	1952-54
Koehly, Joe	RB	2000
Koncz Mark	DT	1987-89
Koncz, Mark Konek, Pete	RB	1951-52
Kopp, Kevin	DT	1993-96
Kosko, John	S	2005
Kovatch, Richard (Capt.)	DE	1973-75
Krattli, Tom	QB	1974
	G	1955-57
Kraus, Robert (Capt.) Krebs, Rollo	Ť	1899
Kreutzer, Robert	C	1965-67
Kreutzer, Robert Krueger, Max	E/QB	1921-23
Kullberg, Steve	TE	1998-99
Kullman, Carl	G	1925-27
Kurtenbach, Nick	RB	2004-05
Kutz, William		1890-93
Kvaternik, Zvonimir	G	1931-33
Kyles, Augusta	G	1977-80
L		
Lacey, Von	DL	1984, 86-87
Lacy, Brandon	DE	2001-02
Lamb, Jonathan	S/WR	2003-06
Lamkin Dorwin	T	1944

acey, Von	DL	1984, 86-87
acy, Brandon	DE	2001-02
amb, Jonathan	S/WR	2003-06
amkin, Dorwin	Ť	1944
amping, Henry	RB	1949-50
ane, Raymond	RB	1956
ane, Santana	CB	2001
angford, Cecil	٠	1944-45
aptad, Jake	DE	2007-10
arson, John	DE	2006-08
aslett, Howard (Capt.)	E	1916, 18-19
assiter, Kwamie	FS	1992-94
assiter II, Kwamie	WR	2017-19
assiter, Kwinton	.CB	2022
atimore, Denver	TE	2002-03
attin, Clarence	Ť	1925-26
aub, Robert	RB	1934
aughlin, Henry (Capt.)	FB	1950-51, 54
awellin, Samuel	Ť	1915
awrence, Arthur	RB	1927-29
awrence, Beau	ÖL	2016
awrence, David (Capt.)	· <del>†</del>	1977, 79-81
Laws, Clarence	DE	2001
awson, Stephen	Ť	1968-70
ea, Eugene		1944
eClair, Andrew	.TB	1998-99
edford, Larry	G	1963
ee, Edwin	Ť	1947-48
ee, Malcolm	DL	2019-22
ee, Mike	S	2016-19
_eighty, William	С	1901
eiker, Tony	RB	1961-63
emon, Michael	LB	1973-74
emster, Devon	RB	1934
enhart, William	·T	1938-39
_eo, Tom	G	1955
eoni, Paul	.E	1951-52
_etcavits, James	.E	1955-57
etourneau, Jake	DB	2000-02
Levine, L.T.	RB	1992-95
ewandowski, Pat	DL/OL	2011-14
ewis, Dakota	LB	2007-08, 10

Ma	rxmi	ller, Rex		В	,	1945
Ma Ma	sanio	ou, Joe ello, John (	(ant)	DG G	i	1983
Μâ	ison,	Edward	cupt.)	<u>E</u> .		1918
		Lindsey		T B		1975-77
Ma	sone	r, Paul r, Richard		<u>E</u> .		1963
Ma	ssare	r, Richard , Quido , Eric		G		1938-40
Ma	ithies	, Eric on, William	1	DT T		1994 1892-94
Ma	itthe	ws, Christia	n	W		2010-11, 13
		Marvin anga, Chris	(Capt )	DE		1984-87
Ma	iura,	Brian	(cupi.)	W	R/LB	2011, 13 2016-17, 19
		ry, Kyle Robert		CE E	} 	2016-17, 19
Ma	iyes,	Adrian		ÖL		2005, 07-08
Ma	Zyck Adar	, Larry		OL	:	2014-15 1981
Mc	Adar	n, John ns, Carl		······RE	g	1920-22
MC	Ande	erson, Bran	don (Ca			2004-07
		fe, Richard e, Victor		DE 197		2011
Mc	Burr	ows, Gerald	1	CE	[	1991-94
Mc	Cale	, Scott o, Willie		DL DE		1988-90 2018-19
Mo	:Call,	Tommy		G		1930, 34-35
		y, Scott oll, John		RE DE		1975
Ma	Carte	r Duane		G		1945
Mo	Carth	ny, Lynn (Ca 7, Virgil	apt.)	Ě		1955-57 1904, 06
Mc	Cask	ill, Lorenzo		······································		2022
		n, Nick ey III, Clyde		OL OL		2004
		Justin		W	R	2015, 17-19
Mo	Clen	don, Harold		RE		2002-03
Ma	Clint	on, Curtis ( on, James (	(Capt.)	RE DL		1959-61
Mo	Cord	, Jeff		K		1994-96
Mc Mc	Corn	nack, Micha nick, Georg	el (Cap	t.) T		1948-50 1928
				RE		1904
Mo	Coy,	Frank John		DE Ce		2003
Mc	Coy,	Johnny Michael		G		1970-71
Mc	Cracl	ken, Clark		ĽB		2003-04
Mc	Cran Crav.	ey, Joseph John		G T		1978 1979
		John Charles		RE	8	1956-57
		iugh, Jeren el, Mike	niah	<u>S</u>		2018-19
Mc	Dani	el, Willie		·····Ť		1967
		nott, Sean		IE QE	/LS	1995-97, 99
MIC	DOIL	ald, Andrew ald, Anthon	ıy	ĽB		2012
Mo	Dona	ald, Clifford ald, Dexter		RE Ce		1947-49 2011, 13-14
Mc	Doug	gald, Bradle	ey	W	R/S	2009-12
		nd, John	(Capt )	QE QE		1953-54 1960-62
Mc	Gee,	nd, Roger Sandy	(Capt.)	W		1983, 85
Mc	Gona	igle, Scott		DE		1979
Mc	Grav	an, George i, Brett		E Ni	,	1968-69 1994-97
Mc	Grew	i, Harden				1940
Mc	Griff, Intos	Erick h. Terry		W	K 8/08	2010
Mc	Kenr	ia, John		RE	, u.	1901
Mc Ma	Kinn	ey, Ty		DL		2013
Mc	Kowi	n, Larry		QE	<u>.</u>	1957-58
Mo	Lean	, John		E	· · · · · · · · · · · · · · · · · · ·	1922-23
Mc	Milla	n, David (C	apt.)	DE		2001-04
Mo	Millia	n, Gordon		G		1926-27
Mc	Murr	ay, Artnur inton. Malc	olm	RE	s 	1905
Mc	Neel	ey, Robert		DE	3	1978-81
Ma	Nort Nülfv	on, Kyle 7. Ted		TÉ		19/8-81
Мс	Nutt	Lynne		QE	3	1946-47
Mo	Quee	en, Kamero orrest	n	W	R {	2017-19
Me	ade,	Steven		Ť		1941
Me	ars, .	John Ouinn		DĒ	}	1969 יובחומכ
Me	dfor	d, Jacky		G/	<u>′</u>	1967
Me Ma	hrer,	David		ĽB		1979-82
Me	ier, k	erry		QE	3/WR	2006-09
Me	ier, N	filton		B		1937
Me	ndel	i, meiville John		I		1977 1977
Me	rkel,	Monte		Ţ	<u> </u>	1938-41
Mé	rritt,	Gerry		ŘĚ		1957-58 2010-11
Me	yn, F	red		C		1940 20106 20106 2010 2011 2013 2015 2010 2013 2015 2010 2015 2010 2015 2010 2015 2010 2015 2010 2010
Мí	cek, S	s lames		QE \\\	R	1962-64
: ::!	anael	o, Junica		vv		13/4 /0

	///	
Michaels, Ronald	RB	1959-61
Michaelson, Manley		1903-04
Mickens, Lester	WR FB	1978-80
Miles, Ben	QB	2019
Miles, Manny Miles, Schyler	LB20	
Miller, Adam	OT	1999
Miller, Daniel	RB	1965
Miller, Darrian	RB	2011, 13
Miller, Delvin	DB	1978-80
Miller, Edward	Ť	1943
Miller, Frank	RB	1912
Miller, Grant	Ē	1957
Miller, Ralph		8-39, 41
Miller, Rich	LB	2021-22
Miller, Robert A. Miller, Robert L. (Capt.)	RB RB	1943 1972-74
Miller, Robert L. (Capt.) Miller, Jr., Tyrone	CB	2015-18
Miller, William		1905-07
Mills, Derick		000-03
Mills, James	G	1959-61
Millweard, T.J.	QB	2014-15
Milton, Charles	C	1912
Milton, Sidney		1904-07
Mimbs, Robert		1982-84
Mims, Zach		003-04
Miner, Jean	Ç	1916
Mitchell, Bruce	T Ob/ob	1969-71 1974-76
Mitchell, Jud Mitchell, Ray	QB/DB S	2011
Mitchell, Robert	OLB	1989-92
Modrcin, William	RB	1949
Moeder, Ty		1990-92
Modrcin, William Moeder, Ty Moffett, Charles	RB 1943-4	4, 47-48
Moller, Kevin	LB	1989
Monroe, Dick	C	1947-48
Monroe, Ierry	Ţ	1947
Montgomery, Harold		1965-67
Moody, O.C.		1894
Moody Poborf	KB	1953-55 1891-93
Moody, Ralph (Capt.) Moody, Robert Moore, Clyde	G	1934
Moore, Curtis (Capt.)		1987-90
Moore, Emmanuel	WR/S	2015-18
Moore, Jim		1993-96
Moore, Kyle		1990-92
Moore, Robert Moore, Wade	E/T RB	1945
Moos, Cole	P P	2016-17
Moragne, Darrius	DE	2018-19
Moreland, Howard	G	1935-37
Morgan, David	RB	1966-68
Morgan, John (Capt.)	G/C	1973-75
Morris, Donnie	RB	1970
Morris, Duane Morris, Jim	QB/RB E	1957-59
Morris, Kendall	KB	2018
Morrison, Sevion	RB	2022
Morrison, Thomas	DE	1977
Morrow, Kenneth	ØΒ	1949
Morrow, William	RB	1945
Mortensen, Joe	LB 2	1900
Morton, Harry Mosby, Damani	DE	2015-16
Mosby, James	j	1922-23
Moses, Austin	WR	2015-16
Mosier, John	E	1967-69
Mosse, Arthur (Capt.)	G	1895-98
Mott, James	C	1918
Mount Duccol	KR	898-99 ******
Mowory William		1944
Mrkonic George	G/T	1943
Mudge, Richard	DB	1972-72
Mudloff Donald	G	1951
Mueller, Alex	···K	2011
Mueller, Kurt	T	1984
Muhammed, Sadiq	DB 2	2005-07
Mullins, Richard	E	1928-29
Mullins, William	G/ I	1923-25
Munkres John	. IE	2011-14
Munson M.R.B		1901
13		
Murph, Brian	WR 2	005-06
Murph, Brian Murphy, Chaz	WR 2 OLB 199	1005-06 19-2000
Murphy, Brian Murphy, Chaz Murphy, Clifford	WR 2 OLB 199 RB	005-06 19-2000 1950-52
Murph, Brian Murphy, Chaz Murphy, Clifford Murphy, Harry	WR 2 OLB 199 RB DB 197	005-06 19-2000 1950-52 5, 77-78
Murphy, Grian Murphy, Char Murphy, Clifford Murphy, Harry Murphy, John	WR 2 OLB 199 RB 197 G 197	9-2000 19-2000 1950-52 5, 77-78
Murph, Brian Murphy, Chaz Murphy, Clifford Murphy, Harry Murphy, John Murphy, Kevin Murphy, Rean	WR 2 OLB 199 RB 197 DB 197 G WR	19-2000 19-2000 1950-52 15, 77-78 1977 1978-79
Murphy, Brian Murphy, Chaz Murphy, Clifford Murphy, Harry Murphy, John Murphy, Kevin Murphy, Ryan Musick, Lewis	WR 2 OLB 199 RB DB 197 G WR CB	2005-06 19-2000 1950-52 5, 77-78 1977 1978-79 2008-10
Murphy, Chaz Murphy, Clifford Murphy, Harry Murphy, John Murphy, Kevin Murphy, Kevin Murphy, Ryan Musick, Lewis Mustard, John	WR 2 OLB 199 RB DB 197 G WR CB G	2005-06 19-2000 1950-52 5, 77-78 1977 1978-79 2008-10 1942 1891
Murphy, Chaz Murphy, Clifford Murphy, Harry Murphy, John Murphy, John Murphy, Kevin Murphy, Ryan Mustard, John Myers, Isaiah	WR 2 OLB 199 RB 197 G WR CB G RB 1904	005-06 9-2000 1950-52 5, 77-78 1977 1978-79 2008-10 1942 1891 1-05, 08
Murphy, Chaz Murphy, Clifford Murphy, Harry Murphy, Harry Murphy, Kevin Murphy, Kevin Musick, Lewis Musick, Lewis Mustard, John Myers, Isaiah Myers, Thomas	WR 2 OLB 199 RB 197 G WR CB G RB 190 G	1975-06 1950-52 1950-52 1977-78 1977-1978-79 2008-10 1942 1891 1-05, 08 1926-27
Murphy, Chaz Murphy, Clifford Murphy, Harry Murphy, Harry Murphy, John Murphy, Ryan Murphy, Ryan Musick, Lewis Mustard, John Myers, Isalah Myers, Thomas	WR 2 OLB 199 RB 199 G WR CB G RB 190 G WR CCB G G	1950-06 1950-52 1950-52 1977-78 1978-79 2008-10 1942 1891 1-05, 08
Mosher, William Mosher, John Mosser, John Mosser, John Moster, John Moster, John Moster, John Motton, Fay Mount, Russell Mowery, William Mrkönic, George Middogf, Donald Mueller, Alex Midleff, Alex Midleff, Kurt Muhammed, Sadiq Mullins, Richard Mullins, Richard Mullins, Richard Mullins, William Mundine, Jimmay Munkres, John Mundine, Jimmay Munkres, John Murphy, Rhan Murphy, Chaz Murphy, Clifford Murphy, Harry Murphy, John Murphy, Kevin Murphy, Revin Murphy, Revin Murphy, Revin Mustard, John Myers, Isaiah Myers, Isaiah Myers, Thomas	WR 2 OLB 199 RB DB 197 G WR CB G RB 190 G	005-06 19-2000 1950-52 5, 77-78 1977 1978-79 2008-10 1942 1981 1-05, 08 1926-27
Murphy, Chaz Murphy, Clifford Murphy, Harry Murphy, Harry Murphy, Horny Murphy, Kevin Murphy, Kevin Musick, Lewis Mustard, John Myers, Isaiah Myers, Thomas N Naramore, John	WR 2 01B 199 RB DB 197 G WR CB G CB CB CB CC	005-06 19-2000 1950-52 15, 77-78 1977 1978-79 2008-10 1942 1-05, 08 1926-27 1938-39 1969-70
Murphy, Chaz Murphy, Clifford Murphy, Clifford Murphy, Harry Murphy, John Murphy, Kevin Murphy, Kevin Murphy, Ryan Musick, Lewis Mustard, John Myers, Isaiah Myers, Thomas  N Naramore, John Natsues, Stephen Nave, Steve	WR 2 01B 1992-8 1992-8 1992-8 1990-9 1990-9 1990-9 1990-9 1990-9 1990-9 1990-9 1990-9 1990-9 1990-9 1990-9 1990-9 1990-9 1990-9 1990-9 1990-9 1990-9 1990-9 1990-9 1990-9 1990-9 1990-9 1990-9 1990-9 1990-9 1990-9 1990-9 1990-9 1990-9 1990-9 1990-9 1990-9 1990-9 1990-9 1990-9 1990-9 1990-9 1990-9 1990-9 1990-9 1990-9 1990-9 1990-9 1990-9 1990-9 1990-9 1990-9 1990-9 1990-9 1990-9 1990-9 1990-9 1990-9 1990-9 1990-9 1990-9 1990-9 1990-9 1990-9 1990-9 1990-9 1990-9 1990-9 1990-9 1990-9 1990-9 1990-9 1990-9 1990-9 1990-9 1990-9 1990-9 1990-9 1990-9 1990-9 1990-9 1990-9 1990-9 1990-9 1990-9 1990-9 1990-9 1990-9 1990-9 1990-9 1990-9 1990-9 1990-9 1990-9 1990-9 1990-9 1990-9 1990-9 1990-9 1990-9 1990-9 1990-9 1990-9 1990-9 1990-9 1990-9 1990-9 1990-9 1990-9 1990-9 1990-9 1990-9 1990-9 1990-9 1990-9 1990-9 1990-9 1990-9 1990-9 1990-9 1990-9 1990-9 1990-9 1990-9 1990-9 1990-9 1990-9 1990-9 1990-9 1990-9 1990-9 1990-9 1990-9 1990-9 1990-9 1990-9 1990-9 1990-9 1990-9 1990-9 1990-9 1990-9 1990-9 1990-9 1990-9 1990-9 1990-9 1990-9 1990-9 1990-9 1990-9 1990-9 1990-9 1990-9 1990-9 1990-9 1990-9 1990-9 1990-9 1990-9 1990-9 1990-9 1990-9 1990-9 1990-9 1990-9 1990-9 1990-9 1990-9 1990-9 1990-9 1990-9 1990-9 1990-9 1990-9 1990-9 1990-9 1990-9 1990-9 1990-9 1990-9 1990-9 1990-9 1990-9 1990-9 1990-9 1990-9 1990-9 1990-9 1990-9 1990-9 1990-9 1990-9 1990-9 1990-9 1990-9 1990-9 1990-9 1990-9 1990-9 1990-9 1990-9 1990-9 1990-9 1990-9 1990-9 1990-9 1990-9 1990-9 1990-9 1990-9 1990-9 1990-9 1990-9 1990-9 1990-9 1990-9 1990-9 1990-9 1990-9 1990-9 1990-9 1990-9 1990-9 1990-9 1990-9 1990-9 1990-9 1990-9 1990-9 1990-9 1990-9 1990-9 1990-9 1990-9 1990-9 1990-9 1990-9 1990-9 1990-9 1990-9 1990-9 1990-9 1990-9 1990-9 1990-9 1990-9 1990-9 1990-9 1990-9 1990-9 1990-9 1990-9 1990-9 1990-9 1990-9 1990-9 1990-9 1990-9 1990-9 1990-9 1990-9 1990-9 1990-9 1990-9 1990-9 1990-9 1990-9 1990-9 1990-9 1990-9 1990-9 1990-9 1990-9 1990-9 1990-9 1990-9 1990-9 1990-9 1990-9 1990-9 1990-9 1990-9 1990-9 1990-9 1990-9 1990-9 1990-9 1990-9 1990-9 1990-9 1990-9 1990-9	005-06 9-2000 1950-52 5, 77-78 5, 77-78 1977 1978-79 2008-10 1942 1942 1-05, 08 1926-27 1938-39 1969-70 3, 85-86

Neal, Derrick	WR/CB 2014-16
Neal, Devin Neighbors, Guy	RB 2021-22 DT 1980-81
Nelloms, Jerome	RB 1970-72
Nelson, Thomas Nelson, Wade	T 1950 G 1936
Nesmith, Carl	FS 1999-2000
Nesmith, Dean	T 1933-35
Nesmith, Orlando (Capt.) Nettles, George (Capt.)	QB/RB 1932-34 T 1917, 19-20
New, Jim	WR 1988-91
Newbrough, Dan	LB 1988-89 DE 1986-87
Newman, Teddy Newson, Rob	DB 1985, 87-88
Niblo, Ray	RB 1941
Nichols, Fred Nicks, Greg	RB 1902 C 2001-02
Nielsen, John	QB 2003-04
Nielson, Chris Nielson, Harry (Capt.)	OL 1988 RB 1915-17
Nofsinger, Rolla (Capt.)	E 1899-1902
Nolen, Matt	G 1988-90
Normore, Clint Norris, Charles	DB 1987 G 1918
Norris, Darrell	E 1948-49
Norris, Delvin	E 1949 RB 1997-2000
Norris, Moran Norris, Robert	G 1973-74
Norseth, Mike	QB 1984-85 C 2021-22
Novitksy, Mike Nwabuisi, Austine	FB 2001-04
•	
Oakson, Thomas	LB 1970-72
Oatis, Gary	DT 1989-90
O'Brien, Mike Ochoa, David (Capt.)	C/T 1964-65 OL 2003-06
Oddonetto, John	OG 1999-2000
Odell, John Odle, Lason	G 1977 1900
O'Doherty, Thomas	T 1976-78
Oelschlager, Ronald	RB 1962-64
O'Gara, Guy Ogbebor, Ozaze	LB 1986-87 LB 2015-18
Ogbebor, Ozaze Ogletree, Marnez	CB 2015-16
Oguntodu, Olaitan	LB 2006, 09-10 WR 1967
Olison, Benjamin Oliver, Steven	T 1979-80
Olobia, Anthony	DE 2015-16 T 1927-28
Olson, Andrew Olson, Rodney	WR 1977
Omigia Chris	
Omigie, Chris	WR 2010-12
O'Neal, Charles O'Neil, Richard	E 1949-50 E 1931-33
O'Neal, Charles O'Neil, Richard O'Neil, Robert	E 1949-50 E 1931-33 E 1940-41
O'Neal, Charles O'Neil, Richard O'Neil, Robert O'Neil, Vince	E 1949-50 E 1931-33
O'Neal, Charles O'Neil, Richard O'Neil, Robert O'Neil, Vince Onyegbule, Maxwell	E 1949-50 E 1931-33 E 1940-41 RB 1970-72 DE 2007-09 RB/DE 2009-12
O'Neal, Charles O'Neil, Richard O'Neil, Robert O'Neil, Vince Onyegbule, Maxwell Opurum, Toben O'Quinn, Willie	E 1949-50 E 1931-33 E 1940-41 RB 1970-72 DE 2007-09 RB/DE 2009-12 WR 2008,10
O'Neal, Charles O'Neil, Richard O'Neil, Robert O'Neil, Vince Onyegbule, Maxwell Opurum, Toben O'Ounn, Willie O'Rear, John O'fth, Mike	E 1949-50 E 1931-33 E 1940-41 RB 1970-72 DE 2007-09 RB/DE 2009-12 WR 2008, 10 OB/K 1975- OB 1983-84, 86-87
O'Neal, Charles O'Neil, Richard O'Neil, Robert O'Neil, Vince Onyegbule, Maxwell Opurum, Toben O'Ounn, Willie O'Rear, John O'fth, Mike	E 1949-50 E 1931-33 E 1940-41 RB 1970-72 DE 2007-09 RB/DE 2008-10 URR 2008.10 OB/K 1975 QB 1983-84, 86-87 G 1977, 79-80
O'Neal, Charles O'Neil, Richard O'Neil, Robert O'Neil, Vince Onyegbule, Maxwell Opurum, Toben O'Guinn, Willie O'Rear, John	E 1949-50 E 1931-33 E 1940-41 RB 1970-72 DE 2007-09 RB/DE 2009-12 WR 2008, 10 OB/K 1975- OB 1983-84, 86-87
O'Neal, Charles O'Neil, Richard O'Neil, Richard O'Neil, Vince Onyegbule, Maxwell Opurum, Toben O'Quinn, Willie O'Rear, John O'rth, Mike Osborn, Fred Oswald, Paul O'teland, Or. John Overman, Marvin	E 1949-50 E 1931-33 E 1940-41 R8 1970-72 DE 2007-09 R8/DE 2008-10 OB/K 2008-12 GB 1983-84, 86-87 G 1977, 79-80 C 1983-86 T 1985 T 1943
O'Neal, Charles O'Neil, Richard O'Neil, Robert O'Neil, Vince Onyegbule, Maxwell Opurum, Toben O'Quinn, Willie O'Year, John O'Rear, John Orth, Mike Osborn, Fred Oswald, Paul Outland, Dr. John	E 1949-50 E 1931-33 E 1940-41 RB 1970-72 DE 2007-09 RB/DE 2009-19 WR 2008.10 QB/K 1975 CB 1983-84,86-87 G 1977,9-80 C 1983-86 T 1895
O'Neal, Charles O'Neil, Richard O'Neil, Robert O'Neil, Vince Onvejbule, Maxwell Opurum, Toben O'Guinn, Willie O'Rear, John O'Rear, John O'Rh, Mike Osborn, Fred Oswald, Paul O'Uland, Dir John Overman, Marvin Owen, Benjamin	E 1949-50 E 1931-33 E 1940-41 RB 1970-72 DE 2007-09 RB/DE 2009-12 WR 2008, 10 DB/K 1977, 79-80 C 1983-84, 68-87 C 1983-86 T 1983-80 DB 1888-99 DG 1997-2000
O'Neal, Charles O'Neil, Richard O'Neil, Robert O'Neil, Vince Onvejbule, Maxwell Opurum, Toben O'Guinn, Willie O'Rear, John O'Rear, John O'Rh, Mike Osborn, Fred Oswald, Paul O'Uland, Dir John Overman, Marvin Owen, Benjamin	E 1949-50 E 1931-33 E 1940-41 RB 1970-72 DE 2007-09 RB/DE 2009-12 WR 2008, 10 DB/K 1977, 79-80 C 1983-84, 68-87 C 1983-86 T 1983-80 DB 1888-99 DG 1997-2000
O'Neal, Charles O'Neil, Richard O'Neil, Robert O'Neil, Vince Onvejbule, Maxwell Opurum, Toben O'Guinn, Willie O'Rear, John O'Rear, John O'Rh, Mike Osborn, Fred Oswald, Paul O'Uland, Dir John Overman, Marvin Owen, Benjamin	E 1949-50 E 1931-33 E 1940-41 RB 1970-72 DE 2007-09 RB/DE 2009-12 WR 2008, 10 DB/K 1977, 79-80 C 1983-84, 68-87 C 1983-86 T 1983-80 DB 1888-99 DG 1997-2000
O'Neal, Charles O'Neil, Richard O'Neil, Robert O'Neil, Vince Onvejbule, Maxwell Opurum, Toben O'Guinn, Willie O'Rear, John O'Rear, John O'Rh, Mike Osborn, Fred Oswald, Paul O'Uland, Dir John Overman, Marvin Owen, Benjamin	E 1949-50 E 1931-33 E 1940-41 RB 1970-72 DE 2007-09 RB/DE 2009-12 WR 2008, 10 DB/K 1977, 79-80 C 1983-84, 68-87 C 1983-86 T 1983-80 DB 1888-99 DG 1997-2000
O'Neal, Charles O'Neil, Richard O'Neil, Robert O'Neil, Vince Onvejbule, Maxwell Opurum, Toben O'Guinn, Willie O'Rear, John O'Rear, John O'Rh, Mike Osborn, Fred Oswald, Paul O'Uland, Dir John Overman, Marvin Owen, Benjamin	E 1949-50 E 1931-33 E 1940-41 RB 1970-72 DE 2007-09 RB/DE 2009-12 WR 2008, 10 DB/K 1977, 79-80 C 1983-84, 68-87 C 1983-86 T 1983-80 DB 1888-99 DG 1997-2000
O'Neal, Charles O'Neil, Richard O'Neil, Robert O'Neil, Vince Onvejbule, Maxwell Opurum, Toben O'Guinn, Willie O'Rear, John O'Rear, John O'Rh, Mike Osborn, Fred Oswald, Paul O'Uland, Dir John Overman, Marvin Owen, Benjamin	E 1949-50 E 1931-33 E 1940-41 RB 1970-72 DE 2007-09 RB/DE 2009-12 WR 2008, 10 DB/K 1977, 79-80 C 1983-84, 68-87 C 1983-86 T 1983-80 DB 1888-99 DG 1997-2000
O'Neal, Charles O'Neil, Richard O'Neil, Robert O'Neil, Vince Onvejbule, Maxwell Opurum, Toben O'Guinn, Willie O'Rear, John O'Rear, John O'Rh, Mike Osborn, Fred Oswald, Paul O'Uland, Dir John Overman, Marvin Owen, Benjamin	E 1949-50 E 1931-33 E 1940-41 RB 1970-72 DE 2007-09 RB/DE 2009-12 WR 2008, 10 DB/K 1977, 79-80 C 1983-84, 68-87 C 1983-86 T 1983-80 DB 1888-99 DG 1997-2000
O'Neal, Charles O'Neil, Richard O'Neil, Robert O'Neil, Vince Onvejbule, Maxwell Opurum, Toben O'Guinn, Willie O'Rear, John O'Rear, John O'Rh, Mike Osborn, Fred Oswald, Paul O'Uland, Dir John Overman, Marvin Owen, Benjamin	E 1949-50 E 1931-33 E 1940-41 RB 1970-72 DE 2007-09 RB/DE 2009-12 WR 2008, 10 DB/K 1977, 79-80 C 1983-84, 68-87 C 1983-86 T 1983-80 DB 1888-99 DG 1997-2000
O'Neal, Charles O'Neil, Richard O'Neil, Robert O'Neil, Vince Onvejbule, Maxwell Opurum, Toben O'Guinn, Willie O'Rear, John O'Rear, John O'Rh, Mike Osborn, Fred Oswald, Paul O'Uland, Dir John Overman, Marvin Owen, Benjamin	E 1949-50 E 1931-33 E 1940-41 RB 1970-72 DE 2007-09 RB/DE 2009-12 WR 2008, 10 DB/K 1977, 79-80 C 1983-84, 68-87 C 1983-86 T 1983-80 DB 1888-99 DG 1997-2000
O'Neal, Charles O'Neil, Richard O'Neil, Robert O'Neil, Vince Onveigbule, Maxwell Opurum, Toben O'Guinn, Willie O'Rear, John O'Rear, John O'Rh, Mike Osborn, Fred Oswald, Paul O'Uland, Dir John Overman, Marvin Owen, Benjamin	E 1949-50 E 1931-33 E 1940-41 RB 1970-72 DE 2007-09 RB/DE 2009-12 WR 2008, 10 DB/K 1977, 79-80 C 1983-84, 68-87 C 1983-86 T 1983-80 DB 1888-99 DG 1997-2000
O'Neal, Charles O'Neil, Richard O'Neil, Robert O'Neil, Vince Onveigbule, Maxwell Opurum, Toben O'Guinn, Willie O'Rear, John O'Rear, John O'Rh, Mike Osborn, Fred Oswald, Paul O'Uland, Dir John Overman, Marvin Owen, Benjamin	E 1949-50 E 1931-33 E 1940-41 RB 1970-72 DE 2007-09 RB/DE 2009-12 WR 2008, 10 DB/K 1977, 79-80 C 1983-84, 68-87 C 1983-86 T 1983-80 DB 1888-99 DG 1997-2000
O'Neal, Charles O'Neil, Richard O'Neil, Robert O'Neil, Vince Onveigbule, Maxwell Opurum, Toben O'Guinn, Willie O'Rear, John O'Rear, John O'Rh, Mike Osborn, Fred Oswald, Paul O'Uland, Dir John Overman, Marvin Owen, Benjamin	E 1949-50 E 1931-33 E 1940-41 RB 1970-72 DE 2007-09 RB/DE 2009-12 WR 2008, 10 DB/K 1977, 79-80 C 1983-84, 68-87 C 1983-86 T 1983-80 DB 1888-99 DG 1997-2000
O'Neal, Charles O'Neil, Richard O'Neil, Robert O'Neil, Vince Onveigbule, Maxwell Opurum, Toben O'Guinn, Willie O'Rear, John O'Rear, John O'Rh, Mike Osborn, Fred Oswald, Paul O'Uland, Dir John Overman, Marvin Owen, Benjamin	E 1949-50 E 1931-33 E 1940-41 RB 1970-72 DE 2007-09 RB/DE 2009-12 WR 2008, 10 DB/K 1977, 79-80 C 1983-84, 68-87 C 1983-86 T 1983-80 DB 1888-99 DG 1997-2000
O'Neal, Charles O'Neil, Richard O'Neil, Robert O'Neil, Vince Onveigbule, Maxwell Opurum, Toben O'Guinn, Willie O'Rear, John O'Rear, John O'Rh, Mike Osborn, Fred Oswald, Paul O'Uland, Dir John Overman, Marvin Owen, Benjamin	E 1949-50 E 1931-33 E 1940-41 RB 1970-72 DE 2007-09 RB/DE 2009-12 WR 2008, 10 DB/K 1977, 79-80 C 1983-84, 68-87 C 1983-86 T 1983-80 DB 1888-99 DG 1997-2000
O'Neal, Charles O'Neil, Richard O'Neil, Robert O'Neil, Vince Onveigbule, Maxwell Opurum, Toben O'Guinn, Willie O'Rear, John O'Rear, John O'Rh, Mike Osborn, Fred Oswald, Paul O'Uland, Dir John Overman, Marvin Owen, Benjamin	E 1949-50 E 1931-33 E 1940-41 RB 1970-72 DE 2007-09 RB/DE 2009-12 WR 2008, 10 DB/K 1977, 79-80 C 1983-84, 68-87 C 1983-86 T 1983-80 DB 1888-99 DG 1997-2000
O'Neal, Charles O'Neil, Richard O'Neil, Robert O'Neil, Vince Onveigbule, Maxwell Opurum, Toben O'Guinn, Willie O'Rear, John O'Rear, John O'Rh, Mike Osborn, Fred Oswald, Paul O'Uland, Dir John Overman, Marvin Owen, Benjamin	E 1949-50 E 1931-33 E 1940-41 RB 1970-72 DE 2007-09 RB/DE 2009-12 WR 2008, 10 DB/K 1977, 79-80 C 1983-84, 68-87 C 1983-86 T 1983-80 DB 1888-99 DG 1997-2000
O'Neal, Charles O'Neil, Richard O'Neil, Robert O'Neil, Vince Onveigbule, Maxwell Opurum, Toben O'Guinn, Willie O'Rear, John O'Rear, John O'Rh, Mike Osborn, Fred Oswald, Paul O'Uland, Dir John Overman, Marvin Owen, Benjamin	E 1949-50 E 1931-33 E 1940-41 RB 1970-72 DE 2007-09 RB/DE 2009-12 WR 2008, 10 DB/K 1977, 79-80 C 1983-84, 68-87 C 1983-86 T 1983-80 DB 1888-99 DG 1997-2000
O'Neal, Charles O'Neil, Richard O'Neil, Robert O'Neil, Vince Onveigbule, Maxwell Opurum, Toben O'Guinn, Willie O'Rear, John O'Rear, John O'Rh, Mike Osborn, Fred Oswald, Paul O'Uland, Dir John Overman, Marvin Owen, Benjamin	E 1949-50 E 1931-33 E 1940-41 RB 1970-72 DE 2007-09 RB/DE 2009-12 WR 2008, 10 DB/K 1977, 79-80 C 1983-84, 68-87 C 1983-86 T 1983-80 DB 1888-99 DG 1997-2000
O'Neal, Charles O'Neil, Richard O'Neil, Robert O'Neil, Vince Onveigbule, Maxwell Opurum, Toben O'Guinn, Willie O'Rear, John O'Rear, John O'Rh, Mike Osborn, Fred Oswald, Paul O'Uland, Dir John Overman, Marvin Owen, Benjamin	E 1949-50 E 1931-33 E 1940-41 RB 1970-72 DE 2007-09 RB/DE 2009-12 WR 2008, 10 DB/K 1977, 79-80 C 1983-84, 68-87 C 1983-86 T 1983-80 DB 1888-99 DG 1997-2000
O'Neal, Charles O'Neil, Richard O'Neil, Robert O'Neil, Vince Onveigbule, Maxwell Opurum, Toben O'Guinn, Willie O'Rear, John O'Rear, John O'Rh, Mike Osborn, Fred Oswald, Paul O'Uland, Dir John Overman, Marvin Owen, Benjamin	E 1949-50 E 1931-33 E 1940-41 RB 1970-72 DE 2007-09 RB/DE 2009-12 WR 2008, 10 DB/K 1977, 79-80 C 1983-84, 68-87 C 1983-86 T 1983-80 DB 1888-99 DG 1997-2000
O'Neal, Charles O'Neil, Richard O'Neil, Robert O'Neil, Vince Onveigbule, Maxwell Opurum, Toben O'Guinn, Willie O'Rear, John O'Rear, John O'Rh, Mike Osborn, Fred Oswald, Paul O'Uland, Dir John Overman, Marvin Owen, Benjamin	E 1949-50 E 1931-33 E 1940-41 RB 1970-72 DE 2007-09 RB/DE 2009-12 WR 2008, 10 DB/K 1977, 79-80 C 1983-84, 68-87 C 1983-86 T 1983-80 DB 1888-99 DG 1997-2000
O'Neal, Charles O'Neil, Richard O'Neil, Robert O'Neil, Vince Onveigbule, Maxwell Opurum, Toben O'Guinn, Willie O'Rear, John O'Rear, John O'Rh, Mike Osborn, Fred Oswald, Paul O'Uland, Dir John Overman, Marvin Owen, Benjamin	E 1949-50 E 1931-33 E 1940-41 RB 1970-72 DE 2007-09 RB/DE 2009-12 WR 2008, 10 DB/K 1977, 79-80 C 1983-84, 68-87 C 1983-86 T 1983-80 DB 1888-99 DG 1997-2000
O'Neal, Charles O'Neil, Richard O'Neil, Robert O'Neil, Vince Onyegbule, Maxwell Opurum, Toben O'Guinn, Willie O'Guinn, Willie O'Rear, John O'Rh, Mike Osborn, Fred Oswald, Paul Outland, Dr. John Overman, Marvin Owen, Benjamin Owen, Marc	E 1949-50 E 1931-33 E 1940-41 RB 1970-72 DE 2007-09 RB/DE 2009-12 WR 2008, 10 DB/K 1977, 79-80 C 1983-84, 68-87 C 1983-86 T 1983-80 DB 1888-99 DG 1997-2000

Payne, Foster	RB	1928-29
Peairs, Howard (Capt.)	G	1890
Pearson lawad	or	2001
Peebler, Brad Peete, Skip	LB	1989-90
Peete Skin		1984-85
Pelfanio, Joey	···ĸ	1999-2000
Peloquin, Michael	RB	1965
Pendleton, Raimond	···WR	2007-09
Penny, Anthony	G	1981-82
Penny, Junius	C/T	1942-43
Peppercorn, John (Capt.)	E/T	1957-59
Peppercorn, John (Capt.) Perez, Christopher	DL	1988-91
Perkins, Brandon	LB	2002-05
Perkins, Donald (Capt.)	DE	1970-72
Perkins, Jack	LB	1967
Perry, Keaton	QB/WR	2015-17
Perry, Keaton Perry, William	G	1964-66
Peterman, Chea	ĽB	2010
Peters, Bryan	ÖL	2014-15
Peters, James	<del>ў</del> :	1902
Peterson, David	<u>†</u> /E	1965-66
Peterson John (Capt )	ŘB	1933-35
Peterson, John (Capt.) Petterson, Edward	RB	1915
Petty, Reece		2010
Pfutzenreuter, Donald	RB	1954-56
Phelps, Edwin	Ğ	1933-35
Phelps, Lonnie	<u>D</u> E	2022
Phipps, Michael	QB	1982
Piatt William (Cant )	RB/E	1891-95
Piatt, William (Capt.) Pick, Kale	QB/WR	2009-12
Pieper, Bob	T	1983-85, 87
Pierce, Don (Capt.)	···ċ	1939-40
Pierson, Tony	RB/WR	2011-14
Pilch, James		1964
Pile, Donald	···ĽB	1974, 77
Pinkney, Marshall	<u>โ</u> B	1982
Pippen, Morris	G G	1974-76
Pirrie, Mike	LB	1987
Plaskett, Warren	RB	1931-33
Pleasant, Carl (Capt.)	E E	1906, 08-09
Dioce Willio	<u>.</u>	
Pless, Willie Plumley, Jay	<u>E</u>	1982-85
Plump, Aaron	<u>L</u> B	2014-15
Polian, Kevin	DT	1993
Pollom, Donald	RB	1940-41
Pooler, Arthur (Capt.)	QB	1002.00
	RB	1895, 97 1901-02
Poorman, Bert		1055, 57
Pope, David Pope, Warner		1894-95
Popovich, Pete	٠٠٠٠٠٠٠٠٠٠٠٠٠٠٠٠٠٠٠٠٠٠٠٠٠٠٠٠٠٠٠٠٠٠٠٠٠٠	1985-86
Poppe, Orville	!	1951-53
Porter, David	66	1901-02
Porter, George	RB LB	1907
Baffar Carrie		
Porter, David Porter, George Potter, Gavin		2019
Powell, Chris	FB	1991-94
Powell, Chris Powell, Corrigan		1991-94 2012
Powell, Chris Powell, Corrigan Powell, Emery	FB CB	1991-94 2012 1900
Powell, Chris Powell, Corrigan Powell, Emery Power, John	FB CB T/Ē	1991-94 2012 1900 1910
Powell, Chris Powell, Corrigan Powell, Emery Power, John	FB CB T/E QB/E	1991-94 2012 1900 1910 1924-25
Powell, Chris Powell, Corrigan Powell, Emery Power, John Powers, George Powers, Kenneth	FB CB T/E QB/E DT	1991-94 2012 1900 1910 1924-25 1981-83
Powell, Chris Powell, Corrigan Powell, Emery Power, John Powers, George Powers, Kenneth Prater, John	FB CB T/E QB/E	1991-94 2012 1900 1910 1924-25 1981-83 1980-81
Powell, Chris Powell, Corrigan Powell, Emery Power, John Powers, George Powers, Kenneth Prater, John Pratt, Richard	FB CB T/E QB/E DT G/C	1991-94 2012 1900 1910 1924-25 1981-83 1980-81
Powell, Chris Powell, Chrirgan Powell, Emery Power, John Powers, George Powers, Kennetth Prater, John Pratt, Richard Prelock, Edward	FB CB T/E QB/E DT G/C T	1991-94 2012 1900 1910 1924-25 1981-83 1980-81 1963-65
Powell, Chris Powell, Chrirgan Powell, Emery Power, John Powers, George Powers, Kennetth Prater, John Pratt, Richard Prelock, Edward	FB CB T/E QB/E DT G/C T T	1991-94 2012 1900 1910 1924-25 1981-83 1980-81 1963-65 1956-57
Powell, Chris Powell, Chrirgan Powell, Emery Power, John Powers, George Powers, Kennetth Prater, John Pratt, Richard Prelock, Edward	FB CB T/E QB/E DT G/C T T T QB	1991-94 2012 1900 1910 1924-25 1981-83 1963-65 1956-57 1993-94
Powell, Chris Powell, Chris Powell, Emery Power, John Powers, George Powers, Kenneth Präter, John Prätt, Richard Prelock, Edward Preston, Asheiki Preston, Jawid Preston, Robert	FB CB T/E OB/E DT G/C T T OB OB T/G	1991-94 2012 1900 1910 1924-25 1981-83 1963-65 1956-57 1993-94 1955-56
Powell, Chris Powell, Chris Powell, Emery Power, John Powers, George Powers, Kenneth Präter, John Prätt, Richard Prelock, Edward Preston, Asheiki Preston, Jawid Preston, Robert	FB CB T/E OB/E DT G/C T T OB OB T/G	1991-94 2012 1900 1910 1924-25 1981-83 1963-65 1956-57 1993-94 1955-56
Powell, Chris Powell, Chris Powell, Emery Power, John Powers, George Powers, Kenneth Präter, John Prätt, Richard Prelock, Edward Preston, Asheiki Preston, Jawid Preston, Robert	FB CB T/E OB/E DT G/C T T OB OB T/G	1991-94 2012 1900 1910 1924-25 1981-83 1963-65 1956-57 1993-94 1955-56
Powell, Chris Powell, Chris Powell, Emery Power, John Powers, George Powers, Kenneth Präter, John Prätt, Richard Prelock, Edward Preston, Asheiki Preston, Jawid Preston, Robert	FB CB T/E OB/E DT G/C T T OB OB T/G	1991-94 2012 1900 1910 1924-25 1981-83 1963-65 1956-57 1993-94 1955-56
Powell, Chris Powell, Chrirgan Powell, Emery Power, John Powers, George Powers, Kenneth Präter, John Prätt, Richard Prelock, Edward Preston, Asheiki Preston, Jawid Preston, Robert	FB CB T/E OB/E DT G/C T T OB OB T/G	1991-94 2012 1900 1910 1924-25 1981-83 1963-65 1956-57 1993-94 1955-56
Powell, Chris Powell, Chrirgan Powell, Emery Power, John Powers, George Powers, Kenneth Präter, John Prätt, Richard Prelock, Edward Preston, Asheiki Preston, Jawid Preston, Robert	FB CB T/E OB/E DT G/C T T OB OB T/G	1991-94 2012 1900 1910 1924-25 1981-83 1963-65 1956-57 1993-94 1955-56
Powell, Chris Powell, Chrirgan Powell, Emery Power, John Powers, George Powers, Kenneth Präter, John Prätt, Richard Prelock, Edward Preston, Asheiki Preston, Jawid Preston, Robert	FB CB T/E OB/E DT G/C T T OB OB T/G	1991-94 2012 1900 1910 1924-25 1981-83 1963-65 1956-57 1993-94 1955-56
Powell, Chris Powell, Chrirgan Powell, Emery Power, John Powers, George Powers, Kenneth Präter, John Prätt, Richard Prelock, Edward Preston, Asheiki Preston, Jawid Preston, Robert	FB CB T/E OB/E DT G/C T T OB OB T/G	1991-94 2012 1900 1910 1924-25 1981-83 1963-65 1956-57 1993-94 1955-56
Powell, Chris Powell, Chrirgan Powell, Emery Power, John Powers, George Powers, Kenneth Präter, John Prätt, Richard Prelock, Edward Preston, Asheiki Preston, Jawid Preston, Robert	FB CB T/E OB/E DT G/C T T OB OB T/G	1991-94 2012 1900 1910 1924-25 1981-83 1963-65 1956-57 1993-94 1955-56
Powell, Chris Powell, Chrirgan Powell, Emery Power, John Powers, George Powers, Kenneth Präter, John Prätt, Richard Prelock, Edward Preston, Asheiki Preston, Jawid Preston, Robert	FB CB T/E OB/E DT G/C T T OB OB T/G	1991-94 2012 1900 1910 1924-25 1981-83 1963-65 1956-57 1993-94 1955-56
Powell, Chris Powell, Chrirgan Powell, Emery Power, John Powers, George Powers, Kenneth Präter, John Prätt, Richard Prelock, Edward Preston, Asheiki Preston, Jawid Preston, Robert	FB CB T/E OB/E DT G/C T T OB OB T/G	1991-94 2012 1900 1910 1924-25 1981-83 1963-65 1956-57 1993-94 1955-56
Powell, Chris Powell, Chrirgan Powell, Emery Power, John Powers, George Powers, Kenneth Präter, John Prätt, Richard Prelock, Edward Preston, Asheiki Preston, Jawid Preston, Robert	FB CB T/E OB/E DT G/C T T OB OB T/G	1991-94 2012 1900 1910 1924-25 1981-83 1963-65 1956-57 1993-94 1955-56
Powell, Chris Powell, Chrirgan Powell, Emery Power, John Powers, George Powers, Kenneth Präter, John Prätt, Richard Prelock, Edward Preston, Asheiki Preston, Jawid Preston, Robert	FB CB T/E OB/E DT G/C T T OB OB T/G	1991-94 2012 1900 1910 1924-25 1981-83 1963-65 1956-57 1993-94 1955-56
Powell, Chris Powell, Chrirgan Powell, Emery Power, John Powers, George Powers, Kenneth Präter, John Prätt, Richard Prelock, Edward Preston, Asheiki Preston, Jawid Preston, Robert	FB CB T/E OB/E DT G/C T T OB OB T/G	1991-94 2012 1900 1910 1924-25 1981-83 1963-65 1956-57 1993-94 1955-56
Powell, Chris Powell, Chris Powell, Emery Power, John Powers, George Powers, Kenneth Präter, John Prätt, Richard Prelock, Edward Preston, Asheiki Preston, Jawid Preston, Robert	FB CB T/E OB/E DT G/C T T OB OB T/G	1991-94 2012 1900 1910 1924-25 1981-83 1963-65 1956-57 1993-94 1955-56
Powell, Chris Powell, Chris Powell, Corrigan Powell, Eniery Power, John Powers, George Powers, George Powers, Kenneth Präter, John Prätt, Richard Prelock, Edward Preston, Asheiki Preston, David Preston, David Preston, David Preston, David Preston, Robert Price, William Priest, Jason Priest, Jason Priest, Richard Pringle, James Prolago, Nick Promrenke, Bret Propernick, Anthony Prox, Drü Pullia, Kyfe Pullia	FB CB T/E OB/E DT G/C T T OB	1991-94 2012 1900 1910 1924-25 1981-83 1980-81 1986-81 1956-57 1993-94 1955-56 1910-12 1988-91 1904-07 1916-17, 19 2017 1991-93 1992 2017-19 2017 1945 2022 2010, 12
Powell, Chris Powell, Chris Powell, Corrigan Powell, Eniery Power, John Powers, George Powers, George Powers, Kenneth Präter, John Prätt, Richard Prelock, Edward Preston, Asheiki Preston, David Preston, David Preston, David Preston, David Preston, Robert Price, William Priest, Jason Priest, Jason Priest, Richard Pringle, James Prolago, Nick Promrenke, Bret Propernick, Anthony Prox, Drü Pullia, Kyfe Pullia	FB CB T/E OB/E DT G/C T T OB	1991-94 2012 1900 1910 1924-25 1981-83 1980-81 1986-81 1956-57 1993-94 1955-56 1910-12 1988-91 1904-07 1916-17, 19 2017 1991-93 1992 2017-19 2017 1945 2022 2010, 12
Powell, Chris Powell, Chris Powell, Corrigan Powell, Eniery Power, John Powers, George Powers, George Powers, Kenneth Präter, John Prätt, Richard Prelock, Edward Preston, Asheiki Preston, David Preston, David Preston, David Preston, David Preston, Robert Price, William Priest, Jason Priest, Jason Priest, Richard Pringle, James Prolago, Nick Promrenke, Bret Propernick, Anthony Prox, Drü Pullia, Kyfe Pullia	FB CB T/E OB/E DT G/C T T OB	1991-94 2012 1900 1910 1924-25 1981-83 1980-81 1986-81 1956-57 1993-94 1955-56 1910-12 1988-91 1904-07 1916-17, 19 2017 1991-93 1992 2017-19 2017 1945 2022 2010, 12
Powell, Chris Powell, Chris Powell, Corrigan Powell, Eniery Power, John Powers, George Powers, George Powers, Kenneth Präter, John Prätt, Richard Prelock, Edward Preston, Asheiki Preston, David Preston, David Preston, David Preston, David Preston, Robert Price, William Priest, Jason Priest, Jason Priest, Richard Pringle, James Prolago, Nick Promrenke, Bret Propernick, Anthony Prox, Drü Pullia, Kyfe Pullia	FB CB T/E OB/E DT G/C T T OB	1991-94 2012 1900 1910 1924-25 1981-83 1980-81 1986-81 1956-57 1993-94 1955-56 1910-12 1988-91 1904-07 1916-17, 19 2017 1991-93 1992 2017-19 2017 1945 2022 2010, 12
Powell, Chris Powell, Chris Powell, Corrigan Powell, Eniery Power, John Powers, George Powers, George Powers, Kenneth Präter, John Prätt, Richard Prelock, Edward Preston, Asheiki Preston, David Preston, David Preston, David Preston, David Preston, Robert Price, William Priest, Jason Priest, Jason Priest, Richard Pringle, James Prolago, Nick Promrenke, Bret Propernick, Anthony Prox, Drü Pullia, Kyfe Pullia	FB CB T/E OB/E DT G/C T T OB	1991-94 2012 1900 1910 1924-25 1981-83 1980-81 1986-81 1956-57 1993-94 1955-56 1910-12 1988-91 1904-07 1916-17, 19 2017 1991-93 1992 2017-19 2017 1945 2022 2010, 12
Powell, Chris Powell, Chris Powell, Corrigan Powell, Eniery Power, John Powers, George Powers, George Powers, Kenneth Präter, John Prätt, Richard Prelock, Edward Preston, Asheiki Preston, David Preston, David Preston, David Preston, David Preston, Robert Price, William Priest, Jason Priest, Jason Priest, Richard Pringle, James Prolago, Nick Promrenke, Bret Propernick, Anthony Prox, Drü Pullia, Kyfe Pullia	FB CB T/E OB/E DT G/C T T OB	1991-94 2012 1900 1910 1924-25 1981-83 1980-81 1986-81 1956-57 1993-94 1955-56 1910-12 1988-91 1904-07 1916-17, 19 2017 1991-93 1992 2017-19 2017 1945 2022 2010, 12
Powell, Chris Powell, Chris Powell, Corrigan Powell, Eniery Power, John Powers, George Powers, Kenneth Präter, John Prätt, Richard Prelock, Edward Preston, Asheiki Preston, David Preston, Robert Price, William Priest, Jason Priest, Richard Pringle, James Proliago, Nick Promrenke, Bret Propernick, Anthony Prox, Drü Pullia, Kyfe Pumphrey, Norman Pullia, Kyfe Pumphrey, Norman Pullia, Kygle Pullia, Kygle Pumphrey, Norman Pullia, Kygle Pullia Pullia, Kygle Pullia Pu	FB CB T/E OB/E DT G/C T T OB	1991-94 2012 1900 1910 1924-25 1981-83 1980-81 1986-81 1956-57 1993-94 1955-56 1910-12 1988-91 1904-07 1916-17, 19 2017 1991-93 1992 2017-19 2017 1945 2022 2010, 12
Powell, Chris Powell, Chris Powell, Corrigan Powell, Eniery Power, John Power, John Powers, George Powers, Kenneth Präter, John Prätt, Richärd Preitock, Edward Preston, Asheik Preston, David Preston, David Preston, Robert Price, William Priest, Isason Priest, Richärd Pringle, James Priolago, Nick Promrenke, Bret Propernick, Anthony Prox, Dru Pullla, Kyfe Pumphrey, Norman Pullla, Kyfe Pumphrey, Norman Pullla, Kyfe Quast, Tyler Quatrochi, Peter Quatrochi, Peter Quistrochi, Peter	FB CB CB T/E OB/E DT G/C T T T OB OB T/G T T T T T T T T T T T T T T T T T T	1991-94 2012 1900 19101 1924-25 1981-83 1980-81 1980-81 1955-55 1954-55 1910-12 1988-91 1904-07 1916-17, 19 2017 1991-93 2017 2017-19 2017 1943-19 2017 1943-19 2017 1943-19 2017 1943-19 2017 1943-19 2017 1943-19 2017 1943-19 2017 1943-19 2017 1943-19 2017 1943-19 2017 1943-1943-1943-1943 1961-63
Powell, Chris Powell, Chris Powell, Corrigan Powell, Eniery Power, John Power, John Powers, George Powers, Kenneth Präter, John Prätt, Richärd Preitock, Edward Preston, Asheik Preston, David Preston, David Preston, Robert Price, William Priest, Isason Priest, Richärd Pringle, James Priolago, Nick Promrenke, Bret Propernick, Anthony Prox, Dru Pullla, Kyfe Pumphrey, Norman Pullla, Kyfe Pumphrey, Norman Pullla, Kyfe Quast, Tyler Quatrochi, Peter Quatrochi, Peter Quistrochi, Peter	FB CB CB T/E OB/E DT G/C T T T OB OB T/G T T T T T T T T T T T T T T T T T T	1991-94 2012 1900 19101 1924-25 1981-83 1980-81 1980-81 1955-55 1954-55 1910-12 1988-91 1904-07 1916-17, 19 2017 1991-93 2017 2017-19 2017 1943-19 2017 1943-19 2017 1943-19 2017 1943-19 2017 1943-19 2017 1943-19 2017 1943-19 2017 1943-19 2017 1943-19 2017 1943-19 2017 1943-1943-1943-1943 1961-63
Powell, Chris Powell, Chris Powell, Corrigan Powell, Eniery Power, John Power, John Powers, George Powers, Kenneth Präter, John Prätt, Richärd Preitock, Edward Preston, Asheik Preston, David Preston, David Preston, Robert Price, William Priest, Isason Priest, Richärd Pringle, James Priolago, Nick Promrenke, Bret Propernick, Anthony Prox, Dru Pullla, Kyfe Pumphrey, Norman Pullla, Kyfe Pumphrey, Norman Pullla, Kyfe Quast, Tyler Quatrochi, Peter Quatrochi, Peter Quistrochi, Peter	FB CB CB T/E OB/E DT G/C T T T OB OB T/G T T T T T T T T T T T T T T T T T T	1991-94 2012 1900 19101 1924-25 1981-83 1980-81 1980-81 1955-55 1954-55 1910-12 1988-91 1904-07 1916-17, 19 2017 1991-93 2017 2017-19 2017 1943-19 2017 1943-19 2017 1943-19 2017 1943-19 2017 1943-19 2017 1943-19 2017 1943-19 2017 1943-19 2017 1943-19 2017 1943-19 2017 1943-1943-1943-1943 1961-63
Powell, Chris Powell, Chris Powell, Corrigan Powell, Eniery Power, John Power, John Powers, George Powers, Kenneth Präter, John Prätt, Richärd Preitock, Edward Preston, Asheik Preston, David Preston, David Preston, Robert Price, William Priest, Isason Priest, Richärd Pringle, James Priolago, Nick Promrenke, Bret Propernick, Anthony Prox, Dru Pullla, Kyfe Pumphrey, Norman Pullla, Kyfe Pumphrey, Norman Pullla, Kyfe Quast, Tyler Quatrochi, Peter Quatrochi, Peter Quistrochi, Peter	FB CB CB T/E OB/E DT G/C T T T OB OB T/G T T T T T T T T T T T T T T T T T T	1991-94 2012 1900 19101 1924-25 1981-83 1980-81 1980-81 1955-55 1954-55 1910-12 1988-91 1904-07 1916-17, 19 2017 1991-93 2017 2017-19 2017 1943-19 2017 1943-19 2017 1943-19 2017 1943-19 2017 1943-19 2017 1943-19 2017 1943-19 2017 1943-19 2017 1943-19 2017 1943-19 2017 1943-1943-1943-1943 1961-63
Powell, Chris Powell, Chris Powell, Corrigan Powell, Eniery Power, John Power, John Powers, George Powers, Kenneth Präter, John Prätt, Richärd Preitock, Edward Preston, Asheik Preston, David Preston, David Preston, Robert Price, William Priest, Isason Priest, Richärd Pringle, James Priolago, Nick Promrenke, Bret Propernick, Anthony Prox, Dru Pullla, Kyfe Pumphrey, Norman Pullla, Kyfe Pumphrey, Norman Pullla, Kyfe Quast, Tyler Quatrochi, Peter Quatrochi, Peter Quistrochi, Peter	FB CB CB T/E OB/E DT G/C T T T OB OB T/G T T T T T T T T T T T T T T T T T T	1991-94 2012 1900 19101 1924-25 1981-83 1980-81 1980-81 1955-55 1954-55 1910-12 1988-91 1904-07 1916-17, 19 2017 1991-93 2017 2017-19 2017 1943-19 2017 1943-19 2017 1943-19 2017 1943-19 2017 1943-19 2017 1943-19 2017 1943-19 2017 1943-19 2017 1943-19 2017 1943-19 2017 1943-1943-1943-1943 1961-63
Powell, Chris Powell, Chris Powell, Corrigan Powell, Eniery Power, John Power, John Powers, George Powers, Kenneth Präter, John Prätt, Richärd Preitock, Edward Preston, Asheik Preston, David Preston, David Preston, Robert Price, William Priest, Isason Priest, Richärd Pringle, James Priolago, Nick Promrenke, Bret Propernick, Anthony Prox, Dru Pullla, Kyfe Pumphrey, Norman Pullla, Kyfe Pumphrey, Norman Pullla, Kyfe Quast, Tyler Quatrochi, Peter Quatrochi, Peter Quistrochi, Peter	FB CB CB T/E OB/E DT G/C T T T OB OB T/G T T T T T T T T T T T T T T T T T T	1991-94 2012 1900 19101 1924-25 1981-83 1980-81 1980-81 1955-55 1954-55 1910-12 1988-91 1904-07 1916-17, 19 2017 1991-93 2017 2017-19 2017 1943-19 2017 1943-19 2017 1943-19 2017 1943-19 2017 1943-19 2017 1943-19 2017 1943-19 2017 1943-19 2017 1943-19 2017 1943-19 2017 1943-1943-1943-1943 1961-63
Powell, Chris Powell, Chris Powell, Corrigan Powell, Eniery Power, John Power, John Powers, George Powers, Kenneth Präter, John Prätt, Richärd Preitock, Edward Preston, Asheik Preston, David Preston, David Preston, Robert Price, William Priest, Isason Priest, Richärd Pringle, James Priolago, Nick Promrenke, Bret Propernick, Anthony Prox, Dru Pullla, Kyfe Pumphrey, Norman Pullla, Kyfe Pumphrey, Norman Pullla, Kyfe Quast, Tyler Quatrochi, Peter Quatrochi, Peter Quistrochi, Peter	FB CB CB T/E OB/E DT G/C T T T OB OB T/G T T T T T T T T T T T T T T T T T T	1991-94 2012 1900 19101 1924-25 1981-83 1980-81 1980-81 1955-55 1954-55 1910-12 1988-91 1904-07 1916-17, 19 2017 1991-93 2017 2017-19 2017 1943-19 2017 1943-19 2017 1943-19 2017 1943-19 2017 1943-19 2017 1943-19 2017 1943-19 2017 1943-19 2017 1943-19 2017 1943-19 2017 1943-1943-1943-1943 1961-63
Powell, Chris Powell, Chris Powell, Corrigan Powell, Eniery Power, John Power, John Powers, George Powers, Kenneth Präter, John Prätt, Richärd Preitock, Edward Preston, Asheik Preston, David Preston, David Preston, Robert Price, William Priest, Isason Priest, Richärd Pringle, James Priolago, Nick Promrenke, Bret Propernick, Anthony Prox, Dru Pullla, Kyfe Pumphrey, Norman Pullla, Kyfe Pumphrey, Norman Pullla, Kyfe Quast, Tyler Quatrochi, Peter Quatrochi, Peter Quistrochi, Peter	FB CB CB T/E OB/E DT G/C T T T OB OB T/G T T T T T T T T T T T T T T T T T T	1991-94 2012 1900 19101 1924-25 1981-83 1980-81 1980-81 1955-55 1954-55 1910-12 1988-91 1904-07 1916-17, 19 2017 1991-93 2017 2017-19 2017 1943-19 2017 1943-19 2017 1943-19 2017 1943-19 2017 1943-19 2017 1943-19 2017 1943-19 2017 1943-19 2017 1943-19 2017 1943-19 2017 1943-1943-1943-1943 1961-63
Powell, Chris Powell, Chris Powell, Corrigan Powell, Eniery Power, John Power, John Powers, George Powers, Kenneth Präter, John Prätt, Richärd Preitock, Edward Preston, Asheik Preston, David Preston, David Preston, Robert Price, William Priest, Isason Priest, Richärd Pringle, James Priolago, Nick Promrenke, Bret Propernick, Anthony Prox, Dru Pullla, Kyfe Pumphrey, Norman Pullla, Kyfe Pumphrey, Norman Pullla, Kyfe Quast, Tyler Quatrochi, Peter Quatrochi, Peter Quistrochi, Peter	FB CB CB T/E OB/E DT G/C T T T OB OB T/G T T T T T T T T T T T T T T T T T T	1991-94 2012 1900 19101 1924-25 1981-83 1980-81 1980-81 1955-55 1954-55 1910-12 1988-91 1904-07 1916-17, 19 2017 1991-93 2017 2017-19 2017 1943-19 2017 1943-19 2017 1943-19 2017 1943-19 2017 1943-19 2017 1943-19 2017 1943-19 2017 1943-19 2017 1943-19 2017 1943-19 2017 1943-1943-1943-1943 1961-63
Powell, Chris Powell, Chris Powell, Corrigan Powell, Eniery Power, John Power, John Powers, George Powers, Kenneth Präter, John Prätt, Richärd Preitock, Edward Preston, Asheik Preston, David Preston, David Preston, Robert Price, William Priest, Isason Priest, Richärd Pringle, James Priolago, Nick Promrenke, Bret Propernick, Anthony Prox, Dru Pullla, Kyfe Pumphrey, Norman Pullla, Kyfe Pumphrey, Norman Pullla, Kyfe Quast, Tyler Quatrochi, Peter Quatrochi, Peter Quistrochi, Peter	FB CB CB T/E OB/E DT G/C T T T OB OB T/G T T T T T T T T T T T T T T T T T T	1991-94 2012 1900 19101 1924-25 1981-83 1980-81 1980-81 1955-55 1954-55 1910-12 1988-91 1904-07 1916-17, 19 2017 1991-93 2017 2017-19 2017 1943-19 2017 1943-19 2017 1943-19 2017 1943-19 2017 1943-19 2017 1943-19 2017 1943-19 2017 1943-19 2017 1943-19 2017 1943-19 2017 1943-1943-1943-1943 1961-63
Powell, Chris Powell, Chris Powell, Corrigan Powell, Eniery Power, John Power, John Powers, George Powers, Kenneth Präter, John Prätt, Richärd Preitock, Edward Preston, Asheik Preston, David Preston, David Preston, Robert Price, William Priest, Isason Priest, Richärd Pringle, James Priolago, Nick Promrenke, Bret Propernick, Anthony Prox, Dru Pullla, Kyfe Pumphrey, Norman Pullla, Kyfe Pumphrey, Norman Pullla, Kyfe Quast, Tyler Quatrochi, Peter Quatrochi, Peter Quistrochi, Peter	FB CB CB T/E OB/E DT G/C T T T OB OB T/G T T T T T T T T T T T T T T T T T T	1991-94 2012 1900 19101 1924-25 1981-83 1980-81 1980-81 1955-55 1954-55 1910-12 1988-91 1904-07 1916-17, 19 2017 1991-93 2017 2017-19 2017 1943-19 2017 1943-19 2017 1943-19 2017 1943-19 2017 1943-19 2017 1943-19 2017 1943-1941-1941 1961-63
Powell, Chris Powell, Chris Powell, Corrigan Powell, Eniery Power, John Power, John Powers, George Powers, Kenneth Präter, John Prätt, Richärd Preitock, Edward Preston, Asheik Preston, David Preston, David Preston, Robert Price, William Priest, Isason Priest, Richärd Pringle, James Priolago, Nick Promrenke, Bret Propernick, Anthony Prox, Dru Pullla, Kyfe Pumphrey, Norman Pullla, Kyfe Pumphrey, Norman Pullla, Kyfe Quast, Tyler Quatrochi, Peter Quatrochi, Peter Quistrochi, Peter	FB CB CB T/E OB/E DT G/C T T T OB OB T/G T T T T T T T T T T T T T T T T T T	1991-94 2012 1900 19101 1924-25 1981-83 1980-81 1980-81 1955-55 1954-55 1910-12 1988-91 1904-07 1916-17, 19 2017 1991-93 2017 2017-19 2017 1943-19 2017 1943-19 2017 1943-19 2017 1943-19 2017 1943-19 2017 1943-19 2017 1943-1941-1941 1961-63
Powell, Chris Powell, Chris Powell, Corrigan Powell, Eniery Power, John Power, John Powers, George Powers, Kenneth Präter, John Prätt, Richärd Preitock, Edward Preston, Asheik Preston, David Preston, David Preston, Robert Price, William Priest, Isason Priest, Richärd Pringle, James Priolago, Nick Promrenke, Bret Propernick, Anthony Prox, Dru Pullla, Kyfe Pumphrey, Norman Pullla, Kyfe Pumphrey, Norman Pullla, Kyfe Quast, Tyler Quatrochi, Peter Quatrochi, Peter Quistrochi, Peter	FB CB CB T/E OB/E DT G/C T T T OB OB T/G T T T T T T T T T T T T T T T T T T	1991-94 2012 1900 19101 1924-25 1981-83 1980-81 1980-81 1955-55 1954-55 1910-12 1988-91 1904-07 1916-17, 19 2017 1991-93 2017 2017-19 2017 1943-19 2017 1943-19 2017 1943-19 2017 1943-19 2017 1943-19 2017 1943-19 2017 1943-1941-1941 1961-63

Randle, John	RB/DB	2003-04
Randolph, John	LB	1985-86
Raup, Allen	RB	1926
Rawlings, Roger	RB	1966-67
Rawls, Thad	WR	1997
Ray, Murphy	WR	1985, 87
Rayford, Dion	DE E	1998-99 1913-15
Reber, John Redd, Norman	.g/C	1954-55
Redhage, Jeff	DE	
Reed. Howard	G	1997, 99 1905-08
Reed, Robert	WR	1993-94
Reed, W. D.		1902
Reedy, Howard	G	1915, 21
Reesing, Todd	QB	2006-09
Reeves, Michael	RB	1968
Reich, Gilbert Reich, Richard (Capt.)	QB C/RB	1952 1954-55
Reid, Nick (Capt.)	LB	2002-05
Reid, Robert	Ĕ	1963
Reid, Theodore	E/RB	1916, 19-20
Relph, Ross	T	1940
Remsberg, Dale Remsberg, George	E	1957-59
Remsberg, George	RB/T	1954-55
Renko, Steve	E	1938-39, 47
Renko, Steve Replogle, Max	QB E	1963-64 1936-38
Dochy Datrick	÷	2007-08
Resby, Patrick Resnick, Carl	WR	1997
Reust, Andrew	DB	1975-76
Reynolds, Albert	Ē	1944
Reynolds, Michael	DE	2011, 13-14
Rhodes, Jayson	.0L	2015-17
Rhule, Dan	Ť	1937-39
Ribordy, Mesa	OL	2016-17
Rice, William E.	RB 1	903-04, 07-08
Richardson, Charles	C	1902
Richardson, Joseph Richardson, Josh	DE DE	1936-37 2012
Dichasson Luka	DB	1993-96
Richmond, Shaquille	\$	2016-19
Richesson, Luke Richmond, Shaquille Ricks, Ronald	DB	1976-77
Rideau, Brandon (Capt.)	WR	2001-04
Riegle, Warren (Capt.)	E	1943-44
Rieth, Rich	P	1986-87
Riggins, Franklin (Junior) Riggins, Robert (John) Riggins, William	RB	1966-68
Riggins, Robert (John)	RB	1968-70
Riggins, William	RB	1972-73
Rinehart, William Ringwood, Bruce	RB LB	1949 2004
Rivera, Mike	LB	2005-08
Roach, Gregory	Ť	1979 81
Roach, Gregory Roach, Steven	ĽB	1979, 81 1969-71
Robben, Robert	£	1962-64
Robben, Roger	FB	1988-91
Robbins, Roy	E	1915
Roberson, Akili	WR/QB	1997
Roberts, Alvin	TE	1976
Roberts, Clay Roberts, Cleve	.0	1952
Roberts, Cleve	OG RB	1995-96 1942
Roberts, Gene Roberts, Jay	F	1961-63
Roberts, Joe	RB	1942
Roberts, Marcquis	LB	2015-16
Robertson, Jerry	QB	1951-52
Robinson, Bobby	RB.	1956
Robinson, Delario	WR	1973
Robinson, Glenn	LB	2000-02
Robinson, Jereme	DE	2021-22
Robinson, Randolph	TR.	19/2
RODINSON, STEPHON	WK	7018-19
RODISON, James	NB/KB	1945, 45-46
Rodgers, Jack Rodgers Keith	ULB	1992-95
Rodino Brian	.01	1994
Rodriguez, Cesar	OT	2004-07
Roe, Quincy	DB	1998-2001
Roe, Spencer	FB	2019
Rogan, Pat	OLB	1990
Rogers, Jake	G	1903-04
Rogers, Marcus (Capt.)	TR.	1998-2001
Rogers, Mike	IB	1984-87
Rogers, Myron	E/ I	1954
Doble Dichard	KD	1954-50
Roias, Alonso	ğ	2008-10
Rooney, Shane	TE	1995-97
Robinson, Bobbý Robinson, Delario Robinson, Delario Robinson, Jereme Robinson, Jereme Robinson, Stephon Robinson, Stephon Robinson, Stephon Robinson, Stephon Robinson, Stephon Robinson, James Rodgers, Jack Rodgers, Jack Rodgers, Jack Rodriquez, Cesar Roe, Quincy Roe, Spencer Roe, Quincy Roe, Spencer Rogers, Jake Rogers, Jake Rogers, Marcus (Capt.) Rogers, Mike Rogers, Myron Rohde, Theodore Rohde, Theodore Rohde, Theodore Roone, Shane Roos, Sanon Rohde, Theodore Ross, Gran Ross, Roger Ross, Gabe Ross, Garl Ross, Roger Ross, Gabe Ross, Cameron Rossman, Richard Ross, Roger Ross, Cameron Rossman, Richard Ross, Capt.) Roth, Gregory (Capt.) Roth, Gregory (Capt.) Rothrock, Irwin Rouse, Wallace	Ť	1904-05
Root, Cooper	ĽB.	2019
Rosalis, Gabe	OT	1999-2001
Ross, Erroll	RB	1973-74
Ross, Roger	WR	2000-01
Koss, Zach	MR	2005
RUSSEI, CHITIEFON	DB/C	2014-16 1061-65
Rost Offo (Cant )	G	אב <u>ימנטן</u> אכ-וכבו
Roth, Gregory (Cant )	Ğ	1967-65
Rothrock, Irwin	ŘB	1897
Rouse, Carl (Capt.)	E	1904-07
Rouse, Wallace	ŤT	1944, 49

			Y	
			The state of the s	
_				
Ro	oux, Domini	C	WR	2003-06
Ro	we, Caleb		DB	1976-77
Ŕċ	yal, Dean		р	1996-97
Ro	over. Jacob		G	1904
Ro	oyle, Claude ible, Mirle ible, Roland			1898-99
Βi	ible Mirle		RB	1916-18
Di	ible, Poland			1010 10
KI.	ible, Rolaliu		RB/G	1915, 19 2009-10
Κl	ıbles, Calvin icker, Richai	l 	CB	2009-10
		rd	RB	1969-70
Rι	ui, Gabriel		K	2017-18
Rί	ıs, Darren ıs, Steven		LB	2002-05
Řί	ıs, Steven		DE/DB	1972, 74
Ri	issell Charle	29		1904
Di	ıssell, Charle ıssell, Ernie		RB	1956
D.	issell, Harlai	n	<u>Ö</u> B	1913-15
Κl	ıssell, Mario	n	RB	1902, 04
Κι	issell, Thom	ias	T/G	1956-58
Rι	ıtz, Ben ⁄an, Martin (		ØB	1995-96
Ry	an, Martin (	(Capt.)	T/DE	1970-72
S				
	athoff, Keni	noth	Е	1972-74
C	hatiai Fran	1,		1951-53
29	batini, Fran	K	RB	
58	ılb, Karl	.,	DT	1968-69
Sa	impson, Cal	eb	DL	2019-22
Sa	muel, Peda	(Capt.)	WR	1986-88
Sa	nborn, The	odore	E/Ť	1923-25
ς.	ndofur Car		E/T	1949-51
C~	ndofur Ed.	vin		1920
S	muerul, EQV	VIII		1920
58	ıιαers, Mark		ŔB	1993-96
Sa	nderson, Jo	nn		1896-97
Sa	inderdi, Can indefur, Edw inders, Mark inderson, Jo indifer, Rich	ard	QB	1953-54
Sa	nds, Justin	(Capt.)	OT	1999-2002
ς	nds, Tony		RB	1988-91
ς~	tore, Karl		<u>T</u>	1963
20	iture, Kari			
29	ulsbury, Hu unders, Ma unders, Sey	nter	OL	2016-17
Sa	iunders, Ma	vin	TE	2018
Sa	unders, Sey	/mour	C/G	1920-21
Sa	yers, Gale (	Capt.)	RB	1962-64
ζ,	anlan lohn		G	1973-74
50	anlon, Timo haake, Elmo haake, Ralp haake, Willi	thy	DE	1969
20	haaka Elm	or (Cont )		
20	naake, Eime	er (Capt.)	B	1930-32
50	naake, Raip	n	T,E	1939-41
Sc	:haake, Willi	iam (Capt.)	E	1949-51
Jι	Haulel, Ryal	II .	RB	2015-18
Sc	henker, Kyle	9	LB	1987
Sc	hermer. Jak	e	LB	2006-09
50	hick, Doyle	(Cant )	ŘB	1958-60
C.	himonz lof	(Cupt.)	E	1944
	himenz, Jof	111 ee		
~				
20	hleicher, Je	iici y	ŢĒ	1979-81
50 50	hmidt Roh		C	1997-2000
50 50	hmidt Roh			1997-2000 1969-71
50 50	hmidt Roh		C	1997-2000 1969-71 1990-93
50 50	hmidt Roh		C RB	1997-2000 1969-71 1990-93
50 50	hmidt Roh		C RB C E	1997-2000 1969-71 1990-93
Sc Sc Sc Sc Sc	hmidt, Bob hmidt, Char hmidt, Dan hmidt, Davi hmidt, Edga	rles (Capt.) id (Capt.) ar	C RB C E RB	1997-2000 1969-71 1990-93
Sc Sc Sc Sc Sc	hmidt, Bob hmidt, Char hmidt, Dan hmidt, Davi hmidt, Edga	rles (Capt.) id (Capt.) ar	C RB C E RB RB/QB	1997-2000 1969-71 1990-93 1945-48, 51 1927-29 1925, 27
Sc Sc Sc Sc Sc	hmidt, Bob hmidt, Char hmidt, Dan hmidt, Davi hmidt, Edga	rles (Capt.) id (Capt.) ar	C RB C E RB RB/QB OL	1997-2000 1969-71 1990-93 1945-48, 51 1927-29 1925, 27 2002
SC SC SC SC SC SC SC	hmidt, Bob hmidt, Char hmidt, Davi hmidt, Edga hmidt, Geo hmidt, Kreg hmidt, Wall	fles (Capt.) Id (Capt.) ar rge 19	C RB C E RB RB/QB OL C	1997-2000 1969-71 1990-93 1945-48, 51 1927-29 1925, 27 2002
SC SC SC SC SC SC SC	hmidt, Bob hmidt, Char hmidt, Davi hmidt, Edga hmidt, Geo hmidt, Kreg hmidt, Wall	fles (Capt.) Id (Capt.) ar rge 19	C RB C E RB RB/QB OL C DB/LB	1997-2000 1969-71 1990-93 1945-48, 51 1927-29 1925, 27 2002 1956-58
50 50 50 50 50 50 50 50	hmidt, Bob hmidt, Char hmidt, Dan hmidt, Davi hmidt, Edga hmidt, Geo hmidt, Kreg hmidt, Wall hmitz, Gale	rles (Capt.) d (Capt.) ar rge 19 eer n	C RB C E RB RB/QB OL C	1997-2000 1969-71 1990-93 1945-48, 51 1927-29 1925, 27 2002 1956-58 1972-73 1974-75
50 50 50 50 50 50 50 50	hmidt, Bob hmidt, Char hmidt, Dan hmidt, Davi hmidt, Edga hmidt, Geo hmidt, Kreg hmidt, Wall hmitz, Gale	rles (Capt.) d (Capt.) ar rge 19 eer n	C RB C E RB RB/QB OL C DB/LB	1997-2000 1969-71 1990-93 1945-48, 51 1927-29 1925, 27 2002 1956-58
SC SC SC SC SC SC SC SC SC SC	hmidt, Bob hmidt, Char hmidt, Dan hmidt, Edga hmidt, Geor hmidt, Kreg hmidt, Wall hmitz, Gale hmitz, Leon hneider, Da	rles (Capt.) d (Capt.) er ge gg er n n ard	C RB C E RB RB/QB OL C DB/LB DT/G	1997-2000 1969-71 1990-93 1945-48, 51 1927-29 1925, 27 2002 1956-58 1972-73 1974-75
SC SC SC SC SC SC SC SC SC SC	hmidt, Bob hmidt, Char hmidt, Dan hmidt, Edga hmidt, Geo hmidt, Kreg hmidt, Wall hmitz, Gale hmitz, Leon hneilbacher, honewise (	(les (Capt.) d (Capt.) er ge gg er n n ard ve Otto (Capt.)	C RB C E RB RB/QB OL C DB/LB D1/G OG E	1997-2000 1969-71 1990-93 1945-48, 51 1927-28 1925, 27 2002 1956-58 1972-73 1974-75 1982 1942, 46-47
SC SC SC SC SC SC SC SC SC SC	hmidt, Bob hmidt, Char hmidt, Dan hmidt, Edga hmidt, Geo hmidt, Kreg hmidt, Wall hmitz, Gale hmitz, Leon hneilbacher, honewise (	(les (Capt.) d (Capt.) er ge gg er n n ard ve Otto (Capt.)	C RB C E RB RB/QB OL C DB/LB D1/G OG E	1997-2000 1969-71 1990-93 1945-48, 51 1927-28 1925, 27 2002 1956-58 1972-73 1974-75 1982 1942, 46-47
SC SC SC SC SC SC SC SC SC SC	hmidt, Bob hmidt, Char hmidt, Dan hmidt, Edga hmidt, Geo hmidt, Kreg hmidt, Wall hmitz, Gale hmitz, Leon hneilbacher, honewise (	(les (Capt.) d (Capt.) er ge gg er n n ard ve Otto (Capt.)	C RB C E RB RB/QB OL C DB/LB D1/G OG E	1997-2000 1969-71 1990-93 1945-48, 51 1927-28 1925, 27 2002 1956-58 1972-73 1974-75 1982 1942, 46-47
SC SC SC SC SC SC SC SC SC SC	hmidt, Bob hmidt, Char hmidt, Dan hmidt, Edga hmidt, Geo hmidt, Kreg hmidt, Wall hmitz, Gale hmitz, Leon hneilbacher, honewise (	(les (Capt.) d (Capt.) er ge gg er n n ard ve Otto (Capt.)	C RB C E RB RB/QB OL C DB/LB D1/G OG E	1997-2000 1969-71 1990-93 1945-48, 51 1927-28 1925, 27 2002 1956-58 1972-73 1974-75 1982 1942, 46-47
SC SC SC SC SC SC SC SC SC SC	hmidt, Bob hmidt, Char hmidt, Dan hmidt, Edga hmidt, Geo hmidt, Kreg hmidt, Wall hmitz, Gale hmitz, Leon hneilbacher, honewise (	(les (Capt.) d (Capt.) er ge gg er n n ard ve Otto (Capt.)	C RB C E RB RB/QB OL C DB/LB D1/G OG E	1997-2000 1969-71 1990-93 1945-48, 51 1927-28 1925, 27 2002 1956-58 1972-73 1974-75 1982 1942, 46-47
SC SC SC SC SC SC SC SC SC SC	hmidt, Bob hmidt, Char hmidt, Dan hmidt, Edga hmidt, Geo hmidt, Kreg hmidt, Wall hmitz, Gale hmitz, Leon hneilbacher, honewise (	(les (Capt.) d (Capt.) er ge gg er n n ard ve Otto (Capt.)	C RB C E RB RB/QB OL C DB/LB D1/G OG E	1997-2000 1969-71 1990-93 1945-48, 51 1927-28 1925, 27 2002 1956-58 1972-73 1974-75 1982 1942, 46-47
SC SC SC SC SC SC SC SC SC SC	hmidt, Bob hmidt, Char hmidt, Dan hmidt, Edga hmidt, Geo hmidt, Kreg hmidt, Wall hmitz, Gale hmitz, Leon hneilbacher, honewise (	(les (Capt.) d (Capt.) er ge gg er n n ard ve Otto (Capt.)	C RB C E RB RB/QB OL C DB/LB D1/G OG E	1997-2000 1969-71 1990-93 1945-48, 51 1927-28 1925, 27 2002 1956-58 1972-73 1974-75 1982 1942, 46-47
SC SC SC SC SC SC SC SC SC SC	hmidt, Bob hmidt, Char hmidt, Dan hmidt, Edga hmidt, Geo hmidt, Kreg hmidt, Wall hmitz, Gale hmitz, Leon hneilbacher, honewise (	(les (Capt.) d (Capt.) er ge gg er n n ard ve Otto (Capt.)	C RB C E RB RB/QB OL C DB/LB D1/G OG E	1997-2000 1969-71 1990-93 1945-48, 51 1927-28 1925, 27 2002 1956-58 1972-73 1974-75 1982 1942, 46-47
SC SC SC SC SC SC SC SC SC SC	hmidt, Bob hmidt, Char hmidt, Dan hmidt, Edga hmidt, Geo hmidt, Kreg hmidt, Wall hmitz, Gale hmitz, Leon hneilbacher, honewise (	(les (Capt.) d (Capt.) er ge gg er n n ard ve Otto (Capt.)	C RB C E RB RB/QB OL C DB/LB D1/G OG E	1997-2000 1969-71 1990-93 1945-48, 51 1927-28 1925, 27 2002 1956-58 1972-73 1974-75 1982 1942, 46-47
SC SC SC SC SC SC SC SC SC SC	hmidt, Bob hmidt, Char hmidt, Dan hmidt, Edga hmidt, Geo hmidt, Kreg hmidt, Wall hmitz, Gale hmitz, Leon hneilbacher, honewise (	(les (Capt.) d (Capt.) er ge gg er n n ard ve Otto (Capt.)	C RB C E RB RB/QB OL C DB/LB D1/G OG E	1997-2000 1969-71 1990-93 1945-48, 51 1927-28 1925, 27 2002 1956-58 1972-73 1974-75 1982 1942, 46-47
SC SC SC SC SC SC SC SC SC SC	hmidt, Bob hmidt, Char hmidt, Dan hmidt, Edga hmidt, Geo hmidt, Kreg hmidt, Wall hmitz, Gale hmitz, Leon hneilbacher, honewise (	(les (Capt.) d (Capt.) er ge gg er n n ard ve Otto (Capt.)	C RB C E RB RB/QB OL C DB/LB D1/G OG E	1997-2000 1969-71 1990-93 1945-48, 51 1927-28 1925, 27 2002 1956-58 1972-73 1974-75 1982 1942, 46-47
SC SC SC SC SC SC SC SC SC SC	hmidt, Bob hmidt, Char hmidt, Dan hmidt, Edga hmidt, Geo hmidt, Kreg hmidt, Wall hmitz, Gale hmitz, Leon hneilbacher, honewise (	(les (Capt.) d (Capt.) er ge gg er n n ard ve Otto (Capt.)	C RB C E RB RB/QB OL C DB/LB D1/G OG E	1997-2000 1969-71 1990-93 1945-48, 51 1927-28 1925, 27 2002 1956-58 1972-73 1974-75 1982 1942, 46-47
SC SC SC SC SC SC SC SC SC SC	hmidt, Bob hmidt, Char hmidt, Dan hmidt, Edga hmidt, Geo hmidt, Kreg hmidt, Wall hmitz, Gale hmitz, Leon hneilbacher, honewise (	(les (Capt.) d (Capt.) er ge gg er n n ard ve Otto (Capt.)	C RB C E RB RB/QB OL C DB/LB D1/G OG E	1997-2000 1969-71 1990-93 1945-48, 51 1927-28 1925, 27 2002 1956-58 1972-73 1974-75 1982 1942, 46-47
SC SC SC SC SC SC SC SC SC SC	hmidt, Bob hmidt, Char hmidt, Dan hmidt, Edga hmidt, Geo hmidt, Kreg hmidt, Wall hmitz, Gale hmitz, Leon hneilbacher, honewise (	(les (Capt.) d (Capt.) er ge gg er n n ard ve Otto (Capt.)	C RB C E RB RB/QB OL C DB/LB D1/G OG E	1997-2000 1969-71 1990-93 1945-48, 51 1927-28 1925, 27 2002 1956-58 1972-73 1974-75 1982 1942, 46-47
SC SC SC SC SC SC SC SC SC SC	hmidt, Bob hmidt, Char hmidt, Dan hmidt, Edga hmidt, Geo hmidt, Kreg hmidt, Wall hmitz, Gale hmitz, Leon hneilbacher, honewise (	(les (Capt.) d (Capt.) er ge gg er n n ard ve Otto (Capt.)	C RB C E RB RB/QB OL C DB/LB D1/G OG E	1997-2000 1969-71 1990-93 1945-48, 51 1927-28 1925, 27 2002 1956-58 1972-73 1974-75 1982 1942, 46-47
SC SC SC SC SC SC SC SC SC SC	hmidt, Bob hmidt, Char hmidt, Dan hmidt, Edga hmidt, Geo hmidt, Kreg hmidt, Wall hmitz, Gale hmitz, Leon hneilbacher, honewise (	(les (Capt.) d (Capt.) er ge gg er n n ard ve Otto (Capt.)	C RB C E RB RB/QB OL C DB/LB D1/G OG E	1997-2000 1969-71 1990-93 1945-48, 51 1927-28 1925, 27 2002 1956-58 1972-73 1974-75 1982 1942, 46-47
SC SC SC SC SC SC SC SC SC SC	hmidt, Bob hmidt, Char hmidt, Dan hmidt, Edga hmidt, Geo hmidt, Kreg hmidt, Wall hmitz, Gale hmitz, Leon hneilbacher, honewise (	(les (Capt.) d (Capt.) er ge gg er n n ard ve Otto (Capt.)	C RB C E RB RB/QB OL C DB/LB D1/G OG E	1997-2000 1969-71 1990-93 1945-48, 51 1927-28 1925, 27 2002 1956-58 1972-73 1974-75 1982 1942, 46-47
SC SC SC SC SC SC SC SC SC SC	hmidt, Bob hmidt, Char hmidt, Dan hmidt, Edga hmidt, Geo hmidt, Kreg hmidt, Wall hmitz, Gale hmitz, Leon hneilbacher, honewise (	(les (Capt.) d (Capt.) er ge gg er n n ard ve Otto (Capt.)	C RB C E RB RB/QB OL C DB/LB D1/G OG E	1997-2000 1969-71 1990-93 1945-48, 51 1927-28 1925, 27 2002 1956-58 1972-73 1974-75 1982 1942, 46-47
SC SC SC SC SC SC SC SC SC SC	hmidt, Bob hmidt, Char hmidt, Dan hmidt, Edga hmidt, Geo hmidt, Kreg hmidt, Wall hmitz, Gale hmitz, Leon hneilbacher, honewise (	(les (Capt.) d (Capt.) er ge gg er n n ard ve Otto (Capt.)	C RB C E RB RB/QB OL C DB/LB D1/G OG E	1997-2000 1969-71 1990-93 1945-48, 51 1927-28 1925, 27 2002 1956-58 1972-73 1974-75 1982 1942, 46-47
SC SC SC SC SC SC SC SC SC SC	hmidt, Bob hmidt, Char hmidt, Dan hmidt, Edga hmidt, Geo hmidt, Kreg hmidt, Wall hmitz, Gale hmitz, Leon hneilbacher, honewise (	(les (Capt.) d (Capt.) er ge gg er n n ard ve Otto (Capt.)	C RB C E RB RB/QB OL C DB/LB D1/G OG E	1997-2000 1969-71 1990-93 1945-48, 51 1927-28 1925, 27 2002 1956-58 1972-73 1974-75 1982 1942, 46-47
SC SC SC SC SC SC SC SC SC SC	hmidt, Bob hmidt, Char hmidt, Dan hmidt, Edga hmidt, Geo hmidt, Kreg hmidt, Wall hmitz, Gale hmitz, Leon hneilbacher, honewise (	(les (Capt.) d (Capt.) er ge gg er n n ard ve Otto (Capt.)	C RB C E RB RB/QB OL C DB/LB D1/G OG E	1997-2000 1969-71 1990-93 1945-48, 51 1927-28 1925, 27 2002 1956-58 1972-73 1974-75 1982 1942, 46-47
SC SC SC SC SC SC SC SC SC SC	hmidt, Bob hmidt, Char hmidt, Dan hmidt, Edga hmidt, Geo hmidt, Kreg hmidt, Wall hmitz, Gale hmitz, Leon hneilbacher, honewise (	(les (Capt.) d (Capt.) er ge gg er n n ard ve Otto (Capt.)	C RB C E RB RB/QB OL C DB/LB D1/G OG E	1997-2000 1969-71 1990-93 1945-48, 51 1927-28 1925, 27 2002 1956-58 1972-73 1974-75 1982 1942, 46-47
SC SC SC SC SC SC SC SC SC SC	hmidt, Bob hmidt, Char hmidt, Dan hmidt, Edga hmidt, Geo hmidt, Kreg hmidt, Wall hmitz, Gale hmitz, Leon hneilbacher, honewise (	(les (Capt.) d (Capt.) er ge gg er n n ard ve Otto (Capt.)	C RB C E RB RB/QB OL C DB/LB D1/G OG E	1997-2000 1969-71 1990-93 1945-48, 51 1927-28 1925, 27 2002 1956-58 1972-73 1974-75 1982 1942, 46-47
SC SC SC SC SC SC SC SC SC SC	hmidt, Bob hmidt, Char hmidt, Dan hmidt, Edga hmidt, Geo hmidt, Kreg hmidt, Wall hmitz, Gale hmitz, Leon hneilbacher, honewise (	(les (Capt.) d (Capt.) er ge gg er n n ard ve Otto (Capt.)	C RB C E RB RB/QB OL C DB/LB D1/G OG E	1997-2000 1969-71 1990-93 1945-48, 51 1927-28 1925, 27 2002 1956-58 1972-73 1974-75 1982 1942, 46-47
SC SC SC SC SC SC SC SC SC SC	hmidt, Bob hmidt, Char hmidt, Dan hmidt, Edga hmidt, Geo hmidt, Kreg hmidt, Wall hmitz, Gale hmitz, Leon hneilbacher, honewise (	(les (Capt.) d (Capt.) er ge gg er n n ard ve Otto (Capt.)	C RB C E RB RB/QB OL C DB/LB D1/G OG E	1997-2000 1969-71 1990-93 1945-48, 51 1927-28 1925, 27 2002 1956-58 1972-73 1974-75 1982 1942, 46-47
SC SC SC SC SC SC SC SC SC SC	hmidt, Bob hmidt, Char hmidt, Dan hmidt, Edga hmidt, Geo hmidt, Kreg hmidt, Wall hmitz, Gale hmitz, Leon hneilbacher, honewise (	(les (Capt.) d (Capt.) er ge gg er n n ard ve Otto (Capt.)	C RB C E RB RB/QB OL C DB/LB D1/G OG E	1997-2000 1969-71 1990-93 1945-48, 51 1927-28 1925, 27 2002 1956-58 1972-73 1974-75 1982 1942, 46-47
SC SC SC SC SC SC SC SC SC SC	hmidt, Bob hmidt, Char hmidt, Dan hmidt, Edga hmidt, Geo hmidt, Kreg hmidt, Wall hmitz, Gale hmitz, Leon hneilbacher, honewise (	(les (Capt.) d (Capt.) er ge gg er n n ard ve Otto (Capt.)	C RB C E RB RB/QB OL C DB/LB D1/G OG E	1997-2000 1969-71 1990-93 1945-48, 51 1927-28 1925, 27 2002 1956-58 1972-73 1974-75 1982 1942, 46-47
SC SC SC SC SC SC SC SC SC SC	hmidt, Bob hmidt, Char hmidt, Dan hmidt, Edga hmidt, Geo hmidt, Kreg hmidt, Wall hmitz, Gale hmitz, Leon hneilbacher, honewise (	(les (Capt.) d (Capt.) er ge gg er n n ard ve Otto (Capt.)	C RB C E RB RB/QB OL C DB/LB D1/G OG E	1997-2000 1969-71 1990-93 1945-48, 51 1927-28 1925, 27 2002 1956-58 1972-73 1974-75 1982 1942, 46-47
SC SC SC SC SC SC SC SC SC SC	hmidt, Bob hmidt, Char hmidt, Dan hmidt, Edga hmidt, Geo hmidt, Kreg hmidt, Wall hmitz, Gale hmitz, Leon hneilbacher, honewise (	(les (Capt.) d (Capt.) er ge gg er n n ard ve Otto (Capt.)	C RB C E RB RB/QB OL C DB/LB D1/G OG E	1997-2000 1969-71 1990-93 1945-48, 51 1927-28 1925, 27 2002 1956-58 1972-73 1974-75 1982 1942, 46-47
SC SC SC SC SC SC SC SC SC SC	hmidt, Bob hmidt, Char hmidt, Dan hmidt, Edga hmidt, Geo hmidt, Kreg hmidt, Wall hmitz, Gale hmitz, Leon hneilbacher, honewise (	(les (Capt.) d (Capt.) er ge gg er n n ard ve Otto (Capt.)	C RB C E RB RB/QB OL C DB/LB D1/G OG E	1997-2000 1969-71 1990-93 1945-48, 51 1927-28 1925, 27 2002 1956-58 1972-73 1974-75 1982 1942, 46-47
SC SC SC SC SC SC SC SC SC SC	hmidt, Bob hmidt, Char hmidt, Dan hmidt, Edga hmidt, Geo hmidt, Kreg hmidt, Wall hmitz, Gale hmitz, Leon hneilbacher, honewise (	(les (Capt.) d (Capt.) er ge gg er n n ard ve Otto (Capt.)	C RB C E RB RB/QB OL C DB/LB D1/G OG E	1997-2000 1969-71 1990-93 1945-48, 51 1927-28 1925, 27 2002 1956-58 1972-73 1974-75 1982 1942, 46-47
SC SC SC SC SC SC SC SC SC SC	hmidt, Bob hmidt, Char hmidt, Dan hmidt, Edga hmidt, Geo hmidt, Kreg hmidt, Wall hmitz, Gale hmitz, Leon hneilbacher, honewise (	(les (Capt.) d (Capt.) er ge gg er n n ard ve Otto (Capt.)	C RB C E RB RB/QB OL C DB/LB D1/G OG E	1997-2000 1969-71 1990-93 1945-48, 51 1927-28 1925, 27 2002 1956-58 1972-73 1974-75 1982 1942, 46-47
SC SC SC SC SC SC SC SC SC SC	hmidt, Bob hmidt, Char hmidt, Dan hmidt, Edga hmidt, Geo hmidt, Kreg hmidt, Wall hmitz, Gale hmitz, Leon hneilbacher, honewise (	(les (Capt.) d (Capt.) er ge gg er n n ard ve Otto (Capt.)	C RB C E RB RB/QB OL C DB/LB D1/G OG E	1997-2000 1969-71 1990-93 1945-48, 51 1927-28 1925, 27 2002 1956-58 1972-73 1974-75 1982 1942, 46-47
SC SC SC SC SC SC SC SC SC SC	hmidt, Bob hmidt, Char hmidt, Dan hmidt, Edga hmidt, Geo hmidt, Kreg hmidt, Wall hmitz, Gale hmitz, Leon hneilbacher, honewise (	(les (Capt.) d (Capt.) er ge gg er n n ard ve Otto (Capt.)	C RB C E RB RB/QB OL C DB/LB D1/G OG E	1997-2000 1969-71 1990-93 1945-48, 51 1927-28 1925, 27 2002 1956-58 1972-73 1974-75 1982 1942, 46-47
SC SC SC SC SC SC SC SC SC SC	hmidt, Bob hmidt, Char hmidt, Dan hmidt, Edga hmidt, Geo hmidt, Kreg hmidt, Wall hmitz, Gale hmitz, Leon hneilbacher, honewise (	(les (Capt.) d (Capt.) er ge gg er n n ard ve Otto (Capt.)	C RB C E RB RB/QB OL C DB/LB D1/G OG E	1997-2000 1969-71 1990-93 1945-48, 51 1927-28 1925, 27 2002 1956-58 1972-73 1974-75 1982 1942, 46-47
SC SC SC SC SC SC SC SC SC SC	hmidt, Bob hmidt, Char hmidt, Dan hmidt, Edga hmidt, Geo hmidt, Kreg hmidt, Wall hmitz, Gale hmitz, Leon hneilbacher, honewise (	(les (Capt.) d (Capt.) er ge gg er n n ard ve Otto (Capt.)	C RB C E RB RB/QB OL C DB/LB D1/G OG E	1997-2000 1969-71 1990-93 1945-48, 51 1927-28 1925, 27 2002 1956-58 1972-73 1974-75 1982 1942, 46-47
SC SC SC SC SC SC SC SC SC SC	hmidt, Bob hmidt, Char hmidt, Dan hmidt, Edga hmidt, Geo hmidt, Kreg hmidt, Wall hmitz, Gale hmitz, Leon hneilbacher, honewise (	(les (Capt.) d (Capt.) er ge gg er n n ard ve Otto (Capt.)	C RB C E RB RB/QB OL C DB/LB D1/G OG E	1997-2000 1969-71 1990-93 1945-48, 51 1927-28 1925, 27 2002 1956-58 1972-73 1974-75 1982 1942, 46-47
SC SC SC SC SC SC SC SC SC SC	hmidt, Bob hmidt, Char hmidt, Dan hmidt, Edga hmidt, Geo hmidt, Kreg hmidt, Wall hmitz, Gale hmitz, Leon hneilbacher, honewise (	(les (Capt.) d (Capt.) er ge gg er n n ard ve Otto (Capt.)	C RB C E RB RB/QB OL C DB/LB D1/G OG E	1997-2000 1969-71 1990-93 1945-48, 51 1927-28 1925, 27 2002 1956-58 1972-73 1974-75 1982 1942, 46-47
SC SC SC SC SC SC SC SC SC SC	hmidt, Bob hmidt, Char hmidt, Dan hmidt, Edga hmidt, Geo hmidt, Kreg hmidt, Wall hmitz, Gale hmitz, Leon hneilbacher, honewise (	(les (Capt.) d (Capt.) er ge gg er n n ard ve Otto (Capt.)	C RB C E RB RB/QB OL C DB/LB D1/G OG E	1997-2000 1969-71 1990-93 1945-48, 51 1925-27 2002 1956-58 1972-73 1974-75 1942, 46-47 1981, 83-84 1927-29

Shellenberger, William	RB 1893
Shelley-Smith, Jordan	OL 2014-16
Shenk, Henry	E 1926-27
Shepard, Alvin	E 1892-93
Shepherd, JaCorey	
	WR/CB 2011-14
Sheridan, Walter	C 1940, 42
Sherman, Adrian (Capt.)	RB 1890-91, 95
Sherwood, Eugene	RB 1942
Sherwood, Floyd	G 1927
Sherwood, Oscar	G 1927
Shields, Warren	LB/FB 1984, 86
	E 1916-17
Shinn, Earl	
Shinn, Michael (Capt.)	E/T 1962-63, 65
Shirk, Dave (Capt.) Shive, Edison	B 1936-38
Shive, Edison	1944
Short, Theodore	B 1944
Shumaker, Jason	FB 2002
Sibbernsen, James	G 1970
Sihlanick, Michael	G 1937-39
	RB 1898-99
Silver, Lonsdale	
Simecka, Bennie	C 1980, 82-84
Simmons, Darrin	P 1994-95
Simmons, Edward	LB 1980, 82-83
Simmons, KeyShaun	DT 2017-18
Simmons, Mark	WR 2002-05
Simmons, Shelton	CB 2003-04
Simmons, Victor	S/LB 2011-14
Simon, Loren	RB 1918-20
	G/P 1948-50
Simons, Dolph	
Simons, John	
Simpson, Ernest	1895-96, 98 1894-96
Simpson, John	
Simpson, Lacey	1898
Simpson, Samuel	E/RB 1958-60
Sims, James	RB 2010-13
Sims Jr., Steven	WR 2015-18
Sizemore, Nick	FB 2011-13
Skahan, Robert	QB 1964-65
	DT 1972-73
Skepnek, William	
Skinner, Quentin	WR 2021-22
Sklar, Richard	G 1933-35
Slyter, Mark	OLB 1990
Small, Marvin	E 1946-47
Smay, Cecil	E 1929-30
Smay, Charles	1929-30
Smiley, Trent	TE 2011-12, 14
Smith, Alex	OT 2008, 10
Smith, Ashaundai	WR 1992-95
Smith, Bob	OT 1998, 2000-01
SITILLI, DUD	
Smith, Carnie	QB 1930-32
Smith, Chris	DB 1991-92
Smith, Chris Smith, David	DB 1991-92 DL 1984
Smith, Carnie Smith, Chris Smith, David Smith, Dylen	DB 1991-92 DL 1984 QB 1999-2000
Smith, Carnie Smith, Chris Smith, David Smith, Dylen Smith, Gerald	DB 1991-92 DL 1984 QB 1999-2000 1923
Smith, Carnie Smith, Chris Smith, David Smith, Dylen Smith, Gerald	DB 1991-92 DL 1984 QB 1999-2000 1923 DL 1977-78, 80-81
Smith, Carnie Smith, Chris Smith, David Smith, Dylen Smith, Gerald	DB 1991-92 DL 1984 QB 1999-2000 DL 1977-78, 80-81 RB 1960
Smith, Carnie Smith, David Smith, David Smith, Dylen Smith, Gerald Smith, Gregory Smith, Hugh Smith, James	DB 1991-92 DL 1984 QB 1999-2000 1923 DL 1977-78, 80-81
Smith, Carnie Smith, David Smith, David Smith, Dylen Smith, Gerald Smith, Gregory Smith, Hugh Smith, James	DB 1991-92 DL 1984 QB 1999-2000 1923 DL 1977-78, 80-81 RB 1960 WR 1974-76 C 1993-96
Smith, Carnie Smith, Chris Smith, David Smith, Oylen Smith, Gerald Smith, Gregory Smith, Hugh	DB 1997-92 DL 1984 OB 1999-2000 1923 DL 1977-78, 80-81 RB 1960 WR 1974-76
Smith, Carnie Smith, Chris Smith, David Smith, Dylen Smith, Gerald Smith, Gregory Smith, Hugh Smith, James Smith, James Smith, James	DB 1991-92 DL 1984 GB 1999-2000 1923 DL 1977-78,80-81 RB 1960 WR 1974-76 C 1993-96 G 1965,65
Smith, Carnie Smith, Chris Smith, David Smith, Dylen Smith, Gerald Smith, Gregory Smith, Hugh Smith, James Smith, James Smith, James	DB 1991-92 DL 1984 OB 1999-2000 DB 1977-78, 80-38 RB 1960 WR 1974-76 C 1993-96 G 1963, 65 RB 1975-78
Smith, Carnie Smith, Chris Smith, David Smith, Dylen Smith, Gerald Smith, Gregory Smith, Hugh Smith, James Smith, James Smith, James	DB 1991-92 DL 1984 DB 1999-2000 1923 DL 1977-78, 80-81 RB 1960 WR 1974-76 C 1993-96 G 1963, 65 RB 1973-76 S 2009-12
Smith, Carnie Smith, Chris Smith, David Smith, Dylen Smith, Gerald Smith, Gregory Smith, Hugh Smith, James Smith, James Smith, James	DB 1991-92 DL 1984 QB 1999-2000  1923 DL 1977-88,80-81 RB 1965 C 1993-96 G 1963,65 RB 1973-76 S 2009-12 E 1949-30
Smith, Carnie Smith, David Smith, David Smith, Dylen Smith, Gerald Smith, Gerald Smith, Gregory Smith, Hugh Smith, James Smith, James Smith, James Smith, James Smith, Laverine Smith, Lubbock Smith, Luwood Smith, Mac	DB 1991-92 DL 1984 QB 1999-2000 DL 1977-88,80-81 RB 1966 WR 1974-76 C 1993-96 G 1963,65 RB 1973-76 S 2009-12 E 1949-50 PK 1988
Smith, Carnie Smith, Chris Smith, Chris Smith, David Smith, Dylen Smith, Gerald Smith, Gerald Smith, Gregory Smith, Hugh Smith, James Smith, James Smith, James Smith, James Smith, Liphock Smith, Liphock Smith, Lynwood Smith, Lynwood Smith, Mac Smith, Mark	DB 1991-92 DL 1984 DB 1993-2000 P323 DL 1977-78,80-81 RB 1960 WR 1974-76 C 1993-96 G 1963,65 RB 1973-76 S 2009-12 E 1949-50 PK 1986 TE 1990-20
Smith, Carnie Smith, Chris Smith, David Smith, Dylen Smith, Dylen Smith, Gerald Smith, Greadl Smith, Jarea Smith, James Smith, James Smith, Jarea Smith, Jarea Smith, Laverne Smith, Lubbock Smith, Lubbock Smith, Lynwood Smith, Mac Smith, Mac Smith, Mac Smith, Mac Smith, Mac	DB 1991-92 DL 1984 GB 1999-2000 1923 DL 1977-8, 80-81 RB 1960 WR 1974-76 C 1993-96 G 1965, 65 RB 1973-76 S 2009-12 E 1949-50 PK 1986 TE 1990 1892
Smith, Carnie Smith, Chris Smith, Chris Smith, David Smith, Dylen Smith, Gerald Smith, Gerald Smith, Gerald Smith, Jares Smith, James Smith, James Smith, James Smith, James Smith, Laverne Smith, Lubbock Smith, Lubbock Smith, Lubbock Smith, Lubbock Smith, Mark Smith, Mark Smith, Mark	DB 1991-92 DL 1984 DB 1993-2000 P323 DL 1977-78,80-81 RB 1960 WR 1974-76 C 1993-96 G 1963,65 RB 1973-76 S 2009-12 E 1949-50 TE 1990 R892 C 1993-96
Smith, Carnie Smith, Chris Smith, Chris Smith, David Smith, Dylen Smith, Gerald Smith, Gerald Smith, Gerald Smith, Jares Smith, James Smith, James Smith, James Smith, James Smith, Laverne Smith, Lubbock Smith, Lubbock Smith, Lubbock Smith, Lubbock Smith, Mark Smith, Mark Smith, Mark	DB 1991-92 DL 1984 DB 1993-2000 P323 DL 1977-78,80-81 RB 1960 WR 1974-76 C 1993-96 G 1963,65 RB 1973-76 S 2009-12 E 1949-50 TE 1990 R892 C 1993-96
Smith, Carnie Smith, Chris Smith, Chris Smith, David Smith, Dylen Smith, Gerald Smith, Gerald Smith, Gerald Smith, Jares Smith, James Smith, James Smith, James Smith, James Smith, Laverne Smith, Lubbock Smith, Lubbock Smith, Lubbock Smith, Lubbock Smith, Mark Smith, Mark Smith, Mark	DB 1991-92 DL 1984 DB 1993-2000 P323 DL 1977-78,80-81 RB 1960 WR 1974-76 C 1993-96 G 1963,65 RB 1973-76 S 2009-12 E 1949-50 TE 1990 R892 C 1993-96
Smith, Carnie Smith, Chris Smith, Chris Smith, David Smith, Dylen Smith, Gerald Smith, Gerald Smith, Gerald Smith, Jares Smith, James Smith, James Smith, James Smith, James Smith, Laverne Smith, Lubbock Smith, Lubbock Smith, Lubbock Smith, Lubbock Smith, Mark Smith, Mark Smith, Mark	DB 1991-92 DL 1984 DB 1993-2000 P323 DL 1977-78,80-81 RB 1960 WR 1974-76 C 1993-96 G 1963,65 RB 1973-76 S 2009-12 E 1949-50 TE 1990 R892 C 1993-96
Smith, Carnie Smith, Chris Smith, Chris Smith, David Smith, Dylen Smith, Gerald Smith, Gerald Smith, Gerald Smith, Jares Smith, James Smith, James Smith, James Smith, James Smith, Laverne Smith, Lubbock Smith, Lubbock Smith, Lubbock Smith, Lubbock Smith, Mark Smith, Mark Smith, Mark	DB 1991-92 DL 1984 DB 1993-2000 P323 DL 1977-78,80-81 RB 1960 WR 1974-76 C 1993-96 G 1963,65 RB 1973-76 S 2009-12 E 1949-50 TE 1990 R892 C 1993-96
Smith, Carnie Smith, Chris Smith, Chris Smith, David Smith, Dylen Smith, Gerald Smith, Gerald Smith, Gerald Smith, Jares Smith, James Smith, James Smith, James Smith, James Smith, Laverne Smith, Lubbock Smith, Lubbock Smith, Lubbock Smith, Lubbock Smith, Mark Smith, Mark Smith, Mark	DB 1991-92 DL 1984 DB 1993-2000 P323 DL 1977-78,80-81 RB 1960 WR 1974-76 C 1993-96 G 1963,65 RB 1973-76 S 2009-12 E 1949-50 TE 1990 R892 C 1993-96
Smith, Carnie Smith, Chris Smith, Chris Smith, David Smith, Dylen Smith, Gerald Smith, Gerald Smith, Gerald Smith, Jares Smith, James Smith, James Smith, James Smith, James Smith, Laverne Smith, Lubbock Smith, Lubbock Smith, Lubbock Smith, Lubbock Smith, Mark Smith, Mark Smith, Mark	DB 1991-92 DL 1984 DB 1993-2000 P323 DL 1977-78,80-81 RB 1960 WR 1974-76 C 1993-96 G 1963,65 RB 1973-76 S 2009-12 E 1949-50 TE 1990 R892 C 1993-96
Smith, Carnie Smith, Chris Smith, Chris Smith, David Smith, Dylen Smith, Gerald Smith, Gerald Smith, Gerald Smith, Jares Smith, James Smith, James Smith, James Smith, James Smith, Laverne Smith, Lubbock Smith, Lubbock Smith, Lubbock Smith, Lubbock Smith, Mark Smith, Mark Smith, Mark	DB 1991-92 DL 1984 DB 1993-2000 P323 DL 1977-78,80-81 RB 1960 WR 1974-76 C 1993-96 G 1963,65 RB 1973-76 S 2009-12 E 1949-50 TE 1990 R892 C 1993-96
Smith, Carnie Smith, Chris Smith, Chris Smith, David Smith, Dylen Smith, Gerald Smith, Gerald Smith, Gerald Smith, Jares Smith, James Smith, James Smith, James Smith, James Smith, Laverne Smith, Lubbock Smith, Lubbock Smith, Lubbock Smith, Lubbock Smith, Mark Smith, Mark Smith, Mark	DB 1991-92 DL 1984 DB 1993-2000 P323 DL 1977-78,80-81 RB 1960 WR 1974-76 C 1993-96 G 1963,65 RB 1973-76 S 2009-12 E 1949-50 TE 1990 R892 C 1993-96
Smith, Carnie Smith, Chris Smith, Chris Smith, David Smith, Dylen Smith, Gerald Smith, Gerald Smith, Gerald Smith, Jares Smith, James Smith, James Smith, James Smith, James Smith, Laverne Smith, Lubbock Smith, Lubbock Smith, Lubbock Smith, Lubbock Smith, Mark Smith, Mark Smith, Mark	DB 1991-92 DL 1984 DB 1993-2000 P323 DL 1977-78,80-81 RB 1960 WR 1974-76 C 1993-96 G 1963,65 RB 1973-76 S 2009-12 E 1949-50 TE 1990 R892 C 1993-96
Smith, Carnie Smith, Chris Smith, Chris Smith, David Smith, Dylen Smith, Gerald Smith, Gerald Smith, Gerald Smith, Jares Smith, James Smith, James Smith, James Smith, James Smith, Laverne Smith, Lubbock Smith, Lubbock Smith, Lubbock Smith, Lubbock Smith, Mark Smith, Mark Smith, Mark	DB 1991-92 DL 1984 DB 1993-2000 P323 DL 1977-78,80-81 RB 1960 WR 1974-76 C 1993-96 G 1963,65 RB 1973-76 S 2009-12 E 1949-50 TE 1990 R892 C 1993-96
Smith, Carnie Smith, Chris Smith, Chris Smith, David Smith, Dylen Smith, Gerald Smith, Gerald Smith, Gerald Smith, Jares Smith, James Smith, James Smith, James Smith, James Smith, Laverne Smith, Lubbock Smith, Lubbock Smith, Lubbock Smith, Lubbock Smith, Mark Smith, Mark Smith, Mark	DB 1991-92 DL 1984 DB 1993-2000 P323 DL 1977-78,80-81 RB 1960 WR 1974-76 C 1993-96 G 1963,65 RB 1973-76 S 2009-12 E 1949-50 TE 1990 R892 C 1993-96
Smith, Carnie Smith, Chris Smith, Chris Smith, David Smith, Dylen Smith, Gerald Smith, Gerald Smith, Gerald Smith, Jares Smith, James Smith, James Smith, James Smith, James Smith, Laverne Smith, Lubbock Smith, Lubbock Smith, Lubbock Smith, Lubbock Smith, Mark Smith, Mark Smith, Mark	DB 1991-92 DL 1984 DB 1993-2000 P323 DL 1977-78,80-81 RB 1960 WR 1974-76 C 1993-96 G 1963,65 RB 1973-76 S 2009-12 E 1949-50 TE 1990 R892 C 1993-96
Smith, Carnie Smith, Chris Smith, Chris Smith, David Smith, Dylen Smith, Gerald Smith, Gerald Smith, Gerald Smith, Jares Smith, James Smith, James Smith, James Smith, James Smith, Laverne Smith, Lubbock Smith, Lubbock Smith, Lubbock Smith, Lubbock Smith, Mark Smith, Mark Smith, Mark	DB 1991-92 DL 1984 DB 1993-2000 P323 DL 1977-78,80-81 RB 1960 WR 1974-76 C 1993-96 G 1963,65 RB 1973-76 S 2009-12 E 1949-50 TE 1990 R892 C 1993-96
Smith, Carnie Smith, Chris Smith, Chris Smith, David Smith, Dylen Smith, Gerald Smith, Gerald Smith, Gerald Smith, Jares Smith, James Smith, James Smith, James Smith, James Smith, Laverne Smith, Lubbock Smith, Lubbock Smith, Lubbock Smith, Lubbock Smith, Mark Smith, Mark Smith, Mark	DB 1991-92 DL 1984 DB 1993-2000 P323 DL 1977-78,80-81 RB 1960 WR 1974-76 C 1993-96 G 1963,65 RB 1973-76 S 2009-12 E 1949-50 TE 1990 R892 C 1993-96
Smith, Carnie Smith, Chris Smith, Chris Smith, David Smith, Dylen Smith, Gerald Smith, Gerald Smith, Gerald Smith, Jares Smith, James Smith, James Smith, James Smith, James Smith, Laverne Smith, Lubbock Smith, Lubbock Smith, Lubbock Smith, Lubbock Smith, Mark Smith, Mark Smith, Mark	DB 1991-92 DL 1984 DB 1993-2000 P323 DL 1977-78,80-81 RB 1960 WR 1974-76 C 1993-96 G 1963,65 RB 1973-76 S 2009-12 E 1949-50 TE 1990 R892 C 1993-96
Smith, Carnie Smith, Chris Smith, Chris Smith, David Smith, Dylen Smith, Gerald Smith, Gerald Smith, Gerald Smith, Jares Smith, James Smith, James Smith, James Smith, James Smith, Laverne Smith, Lubbock Smith, Lubbock Smith, Lubbock Smith, Lubbock Smith, Mark Smith, Mark Smith, Mark	DB 1991-92 DL 1984 DB 1993-2000 P323 DL 1977-78,80-81 RB 1960 WR 1974-76 C 1993-96 G 1963,65 RB 1973-76 S 2009-12 E 1949-50 TE 1990 R892 C 1993-96
Smith, Carnie Smith, Chris Smith, Chris Smith, David Smith, Dylen Smith, Gerald Smith, Gerald Smith, Gerald Smith, Jares Smith, James Smith, James Smith, James Smith, James Smith, Laverne Smith, Lubbock Smith, Lubbock Smith, Lubbock Smith, Lubbock Smith, Mark Smith, Mark Smith, Mark	DB 1991-92 DL 1984 DB 1993-2000 P323 DL 1977-78,80-81 RB 1960 WR 1974-76 C 1993-96 G 1963,65 RB 1973-76 S 2009-12 E 1949-50 TE 1990 R892 C 1993-96
Smith, Carnie Smith, Chris Smith, Chris Smith, David Smith, Dylen Smith, Gerald Smith, Gerald Smith, Gerald Smith, Jares Smith, James Smith, James Smith, James Smith, James Smith, Laverne Smith, Lubbock Smith, Lubbock Smith, Lubbock Smith, Lubbock Smith, Mark Smith, Mark Smith, Mark	DB 1991-92 DL 1984 DB 1993-2000 P323 DL 1977-78,80-81 RB 1960 WR 1974-76 C 1993-96 G 1963,65 RB 1973-76 S 2009-12 E 1949-50 TE 1990 R892 C 1993-96
Smith, Carnie Smith, Chris Smith, Chris Smith, David Smith, Dylen Smith, Gerald Smith, Gerald Smith, Gerald Smith, Jares Smith, James Smith, James Smith, James Smith, James Smith, Laverne Smith, Lubbock Smith, Lubbock Smith, Lubbock Smith, Lubbock Smith, Mark Smith, Mark Smith, Mark	DB 1991-92 DL 1984 DB 1993-2000 P323 DL 1977-78,80-81 RB 1960 WR 1974-76 C 1993-96 G 1963,65 RB 1973-76 S 2009-12 E 1949-50 TE 1990 R892 C 1993-96
Smith, Carnie Smith, Chris Smith, Chris Smith, David Smith, Dylen Smith, Gerald Smith, Gerald Smith, Gerald Smith, Jares Smith, James Smith, James Smith, James Smith, James Smith, Laverne Smith, Lubbock Smith, Lubbock Smith, Lubbock Smith, Lubbock Smith, Mark Smith, Mark Smith, Mark	DB 1991-92 DL 1984 DB 1993-2000 P323 DL 1977-78,80-81 RB 1960 WR 1974-76 C 1993-96 G 1963,65 RB 1973-76 S 2009-12 E 1949-50 TE 1990 R892 C 1993-96
Smith, Carnie Smith, Chris Smith, Chris Smith, David Smith, Dylen Smith, Gerald Smith, Gerald Smith, Gerald Smith, Jares Smith, James Smith, James Smith, James Smith, James Smith, Laverne Smith, Lubbock Smith, Lubbock Smith, Lubbock Smith, Lubbock Smith, Mark Smith, Mark Smith, Mark	DB 1991-92 DL 1984 DB 1993-2000 P323 DL 1977-78,80-81 RB 1960 WR 1974-76 C 1993-96 G 1963,65 RB 1973-76 S 2009-12 E 1949-50 TE 1990 R892 C 1993-96
Smith, Carnie Smith, Chris Smith, Chris Smith, David Smith, Dylen Smith, Gerald Smith, Gerald Smith, Gerald Smith, Jares Smith, James Smith, James Smith, James Smith, James Smith, Laverne Smith, Lubbock Smith, Lubbock Smith, Lubbock Smith, Lubbock Smith, Mark Smith, Mark Smith, Mark	DB 1991-92 DL 1984 DB 1993-2000 P323 DL 1977-78,80-81 RB 1960 WR 1974-76 C 1993-96 G 1963,65 RB 1973-76 S 2009-12 E 1949-50 TE 1990 R892 C 1993-96
Smith, Carnie Smith, Chris Smith, Chris Smith, David Smith, Dylen Smith, Gerald Smith, Gerald Smith, Gerald Smith, Jares Smith, James Smith, James Smith, James Smith, James Smith, Laverne Smith, Lubbock Smith, Lubbock Smith, Lubbock Smith, Lubbock Smith, Mark Smith, Mark Smith, Mark	DB 1991-92 DL 1984 DB 1993-2000 P323 DL 1977-78,80-81 RB 1960 WR 1974-76 C 1993-96 G 1963,65 RB 1973-76 S 2009-12 E 1949-50 TE 1990 R892 C 1993-96
Smith, Carnie Smith, Chris Smith, Chris Smith, David Smith, Dylen Smith, Gerald Smith, Gerald Smith, Gerald Smith, Jares Smith, James Smith, James Smith, James Smith, James Smith, Laverne Smith, Lubbock Smith, Lubbock Smith, Lubbock Smith, Lubbock Smith, Mark Smith, Mark Smith, Mark	DB 1991-92 DL 1984 DB 1993-2000 P323 DL 1977-78,80-81 RB 1960 WR 1974-76 C 1993-96 G 1963,65 RB 1973-76 S 2009-12 E 1949-50 TE 1990 R892 C 1993-96
Smith, Carnie Smith, Chris Smith, Chris Smith, David Smith, Dylen Smith, Gerald Smith, Gerald Smith, Gerald Smith, Jares Smith, James Smith, James Smith, James Smith, James Smith, Laverne Smith, Lubbock Smith, Lubbock Smith, Lubbock Smith, Lubbock Smith, Mark Smith, Mark Smith, Mark	DB 1991-92 DL 1984 DB 1993-2000 P323 DL 1977-78,80-81 RB 1960 WR 1974-76 C 1993-96 G 1963,65 RB 1973-76 S 2009-12 E 1949-50 TE 1990 R892 C 1993-96
Smith, Carnie Smith, Chris Smith, Chris Smith, David Smith, Dylen Smith, Gerald Smith, Gerald Smith, Gerald Smith, Jares Smith, James Smith, James Smith, James Smith, James Smith, Laverne Smith, Lubbock Smith, Lubbock Smith, Lubbock Smith, Lubbock Smith, Mark Smith, Mark Smith, Mark	DB 1991-92 DL 1984 DB 1993-2000 P323 DL 1977-78,80-81 RB 1960 WR 1974-76 C 1993-96 G 1963,65 RB 1973-76 S 2009-12 E 1949-50 TE 1990 R892 C 1993-96
Smith, Carnie Smith, Chris Smith, Chris Smith, David Smith, Dylen Smith, Gerald Smith, Gerald Smith, Gerald Smith, Jares Smith, James Smith, James Smith, James Smith, James Smith, Laverne Smith, Lubbock Smith, Lubbock Smith, Lubbock Smith, Lubbock Smith, Mark Smith, Mark Smith, Mark	DB 1991-92 DL 1984 DB 1993-2000 P323 DL 1977-78,80-81 RB 1960 WR 1974-76 C 1993-96 G 1963,65 RB 1973-76 S 2009-12 E 1949-50 TE 1990 R892 C 1993-96
Smith, Carnie Smith, Chris Smith, Chris Smith, David Smith, Dylen Smith, Gerald Smith, Gerald Smith, Gerald Smith, Jares Smith, James Smith, James Smith, James Smith, James Smith, Laverne Smith, Lubbock Smith, Lubbock Smith, Lubbock Smith, Lubbock Smith, Mark Smith, Mark Smith, Mark	DB 1991-92 DL 1984 DB 1993-2000 P323 DL 1977-78,80-81 RB 1960 WR 1974-76 C 1993-96 G 1963,65 RB 1973-76 S 2009-12 E 1949-50 TE 1990 R892 C 1993-96
Smith, Carnie Smith, Chris Smith, Chris Smith, David Smith, Dylen Smith, Gerald Smith, Gerald Smith, Gerald Smith, Jares Smith, James Smith, James Smith, James Smith, James Smith, Laverne Smith, Lubbock Smith, Lubbock Smith, Lubbock Smith, Lubbock Smith, Mark Smith, Mark Smith, Mark	DB 1991-92 DL 1984 DB 1993-2000 P323 DL 1977-78,80-81 RB 1960 WR 1974-76 C 1993-96 G 1963,65 RB 1973-76 S 2009-12 E 1949-50 TE 1990 R892 C 1993-96
Smith, Carnie Smith, Chris Smith, Chris Smith, David Smith, Dylen Smith, Gerald Smith, Gerald Smith, Gerald Smith, Jares Smith, James Smith, James Smith, James Smith, James Smith, Laverne Smith, Lubbock Smith, Lubbock Smith, Lubbock Smith, Lubbock Smith, Mark Smith, Mark Smith, Mark	DB 1991-92 DL 1984 DB 1993-2000 P323 DL 1977-78,80-81 RB 1960 WR 1974-76 C 1993-96 G 1963,65 RB 1973-76 S 2009-12 E 1949-50 TE 1990 R892 C 1993-96
Smith, Carnie Smith, Chris Smith, Chris Smith, David Smith, Dylen Smith, Gerald Smith, Gerald Smith, Gerald Smith, Jares Smith, James Smith, James Smith, James Smith, James Smith, Laverne Smith, Lubbock Smith, Lubbock Smith, Lubbock Smith, Lubbock Smith, Mark Smith, Mark Smith, Mark	DB 1991-92 DL 1984 DB 1993-2000 P323 DL 1977-78,80-81 RB 1960 WR 1974-76 C 1993-96 G 1963,65 RB 1973-76 S 2009-12 E 1949-50 TE 1990 R892 C 1993-96
Smith, Carnie Smith, Chris Smith, Chris Smith, David Smith, Dylen Smith, Gerald Smith, Gerald Smith, Gerald Smith, Jares Smith, James Smith, James Smith, James Smith, James Smith, Laverne Smith, Lubbock Smith, Lubbock Smith, Lubbock Smith, Lubbock Smith, Mark Smith, Mark Smith, Mark	DB 1991-92 DL 1984 DB 1993-2000 P323 DL 1977-78,80-81 RB 1960 WR 1974-76 C 1993-96 G 1963,65 RB 1973-76 S 2009-12 E 1949-50 TE 1990 R892 C 1993-96
Smith, Carnie Smith, Chris Smith, Chris Smith, David Smith, Dylen Smith, Gerald Smith, Gerald Smith, Gerald Smith, Jares Smith, James Smith, James Smith, James Smith, James Smith, Laverne Smith, Lubbock Smith, Lubbock Smith, Lubbock Smith, Lubbock Smith, Mark Smith, Mark Smith, Mark	DB 1991-92 DL 1984 DB 1993-2000 P323 DL 1977-78,80-81 RB 1960 WR 1974-76 C 1993-96 G 1963,65 RB 1973-76 S 2009-12 E 1949-50 TE 1990 R892 C 1993-96
Smith, Carnie Smith, Chris Smith, Chris Smith, David Smith, Dylen Smith, Gerald Smith, Gerald Smith, Gerald Smith, Jares Smith, James Smith, James Smith, James Smith, James Smith, Laverne Smith, Lubbock Smith, Lubbock Smith, Lubbock Smith, Lubbock Smith, Mark Smith, Mark Smith, Mark	DB 1991-92 DL 1984 DB 1993-2000 P323 DL 1977-78,80-81 RB 1960 WR 1974-76 C 1993-96 G 1963,65 RB 1973-76 S 2009-12 E 1949-50 TE 1990 R892 C 1993-96
Smith, Carnie Smith, Chris Smith, Chris Smith, David Smith, Dylen Smith, Gerald Smith, Gerald Smith, Gerald Smith, Jares Smith, James Smith, James Smith, James Smith, James Smith, Laverne Smith, Lubbock Smith, Lubbock Smith, Lubbock Smith, Lubbock Smith, Mark Smith, Mark Smith, Mark	DB 1991-92 DL 1984 DB 1993-2000 P323 DL 1977-78,80-81 RB 1960 WR 1974-76 C 1993-96 G 1963,65 RB 1973-76 S 2009-12 E 1949-50 TE 1990 R892 C 1993-96
Smith, Carnie Smith, Chris Smith, Chris Smith, David Smith, Dylen Smith, Gerald Smith, Gerald Smith, Gerald Smith, Jares Smith, James Smith, James Smith, James Smith, James Smith, Laverne Smith, Lubbock Smith, Lubbock Smith, Lubbock Smith, Lubbock Smith, Mark Smith, Mark Smith, Mark	DB 1991-92 DL 1984 DB 1993-2000 P323 DL 1977-78,80-81 RB 1960 WR 1974-76 C 1993-96 G 1963,65 RB 1973-76 S 2009-12 E 1949-50 TE 1990 R892 C 1993-96
Smith, Carnis Smith, Chris Smith, David Smith, David Smith, Dylen Smith, Gerald Smith, Gerald Smith, High Smith, High Smith, James Smith, James Smith, James Smith, James Smith, Labbock Smith, Lubbock Smith, Lubbock Smith, Juynwood Smith, Mac Smith, Mac Smith, Mac Smith, Mac Smith, Mac	DB 1991-92 DL 1984 DB 1993-2000 P323 DL 1977-78,80-81 RB 1960 WR 1974-76 C 1993-96 G 1963,65 RB 1973-76 S 2009-12 E 1949-50 TE 1990 R892 C 1993-96

# ALL-TIME LETT

Spencer, Riley	OL	2010-11, 13
Sperry, J. Bryan Sperry, Kenneth	G/E	1946-48 1946-48
Spikes, Jeff	OL.	2008-09, 11
Sprekelmeyer, Joe	RB	1960
Springer, Eugene Springer, Justin	RB LB	1892 2007-10
Spurgeon, Tristan	ŔB	1921-22
Spurney, Joe	G G	1958-60 1956, 58
Staab, Ervell Staab, Kent	ç	1959-61
Stafford, Matt	DB	1990
Stallard, Mark Stallman, Jason	LB TE	1979 1989
Standage, David	C	1969-70
Stanley, Carter Stapleton, George (Capt.)	QB T/G	2016-19 1936-37
Starr, Wilbur	RB	1924-26
St. Clair, William	E	1960-62
Steele, Clarence Steele, Mike	QB DT	1908 1992-93
Steinberger, Earl Steinhauser, Jamey	E	1893
Steinhauser, Jamey Stephenson, Thomas	DB RB	1983-86 1907-09
Sterling, Aslam	OL OL	2012-13
Sterling, Miles		1890
Sternberger, Jace Stevens, James	G	2016 1948
Stevens-McKenzie, Najee	DE	2018-19
Stevenson, Albert	RB	1955
Stevenson, Jason Steward, AJ	OG TE	1999-2001 2008, 10-11
Stewart, Brandon	CB	2015-16
Stewart, Jon	DL C	1984-86 1994-96
Stiebel, Jim Stinson, Wade	RB.	1949-50
Stockdale, Don	Ğ	1944
Stockemer, Gordon Stocks, Fred	G	1972-74 1893-95
Stokes, Sims	ŔB	1964
Stone, Charles	DL	1893-95
Stowers, Keon (Capt.) Strauch, Walter (Capt.)	QB	2012-14 1955-57
Strehlow, Chester	QB	1950-51
Stricker, Thomas	G/T DE	1904-05 2000-03
Strickland, Tony Strickler, Thomas	G	1904-05
Strotner, George	T/G	1913-15
Stroud, Harold Strozier Phillin	<u>C</u>	1950 2007-10
Strozier, Phillip Stryker, Wilburn		1914
Stubblefield, Dana	DT S	1990-92
Stubbs, Tony Stuck, Arch	<u>E</u>	2002-04 1930
Stucker, Charles	RB	1943
Stuckey, Darrell Stuewe, Edward	S RB	2006-09 1912-13
Stukey Mano	RB	1934-35
Suagee, Edward Suder, John	RB RB	1939-40 1959-60
Sullivan, Hiram	RB	1953-54
Sullivan, James	ŖB	2016 1969-71
Sullivan, Michael Sullivan, Terence	T LB	1969-71
Sullivant, Millon (Capt.)	ŔB	1937-39
Sutherland, Dwight	DB	1944 1987
Sutter, Bill Sutton, Mitchell	DT	1972-73
Swanson, Jason	QB	2004-05
Sweatman, Michael (Capt.) Swengros Glenn	OB FR	1965-67
Swenson, Paul	G	1983-85
Sutter, Bill Swanson, Jason Sweatman, Michael (Capt.) Swengros, Glenn Swenson, Paul Swift, Robert Swinford, Wes Swiboda, Paul Sydney, Harry (Capt.)	K	1973-75
Swoboda, Paul	<u>G</u>	1956-57
Sydney, Harry (Capt.)	RB	1978-80
т		
Talib, Aqib (Capt.)	CB	2005-07
Talkington, Robert	Ţ	1949-50
Tavlor, Caleb	DT	2012-13
Taylor, Frank	C	1924-26
iaylor, Garfield Taylor Terry	KB KB	1980-81
Taylor, Kent	<u>TE</u>	2015
Taylor, Shakial	CB	2017-18
Taylor, Steven (Capt.)	DE	1975-75
Teddleton, Brock	DΤ	2001
Tenenhaum John	- RB	1949
Terrell, Darryl		1987
Terry, Doug	RB	
Terry, Keeston	RB DB	1988-91
<ul> <li>************************************</li></ul>	RB DB S WR	1988-91 2011 2022
lesterman, Harold	RB DB S WR	1988-91 2011 2022 1924-25
Tharp, Huldon Thiel Larry	RB DB S WR E LB	1988-91 2011 2022 1924-25 2009, 11-12
Tharp, Huldon Thiel, Larry Thierolf, Judson (Grant)	RB DB S WR E LB LB C/G	2005-07 1949-50 2012-13 2022 1924-26 1980-81 1951-53 2015 2017-18 1973-75 2017 2001 1949 1941 1988-91 2011 2022 1924-25 2009,11-12 1990-93

7			
Thomas	s, Fred	QB	1992
Thoma: Thoma:	s, Orlo	G S	1949 2018-19
Thomp	son, Blake son, Broderick	T DT	1974-76 1981-82
Thomp	son, Deron	RB DB	2017-18
Thomp	son, Broderick son, Deron son, Kenneth son, Kyle (Capt.)	р	2017-19
Попр	son, Matt son, Thomas	OL T	2004-05 1962-64
Thoren	, Jason erry, Wallace	ĽB T	1994-97 1902
Thornto	on, Justin	S OL	2006-09 2008-10
Tice, Or	bon	·····É	1946-51
Timmo	enneth (Capt.) ns, Rod	G DL	1961-62 1983
Todd, J	n, Chris ohn	LB QB	1978-81 1915-17
10aa, k	lichard son, Richard (Capt	.) G	1954 1947-49
Toome	y, Gabriel II, Robert	LB S	2003-04
Torned	en, Bryce (Capt.)	·····S	2016-19
Tovi, Ar Towle,	Steve (Capt.)	OL LB	2017-19 1972-74
Tracy, E	Brian John	PK RB	2001 1955-57
Trosser	ı, Ken Malter	DT	1987-88 1891
Tucker,	George John	RB/T	1898-1900 1897
rucker,	TYPE	р	2004-07
Tucker, Tudor, l	Herbert	DL G	1984-85 1912-13
Tumpic	h, Joseph n, Orville	C DB	1979-80 1966-68
Turner, Turner,	Jeff lesse	LB E	1972-73, 75 1942, 46
Turner,	Lucius	WR K	1970-71 1946
Turner, Turner,	Warren Andrew	G/T	1937-39
Tushau	Andrew s, Kirk	WR G	2011-13 1979
Tyler, M Tyree, (	latt	P LB	1998-99 2001-04
Tyrer, J Tyrrell,	ason	LB P	1988-90 2001-04
Tyus, R			
	0.000.0	DE	1969-70
U			
U Ulrich, Unruh,	Hubert (Capt.) Arch	E QB	1939-41 1950-52
<b>U</b> Ulrich,	Hubert (Capt.) Arch	E	1939-41
Ulrich, Unruh, Unruh,	Hubert (Capt.) Arch	E QB	1939-41 1950-52
Ulrich, Unruh, Unruh, Vanatta Vandav	Hubert (Capt.) Arch Otto a, Chester eer, Marvin	E QB E C C RB/QB	1939-41 1950-52 1950-52 1957-58 1940-41
Ulrich, Unruh, Unruh, Vanatta Vanday Vandre	Hubert (Capt.) Arch Otto a, Chester eer, Marvin e. Matt	E QB E C C RB/QB WR	1939-41 1950-52 1950-52 1957-58 1940-41 1995 2001
Ulrich, Unruh, Unruh, Vanatta Vandav Vandre Vann, E	Hubert (Capt.) Arch Ötto a, Chester eer, Marvin e, Matt eerek rric un, Paul	E QB E C RB/QB WR WR	1939-41 1950-52 1950-52 1950-52 1957-58 1940-41 1995 2001 1994-97 1972-75
Ulrich, Unruh, Unruh, Unruh, Vanatta Vandav Vandre Vann, E Vann, E Van Sai Van Sic Vang, F	Hubert (Capt.) Arch Otto otto a, Chester eer, Marvin e, Malt verek rric un, Paul kle, Herschel	E OB E C RB/QB WR WR RB DT C	1939-41 1950-52 1950-52 1950-52 1957-58 1940-41 1995 2001 1994-97 1972-75 1990-93
Ulrich, Unruh, Unruh, Unruh, Vanatta Vandav Vandre Vann, E Van Sai Van Sic	Hubert (Capt.) Arch Otto o, Chester eer, Marvin e, Matt berek cric in, Paul kle, Herschel	E QB E C RB/QB WR WR RB OT C TE C C C C C C C C C C C C C C C C C	1939-41 1950-52 1950-52 1950-52 1950-52 1940-41 1995-2 2001 1994-97 1972-75 1976-1990-195
Ulrich, Unruh, Unruh, Unruh, Vanatta Vandav Vandre Vann, E Van Sai Van Sic	Hubert (Capt.) Arch Otto o, Chester eer, Marvin e, Matt berek cric in, Paul kle, Herschel	E QB E C RB/QB WR WR RB OT C TE C C C C C C C C C C C C C C C C C	1939-41 1950-52 1950-52 1950-52 1950-52 1940-41 1995-2 2001 1994-97 1972-75 1976-1990-195
Ulrich, Unruh, Unruh, Unruh, Vanatta Vandav Vandre Vann, E Van Sai Van Sic	Hubert (Capt.) Arch Otto o, Chester eer, Marvin e, Matt berek cric in, Paul kle, Herschel	E QB E C RB/QB WR WR RB OT C TE C C C C C C C C C C C C C C C C C	1939-41 1950-52 1950-52 1950-52 1950-52 1940-41 1995-2 2001 1994-97 1972-75 1976-1990-195
Ulrich, Unruh, Unruh, Unruh, Vanatta Vandav Vandre Vann, E Van Sai Van Sic	Hubert (Capt.) Arch Otto o, Chester eer, Marvin e, Matt berek cric in, Paul kle, Herschel	E QB E C RB/QB WR WR RB OT C TE C C C C C C C C C C C C C C C C C	1939-41 1950-52 1950-52 1950-52 1950-52 1940-41 1995-2 2001 1994-97 1972-75 1976-1990-195
Ulrich, Unruh, Unruh, Unruh, Vanatta Vandav Vandre Vann, E Van Sai Van Sic	Hubert (Capt.) Arch Otto o, Chester eer, Marvin e, Matt berek cric in, Paul kle, Herschel	E QB E C RB/QB WR WR RB OT C TE C C C C C C C C C C C C C C C C C	1939-41 1950-52 1950-52 1950-52 1950-52 1940-41 1995-2 2001 1994-97 1972-75 1976-1990-195
Ulrich, Unruh, Unruh, Unruh, Vanatta Vandav Vandre Vann, E Van Sai Van Sic	Hubert (Capt.) Arch Otto o, Chester eer, Marvin e, Matt berek cric in, Paul kle, Herschel	E QB E C RB/QB WR WR RB OT C TE C C C C C C C C C C C C C C C C C	1939-41 1950-52 1950-52 1950-52 1950-52 1940-41 1995-2 2001 1994-97 1972-75 1976-1990-195
Ulrich, Unruh, Unruh, Unruh, Vanatta Vandav Vandre Vann, E Van Sai Van Sic	Hubert (Capt.) Arch Otto o, Chester eer, Marvin e, Matt berek cric in, Paul kle, Herschel	E QB E C RB/QB WR WR RB OT C TE C C C C C C C C C C C C C C C C C	1939-41 1950-52 1950-52 1950-52 1950-52 1940-41 1995-2 2001 1994-97 1972-75 1976-1990-195
Ulrich, Unruh, Unruh, Unruh, Vanatta Vandav Vandre Vann, E Van Sai Van Sic	Hubert (Capt.) Arch Otto o, Chester eer, Marvin e, Matt berek cric in, Paul kle, Herschel	E QB E C RB/QB WR WR RB OT C TE C C C C C C C C C C C C C C C C C	1939-41 1950-52 1950-52 1950-52 1950-52 1940-41 1995-2 2001 1994-97 1972-75 1976-1990-195
Ulrich, Unruh, Unruh, Unruh, Vanatta Vandav Vandre Vann, E Van Sai Van Sic	Hubert (Capt.) Arch Otto o, Chester eer, Marvin e, Matt berek cric in, Paul kle, Herschel	E QB E C RB/QB WR WR RB OT C TE C C C C C C C C C C C C C C C C C	1939-41 1950-52 1950-52 1950-52 1950-52 1940-41 1995-2 2001 1994-97 1972-75 1976-1990-195
Ulrich, Unruh, Unruh, Unruh, Vanatta Vandav Vandre Vann, E Van Sai Van Sic	Hubert (Capt.) Arch Otto o, Chester eer, Marvin e, Matt berek cric in, Paul kle, Herschel	E QB E C RB/QB WR WR RB OT C TE C C C C C C C C C C C C C C C C C	1939-41 1950-52 1950-52 1950-52 1950-52 1940-41 1995-2 2001 1994-97 1972-75 1976-1990-195
Ulrich, Unruh, Unruh, Unruh, Vanatta Vandav Vandre Vann, E Van Sai Van Sic	Hubert (Capt.) Arch Otto o, Chester eer, Marvin e, Matt berek cric in, Paul kle, Herschel	E QB E C RB/QB WR WR RB OT C TE C C C C C C C C C C C C C C C C C	1939-41 1950-52 1950-52 1950-52 1950-52 1940-41 1995-2 2001 1994-97 1972-75 1976-1990-195
Ulrich, Unruh, V Vanatte Vandeave Vander Van	Hubert (Capt.) Arch Otto  Arch Arch Arch Arch Arch Arch Arch Arc	E OB OB E E C C RB/OB WR RB ODT C C C C C C C C C C C C C C C C C C C	1939-41 1950-52 1950-52 1950-52 1950-52 1940-74 1995-78 1996-78 1996-93 1995-98 1967-68 2003-04 1990-93 1985-88 1987-8 1987-7 2022 1916 1977-80 1989-198 1981-198 1981-198 1983-198 1983-198 1984-199 1985-198 1985-198 1985-198 1985-198 1985-198 1985-198 1985-198 1985-198 1985-198 1985-198 1985-198 1985-198 1985-198 1985-198 1985-198 1985-198 1985-198 1985-198 1985-198 1985-198 1985-198 1985-198 1985-198 1985-198 1985-198 1985-198 1985-198 1985-198 1985-198 1985-198 1985-198 1985-198 1985-198 1985-198 1985-198 1985-198 1985-198 1985-198 1985-198 1985-198 1985-198 1985-198 1985-198 1985-198 1985-198 1985-198 1985-198 1985-198 1985-198 1985-198 1985-198 1985-198 1985-198 1985-198 1985-198 1985-198 1985-198 1985-198 1985-198 1985-198 1985-198 1985-198 1985-198 1985-198 1985-198 1985-198 1985-198 1985-198 1985-198 1985-198 1985-198 1985-198 1985-198 1985-198 1985-198 1985-198 1985-198 1985-198 1985-198 1985-198 1985-198 1985-198 1985-198 1985-198 1985-198 1985-198 1985-198 1985-198 1985-198 1985-198 1985-198 1985-198 1985-198 1985-198 1985-198 1985-198 1985-198 1985-198 1985-198 1985-198 1985-198 1985-198 1985-198 1985-198 1985-198 1985-198 1985-198 1985-198 1985-198 1985-198 1985-198 1985-198 1985-198 1985-198 1985-198 1985-198 1985-198 1985-198 1985-198 1985-198 1985-198 1985-198 1985-198 1985-198 1985-198 1985-198 1985-198 1985-198 1985-198 1985-198 1985-198 1985-198 1985-198 1985-198 1985-198 1985-198 1985-198 1985-198 1985-198 1985-198 1985-198 1985-198 1985-198 1985-198 1985-198 1985-198 1985-198 1985-198 1985-198 1985-198 1985-198 1985-198 1985-198 1985-198 1985-198 1985-198 1985-198 1985-198 1985-198 1985-198 1985-198 1985-198 1985-198 1985-198 1985-198 1985-198 1985-198 1985-198 1985-198 1985-198 1985-198 1985-198 1985-198 1985-198 1985-198 1985-198 1985-198 1985-198 1985-198 1985-198 1985-198 1985-198 1985-198 1985-198 1985-198 1985-198 1985-198 1985-198 1985-198 1985-198 1985-198 1985-198 1985-198 1985-198 1985-198 1985-198 1985-198 1985-198 1985-198 1985-198 1985-198 1985-198 1985-198 1985-198 1985-198 198
Ulrich, Unruh, V Vanatte Vandeave Vander Van	Hubert (Capt.) Arch Otto  Arch Arch Arch Arch Arch Arch Arch Arc	E OB OB E E C C RB/OB WR RB ODT C C C C C C C C C C C C C C C C C C C	1939-41 1950-52 1950-52 1950-52 1950-52 1940-74 1995-78 1996-78 1996-93 1995-98 1967-68 2003-04 1990-93 1985-88 1987-8 1987-7 2022 1916 1977-80 1989-198 1981-198 1981-198 1983-198 1983-198 1984-199 1985-198 1985-198 1985-198 1985-198 1985-198 1985-198 1985-198 1985-198 1985-198 1985-198 1985-198 1985-198 1985-198 1985-198 1985-198 1985-198 1985-198 1985-198 1985-198 1985-198 1985-198 1985-198 1985-198 1985-198 1985-198 1985-198 1985-198 1985-198 1985-198 1985-198 1985-198 1985-198 1985-198 1985-198 1985-198 1985-198 1985-198 1985-198 1985-198 1985-198 1985-198 1985-198 1985-198 1985-198 1985-198 1985-198 1985-198 1985-198 1985-198 1985-198 1985-198 1985-198 1985-198 1985-198 1985-198 1985-198 1985-198 1985-198 1985-198 1985-198 1985-198 1985-198 1985-198 1985-198 1985-198 1985-198 1985-198 1985-198 1985-198 1985-198 1985-198 1985-198 1985-198 1985-198 1985-198 1985-198 1985-198 1985-198 1985-198 1985-198 1985-198 1985-198 1985-198 1985-198 1985-198 1985-198 1985-198 1985-198 1985-198 1985-198 1985-198 1985-198 1985-198 1985-198 1985-198 1985-198 1985-198 1985-198 1985-198 1985-198 1985-198 1985-198 1985-198 1985-198 1985-198 1985-198 1985-198 1985-198 1985-198 1985-198 1985-198 1985-198 1985-198 1985-198 1985-198 1985-198 1985-198 1985-198 1985-198 1985-198 1985-198 1985-198 1985-198 1985-198 1985-198 1985-198 1985-198 1985-198 1985-198 1985-198 1985-198 1985-198 1985-198 1985-198 1985-198 1985-198 1985-198 1985-198 1985-198 1985-198 1985-198 1985-198 1985-198 1985-198 1985-198 1985-198 1985-198 1985-198 1985-198 1985-198 1985-198 1985-198 1985-198 1985-198 1985-198 1985-198 1985-198 1985-198 1985-198 1985-198 1985-198 1985-198 1985-198 1985-198 1985-198 1985-198 1985-198 1985-198 1985-198 1985-198 1985-198 1985-198 1985-198 1985-198 1985-198 1985-198 1985-198 1985-198 1985-198 1985-198 1985-198 1985-198 1985-198 1985-198 1985-198 1985-198 1985-198 1985-198 1985-198 1985-198 1985-198 1985-198 1985-198 1985-198 1985-198 1985-198 1985-198 1985-198 1985-198 1985-198 1985-198 1985-198 1985-198 1985-198 1985-198 198
Ulrich, Unruh, V Vanatte Vandeave Vander Van	Hubert (Capt.) Arch Otto  Arch Arch Arch Arch Arch Arch Arch Arc	E OB OB E E C C RB/OB WR RB ODT C C C C C C C C C C C C C C C C C C C	1939-41 1950-52 1950-52 1950-52 1950-52 1940-74 1995-78 1996-78 1996-93 1995-98 1967-68 2003-04 1990-93 1985-88 1987-8 1987-7 2022 1916 1977-80 1989-198 1981-198 1981-198 1983-198 1983-198 1984-199 1985-198 1985-198 1985-198 1985-198 1985-198 1985-198 1985-198 1985-198 1985-198 1985-198 1985-198 1985-198 1985-198 1985-198 1985-198 1985-198 1985-198 1985-198 1985-198 1985-198 1985-198 1985-198 1985-198 1985-198 1985-198 1985-198 1985-198 1985-198 1985-198 1985-198 1985-198 1985-198 1985-198 1985-198 1985-198 1985-198 1985-198 1985-198 1985-198 1985-198 1985-198 1985-198 1985-198 1985-198 1985-198 1985-198 1985-198 1985-198 1985-198 1985-198 1985-198 1985-198 1985-198 1985-198 1985-198 1985-198 1985-198 1985-198 1985-198 1985-198 1985-198 1985-198 1985-198 1985-198 1985-198 1985-198 1985-198 1985-198 1985-198 1985-198 1985-198 1985-198 1985-198 1985-198 1985-198 1985-198 1985-198 1985-198 1985-198 1985-198 1985-198 1985-198 1985-198 1985-198 1985-198 1985-198 1985-198 1985-198 1985-198 1985-198 1985-198 1985-198 1985-198 1985-198 1985-198 1985-198 1985-198 1985-198 1985-198 1985-198 1985-198 1985-198 1985-198 1985-198 1985-198 1985-198 1985-198 1985-198 1985-198 1985-198 1985-198 1985-198 1985-198 1985-198 1985-198 1985-198 1985-198 1985-198 1985-198 1985-198 1985-198 1985-198 1985-198 1985-198 1985-198 1985-198 1985-198 1985-198 1985-198 1985-198 1985-198 1985-198 1985-198 1985-198 1985-198 1985-198 1985-198 1985-198 1985-198 1985-198 1985-198 1985-198 1985-198 1985-198 1985-198 1985-198 1985-198 1985-198 1985-198 1985-198 1985-198 1985-198 1985-198 1985-198 1985-198 1985-198 1985-198 1985-198 1985-198 1985-198 1985-198 1985-198 1985-198 1985-198 1985-198 1985-198 1985-198 1985-198 1985-198 1985-198 1985-198 1985-198 1985-198 1985-198 1985-198 1985-198 1985-198 1985-198 1985-198 1985-198 1985-198 1985-198 1985-198 1985-198 1985-198 1985-198 1985-198 1985-198 1985-198 1985-198 1985-198 1985-198 1985-198 1985-198 1985-198 1985-198 1985-198 1985-198 1985-198 1985-198 1985-198 1985-198 1985-198 1985-198 1985-198 198
Ulrich, Unruh, V Vanatte Vandeave Vander Van	Hubert (Capt.) Arch Otto  Arch Arch Arch Arch Arch Arch Arch Arc	E OB OB E E C C RB/OB WR RB ODT C C C C C C C C C C C C C C C C C C C	1939-41 1950-52 1950-52 1950-52 1950-52 1940-74 1995-78 1996-78 1996-93 1995-98 1967-68 2003-04 1990-93 1985-88 1987-8 1987-7 2022 1916 1977-80 1989-198 1981-198 1981-198 1983-198 1983-198 1984-199 1985-198 1985-198 1985-198 1985-198 1985-198 1985-198 1985-198 1985-198 1985-198 1985-198 1985-198 1985-198 1985-198 1985-198 1985-198 1985-198 1985-198 1985-198 1985-198 1985-198 1985-198 1985-198 1985-198 1985-198 1985-198 1985-198 1985-198 1985-198 1985-198 1985-198 1985-198 1985-198 1985-198 1985-198 1985-198 1985-198 1985-198 1985-198 1985-198 1985-198 1985-198 1985-198 1985-198 1985-198 1985-198 1985-198 1985-198 1985-198 1985-198 1985-198 1985-198 1985-198 1985-198 1985-198 1985-198 1985-198 1985-198 1985-198 1985-198 1985-198 1985-198 1985-198 1985-198 1985-198 1985-198 1985-198 1985-198 1985-198 1985-198 1985-198 1985-198 1985-198 1985-198 1985-198 1985-198 1985-198 1985-198 1985-198 1985-198 1985-198 1985-198 1985-198 1985-198 1985-198 1985-198 1985-198 1985-198 1985-198 1985-198 1985-198 1985-198 1985-198 1985-198 1985-198 1985-198 1985-198 1985-198 1985-198 1985-198 1985-198 1985-198 1985-198 1985-198 1985-198 1985-198 1985-198 1985-198 1985-198 1985-198 1985-198 1985-198 1985-198 1985-198 1985-198 1985-198 1985-198 1985-198 1985-198 1985-198 1985-198 1985-198 1985-198 1985-198 1985-198 1985-198 1985-198 1985-198 1985-198 1985-198 1985-198 1985-198 1985-198 1985-198 1985-198 1985-198 1985-198 1985-198 1985-198 1985-198 1985-198 1985-198 1985-198 1985-198 1985-198 1985-198 1985-198 1985-198 1985-198 1985-198 1985-198 1985-198 1985-198 1985-198 1985-198 1985-198 1985-198 1985-198 1985-198 1985-198 1985-198 1985-198 1985-198 1985-198 1985-198 1985-198 1985-198 1985-198 1985-198 1985-198 1985-198 1985-198 1985-198 1985-198 1985-198 1985-198 1985-198 1985-198 1985-198 1985-198 1985-198 1985-198 1985-198 1985-198 1985-198 1985-198 1985-198 1985-198 1985-198 1985-198 1985-198 1985-198 1985-198 1985-198 1985-198 1985-198 1985-198 1985-198 1985-198 1985-198 1985-198 1985-198 1985-198 1985-198 1985-198 1985-198 198
Ulrich, Unruh, V Vanatte Vandeave Vander Van	Hubert (Capt.) Arch Otto  Arch Arch Arch Arch Arch Arch Arch Arc	E OB OB E E C C RB/OB WR RB ODT C C C C C C C C C C C C C C C C C C C	1939-41 1950-52 1950-52 1950-52 1950-52 1940-74 1995-78 1996-78 1996-93 1995-98 1967-68 2003-04 1990-93 1985-88 1987-8 1987-7 2022 1916 1977-80 1989-198 1981-198 1981-198 1983-198 1983-198 1984-199 1985-198 1985-198 1985-198 1985-198 1985-198 1985-198 1985-198 1985-198 1985-198 1985-198 1985-198 1985-198 1985-198 1985-198 1985-198 1985-198 1985-198 1985-198 1985-198 1985-198 1985-198 1985-198 1985-198 1985-198 1985-198 1985-198 1985-198 1985-198 1985-198 1985-198 1985-198 1985-198 1985-198 1985-198 1985-198 1985-198 1985-198 1985-198 1985-198 1985-198 1985-198 1985-198 1985-198 1985-198 1985-198 1985-198 1985-198 1985-198 1985-198 1985-198 1985-198 1985-198 1985-198 1985-198 1985-198 1985-198 1985-198 1985-198 1985-198 1985-198 1985-198 1985-198 1985-198 1985-198 1985-198 1985-198 1985-198 1985-198 1985-198 1985-198 1985-198 1985-198 1985-198 1985-198 1985-198 1985-198 1985-198 1985-198 1985-198 1985-198 1985-198 1985-198 1985-198 1985-198 1985-198 1985-198 1985-198 1985-198 1985-198 1985-198 1985-198 1985-198 1985-198 1985-198 1985-198 1985-198 1985-198 1985-198 1985-198 1985-198 1985-198 1985-198 1985-198 1985-198 1985-198 1985-198 1985-198 1985-198 1985-198 1985-198 1985-198 1985-198 1985-198 1985-198 1985-198 1985-198 1985-198 1985-198 1985-198 1985-198 1985-198 1985-198 1985-198 1985-198 1985-198 1985-198 1985-198 1985-198 1985-198 1985-198 1985-198 1985-198 1985-198 1985-198 1985-198 1985-198 1985-198 1985-198 1985-198 1985-198 1985-198 1985-198 1985-198 1985-198 1985-198 1985-198 1985-198 1985-198 1985-198 1985-198 1985-198 1985-198 1985-198 1985-198 1985-198 1985-198 1985-198 1985-198 1985-198 1985-198 1985-198 1985-198 1985-198 1985-198 1985-198 1985-198 1985-198 1985-198 1985-198 1985-198 1985-198 1985-198 1985-198 1985-198 1985-198 1985-198 1985-198 1985-198 1985-198 1985-198 1985-198 1985-198 1985-198 1985-198 1985-198 1985-198 1985-198 1985-198 1985-198 1985-198 1985-198 1985-198 1985-198 1985-198 1985-198 1985-198 1985-198 1985-198 1985-198 1985-198 1985-198 1985-198 1985-198 1985-198 1985-198 198
Ulrich, Unruh, V Vanatte Vandeave Vander Van	Hubert (Capt.) Arch Otto  Arch Arch Arch Arch Arch Arch Arch Arc	E OB OB E E C C RB/OB WR RB ODT C C C C C C C C C C C C C C C C C C C	1939-41 1950-52 1950-52 1950-52 1950-52 1940-74 1995-78 1996-78 1996-93 1995-98 1967-68 2003-04 1990-93 1985-88 1987-8 1987-7 2022 1916 1977-80 1989-198 1981-198 1981-198 1983-198 1983-198 1984-199 1985-198 1985-198 1985-198 1985-198 1985-198 1985-198 1985-198 1985-198 1985-198 1985-198 1985-198 1985-198 1985-198 1985-198 1985-198 1985-198 1985-198 1985-198 1985-198 1985-198 1985-198 1985-198 1985-198 1985-198 1985-198 1985-198 1985-198 1985-198 1985-198 1985-198 1985-198 1985-198 1985-198 1985-198 1985-198 1985-198 1985-198 1985-198 1985-198 1985-198 1985-198 1985-198 1985-198 1985-198 1985-198 1985-198 1985-198 1985-198 1985-198 1985-198 1985-198 1985-198 1985-198 1985-198 1985-198 1985-198 1985-198 1985-198 1985-198 1985-198 1985-198 1985-198 1985-198 1985-198 1985-198 1985-198 1985-198 1985-198 1985-198 1985-198 1985-198 1985-198 1985-198 1985-198 1985-198 1985-198 1985-198 1985-198 1985-198 1985-198 1985-198 1985-198 1985-198 1985-198 1985-198 1985-198 1985-198 1985-198 1985-198 1985-198 1985-198 1985-198 1985-198 1985-198 1985-198 1985-198 1985-198 1985-198 1985-198 1985-198 1985-198 1985-198 1985-198 1985-198 1985-198 1985-198 1985-198 1985-198 1985-198 1985-198 1985-198 1985-198 1985-198 1985-198 1985-198 1985-198 1985-198 1985-198 1985-198 1985-198 1985-198 1985-198 1985-198 1985-198 1985-198 1985-198 1985-198 1985-198 1985-198 1985-198 1985-198 1985-198 1985-198 1985-198 1985-198 1985-198 1985-198 1985-198 1985-198 1985-198 1985-198 1985-198 1985-198 1985-198 1985-198 1985-198 1985-198 1985-198 1985-198 1985-198 1985-198 1985-198 1985-198 1985-198 1985-198 1985-198 1985-198 1985-198 1985-198 1985-198 1985-198 1985-198 1985-198 1985-198 1985-198 1985-198 1985-198 1985-198 1985-198 1985-198 1985-198 1985-198 1985-198 1985-198 1985-198 1985-198 1985-198 1985-198 1985-198 1985-198 1985-198 1985-198 1985-198 1985-198 1985-198 1985-198 1985-198 1985-198 1985-198 1985-198 1985-198 1985-198 1985-198 1985-198 1985-198 1985-198 1985-198 1985-198 1985-198 1985-198 1985-198 1985-198 1985-198 1985-198 1985-198 198
Ulrich, Unruh, V Vanatte Vandeave Vander Van	Hubert (Capt.) Arch Otto  Arch Arch Arch Arch Arch Arch Arch Arc	E OB OB E E C C RB/OB WR RB ODT C C C C C C C C C C C C C C C C C C C	1939-41 1950-52 1950-52 1950-52 1950-52 1940-74 1995-78 1996-78 1996-93 1995-98 1967-68 2003-04 1990-93 1985-88 1987-8 1987-7 2022 1916 1977-80 1989-198 1981-198 1981-198 1983-198 1983-198 1984-199 1985-198 1985-198 1985-198 1985-198 1985-198 1985-198 1985-198 1985-198 1985-198 1985-198 1985-198 1985-198 1985-198 1985-198 1985-198 1985-198 1985-198 1985-198 1985-198 1985-198 1985-198 1985-198 1985-198 1985-198 1985-198 1985-198 1985-198 1985-198 1985-198 1985-198 1985-198 1985-198 1985-198 1985-198 1985-198 1985-198 1985-198 1985-198 1985-198 1985-198 1985-198 1985-198 1985-198 1985-198 1985-198 1985-198 1985-198 1985-198 1985-198 1985-198 1985-198 1985-198 1985-198 1985-198 1985-198 1985-198 1985-198 1985-198 1985-198 1985-198 1985-198 1985-198 1985-198 1985-198 1985-198 1985-198 1985-198 1985-198 1985-198 1985-198 1985-198 1985-198 1985-198 1985-198 1985-198 1985-198 1985-198 1985-198 1985-198 1985-198 1985-198 1985-198 1985-198 1985-198 1985-198 1985-198 1985-198 1985-198 1985-198 1985-198 1985-198 1985-198 1985-198 1985-198 1985-198 1985-198 1985-198 1985-198 1985-198 1985-198 1985-198 1985-198 1985-198 1985-198 1985-198 1985-198 1985-198 1985-198 1985-198 1985-198 1985-198 1985-198 1985-198 1985-198 1985-198 1985-198 1985-198 1985-198 1985-198 1985-198 1985-198 1985-198 1985-198 1985-198 1985-198 1985-198 1985-198 1985-198 1985-198 1985-198 1985-198 1985-198 1985-198 1985-198 1985-198 1985-198 1985-198 1985-198 1985-198 1985-198 1985-198 1985-198 1985-198 1985-198 1985-198 1985-198 1985-198 1985-198 1985-198 1985-198 1985-198 1985-198 1985-198 1985-198 1985-198 1985-198 1985-198 1985-198 1985-198 1985-198 1985-198 1985-198 1985-198 1985-198 1985-198 1985-198 1985-198 1985-198 1985-198 1985-198 1985-198 1985-198 1985-198 1985-198 1985-198 1985-198 1985-198 1985-198 1985-198 1985-198 1985-198 1985-198 1985-198 1985-198 1985-198 1985-198 1985-198 1985-198 1985-198 1985-198 1985-198 1985-198 1985-198 1985-198 1985-198 1985-198 1985-198 1985-198 1985-198 1985-198 1985-198 1985-198 1985-198 1985-198 1985-198 198
Ulrich, Unruh, V Vanatte Vandeave Vander Van	Hubert (Capt.) Arch Otto  Arch Arch Arch Arch Arch Arch Arch Arc	E OB OB E E C C RB/OB WR RB ODT C C C C C C C C C C C C C C C C C C C	1939-41 1950-52 1950-52 1950-52 1950-52 1940-74 1995-78 1996-78 1996-93 1995-98 1967-68 2003-04 1990-93 1985-88 1987-8 1987-7 2022 1916 1977-80 1989-198 1981-198 1981-198 1983-198 1983-198 1984-199 1985-198 1985-198 1985-198 1985-198 1985-198 1985-198 1985-198 1985-198 1985-198 1985-198 1985-198 1985-198 1985-198 1985-198 1985-198 1985-198 1985-198 1985-198 1985-198 1985-198 1985-198 1985-198 1985-198 1985-198 1985-198 1985-198 1985-198 1985-198 1985-198 1985-198 1985-198 1985-198 1985-198 1985-198 1985-198 1985-198 1985-198 1985-198 1985-198 1985-198 1985-198 1985-198 1985-198 1985-198 1985-198 1985-198 1985-198 1985-198 1985-198 1985-198 1985-198 1985-198 1985-198 1985-198 1985-198 1985-198 1985-198 1985-198 1985-198 1985-198 1985-198 1985-198 1985-198 1985-198 1985-198 1985-198 1985-198 1985-198 1985-198 1985-198 1985-198 1985-198 1985-198 1985-198 1985-198 1985-198 1985-198 1985-198 1985-198 1985-198 1985-198 1985-198 1985-198 1985-198 1985-198 1985-198 1985-198 1985-198 1985-198 1985-198 1985-198 1985-198 1985-198 1985-198 1985-198 1985-198 1985-198 1985-198 1985-198 1985-198 1985-198 1985-198 1985-198 1985-198 1985-198 1985-198 1985-198 1985-198 1985-198 1985-198 1985-198 1985-198 1985-198 1985-198 1985-198 1985-198 1985-198 1985-198 1985-198 1985-198 1985-198 1985-198 1985-198 1985-198 1985-198 1985-198 1985-198 1985-198 1985-198 1985-198 1985-198 1985-198 1985-198 1985-198 1985-198 1985-198 1985-198 1985-198 1985-198 1985-198 1985-198 1985-198 1985-198 1985-198 1985-198 1985-198 1985-198 1985-198 1985-198 1985-198 1985-198 1985-198 1985-198 1985-198 1985-198 1985-198 1985-198 1985-198 1985-198 1985-198 1985-198 1985-198 1985-198 1985-198 1985-198 1985-198 1985-198 1985-198 1985-198 1985-198 1985-198 1985-198 1985-198 1985-198 1985-198 1985-198 1985-198 1985-198 1985-198 1985-198 1985-198 1985-198 1985-198 1985-198 1985-198 1985-198 1985-198 1985-198 1985-198 1985-198 1985-198 1985-198 1985-198 1985-198 1985-198 1985-198 1985-198 1985-198 1985-198 1985-198 1985-198 1985-198 1985-198 1985-198 1985-198 198
Ulrich, Unruh, V Vanatte Vandeave Vander Van	Hubert (Capt.) Arch Otto  s, Chester eer, Marvin e, Matt Perek ric in, Paul kle, Herschel hawn Vernon , Joe (Capt.) , Robert , Wilhie , John ella, Bill o, Kevin , Harry David Marino Jese, Mark , Wille , Lügene Jese, Mark , Junior Jun	E OB OB E E C C RB/OB WR RB ODT C C C C C C C C C C C C C C C C C C C	1939-41 1950-52 1950-52 1950-52 1950-52 1940-74 1995-78 1996-78 1996-93 1995-98 1967-68 2003-04 1990-93 1985-88 1987-8 1987-7 2022 1916 1977-80 1989-198 1981-198 1981-198 1983-198 1983-198 1984-199 1985-198 1985-198 1985-198 1985-198 1985-198 1985-198 1985-198 1985-198 1985-198 1985-198 1985-198 1985-198 1985-198 1985-198 1985-198 1985-198 1985-198 1985-198 1985-198 1985-198 1985-198 1985-198 1985-198 1985-198 1985-198 1985-198 1985-198 1985-198 1985-198 1985-198 1985-198 1985-198 1985-198 1985-198 1985-198 1985-198 1985-198 1985-198 1985-198 1985-198 1985-198 1985-198 1985-198 1985-198 1985-198 1985-198 1985-198 1985-198 1985-198 1985-198 1985-198 1985-198 1985-198 1985-198 1985-198 1985-198 1985-198 1985-198 1985-198 1985-198 1985-198 1985-198 1985-198 1985-198 1985-198 1985-198 1985-198 1985-198 1985-198 1985-198 1985-198 1985-198 1985-198 1985-198 1985-198 1985-198 1985-198 1985-198 1985-198 1985-198 1985-198 1985-198 1985-198 1985-198 1985-198 1985-198 1985-198 1985-198 1985-198 1985-198 1985-198 1985-198 1985-198 1985-198 1985-198 1985-198 1985-198 1985-198 1985-198 1985-198 1985-198 1985-198 1985-198 1985-198 1985-198 1985-198 1985-198 1985-198 1985-198 1985-198 1985-198 1985-198 1985-198 1985-198 1985-198 1985-198 1985-198 1985-198 1985-198 1985-198 1985-198 1985-198 1985-198 1985-198 1985-198 1985-198 1985-198 1985-198 1985-198 1985-198 1985-198 1985-198 1985-198 1985-198 1985-198 1985-198 1985-198 1985-198 1985-198 1985-198 1985-198 1985-198 1985-198 1985-198 1985-198 1985-198 1985-198 1985-198 1985-198 1985-198 1985-198 1985-198 1985-198 1985-198 1985-198 1985-198 1985-198 1985-198 1985-198 1985-198 1985-198 1985-198 1985-198 1985-198 1985-198 1985-198 1985-198 1985-198 1985-198 1985-198 1985-198 1985-198 1985-198 1985-198 1985-198 1985-198 1985-198 1985-198 1985-198 1985-198 1985-198 1985-198 1985-198 1985-198 1985-198 1985-198 1985-198 1985-198 1985-198 1985-198 1985-198 1985-198 1985-198 1985-198 1985-198 1985-198 1985-198 1985-198 1985-198 1985-198 1985-198 1985-198 1985-198 1985-198 1985-198 198

Ward, Lewis	G/T	1935-37
Ward, Ronnie	OLB	1992-94, 96
Waring, Clarence	RB	1905, 08
Warner, Ron	OLB	1996
Warren, Charles	C	1937-39
warren, mau	DB	1994-95
Washington, Eric	LB	2005-06
Watkins, Brandon	LB	2001-04
Watkins, Frank	C	1932-34
Watkins, Johnnie Watkins, Travis (Capt.)	DB DT	2003
Watkins, Travis (Capt.) Watson, Kyron	LB	2014-15
Wattelet, Frank	DB	1978-80
Watts, Keith	DT	2002
Waxse, David	RB	1965-66
Waylan, Larry	T/G	1961
Weatherbie, Jonas	QB	2002
Weatherby, James	RB	1944
Weaver, Doug	DT	1994
Weaver, Richard	RB	1932
Webb, Anthony	DB	2006-07
Webb, Jordan Webb, Scott	QB	2010-11
Webb, Scott Wedel, Brad	PK	2004-07
Wedel, Brad	TE	1984-87
Weekley, Monroe	DE	2003
Weger, John	G/T QB	1973
Wegner, Zac (Capt.)	DB	
Wehrman, Geoff Weidlein, Gary	C	1988 1921-22
Weidlein, William (Capt.)		1911-13
Weidner, Odell	LB	1972-74
Weir, John	G	1968-69
Welch, Kenney		1920
	QB	1925-26
Wellman, Joe Wellman, Michael	C	1976-77
Wells, Dean Wells, Dick	RB	1949-51
		1932-34
Wenstrand, Charles	E/RB	1938
Werner, Mike	DL	1984, 86
Wertzberger, John Wertzberger, Kenneth	C	1956-58
Wertzberger, Kenneth	G	1966-68
Wheeler, Cornell	LB T	2022
Wessling, David Wheeler, Jeff	DE	1980-82
Whitaker, Bob	OL	2003-06
White Roh	RB/QB	1933-34
White, Bryan	DB	1989
White, David	DT	1986-87
White, George	RB	1990-94
write, Jesse	E	1905-07
White, Jesse White, Larry	G	1965-66
White, Larry White, Ronald	G G/E	1965-66 1950-51
White, Larry White, Ronald White, Ulysses	G	1965-66 1950-51 1970-71
White, Larry White, Ronald White, Ulysses Whitla, Ezra	G G/E E E	1965-66 1950-51 1970-71 1901
White, Larry White, Ronald White, Ulysses Whitla, Ezra Whittaker, Scott	G G/E E E OT	1965-66 1950-51 1970-71 1901 1993-96
White, Larry White, Ronald White, Ulysses Whitla, Ezra Whittaker, Scott Whittemore, Bill (Capt.)	G G/E E E	1965-66 1950-51 1970-71 1901 1993-96 2002-03
White, Larry White, Ronald White, Ulysses Whitla, Ezra Whitta, Ezra Whittaker, Scott Whittemore, Bill (Capt.) Whitten, Bobby	G G/E E E OT	1965-66 1950-51 1970-71 1901 1993-96 2002-03 1978-80
White, Larry White, Ronald White, Ulysses Whitla, Ezra Whitlaker, Scott Whittemore, Bill (Capt.) Whiten, Bobby Wiedemann, Franz	G G/E E E OT QB	1965-66 1950-51 1970-71 1901 1993-96 2002-03 1978-80
White, Larry White, Ronald White, Ulysses Whitla, Ezra Whittaker, Scott Whitten, Bobby Wiedemann, Franz Wienecke, Emil'	G G/E E E OT QB T	1965-66 1950-51 1970-71 1901 1993-96 2002-03 1978-80 1912
White, Larry White, Ronald White, Ulysses Whitla, Ezra Whittaker, Scott Whittemore, Bill (Capt.) Whittem, Bobby Wiedemann, Franz Wienecke, Emil Wier, Brandon	G G/E E E OT QB	1965-66 1950-51 1970-71 1901 1993-96 2002-03 1978-80
White, Larry White, Ronald White, Olysses Whitla, Ezra Whittaker, Scott Whittemore, Bill (Capt.) Whittem, Bobby Wiedemann, Franz Wienecke, Emil Wier, Brandon Wilbers, Mark Wilcox, Charles (Capt.)	G G/E E OT QB T QB DB	1965-66 1950-51 1970-71 1901 1993-96 2002-03 1978-80 1912 1935-37 1998-2001
White, Larry White, Ronald White, Olysses Whitla, Ezra Whittaker, Scott Whittemore, Bill (Capt.) Whittem, Bobby Wiedemann, Franz Wienecke, Emil Wier, Brandon	G G/E E E OT QB T	1965-66 1950-51 1970-71 1901 1993-96 2002-03 1978-80 1912 1935-37 1998-2001 1979-82
White, Carry White, Onald White, Olysses Whitla, Ezra Whitla, Ezra Whitla, Ezra Whitler, Scott Whittenore, Bill (Capt.) Whitten, Bobby Wiedemann, Franz Wienecke, Emil Wier, Brändon Wilbers, Mark Wilcox, Charles (Capt.) Wilder, Wayne Wilhelm, Glenn	G G/E E E OT OB T C/T DL RB	1965-66 1950-51 1970-71 1901 1993-96 2002-03 1978-80 1912 1935-37 1998-2001 1979-82 1898-1900 2005-06
White, Larry White, Ronald White, Olysses Whitla, Ezra Whittaker, Scott Whittemore, Bill (Capt.) Whittemore, Bill (Capt.) Whittem, Bobby Wiedemann, Franz Wienecke, Emil Wier, Brandon Wilbers, Mark Wilcox, Charles (Capt.) Wilder, Wayne Wilhelm, Glenn Wilhelm, Glenn	G G/E E E C C C C C C C C C C C C C C C C C	1965-66 1950-51 1970-71 1993-96 2002-03 1978-80 1912 1935-37 1998-2001 1979-82 1898-1900 2005-06 1910
White, Clarry White, Ronald White, Olysses Whitla, Ezra Whitla, Ezra Whitlat, Ezra Whittaker, Scott Whittemore, Bill (Capt.) Whittemore, Bill (Capt.) Whittemore, Bill (Capt.) Whitemore, Bill (Capt.) Whidemann, Franz Wienecke, Emil Wienecke, Emil Wier, Brandon Wilbers, Mark Wilcox, Charles (Capt.) Wilder, Wayne Wilhelm, Glenn Wilhelm, Steven Willeford, Brent	G G/E E E OT OB T OB DB DB DT C/T DL RB G	1965-66 1950-51 1970-71 1901 1993-96 2002-03 1978-80 1912 1935-37 1998-2001 1979-82 1898-1900 2005-06 1910 1969 1991-94
White, Larry White, Ronald White, Olysses Whitla, Ezra Whittaker, Scott Whittemore, Bill (Capt.) Whittem, Bobby Wiedemann, Franz Wienecke, Emil Wier, Brandon Wilbers, Mark Wilcox, Charles (Capt.) Wilder, Wayne Wilhelm, Glenn Wilhelm, Glenn Wilhelm, Steven	G G/E E E OT OB OT OB OB OT C/T OL RB G T E	1965-66 1950-51 1970-71 1901 1993-96 2002-03 1978-80 1912 1935-37 1998-2001 1979-82 1898-1900 2005-06 1910 1969 1991-94
White, Larry White, Ronald White, Olysses Whitla, Ezra Whittaker, Scott Whittemore, Bill (Capt.) Whittem, Bobby Wiedemann, Franz Wienecke, Emil Wier, Brandon Wilbers, Mark Wilcox, Charles (Capt.) Wilder, Wayne Wilhelm, Glenn Wilhelm, Glenn Wilhelm, Steven	G G/E E E OT OB OT OB OB OT C/T OL RB G T E	1965-66 1950-51 1970-71 1901 1993-96 2002-03 1978-80 1912 1935-37 1998-2001 1979-82 1898-1900 2005-06 1910 1969 1991-94
White, Larry White, Ronald White, Olysses Whitla, Ezra Whittaker, Scott Whittemore, Bill (Capt.) Whittem, Bobby Wiedemann, Franz Wienecke, Emil Wier, Brandon Wilbers, Mark Wilcox, Charles (Capt.) Wilder, Wayne Wilhelm, Glenn Wilhelm, Glenn Wilhelm, Steven	G G/E E E OT OB OT OB OB OT C/T OL RB G T E	1965-66 1950-51 1970-71 1901 1993-96 2002-03 1978-80 1912 1935-37 1998-2001 1979-82 1898-1900 2005-06 1910 1969 1991-94
White, Larry White, Ronald White, Olysses Whitla, Ezra Whittaker, Scott Whittemore, Bill (Capt.) Whittem, Bobby Wiedemann, Franz Wienecke, Emil Wier, Brandon Wilbers, Mark Wilcox, Charles (Capt.) Wilder, Wayne Wilhelm, Glenn Wilhelm, Glenn Wilhelm, Steven	G G/E E E OT OB OT OB OB OT C/T OL RB G T E	1965-66 1950-51 1970-71 1901 1993-96 2002-03 1978-80 1912 1935-37 1998-2001 1979-82 1898-1900 2005-06 1910 1969 1991-94
White, Larry White, Ronald White, Olysses Whitla, Ezra Whittaker, Scott Whittemore, Bill (Capt.) Whittem, Bobby Wiedemann, Franz Wienecke, Emil Wier, Brandon Wilbers, Mark Wilcox, Charles (Capt.) Wilder, Wayne Wilhelm, Glenn Wilhelm, Glenn Wilhelm, Steven	G G/E E E OT OB OT OB OB OT C/T OL RB G T E	1965-66 1950-51 1970-71 1901 1993-96 2002-03 1978-80 1912 1935-37 1998-2001 1979-82 1898-1900 2005-06 1910 1969 1991-94
White, Larry White, Ronald White, Olysses Whitla, Ezra Whittaker, Scott Whittemore, Bill (Capt.) Whittem, Bobby Wiedemann, Franz Wienecke, Emil Wier, Brandon Wilbers, Mark Wilcox, Charles (Capt.) Wilder, Wayne Wilhelm, Glenn Wilhelm, Glenn Wilhelm, Steven	G G/E E E OT OB OT OB OB OT C/T OL RB G T E	1965-66 1950-51 1970-71 1901 1993-96 2002-03 1978-80 1912 1935-37 1998-2001 1979-82 1898-1900 2005-06 1910 1969 1991-94
White, Larry White, Ronald White, Olysses Whitla, Ezra Whittaker, Scott Whittemore, Bill (Capt.) Whittem, Bobby Wiedemann, Franz Wienecke, Emil Wier, Brandon Wilbers, Mark Wilcox, Charles (Capt.) Wilder, Wayne Wilhelm, Glenn Wilhelm, Glenn Wilhelm, Steven	G G/E E E OT OB OT OB OB OT C/T OL RB G T E	1965-66 1950-51 1970-71 1901 1993-96 2002-03 1978-80 1912 1935-37 1998-2001 1979-82 1898-1900 2005-06 1910 1969 1991-94
White, Larry White, Ronald White, Olysses Whitla, Ezra Whittaker, Scott Whittemore, Bill (Capt.) Whittem, Bobby Wiedemann, Franz Wienecke, Emil Wier, Brandon Wilbers, Mark Wilcox, Charles (Capt.) Wilder, Wayne Wilhelm, Glenn Wilhelm, Glenn Wilhelm, Steven	G G/E E E OT OB OT OB OB OT C/T OL RB G T E	1965-66 1950-51 1970-71 1901 1993-96 2002-03 1978-80 1912 1935-37 1998-2001 1979-82 1898-1900 2005-06 1910 1969 1991-94
White, Larry White, Ronald White, Olysses Whitla, Ezra Whittaker, Scott Whittemore, Bill (Capt.) Whittem, Bobby Wiedemann, Franz Wienecke, Emil Wier, Brandon Wilbers, Mark Wilcox, Charles (Capt.) Wilder, Wayne Wilhelm, Glenn Wilhelm, Glenn Wilhelm, Steven	G G/E E E OT OB OT OB OB OT C/T OL RB G T E	1965-66 1950-51 1970-71 1901 1993-96 2002-03 1978-80 1912 1935-37 1998-2001 1979-82 1898-1900 2005-06 1910 1969 1991-94
White, Larry White, Ronald White, Olysses Whitla, Ezra Whittaker, Scott Whittemore, Bill (Capt.) Whittem, Bobby Wiedemann, Franz Wienecke, Emil Wier, Brandon Wilbers, Mark Wilcox, Charles (Capt.) Wilder, Wayne Wilhelm, Glenn Wilhelm, Glenn Wilhelm, Steven	G G/E E E OT OB OT OB OB OT C/T OL RB G T E	1965-66 1950-51 1970-71 1901 1993-96 2002-03 1978-80 1912 1935-37 1998-2001 1979-82 1898-1900 2005-06 1910 1969 1991-94
White, Larry White, Ronald White, Olysses Whitla, Ezra Whittaker, Scott Whittemore, Bill (Capt.) Whittem, Bobby Wiedemann, Franz Wienecke, Emil Wier, Brandon Wilbers, Mark Wilcox, Charles (Capt.) Wilder, Wayne Wilhelm, Glenn Wilhelm, Glenn Wilhelm, Steven	G G/E E E OT OB OT OB OB OT C/T OL RB G T E	1965-66 1950-51 1970-71 1901 1993-96 2002-03 1978-80 1912 1935-37 1998-2001 1979-82 1898-1900 2005-06 1910 1969 1991-94
White, Larry White, Ronald White, Olysses Whitla, Ezra Whittaker, Scott Whittemore, Bill (Capt.) Whittem, Bobby Wiedemann, Franz Wienecke, Emil Wier, Brandon Wilbers, Mark Wilcox, Charles (Capt.) Wilder, Wayne Wilhelm, Glenn Wilhelm, Glenn Wilhelm, Steven	G G/E E E OT OB OT OB OB OT C/T OL RB G T E	1965-66 1950-51 1970-71 1901 1993-96 2002-03 1978-80 1912 1935-37 1998-2001 1979-82 1898-1900 2005-06 1910 1969 1991-94
White, Larry White, Ronald White, Olysses Whitla, Ezra Whittaker, Scott Whittemore, Bill (Capt.) Whittem, Bobby Wiedemann, Franz Wienecke, Emil Wier, Brandon Wilbers, Mark Wilcox, Charles (Capt.) Wilder, Wayne Wilhelm, Glenn Wilhelm, Glenn Wilhelm, Steven	G G/E E E OT OB OT OB OB OT C/T OL RB G T E	1965-66 1950-51 1970-71 1901 1993-96 2002-03 1978-80 1912 1935-37 1998-2001 1979-82 1898-1900 2005-06 1910 1969 1991-94
White, Larry White, Ronald White, Olysses Whitla, Ezra Whittaker, Scott Whittemore, Bill (Capt.) Whittem, Bobby Wiedemann, Franz Wienecke, Emil Wier, Brandon Wilbers, Mark Wilcox, Charles (Capt.) Wilder, Wayne Wilhelm, Glenn Wilhelm, Glenn Wilhelm, Steven	G G/E E E OT OB OT OB OB OT C/T OL RB G T E	1965-66 1950-51 1970-71 1901 1993-96 2002-03 1978-80 1912 1935-37 1998-2001 1979-82 1898-1900 2005-06 1910 1969 1991-94
White, Larry White, Ronald White, Olysses Whitla, Ezra Whittaker, Scott Whittemore, Bill (Capt.) Whittem, Bobby Wiedemann, Franz Wienecke, Emil Wier, Brandon Wilbers, Mark Wilcox, Charles (Capt.) Wilder, Wayne Wilhelm, Glenn Wilhelm, Glenn Wilhelm, Steven	G G/E E E OT OB OT OB OB OT C/T OL RB G T E	1965-66 1950-51 1970-71 1901 1993-96 2002-03 1978-80 1912 1935-37 1998-2001 1979-82 1898-1900 2005-06 1910 1969 1991-94
White, Larry White, Ronald White, Olysses Whitla, Ezra Whittaker, Scott Whittemore, Bill (Capt.) Whittem, Bobby Wiedemann, Franz Wienecke, Emil Wier, Brandon Wilbers, Mark Wilcox, Charles (Capt.) Wilder, Wayne Wilhelm, Glenn Wilhelm, Glenn Wilhelm, Steven	G G/E E E OT OB OT OB OB OT C/T OL RB G T E	1965-66 1950-51 1970-71 1901 1993-96 2002-03 1978-80 1912 1935-37 1998-2001 1979-82 1898-1900 2005-06 1910 1969 1991-94
White, Larry White, Ronald White, Olysses Whitla, Ezra Whittaker, Scott Whittemore, Bill (Capt.) Whittem, Bobby Wiedemann, Franz Wienecke, Emil Wier, Brandon Wilbers, Mark Wilcox, Charles (Capt.) Wilder, Wayne Wilhelm, Glenn Wilhelm, Glenn Wilhelm, Steven	G G/E E E OT OB OT OB OB OT C/T OL RB G T E	1965-66 1950-51 1970-71 1901 1993-96 2002-03 1978-80 1912 1935-37 1998-2001 1979-82 1898-1900 2005-06 1910 1969 1991-94
White, Larry White, Ronald White, Olysses Whitla, Ezra Whittaker, Scott Whittemore, Bill (Capt.) Whittem, Bobby Wiedemann, Franz Wienecke, Emil Wier, Brandon Wilbers, Mark Wilcox, Charles (Capt.) Wilder, Wayne Wilhelm, Glenn Wilhelm, Glenn Wilhelm, Steven	G G/E E E OT OB OT OB OB OT C/T OL RB G T E	1965-66 1950-51 1970-71 1901 1993-96 2002-03 1978-80 1912 1935-37 1998-2001 1979-82 1898-1900 2005-06 1910 1969 1991-94
White, Larry White, Ronald White, Olysses Whitla, Ezra Whittaker, Scott Whittemore, Bill (Capt.) Whittem, Bobby Wiedemann, Franz Wienecke, Emil Wier, Brandon Wilbers, Mark Wilcox, Charles (Capt.) Wilder, Wayne Wilhelm, Glenn Wilhelm, Glenn Wilhelm, Steven	G G/E E E OT OB OT OB OB OT C/T OL RB G T E	1965-66 1950-51 1970-71 1901 1993-96 2002-03 1978-80 1912 1935-37 1998-2001 1979-82 1898-1900 2005-06 1910 1969 1991-94
White, Larry White, Ronald White, Olysses Whitla, Ezra Whittaker, Scott Whittemore, Bill (Capt.) Whittem, Bobby Wiedemann, Franz Wienecke, Emil Wier, Brandon Wilbers, Mark Wilcox, Charles (Capt.) Wilder, Wayne Wilhelm, Glenn Wilhelm, Glenn Wilhelm, Steven	G G/E E E OT OB OT OB OB OT C/T OL RB G T E	1965-66 1950-51 1970-71 1901 1993-96 2002-03 1978-80 1912 1935-37 1998-2001 1979-82 1898-1900 2005-06 1910 1969 1991-94
White, Larry White, Ronald White, Olysses Whitla, Ezra Whittaker, Scott Whittemore, Bill (Capt.) Whittem, Bobby Wiedemann, Franz Wienecke, Emil Wier, Brandon Wilbers, Mark Wilcox, Charles (Capt.) Wilder, Wayne Wilhelm, Glenn Wilhelm, Glenn Wilhelm, Steven	G G/E E E OT OB OT OB OB OT C/T OL RB G T E	1965-66 1950-51 1970-71 1901 1993-96 2002-03 1978-80 1912 1935-37 1998-2001 1979-82 1898-1900 2005-06 1910 1969 1991-94
White, Larry White, Ronald White, Olysses Whitla, Ezra Whittaker, Scott Whittemore, Bill (Capt.) Whittem, Bobby Wiedemann, Franz Wienecke, Emil Wier, Brandon Wilbers, Mark Wilcox, Charles (Capt.) Wilder, Wayne Wilhelm, Glenn Wilhelm, Glenn Wilhelm, Steven	G G/E E E OT OB OT OB OB OT C/T OL RB G T E	1965-66 1950-51 1970-71 1901 1993-96 2002-03 1978-80 1912 1935-37 1998-2001 1979-82 1898-1900 2005-06 1910 1969 1991-94
White, Larry White, Ronald White, Olysses Whitla, Ezra Whittaker, Scott Whittemore, Bill (Capt.) Whittem, Bobby Wiedemann, Franz Wienecke, Emil Wier, Brandon Wilbers, Mark Wilcox, Charles (Capt.) Wilder, Wayne Wilhelm, Glenn Wilhelm, Glenn Wilhelm, Steven	G G/E E E OT OB OT OB OB OT C/T OL RB G T E	1965-66 1950-51 1970-71 1901 1993-96 2002-03 1978-80 1912 1935-37 1998-2001 1979-82 1898-1900 2005-06 1910 1969 1991-94
White, Larry White, Ronald White, Olysses Whitla, Ezra Whittaker, Scott Whittemore, Bill (Capt.) Whittem, Bobby Wiedemann, Franz Wienecke, Emil Wier, Brandon Wilbers, Mark Wilcox, Charles (Capt.) Wilder, Wayne Wilhelm, Glenn Wilhelm, Glenn Wilhelm, Steven	G G/E E E OT OB OT OB OB OT C/T OL RB G T E	1965-66 1950-51 1970-71 1901 1993-96 2002-03 1978-80 1912 1935-37 1998-2001 1979-82 1898-1900 2005-06 1910 1969 1991-94
White, Larry White, Ronald White, Olysses Whitla, Ezra Whittaker, Scott Whittemore, Bill (Capt.) Whittem, Bobby Wiedemann, Franz Wienecke, Emil Wier, Brandon Wilbers, Mark Wilcox, Charles (Capt.) Wilder, Wayne Wilhelm, Glenn Wilhelm, Glenn Wilhelm, Steven	G G/E E E OT OB OT OB OB OT C/T OL RB G T E	1965-66 1950-51 1970-71 1901 1993-96 2002-03 1978-80 1912 1935-37 1998-2001 1979-82 1898-1900 2005-06 1910 1969 1991-94
White, Larry White, Ronald White, Olysses Whitla, Ezra Whittaker, Scott Whittemore, Bill (Capt.) Whittem, Bobby Wiedemann, Franz Wienecke, Emil Wier, Brandon Wilbers, Mark Wilcox, Charles (Capt.) Wilder, Wayne Wilhelm, Glenn Wilhelm, Glenn Wilhelm, Steven	G G/E E E OT OB OT OB OB OT C/T OL RB G T E	1965-66 1950-51 1970-71 1901 1993-96 2002-03 1978-80 1912 1935-37 1998-2001 1979-82 1898-1900 2005-06 1910 1969 1991-94
White, Larry White, Ronald White, Olysses Whitla, Ezra Whittaker, Scott Whittemore, Bill (Capt.) Whittem, Bobby Wiedemann, Franz Wienecke, Emil Wier, Brandon Wilbers, Mark Wilcox, Charles (Capt.) Wilder, Wayne Wilhelm, Glenn Wilhelm, Glenn Wilhelm, Steven	G G/E E E OT OB OT OB OB OT C/T OL RB G T E	1965-66 1950-51 1970-71 1901 1993-96 2002-03 1978-80 1912 1935-37 1998-2001 1979-82 1898-1900 2005-06 1910 1969 1991-94
White, Larry White, Ronald White, Olysses Whitla, Ezra Whittaker, Scott Whittemore, Bill (Capt.) Whittem, Bobby Wiedemann, Franz Wienecke, Emil Wier, Brandon Wilbers, Mark Wilcox, Charles (Capt.) Wilder, Wayne Wilhelm, Glenn Wilhelm, Glenn Wilhelm, Steven	G G/E E E OT OB OT OB OB OT C/T OL RB G T E	1965-66 1950-51 1970-71 1901 1993-96 2002-03 1978-80 1912 1935-37 1998-2001 1979-82 1898-1900 2005-06 1910 1969 1991-94
White, Larry White, Ronald White, Olysses Whitla, Ezra Whittaker, Scott Whittemore, Bill (Capt.) Whittem, Bobby Wiedemann, Franz Wienecke, Emil Wier, Brandon Wilbers, Mark Wilcox, Charles (Capt.) Wilder, Wayne Wilhelm, Glenn Wilhelm, Glenn Wilhelm, Steven	G G/E E E OT OB OT OB OB OT C/T OL RB G T E	1965-66 1950-51 1970-71 1901 1993-96 2002-03 1978-80 1912 1935-37 1998-2001 1979-82 1898-1900 2005-06 1910 1969 1991-94
White, Larry White, Ronald White, Olysses Whitla, Ezra Whittaker, Scott Whittemore, Bill (Capt.) Whittem, Bobby Wiedemann, Franz Wienecke, Emil Wier, Brandon Wilbers, Mark Wilcox, Charles (Capt.) Wilder, Wayne Wilhelm, Glenn Wilhelm, Glenn Wilhelm, Steven	G G/E E E OT OB OT OB OB OT C/T OL RB G T E	1965-66 1950-51 1970-71 1901 1993-96 2002-03 1978-80 1912 1935-37 1998-2001 1979-82 1898-1900 2005-06 1910 1969 1991-94
White, Larry White, Onald White, Olysses Whitla, Ezra Whittaker, Scott Whitternore, Bilf (Capt.) Whittern, Bobby Wiedemann, Franz Wienecke, Emil Wier, Brandon Wilbers, Mark Wilcox, Charles (Capt.) Wilder, Wayne Willelm, Glenn Wilhelm, Steven Willeford, Brent Willeford, Brent Willeford, Brent Williams, Algen	G G/E E E OT OB OT OB OB OT C/T OL RB G T E	1965-66 1950-51 1970-71 1901 1993-96 2002-03 1978-80 1912 1935-37 1998-2001 1979-82 1898-1900 2005-06 1910 1969 1991-94

Winter, Winton	С	1950-51
Winter Jr., Winton	C	1973
Wirtel, John	[2	2013-18
Wise, Daniel	DT	2015-18
Wohlford, Cecil	Ğ	1973 2013-18 2015-18 1964-66
Wolfe, lan	OT	2007, 09
Winter Jr., Winton Wirtel, John Wise, Daniel Wohlford, Cecil Wolfe, Jan Wood, Harley	G	1907-08
Wood, Walter	QB/C	1914-15, 19
Woodbury, Charles	RB	1910-11
Wood, Harley Wood, Walter Woodbury, Charles Woodbury, Harold	RB	1910 1923 1976
Woodfuff, Lawrence Woodf, Gregory Woods, Guintin Woodward, David Woodward, Javid Woody, Warren Woody, Warren Woolfolk, Raymond Worley George	C	1923
Woods, Gregory	1/G	1976
Woods, Quintin	DÉ	2009-10
Woodward, David	T/G	1898-99
Woodward, George	RB	1916
Woody, Warren	С	1951-52 1916-17, 20 1952-53
Woody, Warren	G	1916-17, 20
Woolfolk, Raymond	Ğ	
Worley, George	G	1963
Wright, Arist	LB	2006-09
Wright, Dennis	RB	1975-76
Wright, Ernest	TE	1980, 82-83
Wright, Isaac	LB	2011
Wright, Jahmal	DB	1998-99 1991-94
Wright, Sylvester	OLB	1991-94
Wygle, Ralph	T	1944 2013-16
Worley, George Wright, Arist Wright, Dennis Wright, Emest Wright, Isaac Wright, Jahmal Wright, Sylvester Wygle, Ralph Wyman, Matthew	K	2013-16
Υ		
Yarnell, Lyndall	DE	1983-84, 86
Yeo, Clyde		1902
Young, Craig	LB	2022
Young, James	DE	1974-77

Young, James	DE	1974-77
Young, Kevin	DL	2010-13
Young, Scellars Young, Zackary	LB	1977-80
Young, Zackary	LS	2013
-		
Z		
Zaffaroni, Paul	LB	1988-90
Zell, Tony	QB	1994
Zidd, James	LB	1977-79
Ziegler, Wayne	DB	1983-86
Zimmerman, James	Ť	1940
Zlatnik, Duane		2009-12
Zook, Dean		1972-74
Zook, John (Capt.)	DE	1966-68
Zuber, Harold (Capt.)	ŔB	1924-26
Zunica, Michael	LB/FB	1966-68 1924-26 2014-16
Zvolanek, Joe	Ē	1931

This listing of all-time lettermen is as complete and accurate as historical records allow. Included are names -in some instances first name and not actual name on roster -- along with position and years lettered of the more than 2,000 letterwinners who have played at the University of Kansas. Corrections and additions are welcomed if they can be verified. Inquiries should be directed to the KU Communications Office.

# **CAPSULE HISTORY**





Kansas played its first official football game, losing to Baker University in Baldwin, Kansas, 22-9. Right halfback A.F. Sherman scored KU's first touchdown on a punt return. An account of the game in the *Weekly University Courier* described Sherman's TD: "Hudson punted the ball down the field. Sherman managed to get the ball and made a phenomenal run for the first Kansas score ever made in football."

## 1899 KANSAS HAS FIRST PERFECT SEASON

In his only season as head coach at Kansas, Fielding H. Yost led the Jayhawks to a 10-0 record, which represents one of just two perfect seasons in the 129 years of football competition. KU outscored its opponents 280-37 and averaged 28 points per game. Yost, who later gained fame as head coach at Michigan, was inducted into the College Football Hall of Fame in 1951.

# 1908 FIRST CONFERENCE CHAMPIONSHIP

The Jayhawks finished with a 9-0 record, outscoring their opponents 131-20, and claimed the school's first conference championship by finishing with a 4-0 record in the Missouri Valley Intercollegiate Conference.

## 1912 KU DEFEATS MU IN FIRST HOMECOMING

Playing its first Homecoming game before a crowd of 9,000 fans at McCook Field, KU downed rival Missouri, 12-3. Jayhawk coach Arthur Mosse used a new offensive alignment, known as the "Minnesota Shift" to confuse the Tigers that afternoon.

## 1920 PHOG ALLEN BUILDS A FOOTBALL STADIUM

Legendary KU basketball coach Phog Allen, in his only season as head football coach, rallied his team from a 20-0 halftime deficit to a 20-20 tie against Nebraska. Leading the team were senior quarterback Dutch Lonborg and halfback John Bunn, who were later inducted into the College Basketball Hall of Fame. Monday, students and faculty gathered to celebrate the comeback and more than \$200,000 was pledged over a three-day period to build a concrete stadium to replace McCook Field.

# 1921 JAYHAWKS OPEN PLAY IN MEMORIAL STADIUM

In the first game in Memorial Stadium, the Jayhawks defeated Kansas State, 21-7, in front of 5,160 fans. When the stadium opened, the east and west side stands were completed with a capacity of 22,000. The final game of the 1921 season saw KU down Missouri, 15-9, before 15,480 fans.



## 1931 KU PLAYS HASKELL IN FIRST HOME NIGHT GAME

On a Friday night, Oct. 2, Kansas hosted the Haskell Indians in the first-ever home night game in Jayhawk football history. The concept for a night game came from KU athletics director Phog Allen, who was able to transport portable lights that were borrowed from Haskell Stadium (also in Lawrence) and put them in place at Memorial Stadium. In front of 11,000 fans, Haskell surprised KU with a 6-0 victory.

## 1947 EVANS & SCHNELLBACHER: FIRST TEAM ALL-AMERICANS

Led by KU's first two All-America selections - halfback Ray Evans and end Otto Schnellbacher - the Jayhawks finished the season with an 8-l-2 record, tied for first in the conference and capped the season by playing Georgia Tech in the 1948 Orange Bowl. It marked KU's first appearance in a postseason bowl game. Among the victories that season for head coach George Sauer was an 86-6 win against South Dakota State, which represents the most points a KU team has ever scored in a single game. KU finished the year ranked 12th in the final Associated Press poll.

### **DR. JAMES NAISMITH**

# & THE GAME OF FOOTBALL

The man credited with inventing the game of basketball - Dr. James Naismith (right) - also had a significant impact on the development of football. Naismith took a football and cut it lengthwise and placed it over his head to protect his ears as a football player at Springfield College. Thus, the first football helmet was invented

Naismith was hired by the University of Kansas in 1898 as director of physical education on the recommendation of legendary football coach Amos Alonzo Stagg. He retired from active teaching in 1937 after 39 years as a member of the KU faculty.

# CAPSULE HISTORY

### 1960 JAYHAWKS UPSET A NO. 1-RANKED TEAM

The Jayhawks faced one of the most challenging schedules in school history, facing three teams (Syracuse, Iowa and Missouri) ranked No. 1 in the nation. KU lost early in the season to Syracuse (14-7) and Iowa (21-7), but the elite backfield combination of John Hadl, Curtis McClinton, Doyle Schick and Bert Coan helped lead the Jayhawks to a 23-7 upset win versus then No. 1-ranked Missouri. The win was later forfeited when it was determined that Coan had received a free plane ride to the College Football All-Star Game in Chicago from a KU alum.

### 1963 SAYERS SCAMPERS FOR NCAA RECORD

Hall of Fame halfback Gale Sayers put his name in the college football record book by breaking loose on a 99-yard run against Nebraska in Lincoln, the longest run from scrimmage at that time in NCAA history. Only four other backs (including KU's Eric Vann) have accomplished a run of that length in the history of college football.

### 1967 A COACHING STAFF OF EXCELLENCE

After finishing with a 5-5 record in his first season as head coach in 1967, Pepper Rodgers assembled one of the greatest coaching staffs in KU history to begin the 1968 season. The staff included several assistants who would later achieve fame as head coaches, including John Cooper (Tulsa, Arizona State and Ohio State), Dick Tomey (Arizona), Terry Donahue (UCLA), the late Dave McLain (Wisconsin) and Don Fambrough (Kansas). The staff also included Doug Weaver (former athletics director at Georgia Tech and Michigan State) and Larry Travis (former athletics director at Kansas State and Western Carolina).

### 1968 ROGERS TAKES KU TO **ORANGE BOWL**

Under the guidance of coach Pepper Rodgers, KU came within five points of an undefeated season and a victory in the Orange Bowl. The Jayhawks tied for first in the Big Eight and finished 9-2 with losses to Oklahoma (27-23) during the regular season and Penn State (15-14) in the Orange Bowl. Among the standouts were quarterback Bobby Douglass and fullback John Riggins.

## 1973 A CARDIAC SEASON

The Jayhawks experienced a cardiac season with six games decided by two points or less -- the most games decided by that margin in NCAA history. KU finished the year with a 7-4-1 record, winning three of those close encounters, and played North Carolina State in the Liberty Bowl.

#### **CROMWELL GUIDES** 1975 KU TO UPSET OVER OU

Kansas defeated No. 2 Oklahoma in Norman, 23-3. to end the Sooners' 28-game winning streak and 37-game unbeaten string. Earlier in the season, quarterback Nolan Cromwell set a new NCAA record for rushing vards by quarterbacks with 294 yards on 28 carries in a 20-0 win against Oregon State.

## ED HARVEY & HOMER FLOYD

## **BREAKING BARRIERS**

play football at Kansas, earning his "K" letter as a member of the 1893 Jayhawk team. Harvey's parents were born into slavery and later escaped Quantrill's Raid in Lawrence. They became share croppers and were able to put their three sons through college.

It was 62 years later when HOMER FLOYD, a standout at Massillon (Ohio) High School, broke the modern-day color barrier to play football at KU. Floyd enrolled at Kansas at the urging of his

high school coach, Chuck Mather, who served as the Jayhawk head coach from 1954-57.

Floyd, a team captain in 1958, started all 30 games of his career (1955-58) on offense and defense. He led the Jayhawks in rushing yardage all three years and earned all-conference honors as a senior. Floyd later played for the Edmonton Eskimos of the Canadian Football League and then served as executive director of the Pennsylvania Human Relations Commission.





**HOMER FLOYD** 

### 1991 TUXEDO TONY RUSHES FOR 396 YARDS

Running back "Tuxedo" Tony Sands set an NCAA single-game record by rushing for 396 yards on 58 carries in a 53-29 win against Missouri in Lawrence. Sands was later named Offensive Player of the Year in the Big Eight Conference.

### 1992 FIRST BOWL WIN **IN 31 YEARS**

Head coach Glen Mason guided KU to its first bowl win in 31 years as the Jayhawks defeated Brigham Young, 23-10, in the 1992 Aloha Bowl. Led by defensive linemen Dana Stubblefield and Gilbert Brown, along with quarterback Chip Hilleary, KU finished the season with an 8-4 record and placed third in the Big Eight Conference.

### 1995 SURPRISE TEAM OF **COLLEGE FOOTBALL**

Picked to finish fifth in the Big Eight preseason polls, the Jayhawks were one of the surprise teams of college football with a 10-2 season and a win over UCLA in the Aloha Bowl. Along the way, KU defeated two ranked teams (Colorado and Oklahoma) on the road. The season ended with a twist of drama as head coach Glen Mason announced just prior to the bowl game that he was leaving after the UCLA encounter to become head coach at Georgia. Mason later changed his mind and stayed as head coach, informing his team on the morning of the Aloha Bowl. KU cruised to a 51-30 victory

### 1997 KANSAS NABS **500TH VICTORY**

Terry Allen was on the sidelines for his second conference victory as head coach at KU and the school's 500th win in school history as the Javhawks downed Oklahoma, 20-17.

### 2005 KU REACHES SECOND BOWL GAME IN THREE YEARS

Mark Mangino became the first head coach in KU history to lead his team to two bowl games in a three-year span as the team faced Houston in the Fort Worth Bowl. KU clobbered the Cougars, 42-13. Quarterback Jason Swanson was named the game's Most Outstanding Player.

#### **2007** JAYHAWKS CLAIM **BCS BOWL VICTORY**

Consensus National Coach of the Year Mark Mangino guided the Jayhawks to arguably the greatest season in Kansas football history as the Jayhawks won a BCS Bowl (FedEx Orange Bowl), finished the year ranked seventh in the country for the second-highest ranking in school history, and posted a 12-1 record. Three Jayhawks: Aqib Talib, Anthony Collins and James McClinton, earned All-America honors as KU was the only team in the nation to rank in the top five in both scoring offense and scoring defense. The Jayhawks became the talk of the nation after running up 11-straight victories before suffering their first loss in a matchup with Missouri. KU entered that regularseason finale ranked second in the country while the Tigers were listed third. Despite the loss, the Jayhawks were selected to play in a BCS game and finished the season with a victory against No. 5 Virginia Tech in the FedEx Orange Bowl.

## 2008 JAYHAWKS REACH CONSECUTIVE BOWL GAMES FOR FIRST TIME IN HISTORY

For the first time in school history Kansas played in bowl games in consecutive years as the 2008 Jayhawks won the 2008 Insight Bowl a season after claiming the 2008 Orange Bowl. KU's 20 combined wins in 2007 and 2008 were the most in school history as well.

### 2022 KANSAS REACHES FIRST BOWL GAME SINCE 2008 IN LEIPOLD'S SECOND YEAR

After nearly 15 years, Kansas played in its first Bowl game since 2008 in the AutoZone Liberty Bowl. In addition, the 2022 Kansas football season was highlighted by its first 5-0 start since 2009 and hosted ESPN's College Gameday for the first time in program

1890 (1-2)

Captain: Howard Peairs

Nov. 22	at Baker		. 9-22	2
Nov. 27	at KC YMCA	L	. 10-18	3
Dec. 8	Baker	W	14-12	)

## E.M. **HOPKINS**



1 SEASON, 1891 7-0-1, .938

1891 (7-0-1)

Captain: J	lohn	Kenz	ie

Oct. 31	vs. Missouri (at K.C.)	W	22-8
Nov. 17	at Washburn	W	32-10
Nov. 21	WASHBURN	W	38-10
Nov. 26	at KC YMCA	W	22-4
Nov. 28	at Baker	W	18-4
Dec. 5	vs. Iowa (at K.C.)	W	14-12
Dec. 17	BAKER	W	8-0
Dec. 22	vs. Washington (Mo.) (at K.C.)	T	6-6





2 SEASONS, 1892-93 9-6..600

1892 (7-1)

1032 (1	.,	
Cantain:	John Kanzia	

Captain.	onn Kenzie		
Oct. 15	at Denver AC	W	20-6
Oct. 20	BAKER	W	14-0
Oct. 28	WASHBURN	W	36-0
Nov. 1	*ILLINOIS	W	26-4
Nov. 5	vs. Iowa (at K.C.)	W	24-4
Nov. 12	at Nebraska	W	12-0
Nov. 19	at Baker	L	0-18
Nov. 26	vs. Missouri (at K.C.)	W	12-4
*First game	e at McCook Field		

1893 (2-5)

#### Captain: A.R. Champlin

Oct. 14	at Minnesota	L	6-12
Oct. 25	BAKER	L	12-14
Oct. 28	at Denver AC	L	10-24
Nov. 4	vs. Iowa (at K.C.)	W	35-24
Nov. 18	at Nebraska	W	18-0
Nov. 24	vs. Michigan (at K.C.)	L	0-22
Nov. 30	vs. Missouri (at K.C.)	L	4-12

## **HECTOR** COWAN

3 SEASONS, 1894-96 15-7-1, .674

1894 (2	-3-1)		
Captain:	O.K. Williamson		
Oct. 14	DOANE	W	22-12
Oct. 28	OTTAWA	T	6-6
Nov. 3	at Iowa	L	14-18
Nov. 11	vs. Michigan (at K.C.)	L	12-22
Nov. 22	at Nebraska	L	6-12
Nov. 31	vs. Missouri (at K.C.)	W	18-12

1895 (6-1)

#### Captain: W.H. Piatt

Sept. 21	vs. Midland (at Atchison)	W	28-0
Oct. 5	MIDLAND	W	56-0
Oct. 11	at Emporia State	W	10-0
Nov. 2	IOWA	W	52-0
Nov. 9	vs. Doane (at K.C.)	W	32-0
Nov. 16	at Nebraska	W	8-4
Nov. 28	vs. Missouri (at K.C.)	L	6-10

1896 (7-3)

#### Captain: B.D. Hamill

Sept. 27	HASKELL	W	32-0
Oct. 4	ABILENE	W	6-0
Oct. 11	EMPORIA STATE	W	26-0
Oct. 18	at Denver AC	W	8-6
Oct. 25	at Iowa	L	0-6
Nov. 1	vs. KC Medical (at K.C.)	L	8-0
Nov. 8	NEBRASKA	W	18-4
Nov. 14	DOANE	W	16-4
Nov. 26	vs. Missouri (at K.C.)	W	30-0
Nov. 28	vs. Minnesota (at K.C.)	L	0-12

## **WILLIE G. WOODRUFF**

2 SEASONS, 1897-98 15-3, .833

1897 (8-2)

#### Captain: A.R. Kennedy

Oct. 6	vs. KC Medical (at K.C.)	W	22-8
Oct. 8	MIDLAND	W	40-0
Oct. 9	HASKELL	W	40-0
Oct. 16	WARRENSBURG	W	23-0
Oct. 23	at Glasco (Kan.)	W	23-0
Oct. 30	IOWA	W	56-0
Nov. 6	at St. Mary's	W	28-0
Nov. 13	at Nebraska	L	5-6
Nov. 20	vs. KC Medical (at K.C.)	L	0-2
Nov. 25	vs. Missouri (at K.C.)	W	16-0

#### Captain: Arthur St. L. Mosse

oul cuit	/ II CITCH OU ELT TIOCOC		
Sept. 24	HASKELL	W	15-0
Oct. 5	vs. KC Medical (at K.C.)	W	6-0
Oct. 15	IOWA STATE	W	11-6
Oct. 22	at Warrensburg	W	33-0
Oct. 29	at Ainsworth Medical	W	40-0
Nov. 5	NEBRASKA	L	6-18
Nov. 12	KC MEDICAL	W	6-0
Nov. 24	vs. Missouri (at K.C.)	W	12-0

## FIELDING H. **YOST**



1 SEASON, 1899 10-0, 1.000

1899 (10-0)

1000	(	٠,	
Canta	in: Hi	ihort	Avory

Captain, i	Tubert Avery		
Sept. 30	HASKELL	W	12-0
Oct. 7	WASHBURN	W	35-0
Oct. 14	OTTAWA	W	29-6
Oct. 21	DRAKE	W	29-5
Oct. 28	HASKELL	W	18-0
Nov. 4	at Ottawa	W	29-0
Nov. 11	at Emporia State	W	35-0
Nov. 18	at Nebraska	W	36-20
Nov. 25	WASHBURN	W	23-0
Nov. 30	vs. Missouri (at K.C.)	W	34-6

## **CHARLES BOYNTON**

1 SEASON, 1900 2-5-2, .333

1900 (2-5-2)

#### Captain: Charles Wilcox

at Ottawa	W	6-0
WASHBURN	L	0-24
EMPORIA STATE	T	6-6
at South Dakota	W	42-0
vs. KC Medical (at K.C.)	L	15-23
WASHBURN	L	0-29
NEBRASKA	L	0-12
at Emporia State	L	0-18
vs. Missouri (at K.C.)	T	6-6
	WASHBURN EMPORIA STATE at South Dakota vs. KC Medical (at K.C.) WASHBURN NEBRASKA at Emporia State	WASHBURN L EMPORIA STATE T at South Dakota W vs. KC Medical (at K.C.) L WASHBURN L NEBRASKA L at Emporia State L

## **JOHN OUTLAND**



1 SEASON, 1901 3-5-2, .400

1901 (3-5-2)

Captairi.	Julian Jenkinson		
Sept. 29	OTTAWA	L	5-16
Oct. 5	EMPORIA STATE	W	36-10
Oct. 14	at Kirksville Osteop.	W	17-6
Oct. 19	at Washburn	T	0-0
Oct. 26	at Wisconsin	L	0-50
Oct. 30	at Beloit	T	0-0
Nov. 9	HASKELL	L	5-18
Nov. 16	NEBRASKA	L	5-29
Nov. 23	TEXAS	W	12-0
Nov. 28	vs. Missouri (at K.C.)	L	12-18

## **ARTHUR CURTIS**



1 SEASON, 1902

1902	(6-4)	

Captain.	W.D. VIIICEIIL		
Sept. 29	FAIRMONT (Wichita)	W	6-0
Oct. 4	KANSAS STATE	W	16-0
Oct. 11	WASHBURN	W	34-0
Oct. 18	KC MEDICAL	W	13-0
Oct. 25	at Wisconsin	L	0-38
Oct. 29	at Knox College	L	0-5
Nov. 8	at Nebraska	L	0-16
Nov. 5	HASKELL	L	5-24
Nov. 20	at Emporia State	W	17-5
Nov. 27	vs. Missouri (at K.C.)	W	17-5

## **HARRISON S. WEEKS**



1 SEASON, 1903 6-3, .667

#### 1903 (6-3) Captain: Alpha Brumage

Sept. 28	COLLEGE OF EMPORIA	W	32-0
Oct. 3	KANSAS STATE	W	34-0
Oct. 10	EMPORIA STATE	W	12-0
Oct. 17	at Colorado	W	12-11
Oct. 24	HASKELL	L	6-12
Oct. 31	at Washburn	L	0-5
Nov. 7	OKLAHOMA	W	17-5
Nov. 14	NEBRASKA	L	0-6
Nov. 26	vs. Missouri (at K.C.)	W	5-0

# **KENNEDY**



7 SEASONS, 1904-10

### 1904 (8-1-1)

Captain: Albert Hicks				
Sept. 24	COLLEGE OF EMPORIA	W	6-0	
Oct. 1	EMPORIA STATE	W	34-0	
Oct. 6	HASKELL	L	6-23	
Oct. 15	COLORADO	T	6-6	
Oct. 21	at Oklahoma	W	16-0	
Oct. 29	at Washburn	W	5-0	
Nov. 5	NOTRE DAME	W	24-5	
Nov. 12	vs. Washington (Mo.) (at St. Louis)	W	12-0	
Nov. 19	at Kansas State	W	41-4	
Nov. 24	vs. Missouri (at K.C.)	W	29-0	

#### 1905 (10-1) Captain: Arthur Pooler

Sept. 23	WILLIAM JEWELL	W	23-0
Oct. 4	COLLEGE OF EMPORIA	W	45-0
Oct. 7	at Arkansas	W	6-0
Oct. 9	at Drury	W	11-0
Oct. 14	at Emporia State	W	32-0
Oct. 21	OKLAHOMA	W	34-0
Oct. 28	vs. Colorado (at Denver)	L	0-15
Nov. 4	WASHINGTON (Mo.)	W	21-0
Nov. 11	at Washburn	W	18-11
Nov. 25	KANSAS STATE	W	28-0
Nov. 30	vs. Missouri (at KC)	W	24-0

### 1906 (6-2-2)

#### Captain: Prentiss Donald

Sept. 22	WILLIAM JEWELL	W	18-0
Oct. 3	COLLEGE OF EMPORIA	W	25-0
Oct. 6	ST. MARY'S	W	18-0
Oct. 13	ARKANSAS	W	35-7
Oct. 20	OKLAHOMA	W	16-0
Nov. 3	at Saint Louis	L	2-34
Nov. 10	at Washburn	T	0-0
Nov. 17	*at Nebraska	W	8-6
Nov. 24	at Kansas State	L	4-6
Nov. 29	vs. Missouri (at KC)	T	0-0
*KU's 100	th victory		

### MISSOURI VALLEY INTERCOLLEGIATE ATHLETIC ASSOCIATION

1907-28

#### 1907 (5-3, 1-1) MVC: 3RD

Lã	ıρ	ita	ın	: (	La	rl	ŀ	(C	)(	IS	е

Oct. 5	WILLIAM JEWELL	W	38-0
Oct. 12	ST. MARY'S	W	14-2
Oct. 19	at Oklahoma	W	15-0
Oct. 26	KANSAS STATE	W	29-10
Nov. 2	at Washburn	L	5-12
Nov. 9	NEBRASKA	L	6-16
Nov. 16	at St. Louis	L	0-17
Nov. 28	vs.*Missouri (at St. Joseph)	W	4-0
* KU's first	conference victory		

#### 1908 (9-0, 4-0) MVC: *1ST Cantain: GT Crowell

Captain.	U.I. CIOWEII		
Sept. 26	EMPORIA STATE	W	11-0
Oct. 3	ST. MARY'S	W	24-0
Oct. 10	KANSAS STATE	W	12-6
Oct. 17	OKLAHOMA	W	11-0
Oct. 24	WASHINGTON (Mo.)	W	10-0
Nov. 7	WASHBURN	W	23-0
Nov. 14	at Nebraska	W	20-5
Nov. 21	at Iowa	W	10-5
Nov. 26	vs. Missouri (at K.C.)	W	10-4
*KU's first	conference championship		

#### 1909 (8-1, 3-1) MVC: 2ND

Captain	. Call Pleasaill		
Sept. 25	EMPORIA STATE	W	55-0
Oct. 2	ST. MARY'S	W	29-0
Oct. 9	OKLAHOMA	W	11-0
Oct. 16	at Kansas State	W	5-3
Oct. 23	WASHINGTON (Mo.)	W	23-0
Oct. 30	at Washburn	W	17-0
Nov. 6	at Nebraska	W	6-0
Nov. 20	IOWA	W	20-7
Nov. 26	vs. Missouri (at K.C.)	L	6-12

#### 1910 (6-1-1, 1-1-1) MVC: 5TH

#### Captain: Tommy Johnson

Oct. 1	OTTAWA	W	11-0
Oct. 8	ST. MARY'S	W	9-5
Oct. 15	BAKER	W	21-0
Oct. 22	at Drake	W	6-0
Oct. 29	WASHBURN	W	21-6
Nov. 5	NEBRASKA	L	0-6
Nov. 12	at Oklahoma	W	2-0
Nov. 24	vs. Missouri (at K.C.)	Ţ	5-5

## RALPH W. **SHERWIN**





### 1911 (4-2-2, 1-1-1) MVC: 3RD

#### Cantain: Farl Ammons

Oct. 7	BAKER	T	0-0
Oct. 14	ST. MARY'S	W	47-0
Oct. 21	at Kansas State	W	6-0
Oct. 28	DRAKE	W	11-3
Nov. 4	at Washburn	W	14-6
Nov. 11	OKLAHOMA	L	0-3
Nov. 18	NEBRASKA	L	0-29
Nov. 23	*MISSOURI	Ī	3-3

^{*}First KU-MU game played on campus

## **ARTHUR** MOSSE

2 SEASONS, 1912-13



### 1912 (4-4, 1-2) MVC: 5TH

#### Captain: Howard Brownlee

Oct. 5	ST. MARY'S	W	62-0
Oct. 12	WARRENSBURG	W	27-0
Oct. 19	at Drake	L	0-6
Oct. 26	KANSAS STATE	W	19-6
Nov. 2	OKLAHOMA	L	5-6
Nov. 9	at Washburn	L	0-10
Nov. 16	at Nebraska	L	3-14
Nov. 23	*MISSOURI (HC)	W	12-3
*KU's first	homecoming game (HC)		

#### 1913 (5-3, 3-2) MVC: 3RD

### Captain: William Weidlein

Oct. 4	WILLIAM JEWELL	W	7-0
Oct. 11	WASHINGTON (Mo.)	W	55-7
Oct. 18	DRAKE	W	11-0
Oct. 25	at Kansas State	W	26-0
Nov. 1	at Oklahoma	L	7-21
Nov. 8	WASHBURN	W	14-0
Nov. 15	NEBRASKA (HC)	L	0-9
Nov. 22	at Missouri	L	0-3

## H.M. WHEATON

1 SEASON, 1914 5-2-1, .688



#### 1914 (5-2-1, 2-2) MVC: 4TH

Captain: .	John Detwiler		
Oct. 3	WILLIAM JEWELL	W	48-2
Oct. 10	COLLEGE OF EMPORIA	W	7-0
Oct. 17	at Drake	W	32-7
Oct. 26	KANSAS STATE	W	27-0
Oct. 31	OKLAHOMA	Ţ	16-16
Nov. 7	at Washburn	W	20-14
Nov. 14	at Nebraska	L	0-35
Nov. 21	MISSOURI	L	7-10

## **HERMAN OLCOTT**

3 SEASONS, 1915-17 16-7-1..688



#### 1915 (6-2, 3-1) MVC: 2ND Captain: D.S. James

Nov. 27	at Missouri	W	8-
Nov. 13	NEBRASKA (HC)	L	0-3
Nov. 6	WASHBURN	W	41-(
Oct. 30	at Oklahoma	L	14-2
Oct. 23	at Kansas State	W	19-
Oct. 16	DRAKE	W	30-
Oct. 9	EMPORIA STATE	W	21-
Oct. 2	WILLIAM JEWELL	W	20-

#### 1916 (4-3-1, 1-2-1) MVC: 5TH

Captain:	Adrian	Lindsev
cuptuii.	Adition	Liliuscy

cuptuii.	Adrian Emascy		
Sept. 30	EMPORIA STATE	W	13-0
Oct. 7	at Illinois	L	0-30
Oct. 14	at Iowa State	L	0-13
Oct. 28	KANSAS STATE	T	0-0
Nov. 4	OKLAHOMA	W	21-13
Nov. 11	at Washburn	W	27-0
Nov. 18	*at Nebraska	W	7-3
Nov. 30	MISSOURI (HC)	L	0-13

#### *Victory ended Nebraska's 34-game unbeaten string

#### 1917 (6-2, 3-1) MVC: T-3RD

#### Cantain: Harry Neilson

Cuptuiii. i	iuity inclisori		
Oct. 6	at Illinois	L	0-22
Oct. 13	EMPORIA STATE	W	33-0
Oct. 20	WASHBURN	W	34-2
Oct. 27	IOWA STATE	W	7-0
Nov. 3	at Kansas State	W	9-0
Nov. 10	at Oklahoma	W	13-6
Nov. 17	NEBRASKA (HC)	L	3-13
Nov. 29	MISSOURI	W	27-3

### **JAY BOND**

1 SEASON, 1918

#### *1918 (2-2) MVC: NO STANDINGS

Captain: Lewis Foster				
Nov. 9	OKLAHOMA	L	0-33	
Nov. 16	at Nebraska	L	0-20	
Nov. 23	BAKER	W	20-6	
Nov. 28	KANSAS STATE	W	13-7	
*Season shortened due to campus-wide influenza outbreak				

## **LEON MCCARTY**

1 SEASON, 1919 3-2-3, .563

#### 1919 (3-2-3, 1-1-1) MVC: 4TH

Captain	n: Howard	l Laslett
---------	-----------	-----------

Oct. 4	PITTSBURG STATE	W	42-0
Oct. 11	EMPORIA STATE	W	14-0
Oct. 18	at Washburn	T	0-0
Oct. 25	at Iowa State	Ţ	0-0
Nov. 1	KANSAS STATE	W	16-3
Nov. 8	OKLAHOMA	T	0-0
Nov. 15	at Nebraska	L	7-19
Nov. 29	MISSOURI (HC)	L	6-13

## FORREST C. **ALLEN**

1 SEASON, 1920



#### 1920 (5-2-1, 3-2) MVC: T-3RD

#### Captain: George Nettels

Oct. 2	EMPORIA STATE	W	47-0
Oct. 9	WASHBURN	W	6-0
Oct. 16	DRAKE	W	7-3
Oct. 23	IOWA STATE	W	7-0
Oct. 30	at Kansas State	W	14-0
Nov. 6	at Oklahoma	L	9-21
Nov. 13	*NEBRASKA	T	20-20
Nov. 27	at Missouri	L	7-16
*Last gar	ne at McCook Field		

## **POTSY CLARK**

5 SEASONS, 1921-25 16-17-6, .487

#### 1921 (4-3, 3-3) MVC: 5TH

Cuptuiii. i	uui Juiica		
Oct. 1	at Washburn	W	28-7
Oct. 15	DRAKE	L	7-15
Oct. 22	at Iowa State	W	14-7
Oct. 29	*KANSAS STATE	W	21-7
Nov. 5	at Oklahoma	L	7-24
Nov. 12	at Nebraska	L	0-28
Nov. 24	MISSOURI (HC)	W	15-9
*First game	in Memorial Stadium		

#### 1922 (3-4-1, 1-3-1) MVC: 8TH

#### Captain: Severt Higgins

Oct. 7	at Army	L	0-13
Oct. 14	at Drake	L	0-6
Oct. 21	WASHBURN	W	32-3
Oct. 28	at Kansas State	T	7-7
Nov. 4	OKLAHOMA	W	19-3
Nov. 11	*NEBRASKA (HC)	L	0-28
Nov. 18	COLORADO	W	39-6
Nov. 30	at Missouri	L	7-9
*Official o	dedication of Memorial Stadium		

#### 1923 (5-0-3, 3-0-3) MVC: 3RD

#### Captain: Charles Black

Oct. 6	CREIGHTON	W	6-0
Oct. 13	OKLAHOMA STATE	W	9-0
Oct. 20	at Nebraska	T	0-0
Oct. 27	KANSAS STATE	T	0-0
Nov. 3	at Oklahoma	W	7-3
Nov. 10	*WASHINGTON (Mo.)	W	83-0
Nov. 17	DRAKE	W	17-0
Nov. 29	MISSOURI (HC)	T	3-3
*Largort	ictory margin in echael hictory		

Largest victory margin in school history

#### 1924 (2-5-1, 2-4-1) MVC: 7TH

#### Captain: Harold Burt

Oct. 4	OKLAHOMA STATE	L	0-3
Oct. 11	IOWA STATE	L	10-13
Oct. 18	at Kansas State	L	0-6
Oct. 25	NEBRASKA (HC)	L	7-14
Nov. 1	at Washington (Mo.)	W	48-0
Nov. 8	at Drake	T	6-6
Nov. 15	OKLAHOMA	W	20-0
Nov. 27	at Missouri	L	0-14

#### 1925 (2-5-1, 2-5-1) MVC: 8TH

Captall	i. Regilialu Sililli		
Oct. 3	OKLAHOMA STATE	W	13-3
Oct. 10	at Iowa State	L	0-20
Oct. 17	KANSAS STATE	L	7-14
Oct. 24	at Nebraska	L	0-14
Oct. 31	DRAKE	L	0-7
Nov. 7	at Oklahoma	T	0-0
Nov. 14	at Grinnell	L	0-3
Nov. 21	MISSOURI (HC)	W	10-7

## **FRANKLIN COPPON**



2 SEASONS, 1926-27 5-10-1, .344

#### 1926 (2-6, 1-5) MVC: 9TH

Captain:	Harold Zuber		
Oct. 2	WASHBURN	W	14-6
Oct. 9	at Wisconsin	L	0-13
Oct. 16	at Kansas State	L	0-27
Oct. 23	NEBRASKA (HC)	L	3-20
Oct. 30	at Drake	L	0-13
Nov. 6	GRINNELL	L	7-32
Nov. 11	OKLAHOMA	W	10-9
Nov. 20	at Missouri	L	0-15

#### *1927 (3-4-1, 3-3-1) MVC: 5TH Cantain: Barrett Hamilton

Captain.	Darrett Harrinton		
Oct. 1	at Grinnell	W	19-0
Oct. 8	WISCONSIN	L	6-26
Oct. 15	KANSAS STATE	L	2-13
Oct. 22	WASHINGTON (Mo.)	T	21-21
Oct. 29	DRAKE	W	7-6
Nov. 5	at Nebraska	L	13-47
Nov. 12	at Oklahoma	L	7-26
Nov. 19	MISSOURI (HC)	W	14-7
*Memorial Stadium capacity increased to 35,000 (North Bowl)			

## **BILL HARGESS**



5 SEASONS, 1928-32 22-18-2, .538

#### 1928 (2-4-2, 1-3-1) MVC: 5TH

Captain: Harold Hauser				
Oct. 6	GRINNELL	W	14-0	
Oct. 13	at Washington (Mo.)	T	7-7	
Oct. 20	at Kansas State	W	7-0	
Oct. 27	IOWA STATE	T	0-0	
Nov. 3	NEBRASKA (HC)	L	0-20	
Nov. 10	at Marquette	L	0-7	
Nov. 17	OKLAHOMA	L	0-7	
Nov. 24	at Missouri	L	6-25	

## **BIG SIX CONFERENCE**

### 1929 (4-4, 2-3) BIG SIX: 5TH

1323 (1 1) 2 3) 513 3111					
Captain:	Captain: Steward Lyman				
Oct. 5	at Illinois	L	0-25		
Oct. 12	EMPORIA STATE	W	38-0		
Oct. 19	KANSAS STATE	L	0-6		
Oct. 26	at Iowa State	W	33-0		
Nov. 2	at Nebraska	L	6-12		
Nov. 9	at Oklahoma	W	7-0		
Nov. 16	WASHINGTON (Mo.)	W	13-0		
Nov. 23	MISSOURI (HC)	L	0-7		

#### 1930 (6-2, 4-1) BIG SIX: 1ST

Captain	: Charles Smoot		
Oct. 4	*at Creighton (Nt.)	W	26-0
Oct. 10	at Haskell (Nt.)	W	33-7
Oct. 18	at Kansas State	W	14-0
Oct. 25	IOWA STATE	W	20-6
Nov. 1	at Pennsylvania	L	6-21
Nov. 8	NEBRASKA (HC)	L	0-16
Nov. 15	OKLAHOMA	W	13-0
Nov. 22	at Missouri	W	22-0
*First nia	ht game in school history		

#### 1931 (5-5, 1-3) BIG SIX: 4TH

W	27-6
L	0-6
W	30-0
L	0-13
L	0-6
L	7-13
L	0-10
W	28-0
W	14-0
W	6-0
	L W L L L W

### 1932 (5-3, 3-2) BIG SIX: T-2ND

Coaches: Bill Hargiss, *Ad Lindsey							
	Sept. 30	at Denver (Nt.)	W	13-12			
	Oct. 8	OKLAHOMA	L	6-21			
	*Oct. 15	at Iowa State	W	26-0			
	*Oct. 22	NEBRASKA (HC)	L	6-20			
	*Oct. 28	at Saint Louis (Nt.)	W	6-0			
	*Nov. 5	NOTRE DAME	L	6-24			
	*Nov. 12	at Missouri	W	7-0			
	*Nov. 19	at Kansas State	W	19-0			
	*Ad Lindsey became head coach with Iowa State game						

## ΔD LINDSEY

6 SEASONS, 1933-38 23-30-8, .443

#### 1933 (5-4-1, 2-3) BIG SIX: 4TH

Captain:	Ormand Beach		
Sept. 23	WARRENSBURG	W	34-0
Sept. 30	at Creighton (Nt.)	W	14-0
Oct. 7	at Notre Dame	T	0-0
Oct. 21	at Tulsa	L	0-7
Oct. 28	KANSAS STATE	L	0-6
Nov. 4	at Oklahoma	L	0-20
Nov. 11	at Nebraska	L	0-12
Nov. 18	IOWA STATE	W	20-6
Nov. 30	MISSOURI (HC)	W	27-0
Dec. 2	at George Washington	W	7-0

#### 1934 (3-4-3, 1-2-2) BIG SIX: 4TH

100 1	(3 1 3) 1 2 2) 510 517 11					
Captain: Ole Nesmith						
Sept. 29	COLORADO	T	0-0			
Oct. 6	at Tulsa	L	0-7			
Oct. 13	ST. BENEDICT'S	W	34-12			
Oct. 20	at Kansas State	L	0-13			
Oct. 27	OKLAHOMA	T	7-7			
Nov. 3	at Iowa State	T	0-0			
Nov. 10	at Washington (Mo.)	W	13-0			
Nov. 17	NEBRASKA	L	0-3			
Nov. 24	MICHIGAN STATE	L	0-6			
Nov. 29	at Missouri	W	20-0			

#### 1935 (4-4-1, 2-2-1) BIG SIX: 3RD

Captairi.			
Sept. 28	at Notre Dame	L	7-28
Oct. 5	ST. BENEDICT'S	 W	42-0
Oct. 12	at Michigan State	L	0-42
Oct. 26	KANSAS STATE	 W	9-2
Nov. 2	at Oklahoma	W	7-0
Nov. 9	at Nebraska	L	13-19
Nov. 16	at Colorado	W	12-6
Nov. 23	IOWA STATE	L	12-21
Nov 28	MISSOLIBL(HC)	 T	0-0

#### 1936 (1-6-1, 0-5) BIG SIX: 6TH

Captain	: Wade Green		
Oct. 3	WASHBURN	W	19-6
Oct. 10	at Iowa State	L	7-21
Oct. 17	OKLAHOMA	L	0-14
Oct. 24	at Kansas State	L	6-26
Oct. 31	ARIZONA	Ť	0-0
Nov. 7	NEBRASKA (8) (HC)	L	0-26
Nov. 14	MICHIGAN STATE	L	0-41
Nov. 26	at Missouri	L	3-19

#### 1937 (3-4-2, 2-1-2) BIG SIX: 3RD

Captain: George Stapleton					
	Oct. 1	at Washburn (Nt.)	W	25-2	
	Oct. 9	at Wichita	L	7-18	
	Oct. 16	IOWA STATE	W	14-6	
	Oct. 23	at Oklahoma	W	6-3	
	Oct. 30	at Michigan State	L	0-16	
	Nov. 6	at Nebraska (6)	T	13-13	
	Nov. 13	KANSAS STATE	L	0-7	
	Nov. 20	at Arizona	L	7-9	
	Nov. 25	MISSOURI (HC)	T	0-0	

#### 1938 (3-6, 1-4) BIG SIX: 6TH

Captain:			
Sept. 24	TEXAS	W	19-18
Oct. 1	at Notre Dame	L	0-52
Oct. 8	WASHBURN	W	58-14
Oct. 15	OKLAHOMA	L	0-19
Oct. 22	at Iowa State	L	7-21
Oct. 29	at Kansas State	W	27-7
Nov. 5	NEBRASKA (HC)	L	7-16
Nov. 12	at George Washington	L	7-9
Nov. 25	at Missouri	L	7-13

# **GWINN**

4 SEASONS, 1939-42 9-27, .252

### 1939 (2-6, 1-4) BIG SIX: T-4TH

Captain:	: Milt Sullivant		
Sept. 29	at Drake (Nt.)	L	6-12
Oct. 7	IOWA STATE	W	14-0
Oct. 14	at Colorado State	W	7-0
Oct. 21	at Oklahoma (3)	L	7-27
Nov. 3	KANSAS STATE	L	6-27
Nov. 11	at Nebraska	L	0-7
Nov. 18	GEORGE WASHINGTON	L	7-14
Nov. 25	MISSOURI (10) (HC)	L	0-20



# EAR-BY-YEAR RESU

#### 1940 (2-7, 0-5) BIG SIX: 6TH

Captain	: Don Pierce		
Oct. 5	at Iowa State	L	0-7
Oct. 12	DRAKE	W	20-6
Oct. 19	NEBRASKA	L	2-53
Oct. 26	at Kansas State	L	0-20
Nov. 1	at Villanova (Nt.)	L	7-33
Nov. 9	OKLAHOMA (HC)	L	0-13
Nov 16	at George Washington		0-6

### 1941 (3-6, 2-3) BIG SIX: 4TH

at Missouri COLORADO STATE

Capta	in: I	Hub	Ulrich

Nov. 21

Sept. 26	at Temple (Nt.)	L	9-31
Oct. 4	WASHINGTON (Mo.)	W	19-6
Oct. 11	at Nebraska	L	0-32
Oct. 18	at Marquette (Nt.)	L	7-33
Oct. 25	IOWA STATE	W	13-0
Nov. 1	at Oklahoma	L	0-38
Nov. 8	at West Virginia	L	0-21
Nov. 15	KANSAS STATE	W	20-16
Nov. 22	MISSOURI (18) (HC)	L	6-45

#### 1942 (2-8, 1-4) BIG SIX: T-5TH

_									
( )	pta	ın. I	N	lΛr	ω.	Δ	nn	taa	
Ca	υta	ш.	ı١	IUI	ıc	C	וכנ	ι <del>c</del> u	

Sept. 19	IOWA NAVY PRE-FLIGHT	L	0-61
Sept. 26	MARQUETTE	L	0-14
Oct. 2	at Denver (Nt.)	L	0-17
Oct. 10	at TCU	L	6-41
Oct. 17	OKLAHOMA	L	0-25
Oct. 24	at Kansas State	W	19-7
Oct. 31	NEBRASKA (HC)	L	7-14
Nov. 7	WASHINGTON (Mo.)	W	19-7
Nov. 14	at Iowa State	L	13-20
Nov. 26	at Missouri	L	13-42

3 SEASONS, 1943-45 11-16-3, .417

#### 1943 (4-5-1, 2-3) BIG SIX: T-4TH

#### Captain: George Dick

Sept. 24	at Washburn (Nt.)	T	0-0
Oct. 1	at Denver (Nt.)	L	6-19
Oct. 9	IOWA STATE	L	6-13
Oct. 16	WASHBURN	W	13-0
Oct. 23	at Nebraska	L	6-7
Oct. 30	KANSAS STATE	W	25-2
Nov. 6	at Oklahoma	L	13-26
Nov. 13	WARRENSBURG	W	13-12
Nov. 20	MISSOURI (HC)	W	7-6
Nov. 25	at Ft. Riley	L	7-22

### 1944 (3-6-1, 1-4) BIG SIX: T-5TH

#### Captain: Warren Riegle

Sept. 15	WASHBURN (Nt.)	W	47-0
Sept. 23	vs. TCU (Nt.) (at K.C.)	L	0-7
Sept. 29	at Denver (Nt.)	Ţ	14-14
Oct. 7	at Tulsa (Nt.)	L	0-27
Oct. 14	at Iowa State	L	0-25
Oct. 21	Nebraska (HC)	W	20-0
Nov. 4	OLATHE NAVY	W	33-14
Nov. 11	at Kansas State	L	14-18
Nov. 18	OKLAHOMA	L	0-20
Nov. 23	MISSOURI	L	0-28

#### 1945 (4-5-1, 1-3-1) BIG SIX: 5TH

#### Captain: Dave Schmidt

Sept. ZZ	VS. TCU (IVI.) (dt N.C.)	L	0-10
Sept. 28	at Denver (Nt.)	W	20-19
Oct. 6	*IOWA STATE	T	13-13
Oct. 12	WASHBURN (Nt.)	W	34-0
Oct. 20	at Oklahoma	L	7-39
Oct. 27	at Wichita	W	13-0
Nov. 3	at Nebraska	L	13-27
Nov. 10	at Marquette	L	0-26
Nov. 17	KANSAS STATE (HC)	W	27-0
Nov. 24	MISSOURI (16)	L	12-33
*100th gan	ne in Memorial Stadium		

## **GEORGE** SAUER

2 SEASONS, 1946-47 15-3-3, .786

#### 1946 (7-2-1, 4-1) BIG SIX: T-1ST

#### Captain: Ray Evans

Sept. 21	TCU (Nt.) (at K.C.)	T	0-0
Sept. 27	at Denver (Nt.)	W	21-13
Oct. 5	WICHITA	W	14-7
Oct. 12	at Iowa State	W	24-8
Oct. 19	NEBRASKA (HC)	L	14-16
Oct. 26	at Tulsa	L	0-56
Nov. 2	OKLAHOMA STATE	W	14-13
Nov. 9	OKLAHOMA (16)	W	16-13
Nov. 16	at Kansas State	W	34-0
Nov. 28	at Missouri	W	20-19

#### 1947 (8-1-2, 4-0-1) BIG SIX: T-1ST

### Captains: Otto Schnellbacher, Don Fambrough

Final Ranking: 12th (AP)

i iiidi itaiiitii	9. 1201 (/ 11 )		
Sept. 20	vs. TCU (Nt.) (at K.C.)	T	0-0
Sept. 26	at Denver (Nt.)	W	9-0
Oct. 4	IOWA STATE	W	27-7
Oct. 11	SOUTH DAKOTA STATE	W	86-6
Oct. 18	at Oklahoma	T	13-13
Nov. 1	*KANSAS STATE	W	55-0
Nov. 8	at Nebraska	W	13-7
Nov. 15	at Oklahoma State	W	13-7
Nov. 22	(17) MISSOURI (HC)	W	20-14
Nov. 29	(13) at Arizona (Nt.)	W	54-28
Jan. 1	#(13) vs. Georgia Tech (10)	L	14-20
	(Orange Bowl at Miami, Fla.)		

*Largest conference victory in school history #First bowl game

### J.V. SIKES

6 SEASONS, 1948-53 35-25, .583



## **BIG SEVEN CONFERENCE**

1948-56

#### 1948 (7-3, 4-2) BIG SEVEN: 3RD

#### Captains: Hugh Johnson, Frank Pattee

Sept. 18	TCU	L	13-14	26,000		
Sept. 24	at Denver (Nt.)	W	40-0	25,070		
Oct. 2	#COLORADO	W	40-7	21,000		
Oct. 9	*at Iowa State	W	20-7	11,959		
Oct. 15	at George Washington (Nt.)	W	12-0	13,814		
Oct. 23	NEBRASKA (HC)	W	27-7	36,500		
Oct. 30	OKLAHOMA STATE	W	13-7	23,957		
Nov. 13	at Kansas State	W	20-14	18,000		
Nov. 20	OKLAHOMA (8)	L	7-60	39,000		
Nov. 25	at Missouri	L	7-21	32,000		
#Eirct Dia	HEirst Dig Covon Conforance game					

#First Big Seven Conference game

### 1949 (5-5, 2-4) BIG SEVEN: 5TH

Captains: Forrest Griffith, Dick Tomlinson

Sept. 17	TCU	L	0-28	32,000
Sept. 24	at Colorado	L	12-13	22,095
Oct. 1	IOWA STATE	L	6-19	20,000
Oct. 8	GEORGE WASHINGTON	W	21-14	18,000
Oct. 15	at Oklahoma	L	26-48	37,000
Oct. 22	at Oklahoma State	W	55-14	26,000
Oct. 29	KANSAS STATE	W	38-0	33,500
Nov. 5	at Nebraska	W	27-13	36,500
Nov. 19	MISSOURI (HC)	L	28-34	40,500
Nov. 26	at Arizona (Nt.)	W	46-0	14,105

### 1950 (6-4, 3-3) BIG SEVEN: 4TH

Capitallis, John Amberg, Mike McConnack				
Sept. 23	TCU	L	7-14	32,000
Sept. 29	at Denver (Nt.)	W	16-6	14,218
Oct. 7	COLORADO	W	27-21	24,000
Oct. 14	at Iowa State	W	33-21	17,392
Oct. 21	OKLAHOMA STATE	W	40-7	22,500
Oct. 28	NEBRASKA (HC)	L	26-33	39,000
Nov. 4	at Utah	W	39-26	13,000

13-33

47-7

6-20

39.000

18,000

18,000

### 1951 (8-2, 4-2) BIG SEVEN: 3RD

(19) OKLAHOMA (3)

at Kansas State

at Missouri

#### Captains: Bill Schaake, Aubrey Linville Final Ranking: 20th (UPI)

Nov. 11

Nov. 18

Sept. 22	at TCU (Nt.)	W	27-13	28,000
Sept. 29	IOWA STATE	W	53-33	25,000
Oct. 6	(20) at Colorado	L	27-35	29,367
Oct. 13	UTAH	W	26-7	20,000
Oct. 20	at Oklahoma	L	21-33	50,000
Oct. 27	KANSAS STATE	W	33-14	20,000
Nov. 3	at Nebraska	W	27-7	34,000
Nov. 10	LOYOLA (Calif.)	W	34-26	18,000
Nov. 17	at Oklahoma State	W	27-12	17,000
Dec. 1	MISSOURI (HC)	W	41-28	35,000

#### 1952 (7-3, 3-3) BIG SEVEN: 5TH

#### Captains: Charlie Hoag, Oliver Spencer

Sept. 20	*(17) TCU	W	13-0	25,000
Sept. 27	(17) SANTA CLARA	W	21-9	22,000
Oct. 4	(9) COLORADO	W	21-12	
Oct. 11	(9) at Iowa State	W	43-0	10,101
Oct. 18	(8) OKLAHOMA (6)	L	20-42	40,000
Oct. 25	(15) at SMU	W	26-0	33,000
Nov. 1	(9) at Kansas State	W	26-6	16,500
Nov. 8	(7) NEBRASKA (HC)	L	13-14	33,500
Nov. 15	(19) OKLAHOMA STATE	W	12-7	20,000
Nov. 22	(18) at Missouri	L	19-20	26,000

*First nationally televised game (NBC)

^{*500}th game in school history

#### 1953 (2-8, 2-4) BIG SEVEN: T-4TH

Captains:	Morris K	av. Bob	Hantla

Sept. 19	at TCU (Nt.)	L	0-13	26,000
Sept. 25	at UCLA (4) (Nt.)	L	7-19	43,000
Oct. 3	IOWA STATE	W	23-0	20,000
Oct. 10	at Colorado	W	27-21	24,300
Oct. 17	at Oklahoma	L	0-45	42,500
Oct. 24	SMU	L	6-14	29,000
Oct. 31	at Nebraska	L	0-9	33,000
Nov. 7	KANSAS STATE	L	0-7	25,000
Nov. 14	OKLAHOMA STATE	L	14-41	17,000
Nov. 21	MISSOURI (HC)	L	6-10	34,000

### **CHUCK MATHER**

4 SEASONS, 1954-57 11-26-3, .313



#### 1954 (0-10, 0-6) BIG SEVEN: 7TH

Can			

Sept. 18	TCU	L	6-27	
Sept. 25	UCLA (8)	L	7-32	22,000
Oct. 2	COLORADO	L	0-27	24,000
Oct. 9	at Iowa State	L	6-33	10,000
Oct. 16	OKLAHOMA (1)	L	0-65	29,000
Oct. 23	at SMU	L	18-36	20,000
Oct. 30	at Kansas State	L	6-28	21,000
Nov. 6	NEBRASKA (20)	L	20-41	10,000
Nov. 13	at Oklahoma State	L	12-47	10,000
Nov. 20	MISSOURI (HC)	L	18-41	29,000

#### 1955 (3-6-1, 1-4-1) BIG SEVEN: T-5TH

#### Captains: Ralph Moody, Dick Reich

Sept. 17	at TCU (Nt.)	L	14-47	25,000
Sept. 24	WASHINGTON STATE	W	13-0	19,000
Oct. 1	at Colorado	L	0-12	22,500
Oct. 8	IOWA STATE	T	7-7	20,000
Oct. 15	at Oklahoma (3)	L	6-44	43,000
Oct. 22	SMU	L	14-33	20,000
Oct. 29	at Nebraska	L	14-19	31,000
Nov. 5	KANSAS STATE	L	0-46	26,000
Nov. 12	OKLAHOMA STATE	W	12-7	12,000
Nov. 19	MISSOURI (HC)	W	13-7	30,000

#### 1956 (3-6-1, 2-4) BIG SEVEN: T-5TH

#### Captain: Galen Wahlmeier

Sept. 22	TCU	L	0-32	28,000
Sept. 29	COLLEGE OF PACIFIC	T	27-27	17,000
Oct. 6	COLORADO	L	25-26	20,000
Oct. 13	at Iowa State	W	25-14	10,000
Oct. 20	OKLAHOMA (1)	L	12-34	31,000
Oct. 26	at Oklahoma State	W	21-13	14,000
Nov. 3	at Kansas State	W	20-15	19,000
Nov. 10	NEBRASKA (HC)	L	20-26	28,000
Nov. 17	at UCLA	L	0-13	21,913
Dec. 1	at Missouri	L	13-15	28,002

## **BIG EIGHT CONFERENCE**

1957-95

### 1957 (5-4-1, 4-2) BIG EIGHT: 2ND

### Captains: Lynn McCarthy, Wally Strauch, Bob Kraus

Sept. 21	at TCU (Nt.)	T	13-13	
Sept. 28	OREGON STATE (9)	L	6-34	28,000
Oct. 5	at Colorado	W	35-34	34,000
Oct. 12	IOWA STATE	L	6-21	21,000
Oct. 19	at Oklahoma (2)	L	0-47	50,000
Oct. 25	at Miami (Fla.) (Nt.)	L	6-48	33,280
Nov. 2	at Nebraska	W	14-12	30,000
Nov. 9	KANSAS STATE	W	13-7	26,000
Nov. 16	OKLAHOMA STATE	W	13-7	12,000
Nov. 23	MISSOURI (HC)	W	9-7	32,500

9 SEASONS, 1958-66 44-42-5, .511



### 1958 (4-5-1, 3-2-1) BIG EIGHT: 4TH

#### Captains: Homer Floyd, Bob Marshall

Sept. 20	TCU (8)	L	0-42	20,000
Sept. 27	vs. Oregon St. (Nt.) (Portland, Ore.)	L	0-12	28,115
Oct. 4	COLORADO	L	0-31	22,000
Oct. 11	at Iowa State	W	7-0	17,082
Oct. 18	OKLAHOMA (11)	L	0-43	30,000
Oct. 25	TULANE	W	14-9	17,000
Nov. 1	at Kansas State	W	21-12	19,000
Nov. 8	NEBRASKA (HC)	W	29-7	23,000
Nov. 15	at Oklahoma State	L	3-6	15,000
Nov. 22	at Missouri	T	13-13	32,000

### 1959 (5-5, 3-3) BIG EIGHT: T-3RD

#### Captains: John Peppercorn, Ken Fitch

Sept. 19	at TCU (7) (Nt.)	L	7-14	25,000
Sept. 26	at Syracuse	L	21-35	25,000
Oct. 3	BOSTON	W	28-7	20,000
Oct. 10	at Nebraska	W	10-3	30,000
Oct. 17	KANSAS STATE	W	33-14	27,000
Oct. 24	at Oklahoma (18)	L	6-7	51,013
Oct. 31	IOWA STATE	W	7-0	25,000
Nov. 7	at Colorado	L	14-27	26,000
Nov. 14	OKLAHOMA STATE	W	28-14	15,000
Nov. 21	MISSOURI (HC)	L	9-13	40,000

#### *1960 (7-2-1, 4-2-1) BIG EIGHT: T-3RD

#### Captain: Dovle Schick

Final Ranking: 11th (AP), T-9th (UPI)

Sept. 17	TCU	W	21-7	32,000
Sept. 24	(7) at Kansas State	W	41-0	18,000
Oct. 1	(5) SYRACUSE (2)	L	7-14	40,000
Oct. 8	(10) at Iowa State	W	28-14	16,277
Oct. 15	(9) OKLAHOMA	T	13-13	40,000
Oct. 22	(15) at Oklahoma State	W	14-7	30,000
Oct. 29	(19) at lowa (1)	L	7-21	47,000
Nov. 5	(10) NEBRASKA	W	31-0	28,000
Nov. 12	(10) COLORADO (HC)	W*	34-6	33,000
Nov. 19	(11) at Missouri (1)	W*	23-7	43,000
*Later ordered to forfeit victories over Colorado and Missouri because of ineligible player				ole player

#### 1961 (7-3-1, 5-2) BIG EIGHT: 3RD

#### Captains: Curtis McClinton, John Hadl, Stan Kirschman

Final Ranki	ing: 15th (UPI)			
Sept. 23	(8) at TCU (Nt.)	L	16-17	27,000
Sept. 30	WYOMING	T	6-6	33,000
Oct. 7	at Colorado	L	19-20	42,700
Oct. 14	IOWA STATE	W	21-7	33,500
Oct. 21	at Oklahoma	W	10-0	57,000
Oct. 28	OKLAHOMA STATE	W	42-8	25,000
Nov. 4	at Nebraska	W	28-6	33,000
Nov. 11	KANSAS STATE (HC)	W	34-0	34,000
Nov. 18	at California	W	53-7	30,000
Nov. 25	(10) MISSOURI	L	7-10	40,500
Dec. 17	*vs. Rice	W	33-7	52,000
	(Bluebonnet Bowl at Houst	ton, Texas)		

### 1962 (6-3-1, 4-2-1) BIG EIGHT: 4TH

#### Captains: Rodger McFarland, Ken Tiger

Sept. 22	TCU	L	3-6	35,000
Sept. 29	at Boston (Nt.)	W	14-0	11,000
Oct. 6	COLORADO	W	35-8	32,000
Oct. 13	at Iowa State	W	29-8	22,000
Oct. 20	OKLAHOMA	L	7-13	38,000
Oct. 27	at Oklahoma State	W	36-17	18,000
Nov. 3	at Kansas State	W	38-0	16,000
Nov. 10	NEBRASKA (HC)	L	16-40	38,000
Nov. 17	CALIFORNIA	W	33-21	32,000
Nov. 24	at Missouri	T	3-3	46,000

#### 1963 (5-5, 3-4) BIG EIGHT: T-4TH

#### Captains: Ken Coleman, Pete Quatrochi

Sept. 21	at TCU (Nt.)	L	6-10	26,000
Sept. 28	SYRACUSE	W	10-0	35,000
Oct. 5	at Wyoming	W	25-21	18,121
Oct. 12	IOWA STATE	L	14-17	34,000
Oct. 19	at Oklahoma (6)	L	18-21	61,826
Oct. 26	OKLAHOMA STATE	W	41-7	35,000
Nov. 2	KANSAS STATE (HC)	W	34-0	30,000
Nov. 9	#at Nebraska	L	9-23	39,844
Nov. 16	at Colorado	W	43-14	21,000
Nov. 30	MISSOURI	L	7-9	45,000

Memorial Stadium capacity increased to 44,900; #Gale Sayers sets NCAA record with 99-yard run

#### 1964 (6-4, 5-2) BIG EIGHT: 3RD

### Captains: Gary Duff, Gale Sayers

Sept. 19	TCU	W	7-3	38,000
Sept. 26	at Syracuse	L	6-38	38,000
Oct. 3	WYOMING	L	14-17	38,000
Oct. 10	at Iowa State	W	42-6	20,000
Oct. 17	OKLAHOMA	W	15-14	44,000
Oct. 24	at Oklahoma State	W	14-13	36,500
Oct. 31	at Kansas State	W	7-0	21,300
Nov. 7	NEBRASKA (6) (HC)	L	7-14	45,000
Nov. 14	COLORADO	W	10-7	37,000
Nov. 21	at Missouri	L	14-34	50,000

#### 1965 (2-8, 2-5) BIG EIGHT: 7TH

#### Captains: Greg Roth, Mike Shinn

Sept. 18	at Texas Tech	L	7-26	35,300
Sept. 25	ARIZONA	L	15-23	35,000
Oct. 2	at California	L	0-17	32,000
Oct. 9	IOWA STATE	L	7-21	38,500
Oct. 16	at Oklahoma	L	7-21	45,000
Oct. 23	OKLAHOMA STATE	W	9-0	34,000
Oct. 30	#KANSAS STATE	W	34-0	36,900
Nov. 6	at Nebraska	L	6-42	53,910
Nov. 13	at Colorado	L	14-21	21,200
Nov. 20	MISSOURI	L	20-44	44,000
Memorial Sta	adium capacity increased to 51,000;			

#200th game in Memorial Stadium

# EAR-BY-YEAR RES

#### 1966 (2-7-1, 0-6-1) BIG EIGHT: 8TH

Captains: Jerr	y Barnett, Bill	Wohlford
----------------	-----------------	----------

Sept. 17	TEXAS TECH	L	7-25	28,165
Sept. 24	at Arizona (Nt.)	W	35-13	33,147
Oct. 1	at Minnesota	W	16-14	43,147
Oct. 8	at Iowa State	L	7-24	23,015
Oct. 15	OKLAHOMA	L	0-35	37,252
Oct. 22	at Oklahoma State	L	7-10	22,148
Oct. 29	at Kansas State	T	3-3	17,985
Nov. 5	NEBRASKA (6) (HC)	L	13-24	40,881
Nov. 12	COLORADO (16)	L	18-35	36,158
Nov. 19	at Missouri	L	0-7	52.279

## **PEPPER RODGERS**

4 SEASONS, 1967-70 20-22, .476

## 1967 (5-5, 5-2) BIG EIGHT: T-2ND

Cap	tain:	Mike S	wea	tman

Sept. 23	at Stanford	L	20-21	21,824
Sept. 30	at Indiana	L	15-18	31,804
Oct. 7	OHIO	L	15-30	31,124
Oct. 14	NEBRASKA (8)	W	10-0	36,896
Oct. 21	at Oklahoma State	W	26-15	32,619
Oct. 28	IOWA STATE	W	28-14	36,131
Nov. 4	KANSAS STATE (HC)	W	17-16	42,435
Nov. 11	at Colorado	L	8-12	38,581
Nov. 18	at Oklahoma (7)	L	10-14	57,649
Nov. 25	MISSOURI	W	17-6	42,956

#### 1968 (9-2, 6-1) BIG EIGHT: T-1ST

#### Captain: John Zook Final Ranking: 7th (AP), 6th (UPI)

i iiidi itaiitii	19. 7 (11 (711 ), 0(11 (01 1)			
Sept. 21	(12) at Illinois	W	47-7	46,359
Sept. 28	(12) INDIANA	W	38-20	38,470
Oct. 5	(8) NEW MEXICO	W	68-7	41,630
Oct. 12	(6) at Nebraska (9)	W	23-13	67,119
Oct. 19	(4) OKLAHOMA STATE	W	49-19	35,621
Oct. 26	(3) at Iowa State	W	46-25	26,256
Nov. 2	(3) COLORADO (HC)	W	27-14	43,442
Nov. 9	(3) OKLAHOMA	L	23-27	50,658
Nov. 16	(7) at Kansas State	W	38-29	35,937
Nov. 23	(7) MISSOURI (13)	W	21-19	61,013
lan 1	(6) vs. Penn State (3) (Nt.)		1/1-15	77 719

#### 1969 (1-9, 0-7) BIG EIGHT: 8TH Captain: Emery Hicks

(Orange Bowl at Miami, Fla.)

Sept. 20	at Texas Tech (Nt.)	L	22-28	43,201
Sept. 27	SYRACUSE	W	13-0	42,230
Oct. 4	at New Mexico (Nt.)	L	7-16	13,338
Oct. 11	KANSAS STATE	L	22-26	48,285
Oct. 18	at Nebraska	L	17-21	63,223
Oct. 25	at Iowa State	L	20-44	25,806
Nov. 1	OKLAHOMA STATE	L	25-28	33,927
Nov. 8	COLORADO (HC)	L	14-17	37,893
Nov. 15	at Oklahoma	L	15-31	54,752
Nov. 22	MISSOURI (7)	L	21-69	48,474

#### 1970 (5-6, 2-5) BIG EIGHT: 6TH

#### Captain: Larry Brown

Sept. IZ	*WASHINGTON STATE	W	48-31	31,9/1
Sept. 19	TEXAS TECH	L	0-23	36,355
Sept. 26	at Syracuse	W	31-14	20,643
Oct. 3	NEW MEXICO	W	4-23	39,094
Oct. 10	at Kansas State	W	21-15	41,070
Oct. 17	NEBRASKA (5)	L	20-41	46,500
Oct. 24	IOWA STATE (HC)	W	24-10	35,837
Oct. 31	at Oklahoma State	L	7-19	33,488
Nov. 7	at Colorado	L	29-45	38,445
Nov. 14	OKLAHOMA	L	24-28	36,820
Nov. 21	at Missouri	L	17-28	57,521
*KU's first ho	me game on artificial turf			

#### 1974 (4-7, 1-6) BIG EIGHT: 8TH

#### Captains: Robert Miller, Steve Towle

Sept. 14	at Washington State (Nt.)	W	14-7	30,142
Sept. 21	at Tennessee (17) (Nt.)	L	3-17	72,178
Sept. 28	FLORIDA STATE	W	40-9	33,664
Oct. 5	TEXAS A&M (5)	W	28-10	32,953
Oct. 12	(19) at Kansas State	W	20-13	44,899
Oct. 19	(13) NEBRASKA (12)	L	0-56	50,523
Oct. 26	IOWA STATE (HC)	L	6-22	31,134
Nov. 2	at Oklahoma State	L	13-24	42,490
Nov. 9	at Colorado	L	16-17	47,701
Nov. 16	OKLAHOMA (1)	L	14-45	43,974
Nov. 23	at Missouri	L	3-27	55,159

## DON **FAMBROUGH**

8 SEASONS 1971-74: 19-25-1, .433 1979-82: 17-24-4, .422 Total: 36-49-5, .428

#### 1971 (4-7, 2-5) BIG EIGHT: T-6TH Captains: Kenny Page, Bob Childs

Sept. 11	WASHINGTON STATE	W	34-0	33,195
Sept. 18	BAYLOR	W	22-0	36,362
Sept. 25	at Florida State (Nt.)	L	7-30	34,784
Oct. 2	at Minnesota	L	20-38	29,093
Oct. 9	KANSAS STATE (HC)	W	39-13	51,151
Oct. 16	at Nebraska (1)	L	0-55	65,542
Oct. 23	at Iowa State	L	24-40	31,459
Oct. 30	OKLAHOMA STATE	L	10-17	38,813
Nov. 6	COLORADO (13)	L	14-35	35,299
Nov. 13	at Oklahoma (2)	L	10-56	54,347
Nov. 20	MISSOURI	W	7-2	43,464

#### 1972 (4-7, 3-4) BIG EIGHT: 6TH

### Captains: Don Perkins, Pat Ryan

Sept. 9	WASHINGTON STATE	L	17-18	31,370
Sept. 23	WYOMING	W	52-14	40,108
Sept. 30	FLORIDA STATE (16)	L	22-44	36,626
Oct. 7	at Minnesota	W	38-34	31,505
Oct. 14	at Kansas State	L	19-20	39,947
Oct. 21	NEBRASKA (5)	L	0-56	50,523
Oct. 28	IOWA STATE (15) (HC)	L	8-34	33,710
Nov. 4	at Oklahoma State	W	13-10	31,164
Nov. 11	at Colorado (16)	L	8-33	50,151
Nov. 18	OKLAHOMA (4)	L	7-31	37,356
Nov. 25	at Missouri	W	28-17	44,428

#### 1973 (7-4-1, 4-2-1) BIG EIGHT: T-2ND

### Captains: Don Goode, John Bryant

#### Final Ranking: 18th (AP), T-15th (UPI)

T III al I Natikii iş	j. 10til (Ar), 1 15til (011)			
Sept. 15	WASHINGTON STATE	W	29-8	39,687
Sept. 22	at Florida State	W	28-0	19,934
Sept. 29	MINNESOTA	W	34-19	30,205
Oct. 6	at Tennessee (9)	L	27-28	42,842
Oct. 13	(19) KANSAS STATE (HC)	W	25-18	51,574
Oct. 20	(18) at Nebraska (11)	L	9-10	76,322
Oct. 27	(17) at Iowa State	W	22-20	33,440
Nov. 3	(18) OKLAHOMA STATE	T	10-10	37,226
Nov. 10	(18) COLORADO	W	17-15	31,717
Nov. 17	(20) at Oklahoma (3)	L	20-48	64,122
Nov. 24	(17) MISSOURI (19)	W	14-13	44,062
Dec. 17	(19) vs. NC State (16) (Nt.)	L	18-31	50,011
	(Liberty Bowl at Memphis, Tenn.)			

4 SEASONS, 1975-78 17-27-1, .389

### 1975 (7-5, 4-3) BIG EIGHT: 4TH

Captains:	Rick Kovatch, John Morgan	, Steve	Taylor	
Sept. 13	WASHINGTON STATE	L	14-18	33,378
Sept. 20	at Kentucky	W	14-10	56,467
Sept. 27	OREGON STATE	W	20-0	38,716
Oct. 4	at Wisconsin	W	41-7	74,160
Oct. 11	at Nebraska (4)	L	0-16	74,426
Oct. 18	at Iowa State	W	21-10	41,853
Oct. 25	OKLAHOMA STATE (HC)	L	19-35	35,727
Nov. 1	KANSAS STATE	W	28-0	50,538
Nov. 8	at Oklahoma (12)	W	23-3	70,922
Nov. 15	(17 ) COLORADO (10)	L	21-24	30,888
Nov. 22	MISSOURI (18)	W	42-24	46,851
Dec. 26	(19) vs. Pittsburgh	L	19-33	30,272
	(Sun Bowl at El Paso, Texas)			

#### 1976 (6-5, 2-5) BIG EIGHT: 8TH

#### Captains: Nolan Cromwell. Chris Golub

cuptuiiis.	Holdin Crofffwell, Cliris Goldb			
Sept. 4	(19) at Oregon State (Nt.)	W	28-16	29,952
Sept. 11	WASHINGTON STATE	W	35-16	31,121
Sept. 18	(13) KENTUCKY	W	37-16	42,615
Oct. 2	(9) WISCONSIN	W	34-24	39,033
Oct. 9	(8) at Oklahoma State	L	14-21	33,141
Oct. 16	(15) OKLAHOMA (6) (HC)	L	10-28	49,085
Oct. 23	at Kansas State	W	24-14	41,459
Oct. 30	NEBRASKA (9)	L	3-31	47,327
Nov. 6	IOWA STATE	L	17-31	33,432
Nov. 13	at Colorado (19)	L	17-40	47,668
Nov. 20	at Missouri (19)	W	41-14	62,599

#### 1977 (3-7-1, 2-4-1) BIG EIGHT: 6TH

#### Captains: Tom Fitch, Tom Dinkel, John Masacarello

Sept. 10	at Texas A&M (9)	L	14-28	53,585
Sept. 17	at UCLA (14) (Nt.)	L	7-17	39,832
Sept. 24	WASHINGTON STATE (15)	W	14-12	40,763
Oct. 1	at Oklahoma (1)	L	9-42	72,331
Oct. 8	at Miami (Fla.) (Nt.)	L	7-14	29,010
Oct. 15	COLORADO (3) (HC)	T	17-17	34,725
Oct. 22	OKLAHOMA STATE	L	0-21	38,326
Oct. 29	at Iowa State	L	3-41	47,811
Nov. 5	KANSAS STATE	W	29-21	47,858
Nov. 12	at Nebraska (12)	L	7-52	74,565
Nov. 19	MISSOURI	W	24-22	43,148

#### 1978 (1-10, 0-7) BIG EIGHT: 8TH Captains: Mike Wellman, Franklin King

Sept. 9	TEXAS A&M (13)	L	10-37	30,698	
Sept. 16	at Washington (18)	L	2-31	49,450	
Sept. 23	UCLA (8)	W	28-24	35,362	
Sept. 30	MIAMI (Fla.)	L	6-38	36,372	
Oct. 7	at Colorado (13)	L	7-17	46,345	
Oct. 14	OKLAHOMA (1)	L	16-17	40,450	
Oct. 21	at Oklahoma State	L	7-21	35,336	
Oct. 28	IOWA STATE (HC)	L	7-13	32,768	
Nov. 4	NEBRASKA (4)	L	21-63	50,463	
Nov. 11	at Missouri	L	0-48	64,453	
Nov. 18	at Kansas State	L	20-36	42,814	

#### 1982 (2-7-2, 1-5-1) BIG EIGHT: 7TH

Captains:	Tim Friess, Russ Bastin, Ga	ry Coleman,	Paul F	airchild
Sept. 11	WICHITA STATE	L	10-13	41,500
Sept. 18	TCU	W	30-19	30,500
Sept. 25	at Kentucky	T	13-13	55,320
Oct. 2	TULSA	L	15-29	35,552
Oct. 9	at Oklahoma State	T	24-24	43,400
Oct. 16	OKLAHOMA	L	14-38	36,230
Oct. 23	at Kansas State (Nt.)	L	7-36	45,595
Oct. 30	NEBRASKA (6)	L	0-52	50,172
Nov. 6	IOWA STATE (HC)	W	24-17	26,796
Nov. 13	at Colorado	L	3-28	35,114
Nov. 20	at Missouri	L	10-16	49,041

# **VALESENTE**

2 SEASONS, 1986-87 4-17-1, .205

Wayne Ziegler, John Randolph Sept. 13 NORTH CAROLINA

UTAH STATE

INDIANA STATE

at Kansas State

at Colorado

at Missouri

NEBRASKA (6)

SOUTHERN ILLINOIS

IOWA STATE (HC)

OKLAHOMA (4)

at Oklahoma State (Nt.)

Sept. 20

Oct. 4

Oct. 11

Oct. 18

Oct. 25

Nov. 1

Nov. 8

Nov. 15

Sept. 27

1986 (3-8, 0-7) BIG EIGHT: 8TH Captains: Phil Forte, Mike Orth, Paul Oswald,



0-20

35-23

10-13

12-29

6-24

3-64

10-17

0-70

0-48

W 20-6

W 16-13

W

40,200

36,300

32,400

22.500

20.500

38.320

46,400

38,500

37.056

48 800

33,553

## DON **FAMBROUGH**

8 SEASONS 1971-74: 19-25-1, .433 1979-82: 17-24-4, .422 Total: 36-49-5, .428

# **GOTTFRIED**

3 SEASONS, 1983-85 15-18-1, .456



### 1983 (4-6-1, 2-5) BIG EIGHT: 7TH

Captains: Mike Arbanas, Paul Fairchild, Frank Seurer, F I Jones Eddie Simmons

L.J. JUIIC.	s, Ludic Jillillolis			
Sept. 3	NORTHERN ILLINOIS	L	34-37	26,000
Sept. 10	at TCU (Nt.)	T	16-16	27,244
Sept. 17	WICHITA STATE	W	57-6	36,500
Sept. 24	at USC (10)	W	26-20	49,255
Oct. 8	at Iowa State	L	35-38	48,125
Oct. 15	KANSAS STATE	W	31-3	49,300
Oct. 22	*OKLAHOMA STATE	L	10-27	31,300
Oct. 29	at Oklahoma (14)	L	14-45	75,008
Nov. 5	COLORADO	L	23-34	28,600
Nov. 12	at Nebraska (1)	L	13-67	76,503
Nov. 19	MISSOURI (19) (HC)	W	37-27	38,400
*300th ga	me in Memorial Stadium		/	

#### 1987 (1-9-1, 0-6-1) BIG EIGHT: 7TH

#### Captain: Game-by-Game Selection

Sept. 12	at Auburn (4) (Nt.)	L	0-49	65,711
Sept. 19	KENT STATE	L	17-31	33,700
Sept. 26	LOUISIANA TECH	L	11-16	23,000
Oct. 3	SOUTHERN ILLINOIS	W	16-15	20,500
Oct. 10	at Nebraska (2)	L	2-54	76,053
Oct. 17	at Colorado	L	10-35	43,514
Oct. 24	IOWA STATE (HC)	L	28-42	28,300
Oct. 31	OKLAHOMA (1)	L	10-71	23,500
Nov. 7	at Kansas State	T	17-17	37,600
Nov. 14	OKLAHOMA STATE	L	17-49	18,200
Nov. 21	at Missouri	L	7-19	32,202

## 1979 (3-8, 2-5) BIG EIGHT: 7TH

Captains: Brian Bethke, Mike Gay, Monty Carbonell					
Sept. 15	at Pittsburgh (16)	L	0-24	34,893	
Sept. 22	at Michigan (11)	L	7-28	100,228	
Sept. 29	NORTH TEXAS	W	37-18	36,688	
Oct. 6	SYRACUSE	L	27-45	31,296	
Oct. 13	at Nebraska (5)	L	0-42	74,341	
Oct. 20	at Iowa State	W	24-7	47,064	
Oct. 27	OKLAHOMA STATE (HC)	L	17-30	29,671	
Nov. 3	KANSAS STATE	W	36-28	48,627	
Nov. 10	at Oklahoma (6)	L	0-38	71,822	
Nov. 17	COLORADO	L	17-31	25,572	
Nov. 22	MISSOURI	L	7-55	34,599	-

### 1984 (5-6, 4-3) BIG EIGHT: 4TH

27,750

42.300

32 800

43.126

50,268

30,000

41,000

43 276

40 150

37.291

3-18

9-17

0-54

14-14

20-18

19-21

W 42-3

28-17

W 23-8

#### Captains: Sylvester Byrd, Willie Pless, Bennie Simecka

Sept. 8	8 WICHITA STATE	W	31-7	33,200
Sept. 1	5 FLORIDA STATE (18)	L	16-42	38,600
Sept. 2	22 at Vanderbilt	L	6-41	41,065
Sept. 2	29 at North Carolina	L	17-23	45,000
Oct. 6	IOWA STATE	W	33-14	31,500
Oct. 13	at Kansas State	L	7-24	42,250
Oct. 20	) at Oklahoma State (12)	L	10-47	44,000
Oct. 27	OKLAHOMA (2) (HC)	W	28-11	29,500
Nov. 3	at Colorado	W	28-27	33,166
Nov. 10	) NEBRASKA (2)	L	7-41	50,653
Nov. 17	' at Missouri	W	35-21	41,027



9 SEASONS, 1988-96 47-54-1, .466



### 1988 (1-10, 1-6) BIG EIGHT: 7TH

#### Captains: Curtis Moore, Peda Samuel, Arnold Snell

Sept. 10	BAYLOR	L	14-27	43,200
Sept. 17	at Auburn (6) (Nt.)	L	7-56	55,700
Sept. 24	at California	L	21-52	34,000
Oct. 1	NEW MEXICO STATE	L	29-42	33,500
Oct. 8	NEBRASKA (9)	L	10-63	32,500
Oct. 15	COLORADO (HC)	L	9-21	22,500
Oct. 22	at Iowa State	L	14-42	43,180
Oct. 29	at Oklahoma (8)	L	14-63	74,004
Nov. 5	KANSAS STATE	W	30-12	35,000
Nov. 12	at Oklahoma State (14)	L	24-63	40,100
Nov. 19	MISSOURI	L	17-55	25,000

#### 1981 (8-4, 4-3) BIG EIGHT: 4TH

1980 (4-5-2, 3-3-1) BIG EIGHT: 4TH

Captains: Harry Sydney, Frank Wattlelet

PITTSBURGH (5)

NEBRASKA (10)

at Kansas State

OKLAHOMA (11)

at Colorado

at Missouri

IOWA STATE (19) (HC)

at Oklahoma State

LOUISVILLE

at Syracuse

Sept. 13 at Oregon

Sept. 20

Sept 27

Oct. 4

Oct. 11

Oct. 18

Oct. 25

Nov 1

Nov. 8

Nov. 15

### Captains: David Lawrence, Greg Smith

captairis.	David Latti Circe, Greg Similar			
Sept. 5	at Tulsa (Nt.)	W	15-11	36,824
Sept. 12	OREGON	W	19-10	39,840
Sept. 19	KENTUCKY	W	21-16	40,200
Oct. 3	ARKANSAS STATE	W	17-16	32,100
Oct. 10	OKLAHOMA STATE (HC)	L	7-20	39,810
Oct. 17	at Oklahoma	L	7-45	74,807
Oct. 24	KANSAS STATE	W	17-14	51,600
Oct. 31	at Nebraska (12)	L	15-31	76,208
Nov. 7	at Iowa State	W	24-11	49,720
Nov. 14	COLORADO	W	27-0	31,500
Nov. 21	MISSOURI	W	19-11	47,500
Dec. 31	vs. Mississippi State	L	0-10	41,000
	(Hall of Fame Bowl at Birmingha	m, Al	a.)	

#### 1985 (6-6, 2-5) BIG EIGHT: 6TH Captains: Sylvester Byrd, Skip Peete, Willie Pless,

## Mike Norseth

Aug. 31	at Hawaii (Nt.)	VV	55-Z/	46,626
Sept. 14	VANDERBILT	W	42-16	39,000
Sept. 21	INDIANA STATE	W	37-10	38,500
Sept. 28	at Florida State (4) (Nt.)	L	20-24	57,135
Oct. 5	EASTERN ILLINOIS	W	44-20	37,500
Oct. 12	at Iowa State	L	21-22	43,117
Oct. 19	KANSAS STATE	W	38-7	40,000
Oct. 26	OKLAHOMA STATE (12)	L	10-17	35,200
Nov. 2	at Oklahoma (9)	L	6-48	75,008
Nov. 9	COLORADO (HC)	L	3-14	25,000
Nov. 16	at Nebraska (2)	L	6-56	75,863
Nov. 23	MISSOURI	W	34-20	22,000

#### 1989 (4-7, 2-5) BIG EIGHT: 6TH Cantains: John Barker Mark Kons

Captains.	JOHN Barker, Mark KONCZ			
Sept. 2	MONTANA STATE	W	41-17	37,500
Sept. 9	LOUISVILLE	L	28-33	37,200
Sept. 16	KENT STATE	W	28-21	41,000
Sept. 23	at Baylor (Nt.)	L	3-46	26,765
Sept. 30	OKLAHOMA (16)	L	6-45	44,500
Oct. 7	IOWA STATE (HC)	L	20-24	31,500
Oct. 21	at Colorado (3)	L	17-49	50,057
Oct. 28	at Kansas State	W	21-16	35,652
Nov. 4	OKLAHOMA STATE	L	24-37	28,500
Nov. 11	at Nebraska (6)	L	14-51	76,232
Nov. 18	at Missouri	W	46-44	33,981

### 1990 (3-7-1, 2-4-1) BIG EIGHT: T-4TH

(	Capt	ta	ns:	Chip	Buc	dde,	Curtis	Moore

Sept. 1	VIRGINIA (15)	L	10-59	35,000
Sept. 8	OREGON STATE	W	38-12	28,500
Sept. 15	at Louisville	L	16-28	35,848
Sept. 29	at Oklahoma (9)	L	17-31	70,095
Oct. 6	at Iowa State	T	34-34	54,211
Oct. 13	at Miami (3)	L	0-34	54,211
Oct. 20	COLORADO (14)	L	10-41	40,000
Oct. 27	KANSAS STATE (HC)	W	27-24	45,000
Nov. 3	at Oklahoma State	W	31-30	30,100
Nov. 10	NEBRASKA (13)	L	9-41	36,000
Nov. 17	MISSOURI	L	21-41	30,000

#### 1991 (6-5, 3-4) BIG EIGHT: 5TH

#### Captains: Scott Imwalle, Roger Robben, Doug Terry

Sept. 7	at Toledo (Nt.)	W	30-7	24,010
Sept. 14	TULSA	W	23-17	35,000
Sept. 21	NEW MEXICO STATE	W	54-14	34,000
Oct. 5	at Virginia	L	19-31	40,200
Oct. 12	at Kansas State	L	12-16	48,856
Oct. 19	IOWA STATE (HC)	W	41-0	37,000
Oct. 26	at Oklahoma (21)	L	3-41	68,128
Nov. 2	at Oklahoma State	W	31-0	18,000
Nov. 9	NEBRASKA (11)	L	23-59	40,000
Nov. 16	COLORADO (16)	L	24-30	40,863
Nov. 23	*MISSOURI	W	53-29	28,000
*Tony Sand	ds sets NCAA game rushing record	with	396 yard	ls

#### 1992 (8-4, 4-3) BIG EIGHT: 3RD

#### Captains: Hassan Bailey, Monte Cozzens, Matt Gay, Dana Stubblefield

Final Ranking: 22nd (AP), 22nd (UPI), 23rd (CNN/USA Today Coaches)				
Sept. 5	at Oregon State	W	49-7	28,591
Sept. 12	BALL STATE	W	62-10	38,500
Sept. 19	at Tulsa	W	40-7	38,986
Sept. 24	(24) CALIFORNIA (Nt.)	L	23-27	44,500
Oct. 10	KANSAS STATE	W	31-7	48,604
Oct. 17	(25) at Iowa State	W	50-47	39,331
Oct. 24	(22) OKLAHOMA (HC)	W	27-10	43,500
Nov. 2	(18) OKLAHOMA STATE	W	26-18	31,500
Nov. 9	(13) at Nebraska (7) (Nt.)	L	7-49	76,287
Nov. 16	(20) COLORADO (18)	L	18-25	43,000
Nov. 23	(22) at Missouri	L	17-22	30,845
Dec. 25	(22) vs. Brigham Young (25)	W	23-20	42,933
	(Aloha Bowl at Honolulu, Hawa	i'i)		

#### 1993 (5-7, 3-4) BIG EIGHT: 5TH

#### Captains: John Jones, Guy Howard, Dan Schmidt, Chris Maumalanga

CITIO	lulliululigu					
Aug. 28	vs. Florida State (1)	L	0-42	51,734		
	(Kickoff Classic at East Ruth	(Kickoff Classic at East Rutherford, N.J.)				
Sept. 4	WESTERN CAROLINA	W	46-3	31,500		
Sept. 11	at Michigan State	L	14-31	53,797		
Sept. 18	UTAH	L	16-41	34,000		
Oct. 2	COLORADO STATE	W	24-6	37,500		
Oct. 9	at Kansas State	L	9-10	44,165		
Oct. 16	IOWA STATE	W	35-20	28,500		
Oct. 23	at Oklahoma (14)	L	25-38	60,441		
Oct. 30	at Oklahoma State	W	13-6	30,163		
Nov. 6	NEBRASKA (6)	L	20-21	47,500		
Nov. 13	at Colorado (18)	L	14-38	40,044		
Nov. 20	MISSOURI	W	28-10	31,500		

#### 1994 (6-5, 3-4) BIG EIGHT: 5TH

### Captains: John Jones, Gerald McBurrows

Sept. 1	at Houston (Nt.)	W	35-13	18,150
Sept. 10	MICHIGAN STATE (Nt.)	W	17-10	48,100
Sept. 17	at TCU (Nt.)	L	21-31	37,313
Sept. 24	UAB	W	72-0	35,000
Oct. 6	KANSAS STATE (19) (Nt.)	L	13-21	48,800
Oct. 15	at Iowa State	W	41-23	32,563
Oct. 22	OKLAHOMA	L	17-20	42,500
Oct. 29	OKLAHOMA STATE (HC)	W	24-14	31,000
Nov. 5	at Nebraska (1)	L	17-45	75,543
Nov. 12	COLORADO (7)	L	26-51	35,000
Nov. 19	at Missouri	W	41-31	35,648

#### 1995 (10-2, 5-2) BIG EIGHT: T-2ND

#### Captains: Mark Williams, Keith Rodgers, Ashaundai Smith

Final Ranking: 9th (AP), 10th (CNN/USA Today Coaches)				
Sept. 2	*CINCINNATI	W	23-18	26,500
Sept. 9	vs. North Texas	W	27-10	20,211
	(Texas Stadium at Irving, Texas)			
Sept. 14	TCU	W	38-20	34,000
Sept. 23	HOUSTON (Nt.)	W	20-13	37,500
Oct. 7	(24) at Colorado (4)	W	40-24	52,330
Oct. 14	(10) IOWA STATE (HC)	W	34-7	43,000
Oct. 21	(7) at Oklahoma (15) (Nt.)	W	38-17	74,639
Oct. 28	(6) at Kansas State (14)	L	7-41	44,284
Nov. 4	(11) MISSOURI	W	42-23	46,300
Nov. 11	(10) NEBRASKA (1)	L	3-41	50,300
Nov. 18	(15) at Oklahoma State	W	22-17	36,600
Dec. 25	(11) vs. UCLA (25)	W	51-30	41,112
	(Aloha Bowl at Honolulu, Hawai'i)	)		

^{*1,000}th game in school history

## **BIG 12 CONFERENCE**

#### 1996 (4-7, 2-6) BIG 12 NORTH: 5TH

#### Captains: Ronnie Ward, Mark Sanders

Aug. 29	(25) BALL STATE (Nt.)	W	35-10	36,200
Sept. 14	(24) at TCU (Nt.)	W	52-17	37,512
Sept. 28	(20) at Utah (Nt.)	L	42-45	32,519
Oct. 5	*at Oklahoma	W	52-24	64,333
Oct. 12	TEXAS TECH	L	7-30	46,500
Oct. 19	COLORADO (9) (HC)	L	7-20	48,500
Oct. 26	at Nebraska (5)	L	7-63	75,158
Nov. 2	at Iowa State	W	34-31	37,850
Nov. 9	KANSAS STATE (13)	L	12-38	48,800
Nov. 16	TEXAS	L	17-38	30,500
Nov. 23	at Missouri	L	25-42	36,821
*First Big 1	2 Conference victory			

5 SEASONS, 1997-2001

## 20-33, .379

#### 1997 (5-6, 3-5) BIG 12 NORTH: 5TH Captains: Tony Blevins, Jason Thoren, Matt Johner,

# Eric Vann, Ron Warner

Aug. 28	UAB (Nt.)	VV	24-0	32,100
Sept. 6	TCU	W	17-10	35,000
Sept. 13	*MISSOURI	W	15-7	38,000
Sept. 20	at Cincinnati (Nt.)	L	7-34	17,636
Oct. 4	OKLAHOMA	W	20-17	43,500
Oct. 11	at Texas Tech (Nt.)	L	7-17	43,012
Oct. 18	at Colorado	L	6-42	52,097
Oct. 25	NEBRASKA (1) (Nt.)	L	0-35	42,000
Nov. 1	IOWA STATE (HC)	W	34-24	43,000
Nov. 8	at Kansas State (11)	L	16-48	43,832
Nov. 15	at Texas	L	31-45	68,097
*500th win	in school history			

#### 1998 (4-7, 1-7) BIG 12 NORTH: 5TH

#### Captains: Zac Wegner, Michael Allen, Justin Glasgow,

#### Patrick Brown

Sept. 5	OKLAHOMA STATE	L	28-38	32,500
Sept. 12	at Missouri (25)	L	23-41	59,720
Sept. 19	ILLINOIS STATE (Nt.)	W	63-21	31,100
Sept. 26	*at UAB (Nt.) (40T)	W	39-37	30,543
Oct. 3	TEXAS A&M (18)	L	21-24	36,000
Oct. 10	at Baylor	L	24-31	31,271
Oct. 17	at Nebraska (8) (Nt.)	L	0-41	76,174
Oct. 24	COLORADO (17) (HC) (Nt.)	W	33-17	31,600
Oct. 31	KANSAS STATE (4)	L	6-54	43,000
Nov. 7	NORTH TEXAS	W	23-14	20,000
Nov. 21	at Iowa State	L	20-23	26,029
*Г	+: +:   NIC A A			

^{*}Four-overtime game tied NCAA record

#### 1999 (5-7, 3-5) BIG 12 NORTH: T-4TH

#### Captains: Zac Wegner, Tim Bowers, John Williams, Michael Chandler

Aug. 28	at Notre Dame	L	13-48	80,012
Sept. 11	CS-NORTHRIDGE (Nt.)	W	71-14	33,300
Sept. 18	at Colorado	L	17-51	47,783
Sept. 25	SAN DIEGO STATE (Nt.)	L	13-41	34,500
Oct. 2	SMU (HC)	W	27-9	24,700
Oct. 9	at Kansas State	L	9-50	52,254
Oct. 16	at Texas A&M (13)	L	17-34	70,232
Oct. 23	MISSOURI	W	21-0	42,300
Oct. 30	NEBRASKA (8)	L	17-24	45,100
Nov. 6	BAYLOR	W	45-10	28,600
Nov. 13	at Oklahoma State	L	13-45	39,562
Nov. 20	IOWA STATE	W	31-28	27,000

### 2000 (4-7, 2-6) BIG 12 NORTH: 5TH

#### Captains: Zac Wegner, Carl Nesmith, Moran Norris, Dylen Smith, John Oddonetto

Sept. 2	at SMU (Nt.)	L	17-31	32,267
Sept. 16	UAB (Nt.)	W	23-20	28,500
Sept. 23	SOUTHERN ILLINOIS (Nt.)	W	42-0	30,500
Sept. 30	at Oklahoma (14)	L	16-34	74,811
Oct. 7	KANSAS STATE (4)	L	13-52	48,500
Oct. 14	at Missouri	W	38-17	61,794
Oct. 21	COLORADO (HC)	W	23-15	32,600
Oct. 28	TEXAS TECH	L	39-45	26,000
Nov. 4	at Nebraska (6)	L	17-56	78,096
Nov. 11	TEXAS (19)	L	16-51	27,200
Nov. 18	at Iowa State	L	17-38	36.725

#### 2001 (3-8, 1-7) BIG 12 NORTH: 6TH

#### Captains: Nate Dwyer, Harrison Hill, Marcus Rogers, Brandon Wier, Roger Ross, Justin Hartwig,

#### Termaine Fulton

Sept. 1	MISSOURI STATE (Nt.)	W	24-10	37,500
Sept. 8	UCLA (14)	L	17-41	43,500
Sept. 22	at Colorado	L	16-27	47,495
Oct. 6	at Texas Tech (Nt.) (OT)	W	34-31	45,343
Oct. 13	OKLAHOMA (3) (HC) (Nt.)	L	10-38	48,700
Oct. 20	MISSOURI	L	34-38	38,500
Oct. 27	at Kansas State	L	6-40	50,101
Nov. 3	NEBRASKA (2) (Nt.)	L	7-51	50,750
*Nov. 10	at Texas (5)	L	0-59	83,111
*Nov. 17	IOWA STATE	L	7-49	33,500
*Nov. 24	WYOMING	W	27-14	24,000

^{*}Tom Hayes took over as head coach for final three games

## MARK **MANGINO**

8 SEASONS, 2002-09 50-48, .510



#### 2002 (2-10, 0-8) BIG 12 NORTH: 6TH Captains: Greg Cole, Leo Etienne, Justin Sands

oup tunio.	or og core, nee nerening, sact				
Aug. 31	at Iowa State	L	3-45	40,026	
Sept. 7	at UNLV (Nt.)	L	20-31	25,109	
Sept. 14	MISSOURI STATE (Nt.)	W	44-24	40,500	-
Sept. 21	BOWLING GREEN (Nt.)	L	16-39	37,000	
Sept. 28	at Tulsa (Nt.)	W	43-33	17,893	
Oct. 5	at Baylor	L	32-35	22,103	-
Oct. 12	COLORADO (HC)	L	29-53	34,500	-
Oct. 19	TEXAS A&M	L	22-47	34,000	-
Oct. 26	at Missouri	L	12-36	60,247	-
Nov. 2	KANSAS STATE (14)	L	0-64	43,000	
Nov. 9	at Nebraska	L	7-45	77,351	
Nov. 16	OKLAHOMA STATE	L	20-55	27,500	

#### 2003 (6-7, 3-5) BIG 12 NORTH: T-4TH Captains: Adrian Jones, Zach Dyer, Bill Whittemore, Banks Floodman, Travis Watkins

Aug. 30	NORTHWESTERN (Nt.)	L	20-28	27,775	
Sept. 6	UNLV (Nt.)	W	46-24	33,980	•
Sept. 13	at Wyoming	W	42-35	18,329	
Sept. 20	JACKSONVILLE ST. (Nt.)	W	41-6	34,712	•
Sept. 27	MISSOURI (23)	W	35-14	50,071	
Oct. 11	at Colorado (OT)	L	47-50	50,477	•
Oct. 18	BAYLOR (HC)	W	28-21	40,088	•
Oct. 25	at Kansas State	L	6-42	51,614	•
Nov. 1	at Texas A&M	L	33-45	68,487	
Nov. 8	NEBRASKA (19)	L	3-24	50,107	
Nov. 15	at Oklahoma State	L	21-44	40,850	•
Nov. 22	IOWA STATE	W	36-7	34,518	•
Dec. 22	vs. North Carolina State	L	26-56	26,482	
(Mazda Tangerine Bowl at Orlando, Fla.)					
					•

#### 2004 (4-7, 2-6) BIG 12 NORTH: T-5TH Captains: Travis Watkins, Joe Vaughn, Brandon Rideau, Banks Floodman, David McMillan

Sept. 4	TULSA (Nt.)	W	21-3	40,646	
Sept. 11	TOLEDO (Nt.)	W	63-14	41,251	
Sept. 18	at Northwestern	L	17-20	24,817	
Sept. 25	TEXAS TECH	L	30-31	37,422	
Oct. 2	at Nebraska (Nt.)	L	8-14	77,637	
Oct. 9	KANSAS STATE (HC) (Nt.)	W	31-28	50,152	
Oct. 23	at Oklahoma (2)	L	10-41	84,520	
Oct. 30	at Iowa State	L	7-13	36,384	
Nov. 6	COLORADO	L	21-30	38,214	
Nov. 13	TEXAS (6)	L	23-27	38,714	
Nov. 20	at Missouri	W	31-14	53,480	

#### 2005 (7-5, 3-5) BIG 12 NORTH: 5TH Captains: Banks Floodman, Charles Gordon, Kevin Kane. David Ochoa, Nick Reid

David Oci	David Oction, Nick Reid					
Sept. 3	FLORIDA ATLANTIC (Nt.)	W	30-19	40,930		
Sept. 10	APPALACHIAN STATE (Nt.)	W	36-8	37,070		
Sept. 17	LOUISIANA TECH (Nt.)	W	34-14	41,237		
Oct. 1	at Texas Tech (13) (Nt.)	L	17-30	52,601		
Oct. 8	at Kansas State	L	3-12	49,798		
Oct. 15	vs. Oklahoma (Nt.) (at K.C.)	L	3-19	54,109		
Oct. 22	at Colorado (Nt.)	L	13-44	48,025		
Oct. 29	MISSOURI	W	13-3	48,238		
Nov. 5	NEBRASKA	W	40-15	51,750		
Nov. 12	at Texas (2)	L	14-66	83,696		
Nov. 26	IOWA STATE (25) (OT)	W	24-21	42,826		
Dec. 23	vs. Houston (Nt.)	W	42-13	33,505		
	(Fort Worth Bowl at Fort Worth, Texas)					

#### 2006 (6-6, 3-5) BIG 12 NORTH: 4TH Captains: Derek Fine, James McClinton, David Ochoa, Mike Rivera

Sept. 2	NORTHWESTERN ST. (Nt.)	W	49-18	44,025
Sept. 9	LOUISIANA MONROE (Nt.)	W	21-19	45,221
Sept. 15	at Toledo (20T) (Nt.)	L	31-37	22,118
Sept. 23	SOUTH FLORIDA (Nt.)	W	13-7	40,933
Sept. 30	at Nebraska (21) (OT) (Nt.)	L	32-39	85,069
Oct. 7	TEXAS A&M	L	18-21	46,445
Oct. 14	OKLAHOMA STATE	L	33-42	41,203
Oct. 21	at Baylor	L	35-36	36,125
Oct. 28	COLORADO	W	20-15	39,313
Nov. 4	at Iowa State	W	41-10	40,272
Nov. 18	KANSAS STATE	W	39-20	51,821
Nov. 25	at Missouri	L	17-42	55,614

#### 2007 (12-1, 7-1) BIG 12 NORTH: T-1ST

Captains: Derek Fine, James McClinton, Agib Talib, Brandon McAnderson

Final Ranking: 7th (AP), 7th (Coaches), 8th (BCS), 8th (Harris)				
Sept. 1	CENTRAL MICHIGAN (Nt.)	W	52-7	46,815
Sept. 8	SOUTHEASTERN LA. (Nt.)	W	62-0	43,914
Sept.15	TOLEDO (Nt.)	W	45-13	48,112
Sept. 22	FIU (Nt.)	W	55-3	42,134
Oct. 6	at Kansas State (24)	W	30-24	50,924
Oct. 13	(20) BAYLOR	W	58-10	43,556
Oct. 20	(15) at Colorado	W	19-14	51,940
Oct. 27	(12) at Texas A&M (Nt.)	W	19-11	85,341
Nov. 3	(8) NEBRASKA	W	76-39	51,910
Nov. 10	(5) at Oklahoma St. (Nt.)	W	43-28	39,848
Nov. 17	(4) IOWA STATE	W	45-7	51,050
Nov. 24	(2) vs. Missouri (4) (Nt.) (at K.C.)	L	28-36	80,537
Jan. 3	(8) vs. Virginia Tech (5) (Nt.)	W	24-21	74,111
(Fed Ex Orange Bowl at Miami, Fla.)				

#### 2008 (8-5, 4-4) BIG 12 NORTH: 3RD Captains: Ryan Cantrell, Joe Mortensen, Todd Reesing, Mike Rivera

Aug. 30	(14) FIU (Nt.)	W	40-10	52.112
Sept. 6	(14) LOUISIANA TECH (Nt.)	W	29-0	48,621
Sept. 12	(13) at S. Florida (19) (Nt.)	L	34-37	58,755
Sept. 20	(19) SAM HOUSTON (Nt.)	W	38-14	51,767
Oct. 4	(16) at Iowa State	W	35-33	47,847
Oct. 11	(16) COLORADO	W	30-14	49,566
Oct. 18	(16) at Oklahoma (4)	L	31-45	85,241
Oct. 25	(19) TEXAS TECH (8)	L	21-63	50,125
Nov. 1	KANSAS STATE	W	52-21	52,230
Nov. 8	at Nebraska	L	35-45	85,486
Nov. 15	TEXAS (4)	L	7-35	51,930
Nov. 28	vs. Missouri (12) (at K.C.)	W	40-37	79,123
Dec. 31	vs. Minnesota	W	42-21	49,103
	(Insight Bowl at Tempe, Ariz.)			

#### 2009 (5-7, 1-7) BIG 12 NORTH: 6TH Captains: Kerry Meier, Todd Reesing, Jake Sharp, **Darrell Stuckey**

Sept. 5	(25) N. COLORADO (Nt.)	W	49-3	52,530
Sept. 12	(24) at UTEP (Nt.)	W	34-7	31,885
Sept. 19	(22) DUKE	W	44-16	50,101
Sept. 26	(20) SOUTHERN MISS.	W	35-28	50,025
Oct. 10	(16) IOWA STATE	W	41-36	48,203
Oct. 17	(17) at Colorado (Nt.)	L	30-34	51,146
Oct. 24	(24) OKLAHOMA (25)	L	13-35	51,104
Oct. 31	at Texas Tech	L	21-42	47,291
Nov. 7	at Kansas State	L	10-17	48,306
Nov. 14	NEBRASKA	L	17-31	51,525
Nov. 21	at Texas (3) (Nt.)	L	20-51	101,357
Nov. 28	vs. Missouri (at K.C.)	L	39-41	70,072

## **TURNER GILL**

2 SEASONS, 2010-11 5-19, .208



#### 2010 (3-9, 1-7) BIG 12 NORTH: 6TH Captains: Sal Capra, Chris Harris, Jake Laptad, Angus Quigley, Justin Springer

Sept. 4	NORTH DAKOTA ST. (Nt.)	L	3-6	48,417
Sept. 11	GEORGIA TECH (15)	W	28-25	46,907
Sept. 17	at South. Miss. (Fri.) (Nt.)	L	16-31	30,211
Sept. 25	NEW MEXICO ST. (Nt.)	W	42-16	46,719
Oct. 2	at Baylor	L	7-55	35,405
Oct. 14	KANSAS ST. (Thur.) (Nt.)	L	7-59	47,561
Oct. 23	TEXAS A&M (HC) (Nt.)	L	10-45	44,239
Oct. 30	at Iowa State	L	16-28	46,485
Nov. 6	COLORADO	W	52-45	40,851
Nov. 13	at Nebraska (9) (Nt.)	L	3-20	85,587
Nov. 20	OKLAHOMA STATE (12)	L	14-48	39,261
Nov. 27	vs. Missouri (15) (at K.C.)	L	7-35	55,788

#### 2011 (2-10, 0-9) BIG 12: 10TH

## Captains: Tim Biere, Jeremiah Hatch, Steven Johnson,

Topen Op	Durum			
Sept. 3	MCNEESE ST. (Nt.)	W	42-24	41,068
Sept. 10	NORTHERN ILLINOIS (Nt.)	W	45-42	48,084
Sept. 17	at Georgia Tech	L	24-66	42,025
Oct. 1	TEXAS TECH (HC)	L	34-45	39,621
Oct. 8	at Oklahoma State (6)	L	28-70	58,030
Oct. 15	OKLAHOMA (1) (Nt.)	L	17-47	42,580
Oct. 22	KANSAS STATE (12)	L	21-59	47,157
Oct. 29	at Texas (24) (Nt.)	L	0-43	99,211
Nov. 5	at Iowa State	L	10-13	51,575
Nov. 12	BAYLOR (OT)	L	30-31	35,188
Nov. 19	at Texas A&M	L	7-61	86,411
Nov. 26	vs. Missouri (at K.C.)	L	10-24	47,059

## **CHARLIE** WEIS

3 SEASONS, 2012-14 6-22, .214



#### 2012 (1-11, 0-9) BIG 12: 10TH Captains: Davne Crist, Tanner Hawkinson, Toben Opurum

captains. Dayine crist, famile Hawkinson, robert ope				arann	
	Sept. 1	SOUTH DAKOTA ST. (Nt.)	W	31-17	46,601
	Sept. 8	RICE	L	24-25	44,683
	Sept. 15	TCU (16)	Ľ	6-20	43,867
	Sept. 22	at Northern Illinois	L	23-30	18.374
	Oct. 6	at Kansas State (7)	L	16-56	50,344
	Oct. 13	OKLAHOMA ST.	L	14-20	31,115
	Oct. 20	at Oklahoma (10) (Nt.)	Γ	7-52	84,532
	Oct. 27	TEXAS	L	17-21	40,097
	Nov. 3	at Baylor	L	14-41	39,039
	Nov. 10	at Texas Tech (20T) (25)	Ľ	34-41	55,052
	Nov. 17	IOWA STATE (Nt.)	L	23-51	41,608
	Dec. 1	at West Virginia	L	10-59	51,112

#### 2013 (3-9, 1-8) BIG 12: 10TH Captains: Jake Heaps, Ben Heeney, James Sims

captairis, Jake Heaps, Dell Heeriey, James Jims,						
Keon Stov	Keon Stowers					
Sept. 7	SOUTH DAKOTA (Nt.)	W	31-14	41,920		
Sept. 14	at Rice (Nt.)	L	14-23	22,974		
Sept. 21	LOUISIANA TECH	W	13-10	39,823		
Oct. 5	TEXAS TECH (20)	L	16-54	35,648		
Oct. 12	at TCU	L	17-27	41,894		
Oct. 19	OKLAHOMA (18)	L	19-34	41,113		
Oct. 26	BAYLOR (6) (Nt.)	L	14-59	32,264		
Nov. 2	at Texas	L	13-35	97,105		
Nov. 9	at Oklahoma State (15)	L	6-42	58,476		
Nov. 16	WEST VIRGINIA	W	31-19	30,809		
Nov. 23	at Iowa State (Nt.)	L	0-34	54,081		
Nov. 30	KANSAS STATE	L	10-31	43,610		

## R-BY-YEAR RESUL¹

### 2014 (3-9, 1-8) BIG 12: 9TH

Captains: Nick Harwell, Ben Heeney, Cassius Sendish				
Sept. 6	SOUTHEAST MISSOURI ST. (Nt.)	W	34-28	36,574
Sept. 13	at Duke	L	3-41	25,203
Sept. 20	CENTRAL MICHIGAN	W	24-10	34,822
Sept. 27	TEXAS	L	0-23	36,904
*Oct. 4	at West Virginia	L	14-33	52,164
*Oct. 11	OKLAHOMA STATE (16)	L	20-27	31,985
*Oct. 18	at Texas Tech	L	21-34	54,071
*Nov. 1	at Baylor (12)	L	14-60	45,754
*Nov. 8	IOWA STATE	W	34-14	33,288
*Nov. 15	TCU (5)	L	30-34	30,889
*Nov. 22	at Oklahoma (23)	L	7-44	84,908
*Nov. 29	at Kansas State (11)	L	13-51	53,439
*Clint Bowe	en took over as head coach for fina	l eig	ht games	

#### 2018 (3-9, 1-8) BIG 12: 10TH

Captains: Jeremian Booker, Joe Dineen Jr., Daniel Wise					
Sept. 1	NICHOLLS (OT)	L	23-26	24,305	
Sept. 8	at Central Michigan	W	31-7	18,127	
Sept. 16	RUTGERS	W	55-14	28,044	
Sept. 22	at Baylor	L	7-26	36,725	
Sept. 29	OKLAHOMA STATE (21)	L	28-48	18,364	
Oct. 6	at West Virginia (8)	L	22-38	57,419	
Oct. 20	at Texas Tech	L	16-48	54,402	
Oct. 27	TCU	W	27-26	15,069	
Nov. 3	IOWA STATE	L	3-27	15,543	
Nov. 10	at Kansas State	L	17-21	50,062	
Nov. 17	at Oklahoma (6)	L	40-55	86,371	
Nov. 23	TEXAS	L	17-24	15,219	

Captains: Hakeem Adeniji, Kyle Thompson, Bryce Torneden

W 24-17 L 7-12

W 48-24

24-29

14-51

20-45

48-50

13-31

17-21

31-41

6-61

W 37-34

#### 2022 (6-7, 3-6 BIG 12) BIG 12: T-7TH

Sept. 2	TENNESSEE TECH	W	56-10	34,902
Sept. 10	at West Virginia	W	55-42 OT	52,188
Sept. 17	at Houston	W	48-30	30,317
Sept. 24	DUKE	W	35-27	47,233
Oct. 1	IOWA STATE	W	14-11	47,233
Oct. 8	TCU	L	31-38	47,233
Oct. 15	at Oklahoma	L	42-52	83,874
Oct. 22	at Baylor	L	23-35	45,882
Nov. 5	OKLAHOMA STATE	W	37-16	43,606
Nov. 12	at Texas Tech	L	28-43	55,613
Nov. 19	TEXAS	L	14-55	38,246
Nov. 26	at Kansas State	L	27-47	51,861
Dec. 28	vs. Arkansas	L	53-55 OT	52,847
	(AutoZone Liberty Bowl, Memphis, Tenn.)			
Nov. 12 Nov. 19 Nov. 26	at Texas Tech TEXAS at Kansas State vs. Arkansas	L L	28-43 14-55 27-47 53-55 OT	55,613 38,246 51,861

## **DAVID BEATY**

4 SEASONS, 2015-18 6-42, .143

# LES

Sept. 7

Sept. 13

Sept. 21 Sept. 28

Oct. 5

Oct. 19

Oct. 26

Nov. 2

Nov. 16

Nov. 23

Nov. 30

2 SEASONS, 2019-2021

32.611

33.493

32,848

35,816

41,960

34.402

97.137

31.063

47,233

55,388

58.120

22,531

### 2015 (0-12, 0-9) BIG 12: 10TH

2015 (0	12, 0 3/ 5/0 12: 10111			
Captains:	Montell Cozart, Ben Goodma	n Jr., F	ish Smit	hson
Sept. 5	SOUTH DAKOTA ST.	L	38-41	30,144
Sept. 12	MEMPHIS	L	23-55	37,798
Sept. 26	at Rutgers	L	14-27	46,136
Oct. 3	at Iowa State	L	13-38	55,837
Oct. 10	BAYLOR (3)	L	7-66	25,910
Oct. 17	TEXAS TECH	L	20-30	25,186
Oct. 24	at Oklahoma State (14)	L	10-58	59,846
Oct. 31	OKLAHOMA (14) (HC)	L	7-62	26,667
Nov. 7	at Texas (Nt.)	L	20-59	92,529
Nov. 14	at TCU (15)	L	17-23	44,375
Nov. 21	WEST VIRGINIA	L	0-49	21,415
Nov. 28	KANSAS STATE	Ĺ	14-45	23,842

## **MILES**

2019 (3-9, 1-8) BIG 12: 10TH

INDIANA STATE

COASTAL CAROLINA

at Boston College

West Virginia

OKLAHOMA (6)

KANSAS STATE (22)

at Oklahoma State (25)

at Texas (15)

TEXAS TECH

at Iowa State

BAYLOR (9)

at TCU

### **ALL-TIME COACHING RECORDS**

_	COACH	YEARS	SEASONS	W-L-T	PCT
	No Coach	1890	1	1-2-0	.333
1.	E. M. Hopkins	1891	····¦	7-0-1	.938
2.	A. W. Shepard	1892-93	2	9-6-0	.600
3.	Hector Cowan	1894-96	3	15-7-1	.674
4.	Wylie G. Woodruff	1897-98	2	15-3-0	.833
	Fielding H. Yost	1899	1	10-0-0	1.000
5.	Charles Boynton	1900	1	2-5-2	.333
6. 7.	John Outland	1900	1	2-5-2 3-5-2	.333
	Arthur Curtis		1	5-5-2 6-4-0	
8.	Harrison Weeks	1902	1	6-3-0	.600
9.		1903 1904-10	<u> </u> 7	52-9-4	.667
10.	A. R. Kennedy				.831
11.	Ralph W. Sherwin	1911	1	4-2-2	.625
12.	Arthur Mosse	1912-13	<u>Z</u>	9-7-0	.563
13.	H. M. Wheaton	1914	1	5-2-1	.688
14.	Herman Olcott	1915-17	3	16-7-1	.688
15.	Jay Bond	1918	1	2-2-0	.500
16.	Leon McCarty	1919	1	3-2-3	.563
17.	Forrest C. Allen	1920	1	5-2-1	.688
18.	Potsy Clark	1921-25	5	16-17-6	.487
19.	Franklin Cappon	1926-27	2	5-10-1	.344
20.	Bill Hargiss	1928-32	5	18-16-2	.500
21.	Ad Lindsey\$	1932-38	6	23-30-8	.443
22.	Gwinn Henry	1939-42	4	9-27-0	.250
23.	Henry Shenk	1943-45	3	11-16-3	.417
	George Sauer	1946-47	2	15-3-3	.786
25.	J. V. Sikes	1948-53	6	35-25-0	.583
26.	Chuck Mather	1954-57	4	11-26-3	.313
27.	Jack Mitchell	1958-66	9	44-42-5	.511
28.	Pepper Rodgers	1967-70	4	20-22-0	.476
29.	Don Fambrough	1971-74	4	19-25-1	.433
		1979-82	4	17-24-4	.422
		TOTALS	8	36-49-5	.428
30.	Bud Moore	1975-78	4	17-27-1	.389
31.	Mike Gottfried	1983-85	3	15-18-1	.456
32.	Bob Valesente	1986-87	2	4-17-1	.205
33.	Glen Mason	1988-96	9	47-54-1	.466
34.	Terry Allen	1997-2001	5	20-33-0	.379
	Tom Haves*	2001		1-2-0	.333
35.	Mark Mangino	2002-09	8	50-48-0	.505
36.	Turner Gill	2010-11	2	5-19-0	.208
37.	Charlie Weis	2012-14	2	6-22-0	.214
Clir	nt Bowen^	2014		1-7-0	.125
	David Beaty	2015-18	4	6-42-0	.125
	Les Miles	2019-2021	2	3-18	.142
	Lance Leipold	2021-Preser	nt 2	8-17	.320
	TOTALS		133	591-675-58	.446
					•

#### 2016 (2-10, 1-8) BIG 12: 10TH

Captains: Mon	itell Cozart.	Joe Dineen Jr	Fish Smithson

Sept. 3	RHODE ISLAND	W	55-6	26,864
Sept. 10	OHIO	L	21-37	28,467
Sept. 17	at Memphis	L	7-43	34,448
Sept. 29	at Texas Tech	L	19-55	56,494
Oct. 8	TCU	L	23-24	23,946
Oct. 15	at Baylor (11)	L	7-49	47,598
Oct. 22	OKLAHOMA STATE	L	20-44	26,262
Oct. 29	at Oklahoma (16)	L	3-56	86,301
Nov. 5	at West Virginia (14)	L	21-48	56,343
Nov. 12	IOWA STATE	L	24-31	23,757
Nov. 19	TEXAS (OT)	W	24-21	25,673
Nov. 26	at Kansas State	L	19-34	52,637

## 2020 (0-9, 0-8 BIG 12) BIG 12: 10TH

Sept. 12	COASTAL CAROLINA	L	23-38	0*
Sept. 26	at Baylor	L	14-47	11,667
Oct. 3	OKLAHOMA STATE (17)	L	7-47	9,480
Oct. 17	at West Virginia	L	17-38	10,759
Oct. 24	at Kansas State (20)	L	14-55	10,801
Oct. 31	IOWA STATE (23)	L	22-52	9,652
Nov. 7	at Oklahoma (19)	L	9-61	22,700
Nov. 28	TCU	L	23-59	0*
Dec. 5	at Texas Tech	L	13-16	9,877
*No fans allowed due to COVID-19. Attendance was restricted				

throughout season due to pandemic.

### 2017 (1-11, 0-9) BIG 12: 10TH

#### Captains: Dorance Armstrong Jr., Jeremiah Booker, Joe Dineen Jr., Daniel Wise

Sept. 2	SEMO	W	38-16	32,134
Sept. 9	CENTRAL MICHIGAN	L	27-45	28,531
Sept. 16	at Ohio	L	30-42	22,056
Sept. 23	WEST VIRGINIA	L	34-56	23,901
Oct. 7	TEXAS TECH	L	19-65	21,050
Oct. 14	at Iowa State	L	0-45	55,593
Oct. 21	at TCU (4)	L	0-43	42,969
Oct. 28	KANSAS STATE	L	20-30	36,223
Nov. 4	BAYLOR	L	9-38	21,797
Nov. 11	at Texas	L	27-42	96,557
Nov. 18	OKLAHOMA (3)	L	3-41	22,854
Nov. 25	at Oklahoma State (18)	L	17-58	56,790

## **LANCE LEIPOLD**

2 SEASONS, 2021-PRES. 8-17 (.320)



#### 2021 (2-10, 1-8 BIG 12) BIG 12: 10TH

Sept. 3	SOUTH DAKOTA	W	17-14	26,103
Sept. 10	at Coastal Carolina (17)	L	22-49	17,697
Sept. 18	BAYLOR	L	7-45	27,218
Sept. 25	at Duke	L	33-52	19,128
Oct. 2	at Iowa State	L	7-59	60,446
Oct. 16	TEXAS TECH	L	14-41	25,106
Oct. 23	OKLAHOMA (3)	L	23-35	26,321
Oct. 30	at Oklahoma State (15)	L	3-55	55,026
Nov. 6	KANSAS STATE	L	10-35	30,611
Nov. 13	at Texas	W	57-56 (0	T) 95,202
Nov. 20	at TCU	L	28-31	35,061
Nov. 27	WEST VIRGINIA	L	28-34	23,117

\$ Ad Lindsey coached final six games of 1932 season

* Tom Hayes served as interim head coach for the final three games in 2001 ^Clint Bowen served as interim head coach for the final eight games in 2014

# **SEASON RESULTS**

1980   1-70	6) BIG EIGHT CONFERENCE (1957-95)	
1887   P.O.   2-0.0   3-0.0   2-0.1   P.O.   3-2.1   Miles		POSTSEASON
200   1-0   3-0   2-0   2-0		
1889   153   104   0.20   1.0   0.20   1.0   0.20   1.0   0.20   1.0   0.20   1.0   0.20   1.0   0.20   0.20   1.0   0.20   0.20   0.20   0.20   0.20   0.20   0.20   0.20   0.20   0.20   0.20   0.20   0.20   0.20   0.20   0.20   0.20   0.20   0.20   0.20   0.20   0.20   0.20   0.20   0.20   0.20   0.20   0.20   0.20   0.20   0.20   0.20   0.20   0.20   0.20   0.20   0.20   0.20   0.20   0.20   0.20   0.20   0.20   0.20   0.20   0.20   0.20   0.20   0.20   0.20   0.20   0.20   0.20   0.20   0.20   0.20   0.20   0.20   0.20   0.20   0.20   0.20   0.20   0.20   0.20   0.20   0.20   0.20   0.20   0.20   0.20   0.20   0.20   0.20   0.20   0.20   0.20   0.20   0.20   0.20   0.20   0.20   0.20   0.20   0.20   0.20   0.20   0.20   0.20   0.20   0.20   0.20   0.20   0.20   0.20   0.20   0.20   0.20   0.20   0.20   0.20   0.20   0.20   0.20   0.20   0.20   0.20   0.20   0.20   0.20   0.20   0.20   0.20   0.20   0.20   0.20   0.20   0.20   0.20   0.20   0.20   0.20   0.20   0.20   0.20   0.20   0.20   0.20   0.20   0.20   0.20   0.20   0.20   0.20   0.20   0.20   0.20   0.20   0.20   0.20   0.20   0.20   0.20   0.20   0.20   0.20   0.20   0.20   0.20   0.20   0.20   0.20   0.20   0.20   0.20   0.20   0.20   0.20   0.20   0.20   0.20   0.20   0.20   0.20   0.20   0.20   0.20   0.20   0.20   0.20   0.20   0.20   0.20   0.20   0.20   0.20   0.20   0.20   0.20   0.20   0.20   0.20   0.20   0.20   0.20   0.20   0.20   0.20   0.20   0.20   0.20   0.20   0.20   0.20   0.20   0.20   0.20   0.20   0.20   0.20   0.20   0.20   0.20   0.20   0.20   0.20   0.20   0.20   0.20   0.20   0.20   0.20   0.20   0.20   0.20   0.20   0.20   0.20   0.20   0.20   0.20   0.20   0.20   0.20   0.20   0.20   0.20   0.20   0.20   0.20   0.20   0.20   0.20   0.20   0.20   0.20   0.20   0.20   0.20   0.20   0.20   0.20   0.20   0.20   0.20   0.20   0.20   0.20   0.20   0.20   0.20   0.20   0.20   0.20   0.20   0.20   0.20   0.20   0.20   0.20   0.20   0.20   0.20   0.20   0.20   0.20   0.20   0.20   0.20   0.20   0.20   0.20   0.20   0.20   0.20   0.		
Section   Sect	A. W. Shepard 1960 7-2-1 3-1-1 4-1-0 4-2-1 3rd Jack Mitchel	
1965   1-10   2-10   2-10   2-10   2-10   2-10   2-10   2-10   2-10   2-10   2-10   2-10   2-10   2-10   2-10   2-10   2-10   2-10   2-10   2-10   2-10   2-10   2-10   2-10   2-10   2-10   2-10   2-10   2-10   2-10   2-10   2-10   2-10   2-10   2-10   2-10   2-10   2-10   2-10   2-10   2-10   2-10   2-10   2-10   2-10   2-10   2-10   2-10   2-10   2-10   2-10   2-10   2-10   2-10   2-10   2-10   2-10   2-10   2-10   2-10   2-10   2-10   2-10   2-10   2-10   2-10   2-10   2-10   2-10   2-10   2-10   2-10   2-10   2-10   2-10   2-10   2-10   2-10   2-10   2-10   2-10   2-10   2-10   2-10   2-10   2-10   2-10   2-10   2-10   2-10   2-10   2-10   2-10   2-10   2-10   2-10   2-10   2-10   2-10   2-10   2-10   2-10   2-10   2-10   2-10   2-10   2-10   2-10   2-10   2-10   2-10   2-10   2-10   2-10   2-10   2-10   2-10   2-10   2-10   2-10   2-10   2-10   2-10   2-10   2-10   2-10   2-10   2-10   2-10   2-10   2-10   2-10   2-10   2-10   2-10   2-10   2-10   2-10   2-10   2-10   2-10   2-10   2-10   2-10   2-10   2-10   2-10   2-10   2-10   2-10   2-10   2-10   2-10   2-10   2-10   2-10   2-10   2-10   2-10   2-10   2-10   2-10   2-10   2-10   2-10   2-10   2-10   2-10   2-10   2-10   2-10   2-10   2-10   2-10   2-10   2-10   2-10   2-10   2-10   2-10   2-10   2-10   2-10   2-10   2-10   2-10   2-10   2-10   2-10   2-10   2-10   2-10   2-10   2-10   2-10   2-10   2-10   2-10   2-10   2-10   2-10   2-10   2-10   2-10   2-10   2-10   2-10   2-10   2-10   2-10   2-10   2-10   2-10   2-10   2-10   2-10   2-10   2-10   2-10   2-10   2-10   2-10   2-10   2-10   2-10   2-10   2-10   2-10   2-10   2-10   2-10   2-10   2-10   2-10   2-10   2-10   2-10   2-10   2-10   2-10   2-10   2-10   2-10   2-10   2-10   2-10   2-10   2-10   2-10   2-10   2-10   2-10   2-10   2-10   2-10   2-10   2-10   2-10   2-10   2-10   2-10   2-10   2-10   2-10   2-10   2-10   2-10   2-10   2-10   2-10   2-10   2-10   2-10   2-10   2-10   2-10   2-10   2-10   2-10   2-10   2-10   2-10   2-10   2-10   2-10   2-10   2-10   2-10   2-10   2-10   2-10		
1885   1-10   1-10   1-20   1-20   1-20   1-20   1-20   1-20   1-20   1-20   1-20   1-20   1-20   1-20   1-20   1-20   1-20   1-20   1-20   1-20   1-20   1-20   1-20   1-20   1-20   1-20   1-20   1-20   1-20   1-20   1-20   1-20   1-20   1-20   1-20   1-20   1-20   1-20   1-20   1-20   1-20   1-20   1-20   1-20   1-20   1-20   1-20   1-20   1-20   1-20   1-20   1-20   1-20   1-20   1-20   1-20   1-20   1-20   1-20   1-20   1-20   1-20   1-20   1-20   1-20   1-20   1-20   1-20   1-20   1-20   1-20   1-20   1-20   1-20   1-20   1-20   1-20   1-20   1-20   1-20   1-20   1-20   1-20   1-20   1-20   1-20   1-20   1-20   1-20   1-20   1-20   1-20   1-20   1-20   1-20   1-20   1-20   1-20   1-20   1-20   1-20   1-20   1-20   1-20   1-20   1-20   1-20   1-20   1-20   1-20   1-20   1-20   1-20   1-20   1-20   1-20   1-20   1-20   1-20   1-20   1-20   1-20   1-20   1-20   1-20   1-20   1-20   1-20   1-20   1-20   1-20   1-20   1-20   1-20   1-20   1-20   1-20   1-20   1-20   1-20   1-20   1-20   1-20   1-20   1-20   1-20   1-20   1-20   1-20   1-20   1-20   1-20   1-20   1-20   1-20   1-20   1-20   1-20   1-20   1-20   1-20   1-20   1-20   1-20   1-20   1-20   1-20   1-20   1-20   1-20   1-20   1-20   1-20   1-20   1-20   1-20   1-20   1-20   1-20   1-20   1-20   1-20   1-20   1-20   1-20   1-20   1-20   1-20   1-20   1-20   1-20   1-20   1-20   1-20   1-20   1-20   1-20   1-20   1-20   1-20   1-20   1-20   1-20   1-20   1-20   1-20   1-20   1-20   1-20   1-20   1-20   1-20   1-20   1-20   1-20   1-20   1-20   1-20   1-20   1-20   1-20   1-20   1-20   1-20   1-20   1-20   1-20   1-20   1-20   1-20   1-20   1-20   1-20   1-20   1-20   1-20   1-20   1-20   1-20   1-20   1-20   1-20   1-20   1-20   1-20   1-20   1-20   1-20   1-20   1-20   1-20   1-20   1-20   1-20   1-20   1-20   1-20   1-20   1-20   1-20   1-20   1-20   1-20   1-20   1-20   1-20   1-20   1-20   1-20   1-20   1-20   1-20   1-20   1-20   1-20   1-20   1-20   1-20   1-20   1-20   1-20   1-20   1-20   1-20   1-20   1-20   1-20   1-20   1-20   1-20   1-20	Hector Cowan 1962 6-3-1 2-3-0 4-0-1 4-2-1 4th Jack Mitchell	
989 9-20 9-40 2-10 2-10 3-10 3-10 3-10 3-10 3-10 3-10 3-10 3	Hector Cowan 1963 5-5-0 3-2-0 2-3-0 3-4-0 t4th Jack Mitchell	
See   Fig.   2-90   2-90	Wylie G. Woodruff 1964 6-4-0 3-2-0 3-2-0 5-2-0 3rd Jack Mitchell	
1900   25-2   0-51   27-10   0-11   Charles governorm   1960   5-50   4-10   1-60   5-20   End   Papper Rodger   1900   1-60   0-10   0-10   0-10   1-60   1-60   1-60   1-60   1-60   1-60   1-60   1-60   1-60   1-60   1-60   1-60   1-60   1-60   1-60   1-60   1-60   1-60   1-60   1-60   1-60   1-60   1-60   1-60   1-60   1-60   1-60   1-60   1-60   1-60   1-60   1-60   1-60   1-60   1-60   1-60   1-60   1-60   1-60   1-60   1-60   1-60   1-60   1-60   1-60   1-60   1-60   1-60   1-60   1-60   1-60   1-60   1-60   1-60   1-60   1-60   1-60   1-60   1-60   1-60   1-60   1-60   1-60   1-60   1-60   1-60   1-60   1-60   1-60   1-60   1-60   1-60   1-60   1-60   1-60   1-60   1-60   1-60   1-60   1-60   1-60   1-60   1-60   1-60   1-60   1-60   1-60   1-60   1-60   1-60   1-60   1-60   1-60   1-60   1-60   1-60   1-60   1-60   1-60   1-60   1-60   1-60   1-60   1-60   1-60   1-60   1-60   1-60   1-60   1-60   1-60   1-60   1-60   1-60   1-60   1-60   1-60   1-60   1-60   1-60   1-60   1-60   1-60   1-60   1-60   1-60   1-60   1-60   1-60   1-60   1-60   1-60   1-60   1-60   1-60   1-60   1-60   1-60   1-60   1-60   1-60   1-60   1-60   1-60   1-60   1-60   1-60   1-60   1-60   1-60   1-60   1-60   1-60   1-60   1-60   1-60   1-60   1-60   1-60   1-60   1-60   1-60   1-60   1-60   1-60   1-60   1-60   1-60   1-60   1-60   1-60   1-60   1-60   1-60   1-60   1-60   1-60   1-60   1-60   1-60   1-60   1-60   1-60   1-60   1-60   1-60   1-60   1-60   1-60   1-60   1-60   1-60   1-60   1-60   1-60   1-60   1-60   1-60   1-60   1-60   1-60   1-60   1-60   1-60   1-60   1-60   1-60   1-60   1-60   1-60   1-60   1-60   1-60   1-60   1-60   1-60   1-60   1-60   1-60   1-60   1-60   1-60   1-60   1-60   1-60   1-60   1-60   1-60   1-60   1-60   1-60   1-60   1-60   1-60   1-60   1-60   1-60   1-60   1-60   1-60   1-60   1-60   1-60   1-60   1-60   1-60   1-60   1-60   1-60   1-60   1-60   1-60   1-60   1-60   1-60   1-60   1-60   1-60   1-60   1-60   1-60   1-60   1-60   1-60   1-60   1-60   1-60   1-60   1-60   1-60	Wylie G. Woodruff 1965 2-8-0 2-3-0 0-5-0 2-5-0 t5th Jack Mitchell	
999   5-2   2-5 0   1-2   0-10		
Page		daers
990 9-14 9-17 9-19 0-10 7-0 7-0 1-0 A.R. Kennedy 1997 4-7-0 4-20 0-5-0 - 25-0 19-0 19-0 February 1998 19-0 19-0 19-0 19-0 19-0 19-0 19-0 19-0		
9905 6-22 5-00 1-21 O-0-1 AR Kennedy 1972 4-7-0 1-5-0 2-7-0 - 3-4-0 1-0 Don's principully of the property	A.R. Kennedy 1971 4-7-0 4-2-0 0-5-0 2-5-0 t5th Don Fambro	ough
MISSOURI VALLEY INTERCOLLEGIATE ATHLETIC ASSOCIATION (1907-28)   1907   44-70   25-30   24-40   -43-00   41   18	A.R. Kennedy 1972 4-7-0 1-5-0 3-2-0 3-4-0 t4th Don Fambro	
1909   5-50   1-7-12   1-7-12   1-7-12   1-7-12   1-7-12   1-7-12   1-7-12   1-7-12   1-7-12   1-7-12   1-7-12   1-7-12   1-7-12   1-7-12   1-7-12   1-7-12   1-7-12   1-7-12   1-7-12   1-7-12   1-7-12   1-7-12   1-7-12   1-7-12   1-7-12   1-7-12   1-7-12   1-7-12   1-7-12   1-7-12   1-7-12   1-7-12   1-7-12   1-7-12   1-7-12   1-7-12   1-7-12   1-7-12   1-7-12   1-7-12   1-7-12   1-7-12   1-7-12   1-7-12   1-7-12   1-7-12   1-7-12   1-7-12   1-7-12   1-7-12   1-7-12   1-7-12   1-7-12   1-7-12   1-7-12   1-7-12   1-7-12   1-7-12   1-7-12   1-7-12   1-7-12   1-7-12   1-7-12   1-7-12   1-7-12   1-7-12   1-7-12   1-7-12   1-7-12   1-7-12   1-7-12   1-7-12   1-7-12   1-7-12   1-7-12   1-7-12   1-7-12   1-7-12   1-7-12   1-7-12   1-7-12   1-7-12   1-7-12   1-7-12   1-7-12   1-7-12   1-7-12   1-7-12   1-7-12   1-7-12   1-7-12   1-7-12   1-7-12   1-7-12   1-7-12   1-7-12   1-7-12   1-7-12   1-7-12   1-7-12   1-7-12   1-7-12   1-7-12   1-7-12   1-7-12   1-7-12   1-7-12   1-7-12   1-7-12   1-7-12   1-7-12   1-7-12   1-7-12   1-7-12   1-7-12   1-7-12   1-7-12   1-7-12   1-7-12   1-7-12   1-7-12   1-7-12   1-7-12   1-7-12   1-7-12   1-7-12   1-7-12   1-7-12   1-7-12   1-7-12   1-7-12   1-7-12   1-7-12   1-7-12   1-7-12   1-7-12   1-7-12   1-7-12   1-7-12   1-7-12   1-7-12   1-7-12   1-7-12   1-7-12   1-7-12   1-7-12   1-7-12   1-7-12   1-7-12   1-7-12   1-7-12   1-7-12   1-7-12   1-7-12   1-7-12   1-7-12   1-7-12   1-7-12   1-7-12   1-7-12   1-7-12   1-7-12   1-7-12   1-7-12   1-7-12   1-7-12   1-7-12   1-7-12   1-7-12   1-7-12   1-7-12   1-7-12   1-7-12   1-7-12   1-7-12   1-7-12   1-7-12   1-7-12   1-7-12   1-7-12   1-7-12   1-7-12   1-7-12   1-7-12   1-7-12   1-7-12   1-7-12   1-7-12   1-7-12   1-7-12   1-7-12   1-7-12   1-7-12   1-7-12   1-7-12   1-7-12   1-7-12   1-7-12   1-7-12   1-7-12   1-7-12   1-7-12   1-7-12   1-7-12   1-7-12   1-7-12   1-7-12   1-7-12   1-7-12   1-7-12   1-7-12   1-7-12   1-7-12   1-7-12   1-7-12   1-7-12   1-7-12   1-7-12   1-7-12   1-7-12   1-7-12   1-7-12   1-7-12   1-7-12   1-7-12   1-7-1	A.R. Kennedy 1973 7-4-1 5-0-1 2-3-0 0-1-0 4-2-1 t2nd Don Fambro	ough Liberty Bow
1909   5-50   1-7-12   1-7-12   1-7-12   1-7-12   1-7-12   1-7-12   1-7-12   1-7-12   1-7-12   1-7-12   1-7-12   1-7-12   1-7-12   1-7-12   1-7-12   1-7-12   1-7-12   1-7-12   1-7-12   1-7-12   1-7-12   1-7-12   1-7-12   1-7-12   1-7-12   1-7-12   1-7-12   1-7-12   1-7-12   1-7-12   1-7-12   1-7-12   1-7-12   1-7-12   1-7-12   1-7-12   1-7-12   1-7-12   1-7-12   1-7-12   1-7-12   1-7-12   1-7-12   1-7-12   1-7-12   1-7-12   1-7-12   1-7-12   1-7-12   1-7-12   1-7-12   1-7-12   1-7-12   1-7-12   1-7-12   1-7-12   1-7-12   1-7-12   1-7-12   1-7-12   1-7-12   1-7-12   1-7-12   1-7-12   1-7-12   1-7-12   1-7-12   1-7-12   1-7-12   1-7-12   1-7-12   1-7-12   1-7-12   1-7-12   1-7-12   1-7-12   1-7-12   1-7-12   1-7-12   1-7-12   1-7-12   1-7-12   1-7-12   1-7-12   1-7-12   1-7-12   1-7-12   1-7-12   1-7-12   1-7-12   1-7-12   1-7-12   1-7-12   1-7-12   1-7-12   1-7-12   1-7-12   1-7-12   1-7-12   1-7-12   1-7-12   1-7-12   1-7-12   1-7-12   1-7-12   1-7-12   1-7-12   1-7-12   1-7-12   1-7-12   1-7-12   1-7-12   1-7-12   1-7-12   1-7-12   1-7-12   1-7-12   1-7-12   1-7-12   1-7-12   1-7-12   1-7-12   1-7-12   1-7-12   1-7-12   1-7-12   1-7-12   1-7-12   1-7-12   1-7-12   1-7-12   1-7-12   1-7-12   1-7-12   1-7-12   1-7-12   1-7-12   1-7-12   1-7-12   1-7-12   1-7-12   1-7-12   1-7-12   1-7-12   1-7-12   1-7-12   1-7-12   1-7-12   1-7-12   1-7-12   1-7-12   1-7-12   1-7-12   1-7-12   1-7-12   1-7-12   1-7-12   1-7-12   1-7-12   1-7-12   1-7-12   1-7-12   1-7-12   1-7-12   1-7-12   1-7-12   1-7-12   1-7-12   1-7-12   1-7-12   1-7-12   1-7-12   1-7-12   1-7-12   1-7-12   1-7-12   1-7-12   1-7-12   1-7-12   1-7-12   1-7-12   1-7-12   1-7-12   1-7-12   1-7-12   1-7-12   1-7-12   1-7-12   1-7-12   1-7-12   1-7-12   1-7-12   1-7-12   1-7-12   1-7-12   1-7-12   1-7-12   1-7-12   1-7-12   1-7-12   1-7-12   1-7-12   1-7-12   1-7-12   1-7-12   1-7-12   1-7-12   1-7-12   1-7-12   1-7-12   1-7-12   1-7-12   1-7-12   1-7-12   1-7-12   1-7-12   1-7-12   1-7-12   1-7-12   1-7-12   1-7-12   1-7-12   1-7-12   1-7-12   1-7-12   1-7-1	19/4 4-7-0 2-3-0 2-4-0 1-6-0 t/th Don Fambro	ough
1975   1976   1976   1976   1976   1977   1976   1977   1977   1977   1977   1977   1977   1977   1977   1977   1977   1977   1977   1977   1977   1977   1977   1977   1977   1977   1977   1977   1977   1977   1977   1977   1977   1977   1977   1977   1977   1977   1977   1977   1977   1977   1977   1977   1977   1977   1977   1977   1977   1977   1977   1977   1977   1977   1977   1977   1977   1977   1977   1977   1977   1977   1977   1977   1977   1977   1977   1977   1977   1977   1977   1977   1977   1977   1977   1977   1977   1977   1977   1977   1977   1977   1977   1977   1977   1977   1977   1977   1977   1977   1977   1977   1977   1977   1977   1977   1977   1977   1977   1977   1977   1977   1977   1977   1977   1977   1977   1977   1977   1977   1977   1977   1977   1977   1977   1977   1977   1977   1977   1977   1977   1977   1977   1977   1977   1977   1977   1977   1977   1977   1977   1977   1977   1977   1977   1977   1977   1977   1977   1977   1977   1977   1977   1977   1977   1977   1977   1977   1977   1977   1977   1977   1977   1977   1977   1977   1977   1977   1977   1977   1977   1977   1977   1977   1977   1977   1977   1977   1977   1977   1977   1977   1977   1977   1977   1977   1977   1977   1977   1977   1977   1977   1977   1977   1977   1977   1977   1977   1977   1977   1977   1977   1977   1977   1977   1977   1977   1977   1977   1977   1977   1977   1977   1977   1977   1977   1977   1977   1977   1977   1977   1977   1977   1977   1977   1977   1977   1977   1977   1977   1977   1977   1977   1977   1977   1977   1977   1977   1977   1977   1977   1977   1977   1977   1977   1977   1977   1977   1977   1977   1977   1977   1977   1977   1977   1977   1977   1977   1977   1977   1977   1977   1977   1977   1977   1977   1977   1977   1977   1977   1977   1977   1977   1977   1977   1977   1977   1977   1977   1977   1977   1977   1977   1977   1977   1977   1977   1977   1977   1977   1977   1977   1977   1977   1977   1977   1977   1977   1977   1977   1977   1977	ETIC ASSOCIATION (1907-28) 19/5 /-5-0 3-5-0 4-1-0 0-1-0 4-5-0 4tn Bud Moore	200 ROW
908 9-0, 6-0 2-0, 1-0 6-0 4-0 1-0 1-0 4-0 1-0 1-0 4-0 1-0 1-0 1-0 1-0 1-0 1-0 1-0 1-0 1-0 1	CONF. FINISH COACH POSISEASON STORES STORES STORES	
999 8-7 \$-0 \$-0 \$-0 \$-10 \$-1-0 \$-1-0 \$-1-0 \$-1-0 \$-1-0 \$-1-0 \$-1-0 \$-1-0 \$-1-0 \$-1-0 \$-1-0 \$-1-0 \$-1-0 \$-1-0 \$-1-0 \$-1-0 \$-1-0 \$-1-0 \$-1-0 \$-1-0 \$-1-0 \$-1-0 \$-1-0 \$-1-0 \$-1-0 \$-1-0 \$-1-0 \$-1-0 \$-1-0 \$-1-0 \$-1-0 \$-1-0 \$-1-0 \$-1-0 \$-1-0 \$-1-0 \$-1-0 \$-1-0 \$-1-0 \$-1-0 \$-1-0 \$-1-0 \$-1-0 \$-1-0 \$-1-0 \$-1-0 \$-1-0 \$-1-0 \$-1-0 \$-1-0 \$-1-0 \$-1-0 \$-1-0 \$-1-0 \$-1-0 \$-1-0 \$-1-0 \$-1-0 \$-1-0 \$-1-0 \$-1-0 \$-1-0 \$-1-0 \$-1-0 \$-1-0 \$-1-0 \$-1-0 \$-1-0 \$-1-0 \$-1-0 \$-1-0 \$-1-0 \$-1-0 \$-1-0 \$-1-0 \$-1-0 \$-1-0 \$-1-0 \$-1-0 \$-1-0 \$-1-0 \$-1-0 \$-1-0 \$-1-0 \$-1-0 \$-1-0 \$-1-0 \$-1-0 \$-1-0 \$-1-0 \$-1-0 \$-1-0 \$-1-0 \$-1-0 \$-1-0 \$-1-0 \$-1-0 \$-1-0 \$-1-0 \$-1-0 \$-1-0 \$-1-0 \$-1-0 \$-1-0 \$-1-0 \$-1-0 \$-1-0 \$-1-0 \$-1-0 \$-1-0 \$-1-0 \$-1-0 \$-1-0 \$-1-0 \$-1-0 \$-1-0 \$-1-0 \$-1-0 \$-1-0 \$-1-0 \$-1-0 \$-1-0 \$-1-0 \$-1-0 \$-1-0 \$-1-0 \$-1-0 \$-1-0 \$-1-0 \$-1-0 \$-1-0 \$-1-0 \$-1-0 \$-1-0 \$-1-0 \$-1-0 \$-1-0 \$-1-0 \$-1-0 \$-1-0 \$-1-0 \$-1-0 \$-1-0 \$-1-0 \$-1-0 \$-1-0 \$-1-0 \$-1-0 \$-1-0 \$-1-0 \$-1-0 \$-1-0 \$-1-0 \$-1-0 \$-1-0 \$-1-0 \$-1-0 \$-1-0 \$-1-0 \$-1-0 \$-1-0 \$-1-0 \$-1-0 \$-1-0 \$-1-0 \$-1-0 \$-1-0 \$-1-0 \$-1-0 \$-1-0 \$-1-0 \$-1-0 \$-1-0 \$-1-0 \$-1-0 \$-1-0 \$-1-0 \$-1-0 \$-1-0 \$-1-0 \$-1-0 \$-1-0 \$-1-0 \$-1-0 \$-1-0 \$-1-0 \$-1-0 \$-1-0 \$-1-0 \$-1-0 \$-1-0 \$-1-0 \$-1-0 \$-1-0 \$-1-0 \$-1-0 \$-1-0 \$-1-0 \$-1-0 \$-1-0 \$-1-0 \$-1-0 \$-1-0 \$-1-0 \$-1-0 \$-1-0 \$-1-0 \$-1-0 \$-1-0 \$-1-0 \$-1-0 \$-1-0 \$-1-0 \$-1-0 \$-1-0 \$-1-0 \$-1-0 \$-1-0 \$-1-0 \$-1-0 \$-1-0 \$-1-0 \$-1-0 \$-1-0 \$-1-0 \$-1-0 \$-1-0 \$-1-0 \$-1-0 \$-1-0 \$-1-0 \$-1-0 \$-1-0 \$-1-0 \$-1-0 \$-1-0 \$-1-0 \$-1-0 \$-1-0 \$-1-0 \$-1-0 \$-1-0 \$-1-0 \$-1-0 \$-1-0 \$-1-0 \$-1-0 \$-1-0 \$-1-0 \$-1-0 \$-1-0 \$-1-0 \$-1-0 \$-1-0 \$-1-0 \$-1-0 \$-1-0 \$-1-0 \$-1-0 \$-1-0 \$-1-0 \$-1-0 \$-1-0 \$-1-0 \$-1-0 \$-1-0 \$-1-0 \$-1-0 \$-1-0 \$-1-0 \$-1-0 \$-1-0 \$-1-0 \$-1-0 \$-1-0 \$-1-0 \$-1-0 \$-1-0 \$-1-0 \$-1-0 \$-1-0 \$-1-0 \$-1-0 \$-1-0 \$-1-0 \$-1-0 \$-1-0 \$-1-0 \$-1-0 \$-1-0 \$-1-0 \$-1-0 \$-1-0 \$-1-0 \$-1-0 \$-1-0 \$-1-0 \$-1-0 \$-1-0 \$-1-0 \$-1-0 \$-1-0 \$-1-0 \$-1-0 \$-1-0 \$-1-0 \$-1-0 \$-1-0 \$-1-0 \$-1-0 \$-1-0 \$-1-0 \$-1-0 \$-1-0 \$-1-0 \$-1-0 \$-1-0 \$-1-0 \$-1-0 \$-1-0 \$-1-0 \$-1-0 \$-1-0 \$-1-0 \$-1-0 \$-1-0 \$-1-0 \$-1-0 \$-1-0 \$-1-0 \$-1-0 \$-1-0 \$-1-0 \$-1-0 \$-1-0 \$-1-0 \$-1-0	110 3id 7iii (cilicu)	
990 6-13 4-10 2-0 0-0 1-11 31 5th A.R. Kennedy 991 4-22 2-22 2-0 0-1 1-14 3th Don Familtonial 991 4-22 2-22 2-0 0-1 1-14 3th Don Familtonial 992 4-40 4-10 1-20 1-14 3th Don Familtonial 993 5-30 4-10 1-20 3-20 3th Arthur Mosse 1992 2-7-2 2-40 0-1-20 1-51 16th Don Familtonial 994 5-21 3-14 1-2 0 2-20 4th H. M. Wheaton 1994 5-21 3-14 1-2 0 2-20 4th H. M. Wheaton 1995 6-2-0 1-1-1 1-2 0- 3-10 1-2 0- 1-2 0- 1-2 0- 1-2 0- 1-2 0- 1-2 0- 1-2 0- 1-2 0- 1-2 0- 1-2 0- 1-2 0- 1-2 0- 1-2 0- 1-2 0- 1-2 0- 1-2 0- 1-2 0- 1-2 0- 1-2 0- 1-2 0- 1-2 0- 1-2 0- 1-2 0- 1-2 0- 1-2 0- 1-2 0- 1-2 0- 1-2 0- 1-2 0- 1-2 0- 1-2 0- 1-2 0- 1-2 0- 1-2 0- 1-2 0- 1-2 0- 1-2 0- 1-2 0- 1-2 0- 1-2 0- 1-2 0- 1-2 0- 1-2 0- 1-2 0- 1-2 0- 1-2 0- 1-2 0- 1-2 0- 1-2 0- 1-2 0- 1-2 0- 1-2 0- 1-2 0- 1-2 0- 1-2 0- 1-2 0- 1-2 0- 1-2 0- 1-2 0- 1-2 0- 1-2 0- 1-2 0- 1-2 0- 1-2 0- 1-2 0- 1-2 0- 1-2 0- 1-2 0- 1-2 0- 1-2 0- 1-2 0- 1-2 0- 1-2 0- 1-2 0- 1-2 0- 1-2 0- 1-2 0- 1-2 0- 1-2 0- 1-2 0- 1-2 0- 1-2 0- 1-2 0- 1-2 0- 1-2 0- 1-2 0- 1-2 0- 1-2 0- 1-2 0- 1-2 0- 1-2 0- 1-2 0- 1-2 0- 1-2 0- 1-2 0- 1-2 0- 1-2 0- 1-2 0- 1-2 0- 1-2 0- 1-2 0- 1-2 0- 1-2 0- 1-2 0- 1-2 0- 1-2 0- 1-2 0- 1-2 0- 1-2 0- 1-2 0- 1-2 0- 1-2 0- 1-2 0- 1-2 0- 1-2 0- 1-2 0- 1-2 0- 1-2 0- 1-2 0- 1-2 0- 1-2 0- 1-2 0- 1-2 0- 1-2 0- 1-2 0- 1-2 0- 1-2 0- 1-2 0- 1-2 0- 1-2 0- 1-2 0- 1-2 0- 1-2 0- 1-2 0- 1-2 0- 1-2 0- 1-2 0- 1-2 0- 1-2 0- 1-2 0- 1-2 0- 1-2 0- 1-2 0- 1-2 0- 1-2 0- 1-2 0- 1-2 0- 1-2 0- 1-2 0- 1-2 0- 1-2 0- 1-2 0- 1-2 0- 1-2 0- 1-2 0- 1-2 0- 1-2 0- 1-2 0- 1-2 0- 1-2 0- 1-2 0- 1-2 0- 1-2 0- 1-2 0- 1-2 0- 1-2 0- 1-2 0- 1-2 0- 1-2 0- 1-2 0- 1-2 0- 1-2 0- 1-2 0- 1-2 0- 1-2 0- 1-2 0- 1-2 0- 1-2 0- 1-2 0- 1-2 0- 1-2 0- 1-2 0- 1-2 0- 1-2 0- 1-2 0- 1-2 0- 1-2 0- 1-2 0- 1-2 0- 1-2 0- 1-2 0- 1-2 0- 1-2 0- 1-2 0- 1-2 0- 1-2 0- 1-2 0- 1-2 0- 1-2 0- 1-2 0- 1-2 0- 1-2 0- 1-2 0- 1-2 0- 1-2 0- 1-2 0- 1-2 0- 1-2 0- 1-2 0- 1-2 0- 1-2 0- 1-2 0- 1-2 0- 1-2 0- 1-2 0- 1-2 0- 1-2 0- 1-2 0- 1-2 0- 1-2 0- 1-2 0- 1-2 0- 1-2 0- 1-2 0- 1-2 0- 1-2 0- 1-2 0- 1-2 0- 1-2 0- 1-2 0- 1-2 0- 1-2 0- 1-2 0- 1-2 0- 1-	4 0 0 13t A.N. Kerinedy	
981 4-22 2-22 2-0-0 - 1-14 3rd Rajoh W Sherwin 981 64-0 64-0 2-2-0 0-10 4-30 50d Don Fambrough 982 2-4-2 0 3-2-0 - 1-54 16 Don Fambrough 983 5-2-0 3-4-0 10-0 - 3-2-0 3rd Arthur Mosse 983 4-6-1 3-5-0 13-10 - 2-5-0 16 Mise Gottfried 985 6-2-0 3-10 1-10 - 2-2-0 4 M 14. W Messe 1983 4-6-1 3-5-0 13-10 - 2-5-0 16 Mise Gottfried 985 6-2-0 3-10 1-10 - 3-3-0 2-0 1-10 18-0 18-0 18-0 18-0 18-0 18-0 18	Ji Zila 7 Michellicay	
992 4-0 4-0 4-0 0-3-0 - 1-2-0 5th Arthur Mosse 992 2-7-2 2-4-0 0-3-2-0 1-5-1 t6th Don Fambrough 993 5-3-0 4-10 12-0 - 3-0-0 3d Arthur Mosse 993 5-3-0 13-1 0-12-0 15th Mee Gottfried 994 5-2-1 3-1 12-0 - 2-0-0 4th H. W. Wheeloon 994 5-2-0 3-2-0 2-4-0 - 4-5-0 4th Mee Gottfried 994 5-2-1 3-1 12-0 - 3-10 2-0 4th H. W. Wheeloon 995 5-6-0 3-2-0 12-4-0 - 2-5-0 6th Mee Gottfried 995 5-2-0 3-1 12-0 - 3-10 2-0 4th Herman Olcot 1965 5-6-0 3-2-0 12-4-0 - 2-5-0 6th Mee Gottfried 996 4-3-3 2-1 12-0 - 3-10 2-0 4th Herman Olcot 1965 3-6-0 3-2-0 12-4-0 - 0-1 0-1 0- 3-10 2-0 4th Herman Olcot 1965 3-6-0 3-2-0 0-4-1 0-4-1 0-5-1 0-5-0 1-5-0 12-5 0-5-0 1-5-0 7th Gen Hasson 999 3-2-3 3-1 0-12-2 1-11 4th Leon McCarty 999 3-2-3 3-1 0-12-2 1-13-1 7th Potsy Clark 1999 6-1-0 1-2-0 3-2-0 15-0 15-0 15-0 15-0 15-0 15-0 15-0 15	1-1-1 3rd Ralph W. Sherwin 1981 8-4-0 6-1-0 2-2-0 0-1-0 4-3-0 t3rd Don Fambro	
993 5-3-0 4-10 12-20 32-0 3rd Arthur Mosse	1-2-0 5th Arthur Mosse 1982 2-7-2 2-4-0 0-3-2-0 1-5-1 t6th Don Fambro	
Section   Sect	3-2-0 3rd Arthur Mosse 1983 4-6-1 3-3-0 1-3-1-0 2-5-0 t6th Mike Gottfrie	
995 6-2-0 4-1-0 2-1-0 33-0 2nd Herman Olotot 988 5-9-0 3-2-0 Part 0 2-3-0 01 Piller Sulfinary 1996 6-2-0 4-1-0 2-1-0 32-0 15 h Herman Olotot 988 5-9-0 3-4-0 0-4-0 0-6-0 28 h Boot Dalesemite 1997 6-2-0 4-1-0 2-1-0 34-0 12 h Herman Olotot 988 5-9-0 3-4-0 0-4-0 0-6-0 7h Boot Vollesemite 1998 2-2-0 2-1-0 0-1-0 0-0-0 9-1 point 988 1-0 1-0 1-0 1-0 0-6-0 7h Boot Vollesemite 1998 2-2-0 1-1-0 1-0 1-0 0-0-0 19-1 point 988 1-0 1-0 1-0 1-0 1-0 7h Boot Vollesemite 1998 2-2-0 1-0 1-0 1-0 1-0 1-0 1-0 1-0 1-0 1-0 1	Z Z O 4til 11.11. Wiledtoll	
1997   6-2-0   4-10   24-0   -0-0-0   -0   -0   -0   -0   -0	310 Zild Heiman Ocott	
1988   1-0-0   1-5-0   0-5-0     1-6-0   7-   1-6-0   7-   1-6-0   1-6-0   1-6-0   1-6-0   1-6-0   1-6-0   1-6-0   1-6-0   1-6-0   1-6-0   1-6-0   1-6-0   1-6-0   1-6-0   1-6-0   1-6-0   1-6-0   1-6-0   1-6-0   1-6-0   1-6-0   1-6-0   1-6-0   1-6-0   1-6-0   1-6-0   1-6-0   1-6-0   1-6-0   1-6-0   1-6-0   1-6-0   1-6-0   1-6-0   1-6-0   1-6-0   1-6-0   1-6-0   1-6-0   1-6-0   1-6-0   1-6-0   1-6-0   1-6-0   1-6-0   1-6-0   1-6-0   1-6-0   1-6-0   1-6-0   1-6-0   1-6-0   1-6-0   1-6-0   1-6-0   1-6-0   1-6-0   1-6-0   1-6-0   1-6-0   1-6-0   1-6-0   1-6-0   1-6-0   1-6-0   1-6-0   1-6-0   1-6-0   1-6-0   1-6-0   1-6-0   1-6-0   1-6-0   1-6-0   1-6-0   1-6-0   1-6-0   1-6-0   1-6-0   1-6-0   1-6-0   1-6-0   1-6-0   1-6-0   1-6-0   1-6-0   1-6-0   1-6-0   1-6-0   1-6-0   1-6-0   1-6-0   1-6-0   1-6-0   1-6-0   1-6-0   1-6-0   1-6-0   1-6-0   1-6-0   1-6-0   1-6-0   1-6-0   1-6-0   1-6-0   1-6-0   1-6-0   1-6-0   1-6-0   1-6-0   1-6-0   1-6-0   1-6-0   1-6-0   1-6-0   1-6-0   1-6-0   1-6-0   1-6-0   1-6-0   1-6-0   1-6-0   1-6-0   1-6-0   1-6-0   1-6-0   1-6-0   1-6-0   1-6-0   1-6-0   1-6-0   1-6-0   1-6-0   1-6-0   1-6-0   1-6-0   1-6-0   1-6-0   1-6-0   1-6-0   1-6-0   1-6-0   1-6-0   1-6-0   1-6-0   1-6-0   1-6-0   1-6-0   1-6-0   1-6-0   1-6-0   1-6-0   1-6-0   1-6-0   1-6-0   1-6-0   1-6-0   1-6-0   1-6-0   1-6-0   1-6-0   1-6-0   1-6-0   1-6-0   1-6-0   1-6-0   1-6-0   1-6-0   1-6-0   1-6-0   1-6-0   1-6-0   1-6-0   1-6-0   1-6-0   1-6-0   1-6-0   1-6-0   1-6-0   1-6-0   1-6-0   1-6-0   1-6-0   1-6-0   1-6-0   1-6-0   1-6-0   1-6-0   1-6-0   1-6-0   1-6-0   1-6-0   1-6-0   1-6-0   1-6-0   1-6-0   1-6-0   1-6-0   1-6-0   1-6-0   1-6-0   1-6-0   1-6-0   1-6-0   1-6-0   1-6-0   1-6-0   1-6-0   1-6-0   1-6-0   1-6-0   1-6-0   1-6-0   1-6-0   1-6-0   1-6-0   1-6-0   1-6-0   1-6-0   1-6-0   1-6-0   1-6-0   1-6-0   1-6-0   1-6-0   1-6-0   1-6-0   1-6-0   1-6-0   1-6-0   1-6-0   1-6-0   1-6-0   1-6-0   1-6-0   1-6-0   1-6-0   1-6-0   1-6-0   1-6-0   1-6-0   1-6-0   1-6-0   1-6-0   1-6-0   1-6-0   1-6-0   1-6-0	121 July Herman Olcott	
1989   2-33   3-13   3-17   3-17   3-17   4-17   4-17   4-17   4-17   4-17   4-17   4-17   4-17   4-17   4-17   4-17   4-17   4-17   4-17   4-17   4-17   4-17   4-17   4-17   4-17   4-17   4-17   4-17   4-17   4-17   4-17   4-17   4-17   4-17   4-17   4-17   4-17   4-17   4-17   4-17   4-17   4-17   4-17   4-17   4-17   4-17   4-17   4-17   4-17   4-17   4-17   4-17   4-17   4-17   4-17   4-17   4-17   4-17   4-17   4-17   4-17   4-17   4-17   4-17   4-17   4-17   4-17   4-17   4-17   4-17   4-17   4-17   4-17   4-17   4-17   4-17   4-17   4-17   4-17   4-17   4-17   4-17   4-17   4-17   4-17   4-17   4-17   4-17   4-17   4-17   4-17   4-17   4-17   4-17   4-17   4-17   4-17   4-17   4-17   4-17   4-17   4-17   4-17   4-17   4-17   4-17   4-17   4-17   4-17   4-17   4-17   4-17   4-17   4-17   4-17   4-17   4-17   4-17   4-17   4-17   4-17   4-17   4-17   4-17   4-17   4-17   4-17   4-17   4-17   4-17   4-17   4-17   4-17   4-17   4-17   4-17   4-17   4-17   4-17   4-17   4-17   4-17   4-17   4-17   4-17   4-17   4-17   4-17   4-17   4-17   4-17   4-17   4-17   4-17   4-17   4-17   4-17   4-17   4-17   4-17   4-17   4-17   4-17   4-17   4-17   4-17   4-17   4-17   4-17   4-17   4-17   4-17   4-17   4-17   4-17   4-17   4-17   4-17   4-17   4-17   4-17   4-17   4-17   4-17   4-17   4-17   4-17   4-17   4-17   4-17   4-17   4-17   4-17   4-17   4-17   4-17   4-17   4-17   4-17   4-17   4-17   4-17   4-17   4-17   4-17   4-17   4-17   4-17   4-17   4-17   4-17   4-17   4-17   4-17   4-17   4-17   4-17   4-17   4-17   4-17   4-17   4-17   4-17   4-17   4-17   4-17   4-17   4-17   4-17   4-17   4-17   4-17   4-17   4-17   4-17   4-17   4-17   4-17   4-17   4-17   4-17   4-17   4-17   4-17   4-17   4-17   4-17   4-17   4-17   4-17   4-17   4-17   4-17   4-17   4-17   4-17   4-17   4-17   4-17   4-17   4-17   4-17   4-17   4-17   4-17   4-17   4-17   4-17   4-17   4-17   4-17   4-17   4-17   4-17   4-17   4-17   4-17   4-17   4-17   4-17   4-17   4-17   4-17   4-17   4-17   4-17   4-17   4-17   4-17   4-17   4-17	J10 tzita Ticinian otott	
1920   5-31   4-0-1   1-2-0	0-0-0 Jay bullu	
1921   4.3-0   2.1-0   2.2-0     3.3-0   5th   Potsy Clark   1992   8.4-0   4.2-0   3.2-0   1.0-0   4.3-0   3.6   Gien Mason   1902   5.4-1   3.1-0   0.3-1   1.3-1   1.7   1.7   1.7   1.7   1.7   1.7   1.7   1.7   1.7   1.7   1.7   1.7   1.7   1.7   1.7   1.7   1.7   1.7   1.7   1.7   1.7   1.7   1.7   1.7   1.7   1.7   1.7   1.7   1.7   1.7   1.7   1.7   1.7   1.7   1.7   1.7   1.7   1.7   1.7   1.7   1.7   1.7   1.7   1.7   1.7   1.7   1.7   1.7   1.7   1.7   1.7   1.7   1.7   1.7   1.7   1.7   1.7   1.7   1.7   1.7   1.7   1.7   1.7   1.7   1.7   1.7   1.7   1.7   1.7   1.7   1.7   1.7   1.7   1.7   1.7   1.7   1.7   1.7   1.7   1.7   1.7   1.7   1.7   1.7   1.7   1.7   1.7   1.7   1.7   1.7   1.7   1.7   1.7   1.7   1.7   1.7   1.7   1.7   1.7   1.7   1.7   1.7   1.7   1.7   1.7   1.7   1.7   1.7   1.7   1.7   1.7   1.7   1.7   1.7   1.7   1.7   1.7   1.7   1.7   1.7   1.7   1.7   1.7   1.7   1.7   1.7   1.7   1.7   1.7   1.7   1.7   1.7   1.7   1.7   1.7   1.7   1.7   1.7   1.7   1.7   1.7   1.7   1.7   1.7   1.7   1.7   1.7   1.7   1.7   1.7   1.7   1.7   1.7   1.7   1.7   1.7   1.7   1.7   1.7   1.7   1.7   1.7   1.7   1.7   1.7   1.7   1.7   1.7   1.7   1.7   1.7   1.7   1.7   1.7   1.7   1.7   1.7   1.7   1.7   1.7   1.7   1.7   1.7   1.7   1.7   1.7   1.7   1.7   1.7   1.7   1.7   1.7   1.7   1.7   1.7   1.7   1.7   1.7   1.7   1.7   1.7   1.7   1.7   1.7   1.7   1.7   1.7   1.7   1.7   1.7   1.7   1.7   1.7   1.7   1.7   1.7   1.7   1.7   1.7   1.7   1.7   1.7   1.7   1.7   1.7   1.7   1.7   1.7   1.7   1.7   1.7   1.7   1.7   1.7   1.7   1.7   1.7   1.7   1.7   1.7   1.7   1.7   1.7   1.7   1.7   1.7   1.7   1.7   1.7   1.7   1.7   1.7   1.7   1.7   1.7   1.7   1.7   1.7   1.7   1.7   1.7   1.7   1.7   1.7   1.7   1.7   1.7   1.7   1.7   1.7   1.7   1.7   1.7   1.7   1.7   1.7   1.7   1.7   1.7   1.7   1.7   1.7   1.7   1.7   1.7   1.7   1.7   1.7   1.7   1.7   1.7   1.7   1.7   1.7   1.7   1.7   1.7   1.7   1.7   1.7   1.7   1.7   1.7   1.7   1.7   1.7   1.7   1.7   1.7   1.7   1.7   1.7   1.	Til Hall Ecolificalty	
1922   3-4   3-1-0   0-3-1     1-3-1   17th   Potsy Clark   1992   3-7-0   4-2-0   1-2-0   1-0-0   1-3-0   3rd   Gler Mason   1926   3-5-0   3-3-0   3-2-0   1-0-0   3-4-0   5th   Gler Mason   1926   3-5-1   3-0   1-2-1   1-2-1   1-2-1   1-2-1   1-2-1   1-2-1   1-2-1   1-2-1   1-2-1   1-2-1   1-2-1   1-2-1   1-2-1   1-2-1   1-2-1   1-2-1   1-2-1   1-2-1   1-2-1   1-2-1   1-2-1   1-3-1   1-2-1   1-2-1   1-3-1   1-3-1   1-3-1   1-3-1   1-3-1   1-3-1   1-3-1   1-3-1   1-3-1   1-3-1   1-3-1   1-3-1   1-3-1   1-3-1   1-3-1   1-3-1   1-3-1   1-3-1   1-3-1   1-3-1   1-3-1   1-3-1   1-3-1   1-3-1   1-3-1   1-3-1   1-3-1   1-3-1   1-3-1   1-3-1   1-3-1   1-3-1   1-3-1   1-3-1   1-3-1   1-3-1   1-3-1   1-3-1   1-3-1   1-3-1   1-3-1   1-3-1   1-3-1   1-3-1   1-3-1   1-3-1   1-3-1   1-3-1   1-3-1   1-3-1   1-3-1   1-3-1   1-3-1   1-3-1   1-3-1   1-3-1   1-3-1   1-3-1   1-3-1   1-3-1   1-3-1   1-3-1   1-3-1   1-3-1   1-3-1   1-3-1   1-3-1   1-3-1   1-3-1   1-3-1   1-3-1   1-3-1   1-3-1   1-3-1   1-3-1   1-3-1   1-3-1   1-3-1   1-3-1   1-3-1   1-3-1   1-3-1   1-3-1   1-3-1   1-3-1   1-3-1   1-3-1   1-3-1   1-3-1   1-3-1   1-3-1   1-3-1   1-3-1   1-3-1   1-3-1   1-3-1   1-3-1   1-3-1   1-3-1   1-3-1   1-3-1   1-3-1   1-3-1   1-3-1   1-3-1   1-3-1   1-3-1   1-3-1   1-3-1   1-3-1   1-3-1   1-3-1   1-3-1   1-3-1   1-3-1   1-3-1   1-3-1   1-3-1   1-3-1   1-3-1   1-3-1   1-3-1   1-3-1   1-3-1   1-3-1   1-3-1   1-3-1   1-3-1   1-3-1   1-3-1   1-3-1   1-3-1   1-3-1   1-3-1   1-3-1   1-3-1   1-3-1   1-3-1   1-3-1   1-3-1   1-3-1   1-3-1   1-3-1   1-3-1   1-3-1   1-3-1   1-3-1   1-3-1   1-3-1   1-3-1   1-3-1   1-3-1   1-3-1   1-3-1   1-3-1   1-3-1   1-3-1   1-3-1   1-3-1   1-3-1   1-3-1   1-3-1   1-3-1   1-3-1   1-3-1   1-3-1   1-3-1   1-3-1   1-3-1   1-3-1   1-3-1   1-3-1   1-3-1   1-3-1   1-3-1   1-3-1   1-3-1   1-3-1   1-3-1   1-3-1   1-3-1   1-3-1   1-3-1   1-3-1   1-3-1   1-3-1   1-3-1   1-3-1   1-3-1   1-3-1   1-3-1   1-3-1   1-3-1   1-3-1   1-3-1   1-3-1   1-3-1   1-3-1   1-3-1   1-3-1   1-3-1   1-3-1   1-3-1   1-3-1   1-3	3-3-0 5th Potsy Clark 1991 6-5-0 4-2-0 2-3-0 3-4-0 5th Glen Mason	
1934   2-5   1-7   1-7   1-7   1-7   1-7   1-7   1-7   1-7   1-7   1-7   1-7   1-7   1-7   1-7   1-7   1-7   1-7   1-7   1-7   1-7   1-7   1-7   1-7   1-7   1-7   1-7   1-7   1-7   1-7   1-7   1-7   1-7   1-7   1-7   1-7   1-7   1-7   1-7   1-7   1-7   1-7   1-7   1-7   1-7   1-7   1-7   1-7   1-7   1-7   1-7   1-7   1-7   1-7   1-7   1-7   1-7   1-7   1-7   1-7   1-7   1-7   1-7   1-7   1-7   1-7   1-7   1-7   1-7   1-7   1-7   1-7   1-7   1-7   1-7   1-7   1-7   1-7   1-7   1-7   1-7   1-7   1-7   1-7   1-7   1-7   1-7   1-7   1-7   1-7   1-7   1-7   1-7   1-7   1-7   1-7   1-7   1-7   1-7   1-7   1-7   1-7   1-7   1-7   1-7   1-7   1-7   1-7   1-7   1-7   1-7   1-7   1-7   1-7   1-7   1-7   1-7   1-7   1-7   1-7   1-7   1-7   1-7   1-7   1-7   1-7   1-7   1-7   1-7   1-7   1-7   1-7   1-7   1-7   1-7   1-7   1-7   1-7   1-7   1-7   1-7   1-7   1-7   1-7   1-7   1-7   1-7   1-7   1-7   1-7   1-7   1-7   1-7   1-7   1-7   1-7   1-7   1-7   1-7   1-7   1-7   1-7   1-7   1-7   1-7   1-7   1-7   1-7   1-7   1-7   1-7   1-7   1-7   1-7   1-7   1-7   1-7   1-7   1-7   1-7   1-7   1-7   1-7   1-7   1-7   1-7   1-7   1-7   1-7   1-7   1-7   1-7   1-7   1-7   1-7   1-7   1-7   1-7   1-7   1-7   1-7   1-7   1-7   1-7   1-7   1-7   1-7   1-7   1-7   1-7   1-7   1-7   1-7   1-7   1-7   1-7   1-7   1-7   1-7   1-7   1-7   1-7   1-7   1-7   1-7   1-7   1-7   1-7   1-7   1-7   1-7   1-7   1-7   1-7   1-7   1-7   1-7   1-7   1-7   1-7   1-7   1-7   1-7   1-7   1-7   1-7   1-7   1-7   1-7   1-7   1-7   1-7   1-7   1-7   1-7   1-7   1-7   1-7   1-7   1-7   1-7   1-7   1-7   1-7   1-7   1-7   1-7   1-7   1-7   1-7   1-7   1-7   1-7   1-7   1-7   1-7   1-7   1-7   1-7   1-7   1-7   1-7   1-7   1-7   1-7   1-7   1-7   1-7   1-7   1-7   1-7   1-7   1-7   1-7   1-7   1-7   1-7   1-7   1-7   1-7   1-7   1-7   1-7   1-7   1-7   1-7   1-7   1-7   1-7   1-7   1-7   1-7   1-7   1-7   1-7   1-7   1-7   1-7   1-7   1-7   1-7   1-7   1-7   1-7   1-7   1-7   1-7   1-7   1-7   1-7   1-7   1-7   1-7   1-7   1-7   1-7   1-7   1-7   1-7   1-7	1-3-1 t7th Potsy Clark 1992 8-4-0 4-2-0 3-2-0 1-0-0 4-3-0 3rd Glen Mason	
Policy Clark   Poli	5 0 5 tist Fotsy Clark	
1925   2-5   2-7   0 -3   - 2-5   1 th	Z-4-1 (/til Fotsy Clark	
Section   Sect	2-5-1 t8th Potsy Clark 1995 10-2-0 5-1-0 5-1-0 2-0-0 5-2-0 12110 GIEII Masoii	n Aloha Bow
BIG SIX CONFERENCE (1929-47)   1-2-1   1-2-1   1-2-1   1-2-1   1-2-1   1-2-1   1-2-1   1-2-1   1-2-1   1-2-1   1-2-1   1-2-1   1-2-1   1-2-1   1-2-1   1-2-1   1-2-1   1-2-1   1-2-1   1-2-1   1-2-1   1-2-1   1-2-1   1-2-1   1-2-1   1-2-1   1-2-1   1-2-1   1-2-1   1-2-1   1-2-1   1-2-1   1-2-1   1-2-1   1-2-1   1-2-1   1-2-1   1-2-1   1-2-1   1-2-1   1-2-1   1-2-1   1-2-1   1-2-1   1-2-1   1-2-1   1-2-1   1-2-1   1-2-1   1-2-1   1-2-1   1-2-1   1-2-1   1-2-1   1-2-1   1-2-1   1-2-1   1-2-1   1-2-1   1-2-1   1-2-1   1-2-1   1-2-1   1-2-1   1-2-1   1-2-1   1-2-1   1-2-1   1-2-1   1-2-1   1-2-1   1-2-1   1-2-1   1-2-1   1-2-1   1-2-1   1-2-1   1-2-1   1-2-1   1-2-1   1-2-1   1-2-1   1-2-1   1-2-1   1-2-1   1-2-1   1-2-1   1-2-1   1-2-1   1-2-1   1-2-1   1-2-1   1-2-1   1-2-1   1-2-1   1-2-1   1-2-1   1-2-1   1-2-1   1-2-1   1-2-1   1-2-1   1-2-1   1-2-1   1-2-1   1-2-1   1-2-1   1-2-1   1-2-1   1-2-1   1-2-1   1-2-1   1-2-1   1-2-1   1-2-1   1-2-1   1-2-1   1-2-1   1-2-1   1-2-1   1-2-1   1-2-1   1-2-1   1-2-1   1-2-1   1-2-1   1-2-1   1-2-1   1-2-1   1-2-1   1-2-1   1-2-1   1-2-1   1-2-1   1-2-1   1-2-1   1-2-1   1-2-1   1-2-1   1-2-1   1-2-1   1-2-1   1-2-1   1-2-1   1-2-1   1-2-1   1-2-1   1-2-1   1-2-1   1-2-1   1-2-1   1-2-1   1-2-1   1-2-1   1-2-1   1-2-1   1-2-1   1-2-1   1-2-1   1-2-1   1-2-1   1-2-1   1-2-1   1-2-1   1-2-1   1-2-1   1-2-1   1-2-1   1-2-1   1-2-1   1-2-1   1-2-1   1-2-1   1-2-1   1-2-1   1-2-1   1-2-1   1-2-1   1-2-1   1-2-1   1-2-1   1-2-1   1-2-1   1-2-1   1-2-1   1-2-1   1-2-1   1-2-1   1-2-1   1-2-1   1-2-1   1-2-1   1-2-1   1-2-1   1-2-1   1-2-1   1-2-1   1-2-1   1-2-1   1-2-1   1-2-1   1-2-1   1-2-1   1-2-1   1-2-1   1-2-1   1-2-1   1-2-1   1-2-1   1-2-1   1-2-1   1-2-1   1-2-1   1-2-1   1-2-1   1-2-1   1-2-1   1-2-1   1-2-1   1-2-1   1-2-1   1-2-1   1-2-1   1-2-1   1-2-1   1-2-1   1-2-1   1-2-1   1-2-1   1-2-1   1-2-1   1-2-1   1-2-1   1-2-1   1-2-1   1-2-1   1-2-1   1-2-1   1-2-1   1-2-1   1-2-1   1-2-1   1-2-1   1-2-1   1-2-1   1-2-1   1-2-1   1-2-1   1-2-1   1-2-1   1-2-1   1-2-1		
Section   Sect	1-7-1 5th Rill Hargies TEAR OFFICE HOTE ANAL RESTREE CONT. TRUST COACH	POSTSEASON
BIG SIX CONFERENCE (1929-47)  YEARA OVERALH HOME MAY NEUTRAL CONE. FINISH COACH POSTSEASON 1999 4-7-0 3-3-0 1-4-0 - 1-7-0 5th North Terry Allen 1999 4-7-0 3-3-0 1-4-0 - 2-6-0 5th North Terry Allen 1993 6-2-0 2-1-0 4-1-0 - 4-1-0 1st Bill Hargiss 2000 4-7-0 3-3-0 1-4-0 - 2-6-0 5th North Terry Allen 1993 5-5-0 3-3-0 2-2-0 - 1-3-0 4th Bill Hargiss 2001 3-8-0 2-5-0 1-3-0 - 1-7-0 6th North Terry Allen 1993 5-5-0 3-3-0 2-2-0 - 3-2-0 2nd Bill Hargiss 2001 3-8-0 2-5-0 1-3-0 - 1-7-0 6th North Terry Allen 1993 5-5-1 3-3-0 2-2-0 - 3-2-0 2nd Bill Hargiss (agenes) 1-2), Ad Lindsey 2003 6-7-0 5-2-0 1-3-0 - 1-7-0 6th North Mark Mangin 1935 5-3-1 3-10 2-2-1 1-2-2 4th Ad Lindsey 2003 6-7-0 5-2-0 1-3-0 1-0-0 3-5-0 4th North Mark Mangin 1936 1-6-1 1-3-1 0-3-0 - 0-5-0 6th Ad Lindsey 2006 6-6-0 5-2-0 1-3-0 1-0 3-5-0 3th North Mark Mangin 1936 1-6-1 1-3-1 0-3-0 - 0-5-0 6th Ad Lindsey 2006 6-6-0 5-2-0 1-3-0 1-0 7-1-0 1st North Mark Mangin 1938 3-6-0 2-2-0 1-4-0 - 1-4-0 6th Ad Lindsey 2008 8-5-0 5-2-0 1-3-0 2-0 4-4-0 3rd North Mark Mangin 1939 3-6-0 1-3-0 1-3-0 - 1-4-0 6th Ad Lindsey 2008 8-5-0 5-2-0 1-3-0 2-0 1-0 7-0 6th North Mark Mangin 1939 3-6-0 1-3-0 1-3-0 - 0-5-0 6th Ad Lindsey 2009 8-5-0 1-3-0 1-0 1-0 7-0 6th North Mark Mangin 1939 3-6-0 1-3-0 1-3-0 - 0-5-0 6th Ad Lindsey 2009 8-5-0 1-3-0 1-0 1-0 7-0 6th North Mark Mangin 1939 3-6-0 1-3-0 1-3-0 - 1-4-0 1-4-0 6th Ad Lindsey 2009 8-5-0 1-3-0 1-0 1-0 1-0 7-0 6th North Mark Mangin 1939 3-6-0 1-3-0 1-3-0 1-3-0 1-3-0 1-3-0 1-3-0 1-3-0 1-3-0 1-3-0 1-3-0 1-3-0 1-3-0 1-3-0 1-3-0 1-3-0 1-3-0 1-3-0 1-3-0 1-3-0 1-3-0 1-3-0 1-3-0 1-3-0 1-3-0 1-3-0 1-3-0 1-3-0 1-3-0 1-3-0 1-3-0 1-3-0 1-3-0 1-3-0 1-3-0 1-3-0 1-3-0 1-3-0 1-3-0 1-3-0 1-3-0 1-3-0 1-3-0 1-3-0 1-3-0 1-3-0 1-3-0 1-3-0 1-3-0 1-3-0 1-3-0 1-3-0 1-3-0 1-3-0 1-3-0 1-3-0 1-3-0 1-3-0 1-3-0 1-3-0 1-3-0 1-3-0 1-3-0 1-3-0 1-3-0 1-3-0 1-3-0 1-3-0 1-3-0 1-3-0 1-3-0 1-3-0 1-3-0 1-3-0 1-3-0 1-3-0 1-3-0 1-3-0 1-3-0 1-3-0 1-3-0 1-3-0 1-3-0 1-3-0 1-3-0 1-3-0 1-3-0 1-3-0 1-3-0 1-3-0 1-3-0 1-3-0 1-3-0 1-3-0 1-3-0 1-3-0 1-3-0 1-3-0 1-3-0 1-3-0 1-3-0 1		
VEAR   OVERALL HOME   AWAY   NEUTRAL CONF   FINISH   COACH   POSTSEASON   1999   5-7.0   5-2.0   0-5.0   -3.5-0   4th North Terry Allein   1990   4-4.0   2-2-0   2-2.0   -2.3-0   5th   Bill Hargiss   2001   4-7.0   3.5-0   1-4.0   -2.6-0   5th North Terry Allein   2000   4-7.0   3.5-0   1-4.0   -2.6-0   5th North Terry Allein   2000   4-7.0   3.5-0   1-4.0   -2.6-0   5th North Terry Allein   2000   4-7.0   3.5-0   1-4.0   -2.6-0   5th North Terry Allein   2000   4-7.0   3.5-0   1-4.0   -2.6-0   5th North Terry Allein   2000   2-10-0   1-5-0   1-5-0   -3.5-0   3th North Mark Mangin   2000   3-0   5-0.0   -3.5-0   2-0   2-10   4th   3th Hargiss   2001   3-6-0   1-5-0   1-5-0   -3.5-0   3th North Mark Mangin   2000   3-0   5-0.0   -3.5-0   3-5-0   3-5-0   3-5-0   3-5-0   3-5-0   3-5-0   3-5-0   3-5-0   3-5-0   3-5-0   3-5-0   3-5-0   3-5-0   3-5-0   3-5-0   3-5-0   3-5-0   3-5-0   3-5-0   3-5-0   3-5-0   3-5-0   3-5-0   3-5-0   3-5-0   3-5-0   3-5-0   3-5-0   3-5-0   3-5-0   3-5-0   3-5-0   3-5-0   3-5-0   3-5-0   3-5-0   3-5-0   3-5-0   3-5-0   3-5-0   3-5-0   3-5-0   3-5-0   3-5-0   3-5-0   3-5-0   3-5-0   3-5-0   3-5-0   3-5-0   3-5-0   3-5-0   3-5-0   3-5-0   3-5-0   3-5-0   3-5-0   3-5-0   3-5-0   3-5-0   3-5-0   3-5-0   3-5-0   3-5-0   3-5-0   3-5-0   3-5-0   3-5-0   3-5-0   3-5-0   3-5-0   3-5-0   3-5-0   3-5-0   3-5-0   3-5-0   3-5-0   3-5-0   3-5-0   3-5-0   3-5-0   3-5-0   3-5-0   3-5-0   3-5-0   3-5-0   3-5-0   3-5-0   3-5-0   3-5-0   3-5-0   3-5-0   3-5-0   3-5-0   3-5-0   3-5-0   3-5-0   3-5-0   3-5-0   3-5-0   3-5-0   3-5-0   3-5-0   3-5-0   3-5-0   3-5-0   3-5-0   3-5-0   3-5-0   3-5-0   3-5-0   3-5-0   3-5-0   3-5-0   3-5-0   3-5-0   3-5-0   3-5-0   3-5-0   3-5-0   3-5-0   3-5-0   3-5-0   3-5-0   3-5-0   3-5-0   3-5-0   3-5-0   3-5-0   3-5-0   3-5-0   3-5-0   3-5-0   3-5-0   3-5-0   3-5-0   3-5-0   3-5-0   3-5-0   3-5-0   3-5-0   3-5-0   3-5-0   3-5-0   3-5-0   3-5-0   3-5-0   3-5-0   3-5-0   3-5-0   3-5-0   3-5-0   3-5-0   3-5-0   3-5-0   3-5-0   3-5-0   3-5-0   3-5-0   3-5-0   3-5-0   3-5-0   3		
1929   4-4-0   2-2-0   2-2-0   - 2-3-0   5th   Bill Hargiss   2000   47-0   3-3-0   1-4-0   - 2-6-0   5th North   Terry Allen (1931)   5-5-0   3-3-0   2-2-0   - 1-7-0   6th North   Terry Allen (1931)   5-5-0   3-3-0   2-2-0   - 1-7-0   6th North   Terry Allen (1931)   5-5-0   3-3-0   2-2-0   - 1-7-0   6th North   Terry Allen (1931)   5-5-0   3-3-0   2-2-0   - 1-7-0   6th North   Terry Allen (1931)   5-5-0   3-3-0   2-2-0   - 1-7-0   6th North   Mark Mangin   1932   5-3-0   0-3-0   5-0   - 3-2-0   2th   Ad Lindsey   2002   2-10-0   1-5-0   1-5-0   - 0-8-0   6th North   Mark Mangin   1933   5-4-1   2-3-1   - 2-2-1   3th   Ad Lindsey   2005   7-5-0   6-0-0   0-4-0   - 2-6-0   5th North   Mark Mangin   1935   4-4-1   2-1-1   2-3-0   - 2-2-1   3th   Ad Lindsey   2005   7-5-0   6-0-0   0-4-0   - 3-5-0   4th North   Mark Mangin   1935   4-4-1   2-1-1   2-3-0   - 2-2-1   3th   Ad Lindsey   2006   6-6-0   5-2-0   1-4-0   - 3-5-0   4th North   Mark Mangin   1935   4-4-1   1-3-1   3-3-0   - 0-5-0   6th   Ad Lindsey   2007   2-1-0   7-0-0   4-0-0   1-0   3-5-0   4th North   Mark Mangin   1938   3-6-0   2-2-0   1-4-0   - 1-4-0   6th   Ad Lindsey   2007   2-1-0   7-0-0   4-0-0   1-0   3-5-0   4th North   Mark Mangin   1939   2-6-0   2-2-0   1-4-0   - 1-4-0   6th   Ad Lindsey   2008   8-5-0   5-2-0   1-4-0   - 1-0   1-7-0   6th North   Mark Mangin   1939   2-6-0   2-2-0   1-4-0   - 1-4-0   6th   Ad Lindsey   2009   5-7-0   4-2-0   1-4-0   0-1-0   1-7-0   6th North   Mark Mangin   1939   2-6-0   2-2-0   1-4-0   - 1-4-0   6th   Ad Lindsey   2009   5-7-0   4-2-0   1-4-0   0-1-0   1-7-0   6th North   Mark Mangin   1939   2-6-0   2-2-0   1-4-0   - 1-4-0   6th   Ad Lindsey   2009   5-7-0   4-2-0   1-4-0   0-1-0   1-7-0   6th North   Mark Mangin   1939   2-6-0   2-2-0   1-3-0   2-3-0   4th   Gwinn Henry   2010   2-1-0   2-4-0   0-5-0   0-1-0   0-9-0   10th   Turner Gill   1940   2-7-0   2-2-0   0-5-0   - 0-5-0   6th   Gwinn Henry   2010   2-1-0   2-4-0   0-5-0   0-1-0   0-9-0   10th   Turner Gill   1944   3-6-1   3-1-0   3-3-0   3	COME FINICII COACII DOCTCEACON	
930 6-2-0 2-1-0 4-1-0 - 4-1-0 1st Bill Hargiss 200 3-8-0 2-5-0 1-3-0 - 1-7-0 6th North Park Mangin 932 5-3-0 0-3-0 5-0-0 - 3-2-0 2nd Bill Hargiss (games 1-2), Ad Lindsey 2003 6-7-0 5-2-0 1-3-0 0-5-0 6th North Mark Mangin 933 5-4-1 3-1-0 2-3-1 - 2-3-0 4th Ad Lindsey 2003 6-7-0 5-2-0 1-4-0 0-1-0 3-5-0 4th North Mark Mangin 935 5-4-1 3-1-0 2-3-1 - 1-2-2 4th Ad Lindsey 2005 7-5-0 6-0-0 0-4-0 1-1-0 3-5-0 4th North Mark Mangin 935 5-4-1 3-1-0 2-3-1 - 1-2-2 4th Ad Lindsey 2006 6-6-0 5-2-0 1-4-0 - 2-6-0 5th North Mark Mangin 935 1-4-1 1-1 2-3-0 - 2-2-1 3rd Ad Lindsey 2006 6-6-0 5-2-0 1-4-0 - 3-5-0 4th North Mark Mangin 936 1-6-1 1-3-1 0-3-0 - 0-5-0 6th Ad Lindsey 2006 6-6-0 5-2-0 1-4-0 - 3-5-0 4th North Mark Mangin 937 3-4-2 1-1-1 2-3-1 - 2-1-2 3rd Ad Lindsey 2006 6-6-0 5-2-0 1-4-0 1-1-0 7-1-0 1st North Mark Mangin 937 3-4-2 1-1-1 2-3-1 - 2-1-2 3rd Ad Lindsey 2008 8-5-0 5-2-0 1-3-0 2-0-0 4-0-0 1-1-0 7-1-0 1st North Mark Mangin 938 3-6-0 2-2-0 1-4-0 - 1-4-0 6th Ad Lindsey 2009 5-7-0 4-2-0 1-4-0 0-1-0 7-1-0 1st North Mark Mangin 939 2-6-0 1-3-0 1-3-0 1-3-0 1-4-0 1-4-0 6th Ad Lindsey 2009 5-7-0 4-2-0 1-4-0 0-1-0 1-7-0 6th North Invertigation 1939 2-6-0 1-3-0 1-3-0 1-3-0 1-4-0 1-4-0 1-4-0 1-4-0 1-4-0 1-4-0 1-4-0 1-4-0 1-4-0 1-4-0 1-4-0 1-4-0 1-4-0 1-4-0 1-4-0 1-4-0 1-4-0 1-4-0 1-4-0 1-4-0 1-4-0 1-4-0 1-4-0 1-4-0 1-4-0 1-4-0 1-4-0 1-4-0 1-4-0 1-4-0 1-4-0 1-4-0 1-4-0 1-4-0 1-4-0 1-4-0 1-4-0 1-4-0 1-4-0 1-4-0 1-4-0 1-4-0 1-4-0 1-4-0 1-4-0 1-4-0 1-4-0 1-4-0 1-4-0 1-4-0 1-4-0 1-4-0 1-4-0 1-4-0 1-4-0 1-4-0 1-4-0 1-4-0 1-4-0 1-4-0 1-4-0 1-4-0 1-4-0 1-4-0 1-4-0 1-4-0 1-4-0 1-4-0 1-4-0 1-4-0 1-4-0 1-4-0 1-4-0 1-4-0 1-4-0 1-4-0 1-4-0 1-4-0 1-4-0 1-4-0 1-4-0 1-4-0 1-4-0 1-4-0 1-4-0 1-4-0 1-4-0 1-4-0 1-4-0 1-4-0 1-4-0 1-4-0 1-4-0 1-4-0 1-4-0 1-4-0 1-4-0 1-4-0 1-4-0 1-4-0 1-4-0 1-4-0 1-4-0 1-4-0 1-4-0 1-4-0 1-4-0 1-4-0 1-4-0 1-4-0 1-4-0 1-4-0 1-4-0 1-4-0 1-4-0 1-4-0 1-4-0 1-4-0 1-4-0 1-4-0 1-4-0 1-4-0 1-4-0 1-4-0 1-4-0 1-4-0 1-4-0 1-4-0 1-4-0 1-4-0 1-4-0 1-4-0 1-4-0 1-4-0 1-4-0 1-4-0 1-4-0 1-4-0 1-4-0 1-4-0 1-4-0 1-4-0 1-4-0 1-4-0 1-4-	1999 970 920 030 STO STO HITNOITI TETTY AIRCI	
931 5-9-0 3-5-0 2-20 - 1-5-0 4th Bill Hargiss (games 1-2), Ad Lindsey 2003 6-7-0 5-2-0 1-4-0 0-1-0 3-5-0 4th North Mark Mangin 932 5-3-0 3-3-0 5-0-0 - 3-2-0 2-3 0 4th Ad Lindsey 2004 4-7-0 3-3-0 1-4-0 - 2-6-0 5th North Mark Mangin 935 5-4-1 31-0 2-3-1 - 1-2-2 4th Ad Lindsey 2004 4-7-0 3-3-0 1-4-0 - 2-6-0 5th North Mark Mangin 935 1-4-1 1-2 3-5-0 - 2-2-1 3rd Ad Lindsey 2005 7-5-0 6-0-0 0-4-0 1-1-0 3-5-0 5th North Mark Mangin 936 1-6-1 1-3-1 0-3-0 - 0-5-0 6th Ad Lindsey 2006 6-6-0 5-2-0 1-4-0 - 3-5-0 4th North Mark Mangin 936 1-6-1 1-3-1 0-3-0 - 0-5-0 6th Ad Lindsey 2007 12-1-0 7-0-0 4-0-0 1-1-0 7-1-0 1st North Mark Mangin 937 3-4-2 1-1-1 2-3-0 - 2-1-2 3rd Ad Lindsey 2008 8-5-0 5-2-0 1-4-0 - 1-1-0 7-1-0 1st North Mark Mangin 938 3-6-0 2-2-0 1-4-0 - 1-4-0 6th Ad Lindsey 2008 8-5-0 5-2-0 1-4-0 0-1-1-0 7-1-0 1st North Mark Mangin 939 2-6-0 1-3-0 1-3-0 1-4-0 - 1-4-0 6th Ad Lindsey 2009 5-7-0 4-2-0 1-4-0 0-1-1-0 7-1-0 1st North Mark Mangin 939 2-6-0 1-3-0 1-3-0 1-3-0 1-4-0 1-4-0 1-4-0 1-4-0 1-4-0 1-1-0 1-7-0 6th North Mark Mangin 939 2-6-0 1-3-0 1-3-0 1-3-0 1-4-0 1-4-0 1-4-0 1-4-0 1-4-0 1-4-0 1-4-0 1-4-0 1-4-0 1-4-0 1-4-0 1-4-0 1-4-0 1-4-0 1-4-0 1-4-0 1-4-0 1-4-0 1-4-0 1-4-0 1-4-0 1-4-0 1-4-0 1-4-0 1-4-0 1-4-0 1-4-0 1-4-0 1-4-0 1-4-0 1-4-0 1-4-0 1-4-0 1-4-0 1-4-0 1-4-0 1-4-0 1-4-0 1-4-0 1-4-0 1-4-0 1-4-0 1-4-0 1-4-0 1-4-0 1-4-0 1-4-0 1-4-0 1-4-0 1-4-0 1-4-0 1-4-0 1-4-0 1-4-0 1-4-0 1-4-0 1-4-0 1-4-0 1-4-0 1-4-0 1-4-0 1-4-0 1-4-0 1-4-0 1-4-0 1-4-0 1-4-0 1-4-0 1-4-0 1-4-0 1-4-0 1-4-0 1-4-0 1-4-0 1-4-0 1-4-0 1-4-0 1-4-0 1-4-0 1-4-0 1-4-0 1-4-0 1-4-0 1-4-0 1-4-0 1-4-0 1-4-0 1-4-0 1-4-0 1-4-0 1-4-0 1-4-0 1-4-0 1-4-0 1-4-0 1-4-0 1-4-0 1-4-0 1-4-0 1-4-0 1-4-0 1-4-0 1-4-0 1-4-0 1-4-0 1-4-0 1-4-0 1-4-0 1-4-0 1-4-0 1-4-0 1-4-0 1-4-0 1-4-0 1-4-0 1-4-0 1-4-0 1-4-0 1-4-0 1-4-0 1-4-0 1-4-0 1-4-0 1-4-0 1-4-0 1-4-0 1-4-0 1-4-0 1-4-0 1-4-0 1-4-0 1-4-0 1-4-0 1-4-0 1-4-0 1-4-0 1-4-0 1-4-0 1-4-0 1-4-0 1-4-0 1-4-0 1-4-0 1-4-0 1-4-0 1-4-0 1-4-0 1-4-0 1-4-0 1-4-0 1-4-0 1-4-0 1-4-0 1-4-0 1-4-0 1-4-0 1-4-0 1-4-0 1-4-0 1-4-0 1-4-0 1-4-0 1-4-0 1	4-1-0 1st Bill Hargiss 2001 3-8-0 2-5-0 1-3-0 1-7-0 6th North Terry Aller	
932 5-3-0 0-3-0 5-0-0 32-0 4th Ad Lindsey 2004 47-0 33-0 14-0 2-6-0 5th North Mark Mangin 934 3-4-3 1-2-2 2-2-1 12-2 4th Ad Lindsey 2005 75-0 6-0-0 0-4-0 1-1-0 3-5-0 5th North Mark Mangin 935 4-4-1 2-1-1 2-3-0 2-2-1 3rd Ad Lindsey 2005 75-0 6-0-0 0-4-0 1-1-0 3-5-0 5th North Mark Mangin 935 4-4-1 2-1-1 2-3-0 2-2-1 3rd Ad Lindsey 2005 75-0 6-0-0 0-4-0 1-1-0 3-5-0 5th North Mark Mangin 935 1-6-1 1-3-1 0-3-0 0-5-0 6th Ad Lindsey 2006 6-6-0 5-2-0 1-4-0 3-5-0 4th North Mark Mangin 937 3-4-2 1-1-1 2-3-1 2-1-2 3rd Ad Lindsey 2008 8-5-0 5-2-0 1-3-0 2-0-0 4-4-0 3rd North Mark Mangin 937 3-4-2 1-1-1 2-3-1 2-1-2 3rd Ad Lindsey 2008 8-5-0 5-2-0 1-3-0 2-0-0 4-4-0 3rd North Mark Mangin 938 3-6-0 2-2-0 1-4-0 1-4-0 6th Ad Lindsey 2008 8-5-0 5-2-0 1-3-0 2-0-0 4-4-0 3rd North Mark Mangin 939 2-6-0 1-3-0 1-3-0 1-4-0 6th North Mark Mangin 939 2-6-0 1-3-0 1-3-0 1-4-0 6th Ad Lindsey 2009 5-7-0 4-2-0 1-3-0 2-0-0 4-4-0 3rd North Mark Mangin 939 2-6-0 1-3-0 1-3-0 1-4-0 6th North Mark Mangin 939 2-6-0 1-3-0 1-3-0 1-4-0 6th North Mark Mangin 939 2-6-0 1-3-0 1-3-0 1-4-0 6th North Mark Mangin 939 2-6-0 1-3-0 1-3-0 1-4-0 6th North Mark Mangin 939 2-6-0 1-3-0 1-3-0 1-4-0 6th North Mark Mangin 939 2-6-0 1-3-0 1-3-0 1-4-0 6th North Mark Mangin 939 2-6-0 1-3-0 1-3-0 1-4-0 6th North Mark Mangin 939 2-8-0 1-3-0 1-3-0 1-4-0 6th North Mark Mangin 939 2-8-0 1-3-0 1-3-0 1-4-0 6th North Mark Mangin 939 2-8-0 1-3-0 1-3-0 1-4-0 6th Mark Mangin 939 2-8-0 1-3-0 1-3-0 1-4-0 6th Mark Mangin 939 2-8-0 1-3-0 1-3-0 1-1-0 1-3-0 6th North Mark Mangin 939 2-3-0 1-3-0 1-3-0 1-3-0 1-3-0 1-3-0 1-3-0 1-3-0 1-3-0 1-3-0 1-3-0 1-3-0 1-3-0 1-3-0 1-3-0 1-3-0 1-3-0 1-3-0 1-3-0 1-3-0 1-3-0 1-3-0 1-3-0 1-3-0 1-3-0 1-3-0 1-3-0 1-3-0 1-3-0 1-3-0 1-3-0 1-3-0 1-3-0 1-3-0 1-3-0 1-3-0 1-3-0 1-3-0 1-3-0 1-3-0 1-3-0 1-3-0 1-3-0 1-3-0 1-3-0 1-3-0 1-3-0 1-3-0 1-3-0 1-3-0 1-3-0 1-3-0 1-3-0 1-3-0 1-3-0 1-3-0 1-3-0 1-3-0 1-3-0 1-3-0 1-3-0 1-3-0 1-3-0 1-3-0 1-3-0 1-3-0 1-3-0 1-3-0 1-3-0 1-3-0 1-3-0 1-3-0 1-3-0 1-3-0 1-3-0	1-3-0 4th Bill Hargiss 2002 2-10-0 1-5-0 1-5-0 0-8-0 6th North Mark Mane	ngino
935 5-4-1 5-1-0 2-5-1 - 2-5-0 4th Ad Lindsey 2004 4-7-0 3-3-0 1-4-0 - 2-6-0 5th North Mark Mangin 935 4-4-1 12-1 2-3-0 - 2-2-1 3rd Ad Lindsey 2005 7-5-0 6-0-0 0-4-0 1-1-0 3-5-0 5th North Mark Mangin 936 1-6-1 1-3-1 0-3-0 - 0-5-0 6th Ad Lindsey 2006 6-6-0 5-2-0 1-4-0 - 3-5-0 4th North Mark Mangin 936 1-6-1 1-3-1 0-3-0 - 0-5-0 6th Ad Lindsey 2007 12-1-0 7-0-0 4-0-0 1-1-0 7-1-0 15t North Mark Mangin 937 3-4-2 1-1-1 2-3-1 - 2-1-2 3rd Ad Lindsey 2008 8-5-0 5-2-0 1-3-0 2-0-0 4-4-0 3rd North Mark Mangin 938 3-6-0 2-2-0 1-4-0 - 1-4-0 6th Ad Lindsey 2009 5-7-0 4-2-0 1-3-0 2-0-0 4-4-0 3rd North Mark Mangin 948 3-6-0 1-3-0 1-3-0 1-3-0 1-4-0 1-4-0 1-4-0 1-7-0 6th North Mark Mangin 940 2-7-0 2-2-0 0-5-0 0-5-0 0-5-0 5-0 5th Gwinn Henry 2010 3-9-0 3-4-0 0-4-0 0-1-0 1-7-0 6th North Mark Mangin 940 2-7-0 2-2-0 0-5-0 0-5-0 5th Gwinn Henry 2010 3-9-0 3-4-0 0-4-0 0-1-0 1-7-0 6th North Mark Mangin 941 3-6-0 3-1-0 0-5-0 0-5-0 5th Gwinn Henry 2010 3-9-0 3-4-0 0-4-0 0-1-0 1-7-0 6th North Mark Mangin 941 3-6-0 3-1-0 0-5-0 0-5-0 5th Gwinn Henry 2010 3-9-0 3-4-0 0-5-0 0-1-0 0-9-0 10th Turner Gill 941 3-6-0 3-1-0 0-5-0 0-2-3-0 4th Gwinn Henry 2010 3-9-0 3-4-0 0-5-0 0-1-0 0-9-0 10th Charlie Weis 943 3-5-1 4-0 0-4-0 1-4-0 1-4-0 15th Gwinn Henry 2013 3-9-0 3-4-0 0-5-0 0-1-0 0-9-0 10th Charlie Weis 943 3-5-1 4-0 0-4-0 1-4-0 1-4-0 5th Henry Shenk 2016 3-9-0 3-4-0 0-5-0 0-1-8-0 9th Charlie Weis 944 3-6-1 3-2-0 0-3-1 0-1-0 1-4-0 5th Henry Shenk 2016 3-9-0 3-4-0 0-5-0 0-1-8-0 10th David Beaty 945 4-5-1 2-1-1 2-3-0 0-1-0 1-4-0 5th Henry Shenk 2016 3-9-0 3-4-0 0-5-0 0-1-8-0 10th David Beaty 946 7-2-1 3-1-0 4-1-0 0-1-1 4-0-1 1tst George Sauer 0range Bowl 2018 3-9-0 2-4-0 1-5-0 0-1-8-0 10th David Beaty 949 3-5-0 2-3-0 3-2-0 0-2-4-0 5-0 0-3-0 10th David Beaty 949 3-5-0 2-3-0 3-2-0 0-2-4-0 5-0 0-3-0 0-8 10th Les Miles 949 3-5-0 2-3-0 3-2-0 0-2-4-0 5-0 0-3-0 10th David Beaty 949 3-5-0 2-3-0 3-2-0 0-2-4-0 5-0 0-3-0 10th David Beaty 949 3-5-0 2-3-0 3-2-0 0-2-4-0 5-0 0-3-0 10th David Beaty 949 3-5-0 2-3-0 3-3-0 0-4-0 0-3-0 0-3-0 0-3-0 0-3-0 0-3-0 0-3-0 0-3	3-2-0 2nd Bill Hargiss (games 1-2), Ad Lindsey 2003 6-7-0 5-2-0 1-4-0 0-1-0 3-5-0 4th North Mark Man	ngino Tangerine Bowl
935   4-4-1   2-1-1   2-3-0     2-2-1   3rd   Ad Lindsey   2006   6-6-0   5-2-0   1-4-0     3-5-0   4th North Mark Mangin   936   1-6-1   1-3-1   0-3-0     0-5-0   6th   Ad Lindsey   2007   12-10   7-0-0   4-0-0   1-1-0   7-1-0   1st North Mark Mangin   938   3-6-0   2-2-0   1-4-0     1-4-0   6th   Ad Lindsey   2008   8-5-0   5-2-0   1-3-0   2-0-0   4-4-0   3rd North   Mark Mangin   938   3-6-0   2-2-0   1-4-0     1-4-0   6th   Ad Lindsey   2008   8-5-0   5-2-0   1-3-0   2-0-0   4-4-0   3rd North   Mark Mangin   939   2-6-0   1-3-0   1-3-0   1-3-0     1-4-0   6th   Ad Lindsey   2009   5-7-0   4-2-0   1-4-0   0-1-0   1-7-0   6th North   Mark Mangin   939   2-6-0   1-3-0   1-3-0   1-3-0     1-4-0   6th   Gwinn Henry   2010   3-9-0   3-4-0   0-4-0   0-1-0   1-7-0   6th North   Mark Mangin   940   2-7-0   2-2-0   0-5-0     0-5-0   6th   Gwinn Henry   2010   3-9-0   3-4-0   0-4-0   0-1-0   1-7-0   6th North   Mark Mangin   940   2-7-0   2-2-0   0-5-0     0-5-0   6th   Gwinn Henry   2010   3-9-0   3-4-0   0-4-0   0-1-0   0-9-0   10th   Turner Gill   1-10   1-10   1-10   0-5-0   0-1-0   0-9-0   10th   Charlie Weis   942   2-8-0   1-4-0   1-4-0   1-4-0   1-4-0   1-4-0   1-4-0   1-4-0   1-4-0   1-4-0   1-4-0   1-4-0   1-4-0   1-4-0   1-4-0   1-4-0   1-4-0   1-4-0   1-4-0   1-4-0   1-4-0   1-4-0   1-4-0   1-4-0   1-4-0   1-4-0   1-4-0   1-4-0   1-4-0   1-4-0   1-4-0   1-4-0   1-4-0   1-4-0   1-4-0   1-4-0   1-4-0   1-4-0   1-4-0   1-4-0   1-4-0   1-4-0   1-4-0   1-4-0   1-4-0   1-4-0   1-4-0   1-4-0   1-4-0   1-4-0   1-4-0   1-4-0   1-4-0   1-4-0   1-4-0   1-4-0   1-4-0   1-4-0   1-4-0   1-4-0   1-4-0   1-4-0   1-4-0   1-4-0   1-4-0   1-4-0   1-4-0   1-4-0   1-4-0   1-4-0   1-4-0   1-4-0   1-4-0   1-4-0   1-4-0   1-4-0   1-4-0   1-4-0   1-4-0   1-4-0   1-4-0   1-4-0   1-4-0   1-4-0   1-4-0   1-4-0   1-4-0   1-4-0   1-4-0   1-4-0   1-4-0   1-4-0   1-4-0   1-4-0   1-4-0   1-4-0   1-4-0   1-4-0   1-4-0   1-4-0   1-4-0   1-4-0   1-4-0   1-4-0   1-4-0   1-4-0   1-4-0   1-4-0   1-4-0   1-4-0   1-4-	2-3-0 4th Ad Lindsey 2004 4-7-0 3-3-0 1-4-0 2-6-0 5th North Mark Mang	
1-6-1   1-3-1   0-3-0     0-5-0   6th   Ad Lindsey   2007   12-1-0   7-0-0   4-0-0   1-1-0   7-1-0   1st North   Mark Mangin   2008   3-4-2   1-1-1   2-3-1     2-1-2   3rd   Ad Lindsey   2008   8-5-0   5-2-0   1-3-0   2-0-0   4-4-0   3rd North   Mark Mangin   2008   2-6-0   1-3-0   1-3-0   1-7-0   6th North   Mark Mangin   2009   2-6-0   1-3-0   1-3-0   1-7-0   6th North   Mark Mangin   2009   2-6-0   1-3-0   1-3-0   1-7-0   6th North   Mark Mangin   2009   2-6-0   1-3-0   1-3-0   1-7-0   6th North   Mark Mangin   2009   2-6-0   1-3-0   1-3-0   1-7-0   6th North   Mark Mangin   2009   2-6-0   1-3-0   1-3-0   1-7-0   6th North   Mark Mangin   2009   2-6-0   1-3-0   1-3-0   1-7-0   6th North   Mark Mangin   2009   2-6-0   1-3-0   1-7-0   2-4-0   0-1-0   1-7-0   6th North   Mark Mangin   2009   2-6-0   1-3-0   1-7-0   2-4-0   0-1-0   1-7-0   6th North   Mark Mangin   2009   2-6-0   1-3-0   1-7-0   2-4-0   0-1-0   1-7-0   6th North   Mark Mangin   2009   2-6-0   1-3-0   1-7-0   2-4-0   0-1-0   1-7-0   2-7-0   1-7-0   2-7-0   2-7-0   2-7-0   1-7-0   2-7-0   2-7-0   1-7-0   2-7-0   1-7-0   2-7-0   1-7-0   2-7-0   1-7-0   2-7-0   1-7-0   2-7-0   1-7-0   2-7-0   1-7-0   2-7-0   1-7-0   2-7-0   1-7-0   2-7-0   1-7-0   2-7-0   1-7-0   2-7-0   1-7-0   2-7-0   1-7-0   2-7-0   1-7-0   2-7-0   1-7-0   2-7-0   1-7-0   2-7-0   1-7-0   2-7-0   1-7-0   2-7-0   1-7-0   2-7-0   1-7-0   2-7-0   1-7-0   2-7-0   1-7-0   2-7-0   1-7-0   2-7-0   1-7-0   2-7-0   1-7-0   2-7-0   1-7-0   2-7-0   1-7-0   2-7-0   1-7-0   2-7-0   1-7-0   2-7-0   1-7-0   2-7-0   1-7-0   2-7-0   1-7-0   2-7-0   1-7-0   2-7-0   1-7-0   2-7-0   1-7-0   2-7-0   1-7-0   2-7-0   1-7-0   2-7-0   1-7-0   2-7-0   1-7-0   2-7-0   2-7-0   1-7-0   2-7-0   2-7-0   1-7-0   2-7-0   2-7-0   1-7-0   2-7-0   2-7-0   1-7-0   2-7-0   2-7-0   2-7-0   2-7-0   2-7-0   2-7-0   2-7-0   2-7-0   2-7-0   2-7-0   2-7-0   2-7-0   2-7-0   2-7-0   2-7-0   2-7-0   2-7-0   2-7-0   2-7-0   2-7-0   2-7-0   2-7-0   2-7-0   2-7-0   2-7-0   2-7-0   2-7-0   2-7-0   2-7-0   2-7-0   2-7-0   2		
1937   3-4-2   1-1   2-3-1     2-1-2   3rd   Ad Lindsey   2008   8-5-0   5-2-0   1-3-0   2-0-0   4-4-0   3rd North   Mark Mangin   1938   3-6-0   1-3-0   1-4-0     1-4-0   6th   Ad Lindsey   2009   5-7-0   4-2-0   1-4-0   0-1-0   1-7-0   6th North   Mark Mangin   1939   2-6-0   1-3-0   1-3-0     1-4-0   6th   Morth   Mark Mangin   1940   2-7-0   2-2-0   0-5-0     0-5-0   6th   Gwinn Henry   2010   3-9-0   3-4-0   0-5-0   0-1-0   0-9-0   10th   Turner Gill   1941   3-6-0   3-1-0   0-5-0     2-3-0   4th   Gwinn Henry   2011   2-10-0   2-4-0   0-5-0   0-1-0   0-9-0   10th   Charlie Weis   1942   2-8-0   1-4-0   1-4-0     1-4-0   15th   Gwinn Henry   2012   1-11-0   1-5-0   0-6-0     0-9-0   10th   Charlie Weis   1943   4-5-1   4-1-0   0-4-1     2-3-0   14th   Henry Shenk   2014   3-9-0   3-3-0   0-6-0     1-8-0   9th   Charlie Weis   1944   3-6-1   3-2-0   0-3-1   0-1-0   1-4-0   5th   Henry Shenk   2015   0-12-0   0-7-0   0-5-0     0-9-0   10th   David Beaty   1945   3-5-1   2-1-1   2-3-0   0-1-0   1-3-1   5th   Henry Shenk   2016   2-10-0   2-4-0   0-6-0     1-8-0   10th   David Beaty   1946   7-2-1   3-1-0   4-1-0   0-1-1   4-0   1ts   George Sauer   2017   1-11-0   1-6-0   0-5-0     1-8-0   10th   David Beaty   1947   8-1-2   4-0-0   4-0   0-1-1   4-0   1ts   George Sauer   2017   1-11-0   1-6-0   0-5-0     1-8-0   10th   David Beaty   1948   7-2-1   3-1-0   3-2-0   3-2-0   3-2-0   3-2-0   3-2-0   3-2-0   3-2-0   3-2-0   3-2-0   3-2-0   3-2-0   3-2-0   3-2-0   3-2-0   3-2-0   3-2-0   3-2-0   3-2-0   3-2-0   3-2-0   3-2-0   3-2-0   3-2-0   3-2-0   3-2-0   3-2-0   3-2-0   3-2-0   3-2-0   3-2-0   3-2-0   3-2-0   3-2-0   3-2-0   3-2-0   3-2-0   3-2-0   3-2-0   3-2-0   3-2-0   3-2-0   3-2-0   3-2-0   3-2-0   3-2-0   3-2-0   3-2-0   3-2-0   3-2-0   3-2-0   3-2-0   3-2-0   3-2-0   3-2-0   3-2-0   3-2-0   3-2-0   3-2-0   3-2-0   3-2-0   3-2-0   3-2-0   3-2-0   3-2-0   3-2-0   3-2-0   3-2-0   3-2-0   3-2-0   3-2-0   3-2-0   3-2-0   3-2-0   3-2-0   3-2-0   3-2-0   3-2-0   3-2-0	0.0 Cth Ad Lindon	
938 3-6-0 2-2-0 1-4-0 1-4-0 6th Ad Lindsey 2009 5-7-0 4-2-0 1-4-0 0-1-0 1-7-0 6th North Mark Mangin 939 2-6-0 1-3-0 1-3-0 1-3-0 1-4-0 t4th Gwinn Henry 2010 3-9-0 3-4-0 0-4-0 0-1-0 1-7-0 6th North Turner Gill 940 2-7-0 2-2-0 0-5-0 0-5-0 6th Gwinn Henry 2010 2-10-0 2-4-0 0-5-0 0-1-0 0-9-0 10th Turner Gill 941 3-6-0 3-1-0 0-5-0 2-3-0 4th Gwinn Henry 2012 1-11-0 1-5-0 0-6-0 0-9-0 10th Charlie Weis 942 2-8-0 1-4-0 1-4-0 1-4-0 15th Gwinn Henry 2013 3-9-0 3-4-0 0-5-0 1-8-0 10th Charlie Weis 943 4-5-1 4-1-0 0-4-1 2-3-0 4th Henry Shenk 2014 3-9-0 3-3-0 0-6-0 1-8-0 9th Charlie Weis 943 4-5-1 2-1-1 2-3-0 0-1-0 1-3-1 5th Henry Shenk 2015 0-12-0 0-7-0 0-5-0 0-9-0 10th David Beaty 946 7-2-1 3-1-0 4-1-0 0-0-1 4-1-0 1st George Sauer 0range Bowl 946 7-2-1 3-1-0 4-1-0 0-0-1 4-1-0 1st George Sauer 0range Bowl 946 7-2-1 3-1-0 4-0-1 0-1-1 4-0-1 1tst George Sauer 0range Bowl 2018 3-9-0 2-4-0 1-5-0 1-8-0 10th David Beaty 946 7-2-1 3-1-0 4-0-1 0-1-1 4-0-1 1tst George Sauer 0range Bowl 2018 3-9-0 2-4-0 1-5-0 1-8-0 10th David Beaty 946 7-2-1 3-1-0 4-0-1 0-1-1 4-0-1 1tst George Sauer 0range Bowl 2018 3-9-0 2-4-0 1-5-0 1-8-0 10th David Beaty 946 7-2-1 3-1-0 4-0-0 4-0-1 0-1-1 4-0-1 1tst George Sauer 0range Bowl 2018 3-9-0 2-4-0 1-5-0 1-8-0 10th David Beaty 946 8-1-2 4-0-0 4-0-1 0-1-1 4-0-1 1tst George Sauer 0range Bowl 2018 3-9-0 2-4-0 1-5-0 1-8-0 10th Les Miles 949 5-5-0 3-2-0 4-2-0 3-1-0 4-2-0 3rd JV Sikes 900 0-4-0 0-5-0 0-8 10th Les Miles 949 5-5-0 3-2-0 4-2-0 3-3-0 4-2-0 3-3-0 4-2-0 3-3-0 4-2-0 3-3-0 4-2-0 3-3-0 4-2-0 3-3-0 4-2-0 3-3-0 4-2-0 3-3-0 4-2-0 3-3-0 4-2-0 3-3-0 4-2-0 3-3-0 4-2-0 3-3-0 4-2-0 3-3-0 4-2-0 3-3-0 4-2-0 3-3-0 4-2-0 3-3-0 4-2-0 3-3-0 4-2-0 3-3-0 4-2-0 3-3-0 4-2-0 3-3-0 4-2-0 3-3-0 4-2-0 3-3-0 4-2-0 3-3-0 4-2-0 3-3-0 4-2-0 3-3-0 4-2-0 3-3-0 4-2-0 3-3-0 4-2-0 3-3-0 4-2-0 3-3-0 4-2-0 3-3-0 4-2-0 3-3-0 4-2-0 3-3-0 4-2-0 3-3-0 4-2-0 3-3-0 4-2-0 3-3-0 4-2-0 3-3-0 4-2-0 3-3-0 4-2-0 3-3-0 4-2-0 3-3-0 4-2-0 3-3-0 4-2-0 3-3-0 4-2-0 3-3-0 4-2-0 3-3-0 4-2-0 3-3-0 4-2-0 3-3-0 4	2007 1210 700 400 110 710 ISCNOWN PARKITURIN	
1940   2-7-0   2-2-0   0-5-0   -3-0   -3-0   -3-0   -3-0   -3-0   -3-0   -3-0   -3-0   -3-0   -3-0   -3-0   -3-0   -3-0   -3-0   -3-0   -3-0   -3-0   -3-0   -3-0   -3-0   -3-0   -3-0   -3-0   -3-0   -3-0   -3-0   -3-0   -3-0   -3-0   -3-0   -3-0   -3-0   -3-0   -3-0   -3-0   -3-0   -3-0   -3-0   -3-0   -3-0   -3-0   -3-0   -3-0   -3-0   -3-0   -3-0   -3-0   -3-0   -3-0   -3-0   -3-0   -3-0   -3-0   -3-0   -3-0   -3-0   -3-0   -3-0   -3-0   -3-0   -3-0   -3-0   -3-0   -3-0   -3-0   -3-0   -3-0   -3-0   -3-0   -3-0   -3-0   -3-0   -3-0   -3-0   -3-0   -3-0   -3-0   -3-0   -3-0   -3-0   -3-0   -3-0   -3-0   -3-0   -3-0   -3-0   -3-0   -3-0   -3-0   -3-0   -3-0   -3-0   -3-0   -3-0   -3-0   -3-0   -3-0   -3-0   -3-0   -3-0   -3-0   -3-0   -3-0   -3-0   -3-0   -3-0   -3-0   -3-0   -3-0   -3-0   -3-0   -3-0   -3-0   -3-0   -3-0   -3-0   -3-0   -3-0   -3-0   -3-0   -3-0   -3-0   -3-0   -3-0   -3-0   -3-0   -3-0   -3-0   -3-0   -3-0   -3-0   -3-0   -3-0   -3-0   -3-0   -3-0   -3-0   -3-0   -3-0   -3-0   -3-0   -3-0   -3-0   -3-0   -3-0   -3-0   -3-0   -3-0   -3-0   -3-0   -3-0   -3-0   -3-0   -3-0   -3-0   -3-0   -3-0   -3-0   -3-0   -3-0   -3-0   -3-0   -3-0   -3-0   -3-0   -3-0   -3-0   -3-0   -3-0   -3-0   -3-0   -3-0   -3-0   -3-0   -3-0   -3-0   -3-0   -3-0   -3-0   -3-0   -3-0   -3-0   -3-0   -3-0   -3-0   -3-0   -3-0   -3-0   -3-0   -3-0   -3-0   -3-0   -3-0   -3-0   -3-0   -3-0   -3-0   -3-0   -3-0   -3-0   -3-0   -3-0   -3-0   -3-0   -3-0   -3-0   -3-0   -3-0   -3-0   -3-0   -3-0   -3-0   -3-0   -3-0   -3-0   -3-0   -3-0   -3-0   -3-0   -3-0   -3-0   -3-0   -3-0   -3-0   -3-0   -3-0   -3-0   -3-0   -3-0   -3-0   -3-0   -3-0   -3-0   -3-0   -3-0   -3-0   -3-0   -3-0   -3-0   -3-0   -3-0   -3-0   -3-0   -3-0   -3-0   -3-0   -3-0   -3-0   -3-0   -3-0   -3-0   -3-0   -3-0   -3-0   -3-0   -3-0   -3-0   -3-0   -3-0   -3-0   -3-0   -3-0   -3-0   -3-0   -3-0   -3-0   -3-0   -3-0   -3-0   -3-0   -3-0   -3-0   -3-0   -3-0   -3-0   -3-0   -3-0   -3-0   -3-0   -3-0   -3-0   -3-0   -3-0   -3-0   -3-0   -3-0   -3-0   -3-0	(-1-/ )[[] A[] [[][][[][][][][][][][][][][][][]	
1940   2-7-0   2-2-0   0-5-0     0-5-0   0-10   0-9-0   10th   12-10-0   12-10-0   12-10-0   0-9-0   10th   12-10-0   12-10-0   12-10-0   12-10-0   12-10-0   12-10-0   12-10-0   12-10-0   12-10-0   12-10-0   12-10-0   12-10-0   12-10-0   12-10-0   12-10-0   12-10-0   12-10-0   12-10-0   12-10-0   12-10-0   12-10-0   12-10-0   12-10-0   12-10-0   12-10-0   12-10-0   12-10-0   12-10-0   12-10-0   12-10-0   12-10-0   12-10-0   12-10-0   12-10-0   12-10-0   12-10-0   12-10-0   12-10-0   12-10-0   12-10-0   12-10-0   12-10-0   12-10-0   12-10-0   12-10-0   12-10-0   12-10-0   12-10-0   12-10-0   12-10-0   12-10-0   12-10-0   12-10-0   12-10-0   12-10-0   12-10-0   12-10-0   12-10-0   12-10-0   12-10-0   12-10-0   12-10-0   12-10-0   12-10-0   12-10-0   12-10-0   12-10-0   12-10-0   12-10-0   12-10-0   12-10-0   12-10-0   12-10-0   12-10-0   12-10-0   12-10-0   12-10-0   12-10-0   12-10-0   12-10-0   12-10-0   12-10-0   12-10-0   12-10-0   12-10-0   12-10-0   12-10-0   12-10-0   12-10-0   12-10-0   12-10-0   12-10-0   12-10-0   12-10-0   12-10-0   12-10-0   12-10-0   12-10-0   12-10-0   12-10-0   12-10-0   12-10-0   12-10-0   12-10-0   12-10-0   12-10-0   12-10-0   12-10-0   12-10-0   12-10-0   12-10-0   12-10-0   12-10-0   12-10-0   12-10-0   12-10-0   12-10-0   12-10-0   12-10-0   12-10-0   12-10-0   12-10-0   12-10-0   12-10-0   12-10-0   12-10-0   12-10-0   12-10-0   12-10-0   12-10-0   12-10-0   12-10-0   12-10-0   12-10-0   12-10-0   12-10-0   12-10-0   12-10-0   12-10-0   12-10-0   12-10-0   12-10-0   12-10-0   12-10-0   12-10-0   12-10-0   12-10-0   12-10-0   12-10-0   12-10-0   12-10-0   12-10-0   12-10-0   12-10-0   12-10-0   12-10-0   12-10-0   12-10-0   12-10-0   12-10-0   12-10-0   12-10-0   12-10-0   12-10-0   12-10-0   12-10-0   12-10-0   12-10-0   12-10-0   12-10-0   12-10-0   12-10-0   12-10-0   12-10-0   12-10-0   12-10-0   12-10-0   12-10-0   12-10-0   12-10-0   12-10-0   12-10-0   12-10-0   12-10-0   12-10-0   12-10-0   12-10-0   12-10-0   12-10-0   12-10-0   12-10-0   12-10-0   12-10-0   12-	2-1-2 31U AU LINGSEY 2008 8-5-0 5-2-0 1-3-0 2-0-0 4-4-0 3rd North Mark Man	
941   3-6-0   3-1-0   0-5-0     2-3-0   4th   Gwinn Henry   2012   1-11-0   1-5-0   0-6-0     0-9-0   10th   Charlie Weis   1942   2-8-0   1-4-0   1-4-0   1-4-0   1-4-0   1-4-0   15th   Gwinn Henry   2013   3-9-0   3-3-0   0-5-0     1-8-0   10th   Charlie Weis   1943   4-5-1   4-1-0   0-4-1     2-3-0   14th   Henry Shenk   2014   3-9-0   3-3-0   0-6-0     1-8-0   9th   Charlie Weis   1944   3-6-1   3-2-0   0-3-1   0-1-0   1-4-0   5th   Henry Shenk   2015   0-12-0   0-7-0   0-5-0     0-9-0   10th   David Beaty   1945   4-5-1   2-1-1   2-3-0   0-1-0   1-3-1   5th   Henry Shenk   2016   2-10-0   2-4-0   0-6-0     1-8-0   10th   David Beaty   1946   7-2-1   3-1-0   4-1-0   0-0-1   4-1-0   tlst   George Sauer   Orange Bowl   2018   3-9-0   2-4-0   0-6-0     1-8-0   10th   David Beaty   1947   8-1-2   4-0-0   4-0-1   0-1-1   4-0-1   tlst   George Sauer   Orange Bowl   2018   3-9-0   2-4-0   1-5-0     1-8-0   10th   David Beaty   1947   8-1-2   4-0-0   4-0-1   0-1-1   4-0-1   tlst   George Sauer   Orange Bowl   2018   3-9-0   2-4-0   1-5-0     1-8-0   10th   David Beaty   1948   1949   3-9-0   2-5-0   1-4-0     1-8-0   10th   Les Miles   1949   3-9-0   2-5-0   1-4-0     1-8-0   10th   Les Miles   1949   3-9-0   2-5-0   1-4-0     1-8-0   10th   Les Miles   1949   3-9-0   2-3-0   3-2-0   3-2-0   3-2-0   3-2-0   3-2-0   3-2-0   3-2-0   3-2-0   3-2-0   3-2-0   3-2-0   3-2-0   3-2-0   3-2-0   3-2-0   3-2-0   3-2-0   3-2-0   3-2-0   3-2-0   3-2-0   3-2-0   3-2-0   3-2-0   3-2-0   3-2-0   3-2-0   3-2-0   3-2-0   3-2-0   3-2-0   3-2-0   3-2-0   3-2-0   3-2-0   3-2-0   3-2-0   3-2-0   3-2-0   3-2-0   3-2-0   3-2-0   3-2-0   3-2-0   3-2-0   3-2-0   3-2-0   3-2-0   3-2-0   3-2-0   3-2-0   3-2-0   3-2-0   3-2-0   3-2-0   3-2-0   3-2-0   3-2-0   3-2-0   3-2-0   3-2-0   3-2-0   3-2-0   3-2-0   3-2-0   3-2-0   3-2-0   3-2-0   3-2-0   3-2-0   3-2-0   3-2-0   3-2-0   3-2-0   3-2-0   3-2-0   3-2-0   3-2-0   3-2-0   3-2-0   3-2-0   3-2-0   3-2-0   3-2-0   3-2-0   3-2-0   3-2-0   3-2-0   3-2-0   3	1-4-0 6th Ad Lindsey 2000 5.7.0 4.2.0 14.0 0.1.0 1.7.0 6th North Mark Mark	
942 4-5-1 4-1-0 0-4-1 2-3-0 t4th Henry Shenk 2013 3-9-0 3-3-0 0-6-0 1-8-0 9th Charlie Weis 944 3-6-1 3-2-0 0-3-1 0-1-0 1-4-0 5th Henry Shenk 2014 3-9-0 3-3-0 0-6-0 1-8-0 9th Charlie Weis 945 4-5-1 2-1-1 2-3-0 0-1-0 1-3-1 5th Henry Shenk 2016 2-10-0 2-4-0 0-6-0 1-8-0 10th David Beaty 945 4-5-1 2-1-1 2-3-0 0-1-0 1-3-1 5th Henry Shenk 2016 2-10-0 2-4-0 0-6-0 1-8-0 10th David Beaty 946 7-2-1 3-1-0 4-1-0 0-0-1 4-1-0 t1st George Sauer 0range Bowl 2018 3-9-0 2-4-0 1-6-0 0-5-0 0-9-0 10th David Beaty 947 8-1-2 4-0-0 4-0-1 0-1-1 4-0-1 t1st George Sauer 0range Bowl 2018 3-9-0 2-4-0 1-6-0 0-5-0 0-9-0 10th David Beaty 947 8-1-2 4-0-0 4-0-1 0-1-1 4-0-1 t1st George Sauer 0range Bowl 2018 3-9-0 2-4-0 1-5-0 1-8-0 10th David Beaty 948 7-3-0 3-2-0 4-1-0 4-2-0 3rd JJ. Sikes 2020 0-9-0 0-4-0 0-5-0 0-8 10th Les Miles 949 5-5-0 2-3-0 3-2-0 4-1-0 4-2-0 5rd JJ. Sikes 2022 6-7 4-2 2-4 0-1 3-6 8th Lance Leipold 948 7-3-0 3-2-0 4-1-0 3-3-0 4th JJ. Sikes 594-665-58 366-288-25 199-350-27 29-27-6 247-4 955 7-3-0 4-2-0 3-1-0 2-4-0 14th JJ. Sikes 594-665-58 366-288-25 199-350-27 29-27-6 247-4 955 7-3-0 4-2-0 3-1-0 2-4-0 14-1 15th Chuck Mather 955 3-6-1 3-2-1 0-4-0 1-4-1 15th Chuck Mather	1-4-0 6th Ad Lindsey 2009 5-7-0 4-2-0 1-4-0 0-1-0 1-7-0 6th North Mark Man 1-4-0 t4th Gwinn Henry 2010 3-9-0 3-4-0 0-4-0 0-1-0 1-7-0 6th North Turner Gill 0-5-0 6th Gwinn Henry 2010 3-10-0 3-4-0 0-5-0 0-1-0 0-1-0 10-th Turner Gill	ill
943 4-5-1 4-1-0 0-4-1 2-3-0 t4th Henry Shenk 2014 3-9-0 3-3-0 0-6-0 1-8-0 9th Charlie Weis 1944 3-6-1 3-2-0 0-3-1 0-1-0 1-4-0 5th Henry Shenk 2015 0-12-0 0-7-0 0-5-0 0-9-0 10th David Beaty 1945 4-5-1 2-1-1 2-3-0 0-1-0 1-3-1 5th Henry Shenk 2016 2-10-0 2-4-0 0-6-0 1-8-0 10th David Beaty 1946 7-2-1 3-1-0 4-1-0 0-1-1 4-1-0 t1st George Sauer 2017 1-11-0 1-6-0 0-5-0 0-9-0 10th David Beaty 1947 8-1-2 4-0-0 4-0-1 0-1-1 4-0-1 t1st George Sauer 2017 1-11-0 1-6-0 0-5-0 0-9-0 10th David Beaty 1947 8-1-2 4-0-0 4-0-1 0-1-1 4-0-1 t1st George Sauer 2017 1-11-0 1-6-0 0-5-0 0-9-0 10th David Beaty 1947 8-1-2 4-0-0 4-0-1 0-1-1 4-0-1 t1st George Sauer 2018 3-9-0 2-4-0 1-5-0 1-8-0 10th David Beaty 1948 7-3-0 3-2-0 4-0-1 0-1-1 4-0-1 t1st George Sauer 2019 3-9-0 2-5-0 1-4-0 1-8-0 10th David Beaty 1948 7-3-0 3-2-0 4-1-0 4-2-0 3rd J.V. Sikes 2022 6-7 4-2 2-4 0-1 3-6 8th Lance Leipold 1949 5-5-0 2-3-0 3-2-0 2-4-0 5th J.V. Sikes 2022 6-7 4-2 2-4 0-1 3-6 8th Lance Leipold 1949 5-5-0 2-3-0 3-2-0 2-4-0 5th J.V. Sikes 2022 6-7 4-2 2-4 0-1 3-6 8th Lance Leipold 1953 2-8-0 1-4-0 3-2-0 3-1-0 3-3-0 5th J.V. Sikes 594-665-58 366-288-25 199-350-27 29-27-6 247-4 1953 3-6-1 3-2-1 0-4-0 1-4-1 15th Chuck Mather 1955 3-6-1 3-2-1 0-4-0 1-4-1 15th Chuck Mather	1-4-0 6th Ad Lindsey 2009 5-7-0 4-2-0 1-4-0 0-1-0 1-7-0 6th North Mark Man 1-4-0 t4th Gwinn Henry 2010 3-9-0 3-4-0 0-4-0 0-1-0 1-7-0 6th North Turner Gill 0-5-0 6th Gwinn Henry 2010 3-10-0 3-4-0 0-5-0 0-1-0 0-1-0 10-th Turner Gill	ill ill
1945   4-5-1   2-1-1   2-3-0   0-1-0   1-4-0   15th   Henry Shenk   2016   2-10-0   2-4-0   0-5-0     0-9-0   10th   David Beaty     1945   4-5-1   2-1-1   2-3-0   0-1-0   1-3-1   5th   Henry Shenk   2016   2-10-0   2-4-0   0-6-0     1-8-0   10th   David Beaty     1946   7-2-1   3-1-0   4-1-0   0-1-1   4-1-0   tist   George Sauer   2017   1-11-0   1-6-0   0-5-0     0-9-0   10th   David Beaty     1947   8-1-2   4-0-0   4-0-1   0-1-1   4-0-1   tist   George Sauer   0range Bowl   2018   3-9-0   2-4-0   1-5-0     1-8-0   10th   David Beaty     1948   7-3-0   3-2-0   4-1-0     4-2-0   3rd   J.V. Sikes   2022   6-7   4-2   2-4   0-1   3-6   8th   Lance Leipold     1949   5-5-0   2-3-0   3-2-0     2-4-0   5th   J.V. Sikes   2022   6-7   4-2   2-4   0-1   3-6   8th   Lance Leipold     1950   6-4-0   2-3-0   3-1-0     3-3-0   5th   J.V. Sikes   2022   6-7   4-2   2-4   0-1   3-6   8th   Lance Leipold     1951   8-2-0   5-0-0   3-2-0     4-2-0   3rd   J.V. Sikes   3-9-0   3-9-6   3-9-6   3-9-6   3-9-6   3-9-6   3-9-6   3-9-6   3-9-6   3-9-6   3-9-6   3-9-6   3-9-6   3-9-6   3-9-6   3-9-6   3-9-6   3-9-6   3-9-6   3-9-6   3-9-6   3-9-6   3-9-6   3-9-6   3-9-6   3-9-6   3-9-6   3-9-6   3-9-6   3-9-6   3-9-6   3-9-6   3-9-6   3-9-6   3-9-6   3-9-6   3-9-6   3-9-6   3-9-6   3-9-6   3-9-6   3-9-6   3-9-6   3-9-6   3-9-6   3-9-6   3-9-6   3-9-6   3-9-6   3-9-6   3-9-6   3-9-6   3-9-6   3-9-6   3-9-6   3-9-6   3-9-6   3-9-6   3-9-6   3-9-6   3-9-6   3-9-6   3-9-6   3-9-6   3-9-6   3-9-6   3-9-6   3-9-6   3-9-6   3-9-6   3-9-6   3-9-6   3-9-6   3-9-6   3-9-6   3-9-6   3-9-6   3-9-6   3-9-6   3-9-6   3-9-6   3-9-6   3-9-6   3-9-6   3-9-6   3-9-6   3-9-6   3-9-6   3-9-6   3-9-6   3-9-6   3-9-6   3-9-6   3-9-6   3-9-6   3-9-6   3-9-6   3-9-6   3-9-6   3-9-6   3-9-6   3-9-6   3-9-6   3-9-6   3-9-6   3-9-6   3-9-6   3-9-6   3-9-6   3-9-6   3-9-6   3-9-6   3-9-6   3-9-6   3-9-6   3-9-6   3-9-6   3-9-6   3-9-6   3-9-6   3-9-6   3-9-6   3-9-6   3-9-6   3-9-6   3-9-6   3-9-6   3-9-6   3-9-6   3-9-6   3-9-6   3-9	1-4-0         6th         Ad Lindsey         2009         5-7-0         4-2-0         1-4-0         0-1-0         1-7-0         6th North Mark Man           1-4-0         t4th         Gwinn Henry         2010         3-9-0         3-4-0         0-4-0         0-1-0         1-7-0         6th North Turner Gill           0-5-0         6th         Gwinn Henry         2011         2-10-0         2-4-0         0-5-0         0-1-0         0-9-0         10th         Turner Gill           2-3-0         4th         Gwinn Henry         2012         1-11-0         1-5-0         0-6-0          0-9-0         10th         Charlie W           1-4-0         15th         Gwinn Henry         2012         1-11-0         1-5-0         0-6-0          0-9-0         10th         Charlie W	ili ill Veis
1946   7-2-1   3-1-0   4-1-0   0-0-1   4-1-0   11st   George Sauer   2017   1-11-0   1-6-0   0-5-0   0-9-0   10th   David Beaty   1-11-0   1-6-0   0-5-0   0-9-0   1-11-0   1-6-0   0-5-0   0-9-0   10th   David Beaty   1-11-0   1-6-0   0-5-0   0-9-0   1-9-0   1-9-0   1-9-0   1-9-0   1-9-0   1-9-0   1-9-0   1-9-0   1-9-0   1-9-0   1-9-0   1-9-0   1-9-0   1-9-0   1-9-0   1-9-0   1-9-0   1-9-0   1-9-0   1-9-0   1-9-0   1-9-0   1-9-0   1-9-0   1-9-0   1-9-0   1-9-0   1-9-0   1-9-0   1-9-0   1-9-0   1-9-0   1-9-0   1-9-0   1-9-0   1-9-0   1-9-0   1-9-0   1-9-0   1-9-0   1-9-0   1-9-0   1-9-0   1-9-0   1-9-0   1-9-0   1-9-0   1-9-0   1-9-0   1-9-0   1-9-0   1-9-0   1-9-0   1-9-0   1-9-0   1-9-0   1-9-0   1-9-0   1-9-0   1-9-0   1-9-0   1-9-0   1-9-0   1-9-0   1-9-0   1-9-0   1-9-0   1-9-0   1-9-0   1-9-0   1-9-0   1-9-0   1-9-0   1-9-0   1-9-0   1-9-0   1-9-0   1-9-0   1-9-0   1-9-0   1-9-0   1-9-0   1-9-0   1-9-0   1-9-0   1-9-0   1-9-0   1-9-0   1-9-0   1-9-0   1-9-0   1-9-0   1-9-0   1-9-0   1-9-0   1-9-0   1-9-0   1-9-0   1-9-0   1-9-0   1-9-0   1-9-0   1-9-0   1-9-0   1-9-0   1-9-0   1-9-0   1-9-0   1-9-0   1-9-0   1-9-0   1-9-0   1-9-0   1-9-0   1-9-0   1-9-0   1-9-0   1-9-0   1-9-0   1-9-0   1-9-0   1-9-0   1-9-0   1-9-0   1-9-0   1-9-0   1-9-0   1-9-0   1-9-0   1-9-0   1-9-0   1-9-0   1-9-0   1-9-0   1-9-0   1-9-0   1-9-0   1-9-0   1-9-0   1-9-0   1-9-0   1-9-0   1-9-0   1-9-0   1-9-0   1-9-0   1-9-0   1-9-0   1-9-0   1-9-0   1-9-0   1-9-0   1-9-0   1-9-0   1-9-0   1-9-0   1-9-0   1-9-0   1-9-0   1-9-0   1-9-0   1-9-0   1-9-0   1-9-0   1-9-0   1-9-0   1-9-0   1-9-0   1-9-0   1-9-0   1-9-0   1-9-0   1-9-0   1-9-0   1-9-0   1-9-0   1-9-0   1-9-0   1-9-0   1-9-0	1-4-0         6th         Ad Lindsey         2009         5-7-0         4-2-0         1-4-0         0-1-0         1-7-0         6th North Mark Man           1-4-0         t4th         Gwinn Henry         2010         3-9-0         3-4-0         0-4-0         0-1-0         1-7-0         6th North Turner Gill           0-5-0         6th         Gwinn Henry         2011         2-10-0         2-4-0         0-5-0         0-1-0         0-9-0         10th         Turner Gill           2-3-0         4th         Gwinn Henry         2012         1-11-0         1-5-0         0-6-0          0-9-0         10th         Charlie W           1-4-0         t5th         Gwinn Henry         2013         3-9-0         3-4-0         0-5-0          1-8-0         10th         Charlie W           2-3-0         t4th         Henry Shenk         2014         3-9-0         3-3-0         0-6-0          1-8-0         9th         Charlie W	ili ill Veis
1947   8-1-2   4-0-0   4-0-1   0-1-1   4-0-1   tist   George Sauer   Orange Bowl   2018   3-9-0   2-4-0   1-5-0     1-8-0   10th   David Beaty   2018   3-9-0   2-5-0   1-4-0     1-8-0   10th   David Beaty   2018   3-9-0   2-5-0   1-4-0     1-8-0   10th   David Beaty   2018   3-9-0   2-5-0   1-4-0     1-8-0   10th   Les Miles   2020   0-9-0   0-4-0   0-5-0     0-8   10th   Les Miles   2020   2-10-0   1-5-0   1-5-0     0-8   10th   Les Miles   2020   2-10-0   2-10-0   1-5-0     0-8   10th   Les Miles   2020   2-10-0   2-10-0   2-10-0   2-10-0   2-10-0   2-10-0   2-10-0   2-10-0   2-10-0   2-10-0   2-10-0   2-10-0   2-10-0   2-10-0   2-10-0   2-10-0   2-10-0   2-10-0   2-10-0   2-10-0   2-10-0   2-10-0   2-10-0   2-10-0   2-10-0   2-10-0   2-10-0   2-10-0   2-10-0   2-10-0   2-10-0   2-10-0   2-10-0   2-10-0   2-10-0   2-10-0   2-10-0   2-10-0   2-10-0   2-10-0   2-10-0   2-10-0   2-10-0   2-10-0   2-10-0   2-10-0   2-10-0   2-10-0   2-10-0   2-10-0   2-10-0   2-10-0   2-10-	1-4-0         6th         Ad Lindsey         2009         5-7-0         4-2-0         1-4-0         0-1-0         1-7-0         6th North Mark Man           1-4-0         t4th         Gwinn Henry         2010         3-9-0         3-4-0         0-4-0         0-1-0         1-7-0         6th North Turner Gill           0-5-0         6th         Gwinn Henry         2011         2-10-0         2-4-0         0-5-0         0-1-0         0-9-0         10th         Turner Gill           2-3-0         4th         Gwinn Henry         2012         1-11-0         1-5-0         0-6-0          0-9-0         10th         Charlie W           1-4-0         t5th         Gwinn Henry         2013         3-9-0         3-4-0         0-5-0          1-8-0         10th         Charlie W           2-3-0         t4th         Henry Shenk         2014         3-9-0         3-4-0         0-5-0          1-8-0         10th         Charlie W           2-3-0         t4th         Henry Shenk         2014         3-9-0         3-3-0         0-6-0          1-8-0         9th         Charlie W	ill ill Veis Veis Veis (Clint Bowen final 8 games) aaty
BIG SEVEN CONFERENCE (1948-56)  VEAR OVERALL HOME AWAY NEUTRAL CONF. FINISH COACH POSTSEASON 2021 2-10-0 1-5-0 1-5-0 0-8 10th Les Miles 2020 0-9-0 0-4-0 0-5-0 0-8 10th Les Miles 2020 0-9-0 0-4-0 0-5-0 1-5-0 1-5-0 1-5-0 1-5-0 1-5-0 1-5-0 1-5-0 1-5-0 1-5-0 1-5-0 1-5-0 1-5-0 1-5-0 1-5-0 1-5-0 1-5-0 1-5-0 1-5-0 1-5-0 1-5-0 1-5-0 1-5-0 1-5-0 1-5-0 1-5-0 1-5-0 1-5-0 1-5-0 1-5-0 1-5-0 1-5-0 1-5-0 1-5-0 1-5-0 1-5-0 1-5-0 1-5-0 1-5-0 1-5-0 1-5-0 1-5-0 1-5-0 1-5-0 1-5-0 1-5-0 1-5-0 1-5-0 1-5-0 1-5-0 1-5-0 1-5-0 1-5-0 1-5-0 1-5-0 1-5-0 1-5-0 1-5-0 1-5-0 1-5-0 1-5-0 1-5-0 1-5-0 1-5-0 1-5-0 1-5-0 1-5-0 1-5-0 1-5-0 1-5-0 1-5-0 1-5-0 1-5-0 1-5-0 1-5-0 1-5-0 1-5-0 1-5-0 1-5-0 1-5-0 1-5-0 1-5-0 1-5-0 1-5-0 1-5-0 1-5-0 1-5-0 1-5-0 1-5-0 1-5-0 1-5-0 1-5-0 1-5-0 1-5-0 1-5-0 1-5-0 1-5-0 1-5-0 1-5-0 1-5-0 1-5-0 1-5-0 1-5-0 1-5-0 1-5-0 1-5-0 1-5-0 1-5-0 1-5-0 1-5-0 1-5-0 1-5-0 1-5-0 1-5-0 1-5-0 1-5-0 1-5-0 1-5-0 1-5-0 1-5-0 1-5-0 1-5-0 1-5-0 1-5-0 1-5-0 1-5-0 1-5-0 1-5-0 1-5-0 1-5-0 1-5-0 1-5-0 1-5-0 1-5-0 1-5-0 1-5-0 1-5-0 1-5-0 1-5-0 1-5-0 1-5-0 1-5-0 1-5-0 1-5-0 1-5-0 1-5-0 1-5-0 1-5-0 1-5-0 1-5-0 1-5-0 1-5-0 1-5-0 1-5-0 1-5-0 1-5-0 1-5-0 1-5-0 1-5-0 1-5-0 1-5-0 1-5-0 1-5-0 1-5-0 1-5-0 1-5-0 1-5-0 1-5-0 1-5-0 1-5-0 1-5-0 1-5-0 1-5-0 1-5-0 1-5-0 1-5-0 1-5-0 1-5-0 1-5-0 1-5-0 1-5-0 1-5-0 1-5-0 1-5-0 1-5-0 1-5-0 1-5-0 1-5-0 1-5-0 1-5-0 1-5-0 1-5-0 1-5-0 1-5-0 1-5-0 1-5-0 1-5-0 1-5-0 1-5-0 1-5-0 1-5-0 1-5-0 1-5-0 1-5-0 1-5-0 1-5-0 1-5-0 1-5-0 1-5-0 1-5-0 1-5-0 1-5-0 1-5-0 1-5-0 1-5-0 1-5-0 1-5-0 1-5-0 1-5-0 1-5-0 1-5-0 1-5-0 1-5-0 1-5-0 1-5-0 1-5-0 1-5-0 1-5-0 1-5-0 1-5-0 1-5-0 1-5-0 1-5-0 1-5-0 1-5-0 1-5-0 1-5-0 1-5-0 1-5-0 1-5-0 1-5-0 1-5-0 1-5-0 1-5-0 1-5-0 1-5-0 1-5-0 1-5-0 1-5-0 1-5-0 1-5-0 1-5-0 1-5-0 1-5-0 1-5-0 1-5-0 1-5-0 1-5-0 1-5-0 1-5-0 1-5-0 1-5-0 1-5-0 1-5-0 1-5-0 1-5-0 1-5-0 1-5-0 1-5-0 1-5-0 1-5-0 1-5-0 1-5-0 1-5-0 1-5-0 1-5-0 1-5-0 1-5-0 1-5-0 1-5-0 1-5-0 1-5-0 1-5-0 1-5-0 1-5-0 1-5-0 1-5-0 1-5-0 1-5-0 1-5-0 1-5-0 1-5-0 1-5-0 1-5-0 1-5-0 1-5-0 1-5-0 1-5-0 1-5-0 1-5-0 1-5-0 1-5-0 1-5-0 1-5-0 1-5-0 1-5-0 1-5-0 1-5	1-4-0         6th         Ad Lindsey         2009         5-7-0         4-2-0         1-4-0         0-1-0         1-7-0         6th North Mark Man           1-4-0         t4th         Gwinn Henry         2010         3-9-0         3-4-0         0-4-0         0-1-0         1-7-0         6th North Turner Gill           0-5-0         6th         Gwinn Henry         2011         2-10-0         2-4-0         0-5-0         0-1-0         0-9-0         10th         Turner Gill           2-3-0         4th         Gwinn Henry         2012         1-11-0         1-5-0         0-6-0          0-9-0         10th         Charlie W           1-4-0         t5th         Gwinn Henry         2013         3-9-0         3-4-0         0-5-0          1-8-0         10th         Charlie W           2-3-0         t4th         Henry Shenk         2014         3-9-0         3-3-0         0-6-0          1-8-0         9th         Charlie W           1-4-0         5th         Henry Shenk         2015         0-12-0         0-7-0         0-5-0          1-8-0         10th         David Bea           1-3-1         5th         Henry Shenk         2016         2-10-0	ill Veis Veis Veis (Clint Bowen final 8 games) Jaty
Sign   Seven Conference (1948-56)   2020 0-9-0 0-4-0 0-5-0 0-8 10th   Les Miles	1-4-0         6th         Ad Lindsey         2009         5-7-0         4-2-0         1-4-0         0-1-0         1-7-0         6th North Mark Man           1-4-0         t4th         Gwinn Henry         2010         3-9-0         3-4-0         0-4-0         0-1-0         1-7-0         6th North Turner Gill           0-5-0         6th         Gwinn Henry         2011         2-10-0         2-4-0         0-5-0         0-1-0         0-9-0         10th         Turner Gill           2-3-0         4th         Gwinn Henry         2012         1-11-0         1-5-0         0-6-0          0-9-0         10th         Charlie W           1-4-0         t5th         Gwinn Henry         2013         3-9-0         3-4-0         0-5-0          1-8-0         10th         Charlie W           2-3-0         t4th         Henry Shenk         2014         3-9-0         3-3-0         0-6-0          1-8-0         9th         Charlie W           1-4-0         5th         Henry Shenk         2015         0-12-0         0-7-0         0-5-0          1-8-0         9th         David Bea           1-3-1         5th         Henry Shenk         2016         2-10-0	ill ill Veis Veis Veis (Clint Bowen final 8 games) vaty vaty vaty
YEAR         OVERALL HOME         AWAY NEUTRAL CONF. FINISH COACH         POSTSEASON         2021 2-10-0 1-5-0 1-5-0 1-5-0 0-8 10th Lance Leipold 1-5-0 1-5-0 0-8 10th Lance Leipold 2022 6-7 4-2 2-4 0-1 3-6 8th Lance Leipold 2022 6-7 4-2 2-4 0-1 3-6 8th Lance Leipold 2022 6-7 4-2 2-4 0-1 3-6 8th Lance Leipold 2022 6-7 4-2 2-4 0-1 3-6 8th Lance Leipold 2022 6-7 4-2 2-4 0-1 3-6 8th Lance Leipold 2022 6-7 4-2 2-4 0-1 3-6 8th Lance Leipold 2022 6-7 4-2 2-4 0-1 3-6 8th Lance Leipold 2022 6-7 4-2 2-4 0-1 3-6 8th Lance Leipold 2022 6-7 4-2 2-4 0-1 3-6 8th Lance Leipold 2022 6-7 4-2 2-4 0-1 3-6 8th Lance Leipold 2022 6-7 4-2 2-4 0-1 3-6 8th Lance Leipold 2022 6-7 4-2 2-4 0-1 3-6 8th Lance Leipold 2022 6-7 4-2 2-4 0-1 3-6 8th Lance Leipold 2022 6-7 4-2 2-4 0-1 3-6 8th Lance Leipold 2022 6-7 4-2 2-4 0-1 3-6 8th Lance Leipold 2022 6-7 4-2 2-4 0-1 3-6 8th Lance Leipold 2022 6-7 4-2 2-4 0-1 3-6 8th Lance Leipold 2022 6-7 4-2 2-4 0-1 3-6 8th Lance Leipold 2022 6-7 4-2 2-4 0-1 3-6 8th Lance Leipold 2022 6-7 4-2 2-4 0-1 3-6 8th Lance Leipold 2022 6-7 4-2 2-4 0-1 3-6 8th Lance Leipold 2022 6-7 4-2 2-4 0-1 3-6 8th Lance Leipold 2022 6-7 4-2 2-4 0-1 3-6 8th Lance Leipold 2022 6-7 4-2 2-4 0-1 3-6 8th Lance Leipold 2022 6-7 4-2 2-4 0-1 3-6 8th Lance Leipold 2022 6-7 4-2 2-4 0-1 3-6 8th Lance Leipold 2022 6-7 4-2 2-4 0-1 3-6 8th Lance Leipold 2022 6-7 4-2 2-4 0-1 3-6 8th Lance Leipold 2022 6-7 4-2 2-4 0-1 3-6 8th Lance Leipold 2022 6-7 4-2 2-4 0-1 3-6 8th Lance Leipold 2022 6-7 4-2 2-4 0-1 3-6 8th Lance Leipold 2022 6-7 4-2 2-4 0-1 3-6 8th Lance Leipold 2022 6-7 4-2 2-4 0-1 3-6 8th Lance Leipold 2022 6-7 4-2 2-4 0-1 3-6 8th Lance Leipold 2022 6-7 4-2 2-4 0-1 3-6 8th Lance Leipold 2022 6-7 4-2 2-4 0-1 3-6 8th Lance Leipold 2022 6-7 4-2 2-4 0-1 3-6 8th Lance Leipold 2022 6-7 4-2 2-4 0-1 3-6 8th Lance Leipold 2022 6-7 4-2 2-4 0-1 3-6 8th Lance Leipold 2022 6-7 4-2 2-4 0-1 3-6 8th Lance Leipold 2022 6-7 4-2 2-4 0-1 3-6 8th Lance Leipold 2022 6-7 4-2 2-4 0-1 3-6 8th Lance Le	1-4-0         6th         Ad Lindsey         2009         5-7-0         4-2-0         1-4-0         0-1-0         1-7-0         6th North Mark Man           1-4-0         t4th         Gwinn Henry         2010         3-9-0         3-4-0         0-4-0         0-1-0         1-7-0         6th North Turner Gill           0-5-0         6th         Gwinn Henry         2011         2-10-0         2-4-0         0-5-0         0-1-0         0-9-0         10th         Turner Gill           1-3-0         4th         Gwinn Henry         2012         1-11-0         1-5-0         0-6-0          0-9-0         10th         Charlie W           1-4-0         t5th         Gwinn Henry         2013         3-9-0         3-4-0         0-5-0          0-9-0         10th         Charlie W           2-3-0         t4th         Henry Shenk         2014         3-9-0         3-3-0         0-6-0          1-8-0         9th         Charlie W           1-4-0         5th         Henry Shenk         2015         0-12-0         0-7-0         0-5-0          0-9-0         10th         David Bea           1-3-1         5th         Henry Shenk         2016         2-10-0	ill ill Veis Veis (Clint Bowen final 8 games) aaty aaty aaty aaty
948   7-3-0   3-2-0   4-1-0     4-2-0   3rd   J.V. Sikes   2022   6-7   4-2   2-4   0-1   3-6   8th   Lance Leipold   1949   5-5-0   2-3-0   3-2-0     2-4-0   5th   J.V. Sikes   2022   6-7   4-2   2-4   0-1   3-6   8th   Lance Leipold   1949   5-5-0   2-3-0   3-2-0     2-4-0   5th   J.V. Sikes   707ALS   0VERALL   HOME   AWAY   NEUTRAL   CONFE   1951   8-2-0   5-0-0   3-2-0     4-2-0   3rd   J.V. Sikes   594-665-58   366-288-25   199-350-27   29-27-6   247-4   1952   2-8-0   1-4-0   1-4-0     2-4-0   14th   J.V. Sikes   1953   2-8-0   1-4-0   1-4-0     2-4-0   14th   J.V. Sikes   1954   1-4-0   1-4-0     2-4-0   14th   J.V. Sikes   1955   3-6-1   3-2-1   0-4-0     1-4-1   15th   Chuck Mather   1-4-1   15th   Chuck Mather   1-4-1   1-5-1   1-5-1   1-5-1   1-5-1   1-5-1   1-5-1   1-5-1   1-5-1   1-5-1   1-5-1   1-5-1   1-5-1   1-5-1   1-5-1   1-5-1   1-5-1   1-5-1   1-5-1   1-5-1   1-5-1   1-5-1   1-5-1   1-5-1   1-5-1   1-5-1   1-5-1   1-5-1   1-5-1   1-5-1   1-5-1   1-5-1   1-5-1   1-5-1   1-5-1   1-5-1   1-5-1   1-5-1   1-5-1   1-5-1   1-5-1   1-5-1   1-5-1   1-5-1   1-5-1   1-5-1   1-5-1   1-5-1   1-5-1   1-5-1   1-5-1   1-5-1   1-5-1   1-5-1   1-5-1   1-5-1   1-5-1   1-5-1   1-5-1   1-5-1   1-5-1   1-5-1   1-5-1   1-5-1   1-5-1   1-5-1   1-5-1   1-5-1   1-5-1   1-5-1   1-5-1   1-5-1   1-5-1   1-5-1   1-5-1   1-5-1   1-5-1   1-5-1   1-5-1   1-5-1   1-5-1   1-5-1   1-5-1   1-5-1   1-5-1   1-5-1   1-5-1   1-5-1   1-5-1   1-5-1   1-5-1   1-5-1   1-5-1   1-5-1   1-5-1   1-5-1   1-5-1   1-5-1   1-5-1   1-5-1   1-5-1   1-5-1   1-5-1   1-5-1   1-5-1   1-5-1   1-5-1   1-5-1   1-5-1   1-5-1   1-5-1   1-5-1   1-5-1   1-5-1   1-5-1   1-5-1   1-5-1   1-5-1   1-5-1   1-5-1   1-5-1   1-5-1   1-5-1   1-5-1   1-5-1   1-5-1   1-5-1   1-5-1   1-5-1   1-5-1   1-5-1   1-5-1   1-5-1   1-5-1   1-5-1   1-5-1   1-5-1   1-5-1   1-5-1   1-5-1   1-5-1   1-5-1   1-5-1   1-5-1   1-5-1   1-5-1   1-5-1   1-5-1   1-5-1   1-5-1   1-5-1   1-5-1   1-5-1   1-5-1   1-5-1   1-5-1   1-5-1   1-5-1   1-5-1   1-5-1   1-5-1	1-4-0         6th         Ad Lindsey         2009         5-7-0         4-2-0         1-4-0         0-1-0         1-7-0         6th North Mark Man           1-4-0         t4th         Gwinn Henry         2010         3-9-0         3-4-0         0-4-0         0-1-0         1-7-0         6th North Turner Gill           0-5-0         6th         Gwinn Henry         2011         2-10-0         2-4-0         0-5-0         0-1-0         0-9-0         10th         Turner Gill           2-3-0         4th         Gwinn Henry         2012         1-11-0         1-5-0         0-6-0          0-9-0         10th         Charlie W           1-4-0         15th         Gwinn Henry         2013         3-9-0         3-4-0         0-5-0          0-9-0         10th         Charlie W           2-3-0         14th         Henry Shenk         2014         3-9-0         3-3-0         0-6-0          1-8-0         9th         Charlie W           1-4-0         5th         Henry Shenk         2015         0-12-0         0-7-0         0-5-0          0-9-0         10th         David Bea           4-1-0         1tst         George Sauer         2017         1-11-0 <td>ill ill Veis Veis Veis (Clint Bowen final 8 games) vaty vaty vaty</td>	ill ill Veis Veis Veis (Clint Bowen final 8 games) vaty vaty vaty
949   5-5-0   2-3-0   3-2-0     2-4-0   5th   J.V. Sikes   TOTALS   OVERALL   HOME   AWAY   NEUTRAL   CONFE    950   6-4-0   2-3-0   4-1-0     3-3-0   4th   J.V. Sikes   TOTALS   OVERALL   HOME   AWAY   NEUTRAL   CONFE    951   8-2-0   5-0-0   3-2-0     4-2-0   3rd   J.V. Sikes   594-665-58   366-288-25   199-350-27   29-27-6   247-4    952   7-3-0   4-2-0   3-1-0     3-3-0   5th   J.V. Sikes    953   2-8-0   1-4-0   1-4-0     2-4-0   14th   J.V. Sikes    954   0-10-0   0-6-0   0-4-0     0-6-0   7th   Chuck Mather    955   3-6-1   3-2-1   0-4-0     1-4-1   15th   Chuck Mather	1-4-0         6th         Ad Lindsey         2009         5-7-0         4-2-0         1-4-0         0-1-0         1-7-0         6th North Mark Man           1-4-0         t4th         Gwinn Henry         2010         3-9-0         3-4-0         0-4-0         0-1-0         1-7-0         6th North Turner Gill           0-5-0         6th         Gwinn Henry         2011         2-10-0         2-4-0         0-5-0         0-1-0         0-9-0         10th         Turner Gill           2-3-0         4th         Gwinn Henry         2012         1-11-0         1-5-0         0-6-0          0-9-0         10th         Charlie W           2-3-0         t4th         Henry Shenk         2013         3-9-0         3-4-0         0-5-0          1-8-0         10th         Charlie W           2-3-0         t4th         Henry Shenk         2013         3-9-0         3-4-0         0-5-0          1-8-0         10th         Charlie W           1-4-0         5th         Henry Shenk         2015         0-12-0         0-7-0         0-5-0          1-8-0         10th         David Bea           1-3-1         5th         Henry Shenk         2016         2-10-0 <td>ill ill Veis Veis Veis Veis (Clint Bowen final 8 games) eaty aaty aaty aaty aaty</td>	ill ill Veis Veis Veis Veis (Clint Bowen final 8 games) eaty aaty aaty aaty aaty
1950   6-4-0   2-3-0   4-1-0     3-3-0   4th   J.V. Sikes   TOTALS   OVERALL   HOME   AWAY   NEUTRAL   CONFE     1951   8-2-0   5-0-0   3-2-0     4-2-0   3rd   J.V. Sikes   594-665-58   366-288-25   199-350-27   29-27-6   247-4     1952   7-3-0   4-2-0   3-1-0     3-3-0   5th   J.V. Sikes     1953   2-8-0   1-4-0   1-4-0     2-4-0   t4th   J.V. Sikes     1954   0-10-0   0-6-0   0-4-0     0-6-0   7th   Chuck Mather     1955   3-6-1   3-2-1   0-4-0     1-4-1   t5th   Chuck Mather	1-4-0         6th         Ad Lindsey         2009         5-7-0         4-2-0         1-4-0         0-1-0         1-7-0         6th North Mark Man           1-4-0         t4th         Gwinn Henry         2010         3-9-0         3-4-0         0-4-0         0-1-0         1-7-0         6th North Turner Gill           0-5-0         6th         Gwinn Henry         2011         2-10-0         2-4-0         0-5-0         0-1-0         0-9-0         10th         Turner Gill           2-3-0         4th         Gwinn Henry         2012         1-11-0         1-5-0         0-6-0          0-9-0         10th         Charlie W           2-3-0         t4th         Henry Shenk         2013         3-9-0         3-4-0         0-5-0          1-8-0         10th         Charlie W           2-3-0         t4th         Henry Shenk         2013         3-9-0         3-4-0         0-5-0          1-8-0         10th         Charlie W           2-3-0         t4th         Henry Shenk         2015         0-12-0         0-7-0         0-5-0          1-8-0         10th         David Bea           1-3-1         5th         Henry Shenk         2016         2-10-0 <td>iii veis Veis Veis Veis (Clint Bowen final 8 games) aaty aaty aaty aaty aaty</td>	iii veis Veis Veis Veis (Clint Bowen final 8 games) aaty aaty aaty aaty aaty
1951   8-2-0   5-0-0   3-2-0     4-2-0   3rd   J.V. Sikes   594-665-58   366-288-25   199-350-27   29-27-6   247-4   1952   7-3-0   4-2-0   3-1-0     3-3-0   5th   J.V. Sikes   594-665-58   366-288-25   199-350-27   29-27-6   247-4   1953   2-8-0   1-4-0   1-4-0     2-4-0   5th   J.V. Sikes   1953   2-8-0   1-4-0   1-4-0     2-4-0   5th   J.V. Sikes   1954   0-10-0   0-6-0   0-4-0   0-6-0   0-4-0     0-6-0   7th   Chuck Mather   1955   3-6-1   3-2-1   0-4-0     1-4-1   15th   Chuck Mather	1-4-0         6th         Ad Lindsey         2009         5-7-0         4-2-0         1-4-0         0-1-0         1-7-0         6th North Mark Man           1-4-0         t4th         Gwinn Henry         2010         3-9-0         3-4-0         0-4-0         0-1-0         1-7-0         6th North Turner Gill           0-5-0         6th         Gwinn Henry         2011         2-10-0         2-4-0         0-5-0         0-1-0         0-9-0         10th         Turner Gill           2-3-0         4th         Gwinn Henry         2012         1-11-0         1-5-0         0-6-0          0-9-0         10th         Charlie W           1-4-0         15th         Gwinn Henry         2013         3-9-0         3-3-0         0-6-0          1-8-0         10th         Charlie W           2-3-0         14th         Henry Shenk         2014         3-9-0         3-3-0         0-6-0          1-8-0         9th         Charlie W           1-4-0         5th         Henry Shenk         2015         0-12-0         0-7-0         0-5-0          0-9-0         10th         David Bea           4-1-0         1tst         George Sauer         2016         2-10-0 <td>ill ill Veis Veis Veis Veis Veis (Clint Bowen final 8 games) vaty vaty vaty vaty vaty vaty vaty vaty</td>	ill ill Veis Veis Veis Veis Veis (Clint Bowen final 8 games) vaty vaty vaty vaty vaty vaty vaty vaty
1952	1-4-0         6th         Ad Lindsey         2009         5-7-0         4-2-0         1-4-0         0-1-0         1-7-0         6th North Mark Man           1-4-0         t4th         Gwinn Henry         2010         3-9-0         3-4-0         0-4-0         0-1-0         1-7-0         6th North Turner Gill           0-5-0         6th         Gwinn Henry         2011         2-10-0         2-4-0         0-5-0         0-1-0         0-9-0         10th         Turner Gill           2-3-0         4th         Gwinn Henry         2012         1-11-0         1-5-0         0-6-0          0-9-0         10th         Charlie W           1-4-0         t5th         Gwinn Henry         2013         3-9-0         3-3-0         0-6-0          1-8-0         10th         Charlie W           2-3-0         t4th         Henry Shenk         2014         3-9-0         3-3-0         0-6-0          1-8-0         9th         Charlie W           1-4-0         5th         Henry Shenk         2016         2-10-0         0-7-0         0-5-0          0-9-0         10th         David Bea           4-1-0         1tst         George Sauer         2016         2-10-0 <td>iii veis Veis Veis Veis (Clint Bowen final 8 games) aaty aaty aaty aaty aaty</td>	iii veis Veis Veis Veis (Clint Bowen final 8 games) aaty aaty aaty aaty aaty
1953 Z-8-0 1-4-0 1-4-0 Z-4-0 14th J.V. Sikes 1954 0-10-0 0-6-0 0-4-0 0-6-0 7th Chuck Mather 1955 3-6-1 3-2-1 0-4-0 1-4-1 t5th Chuck Mather	1-4-0         6th         Ad Lindsey         2009         5-7-0         4-2-0         1-4-0         0-1-0         1-7-0         6th North Mark Man           1-4-0         t4th         Gwinn Henry         2010         3-9-0         3-4-0         0-4-0         0-1-0         1-7-0         6th North Turner Gill           0-5-0         6th         Gwinn Henry         2011         2-10-0         2-4-0         0-5-0         0-1-0         0-9-0         10th         Turner Gill           2-3-0         4th         Gwinn Henry         2012         1-11-0         1-5-0         0-6-0          0-9-0         10th         Charlie W           2-3-0         t4th         Henry Shenk         2013         3-9-0         3-4-0         0-5-0          1-8-0         10th         Charlie W           2-3-0         t4th         Henry Shenk         2013         3-9-0         3-4-0         0-5-0          1-8-0         10th         Charlie W           2-3-0         t4th         Henry Shenk         2015         0-12-0         0-7-0         0-5-0          1-8-0         10th         David Bea           1-3-1         5th         Henry Shenk         2016         2-10-0 <td>iii iii Veis Veis Veis Veis Veis (Clint Bowen final 8 games) valty valty valty valty valty iaty iaty ipold Liberty Bowl</td>	iii iii Veis Veis Veis Veis Veis (Clint Bowen final 8 games) valty valty valty valty valty iaty iaty ipold Liberty Bowl
1955 3-6-1 3-2-1 0-4-0 1-4-1 t5th Chuck Mather	1-4-0         6th         Ad Lindsey         2009         5-7-0         4-2-0         1-4-0         0-1-0         1-7-0         6th North Mark Man           1-4-0         t4th         Gwinn Henry         2010         3-9-0         3-4-0         0-4-0         0-1-0         1-7-0         6th North Turner Gill           0-5-0         6th         Gwinn Henry         2011         2-10-0         2-4-0         0-5-0         0-1-0         0-9-0         10th         Turner Gill           2-3-0         4th         Gwinn Henry         2012         1-11-0         1-5-0         0-6-0          0-9-0         10th         Charlie W           1-4-0         t5th         Gwinn Henry         2013         3-9-0         3-3-0         0-6-0          1-8-0         10th         Charlie W           1-4-0         t5th         Henry Shenk         2014         3-9-0         3-3-0         0-6-0          1-8-0         9th         Charlie W           1-4-0         5th         Henry Shenk         2016         2-10-0         2-4-0         0-6-0          1-8-0         10th         David Bea           4-1-0         t1st         George Sauer         2016         2-10-0 <td>ill ill Veis Veis Veis Veis Veis (Clint Bowen final 8 games) eaty eaty eaty eaty eaty eaty eaty injoid Liberty Bowl</td>	ill ill Veis Veis Veis Veis Veis (Clint Bowen final 8 games) eaty eaty eaty eaty eaty eaty eaty injoid Liberty Bowl
	1-4-0         6th         Ad Lindsey         2009         5-7-0         4-2-0         1-4-0         0-1-0         1-7-0         6th North Mark Man           1-4-0         t4th         Gwinn Henry         2010         3-9-0         3-4-0         0-4-0         0-1-0         1-7-0         6th North Turner Gill           0-5-0         6th         Gwinn Henry         2011         2-10-0         2-4-0         0-5-0         0-1-0         0-9-0         10th         Turner Gill           2-3-0         4th         Gwinn Henry         2012         1-11-0         1-5-0         0-6-0          0-9-0         10th         Charlie W           1-4-0         t5th         Gwinn Henry         2013         3-9-0         3-3-0         0-6-0          1-8-0         10th         Charlie W           2-3-0         t4th         Henry Shenk         2014         3-9-0         3-3-0         0-6-0          1-8-0         9th         Charlie W           1-4-0         5th         Henry Shenk         2016         2-10-0         2-4-0         0-6-0          1-8-0         10th         David Bea           4-1-0         Itst         George Sauer         Orange Bowl         20	ill ill Veis Veis Veis Veis Veis (Clint Bowen final 8 games) eaty eaty eaty eaty eaty eaty eaty injoid Liberty Bowl
טככ טככ טכר ב-4-U ו-ט-כ טככ	1-4-0         6th         Ad Lindsey         2009         5-7-0         4-2-0         1-4-0         0-1-0         1-7-0         6th North Mark Man           1-4-0         t4th         Gwinn Henry         2010         3-9-0         3-4-0         0-4-0         0-1-0         1-7-0         6th North Turner Gill           0-5-0         6th         Gwinn Henry         2011         2-10-0         2-4-0         0-5-0         0-1-0         0-9-0         10th         Turner Gill           2-3-0         4th         Gwinn Henry         2012         1-11-0         1-5-0         0-6-0          0-9-0         10th         Charlie W           1-4-0         15th         Gwinn Henry         2013         3-9-0         3-3-0         0-6-0          1-8-0         10th         Charlie W           2-3-0         14th         Henry Shenk         2014         3-9-0         3-3-0         0-6-0          1-8-0         9th         Charlie W           1-4-0         5th         Henry Shenk         2016         2-10-0         2-4-0         0-6-0          1-8-0         10th         David Bea           4-1-0         Itst         George Sauer         Orange Bowl         20	ill ill Veis Veis Veis Veis Veis (Clint Bowen final 8 games) eaty eaty eaty eaty eaty eaty eaty injoid Liberty Bowl
	1-4-0         6th         Ad Lindsey         2009         5-7-0         4-2-0         1-4-0         0-1-0         1-7-0         6th North Mark Man           1-4-0         t4th         Gwinn Henry         2010         3-9-0         3-4-0         0-4-0         0-1-0         1-7-0         6th North Turner Gill           0-5-0         6th         Gwinn Henry         2011         2-10-0         2-4-0         0-5-0         0-1-0         0-9-0         10th         Turner Gill           2-3-0         4th         Gwinn Henry         2012         1-11-0         1-5-0         0-6-0          0-9-0         10th         Charlie W           1-4-0         15th         Gwinn Henry         2013         3-9-0         3-3-0         0-6-0          1-8-0         10th         Charlie W           2-3-0         14th         Henry Shenk         2014         3-9-0         3-3-0         0-6-0          1-8-0         9th         Charlie W           1-4-0         5th         Henry Shenk         2016         2-10-0         0-7-0         0-5-0          1-8-0         10th         David Bea           4-1-3         1st         George Sauer         2017         1-11-0 <td>ill ill Veis Veis Veis Veis Veis (Clint Bowen final 8 games) eaty eaty eaty eaty eaty eaty eaty injoid Liberty Bowl</td>	ill ill Veis Veis Veis Veis Veis (Clint Bowen final 8 games) eaty eaty eaty eaty eaty eaty eaty injoid Liberty Bowl

# **ALL-TIME ASSISTANT COACHES**

A	
Mike Ackerley	1980-82
Vic Adamle	1988-96
Rocky Alt  Dee Andros	1986-87 1953
Dee Andros	1933
В	
Bill Baldridge	1983
Bobby Baldwin	1974
Johnny Barr	2000-01
Tom Batta David Beatv	1979-82 2008-09, 2011
Tim Beck	2005-07
George Bernhardt	1958-66, 1971-74
Greg Blache	1987
Don Blackwelder	1974-78 2002-09
Brandon Blaney Jeff Blasko	2002-09
Ken Blue	1971-74
Jay Bond	1911-15, 1917
Jay Bonds	1983-84
Brian Borland Clint Bowen	2021-Present 2001-09, 2012-19
Todd Bradford	2016-17
Vic Bradford	1946-48
Mitch Browning	1988-96
Sandy Buda	1967-74
Frank Bukaty John W. Bunn	1940 1923-29
Tim Burke	2000-01
C	
Dave Campo	2012-14
Ernest Casini Rick Christie	1935 1983
George Clark	1916
Don Clements	1956
Joe Bob Clements	2008
Jim Cochran	1986-87
W.J. Coleman Earnest Collins	1909 2003-06
Ken Conatser	
	/()()/
	2002 1937-38
Ralph L. Conger Scott Conley	1937-38 1987
Ralph L. Conger Scott Conley John Cooper	1937-38 1987 1967-72
Ralph L. Conger Scott Conley John Cooper Norman Cooper	1937-38 1987 1967-72 1948
Ralph L. Conger Scott Conley John Cooper Norman Cooper Gene Corrotto	1937-38 1987 1967-72
Ralph L. Conger Scott Conley John Cooper Norman Cooper	1937-38 1987 1967-72 1948 1953
Ralph L. Conger Scott Conley John Cooper Norman Cooper Gene Corrotto Forrest B. Cox	1937-38 1987 1967-72 1948 1953 1932-34
Ralph L. Conger Scott Conley John Cooper Norman Cooper Gene Corrotto Forrest B. Cox Dick Crayne DeMontie Cross	1937-38 1987 1967-72 1948 1953 1932-34 1938
Ralph L. Conger Scott Conley John Cooper Norman Cooper Gene Corrotto Forrest B. Cox Dick Crayne DeMontie Cross	1937-38 1987 1967-72 1948 1953 1932-34 1938 2012
Ralph L. Conger Scott Conley John Cooper Norman Cooper Gene Corrotto Forrest B. Cox Dick Crayne DeMontie Cross	1937-38 1987 1967-72 1948 1953 1932-34 1938
Ralph L. Conger Scott Conley John Cooper Norman Cooper Gene Corrotto Forrest B. Cox Dick Crayne DeMontie Cross  Mark Dantonio Alan Davidson Les Davis	1937-38 1987 1967-72 1948 1953 1932-34 1938 2012 1991-94 1925
Ralph L. Conger Scott Conley John Cooper Norman Cooper Gene Corrotto Forrest B. Cox Dick Crayne DeMontie Cross  D Mark Dantonio Alan Davidson Les Davis Brent Dearmon	1937-38 1987 1967-72 1948 1953 1932-34 1938 2012 1991-94 1925 1927 2019-2021
Ralph L. Conger Scott Conley John Cooper Norman Cooper Gene Corrotto Forrest B. Cox Dick Crayne DeMontie Cross  D Mark Dantonio Alan Davidson Les Davis Brent Dearmon	1937-38 1987 1967-72 1948 1953 1932-34 1938 2012 1991-94 1925 1927 2019-2021 2016-17
Ralph L. Conger Scott Conley John Cooper Norman Cooper Gene Corrotto Forrest B. Cox Dick Crayne DeMontie Cross  Mark Dantonio Alan Davidson Les Davis Brent Dearmon Joe DeForest Bruce DeHaven Mike Dickens	1937-38 1987 1967-72 1948 1953 1932-34 1938 2012 1991-94 1925 1927 2019-2021 2016-17 1979-81
Ralph L. Conger Scott Conley John Cooper Norman Cooper Gene Corrotto Forrest B. Cox Dick Crayne DeMontie Cross  D Mark Dantonio Alan Davidson Les Davis Brent Dearmon Joe DeForest Bruce DeHaven Mike Dickers Jim Dickey	1937-38 1987 1967-72 1948 1953 1932-34 1938 2012 1991-94 1925 1927 2019-2021 2016-17 1979-81 1983-85 1937-85
Ralph L. Conger Scott Conley John Cooper Norman Cooper Gene Corrotto Forrest B. Cox Dick Crayne DeMontie Cross  D Mark Dantonio Alan Davidson Les Davis Brent Dearmon Joe DeForest Bruce DeHaven Mike Dickens Jim Dickey Tyrone Dixon	1937-38 1987 1967-72 1948 1953 1932-34 1938 2012 1991-94 1925 1927 2019-2021 2016-17 1979-81 1983-85 1973-74
Ralph L. Conger Scott Conley John Cooper Norman Cooper Gene Corrotto Forrest B. Cox Dick Crayne DeMontie Cross  D Mark Dantonio Alan Davidson Les Davis Brent Dearmon Joe DeForest Bruce DeHaven Mike Dickens Jim Dickey Tyrone Dixon Dave Doeren	1937-38 1987 1967-72 1948 1953 1932-34 1938 2012 1991-94 1925 1927 2019-2021 2016-17 1979-81 1983-85 1973-74 2002-04
Ralph L. Conger Scott Conley John Cooper Norman Cooper Gene Corrotto Forrest B. Cox Dick Crayne DeMontie Cross  D Mark Dantonio Alan Davidson Les Davis Brent Dearmon Joe DeForest Bruce DeHaven Mike Dickens Jim Dickey Tyrone Dixon Dave Doeren Terry Donahue	1937-38 1987 1967-72 1948 1953 1932-34 1938 2012 1991-94 1925 1927 2019-2021 2016-17 1979-81 1983-85 1973-74 2002-04 2002-05 1968-70
Ralph L. Conger Scott Conley John Cooper Norman Cooper Gene Corrotto Forrest B. Cox Dick Crayne DeMontie Cross  D Mark Dantonio Alan Davidson Les Davis Brent Dearmon Joe DeForest Bruce DeHaven Mike Dickens Jim Dickey Tyrone Dixon Dave Doeren Terry Donahue	1937-38 1987 1967-72 1948 1953 1932-34 1938 2012 1991-94 1925 1927 2019-2021 2016-17 1979-81 1983-85 1973-74 2002-04 2002-05 1968-70
Ralph L. Conger Scott Conley John Cooper Norman Cooper Gene Corrotto Forrest B. Cox Dick Crayne DeMontie Cross  D Mark Dantonio Alan Davidson Les Davis Brent Dearmon Joe DeForest Bruce DeHaven Mike Dickens Jim Dickey Tyrone Dixon Dave Doeren Terry Donahue	1937-38 1987 1967-72 1948 1953 1932-34 1938 2012 1991-94 1925 1927 2019-2021 2016-17 1979-81 1983-85 1973-74 2002-04 2002-05 1968-70
Ralph L. Conger Scott Conley John Cooper Norman Cooper Gene Corrotto Forrest B. Cox Dick Crayne DeMontie Cross  D Mark Dantonio Alan Davidson Les Davis Brent Dearmon Joe DeForest Bruce DeHaven Mike Dickens Jim Dickey Tyrone Dixon Dave Doeren Terry Donahue Larry Donovan Kwahn Drake Dave Durkelberger	1937-38 1987 1967-72 1948 1953 1932-34 1938 2012 1991-94 1925 1927 2019-2021 2016-17 1979-81 1983-85 1973-74 2002-04 2002-05 1968-70
Ralph L. Conger Scott Conley John Cooper Norman Cooper Gene Corrotto Forrest B. Cox Dick Crayne DeMontie Cross  D Mark Dantonio Alan Davidson Les Davis Brent Dearmon Joe DeForest Bruce DeHaven Mike Dickens Jim Dickey Tyrone Dixon Dave Doeren Terry Donahue Larry Donovan Kwahn Drake Dave Dunkelberger	1937-38 1987 1967-72 1948 1953 1932-34 1938 2012 1991-94 1925 1927 2019-2021 2016-17 1979-81 1983-85 1973-74 2002-04 2002-05 1968-70 1979 2019-Present 1986-87
Ralph L. Conger Scott Conley John Cooper Norman Cooper Gene Corrotto Forrest B. Cox Dick Crayne DeMontie Cross  D Mark Dantonio Alan Davidson Les Davis Brent Dearmon Joe DeForest Bruce DeHaven Mike Dickens Jim Dickey Tyrone Dixon Dave Doeren Terry Donahue Larry Donovan Kwahn Drake Dave Dunkelberger  E Joshua Eargle	1937-38 1987 1967-72 1948 1953 1932-34 1938 2012 1991-94 1925 1927 2019-2021 2016-17 1979-81 1983-85 1973-74 2002-04 2002-05 1968-70 1979 2019-Present 1986-87
Ralph L. Conger Scott Conley John Cooper Norman Cooper Gene Corrotto Forrest B. Cox Dick Crayne DeMontie Cross  D Mark Dantonio Alan Davidson Les Davis Brent Dearmon Joe DeForest Bruce DeHaven Mike Dickens Jim Dickey Tyrone Dixon Dave Doeren Terry Donahue Larry Donovan Kwahn Drake Dave Dunkelberger  E Joshua Eargle Mike Ekeler	1937-38 1987 1967-72 1948 1953 1932-34 1938 2012 1991-94 1925 1927 2019-2021 2016-17 1979-81 1983-85 1973-74 2002-04 2002-05 1968-70 1979 2019-Present 1986-87
Ralph L. Conger Scott Conley John Cooper Norman Cooper Gene Corrotto Forrest B. Cox Dick Crayne DeMontie Cross  D Mark Dantonio Alan Davidson Les Davis Brent Dearmon Joe DeForest Bruce DeHaven Mike Dickens Jim Dickey Tyrone Dixon Dave Doeren Terry Donahue Larry Donovan Kwahn Drake Dave Dunkelberger  E Joshua Eargle Mike Ekeler	1937-38 1987 1967-72 1948 1953 1932-34 1938 2012 1991-94 1925 1927 2019-2021 2016-17 1979-81 1983-85 1973-74 2002-04 2002-05 1968-70 1979 2019-Present 1986-87
Ralph L. Conger Scott Conley John Cooper Norman Cooper Gene Corrotto Forrest B. Cox Dick Crayne DeMontie Cross  D Mark Dantonio Alan Davidson Les Davis Brent Dearmon Joe DeForest Bruce DeHaven Mike Dickens Jim Dickey Tyrone Dixon Dave Doeren Terry Donahue Larry Donovan Kwahn Drake Dave Dunkelberger  E Joshua Eargle Mike Ekeler D.J. Eliot Vic Eumont	1937-38 1987 1967-72 1948 1953 1932-34 1938 2012 1991-94 1925 1927 2019-2021 2016-17 1979-81 1983-85 1973-74 2002-04 2002-05 1968-70 1979 2019-Present 1986-87
Ralph L. Conger Scott Conley John Cooper Norman Cooper Gene Corrotto Forrest B. Cox Dick Crayne DeMontie Cross  D Mark Dantonio Alan Davidson Les Davis Brent Dearmon Joe DeForest Bruce DeHaven Mike Dickens Jim Dickey Tyrone Dixon Dave Doeren Terry Donahue Larry Donovan Kwahn Drake Dave Dunkelberger  E Joshua Eargle Mike Ekeler D.J. Eliot Vic Eumont	1937-38 1987 1967-72 1948 1953 1932-34 1938 2012 1991-94 1925 1927 2019-2021 2016-17 1979-81 1983-85 1973-74 2002-04 2002-05 1968-70 1979 2019-Present 1986-87 2020-2021 2019-2021 2019-2021 2019-2021 2019-2021 1984-89
Ralph L. Conger Scott Conley John Cooper Norman Cooper Gene Corrotto Forrest B. Cox Dick Crayne DeMontie Cross  D Mark Dantonio Alan Davidson Les Davis Brent Dearmon Joe DeForest Bruce DeHaven Mike Dickens Jim Dickey Tyrone Dixon Dave Doeren Terry Donahue Larry Donovan Kwahn Drake Dave Dunkelberger  E Joshua Eargle Mike Ekeler D.J. Eliot Vic Eumont  F Don Fambrough	1937-38 1987 1967-72 1948 1953 1932-34 1938 2012 1991-94 1925 1927 2019-2021 2016-17 1979-81 1983-85 1973-74 2002-04 2002-05 1968-70 1979 2019-Present 1986-87 2019-2021 2019 2019-2021 1984-89
Ralph L. Conger Scott Conley John Cooper Norman Cooper Gene Corrotto Forrest B. Cox Dick Crayne DeMontie Cross  D Mark Dantonio Alan Davidson Les Davis Brent Dearmon Joe DeForest Bruce DeHaven Mike Dickens Jim Dickey Tyrone Dixon Dave Doeren Terry Donahue Larry Donovan Kwahn Drake Dave Dunkelberger  E Joshua Eargle Mike Ekeler D.J. Eliot Vic Eumont F Don Fambrough Mark Farley	1937-38 1987 1967-72 1948 1953 1932-34 1938 2012 1991-94 1925 1927 2019-2021 2016-17 1979-81 1983-85 1973-74 2002-04 2002-05 1968-70 1979 2019-Present 1986-87 2019-2021 2019 2019-2021 1984-89
Ralph L. Conger Scott Conley John Cooper Norman Cooper Gene Corrotto Forrest B. Cox Dick Crayne DeMontie Cross  D Mark Dantonio Alan Davidson Les Davis Brent Dearmon Joe DeForest Bruce DeHaven Mike Dickens Jim Dickey Tyrone Dixon Dave Doeren Terry Donahue Larry Donovan Kwahn Drake Dave Dunkelberger  E Joshua Eargle Mike Ekeler D. J. Eliot Vic Eumont F Don Fambrough Mark Farley Bob Fello Robert Ford	1937-38 1987 1967-72 1948 1953 1932-34 1938 2012 1991-94 1925 1927 2019-2021 2016-17 1979-81 1983-85 1973-74 2002-04 2002-05 1968-70 1979 2019-Present 1986-87 2020-2021 2019-2021 2019-2021 1988-89
Ralph L. Conger Scott Conley John Cooper Norman Cooper Gene Corrotto Forrest B. Cox Dick Crayne DeMontie Cross  Mark Dantonio Alan Davidson Les Davis Brent Dearmon Joe DeForest Bruce DeHaven Mike Dickens Jim Dickey Tyrone Dixon Dave Doeren Terry Donahue Larry Donovan Kwahn Drake Dave Dunkelberger  E Joshua Eargle Mike Ekeler D.J. Eliot Vic Eumont F Don Fambrough Mark Farley Bob Fello Robert Ford Dick Easter	1937-38 1987 1967-72 1948 1953 1953 1932-34 1938 2012 1991-94 1925 1927 2019-2021 2016-17 1979-81 1983-85 1973-74 2002-05 1968-70 1979 2019-Present 1986-87
Ralph L. Conger Scott Conley John Cooper Norman Cooper Gene Corrotto Forrest B. Cox Dick Crayne DeMontie Cross  D Mark Dantonio Alan Davidson Les Davis Brent Dearmon Joe DeForest Bruce DeHaven Mike Dickens Jim Dickey Tyrone Dixon Dave Doeren Terry Donahue Larry Donovan Kwahn Drake Dave Dunkelberger  E Joshua Eargle Mike Ekeler D. J. Eliot Vic Eumont F Don Fambrough Mark Farley Bob Fello Robert Ford	1937-38 1987 1967-72 1948 1953 1953 1932-34 1938 2012 1991-94 1925 1927 2019-2021 2016-17 1979-81 1983-85 1973-74 2002-05 1968-70 1979 2019-Present 1986-87

Scott Fuchs		2021	I-Present
G			
Michael Garrison			1997-98
Al Gebert			1956-57
Mike Getto Denzel Gibbens		1929-39,	, 1947-50 1945
David Gibbs			1995-96
Dave Gillespie			1995-96
Ted Gilmore Bobby Goad			1999 1958-60
Jakc Green			1967
J.B. Grimes			2010-11
Rex Grossart Tim Grunhard			1956-58 2012-13
<b>H</b> John Hadl		1978-81.	1988-89
Ed Hall			1941
"Shorty" Hamil Mike Hankwitz			1905 1995-96
Bill Hargiss		1934	-36, 1938
Tom Hayes			2000
Jeff Hecklinski R.D. Helt			2019 1988-93
R.D. Heil Pat Henderson			2002-04
Hank Hettwer			1974-78
Jim Hillis Stephen C. Hinshav			1988-90 1928-31
J.C. Hixon			1969-70
Vince Hoch			1984-85
William "Red" Hoga	an		1949
Archie Hogg Bob Hubbard			1895 1955
Gary Huff			1987
"Red" Huffman Tony Hull			1945 2016-19
Vic Hurt			1939-42
Gary Hyman			2015
Rob lanello			2012-13
Bob Ingalls			1946-48
J			
Chevis Jackson		2019	-Present
Je'Ney Jackson Clarence James			2007-09
Don James			1956
John Jefferson			1990-93
Bill Jennings Jay Johnson		19	1962-63 99-2000
Justin Johnson			2018
Emmett Jones		2019	-Present
Larry Jones Travis Jones			1977-78 2001-02
<b>K</b> Kevin Kane			2015
Andy Kotelnicki		2021	I-Present
Cliff Kimsey			1948-52
vvait Kiinker		19	97-2000 2019
Les Koenning Klint Kubiak			2015
I			
			1917
Harry Lansing			1939-41
HOWATU LEASIELL			1920 1963-66
Bob Lee			1971-73
John Levra Tommie Liggins			1975-78
Iommie Liggins			1983-85 2015-16
Rob Likens Ad Lindsey			2013-10
			1930-31
Chuck Long Guy Lookabaugh			2010-11
ouy Lookabaugil			1320
M			

F A		
Mike Mallory		2000 1931
Ken Martin		193! 1975-78
Louie Matsakis	3	2007-09. 2014
Billie Matthew	S	1970
Leon McCarty Dave McClain		1912-16 1967-68
Charlie McCull	er	1967-7
Don McLeary		1977-8.
Brian McNeely		198! 2017-18
Doug Meacher Luke Meadows	n :	2017-18 2019-Presen
Todd Middleto	n	1997-2000
		2009. 2018
Reggie Mitche	II	1988-96, 2010-1 1983-86
Mike Monos Howard Morel	and	1983-80
Dick Moselev		1997-2000
Earle Mosley		2005-06
Arthur Mosse		1906-1
Lawrence Mull Paul Murphy	ins	1927, 193 1930
, dui i iui pii y		1330
N		
Dean Nesmith		1943-48
0		
Ben Olison		1968-70
Taiwo Onatolu		2022-Presen
P		
Bill Pace		1954-6
lim Danagos		2021_Drocon
Joe Pannunzio	)	1000 0
E.E. Parry		190
Kenny Perry		2015-18
Jordan Peterso	on	2020-2021, 2022-Presen 2010
Jason Phillips Tim Phillips		1990-96
Wade Phillips		197
Don Diorco		194!
Don Pile		1978-79
Dick Piskotsky		1954-5
Sam Pittman Ted Plumb		200 1972-7:
Dan Davilue		2012-1
Glenn Presnell		104
Dick Purdy		1981-83
Dave Putts		1954-5
Q		
Jan Quarless		1986-8
Nick Quartaro		2002-00
Б.		
Rich Rachel		1979-8: 196: 1984-8: 2005-09, 201- 191: 1975-7:
Ellis Rainsberg	er	196
Bud Ratliff		1984-8
John Reagan		2005-09, 2014
Carl Reese		1975-76
Dick Reich		1975-70 1950 1920 1950 1930
"Tad" Reid		192
Dick Reinking		1956
Max Replogle		1939
Wayne Replog	lie	1939 1940-42, 1945-6 2018
Garrett Riley		2017-18
Mike Rogers		1950
Golden Pat Ru	el	1988-9
Gary Rutledge		1956 1988-96 1975-7
6		
Frank Sabatini		195: 1925-2 1997-2000 2021-Presen
John Sabo		1925-2
Bill Salmon		1997-2000
Rill Schapko	iei	ZUZI-Presen
Flmor Schaake		1112
LITTEL SCHOOLE		1943-4
Rip Scherer		1943-4
Rip Scherer Karl Schladem		2021-Presen 1966 1943-4- 200 1921-2

AL	ПЕЭ
Paul Schofer	1954-57
Jacob Schoonover	2021-Present
Vince Semary Cassius Sendish	1975-76 2018
Vic Shealy	2010-11
Mike Sheppard David Shirk	
Dan Shonka	1979
Ted Shultz Tom Sims	1924 2009
Chris Simpson	2021-Present
Vantz Singletary Bobby Skahan	2011 1971
Michael Slater	2016
Mike Solari Joe Spencer	1983-85 1972-73
Russell Sprong	1922
Ralph Sproull Aaron Stamn	1915 2010-11
Harold O. Steele	1926-27
Kent Stephenson	1979-82
Norm Stoppell Mano Stukey	1956 1938
Milton Sullivant	1940
Mike Sweatman	1978-82
Т	
Bernie Taylor Floyd Temple	1961-66 1966-74
Calvin Thibodeaux	2015
Dick Tomey	1967-70
Carl Torbush Steve Tovar	2010 2007-08
Larry Travis	1971
Tom Triplett Tucker	1956-62 1902
TUCKEI	1902
<b>U</b> Hub Ulrich	1950-53
<b>U</b> Hub Ulrich Chidera Uzo-Diribe	1950-53 2020-2021
Hub Ulrich Chidera Uzo-Diribe	2020-2021
Hub Ulrich Chidera Uzo-Diribe V Bob Valesente	2020-2021
Hub Ulrich Chidera Uzo-Diribe	2020-2021
Hub Ulrich Chidera Uzo-Diribe V Bob Valesente Lance Van Zandt Scott Vestal	2020-2021 1984-85 1975-76
Hub Ulrich Chidera Uzo-Diribe  V Bob Valesente Lance Van Zandt Scott Vestal  W	2020-2021 1984-85 1975-76
Hub Ulrich Chidera Uzo-Diribe  V Bob Valesente Lance Van Zandt Scott Vestal  W Lynn O. Waldorf Johnathan Wallace	2020-2021 1984-85 1975-76 2013-14 1928 2020-Present
Hub Ulrich Chidera Uzo-Diribe  V Bob Valesente Lance Van Zandt Scott Vestal  W Lynn O. Waldorf Johnathan Wallace George Warhop	2020-2021 1984-85 1975-76 2013-14 1928 2020-Present 1985-86
Hub Ulrich Chidera Uzo-Diribe  V Bob Valesente Lance Van Zandt Scott Vestal  W Lynn O. Waldorf Johnathan Wallace	2020-2021  1984-85 1975-76 2013-14  1928 2020-Present 1985-86 2003-04, 2007-09 1988-96
Hub Ulrich Chidera Uzo-Diribe  V Bob Valesente Lance Van Zandt Scott Vestal  W Lynn O. Waldorf Johnathan Wallace George Warhop Ed Warinner Dave Warner Lauri Wartiainen	2020-2021  1984-85 1975-76 2013-14  1928 2020-Present 1985-86 2003-04, 2007-09 1988-96 1954-57
Hub Ulrich Chidera Uzo-Diribe  V Bob Valesente Lance Van Zandt Scott Vestal  W Lynn O. Waldorf Johnathan Wallace George Warhop Ed Warinner Dave Warner Lauri Wartiainen Morris Watts Doug Weaver	2020-2021  1984-85 1975-76 2013-14  1928 2020-Present 1985-86 2003-04, 2007-09 1988-96 1954-57 1982
Hub Ulrich Chidera Uzo-Diribe  V Bob Valesente Lance Van Zandt Scott Vestal  W Lynn O. Waldorf Johnathan Wallace George Warhop Ed Warinner Dave Warner Lauri Wartiainen Morris Watts Doug Weaver Jim Webster	2020-2021  1984-85 1975-76 2013-14  1928 2020-Present 1985-86 2003-04, 2007-09 1988-96 1954-57 1982 1967-69 1975-78
Hub Ulrich Chidera Uzo-Diribe  V Bob Valesente Lance Van Zandt Scott Vestal  W Lynn O. Waldorf Johnathan Wallace George Warhop Ed Warinner Dave Warner Lauri Wartiainen Morris Watts Doug Weaver Jim Webster Bill Weidlein	2020-2021  1984-85 1975-76 2013-14  1928 2020-Present 1985-86 2003-04, 2007-09 1988-96 1954-57 1982 1967-69 1975-78
Hub Ulrich Chidera Uzo-Diribe  V Bob Valesente Lance Van Zandt Scott Vestal  W Lynn O. Waldorf Johnathan Wallace George Warhop Ed Warinner Dave Warner Lauri Wartiainen Morris Watts Doug Weaver Jim Webster Bill Weidlein Vere Wellman A.H. "Pop" Werner	2020-2021  1984-85 1975-76 2013-14  1928 2020-Present 1985-86 2003-04, 2007-09 1988-96 1954-57 1982 1967-69 1975-78 1914 1964-66 1949-52
Hub Ulrich Chidera Uzo-Diribe  V Bob Valesente Lance Van Zandt Scott Vestal  W Lynn O. Waldorf Johnathan Wallace George Warhop Ed Wariner Dave Warner Lauri Wartiainen Morris Watts Doug Weaver Jim Webster Bill Weidlein Vere Wellman A.H. "Pop" Werner Louis West	2020-2021  1984-85 1975-76 2013-14  1928 2020-Present 1985-86 2003-04, 2007-69 1988-96 1954-57 1982 1967-69 1975-78 1914 1964-66 1949-52
Hub Ulrich Chidera Uzo-Diribe  V Bob Valesente Lance Van Zandt Scott Vestal  W Lynn O. Waldorf Johnathan Wallace George Warhop Ed Wariner Dave Warner Lauri Wartiainen Morris Watts Doug Weaver Jim Webster Bill Weidlein Vere Wellman A.H. "Pop" Werner Louis West	2020-2021  1984-85 1975-76 2013-14  1928 2020-Present 1985-86 2003-04, 2007-69 1988-96 1954-57 1982 1967-69 1975-78 1914 1964-66 1949-52
Hub Ulrich Chidera Uzo-Diribe  V Bob Valesente Lance Van Zandt Scott Vestal  W Lynn O. Waldorf Johnathan Wallace George Warhop Ed Warinner Dave Warner Lauri Wartiainen Morris Watts Doug Weaver Jim Webster Bill Weidlein Vere Wellman A.H. "Pop" Werner Louis West Jack White Ardell Wiegandt Pel Wichit	1984-85 1975-76 2013-14 1928 2020-Present 1985-86 2003-04, 2007-09 1988-96 1954-57 1982 1967-69 1975-78 1914 1964-66 1949-52 1986-87 1975-78
Hub Ulrich Chidera Uzo-Diribe  V Bob Valesente Lance Van Zandt Scott Vestal  W Lynn O. Waldorf Johnathan Wallace George Warhop Edwarner Lauri Wartiainen Morris Watts Doug Weaver Jim Webster Bill Weidlein Vere Wellman A.H. "Pop" Werner Louis West Jack White Ardell Wiegandt Del Wight	1984-85 1975-76 2013-14  1928 2020-Present 1985-86 2003-04, 2007-09 1988-96 1954-57 1982 1967-69 1975-78 1914 1964-66 1949-52 1986-87 1975-78 1997-2000 1997-200
Hub Ulrich Chidera Uzo-Diribe  V Bob Valesente Lance Van Zandt Scott Vestal  W Lynn O. Waldorf Johnathan Wallace George Warhop Edwarner Lauri Wartiainen Morris Watts Doug Weaver Jim Webster Bill Weidlein Vere Wellman A.H. "Pop" Werner Louis West Jack White Ardell Wiegandt Del Wight	1984-85 1975-76 2013-14  1928 2020-Present 1985-86 2003-04, 2007-09 1988-96 1954-57 1982 1967-69 1975-78 1914 1964-66 1949-52 1986-87 1975-78 1997-2000 1997-200
Hub Ulrich Chidera Uzo-Diribe  V Bob Valesente Lance Van Zandt Scott Vestal  W Lynn O. Waldorf Johnathan Wallace George Warhop Ed Warinner Dave Warner Lauri Wartiainen Morris Watts Doug Weaver Jim Webster Bill Weidlein Vere Wellman A.H. "Pop" Werner Louis West Jack White Ardell Wiegandt Del Wight Clayton Williams Ivy Williams Jesse Williams Jesse Williams Jesse Williams	1984-85 1975-76 2013-14  1928 2020-Present 1985-86 2003-04, 2007-09 1988-96 1954-57 1982 1967-69 1975-78 1914 1964-66 1949-52 1986-87 1975-78 1997-2000 1997-98 1978 1979-81 2017-18
Hub Ulrich Chidera Uzo-Diribe  V Bob Valesente Lance Van Zandt Scott Vestal  W Lynn O. Waldorf Johnathan Wallace George Warhop Ed Warinner Dave Warner Lauri Wartiainen Morris Watts Doug Weaver Jim Webster Bill Weidlein Vere Wellman A.H. "Pop" Werner Louis West Jack White Ardell Wiegandt Del Wight Clayton Williams Ivy Williams Jesse Williams Jesse Williams Jesse Williams	1984-85 1975-76 2013-14  1928 2020-Present 1985-86 2003-04, 2007-09 1988-96 1954-57 1982 1967-69 1975-78 1914 1964-66 1949-52 1986-87 1975-78 1997-2000 1997-98 1978 1979-81 2017-18
Hub Ulrich Chidera Uzo-Diribe  V Bob Valesente Lance Van Zandt Scott Vestal  W Lynn O. Waldorf Johnathan Wallace George Warhop Ed Wariner Dave Warner Lauri Wartiainen Morris Watts Doug Weaver Jim Webster Bill Weidlein Vere Wellman A.H. "Pop" Werner Louis West Jack White Ardeil Wiegandt Del Wight Clayton Williams Ivy Williams Jesse Williams Robert Wimberly Buddy Wyatt Darrieli Wyatt	1984-85 1975-76 2013-14  1928 2020-Present 1985-86 2003-04, 2007-09 1988-96 1954-57 1982 1967-69 1975-78 1914 1964-66 1949-52 1986-87 1975-78 1997-2000 1997-200
Hub Ulrich Chidera Uzo-Diribe  V Bob Valesente Lance Van Zandt Scott Vestal  W Lynn O. Waldorf Johnathan Wallace George Warhop Ed Warinner Dave Warner Lauri Wartiainen Morris Watts Doug Weaver Jim Webster Bill Weidlein Vere Wellman A.H. "Pop" Werner Louis West Jack White Ardell Wiegandt Dei Wight Clayton Williams Ivy Williams Jesse Williams Robert Wimberly Buddy Wyatt Darrell Wyatt	2020-2021  1984-85 1975-76 2013-14  1928 2020-Present 1985-86 2003-04, 2007-09 1988-96 1954-57 1982 1967-69 1975-78 1914 1964-66 1949-52 1986-87 1975-78 1997-2000 1997-98 1978-81 1979-81 2010-11 2010-14
Hub Ulrich Chidera Uzo-Diribe  V Bob Valesente Lance Van Zandt Scott Vestal  W Lynn O. Waldorf Johnathan Wallace George Warhop Ed George Warhop Ed George Warhop Ed Johnathan Wallace Horis Wartianen Morris Watts Doug Weaver Jim Webster Bill Weidlein Vere Wellman A.H. "Pop" Werner Louis West Jack White Ardell Wiegandt Del Wight Clayton Williams Iny Williams Jesse Williams Robert Wimberly Buddy Wyatt Darrell Wyatt  Y Zach Yenser	1984-85 1975-76 2013-14  1928 2020-Present 1985-86 2003-04, 2007-09 1988-96 1954-57 1982 1967-69 1975-78 1914 1964-66 1949-52 1986-87 1975-78 1997-2000 1997-98 1978 1979-81 2017-18
Hub Ulrich Chidera Uzo-Diribe  V Bob Valesente Lance Van Zandt Scott Vestal  W Lynn O. Waldorf Johnathan Wallace George Warhop Ed Warinner Dave Warner Lauri Wartiainen Morris Watts Doug Weaver Jim Webster Bill Weidlein Vere Wellman A.H. "Pop" Werner Louis West Jack White Ardeil Wight Clayton Williams Ivy Williams Ivy Williams Robert Wimberly Buddy Wyatt Darrell Wyatt Darrell Wyatt	2020-2021  1984-85 1975-76 2013-14  1928 2020-Present 1985-86 2003-04, 2007-09 1988-96 1954-57 1982 1967-69 1975-78 1914 1964-66 1949-52 1986-87 1975-78 1997-2000 1997-98 1979-81 2017-18 2010-14 1997-2000, 2010

## Contractors Building for the Future of Kansas

### "RCJH!" FROM YOUR PARTNERS AT



JOHN A. **MARSHALL** 

#### **Terry Stensland**

terry.stensland@jamarshall.com 913.601.3414

#### Alex Biddlecombe

alex.biddlecombe@fdccontract.com 816.389.4972





### www.dohertysteel.com

Doherty Steel is a quality-oriented structural steel fabricator and erector that has provided quality products and services since 1959. Today, we continue our tradition of safety and quality.



WATERPROOFING CONTRACTORS, INC.

#### DAVID L. FALLEY

1416 S.W. Auburn Road Topeka, KS 66615-1503 phone 785-478-9538 cell 785-640-6506 fax 785-478-9572 dfalley@rwctopeka.com www.restoration-waterproof.com

#### CLEAN UP AGAIN THIS YEAR, JAYHAWKS!

from your friends at

**CLEANING SUPPLIES** & EQUIPMENT

Lawrence, KS • (800) 727-7876 Serving the Midwest & Supporting K.U. Athletics Since 1943



913-669-8471

cell - 913-953-6061 • fax - 913.937.9414 phone - 913.747.4670 ext. 101

P.O. Box 860814 • Shawnee, KS 66286

MCM | MIDWEST CONCRETE MATERIALS, INC.

3645 E 23rd St, Lawrence, KS 66046 (785) 843-1688 Toll Free (888) 244-2082 www.4mcm.com



COMMERCIAL | INDUSTRIAL | RESIDENTIAL

785.267.2108

GO **JAYHAWKS!** 



1705 N 1399 RD LAWRENCE, KS 66046

> 785-842-9100 FAX 785-842-9113



economy since 1991. Other Locations: Hiawatha, Lawrence & Wichita

supporting your local

5006 Skyway Drive Manhattan, KS 66503

www.hitechinteriors.com

#### Specializing in:

Metal Stud Framing Drywall / Insulation **Acoustical Ceilings** EIFS / Stucco

(785) 539-7266 Fax: (785) 539-6110



www.CentiMark.com

14752 West 107th Street • Lenexa, KS 66215

913-693-4130 • 800-746-8333

## Architects, Engineers & Business Friends Working for the Future of Kansas





- ☑ Residential Concrete
- Commercial Concrete
- Asphalt Work
- ☑ Utility Services
- ☑ Time & Material
- ✓ Trucking

**CONTACT US TODAY!** 

www.sunflowerpaving.com www.rdje.com



1795 E 1500 Rd Lawrence KS 66044 785.424.6400

www.heinenope.com











Table Cloths • Rugs **Dust Control** 

Chef Apparel Promotional Items



913-894-5600 rmustain@aap-kc.com 913-207-7750 913-894-0648

**Associated Air Products, Inc.** 14900 West 107th Street www.aap-kc.com Lenexa, KS 66215

Towels • Aprons • Napkins Excellence in Linen Supply Since 1931

www.excellinen.com | 816.842.6565



Service Beyond Expectation

www.kstdouglas.com



### Doyle Field Services, Inc.

**NEBB Certified** Commissioning Professionals

100% Veteran Owned Small Business

8900 State Line Rd, Suite 420 Leawood, KS 66206

Office 913.677.3374 www.dfstesting.com



730 NEW JERSEY • P.O. BOX 681 • LAWRENCE, KS 66044 Phone (785) 834-4416 • Fax (785) 843-6772

## Contractors Building for the Future of Kansas



**CONCRETE CONSTRUCTION** 

Placing Concrete since 1983

(785) 437-3730 KoldeConcrete.com





SERVICE • REPAIR • MODERNIZATION • INSTALLATION "Working Together To Be The Best" 1144 Booth Street

Kansas City, KS 66103 www meiusa com

Phone: 816.221.3778 Fax: 816.221.4254 ks@meiusa.com







**Mechanical Service • Mechanical Construction** 913-281-7200 • Kansas City, KS Visit us on the web at www.dmi-kc.com



...your assurance of quality and value

Sales Office at 11271 Strang Line Road Lenexa, KS 66215 (913) 888-1071 kansascity@engineeredair.com

Made to Order HVAC Equipment (Designed and built locally in DeSoto, KS)

UV-C disinfection, replacement equipment, hospitals, universities, schools, water treatment plants, warehouses, factories, natatoriums hazardous locations, food-grade construction, coil replacements, specialty

EngA **ENGINEERED AIR** 

> If you have an idea, we'll manufacture it!

> > KU Alumni p 816-471-2929 f 816-471-3001

Good luck this season from the ERCO family!

(732) 225-8856 | info.us@erco.com | 160 Raritan Center Pkwy, Suite 10, Edison, NJ, 08837 | www.erco.com

"Customizing to your SITuation"

- · Stadium/Fixed Auditorium Seating
- · Bleachers/Grandstands
- · Laminate/Wood/Metal Cabinetry
- Lockers
- · Gym/Athletic Equipment

10 Lincoln St.

Kansas City, KS 66103

www.carrollseating.com



kissickco.com





**MOTOROLA** SOLUTIONS www.tfmcomm.com

910 E. 28th Street 323 S Kansas Ave. Lawrence, KS 66046 Topeka, KS 66603







Priorities have shifted in learning spaces and now more than ever we know the importance of *place* for student athletes. McCownGordon can help Universities realize their full potential in existing spaces or start from the ground up. We are proud to be building for the University of Kansas community.







# HOME | AWAY

09.01



09.08



09.16



09.23





10.07





10.28



11.04





11.18



