

SCORE BY QUARTERS

| Team | 1st | 2nd | 3rd | 4th | Total |
|--------|-----|-----|-----|-----|-------|
| Kansas | 7 | 21 | 0 | 21 | 49 |
| UNLV | 7 | 3 | 14 | 12 | 36 |

SCORING SUMMARY

| Qtr | Time | Scoring Play | V-H |
|-----|-------|--|-------|
| 1st | 11:07 | UNL - #5 V.Davis 3 yd rush (#18 J.Pizano kick), 8-65, 03:53 | 0-7 |
| 1st | 02:05 | KAN - #11 L.Grimm 6 yd pass from #9 J.Bean (#91 S.Keller kick), 9-98, 04:48 | 7-7 |
| 2nd | 11:37 | KAN - #11 L.Grimm 60 yd pass from #9 J.Bean (#91 S.Keller kick), 4-80, 01:56 | 14-7 |
| 2nd | 07:57 | KAN - #2 L.Arnold 15 yd pass from #9 J.Bean (#91 S.Keller kick), 5-66, 01:19 | 21-7 |
| 2nd | 01:21 | KAN - #4 D.Neal 1 yd rush (#91 S.Keller kick), 8-70, 03:42 | 28-7 |
| 2nd | 00:00 | UNL - #18 J.Pizano 40 yd FG, 5-38, 01:15 | 28-10 |
| 3rd | 12:15 | UNL - #88 S.Zeon III 5 yd pass from #1 J.Maiava (#18 J.Pizano kick), 5-42, 02:39 | 28-17 |
| 3rd | 10:30 | UNL - #11 R.White 37 yd pass from #1 J.Maiava (#18 J.Pizano kick), 1-37, 00:07 | 28-24 |
| 4th | 14:52 | KAN - #2 L.Arnold 40 yd pass from #9 J.Bean (#91 S.Keller kick), 10-99, 06:53 | 35-24 |
| 4th | 12:06 | UNL - #21 J.De Jesus 11 yd rush (#1 J.Maiava rush failed), 7-88, 02:45 | 35-30 |
| 4th | 11:10 | KAN - #2 L.Arnold 56 yd pass from #9 J.Bean (#91 S.Keller kick), 2-61, 00:50 | 42-30 |
| 4th | 08:16 | KAN - #11 L.Grimm 43 yd pass from #9 J.Bean (#91 S.Keller kick), 3-46, 01:33 | 49-30 |
| 4th | 06:27 | UNL - #0 S.McKie 50 yd pass from #1 J.Maiava (#5 V.Davis rush failed), 5-80, 01:44 | 49-36 |

TIME DETAILS

Kickoff time: 07:11 PM End of Game: 10:47 PM Total elapsed: 03:36

OFFICIALS

Referee: Tim Hedgepeth Umpire: Ryan Wingers Linesman: Tom Laverty Line judge: Dan Harrington Field judge: Jim Slayton Side judge: Milton Britton Center judge: Pat Ryan Replay Official: William Hanlon

WEATHER

Indoor





FULL GAME

KANSAS

| RUSHING | | No. | Gain | Loss | Net | TD | Lç | g Avg |
|-----------------|---------|-----|-------|------|------|------|----|-------|
| Devin Neal | | 20 | 79 | 8 | 71 | 1 | 16 | 3.6 |
| Daniel Hishaw | | 5 | 27 | 0 | 27 | 0 | 13 | 3 5.4 |
| Dylan McDuffie | | 4 | 26 | 0 | 26 | 0 | 17 | 6.5 |
| Jason Bean | | 6 | 23 | 2 | 21 | 0 | 1- | 1 3.5 |
| Quentin Skinner | | 1 | 6 | 0 | 6 | 0 | 6 | 6.0 |
| TEAM | | 3 | 0 | 9 | -9 | 0 | 0 | -3.0 |
| T | otals: | 39 | 161 | 19 | 142 | 1 | 17 | 7 3.6 |
| PASSING | | C- | A-I | Yds | TD | Lo | ng | Sack |
| Jason Bean | | 19- | 28-3 | 449 | 6 | 6 | 0 | 1 |
| | Totals: | 19- | 28-3 | 449 | 6 | 6 | 0 | 1 |
| RECEIVING | | TAF | R No. | Yard | s Y/ | NC 1 | TD | Long |
| Lawrence Arnold | | 9 | 6 | 132 | 8 | 5 | 3 | 56 |
| Luke Grimm | | 6 | 4 | 160 | 6 | 6 | 3 | 60 |
| Quentin Skinner | | 5 | 2 | 80 | 4 | 4 | 0 | 44 |
| Mason Fairchild | | 3 | 2 | 29 | 6 | 6 | 0 | 20 |
| Jared Casey | | 2 | 2 | 22 | (|) | 0 | 13 |
| Trevor Wilson | | 1 | 1 | 23 | 2 | 2 | 0 | 23 |
| Devin Neal | | 1 | 1 | 3 | 9 | Э | 0 | 3 |
| Trevor Kardell | | 1 | 1 | 0 | (|) | 0 | 0 |
| | Totals: | 28 | 19 | 449 | 17 | 72 | 6 | 60 |

| PUNTING | | | No. | Yds | Avg | Lo | ng | In20 | ΤВ |
|-----------------|-----|------|-----|-----|--------|-----|----|--------|-----|
| Damon Greaves | | | 2 | 67 | 33.5 | 3 | 8 | 0 | 0 |
| | Tot | als: | 2 | 67 | 33.5 | 3 | 8 | 0 | 0 |
| RETURNS | | Pun | t | H | Kickof | f | I | nterce | pt |
| | No | Yds | Lg | No | Yds | Lg | No | Yds | Lg |
| Trevor Wilson | 1 | 11 | 11 | 0 | 0 | 0 | 0 | 0 | 0 |
| Kenny Logan Jr. | 0 | 0 | 0 | 5 | 103 | 24 | 0 | 0 | 0 |
| Devin Neal | 0 | 0 | 0 | 1 | 0 | 0 | 0 | 0 | 0 |
| Cobee Bryant | 0 | 0 | 0 | 0 | 0 | 0 | 1 | 15 | 15 |
| Craig Young | 0 | 0 | 0 | 0 | 0 | 0 | 1 | 0 | 0 |
| Totals: | 1 | 11 | 11 | 6 | 103 | 24 | 2 | 15 | 15 |
| FIELD GOALS | | | Qtr | Ti | ime | Dis | st | Res | ult |

| KICKOFFS | No. | Yard | s / | Avg | тв | OB |
|-----------------|------|------|-----|------|----|-------|
| Tabor Allen | 8 | 445 | ę | 55.6 | 1 | 1 |
| | | | | | | |
| ALL-PURPOSE | Rush | Rcv | KR | PR | IR | Total |
| Luke Grimm | 0 | 160 | 0 | 0 | 0 | 160 |
| Lawrence Arnold | 0 | 132 | 0 | 0 | 0 | 132 |
| Kenny Logan Jr. | 0 | 0 | 103 | 0 | 0 | 103 |
| Quentin Skinner | 6 | 80 | 0 | 0 | 0 | 86 |

FUMBLES

Kansas - Jason Bean 1-0, Daniel Hishaw 1-0 UNLV - Daego Albert 1-0

UNLV

| RUSHING | No. | Gain | Loss | Net | TD | Lg | Avg |
|--------------------|-----|------|------|-----|----|----|-----|
| Jacob De Jesus | 6 | 40 | 0 | 40 | 1 | 12 | 6.7 |
| Vincent Davis | 13 | 38 | 0 | 38 | 1 | 8 | 2.9 |
| Jayden Maiava | 4 | 27 | 11 | 16 | 0 | 10 | 4.0 |
| DeAngelo Irvin Jr. | 1 | 1 | 0 | 1 | 0 | 1 | 1.0 |
| Totals: | 24 | 106 | 11 | 95 | 2 | 12 | 4.0 |

| PASSING | | C-A | -I | Yds | TD | Lo | ong | S | ack | |
|--------------------|-----|------|------|-----|--------|------|-----|-------|-----|-----|
| Jayden Maiava | | | 24-3 | 5-2 | 291 | 3 | ţ | 50 | | 1 |
| Totals: | | | | 5-2 | 291 | 3 | ; | 50 | | 1 |
| RECEIVING | | | TAR | No. | Yard | s Y/ | AC | TD | L | ong |
| Jacob De Jesus | | | 10 | 8 | 95 | 8 | 31 | 0 | | 38 |
| Ricky White | | | 12 | 7 | 97 | 2 | 9 | 1 | | 37 |
| Senika McKie | | | 4 | 4 | 78 | 5 | 5 | 1 | | 50 |
| Kaleo Ballungay | | | 3 | 2 | 17 | | 2 | 0 | | 9 |
| Shelton Zeon III | | | 1 | 1 | 5 | | 0 | 1 | | 5 |
| Vincent Davis | | | 1 | 1 | 1 | | 1 | 0 | | 1 |
| DeAngelo Irvin Jr. | | | 2 | 1 | -5 | - | 1 | 0 | | 0 |
| Timothy Conerly | | | 0 | 0 | 3 | | 0 | 0 | | 3 |
| Dominic Gicinto | | | 1 | 0 | 0 | | 0 | 0 | | 0 |
| | Tot | als: | 34 | 24 | 291 | 1 | 67 | 3 | | 50 |
| PUNTING | | | No. | Yds | Avg | Lo | ng | In20 |) | тв |
| Marshall Nichols | | | 3 | 158 | 52.7 | 5 | 7 | 2 | | 0 |
| | Tot | als: | 3 | 158 | 52.7 | 5 | 7 | 2 | | 0 |
| RETURNS | | Pun | t | | Kickof | ff | | Inter | cep | ot |
| | No | Yds | s Lg | No | Yds | Lg | No | o Yo | ls | Lg |
| Jacob De Jesus | 0 | 0 | 0 | 3 | 60 | 23 | 0 | 0 |) | 0 |
| Daego Albert | 0 0 | | 0 | 2 | 18 | 18 | 0 | 0 |) | 0 |
| Jaxen Turner | 0 0 | | 0 | 0 | 0 | 0 | 1 | 0 |) | 0 |
| Cameron Oliver | 0 | 0 | 0 | 0 | 0 | 0 | 2 | 0 |) | 0 |
| Totals: | 0 | 0 | 0 | 5 | 78 | 23 | 3 | 0 |) | 0 |

| FIELD GOALS | Qtr | Time | e | Dist | Result | |
|----------------|------|------|----|------|--------|-------|
| Jose Pizano | 2nd | 09:1 | 6 | 52 | MISSED | |
| Jose Pizano | 2nd | 00:0 | 0 | 40 | G | DOD |
| KICKOFFS | No. | Yard | s | Avg | ΤВ | OB |
| Andre Meono | 5 | 305 | | 61.0 | 0 | 0 |
| Jose Pizano | 1 | 42 | | 42.0 | 0 | 0 |
| ALL-PURPOSE | Rush | Rcv | KR | PR | IR | Total |
| Jacob De Jesus | 40 | 95 | 60 | 0 | 0 | 195 |
| Ricky White | 0 | 97 | 0 | 0 | 0 | 97 |
| Senika McKie | 0 | 78 | 0 | 0 | 0 | 78 |
| Vincent Davis | 38 | 1 | 0 | 0 | 0 | 39 |





| FULL GAME | KAN | UNL |
|--|---------|---------|
| FIRST DOWNS | 22 | 23 |
| Rushing | 7 | 5 |
| Passing | 13 | 10 |
| Penalty | 2 | 8 |
| NET YARDS RUSHING | 142 | 95 |
| Rushing Attempts | 39 | 24 |
| Average Per Rush | 3.6 | 4.0 |
| Rushing Touchdowns | 1 | 2 |
| Yards Gained Rushing | 161 | 106 |
| Yards Lost Rushing | 19 | 11 |
| NET YARDS PASSING | 449 | 291 |
| Completions-Attempts-Int | 19-28-3 | 24-35-2 |
| Average Per Attempt | 16.0 | 8.3 |
| Average Per Completion | 23.6 | 12.1 |
| Passing Touchdowns | 6 | 3 |
| TOTAL OFFENSE YARDS | 591 | 386 |
| Total offense plays | 67 | 59 |
| Average Gain Per Play | 8.8 | 6.5 |
| Fumbles: Number-Lost | 2-0 | 1-0 |
| Penalties: Number-Yards | 18-216 | 9-99 |
| PUNTS-YARDS | 2-67 | 3-158 |
| Average Yards Per Punt | 33.5 | 52.7 |
| Net Yards Per Punt | 33.5 | 49 |
| Inside 20 | 0 | 2 |
| 50+ Yards | 0 | 2 |
| Touchbacks | 0 | 0 |
| Fair catch | 2 | 0 |
| KICKOFF-YARDS | 8-445 | 6-347 |
| | 55.6 | 57.8 |
| Average Yards Per Kickoff Net Yards Per Kickoff | 38.6 | 40.7 |
| Touchbacks | | 40.7 |
| Fair Catch Yards | 1 | 0 |
| | 1-11-0 | 0-0-0 |
| Punt returns: Number-Yards-TD | | |
| Average Per Return | 11.0 | 0.0 |
| Kickoff returns: Number-Yds-TD | 6-103-0 | 5-78-0 |
| Average Per Return | 17.2 | 15.6 |
| Interceptions: Number-Yds-TD | 2-15-0 | 3-0-0 |
| Fumble Returns: Number-Yds-TD | 0-0-0 | 0-0-0 |
| Miscellaneous Yards | 0 | 0 |
| Possession Time | 34:06 | 25:54 |
| 1st Quarter | 06:55 | 08:05 |
| 2nd Quarter | 07:51 | 07:09 |
| 3rd Quarter | 10:16 | 04:44 |
| 4th Quarter | 09:04 | 05:56 |
| Third-Down Conversions | 6-12 | 3-10 |
| Fourth-Down Conversions | 1-2 | 1-2 |
| Red-Zone Scores-Chances | 3-4 | 3-3 |
| Touchdowns | 3-4 | 3-3 |
| Field goals | 0-4 | 0-3 |
| Sacks By: Number-Yards | 1-11 | 1-2 |
| PAT Kicks | 7-7 | 3-3 |
| 2Pts Conversions | 0-0 | 0-2 |
| Field Goals | 0-0 | 1-2 |
| Points off Turnover | 7 | 7 |





FULL GAME **KANSAS**

| # Name | | Solo | Ast | Total | Sacks-Yds | TFL-Yds | FF | FR-Yds | Int-Yds | BrUp | Blks | QBH |
|-----------------------|--------|------|-----|-------|-----------|---------|----|--------|---------|------|------|-----|
| 1 Kenny Logan Jr. | | 8 | 1 | 9 | 0.0-0 | 1.0-2 | 0 | 0-0 | 0-0 | 1 | 0 | 0 |
| 4 Marvin Grant | | 5 | 1 | 6 | 0.0-0 | 0.0-0 | 0 | 0-0 | 0-0 | 0 | 0 | 0 |
| 3 Ra'Mello Dotson | | 2 | 2 | 4 | 0.0-0 | 0.0-0 | 0 | 0-0 | 0-0 | 2 | 0 | 1 |
| 28 JB Brown | | 3 | 0 | 3 | 0.0-0 | 0.0-0 | 0 | 0-0 | 0-0 | 0 | 0 | 0 |
| 18 Kalon Gervin | | 3 | 0 | 3 | 0.0-0 | 0.0-0 | 0 | 0-0 | 0-0 | 0 | 0 | 0 |
| 15 Craig Young | | 2 | 1 | 3 | 0.0-0 | 1.0-4 | 0 | 0-0 | 1-0 | 0 | 0 | 0 |
| 6 Taiwan Berryhill | | 2 | 1 | 3 | 0.0-0 | 0.0-0 | 0 | 0-0 | 0-0 | 0 | 0 | 0 |
| 37 Hayden Hatcher | | 2 | 0 | 2 | 0.0-0 | 0.0-0 | 0 | 0-0 | 0-0 | 0 | 0 | 0 |
| 2 Cobee Bryant | | 2 | 0 | 2 | 1.0-11 | 1.0-11 | 0 | 0-0 | 1-15 | 0 | 0 | 0 |
| 30 Rich Miller | | 2 | 0 | 2 | 0.0-0 | 0.0-0 | 0 | 0-0 | 0-0 | 0 | 0 | 0 |
| 52 DJ Withers | | 1 | 1 | 2 | 0.0-0 | 0.0-0 | 0 | 0-0 | 0-0 | 0 | 0 | 1 |
| 90 Jereme Robinson | | 1 | 0 | 1 | 0.0-0 | 0.0-0 | 0 | 0-0 | 0-0 | 0 | 0 | 0 |
| 13 Dylan Brooks | | 1 | 0 | 1 | 0.0-0 | 0.0-0 | 0 | 0-0 | 0-0 | 0 | 0 | 0 |
| 12 Torry Locklin | | 1 | 0 | 1 | 0.0-0 | 0.0-0 | 0 | 0-0 | 0-0 | 0 | 0 | 0 |
| 5 O.J. Burroughs | | 1 | 0 | 1 | 0.0-0 | 0.0-0 | 0 | 0-0 | 0-0 | 0 | 0 | 0 |
| 36 Patrick Joyner Jr. | | 1 | 0 | 1 | 0.0-0 | 0.0-0 | 0 | 0-0 | 0-0 | 0 | 0 | 3 |
| 25 Kaleb Purdy | | 1 | 0 | 1 | 0.0-0 | 0.0-0 | 0 | 0-0 | 0-0 | 0 | 0 | 0 |
| 8 Kwinton Lassiter | | 1 | 0 | 1 | 0.0-0 | 0.0-0 | 0 | 0-0 | 0-0 | 0 | 0 | 0 |
| 53 Caleb Taylor | | 1 | 0 | 1 | 0.0-0 | 0.0-0 | 0 | 0-0 | 0-0 | 0 | 0 | 0 |
| 40 Devin Phillips | | 0 | 1 | 1 | 0.0-0 | 0.0-0 | 0 | 0-0 | 0-0 | 0 | 0 | 1 |
| 10 Jayson Gilliom | | 0 | 1 | 1 | 0.0-0 | 0.0-0 | 0 | 0-0 | 0-0 | 1 | 0 | 0 |
| 44 Cornell Wheeler | | 0 | 1 | 1 | 0.0-0 | 0.0-0 | 0 | 0-0 | 0-0 | 0 | 0 | 0 |
| | Totals | 40 | 10 | 50 | 1.0-11 | 3.0-17 | 0 | 0-0 | 2-15 | 4 | 0 | 6 |

UNLV

| # Name | | Solo | Ast | Total | Sacks-Yds | TFL-Yds | FF | FR-Yds | Int-Yds | BrUp | Blks | QBH |
|---------------------|--------|------|-----|-------|-----------|---------|----|--------|---------|------|------|-----|
| 3 Johnathan Baldw | n | 8 | 3 | 11 | 0.0-0 | 0.0-0 | 0 | 0-0 | 0-0 | 1 | 0 | 0 |
| 10 Fred Thompkins | | 4 | 4 | 8 | 0.0-0 | 0.0-0 | 0 | 0-0 | 0-0 | 0 | 0 | 1 |
| 38 Marsel McDuffie | | 6 | 1 | 7 | 0.0-0 | 0.0-0 | 0 | 0-0 | 0-0 | 0 | 0 | 0 |
| 32 Ricky Johnson | | 5 | 1 | 6 | 0.0-0 | 1.0-1 | 0 | 0-0 | 0-0 | 0 | 0 | 0 |
| 5 Cameron Oliver | | 4 | 1 | 5 | 0.0-0 | 0.0-0 | 1 | 0-0 | 2-0 | 1 | 0 | 1 |
| 7 Jackson Woodar | ł | 3 | 0 | 3 | 0.0-0 | 1.0-2 | 0 | 0-0 | 0-0 | 1 | 0 | 1 |
| 2 Jaxen Turner | | 2 | 1 | 3 | 0.0-0 | 0.0-0 | 0 | 0-0 | 1-0 | 0 | 0 | 0 |
| 42 Elijah Shelton | | 1 | 2 | 3 | 0.0-0 | 0.0-0 | 0 | 0-0 | 0-0 | 0 | 0 | 0 |
| 95 Alexander Whitm | ore | 2 | 0 | 2 | 0.0-0 | 2.0-5 | 0 | 0-0 | 0-0 | 0 | 0 | 2 |
| 9 Jett Elad | | 1 | 1 | 2 | 0.0-0 | 0.0-0 | 0 | 0-0 | 0-0 | 0 | 0 | 0 |
| 37 Davone Walden | r. | 1 | 1 | 2 | 0.0-0 | 0.0-0 | 0 | 0-0 | 0-0 | 0 | 0 | 0 |
| 8 Darius Johnson | | 1 | 1 | 2 | 1.0-2 | 1.0-2 | 0 | 0-0 | 0-0 | 0 | 0 | 1 |
| 27 BJ Harris | | 0 | 2 | 2 | 0.0-0 | 0.0-0 | 0 | 0-0 | 0-0 | 0 | 0 | 0 |
| 98 Tatuo Martinson | | 0 | 2 | 2 | 0.0-0 | 0.0-0 | 0 | 0-0 | 0-0 | 0 | 0 | 0 |
| 20 Trenton Holloway | | 1 | 0 | 1 | 0.0-0 | 0.0-0 | 0 | 0-0 | 0-0 | 0 | 0 | 0 |
| 70 Tiger Shanks | | 1 | 0 | 1 | 0.0-0 | 0.0-0 | 0 | 0-0 | 0-0 | 0 | 0 | 0 |
| 44 Waisale Muavesi | | 1 | 0 | 1 | 0.0-0 | 0.0-0 | 0 | 0-0 | 0-0 | 0 | 0 | 0 |
| 40 Daego Albert | | 1 | 0 | 1 | 0.0-0 | 0.0-0 | 0 | 0-0 | 0-0 | 0 | 0 | 0 |
| 1 Jerrae Williams | | 0 | 1 | 1 | 0.0-0 | 0.0-0 | 0 | 0-0 | 0-0 | 0 | 0 | 0 |
| 26 Ose Egbase | | 0 | 1 | 1 | 0.0-0 | 0.0-0 | 0 | 0-0 | 0-0 | 0 | 0 | 1 |
| 50 Jalen Dixon | | 0 | 0 | 0 | 0.0-0 | 0.0-0 | 0 | 0-0 | 0-0 | 0 | 0 | 1 |
| | Totals | 42 | 22 | 64 | 1.0-2 | 5.0-10 | 1 | 0-0 | 3-0 | 3 | 0 | 8 |





KANSAS

| KANSA | AS | | UNLV | | |
|-------|----|-------------------|------|----|---------------------|
| Pos | ## | OFFENSE | Pos | ## | OFFENSE |
| WR | 11 | Grimm, Luke | QB | 1 | Maiava, Jayden |
| WR | 2 | Arnold, Lawrence | WR | 11 | White, Ricky |
| RB | 4 | Neal, Devin | WR | 21 | De Jesus, Jacob |
| TE | 47 | Casey, Jared | RB | 5 | Davis, Vincent |
| OL | 50 | Novitsky, Mike | OL | 60 | Trigg-Wright, Amani |
| OL | 54 | Ford Jr., Michael | OL | 65 | Hasz, Jack |
| OL | 55 | Adams-Reed, Armaj | OL | 70 | Shanks, Tiger |
| OL | 70 | Baynes, Kobe | OL | 73 | Makihele, Alani |
| OL | 75 | Clements, Calvin | OL | 74 | St. John, Jalen |
| TE | 89 | Fairchild, Mason | WR | 84 | Thompson Jr., Corey |
| QB | 9 | Bean, Jason | TE | 88 | Zeon III, Shelton |
| Pos | ## | DEFENSE | Pos | ## | DEFENSE |
| S | 1 | Logan Jr., Kenny | DB | 1 | Williams, Jerrae |
| DB | 18 | Gervin, Kalon | LB | 10 | Thompkins, Fred |
| CB | 2 | Bryant, Cobee | DB | 2 | Turner, Jaxen |
| LB | 28 | Brown, JB | DB | 3 | Baldwin, Johnathan |
| CB | 3 | Dotson, Ra'Mello | DB | 32 | Johnson, Ricky |
| LB | 30 | Miller, Rich | LB | 38 | McDuffie, Marsel |
| DE | 37 | Hatcher, Hayden | DB | 5 | Oliver, Cameron |
| S | 4 | Grant, Marvin | LB | 7 | Woodard, Jackson |
| DL | 40 | Phillips, Devin | DL | 8 | Johnson, Darius |
| DL | 52 | Withers, DJ | DL | 95 | Whitmore, Alexander |
| DE | 90 | Robinson, Jereme | DL | 98 | Martinson, Tatuo |


Kansas

0-Skinner, Quentin, 10-Gilliom, Jayson, 12-Locklin, Torry, 13-Kubecka, Keaton, 13-Brooks, Dylan, 14-Dye, Jalen, 15-Young, Craig, 20-Hishaw, Daniel, 20-Gaines, Donovan, 23-Ellis, Mason, 25-Purdy, Kaleb, 25-McDuffie, Dylan, 28-Morrison, Sevion, 29-Croft, Jameel, 31-Nelson, Landon, 32-Downing, Dylan, 36-Joyner Jr., Patrick, 37-Addison, Grayden, 40-Allen, Tabor, 44-Wheeler, Cornell, 45-Miller, Dean, 45-Kardell, Trevor, 46-Westmoreland, Davion, 5-Emilien, Douglas, 5-Burroughs, O.J., 51-Duggar, Emory, 53-Taylor, Caleb, 59-Gorczyca, Nolan, 6-Berryhill, Taiwan, 60-Hosford, Luke, 7-Wilson, Trevor, 73-Doiron, Deondre, 76-Lovell, Spencer, 8-Lassiter, Kwinton, 80-Moeller, Mack, 91-Keller, Seth, 92-Dunn Jr., Tommy, 95-Greaves, Damon, 96-Petrus, Cole, 97-Caldwell, Kenean

UNLV

0-McKie, Senika, 16-Irvin Jr., DeAngelo, 17-Williams, Kris, 18-Pizano, Jose, 19-Ballungay, Kaleo, 20-Holloway, Trenton, 26-Egbase, Ose, 27-Harris, BJ, 34-O'Dell, Tyray, 37-Walden Jr., Davone, 40-Albert, Daego, 41-Tanner, Rashod, 42-Shelton, Elijah, 44-Muavesi, Waisale, 46-Scott, Brennon, 50-Dixon, Jalen, 51-Navarro, Bobby, 59-Hardan, Walker, 6-Gicinto, Dominic, 68-Ahboah, Jayden, 69-Miller, Marcus, 72-Thomas, Will, 78-Su'a, Mathyus, 79-Boyd, Austin, 8-Conerly, Timothy, 83-Meono, Andre, 87-Earls, Christian, 9-Elad, Jett, 90-Nichols, Marshall, 91-Webb, Cooper, 93-Conti, Lucas, 99-Conley Jr., Keith





KANSAS

| | | | Driv | ve Started | | | Drive En | ded | Consumed | | |
|------------|-------------|-------|-------|------------|-----------|-------|----------|-------------------|----------|-------|--|
| Team | Qtr | Spot | Time | Ob | tained | Spot | Time | How lost | PI - Yds | TOP | |
| KAN | 1st | KAN27 | 11:01 | K | ickoff | KAN32 | 09:00 | Punt | 3 - 5 | 02:01 | |
| KAN | | KAN02 | 06:53 | I | Punt | UNL00 | 02:05 | *TOUCHDOWN | 9 - 98 | 04:48 | |
| KAN | 2nd | KAN20 | 13:33 | Inte | rception | UNL00 | 11:37 | *TOUCHDOWN | 4 - 80 | 01:56 | |
| KAN | | KAN34 | 09:16 | FieldG | oalMissed | UNL00 | 07:57 | *TOUCHDOWN | 5 - 66 | 01:19 | |
| KAN | | UNL21 | 07:43 | Inte | rception | UNL22 | 06:49 | Interception | 21 | 00:54 | |
| KAN | | KAN30 | 05:03 | í | Punt | UNL00 | 01:21 | *TOUCHDOWN | 8 - 70 | 03:42 | |
| KAN | 3rd | KAN21 | 14:54 | К | ickoff | KAN17 | 14:54 | Interception | 34 | 00:00 | |
| KAN | | KAN15 | 12:08 | К | ickoff | KAN14 | 10:37 | Punt | 31 | 01:31 | |
| KAN | | KAN26 | 10:23 | К | ickoff | KAN20 | 08:43 | Interception | 36 | 01:40 | |
| KAN | | KAN01 | 06:45 | í | Punt | UNL00 | 14:52 | *TOUCHDOWN | 10 - 99 | 06:53 | |
| KAN | 4th | KAN39 | 12:00 | К | ickoff | UNL00 | 11:10 | *TOUCHDOWN | 2 - 61 | 00:50 | |
| KAN | | UNL46 | 09:49 | D | owns | UNL00 | 08:16 | *TOUCHDOWN | 3 - 46 | 01:33 | |
| KAN | | KAN23 | 06:25 | K | ickoff | UNL29 | 00:00 | Downs | 12 - 48 | 06:25 | |
| Kansas | | | | Q1 | Q2 | Q3 | Q4 | H1 | H2 | Total | |
| Time of po | ossession | | | 06:55 | 07:51 | 10:16 | 09:04 | 14:46 | 19:20 | 34:06 | |
| 3rd down d | conversion | S | | 1-2 | 2-2 | 0-4 | 3-4 | 3-4 | 3-8 | 6-12 | |
| Average fi | eld positio | n | | KAN15 | KAN41 | KAN16 | KAN39 | KAN32 | KAN26 | KAN29 | |
| 4th down d | conversion | s | | 0-0 | 0-0 | 1-1 | 0-1 | 0-0 | 1-2 | 1-2 | |

UNLV

| | | | Drive St | arted | | Driv | ve Ended | Consu | imed |
|------|-----|-------|----------|--------------|-------|-------|-------------------|----------|-------|
| Team | Qtr | Spot | Time | Obtained | Spot | Time | How lost | PI - Yds | TOP |
| UNL | 1st | UNL35 | 15:00 | Kickoff | KAN00 | 11:07 | *TOUCHDOWN | 8 - 65 | 03:53 |
| UNL | | UNL39 | 09:00 | Punt | UNL41 | 06:53 | Punt | 3 - 2 | 02:07 |
| UNL | | UNL25 | 02:05 | Kickoff | KAN24 | 13:33 | Interception | 9 - 51 | 03:32 |
| UNL | 2nd | UNL25 | 11:37 | Kickoff | KAN34 | 09:16 | Missed FG | 7 - 41 | 02:21 |
| UNL | | UNL32 | 07:50 | Kickoff | UNL32 | 07:43 | Interception | 1 - 0 | 00:07 |
| UNL | | UNL20 | 06:49 | Interception | UNL24 | 05:03 | Punt | 3 - 4 | 01:46 |
| UNL | | UNL40 | 01:15 | Kickoff | KAN22 | 00:00 | *FIELD GOAL | 5 - 38 | 01:15 |
| UNL | 3rd | KAN42 | 14:54 | Interception | KAN00 | 12:15 | *TOUCHDOWN | 5 - 42 | 02:39 |
| UNL | | KAN37 | 10:37 | Punt | KAN00 | 10:30 | *TOUCHDOWN | 1 - 37 | 00:07 |
| UNL | | KAN36 | 08:43 | Interception | KAN45 | 06:45 | Punt | 39 | 01:58 |
| UNL | 4th | UNL12 | 14:51 | Kickoff | KAN00 | 12:06 | *TOUCHDOWN | 7 - 88 | 02:45 |
| UNL | | UNL37 | 11:02 | Kickoff | UNL46 | 09:49 | Downs | 4 - 9 | 01:13 |
| UNL | | UNL20 | 08:11 | Kickoff | KAN00 | 06:27 | *TOUCHDOWN | 5 - 80 | 01:44 |
| UNLV | | | | Q1 | Q2 | Q3 | Q4 H1 | H2 | Total |

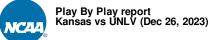
| UNLY | Gri | 62 | 63 | 64 | | 112 | TOtal |
|------------------------|-------|-------|-------|-------|-------|-------|-------|
| Time of possession | 08:05 | 07:09 | 04:44 | 05:56 | 15:14 | 10:40 | 25:54 |
| 3rd down conversions | 3-5 | 0-2 | 0-1 | 0-2 | 3-7 | 0-3 | 3-10 |
| Average field position | UNL33 | UNL29 | KAN38 | UNL23 | UNL31 | UNL42 | UNL36 |
| 4th down conversions | 0-0 | 0-0 | 0-0 | 1-2 | 0-0 | 1-2 | 1-2 |





| | | | Drive | Started | 1 | Drive | Ended | Consu | med |
|------|-----|-------|-------|-----------------|-------|-------|-------------------|----------|-------|
| Team | Qtr | Spot | Time | Obtained | Spot | Time | How lost | PI - Yds | TOP |
| UNL | 1st | UNL35 | 15:00 | Kickoff | KAN00 | 11:07 | *TOUCHDOWN | 8 - 65 | 03:53 |
| KAN | | KAN27 | 11:01 | Kickoff | KAN32 | 09:00 | Punt | 3 - 5 | 02:01 |
| UNL | | UNL39 | 09:00 | Punt | UNL41 | 06:53 | Punt | 3 - 2 | 02:07 |
| KAN | | KAN02 | 06:53 | Punt | UNL00 | 02:05 | *TOUCHDOWN | 9 - 98 | 04:48 |
| UNL | | UNL25 | 02:05 | Kickoff | KAN24 | 13:33 | Interception | 9 - 51 | 03:32 |
| KAN | 2nd | KAN20 | 13:33 | Interception | UNL00 | 11:37 | *TOUCHDOWN | 4 - 80 | 01:56 |
| UNL | | UNL25 | 11:37 | Kickoff | KAN34 | 09:16 | Missed FG | 7 - 41 | 02:21 |
| KAN | | KAN34 | 09:16 | FieldGoalMissed | UNL00 | 07:57 | *TOUCHDOWN | 5 - 66 | 01:19 |
| UNL | | UNL32 | 07:50 | Kickoff | UNL32 | 07:43 | Interception | 1 - 0 | 00:07 |
| KAN | | UNL21 | 07:43 | Interception | UNL22 | 06:49 | Interception | 21 | 00:54 |
| UNL | | UNL20 | 06:49 | Interception | UNL24 | 05:03 | Punt | 3 - 4 | 01:46 |
| KAN | | KAN30 | 05:03 | Punt | UNL00 | 01:21 | *TOUCHDOWN | 8 - 70 | 03:42 |
| UNL | | UNL40 | 01:15 | Kickoff | KAN22 | 00:00 | *FIELD GOAL | 5 - 38 | 01:15 |
| KAN | 3rd | KAN21 | 14:54 | Kickoff | KAN17 | 14:54 | Interception | 34 | 00:00 |
| UNL | | KAN42 | 14:54 | Interception | KAN00 | 12:15 | *TOUCHDOWN | 5 - 42 | 02:39 |
| KAN | | KAN15 | 12:08 | Kickoff | KAN14 | 10:37 | Punt | 31 | 01:31 |
| UNL | | KAN37 | 10:37 | Punt | KAN00 | 10:30 | *TOUCHDOWN | 1 - 37 | 00:07 |
| KAN | | KAN26 | 10:23 | Kickoff | KAN20 | 08:43 | Interception | 36 | 01:40 |
| UNL | | KAN36 | 08:43 | Interception | KAN45 | 06:45 | Punt | 39 | 01:58 |
| KAN | | KAN01 | 06:45 | Punt | UNL00 | 14:52 | *TOUCHDOWN | 10 - 99 | 06:53 |
| UNL | 4th | UNL12 | 14:51 | Kickoff | KAN00 | 12:06 | *TOUCHDOWN | 7 - 88 | 02:45 |
| KAN | | KAN39 | 12:00 | Kickoff | UNL00 | 11:10 | *TOUCHDOWN | 2 - 61 | 00:50 |
| UNL | | UNL37 | 11:02 | Kickoff | UNL46 | 09:49 | Downs | 4 - 9 | 01:13 |
| KAN | | UNL46 | 09:49 | Downs | UNL00 | 08:16 | *TOUCHDOWN | 3 - 46 | 01:33 |
| UNL | | UNL20 | 08:11 | Kickoff | KAN00 | 06:27 | *TOUCHDOWN | 5 - 80 | 01:44 |
| KAN | | KAN23 | 06:25 | Kickoff | UNL29 | 00:00 | Downs | 12 - 48 | 06:25 |





1st Quarter

Kansas wins toss and defers; UNL will receive; KAN will defend North end-zone. #40 T.Allen kickoff 63 yards to the UNL02, out of bounds at UNL02.

| | starts at 15:00 | | | | | | | | | | | |
|------------------------|--|---------------------------|------------------------|----------------------|-------------------------|------------------------------------|--------------------------|------------------------------|--------------------------------------|----------------------|-------------|-----|
| 1-10 UNL35 | Shotgun #1 J. DOWN. | .Maiava pa | ss comple | ete shor | t middle | to #21 J. | De Jesus | for 18 yards | to the KAN47 (# | 37 H.Hatcher), | 1ST | P1 |
| | | notgun #1 J | | | | | | | ips; #52 D.Withe yards to the KAN | | on), out of | P2 |
| | No Huddle #5 | V.Davis ru | | | | | | | 3 yards to the K | AN09 (#4 M.Gra | ເnt), 1ST | P3 |
| 2-G KAN04 3-G KAN03 | No Huddle-Sh No Huddle-Sh | notgun #21 notgun #5 \ | J.De Jes /.Davis ru | us rush sh left f | right for or 3 yar | ¹ yard ga ds gain to | ain to the ł the KAN0 | (AN03 (#1 K 0 TOUCHDC | | 7. | | |
| | | | <u> </u> | | | ansas 0, | | .,. | | | | |
| | | | | | | | ards, 03:5 | | | | | |
| Kansas driv | #83 A.Meono e starts at 11:0 | | yards to t | he KAN | 03 #1 K. | .Logan Jr. | return 24 | yards to the | KAN27 (#20 T.I | Holloway). | | |
| 2-1 KAN36 | Shotgun #4 D yards from KA | Neal rush N36 to KA | left for 36 N26. NO | 6 yards (PLAY. | gain to t | he UNL28 | 8 (#7 J.Wo | odard) PENA | N36 (#5 C.Oliver ALTY KAN Holdiı | ng (#75 C.Clem | , | |
| 3-5 KAN32 | Shotgun #9 J. Shotgun #9 J. #95 D.Greave | Bean pass | incomple | ete deep | o right to 39 fair c | #0 Q.Ski atch by #2 | nner broke 21 J.De Je | en up by #5 (sus at UNL3 | N32 (#10 F.Tho C.Oliver. 9. | mpkins; #32 R.J | ohnson). | |
| | | | | | 3 p | olays, 5 ya | rds, 02:01 | | | | | |
| | starts at 09:00 PENALTY UN | L Ealaa St | ort (#70 A | Makiba | | rdo from l | | | | | | |
| | | | | | | | | | or 4 yards loss to | o the UNL30 (#1 | 5 | |
| 3-18 UNL31 | No Huddle-Sh No Huddle-Sh #90 M.Nichols | notgun #1 J | J.Maiava p | bass col | mplete s | yard gain short right | to the UN to #11 R.V | L31 (#4 M.G White for 10 | rant). yards to the UNI | L41 (#3 R.Dotso | on). | |
| | | punt or y | | 0 10 10 | | olavs. 2 va | rds, 02:07 | 7 | | | | |
| Kansas driv | e starts at 06:5 | 53 | | | , | <i>,</i> , , | , | | | | | |
| | Shotgun #4 D | | | | | | | | | | | |
| | Shotgun #4 D | | | | | | | | | | | |
| | Shotgun #9 J. | | right for 2 | 2 yards | gain to t | the KAN13 | 3 (#32 R.J | ohnson), 1S | I DOWN. | | | R1 |
| 1-10 KAN13 | DOWN. | Bean pass | | • | • | | | | KAN49, out of bo | ounds at KAN49 | , 1ST | P2 |
| 1-10 KAN49 | No Huddle-Sh | notgun #4 E | D.Neal rus | sh middl | le for 4 y | /ards gain | to the UN | IL47 (#10 F. | Thompkins). | | | _ |
| 2-6 UNL47 | Shotgun #0 Q | Skinner ru | ush left for | r 6 yard | s gain to | the UNL | 41 (#2 J.T | urner), 1ST | DOWN. | | | R3 |
| | | | | | | | | | IL18 (#3 J.Baldw | /in), 1ST DOWN | ۱. | P4 |
| | Shotgun #4 D | | | | | | | | is to the UNL00 | | clock | R5 |
| | 02:05. | lotgun "o u | | 00 00111 | | | | ini ioi o yaio | | i o o o i i b o mit, | 01001 | |
| UNL03 | #91 S.Keller k | kick attemp | t good (H | : #37 G. | .Addisor | n, LS: #60 | L.Hosford | I). | | | | |
| | | | | | | ansas 7, | | | | | | |
| | " (A T A H H H | | | | | | ards, 04:4 | 8 | | | | |
| LINI V drivo | #40 T.Allen ki starts at 02:05 | ckoff 65 ya | irds to the | UNL00 |), Touch | back. | | | | | | |
| | No Huddle-Sh | | / Davie ru | sh mida | lla for O | varde to t | ha LINI 25 | (#28 Brow | (n) | | | |
| | No Huddle-Sh | | | | | | | | | | | |
| | No Huddle-Sh | notgun #1 J | J.Maiava p | bass col | mplete s | short right | to #21 J.E | De Jesus for | 15 yards to the l ards from UNL4 | | | PX5 |
| 1-10 KAN42 | | | | | | | | | en up by #3 R.D | | | |
| 2-10 KAN42 | | notgun #1 J | J.Maiava p | bass col | mplete s | short right | to #0 S.M | cKie for 8 ya | rds to the KAN3 | 4 (#3 R.Dotson; | #1 | |
| 3-2 KAN34 | No Huddle-Sh | notgun #5 \ | /.Davis ru | sh right | for 4 ya | ards gain t | o the KAN | 30 (#13 D.B | rooks), 1ST DO\ | WN. | | R6 |
| | | Time | | 1st D | owns | | Conv | ersions | | | | |
| Summary | Score | Poss | R | P | X | Т | 3rd | 4td | Rushing | Passing | Penalti | ies |
| Kansas | 7 | 06:55 | 3 | 2 | 0 | 5 | 1-2 | 0-0 | 6-33 | 5-6-0-80 | 2-25 | |
| UNLV | 7 | 08:05 | 1 | 4 | 1 | 6 | 3-4 | 0-0 | 9-19 | 7-8-0-83 | 1-5 | |





| FIRST QUARTER | | | | | | | | | KAN | | | | UNL | | |
|------------------------|---------|------|------------------|------|-------|------|------|--------------------|--------|------|-------|--------------|--------|------|------|
| Score | | | | | | | | | 7 | | | | 7 | | |
| FIRST DOWNS | | | | | | | | | 5 | | | | 6 | | |
| RUSHES-YARDS (NE | т) | | | | | | | | 6-33 | | | | 9-19 | | |
| PASSING YDS (NET) | •, | | | | | | | | 80 | | | | 83 | | |
| Passes Cmp-Att-Int | | | | | | | | | 5-6-0 | | | | 7-8-0 |) | |
| TOTAL OFFENSE PL | AYS-YAF | RDS | | | | | | | 12-113 | | | | 17-10 | 2 | |
| Fumble Returns-Yards | | | | | | | | | 0-0 | | | | 0-0 | | |
| Punt Returns-Yards | | | | | | | | | 0-0 | | | | 0-0 | | |
| Kickoff Returns-Yards | | | | | | | | | 1-24 | | | | 0-0 | | |
| Interception Returns-Y | ards | | | | | | | | 0-0 | | | | 0-0 | | |
| Punts (Number-Avg) | | | | | | | | | 1-29.0 | | | | 1-57.0 | 0 | |
| Fumbles-Lost | | | | | | | | | 0-0 | | | | 0-0 | | |
| Penalties-Yards | | | | | | | | | 2-25 | | | | 1-5 | | |
| Possession Time | | | | | | | | | 06:55 | | | | 08:05 | 5 | |
| Third-Down Conversion | าร | | | | | | | | 1 of 2 | | | | 3 of 4 | 1 | |
| Fourth-Down Conversion | ons | | | | | | | | 0 of 0 | | | | 0 of (|) | |
| Red-Zone Scores-Char | nces | | | | | | | | 1-1 | | | | 1-1 | | |
| | | KAN | SAS | | | | | | | UNI | _V | | | | |
| Rushing | No. | Gain | Loss | Net | TD | Lg | Avg | Rushing | No. | Gain | Loss | Net | TD | Lg | Avg |
| Devin Neal | 4 | 25 | 0 | 25 | 0 | 12 | 6.2 | Vincent Davis | 7 | 17 | 0 | 17 | 1 | 5 | 2.4 |
| Quentin Skinner | 1 | 6 | 0 | 6 | 0 | 6 | 6.0 | Jacob De Jesus | 1 | 1 | 0 | 1 | 0 | 1 | 1.0 |
| Jason Bean | 1 | 2 | 0 | 2 | 0 | 2 | 2.0 | DeAngelo Irvin Jr. | 1 | 1 | 0 | 1 | 0 | 1 | 1.0 |
| Passing | C-A-I | ١ | /ds [·] | TD | Lon | g | Sack | Passing | C-A-I | Y | ′ds ¯ | TD | Long | I | Sack |
| Jason Bean | 5-6-0 | | 80 | 1 | 36 | | 0 | Jayden Maiava | 7-8-0 | | 83 | 0 | 23 | | 0 |
| Receiving | TAR | No. | Yards | s YA | AC | TD | Long | Receiving | TAR | No. | Yards | ; Y . | AC | TD | Long |
| Quentin Skinner | 2 | 1 | 36 | (|) | 0 | 36 | Jacob De Jesus | 4 | 4 | 52 | 5 | 56 | 0 | 23 |
| Trevor Wilson | 1 | 1 | 23 | 2 | 2 | 0 | 23 | Ricky White | 3 | 2 | 23 | 2 | 21 | 0 | 13 |
| Jared Casey | 1 | 1 | 9 | (|) | 0 | 9 | Senika McKie | 1 | 1 | 8 | | 3 | 0 | 8 |
| Lawrence Arnold | 1 | 1 | 6 | 6 | 6 | 0 | 6 | | | | | | | | |
| Punting | No. | Yds | Avg | Lor | ng | In20 | тв | Punting | No. | Yds | Avg | Lo | ng | In20 | тв |
| Damon Greaves | 1 | 29 | 29.0 | 29 | Э | 0 | 0 | Marshall Nichols | 1 | 57 | 57.0 | 5 | 7 | 1 | 0 |
| Punt Returns | No. | | Yards | | TD | L | .ong | Punt Returns | No. | | Yards | | TD | L | .ong |
| Kick Returns | No. | | Yards | | TD | L | .ong | Kick Returns | No. | | Yards | | TD | L | .ong |
| Kenny Logan Jr. | 1 | | 24 | | 0 | | 24 | - | | | | | | | |
| Tackles | UA-A | 4 | Total | : | Sacks | ; | TFL | Tackles | UA- | Α | Total | | Sacks | | TFL |
| Kenny Logan Jr. | 2-1 | | 3 | | 0.0 | | 0.0 | Fred Thompkins | 1-1 | | 2 | | 0.0 | | 0.0 |
| Marvin Grant | 3-0 | | 3 | | 0.0 | | 0.0 | Johnathan Baldwin | 2-0 | 1 | 2 | | 0.0 | | 0.0 |
| | | | | | | | | | | | - | | | | |

Qtr Time Scoring Play

Ra'Mello Dotson

DJ Withers

1st 11:07 UNL - #5 V.Davis 3 yd rush (#18 J.Pizano kick), 8-65, 03:53

2-1

1-1

1st 02:05 KAN - #11 L.Grimm 6 yd pass from #9 J.Bean (#91 S.Keller kick), 9-98, 04:48

3

2

0.0

0.0

0.0

0.0

Marsel McDuffie

Ricky Johnson

2-0

1-1

2

2

0.0

0.0

0.0

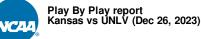
0.0

V-H

0-7

7-7

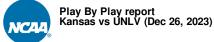




2nd Quarter

1-10 KAN30 No Huddle-Shotgun #1 J.Maiava pass complete short middle to #16 D.Irvin Jr. for 2 yards loss to the KAN32 lateral to #8 T.Conerly for 3 yards gain to the KAN32 (#1 K.Logan Jr.). 2-12 KAN32 No Huddle-Shotgun #5 V.Davis rush middle for 8 yards gain to the KAN24 (#1 K.Logan Jr.). No Huddle-Shotgun #1 J.Maiava pass intercepted by #2 C.Bryant at KAN20 #2 C.Bryant return 15 yards to the KAN35 (#70 KAN24 3-4 T.Shanks) PENALTY KAN UNS: Unsportsmanlike Conduct (#52 D.Withers) 15 yards from KAN35 to KAN20. 9 plays, 51 yards, 03:32 Kansas drive starts at 13:33 1-10 KAN20 No Huddle-Shotgun #9 J.Bean pass incomplete short right to #2 L.Arnold. The previous play is under review. The ruling on the field has been overturned. The pass was incomplete (OVERTURNED PLAY: No Huddle-Shotgun #9 J.Bean pass complete deep right to #2 L.Arnold for 21 yards to the KAN41, End Of Play, 1ST DOWN). 2-10 KAN20 No Huddle-Shotgun #9 J.Bean pass complete short right to #2 L.Arnold for 15 yards to the KAN35 (#10 F.Thompkins), out P6 of bounds, 1ST DOWN. 1-10 KAN35 Shotgun #9 J.Bean rush middle for 5 yards gain to the KAN40 fumbled by #9 J.Bean at KAN25 recovered by KAN #9 J.Bean at KAN28 (#7 J.Woodard). Shotgun #9 J.Bean pass complete deep right to #11 L.Grimm for 60 yards to the UNL00 QB hurried by #5 C.Oliver 2 - 5KAN40 P7 TOUCHDOWN, clock 11:37, 1ST DOWN. UNL03 #91 S.Keller kick attempt good (H: #37 G.Addison, LS: #60 L.Hosford) Kansas 14, UNLV 7. 4 plays, 80 yards, 01:56 #40 T.Allen kickoff 40 yards to the UNL25 fair catch by #21 J.De Jesus at UNL25. UNLV drive starts at 11:37 1-10 UNL25 No Huddle-Shotgun #21 J.De Jesus rush middle for 9 yards gain to the UNL34 (#6 T.Berryhill). UNL34 No Huddle-Shotgun #1 J.Maiava pass incomplete deep right to #84 C.Thompson Jr. PENALTY KAN Pass Interference (#3 Χ7 2-1 R.Dotson) 15 yards from UNL34 to UNL49, 1ST DOWN. NO PLAY. 1-10 UNL49 No Huddle-Shotgun #21 J.De Jesus rush right for 3 yards gain to the KAN48 (#37 H.Hatcher). KAN48 No Huddle-Shotgun #1 J.Maiava pass complete short middle to #19 K.Ballungay for 9 yards to the KAN39, End Of Play, 1ST P8 2-7 DOWN. 1-10 KAN39 No Huddle-Shotgun #5 V.Davis rush middle for 5 yards gain to the KAN34 (#3 R.Dotson; #6 T.Berryhill). KAN34 No Huddle-Shotgun #1 J.Maiava pass incomplete short right to #11 R.White. 2 - 53-5 KAN34 No Huddle-Shotgun #1 J.Maiava pass incomplete short right QB hurried by #36 P.Joyner Jr.. (09:21) Timeout by UNL. KAN34 #18 J.Pizano field goal attempt from 52 yards NO GOOD (H: #90 M.Nichols, LS: #59 W.Hardan), clock 09:16, End Of Play. 4-5 7 plays, 41 yards, 02:21 Kansas drive starts at 09:16 1-10 KAN34 Shotgun #9 J.Bean pass incomplete deep right to #0 Q.Skinner. Shotgun #9 J.Bean pass incomplete short left to #89 M.Fairchild broken up by #7 J.Woodard QB hurried by #95 A.Whitmore 2-10 KAN34 PENĂLTY KAN Holding declined. Shotgun #9 J.Bean pass complete deep left to #11 L.Grimm for 51 yards to the UNL15 (#9 J.Elad), 1ST DOWN. 3-10 KAN34 **P**8 Shotgun #9 J.Bean pass complete short left to #2 L.Arnold for 0 yards to the UNL15 (#3 J.Baldwin). 1-10 UNL15 2-10 UNL15 Shotgun #9 J.Bean pass complete short right to #2 L.Arnold for 15 yards to the UNL00 TOUCHDOWN, clock 07:57, 1ST P9 DOWN. UNL03 #91 S.Keller kick attempt good (H: #37 G.Addison, LS: #60 L.Hosford) Kansas 21, UNLV 7. 5 plays, 66 yards, 01:19 PENALTY KAN Personal Foul 15 yards from KAN35 to KAN20. NO PLAY. #40 T.Allen kickoff 65 yards to the UNL15 #21 J.De Jesus return 17 yards to the UNL32 (#12 T.Locklin), out of bounds. UNLV drive starts at 07:50 1-10 UNL32 No Huddle-Shotgun #1 J.Maiava pass intercepted by #15 C.Young at UNL36 QB hurried by #36 P.Joyner Jr. PENALTY UNL X9 UNS: Unsportsmanlike Conduct 15 yards from UNL36 to UNL21, 1ST DOWN. 1 plays, 0 yards, 00:07 Kansas drive starts at 07:43 1-10 UNL21 Shotgun #4 D.Neal rush left for 1 yard loss to the UNL22 (#32 R.Johnson). 2-11 UNL22 Shotgun #9 J.Bean pass intercepted by #2 J.Turner at UNL00 QB hurried by #50 J.Dixon, Touchback. 2 plays, -1 yards, 00:54 UNLV drive starts at 06:49 1-10 UNL20 No Huddle-Shotgun #5 V.Davis rush middle for 3 yards gain to the UNL23 (#28 J.Brown). #37 H.Hatcher injured on the play. UNL23 No Huddle-Shotgun #1 J.Maiava pass incomplete short right to #5 V.Davis QB hurried by #30 R.Miller PENALTY UNL 2-7 Holding 10 yards from UNL23 to UNL13. NO PLAY. 2-17 UNL13 No Huddle-Shotgun #1 J.Maiava pass complete short right to #11 R.White for 8 yards to the UNL21 QB hurried by #36 P.Joyner Jr., out of bounds at UNL21. No Huddle-Shotgun #1 J.Maiava pass complete short left to #21 J.De Jesus for 3 yards to the UNL24 (#18 K.Gervin). 3-9 UNL21 UNL24 #90 M.Nichols punt 57 yards to the KAN19 #7 T.Wilson return 11 yards to the KAN30 (#37 D.Walden Jr.; #10 F.Thompkins). 4-6 3 plays, 4 yards, 01:46 Kansas drive starts at 05:03 1-10 KAN30 Shotgun #4 D.Neal rush right for 4 yards gain to the KAN34 (#42 E.Shelton). Shotgun #9 J.Bean rush right for 11 yards gain to the KAN45 (#3 J.Baldwin), out of bounds, 1ST DOWN. KAN34 R10 2-6 No Huddle-Shotgun #4 D.Neal rush right for 4 yards gain to the KAN49 (#38 M.McDuffie; #9 J.Elad). 1-10 KAN45 No Huddle-Shotgun #4 D.Neal rush left for 1 yard loss to the KAN48 (#95 A.Whitmore). Shotgun #9 J.Bean pass complete short left to #89 M.Fairchild for 9 yards to the UNL43 (#32 R.Johnson), 1ST DOWN. 2-6 KAN49 P11 3-7 KAN48 1-10 UNL43 No Huddle-Shotgun #20 D.Hishaw rush middle for 1 yard gain to the UNL42 (#99 K.Conley Jr.; #7 J.Woodard) PENALTY UNL Illegal Substitution 5 yards from UNL43 to UNL38. NO PLAY. No Huddle-Shotgun #9 J.Bean rush middle for 13 yards gain (3) to the UNL25 (#5 C.Oliver), out of bounds PENALTY KAN 1-5 UNL38 Holding (#0 Q.Skinner) 10 yards from UNL35 to UNL45.

POWERED BY genius sports



| 1-12 UNL45 No Huddle-Shotgun #9 J.Bean pass complete deep left to #0 Q.Skinner for 44 yards to the UNL01 (#32 R.Johnson), 1ST | P12 |
|---|-----|
| DOWN. The previous play is under review. The ruling on the field stands. | |

1-G UNL01 No Huddle-Shotgun #4 D.Neal rush middle for 1 yard gain to the UNL00 TOUCHDOWN, clock 01:21.

| | | Kansas 28, UNL V 7. | |
|-------------|---------|--|----|
| | | 8 plays, 70 yards, 03:42 | |
| | | PENALTY KAN Personal Foul 15 yards from KAN35 to KAN20. NO PLAY. | |
| | | #40 T.Allen kickoff 63 yards to the UNL17 #21 J.De Jesus return 23 yards to the UNL40 (#10 J.Gilliom; #44 C.Wheeler). | |
| JNLV | drive s | tarts at 01:15 | |
| -10 | UNL40 | No Huddle-Shotgun #5 V.Davis rush right for 2 yards gain to the UNL42 (#28 J.Brown). | |
| 2-8 | UNL42 | No Huddle-Shotgun #1 J.Maiava pass complete short right to #21 J.De Jesus for 1 yard to the UNL43 (#1 K.Logan Jr.). | |
| 3-7 | UNL43 | No Huddle-Shotgun #1 J.Maiava pass complete short right to #5 V.Davis for 12 yards to the KAN45 QB hurried by #52 | |
| | | D.Withers (#10 J.Gilliom) PENALTY UNL Holding 10 yards from UNL43 to UNL33. NO PLAY. | |
| 3-17 | UNL33 | No Huddle-Shotgun #1 J.Maiava pass incomplete deep right to #11 R.White broken up by #5 O.Burroughs PENALTY KAN | X1 |
| | | Personal Foul 15 yards from UNL33 to UNL48, 1ST DOWN. NO PLAY. | |
| | | (00:25) Timeout by UNL. | |
| 1-10 | UNL48 | No Huddle-Shotgun #1 J.Maiava pass incomplete deep left to #11 R.White QB hurried by #13 D.Brooks PENALTY KAN Pass | X1 |
| | | Interference (#2 C.Bryant) 15 yards from UNL48 to KAN37, 1ST DOWN. NO PLAY. | |
| | | PENALTY KAN UNR: Unnecessary Roughness (#5 O.Burroughs) 15 yards from KAN37 to KAN22, 1ST DOWN. NO PLAY. | X1 |
| | | No Huddle-Shotgun #1 J.Maiava pass incomplete short right to #11 R.White broken up by #10 J.Gilliom. | |
| 2-10 | KAN22 | No Huddle-Shotgun #1 J.Maiava pass incomplete short right to #19 K.Ballungay broken up by #1 K.Logan Jr. QB hurried by | |
| | | #40 D.Phillips. | |
| <u>3-10</u> | KAN22 | #18 J.Pizano field goal attempt from 40 yards GOOD (H: #90 M.Nichols, LS: #59 W.Hardan), clock 00:00. | |
| | | Kansas 28, UNLV 10. | |
| | | 5 plays, 38 yards, 01:15 | |
| | | | |

| | | Time | | 1510 | OWIIS | | COllive | 1510115 | | | |
|---------|-------|-------|---|------|-------|---|---------|---------|---------|------------|-----------|
| Summary | Score | Poss | R | Р | Х | Т | 3rd | 4td | Rushing | Passing | Penalties |
| Kansas | 21 | 07:51 | 1 | 6 | 1 | 8 | 2-2 | 0-0 | 8-26 | 7-11-1-194 | 8-115 |
| UNLV | 3 | 07:09 | 0 | 1 | 4 | 5 | 0-3 | 0-0 | 6-30 | 5-11-2-19 | 4-40 |





21-0

21-3

| SECOND QUARTER | | | | | | | | | KAN | | | | UNL | | |
|---------------------------------------|---------|------|-------|------|------|------|------|--------------------|--------|------|-------|-----|--------|------|-----|
| Score | | | | | | | | | 21 | | | | 3 | | |
| FIRST DOWNS | | | | | | | | | 8 | | | | 5 | | |
| RUSHES-YARDS (NET | Г) | | | | | | | | 8-26 | | | | 6-30 | | |
| PASSING YDS (NET) | | | | | | | | | 194 | | | | 19 | | |
| Passes Cmp-Att-Int | | | | | | | | | 7-11-1 | | | | 5-11-2 | 2 | |
| TOTAL OFFENSE PL | AYS-YAF | RDS | | | | | | | 19-220 | | | | 17-49 | 9 | |
| Fumble Returns-Yards | | | | | | | | | 0-0 | | | | 0-0 | | |
| Punt Returns-Yards | | | | | | | | | 1-11 | | | | 0-0 | | |
| Kickoff Returns-Yards | | | | | | | | | 0-0 | | | | 2-40 | | |
| Interception Returns-Ya | ards | | | | | | | | 2-15 | | | | 1-0 | | |
| Punts (Number-Avg) | | | | | | | | | 0-0.0 | | | | 1-57.0 | 0 | |
| Fumbles-Lost | | | | | | | | | 1-0 | | | | 0-0 | | |
| Penalties-Yards | | | | | | | | | 8-115 | | | | 4-40 | | |
| Possession Time | | | | | | | | | 07:51 | | | | 07:09 |) | |
| Third-Down Conversion | IS | | | | | | | | 2 of 2 | | | | 0 of 3 | | |
| Fourth-Down Conversio | ons | | | | | | | | 0 of 0 | | | | 0 of (|) | |
| Red-Zone Scores-Char | nces | | | | | | | | 2-2 | | | | 0-0 | | |
| | | KANS | SAS | | | | | | | UN | LV | | | | |
| Rushing | No. | Gain | Loss | Net | TD | Lg | Avg | Rushing | No. | Gain | Loss | Net | TD | Lg | A |
| Jason Bean | 3 | 19 | 0 | 19 | 0 | 11 | 6.3 | Vincent Davis | 4 | 18 | 0 | 18 | 0 | 8 | 4 |
| Devin Neal | 5 | 9 | 2 | 7 | 1 | 4 | 1.4 | Jacob De Jesus | 2 | 12 | 0 | 12 | 0 | 9 | (|
| Passing | C-A- | 1 | Yds | TD | Long | | Sack | Passing | C-A- | -1 | Yds | TD | Long | g | Sa |
| Jason Bean | 7-11- | 1 | 194 | 2 | 60 | | 0 | Jayden Maiava | 5-11- | -2 | 19 | 0 | 9 | | 0 |
| Receiving | TAR | No. | Yards | YAC | с ті | D | Long | Receiving | TAR | No. | Yards | YA | AC | TD | Lo |
| Lawrence Arnold | 4 | 3 | 30 | 11 | 1 | | 15 | Jacob De Jesus | 3 | 2 | 4 | Ę | 5 | 0 | 3 |
| Luke Grimm | 2 | 2 | 111 | 51 | 1 | | 60 | Kaleo Ballungay | 2 | 1 | 9 | 1 | 1 | 0 | g |
| Quentin Skinner | 3 | 1 | 44 | 4 | 0 | | 44 | Ricky White | 3 | 1 | 8 | (| C | 0 | 8 |
| Mason Fairchild | 2 | 1 | 9 | 1 | 0 | 1 | 9 | DeAngelo Irvin Jr. | 2 | 1 | -5 | -' | 1 | 0 | C |
| Punting | No. | Yds | Avg | Long | a Ir | n20 | тв | Punting | No. | Yds | Avg | Lor | na | In20 | • |
| | | | Ŭ | | | | | Marshall Nichols | 1 | 57 | 57.0 | 57 | 7 | 0 | |
| Punt Returns | No. | | Yards | Т | D | L | .ong | Punt Returns | No. | | Yards | | TD | L | ong |
| Trevor Wilson | 1 | | 11 | (|) | | 11 | | | | | | | | |
| Kick Returns | No. | | Yards | Т | D | L | .ong | Kick Returns | No. | | Yards | | TD | L | ong |
| | | | | | | | | Jacob De Jesus | 2 | | 40 | | 0 | | 23 |
| Tackles | UA-A | 4 | Total | S | acks | | TFL | Tackles | UA- | Α | Total | : | Sacks | | TF |
| Kenny Logan Jr. | 3-0 | | 3 | | 0.0 | | 1.0 | Ricky Johnson | 3-0 |) | 3 | | 0.0 | | 1. |
| JB Brown | 2-0 | | 2 | | 0.0 | | 0.0 | Fred Thompkins | 1-1 | | 2 | | 0.0 | | 0. |
| Taiwan Berryhill | 1-1 | | 2 | | 0.0 | | 0.0 | Jett Elad | 1-1 | | 2 | | 0.0 | | 0. |
| | | | 4 | | 0.0 | | 0.0 | Johnathan Baldwin | 2-0 |) | 2 | | 0.0 | | 0. |
| Cornell Wheeler | 0-1 | | 1 | | 0.0 | | 0.0 | oonnaman Balanni | - | | | | 0.0 | | |
| Cornell Wheeler Qtr Time Scoring P | | | I | | 0.0 | | 0.0 | oonnaman Dalawin | | | | | 0.0 | | V |
| | Play | | | | | 91 S | | | | | | | 0.0 | | |

2nd 01:21 KAN - #4 D.Neal 1 yd rush (#91 S.Keller kick), 8-70, 03:42

2nd 00:00 UNL - #18 J.Pizano 40 yd FG, 5-38, 01:15





UNLV

14

04:44

2

Attendance: 26478 **3rd Quarter** #83 A.Meono kickoff 63 yards to the KAN02 #1 K.Logan Jr. return 19 yards to the KAN21 (#37 D.Walden Jr.). Kansas drive starts at 14:54 1-10 KAN21 No Huddle-Shotgun #9 J.Bean pass incomplete short left to #2 L.Arnold. 2-10 KAN21 Shotgun #4 D.Neal rush right for 4 yards loss to the KAN17 (#95 A.Whitmore). 3-14 KAN17 Shotgun #9 J.Bean pass intercepted by #5 C.Oliver at KAN42 QB hurried by #10 F.Thompkins, End Of Play. 3 plays, -4 yards, 00:00 UNLV drive starts at 14:54 1-10 KAN42 No Huddle-Shotgun #21 J.De Jesus rush middle for 12 yards gain to the KAN30 (#1 K.Logan Jr.), 1ST DOWN. R13 1-10 KAN30 No Huddle-Shotgun #1 J.Maiava rush left for 10 yards gain to the KAN20 (#1 K.Logan Jr.), out of bounds, 1ST DOWN. R14 No Huddle-Shotgun #1 J.Maiava pass complete short right to #11 R.White for 5 yards to the KAN15 (#15 C.Young). 1-10 KAN20 KAN15 No Huddle-Shotgun #21 J.De Jesus rush middle for 4 yards gain to the KAN11 (#4 M.Grant). 2-5 KAN11 No Huddle-Shotgun #5 V.Davis rush middle for 0 yards to the KAN11 (#36 P.Joyner Jr.) PENALTY KAN Face Mask (#36 X15 3-1 P.Joyner Jr.) 6 yards from KAN11 to KAN05, 1ST DOWN. NO PLAY. KAN05 No Huddle-Shotgun #1 J.Maiava pass complete short right to #88 S.Zeon III for 5 yards to the KAN00 TOUCHDOWN, clock 1-G 12:15. KAN03 #18 J.Pizano kick attempt good (H: #90 M.Nichols, LS: #59 W.Hardan) Kansas 28, UNLV 17. 5 plays, 42 yards, 02:39 #83 A.Meono kickoff 59 yards to the KAN06 #1 K.Logan Jr. return 19 yards to the KAN25 (#27 B.Harris; #42 E.Shelton) PENALTY KAN Holding (#10 J.Gilliom) 10 yards from KAN25 to KAN15. Kansas drive starts at 12:08 1-10 KAN15 Shotgun #4 D.Neal rush right for 1 yard gain to the KAN16 (#38 M.McDuffie). KAN16 Shotgun #9 J.Bean pass complete short left to #4 D.Neal for 3 yards to the KAN19 QB hurried by #7 J.Woodard (#38 2-9 M.McDuffie) 3-6 KAN19 Shotgun #9 J.Bean pass incomplete short right to #11 L.Grimm broken up by #3 J.Baldwin. KAN19 PENALTY KAN False Start (#10 J.Gilliom) 5 yards from KAN19 to KAN14. NO PLAY. 4-6 4-11 KAN14 #95 D.Greaves punt 38 yards to the UNL48 fair catch by #21 J.De Jesus at UNL48 PENALTY KAN Face Mask (#45 X13 T.Kardell) 15 yards from UNL48 to KAN37, 1ST DOWN. 3 plays, -1 yards, 01:31 UNLV drive starts at 10:37 1-10 KAN37 No Huddle-Shotgun #1 J.Maiava pass complete deep right to #11 R.White for 37 yards to the KAN00 TOUCHDOWN, clock P16 10:30, 1ST DOWN. KAN03 #18 J.Pizano kick attempt good (H: #90 M.Nichols, LS: #59 W.Hardan) Kansas 28, UNLV 24. 1 plays, 37 yards, 00:07 #83 A.Meono kickoff 59 yards to the KAN06 #1 K.Logan Jr. return 20 yards to the KAN26 (#27 B.Harris; #42 E.Shelton). Kansas drive starts at 10:23 1-10 KAN26 Shotgun #9 J.Bean sacked for loss of 2 yards to the KAN24 (#7 J.Woodard) PENALTY KAN Holding (#70 K.Baynes) 10 yards from KAN26 to KAN16. NO PLAY. 1-20 KAN16 Shotgun #20 D.Hishaw rush middle for 4 yards gain to the KAN20 (#3 J.Baldwin). Shotgun #9 J.Bean pass complete short right to #45 T.Kardell for 0 yards to the KAN20 (#10 F.Thompkins). 2-16 KAN20 3-16 KAN20 Shotgun #9 J.Bean pass intercepted by #5 C.Oliver at KAN36 QB hurried by #26 O.Egbase, End Of Play. 3 plays, -6 yards, 01:40 UNLV drive starts at 08:43 1-10 KAN36 No Huddle-Shotgun #1 J.Maiava sacked for loss of 11 yards to the KAN47 (#2 C.Bryant). 2-21 KAN47 No Huddle-Shotgun #1 J.Maiava pass complete short right to #21 J.De Jesus for 1 yard to the KAN46 (#15 C.Young; #4 M.Grant). (07:33) Timeout by KAN. 3-20 KAN46 No Huddle-Shotgun #1 J.Maiava pass complete short left to #5 V.Davis for 1 yard to the KAN45 (#18 K.Gervin). 4-19 KAN45 #90 M.Nichols punt 44 yards to the KAN01. 3 plays, -9 yards, 01:58 Kansas drive starts at 06:45 1-10 KAN01 Shotgun #4 D.Neal rush middle for 4 yards gain to the KAN05 (#3 J.Baldwin). KAN05 Shotgun #4 D.Neal rush middle for 11 yards gain to the KAN16 (#5 C.Oliver; #1 J.Williams), 1ST DOWN. R14 2-6 Shotgun #4 D.Neal rush middle for 5 yards gain to the KAN21 (#5 C.Oliver). 1-10 KAN16 KAN21 Shotgun #20 D.Hishaw rush middle for 13 yards gain to the KAN34 fumbled by #20 D.Hishaw at KAN27 forced by #5 R15 2-5C.Oliver recovered by KAN #70 K.Baynes at KAN34, End Of Play, 1ST DOWN. 1-10 KAN34 Shotgun #9 J.Bean rush right for 9 yards gain to the KAN43 (#5 C.Oliver) PENALTY KAN Illegal Shift 5 yards from KAN34 to KAN29. NO PLAY. 1-15 KAN29 Shotgun #9 J.Bean rush left for 2 yards gain to the KAN31 (#38 M.McDuffie). 2-13 KAN31 Shotgun #9 J.Bean pass complete short middle to #89 M.Fairchild for 20 yards to the UNL49 QB hurried by #95 A.Whitmore P16 (#5 C.Oliver), 1ST DOWN. 1-10 UNL49 Shotgun #4 D.Neal rush middle for 12 yards gain to the UNL37 (#93 L.Conti) PENALTY KAN Holding (#50 M.Novitsky) 10 vards from UNL49 to KAN41. NO PLAY. Shotgun #25 D.McDuffie rush middle for 5 yards gain to the KAN46 (#44 W.Muavesi). 1-20 KAN41 2-15 KAN46 Shotgun #9 J.Bean sacked for loss of 2 yards to the KAN44 (#8 D.Johnson). 3-17 KAN44 Shotgun #4 D.Neal rush left for 16 yards gain to the UNL40 (#2 J.Turner; #26 O.Egbase). **1st Downs** Time Conversions Summary Score Poss R Ρ Х т 3rd 4td Rushing Passing Penalties Kansas 10:16 2 0 3 0-4 0-0 11-55 3-7-2-23 7-61 0



0-1

0-0

4-15

5-5-0-49

0-0

5

2



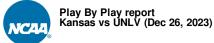
| THIRD QUARTER | | | | | | | | | KAN | | | | UNL | | |
|------------------------------------|---------|------|-------|-----|----------|------|------|------------------|--------|------|-------|-----|--------|------|------|
| Score | | | | | | | | | 0 | | | | 14 | | |
| FIRST DOWNS | | | | | | | | | 3 | | | | 5 | | |
| RUSHES-YARDS (NET | Г) | | | | | | | | 11-55 | | | | 4-15 | | |
| PASSING YDS (NET) | | | | | | | | | 23 | | | | 49 | | |
| Passes Cmp-Att-Int | | | | | | | | | 3-7-2 | | | | 5-5-0 |) | |
| TOTAL OFFENSE PLA | AYS-YAF | DS | | | | | | | 18-78 | | | | 9-64 | | |
| Fumble Returns-Yards | | | | | | | | | 0-0 | | | | 0-0 | | |
| Punt Returns-Yards | | | | | | | | | 0-0 | | | | 0-0 | | |
| Kickoff Returns-Yards | | | | | | | | | 3-58 | | | | 0-0 | | |
| Interception Returns-Ya | ards | | | | | | | | 0-0 | | | | 2-0 | | |
| Punts (Number-Avg) | | | | | | | | | 1-38.0 | | | | 1-44. | 0 | |
| Fumbles-Lost | | | | | | | | | 1-0 | | | | 0-0 | | |
| Penalties-Yards | | | | | | | | | 7-61 | | | | 0-0 | | |
| Possession Time | | | | | | | | | 10:16 | | | | 04:44 | 1 | |
| Third-Down Conversion | s | | | | | | | | 0 of 4 | | | | 0 of | 1 | |
| Fourth-Down Conversion | ons | | | | | | | | 0 of 0 | | | | 0 of (| C | |
| Red-Zone Scores-Char | ices | | | | | | | | 0-0 | | | | 1-1 | | |
| | | KANS | SAS | | | | | | | UN | LV | | | | |
| Rushing | No. | Gain | Loss | Net | TD | Lg | Avg | Rushing | No. | Gain | Loss | Net | TD | Lg | Av |
| Devin Neal | 6 | 37 | 4 | 33 | 0 | 16 | 5.5 | Jacob De Jesus | 2 | 16 | 0 | 16 | 0 | 12 | 8.0 |
| Daniel Hishaw | 2 | 17 | 0 | 17 | 0 | 13 | 8.5 | Jayden Maiava | 2 | 10 | 11 | -1 | 0 | 10 | -0. |
| Dylan McDuffie | 1 | 5 | 0 | 5 | 0 | 5 | 5.0 | | | | | | | | |
| Jason Bean | 2 | 2 | 2 | 0 | 0 | 2 | 0.0 | | | | | | | | |
| Passing | C-A-I | Y | /ds T | D | Long | I | Sack | Passing | C-A-I | Y | /ds | TD | Long | 3 | Sack |
| Jason Bean | 3-7-2 | | 23 | 0 | 20 | | 1 | Jayden Maiava | 5-5-0 | | 49 | 2 | 37 | | 1 |
| Receiving | TAR | No. | Yards | YA | C | TD | Long | Receiving | TAR | No. | Yards | s Y | AC | TD | Long |
| Mason Fairchild | 1 | 1 | 20 | 5 | | 0 | 20 | Ricky White | 2 | 2 | 42 | | 3 | 1 | 37 |
| Devin Neal | 1 | 1 | 3 | 9 | | 0 | 3 | Shelton Zeon III | 1 | 1 | 5 | | 0 | 1 | 5 |
| Trevor Kardell | 1 | 1 | 0 | 0 | | 0 | 0 | Jacob De Jesus | 1 | 1 | 1 | | 2 | 0 | 1 |
| Lawrence Arnold | 2 | 0 | 0 | 0 | | 0 | 0 | Vincent Davis | 1 | 1 | 1 | | 1 | 0 | 1 |
| Punting | No. | Yds | Avg | Lon | g | In20 | тв | Punting | No. | Yds | Avg | Lo | ng | In20 | ТВ |
| Damon Greaves | 1 | 38 | 38.0 | 38 | <u> </u> | 0 | 0 | Marshall Nichols | 1 | 44 | 44.0 | 4 | | 1 | 0 |
| Punt Returns | No. | | Yards | ٦ | ٢D | L | ong | Punt Returns | No. | | Yards | | TD | L | ong |
| Kick Returns | No. | | Yards | | ٢D | L | ong | Kick Returns | No. | | Yards | | TD | L | .ong |
| Kenny Logan Jr. | 3 | | 58 | | 0 | | 20 | | | | | | | | 3 |
| Tackles | UA-A | 4 | Total | | Sacks | | TFL | Tackles | UA-/ | 4 | Total | | Sacks | | TFL |
| Craig Young | 1-1 | | 2 | | 0.0 | | 0.0 | Cameron Oliver | 3-1 | | 4 | | 0.0 | | 0.0 |
| Kenny Logan Jr. | 2-0 | | 2 | | 0.0 | | 0.0 | Marsel McDuffie | 3-0 | | 3 | | 0.0 | | 0.0 |
| Marvin Grant | 1-1 | | 2 | | 0.0 | | 0.0 | BJ Harris | 0-2 | | 2 | | 0.0 | | 0.0 |
| | 1-0 | | 1 | | 1.0 | | 1.0 | Elijah Shelton | 0-2 | | 2 | | 0.0 | | 0.0 |
| | | | | | | | 1.0 | | 02 | | - | | 0.0 | | 0.0 |
| Cobee Bryant Qtr Time Scoring P | | | | | | | | | | | | | | | V-⊦ |





4th Quarter

| | | 4th Quarter | |
|---|-----------|---|------|
| 4-1 | UNL40 | Shotgun #9 J.Bean pass complete deep right to #2 L.Arnold for 40 yards to the UNL00 QB hurried by #8 D.Johnson | P17 |
| | | TOUCHDOWN, clock 14:52, 1ST DOWN. | |
| | UNL03 | #91 S.Keller kick attempt good (H: #37 G.Addison, LS: #60 L.Hosford). Kansas 35, UNLV 24. | |
| | | 10 plays, 99 yards, 06:53 | |
| | | PENALTY UNL UNS: Unsportsmanlike Conduct (#2 J.Turner) 15 yards from KAN35 to KAN50. NO PLAY. | |
| | | #40 T.Allen kickoff 38 yards to the UNL12 muffed by #40 D.Albert at UNL12, out of bounds at UNL12. | |
| | | tarts at 14:51 | |
| | | No Huddle-Shotgun #1 J.Maiava rush right for 7 yards gain to the UNL19 (#1 K.Logan Jr.), out of bounds. No Huddle-Shotgun #5 V.Davis rush middle for 8 yards gain to the UNL27 (#30 R.Miller), out of bounds PENALTY UNL | |
| 2-0 | UNLIS | Holding (#19 K.Ballungay) 9 yards from UNL19 to UNL10. NO PLAY. | |
| 2-12 | UNL10 | No Huddle-Shotgun #1 J.Maiava pass complete deep left to #21 J.De Jesus for 38 yards to the UNL48 (#5 O.Burroughs), | P17 |
| | | out of bounds, 1ST DOWN. | |
| 1-10 | UNL48 | No Huddle-Shotgun #1 J.Maiava pass complete short middle to #0 S.McKie for 15 yards to the KAN37 QB hurried by #52 | P18 |
| 1-10 | KAN37 | D.Withers (#2 C.Bryant), 1ST DOWN. No Huddle-Shotgun #1 J.Maiava rush left for 10 yards gain to the KAN27 (#30 R.Miller), 1ST DOWN. | R19 |
| | | No Huddle-Shotgun #1 J.Maiava pass incomplete short right to #21 J.De Jesus. | 1115 |
| | | No Huddle-Shotgun #1 J.Maiava pass complete short left to #11 R.White for 16 yards to the KAN11 (#30 R.Miller), 1ST | P20 |
| <i>"</i> ~~~~~~~~~~~~~~~~~~~~~~~~~~~~~~~~~~~~ | - | DOWN. | |
| | | <i>njured on the play.</i> No Huddle-Shotgun #21 J.De Jesus rush left for 11 yards gain to the KAN00 TOUCHDOWN, clock 12:06, 1ST DOWN. | R21 |
| 1-10 | KAN03 | #1 J.Maiava rush attempt failed. | 1121 |
| | 10.100 | Kansas 35, UNLV 30. | |
| | | 7 plays, 88 yards, 02:45 | |
| | | PENALTY UNL UNS: Unsportsmanlike Conduct (#5 V.Davis) 15 yards from UNL35 to UNL20. NO PLAY. | |
| Kane | ae drive | #83 A.Meono kickoff 62 yards to the KAN18 #1 K.Logan Jr. return 21 yards to the KAN39 (#40 D.Albert). starts at 12:00 | |
| | | Shotgun #4 D.Neal rush middle for 5 yards gain to the KAN44 (#3 J.Baldwin; #98 T.Martinson). | |
| 2-5 | KAN44 | Shotgun #9 J.Bean pass complete short left to #2 L.Arnold for 56 yards to the UNL00 TOUCHDOWN, clock 11:10, 1ST | P18 |
| | | DOWN. | |
| | UNL03 | #91 S.Keller kick attempt good (H: #37 G.Addison, LS: #60 L.Hosford). | |
| | | Kansas 42, UNLV 30. | |
| | | <i>2 plays, 61 yards, 00:50</i> #40 T.Allen kickoff 46 yards to the UNL19 #40 D.Albert return 18 yards to the UNL37 (#6 T.Berryhill). | |
| UNL\ | / drive s | tarts at 11:02 | |
| | | No Huddle-Shotgun #1 J.Maiava pass incomplete deep right to #11 R.White. | |
| | | No Huddle-Shotgun #5 V.Davis rush middle for 1 yard gain to the UNL38 (#36 P.Joyner Jr.). | |
| 3-9 4-1 | UNL38 | No Huddle-Shotgun #1 J.Maiava pass complete short middle to #19 K.Ballungay for 8 yards to the UNL46 (#4 M.Grant). No Huddle-Shotgun #1 J.Maiava pass incomplete deep right to #11 R.White. | |
| 4-1 | | 4 plays, 9 yards, 01:13 | |
| Kans | as drive | starts at 09:49 | |
| | | Shotgun #4 D.Neal rush middle for 3 yards gain to the UNL43 (#7 J.Woodard). | |
| 2-7 3-7 | | Shotgun #4 D.Neal rush right for 0 yards to the UNL43 (#8 D.Johnson; #98 T.Martinson). Shotgun #9 J.Bean pass complete deep right to #11 L.Grimm for 43 yards to the UNL00 TOUCHDOWN, clock 08:16, 1ST | P19 |
| 3-7 | UNL43 | DOWN. | F19 |
| | UNL03 | #91 S.Keller kick attempt good (H: #37 G.Addison, LS: #60 L.Hosford) PENALTY UNL Offside declined. | |
| | | Kansas 49, UNLV 30. | |
| | | 3 plays, 46 yards, 01:33 | |
| | / drivo e | #40 T.Allen kickoff 65 yards to the UNL00 #21 J.De Jesus return 20 yards to the UNL20 (#25 K.Purdy). tarts at 08:11 | |
| | | No Huddle-Shotgun #1 J.Maiava pass complete short left to #11 R.White for 8 yards to the UNL28 (#18 K.Gervin). | |
| | | No Huddle-Shotgun #1 J.Maiava pass incomplete deep left to #11 R.White PENALTY KAN Pass Interference (#8 K.Lassiter) | X22 |
| | | 15 yards from UNL28 to UNL43, 1ST DOWN. NO PLAY. | |
| | | No Huddle-Shotgun #1 J.Maiava pass incomplete deep right to #6 D.Gicinto broken up by #3 R.Dotson. | |
| | | No Huddle-Shotgun #1 J.Maiava pass complete short middle to #0 S.McKie for 5 yards to the UNL48 (#8 K.Lassiter). No Huddle-Shotgun #5 V.Davis rush middle for 2 yards gain to the UNL50 (#53 C.Taylor). | |
| 4-3 | | No Huddle-Shotgun #1 J.Maiava pass complete short left to #0 S.McKie for 50 yards to the KAN00 TOUCHDOWN, clock | P23 |
| | | 06:27, 1ST DOWN. | • |
| | KAN03 | #5 V.Davis rush attempt failed. | |
| | | Kansas 49, UNLV 36. | |
| | | <i>5 plays, 80 yards, 01:44</i> #18 J.Pizano kickoff 42 yards to the KAN23 #4 D.Neal return 0 yards to the KAN23, End Of Play. | |
| Kans | as drive | starts at 06:25 | |
| | | Shotgun #4 D.Neal rush right for 2 yards loss to the KAN21 (#7 J.Woodard). | |
| | | Shotgun #4 D.Neal rush middle for 0 yards to the KAN21 (#38 M.McDuffie). | |
| | | Shotgun #9 J.Bean pass complete short right to #47 J.Casey for 13 yards to the KAN34 (#32 R.Johnson), 1ST DOWN. | P20 |
| 2-8 | | No Huddle-Shotgun #20 D.Hishaw rush left for 2 yards gain to the KAN36 (#3 J.Baldwin). Shotgun #20 D.Hishaw rush right for 3 yards gain to the KAN39 (#3 J.Baldwin; #10 F.Thompkins). | |
| 3-5 | | Shotgun #25 D.McDuffie rush middle for 17 yards gain to the UNL44 (#3 J.Baldwin), 1ST DOWN. | R21 |
| | | (02:22) Timeout by UNL. | |
| 1-10 | UNL44 | Shotgun #25 D.McDuffie rush middle for 3 yards gain to the UNL41 (#2 J.Turner). | |
| 2-7 | | (02:17) Timeout by UNL. Shotgun #25 D McDuffie rush middle for 1 yard gain to the UNI 40 (#10 E Thompkins) PENALTY UNI UNIS: | Yoo |
| 2-7 | UNL41 | Shotgun #25 D.McDuffie rush middle for 1 yard gain to the UNL40 (#10 F.Thompkins) PENALTY UNL UNS: | X22 |
| | | | |
| | | POWERED BY genius sports | |
| | | | |
| | | | |



Unsportsmanlike Conduct (#10 F.Thompkins) 15 yards from UNL40 to UNL25, 1ST DOWN.

(02:12) Timeout by UNL. 1-10 UNL25 Shotgun #20 D.Hishaw rush middle for 5 yards gain to the UNL20 (#3 J.Baldwin; #10 F.Thompkins).

2-5

- UNL20 Kneel down by Kansas at UNL21 for loss of 1 yard. UNL21 Kneel down by Kansas at UNL22 for loss of 1 yard. UNL22 Kneel down by Kansas at UNL29 for loss of 7 yards. 3-6
- 4-7

12 plays, 48 yards, 06:25

| | | Time | | 1st D | owns | | Conve | ersions | | | |
|---------|-------|-------|---|-------|------|---|-------|---------|---------|------------|-----------|
| Summary | Score | Poss | R | Р | Х | Т | 3rd | 4td | Rushing | Passing | Penalties |
| Kansas | 21 | 09:04 | 1 | 4 | 1 | 6 | 3-4 | 1-2 | 14-28 | 4-4-0-152 | 1-15 |
| UNLV | 12 | 05:56 | 2 | 4 | 1 | 7 | 0-2 | 1-2 | 5-31 | 7-11-0-140 | 4-54 |





| FOURTH QUARTER | | | | | | | | | KAN | | | | UNI | - | | |
|---|---|-------------------|-------------------------|-------------------|-----------------------|----------------|----------------------------|------------------------|--------|------|-------|--------|---------|---------|------------|--|
| Score | | | | | | | | | 21 | | | | 12 | | | |
| FIRST DOWNS | | | | | | | | | 6 | | | | 7 | | | |
| RUSHES-YARDS (NET |) | | | | | | | | 14-28 | | | | 5-31 | 1 | | |
| PASSING YDS (NET) | | | | | | | | | 152 | | | | 140 |) | | |
| Passes Cmp-Att-Int | | | | | | | | | 4-4-0 | | | | 7-11· | -0 | | |
| TOTAL OFFENSE PL | AYS-YAF | RDS | | | | | | | 18-180 | | | | 16-17 | 71 | | |
| Fumble Returns-Yards | | | | | | | | | 0-0 | | | | 0-0 | | | |
| Punt Returns-Yards | | | | | | | | | 0-0 | | | | 0-0 | | | |
| Kickoff Returns-Yards | | | | | | | | | 2-21 | | | | 3-38 | 3 | | |
| Interception Returns-Ya | ards | | | | | | | | 0-0 | | | | 0-0 | | | |
| Punts (Number-Avg) | | | | | | | | | 0-0.0 | | | | 0-0. | 0 | | |
| Fumbles-Lost | | | | | | | | | 0-0 | | | | 1-0 | | | |
| Penalties-Yards | | | | | | | | | 1-15 | | | | 4-54 | 1 | | |
| Possession Time | | | | | | | | | 09:04 | | | | 05:5 | 6 | | |
| Third-Down Conversion | s | | | | | | | | 3 of 4 | | | 0 of 2 | | | | |
| Fourth-Down Conversion | ns | | | | | | | | 1 of 2 | | | | 1 of | 2 | | |
| Red-Zone Scores-Char | ces | | | | | | | | 0-1 | | | | 1-1 | | | |
| | | KANS | SAS | | | | | | | UN | LV | | | | | |
| Rushing | No. | Gain | Loss | Net | TD | Lg | Avg | Rushing | No. | Gain | Loss | Net | TD | Lg | Avg | |
| Dylan McDuffie | 3 | 21 | 0 | 21 | 0 | 17 | 7.0 | Jayden Maiava | 2 | 17 | 0 | 17 | 0 | 10 | 8.5 | |
| Daniel Hishaw | 3 | 10 | 0 | 10 | 0 | 5 | 3.3 | Jacob De Jesus | 1 | 11 | 0 | 11 | 1 | 11 | 11.0 | |
| Devin Neal | 5 | 8 | 2 | 6 | 0 | 5 | 1.2 | Vincent Davis | 2 | 3 | 0 | 3 | 0 | 2 | 1.5 | |
| TEAM | 3 | 0 | 9 | -9 | 0 | 0 | -3.0 | | | | | | | | | |
| Passing | C-A-I | | | 3 | | | Sack | Passing | C-A-I | | Yds | TD Lo | | ng Sack | | |
| Jason Bean | 4-4-0 | 1 | 52 | 3 | 56 | | 0 | Jayden Maiava | 7-11- | 0 | 140 | 1 | 50 | | 0 | |
| Receiving | TAR | No. | Yards | YA | С Т |) | Long | Receiving | TAR | No. | Yards | Y | AC | TD | Long | |
| Lawrence Arnold | 2 | 2 | 96 | 68 | 32 | | 56 | Senika McKie | 3 | 3 | 70 | 5 | 2 | 1 | 50 | |
| Luke Grimm | 1 | 1 | 43 | 5 | 1 | | 43 | Ricky White | 4 | 2 | 24 | Ę | 5 | 0 | 16 | |
| Jared Casey | 1 | 1 | 13 | 0 | 0 | | 13 | Jacob De Jesus | 2 | 1 | 38 | 1 | 8 | 0 | 38 | |
| | | | | | | | | Kaleo Ballungay | 1 | 1 | 8 | - | 1 | 0 | 8 | |
| Punting | No. | Yds | Avg | Lon | g In | 120 | ТВ | Punting | No. | Yds | Avg | Loi | ng | In20 | ТВ | |
| Punt Returns | No. | No. | | ٦ | TD | | ong | Punt Returns | No. | | Yards | | TD | | Long | |
| Kick Returns | No. | No. Yards | | TD | | Lo | ong | Kick Returns | No. | | Yards | | TD Long | | .ong | |
| Kenny Logan Jr. | 1 | 21 | | 0 | | 21 | | Daego Albert | 2 | | 18 | | 0 1 | | 18 | |
| Devin Neal | 1 | 1 (| | 0 0 | | 0 | | Jacob De Jesus | 1 | | 20 | | 0 | | 20 | |
| Tackles | UA-A | | Total | | Sacks | | TFL | Tackles | UA-A | | Total | : | Sacks | | TFL | |
| Rich Miller | 2-0 | | 2 | 2 0.0 | | | 0.0 | Johnathan Baldwin | 2-3 | | 5 | 0.0 | | 0.0 | | |
| Caleb Taylor | 1-0 | | 1 | 0.0 | | 0.0 | | Fred Thompkins | 1-2 | | 3 | 0.0 | | 0.0 | | |
| | 1-0 | 1-0 | | 1 0.0 | | 0.0 | | Jackson Woodard | 2-0 | | 2 | 0.0 | | | 1.0 | |
| Cobee Bryant | 1-0 | | 1 | | 0.0 | | 0.0 | Tatuo Martinson | 0-2 | | 2 | | 0.0 | | 0.0 | |
| • | 10 | | | | | | | | | | | | | | V-H | |
| Kaleb Purdy | | | | | | | | | | | | | | | | |
| Kaleb Purdy | lay | 10 yd p | bass from | #9 J.B | ean (#91 | I S.K | eller kick) | , 10-99, 06:53 | | | | | | | 7-0 | |
| Kaleb Purdy Qtr Time Scoring P 4th 14:52 KAN - #2 L | lay Arnold ₄ | | | | • | | , | | | | | | | | 7-0 7-6 | |
| 4th 12:06 UNL - #21 | lay Arnold ₄ J.De Jes | sus 11 | yd rush (# | #1 J.Ma | aiava rus | sh fai | led), 7-88, | 02:45 | | | | | | | | |
| Kaleb Purdy Qtr Time Scoring P 4th 14:52 KAN - #2 L 4th 12:06 UNL - #21 | lay Arnold 4 J.De Jes Arnold 5 | sus 11 56 yd p | yd rush (# bass from | #1 J.Ma #9 J.B | aiava rus ean (#91 | h fai I S.K | led), 7-88, eller kick) | 02:45 , 2-61, 00:50 | | | | | | | 7-6 | |

