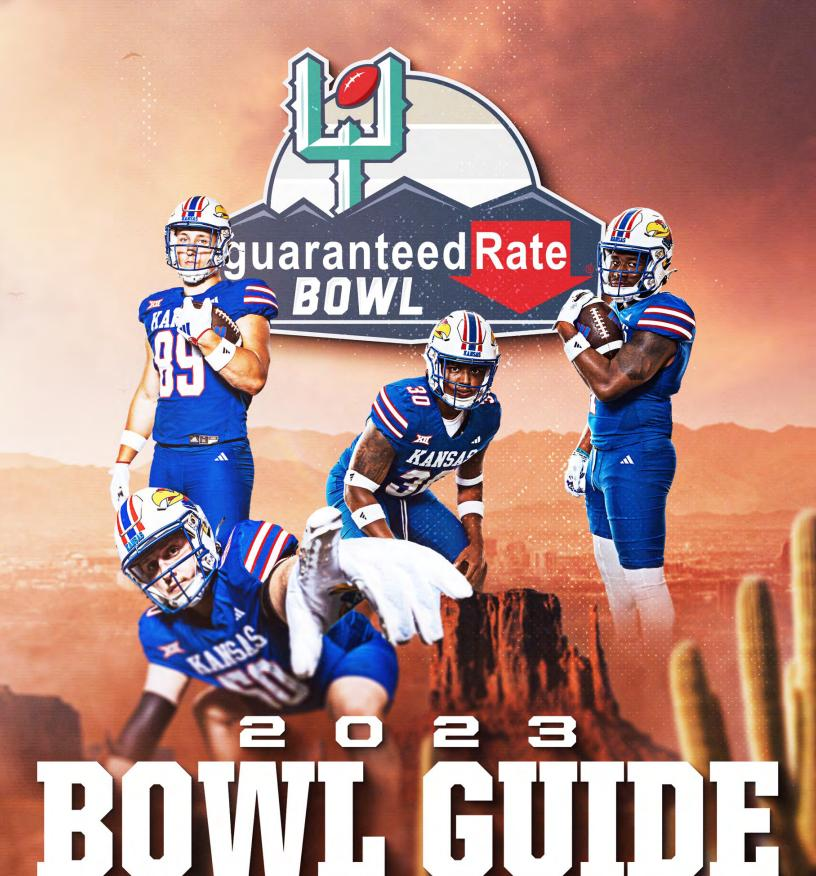
KANSAS VS UNLV PHOENIX, AZ | DECEMBER 26, 2023 | 8PM CT | ESPN









- MARK INGRAM, FOX BIG NOON KICKOFF

162-60 **CAREER RECORD**

FASTEST COACH TO 100 WINS IN NCAA HISTORY



APPEARANCES -



TILL THE SATINATION	
Head Coach Lance Leipold	26
Defensive Coordinator Brian Borland	29
Co-Defensive Coordinator Jordan Petersor	n 31
Assistant Head Coach/Offensive Coordinator Jeff Gr	rimes 32
Co-Offensive Coordinator Jim Zebrowski	33
Assistant Coach Scott Fuchs	34
Assistant Coach Taiwo Onatolu	35
Assistant Coach Jim Panagos	36
Assistant Coach Terrence Samuel	37
Assistant Coach Chris Simpson	38
Assistant Coach Jonathan Wallace	39
Coaches and Support Staff	40
Roster	42
Player Bios	45

Season Stats

2023 STATS

BOWL GAME HISTORY	
Bowl Game Records	106
Bowl Game Recaps	108

93

Tuesday, December 26 | 8 p.m. CT Chase Field (39,056) Phoenix, Arizona

2023 SCHEDULE

Record: 8-4 (5-4 Big 12) Ho	me: 5-2	Away: 3-2
DATE	OPPONENT	RESULT	ATTENDANCE
Sept. 1	Missouri State	W, 48-17	41,091
Sept. 8	Illinois	W, 34-23	45,089
Sept. 16	at Nevada	W, 31-24	16,890
Sept. 23	BYU	W, 38-27	47,233
Sept. 30	at #3 Texas	L, 14-40	102,986
Oct. 7	UCF	W, 51-22	46,107
Oct. 14	at Oklahoma State	L, 32-39	53,855
Oct. 28	#6 Oklahoma	W, 38-33	47,233
Nov. 4	at Iowa State	W, 28-21	61,500
Nov. 11	Texas Tech	L, 13-16	47,233
Nov. 18	#23 Kansas State	L, 27-31	47,233
Nov. 25	at Cincinnati	W, 49-16	38,193
Dec. 26	UNLV (Guaranteed Rate Bowl, Phoe	nix, Ariz.) 8 p.m. CT	ESPN





QUICK FACTS

COACHING STAFF

Lance Leipold	Head Coach
Brian Borland	Defensive Coordinator
Jordan Peterson	
Jeff Grimes Assist	tant Head Coach/Offensive Coordinator
Jim Zebrowski	Co-Offensive Coordinator
Scott Fuchs	
Taiwo Onatolu Assistan	t Coach - Defensive Ends/Special Teams Coord.
Jim Panagos As	ssistant Coach - Defensive Tackles
Terrence Samuel	Assistant Coach - Wide Receivers
Chris Simpson	Assistant Coach - Linebackers
Jonathan Wallace	Assistant Coach - Running Backs
Matt Lubick	Senior Analyst - Offense
Joe Dailey	Analyst - Offense
Mark DeLeone	Senior Analyst - Defense
0 0 1:	Analyst - Defense
Aaron Miller	Analyst - Special Teams
Brian Stoldt	Quality Control - Defense
Teril Boldiis	Graduate Assistant - Offense
Chris Labidou	Graduate Assistant - Offense
Quentin Carter	Graduate Assistant - Defense
Donavon Nathaniel	Graduate Assistant - Defense

SUPPORT STAFF

Rob Ianello	General Manager
Sean Snyder	Special Assistant to the Head Coach
Michael Painter	Director of Football Operations
Nadia Jackson	Assistant Director of Football Operations
Grant Murray	Director of Player Personnel
Billy Bonneau	Assistant Director of Player Personnel
Scott Aligo	Director of Scouting
Greg Svarczkop	f Director of Recruiting
LaChelle Stanley	Director of On-Campus Recruiting
Hayley Goldin A	Assistant Director of On-Campus Recruiting
Darrell Stuckey	II Director of Football Relations

Ashley Goodm	an Director of Player Development
Jimmy Le	Director of Football Video
John Lintner	Assistant Director of Football Video
Tracey Dillon	Administrative Assistant, Head Coach
Emily Ellison	Admin. Assistant, Assistant Coaches
Trent Carter	Head Football Athletic Trainer
Madison Beene	e Assistant Athletic Trainer
Cody Deardorf	Assistant Athletic Trainer
Jake Rosenfeld	t Assistant Athletic Trainer
Darren Hain	Associate Dir., Head Football Equip.Manager
Seth Holiday	Assistant Football Equipment Manager
Jason Ramirez	Facility Supervisor

QUICK FACTS

Location		Lawrence, Kan.
School Fo	unded	1866
Enrollmen	t	29,355 (2023)
Nickname		Jayhawks
Colors	Crimson (Pa	antone 186) and Blue (Pantone 293)
Conferenc	e	Big 12 Conference
Chancello	r	Douglas A. Girod
	(UC Davi	s, 1981; UC San Francisco, 1985)
Director of	f Athletics	Travis Goff
		(Kansas, 2002; Tulane, 2007)
Associate	AD for Stra	tegic Initiative/Chief of Staff
		Collin Sexton
Ticket Offi	ce Phone	800/34-HAWKS (2957)

STADIUM INFORMATION

Stadium Name	David Booth Kansas Memorial Stadium
Year Opened	1921
Capacity	47,233
Surface	Field Turf (Installed 2009)

FOOTBALL INFORMATION

2023 Record	8-4 (5-4 Big 12)
First Year of Football	1890
All-Time Football Record	605-679-58
Conference Titles (Last)	6 (1968)
Bowl Appearances (Last)	13 (2022)
Bowl Record	6-7

HEAD COACH LANCE LEIPOLD

Alma Mater	Wisconsin-Whitewater (1987)
	Wisconsin-Whitewater (1991)
Year in Coaching	17th
Record at Kansas	16-21
Career Record	161-60
FBS Bowl Games Re	ecord 2-2

MEDIA

Football Twitter	@KU_Football
Football Instagram	@KUfootball
Football Facebook	/KansasFootball
Football TikTok	KU_Football
Athletics Twitter	@KUAthletics
Athletics Instagram	@KUathletics
Athletics Facebook	/KUAthletics
Radio Network	Jayhawk Sports Network
Play-by-Play	Brian Hanni
A I 4	David Lawrence
Sideline	Drandon McAndorcon
Dun dun an	Steve Kincaid
Website	KUathletics.com
Mobile App	Kansas Jayhawks Mobile App





Kansas will travel to Phoenix from Topeka on Friday, Dec. 22. Kansas will arrive in Phoenix with head coach Lance Leipold being made available to the media at the Phoenix Sky Harbor International Airport upon arrival.

BOWL WEEK INTERVIEWS

Kansas head coach Lance Leipold and select student-athletes will be made available leading up to the Guaranteed Rate Bowl, per the media availability schedule made available by the Kansas Athletics Communications office.

PRACTICES

Kansas will practice at Indian School Park. All practices will be closed to the media and general public.

POSTGAME PRESS CONFERENCE

Kansas' locker room will be closed. Head coach Lance Leipold and select players will be made available at the conclusion of the game.

DATE/TIME (MT)	ACTIVITY	LOCATION
Dec. 22, 1:45 p.m.	Team Arrivals	Phoenix Sky Harbor International Airport
	Coach Leipold	
Dec. 24, 12:30 p.m.	Kansas Media Day	JW Marriot Scottsdale Camelback Inn
	Coach Leipold and select players	
Dec. 24, 10:15 a.m.	Team Practice	Indian School Park
	15-minute open practice. B-roll opport	unity only. No interviews.
Dec. 26/Postgame	Postgame Press Conference	Chase Field
	Head Coach Lance Leipold, Players	

KANSAS ATHLETICS COMMUNICATIONS



ANDY EISCH
Director of Football Communications
(FB, KUathletics.com, WTEN)
aeisch@ku.edu
785-330-3698



DOUG SELF Associate Communications Director (WBB, FB, ROW) dself@ku.edu 785-393-4978



DANIEL BERKAssociate AD - Public Relations and Strategic Communications dberk@ku.edu
785-312-2159



JACK GILLIGAN Graduate Assistant (SB, XC, WBB) jackgilligan@ku.edu

GUARANTEED RATE BOWL COMMUNICATIONS



SCOTT LEIGHTMANVice President of Communications sleightman@fiestabowl.org
480-517-6291
602-565-3147



STAYSON ISOBECommunications & Social Media Manager sisobe@fiestabowl.org
480-350-0925
808-226-6940





The Guaranteed Rate Bowl is a unique and exciting event unlike any other Bowl game in the country! The game features Bowl Season's only matchup between the Big 12 and Big Ten, two of college football's most successful conferences. With two BIG teams on the field, it's sure to be an entertaining game! The Guaranteed Rate Bowl was the first bowl to be regularly played at an MLB ballpark and the transformation of a baseball diamond into a football field creates an atmosphere like no other!

The Guaranteed Rate Bowl is an annual college football bowl game that has been played in the state of Arizona since 1989. Played as the Copper Bowl from inception through 1996, it was known as the Insight.com Bowl from 1997-2001, then the Insight Bowl from 2002-11, the

Buffalo Wild Wings Bowl for 2012 -13, and the Cactus Bowl from 2014-17. In 2018-19, the game was known as the Cheez-It Bowl. In 2020, Guaranteed Rate signed on as the title sponsor of the game, renaming it as the Guaranteed Rate Bowl.

When the bowl was initially founded, it was played at Arizona Stadium in Tucson, on the campus of the Univer-

sity of Arizona. In 2000, the organizers moved the game from Tucson to Phoenix. There, it was played at what is now known as Chase Field, the home of the Arizona Diamondbacks of Major League Baseball. For the 2006 season, the bowl moved a second time. After the annual Fiesta Bowl left Sun Devil Stadium in Tempe in favor of playing in University of Phoenix Stadium in Glendale, the bowl (then still known as the Insight Bowl) was relocated there as a permanent replacement. The bowl returned to its previous home of Chase Field in Phoenix for the January 2016 playing.

The bowl has remained at Chase
Field, making it one of four active
bowl games staged in baseball-specific stadiums, the other three being
the Pinstripe Bowl at Yankee Stadium, the Fenway Bowl at Fenway
Park, and the Holiday Bowl at Petco
Park.



YEAR-BY-YEAR RESULTS

Date Result		
Guaranteed Rate Bowl		
12/27/2022 Wisconsin 24, Oklahoma State 17		
Cheez-It Bowl		
12/28/2021 Minnesota 18, West Virginia 6		
12/27/2019 Air Force 31, Washington State 21		
12/26/2018 TCU 10, Cal 7 (OT)		
Cactus Bowl		
12/26/2017 Kansas State 35, UCLA 17		
Motel 6 Cactus Bowl		

12/27/2016 Baylor 31, Boise State 12 1/2/2016 West Virginia 43, Arizona State 42 Ticket City Cactus Bowl 1/2/2015 Oklahoma State 30, Washington 22 Buffalo Wild Wings Bowl

12/28/2013 Kansas State 31, Michigan 14 12/29/2012 Michigan State 17, TCU 16

insignt Bowi		
12/30/2011	Oklahoma 31, Iowa 14	
12/28/2010	lowa 27, Missouri 24	
12/31/2009	Iowa State 14, Minnesota 13	
12/31/2008	Kansas 42, Minnesota 21	
12/31/2007	Oklahoma State 49, Indiana 33	
12/29/2006	Texas Tech 44, Minnesota 41 (OT)	
12/27/2005	Arizona State 45, Rutgers 40	
12/28/2004	Oregon State 38, Notre Dame 21	
12/26/2003	California 52, Virginia Tech 49	
12/26/2002	Pittsburgh 38, Oregon State 13	
Insight com Bowl		

Insignt. Com Bowl 12/29/2001 Syracuse 26, Kansas State 3 12/28/2000 Iowa State 37, Pittsburgh 29 12/31/1999 Colorado 62, Boston College 28 12/26/1998 Missouri 43, West Virginia 31 12/27/1997 Arizona 20, New Mexico 14

12/21/1001	Alizona zo, new mexico in		
Copper Bowl			
12/27/1996	Wisconsin 38, Utah 10		
12/27/1995	Texas Tech 55, Air Force 41		
12/29/1994	BYU 31, Oklahoma 6		
12/29/1993	Kansas State 52, Wyoming 17		
12/29/1992	Washington State 31, Utah 28		
12/31/1991	Indiana 24, Baylor O		
12/31/1990	Cal 17, Wyoming 15		
12/31/1989	Arizona 17. NC State 10		





One of the most innovative and fanfriendly Major League Baseball stadiums, Chase Field has served as the home of the Arizona Diamondbacks since the spring of 1998. Designed by renowned architect Ellerbe Becket, Chase Field is located in the heart of downtown Phoenix, only 4.3 miles from Phoenix Sky Harbor Airport, with Light Rail access on-site. During that time, it has hosted twelve Guaranteed Rate Bowls (formerly Cactus Bowl/Cheez-It Bowl) as well as various other spring and live musical events, in addition to its baseball activities.

Chase Field is the home of the Arizona Diamondbacks and has played host to the 2001 World Series Champions and 2011 MLB All-Star game. From its retractable roof – that is operated by a pair of 200-horsepower motors – to its signature swimming pool, Chase Field is one of the Valley of the Sun's most recognizable landmarks.

The ballpark covers approximately 1,300,000 square feet, including the playing surface, and is divided into four levels: the field and service level, the main concourse, suite level and upper concourse (no mechanical level). The stadium also has a press level between the main concourse and suite level.

CHASE FIELD FACTS

Facts and Figures

- Bank One Ballpark: March 31, 1998-Sept. 22, 2005
- Chase Field: Sept. 23, 2005-present
- Architect: Ellerbe Becket
- Groundbreaking: November 16, 1995

- Construction Duration: 28 months
- Construction Costs: \$354 million
- Address: 401 E. Jefferson Street Phoenix, Arizona
- Capacity: 38,301

Stadium Roof

- **Height:** 255-feet at highest point, 185-feet at lowest point
- 9-million pounds of structural steel
- Opens and closes in four and a half minutes with a pair of 200-horsepower motors
- Operates with similar technology as draw bridges and overhead traveling cranes
- 4 miles of cable strung through a pulley system
- Opens from middle so the two segments of the roof can be opened or closed either in unison or independently.
- Opens/closes to its own music composed to exact time needed to move it

DBTV, LED Ribbon Display & Video Boards

- 136-feet-by-46-feet high-definition LED video board installed in 2008
- Capable of displaying two true highdefinition 16;9 images side-by-side
- dbTV has 880 native lines of resolution and provides video in up to 4.4 trillion colors
- Eight times bigger that previous jumbotron
- 1,119-feet long LED ribbon display on second deck facade, installed in 2007
- High definition video boards

Events Hosted

- 2011 Major League Baseball All-Star Game
- Post-Game Concerts by Roger Clyne & The Peacemakers, Lifehouse, Trace Adkins, Jessica Simpson, Lonestar, Jo Dee Messina, SHeDAISY, The Wiggles, Smash Mouth, Banda El Recodo, MercyMe, Jeremy Camp
- 2006 World Baseball Classic Opening Round
- First-ever outdoor college basketball game on Dec. 27, 2000 between Arizona State
- and Tennessee women's teams
- Insight Bowl, 2000-2005 | Cactus Bowl, 2015-Present
- Rally for President George W. Bush in 2004.

CHASE FIELD SEATING CHART









The Valley. The Sonoran Desert. The urban heart of the Southwest. No matter what you call it, the nation's fifth-largest city has anticipated your arrival more than you have.

Why? Because Phoenix is built on a spirit of self-expression, curiosity, and adventure. The culmination of which is best experienced when shared. It's a place that invites your most aspirational and radiant self to embrace the bold and welcome the new with us. Change and innovation are our way of life.

The story of Phoenix's innovation began with the Hohokam people, who created canals that fed a civilization for over a thousand years. Today, this spirit inspires ideas that shape our future. An unbreakable brightness and vitality have brough an entire city to heights others never dreamed possible. It's a culture that welcomes both locals and visitors to push the boundaries of possibility well beyond traditional city limits.

Our famous Sonoran Desert sunshine illuminates the mosaic of human influences

- those dating back thousands of years as well as those from the leaders of tomorrow - all of which contribute to an authentic and contemporary destination where indigenous and immigrant traditions are celebrated, and everyone is welcome.

While you're here, anything is possible. Tap into the vibrance, renewal and inclusivity that elevate any experience in this destination and you'll find that your best self is waiting to be realized.

PHOENIX QUICK FACTS

Incorporation	1881
Population	1.64 Million (2022 Census)
Population Rank	Fifth in the U.S.
Median Age	34.5
Area	About 500 Square Miles
Elevation	About 1,100 Feet
Temperature	75 degrees Fahrenheit
	(Year Round Average)
City Mayor	Kate Gallego

- Greater Phoenix is home to more than 160 golf clubs that offer more than 185 different golf courses.
- Greater Phoenix consistently ranks among the nation's top cities in the number of Five Diamond and Four Diamond and Five Star and Four Star hotels and resorts.
- Phoenix is home to one of the largest municipal parks in North America. South Mountain Park and Preserve covers more than 16,000 acres and has more than 50 miles of hiking, biking and equestrian trails.
- Greater Phoenix is the corporate headquarters of eight Fortune 500 companies: Avnet, Carvana, Freeport-McMoRan, Insight Enterprises, ON Semiconductor (2022), Opendoor Technologies, Republic Services, and Taylor Morrison Homes.
- Phoenix has an average annual rainfall of 8.04 inches, an average temperature of 75.05 degrees and an annual high temperature of 86.7 degrees. The average high temperature in winter is 67 degrees.



MATCHUP INFO

KANSAS JAYHAWKS (8-4, 5-4 BIG 12)

Location	Lawrence, Kan.
Zip Code	66045
Founded	March 21, 1865
Enrollment	29,355 (2023)
University	University of Kansas
Conference	Big 12 Conference
Nickname	Jayhawks
Colors	Blue (PMS 293 C), Crimson (PMS 186 C)
Stadium	David Booth Kansas Memorial Stadium
Opened	Oct. 29, 1921
Playing Surface	Artificial Turf
Chancellor	Douglas Girod
Director of Athletics	Travis Goff

COACHING STAFF

ance Leipold Head Coac		
Jeff Grimes Assistant Head Coach - Offensive Coordin		
Brian Borland	Defensive Coordinator	
Jordan Peterson	Co-Defensive Coordinator - Defensive Backs	
Jim Zebrowski	Co-Offensive Coordinator - Quarterbacks	
Scott Fuchs	Assistant Coach - Offensive Line	
Taiwo Onatolu	Assistant Coach - Defensive Ends/Special Teams Coord.	
Jim Panagos	Assistant Coach - Defensive Tackles	
Terrence Samuel	Assistant Coach - Wide Receivers	
Chris Simpson	Assistant Coach - Linebackers	
Jonathan Wallace	Assistant Coach - Running Backs	

FOOTBALL INFORMATION

2023 Record	8-4 (5-4 Big 12)
First Year of Football	1890
All-Time Football Record	605-679-58
Conference Titles (Last)	6 (1968)
Bowl Appearances (Last)	13 (2022)
Bowl Record	6-7

MEDIA

KU Football X	@KU_Football
KU Football Instagram	KUfootball
KU Football Facebook	/KansasFootball
KU Football TikTok	KU_Football
Website	KUathletics.com
Mobile App	Kansas Jayhawks Mobile App

2023 SCHEDULE/RESULTS

ZOZO GOTIZBOZZ, KZGOZTO			
DATE	OPPONENT	RESULT	ATTENDANCE
Sept. 1	Missouri State	W, 48-17	41,091
Sept. 8	Illinois	W, 34-23	45,089
Sept. 16	at Nevada	W, 31-24	16,890
Sept. 23	BYU	W, 38-27	47,233
Sept. 30	at Texas	L, 14-40	102,986
Oct. 7	UCF	W, 51-22	46,107
Oct. 14	at Oklahoma State	L, 32-39	53,855
Oct. 28	Oklahoma	W, 38-33	47,233
Nov. 4	at Iowa State	W, 28-21	61,500
Nov. 11	Texas Tech	L, 13-16	47,233
Nov. 18	Kansas State	L, 27-31	47,233
Nov. 25	at Cincinnati	W, 49-16	38,193
Dec. 26	UNLV	ESPN	8 p.m. CT
	Guaranteed Rate Bowl (Phoenix	(, Ariz.)	

UNLV REBELS (9-4, 6-2 MOUNTAIN WEST)

Location	Las Vegas, Nev.
Zip Code	89154
Founded	1957
Enrollment	30,660
University	University of Nevada, Las Vegas
Conference	Mountain West Conference
Nickname	Rebels
Colors	Scarlet (PMS 186), Gray (PMS 420)
Stadium	Allegiant Stadium
Opened	July 31, 2020
Playing Surface	Artificial Turf
President	Dr. Keith E. Whitfield
Director of Athletics	Erick Harper

COACHING STAFF

Barry Odom	Head Coach
Mike Scherer	Defensive Coordinator/Linebackers
Brennan Marion	Offensive Coordinator/Quarterbacks
James Shibest	Special Teams Coordinator
Vance Vice	Assistant Coach - Offensive Line
Cornell Ford	Assistant Coach - Running Backs
Del Alexander	Assistant Coach - Wide Receivers
Nate Longshore	Assistant Coach - Tight Ends
Ricky Logo	Assistant Coach - Defensive Line
Akeem Davis	Assistant Coach - Cornerbacks
Damon Magazu	Assistant Coach - Safeties

FOOTBALL INFORMATION

2023 Record	9-4 (6-2 Mountain West)
First Year of Football	1968
All-Time Football Record	270-366-4
Conference Titles (Last)	2 (1994)
Bowl Appearances (Last)	4 (2014)
Bowl Record	3-1
	- 00

MEDIA

Football X	@unlvfootball
Football Instagram	unlvfootball
Football Facebook	/unlvfootball
Website	unlvrebels.com
Mobile App	UNLV Rebels Mobile App

2023 SCHEDULE/RESULTS

DATE	OPPONENT	RESULT	ATTENDANCE
Sept. 2	Bryant	W, 44-14	20,347
Sept. 9	at Michigan	L, 7-35	109,482
Sept. 16	Vanderbilt	W, 40-37	22,582
Sept. 23	at UTEP	W, 45-28	28,042
Sept. 30	Hawaii	W, 44-20	25, 328
Oct. 14	at Nevada	W, 45-27	24,578
Oct. 21	Colorado State	W, 25-23	22,585
Oct. 28	at Fresno State	L, 24-31	41,031
Nov. 4	at New Mexico	W, 56-14	12,353
Nov. 10	Wyoming	W, 34-14	25,568
Nov. 18	at Air Force	W, 31-27	23,574
Nov. 25	San Jose State	L, 31-37	25,554
Dec. 2	Boise State	L, 20-44	31,473
Mountain West Championship (Las Vegas, Nev.)			
Dec. 26	Kansas	ESPN	8 p.m. CT
	Guaranteed Rate Bowl (Phoenix,	Ariz.)	







THEY ARE VERY, VERY WELL-COACHED...

AND ARE ALOT OF JUNE 1 OF THE STATE OF THE S

- LOUIS RIDDICK, ESPN



321,219 TOTAL ATTENDANCE IN 2023, MOST IN A SEASON SINCE 2008

A SEASON SINCE 2008





















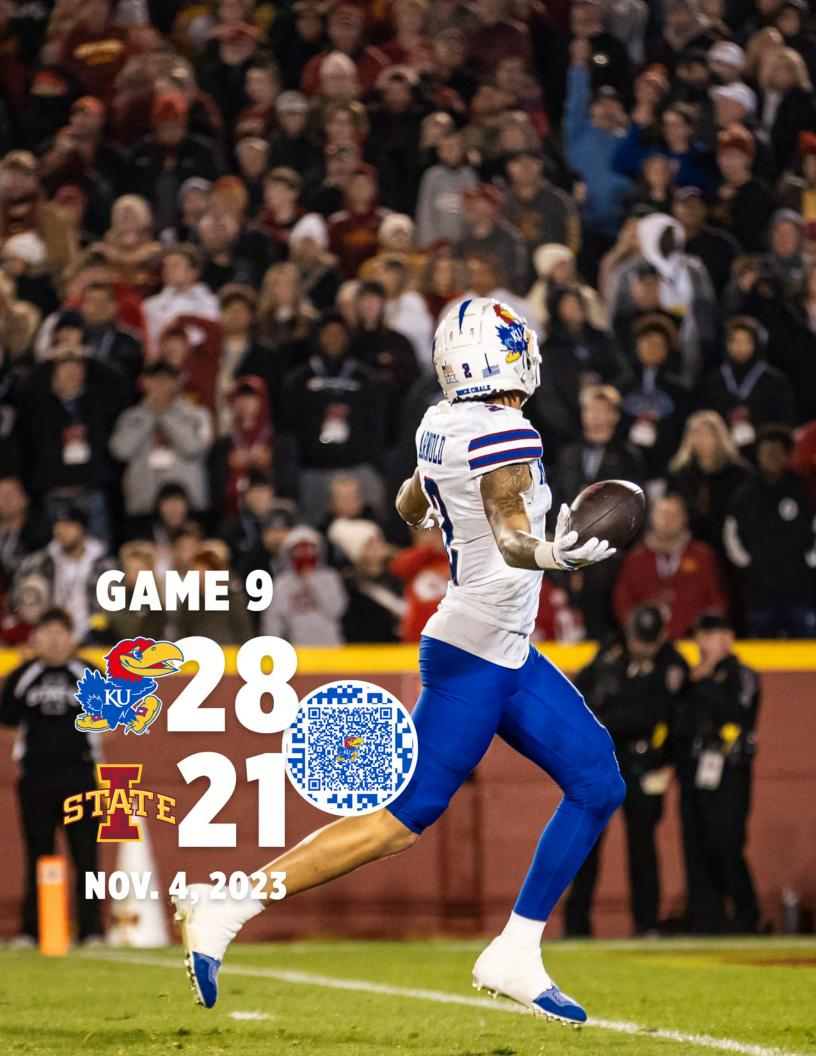




















THE LEIPOLD FILE

Position: Head Coach **Alma Mater:** Wisconsin-Whitewater, 1987 Wife: Lindsey and Landon Children:

Kansas (Head Coach)

Buffalo (Head Coach)

COACHING HISTORY

2021-present

2015-21

2007-14 Wisconsin Whitewater (Head Coach) 2004-06 Nebraska-Omaha (Assistant Head Coach/Offensive Coordinator) 2001-03 (Administrative Assistant/Recruiting) 1991-93 Wisconsin (Graduate Assistant) **1990** Wisconsin-Whitewater (Assistant Coach) 1989 Doane (Assistant Coach) **1988** Wisconsin-Whitewater (Wide Receivers) Wisconsin-Whitewater (Quarterbacks)

Lance Leipold, a six-time National Champion, a five-time conference coach of the year and the fastest coach in NCAA history to reach 100 career wins, was named the 41st head coach in Kansas Football history on April 30, 2021.

Leipold's track record as a program builder showed itself early in his time in Lawrence, leading the Jayhawks to back-to-back bowl games in 2022 and 2023, a feat that has only been done in Lawrence once in program history. Leipold has guided Kansas to its first-ever program win in Austin, Texas in 2021, followed by Kansas' firstever win over West Virginia in Morgantown in 2022 and a win over #6 Oklahoma in 2023. In just his second year at the helm, Leipold helped Kansas to secure its first bowl eligibility with a win over No. 18 Oklahoma State on November 5, 2022, giving Kansas its first bowl berth since 2008. Kansas ranked win was the first since 2010, snapping a 44-game losing streak to AP ranked opponents. while it was Kansas's first ranked win against a conference opponent at home since 2005.

Leipold has engineered Kansas to one of the greatest stories in college football, guiding Kansas to its first national rankings in 675 weeks, hosting ESPN's College Gameday for the first time in program history on October 8, 2022, hosting FOX Big Noon Kickoff for the first time on Oct. 28, 2023, and earning Kansas' first-ever ranking in the College Football Playoff Ranking on Oct. 31, 2023.

Leipold arrived at Kansas after a successful six-year stay at Buffalo, where in his final three seasons, he posted three straight winning seasons for the first time in 20 years. He won 24 games over the final three seasons, which included a seven-game shortened-season schedule in 2020 because of the COVID-19 pandemic, marking the most successful three-year run in Buffalo history.

A proven winner with a strong track record for player development, Leipold served as the head coach at Wisconsin-Whitewater for eight seasons from 2007 to 2014, capturing six NCAA Division III national championships and tallying an astounding record of 109-6.

After taking over a rebuilding Buffalo program that went 7-17 in his first two seasons, Leipold put together a record of 30-16 over his final four seasons, including three bowl appearances and two bowl victories with the Bulls.

Leipold had a 2020 season at Buffalo that brought unprecedented success to the program. The Bulls went a perfect 5-0 in the regular season and won the MAC East Division title for the second-straight year. Leipold's squad also beat Marshall in the Camellia Bowl for the program's second ever bowl win and second in as many years.

Buffalo also appeared in the Associated Press Top 25 at No. 24 on December 6, 2020, marking the first-time in school history the Bulls appeared in the national rankings. The team finished the season ranked 25th in both the AP poll and the Amway Coaches Poll. Leipold was named the MAC Coach of the Year for the second time in his career after the record-breaking season.

Showcasing his pristine reputation for player development and a keen eye for recruiting, Buffalo tied a school-record with 12 All-MAC selections in 2020, all of whom were recruited by Leipold. Running back Jaret Patterson led the way, rushing for 1,072 yards in just six games, including a 409yard performance against Kent State, which is the second-best performance in FBS history.

Patterson was named the winner of the Vern Smith Leadership Award, given to the MVP of the MAC and was also named the MAC Offensive Player of the Year under Leipold's tutelage.



Buffalo also had 12 all-conference players in 2019, a season that culminated in the school's first-ever bowl victory – a 31-9 win over Charlotte in the Makers Wanted Bahamas Bowl. The 2019 team featured one of the best defenses in the school's history. Buffalo ranked seventh nationally in total defense, allowing 291.9 yards per game. The Bulls were also fourth nationally against the run, allowing 94.2 yards per game.

In 2018, Buffalo won 10 games in a season for the first time ever in program history. Leipold's team went 7-1 in MAC play and won the East Division title. The Bulls also won 42-13 at Rutgers, marking the school's first-ever win over a Power 5 opponent. He was named the MAC Coach of the Year and was also a semifinalist for the George Munger College Coach of the Year Award.

In that 2018 season, the Buffalo offense had a record-breaking season. Buffalo scored 484 points, 64 touchdowns and totaled 5,803 yards of total offense, establishing new school records in each category. Quarterback Tyree Jackson was named the MAC Offensive Player of the Year, while Patterson earned MAC Freshman of the Year honors.

In Leipold's third season in 2017, the Bulls gained bowl eligibility for just the third time as an FBS

program. The Bulls offense averaged 432 yards per game and led the conference in passing yards per game at 291. Showing an ability for explosive plays, Buffalo produced 20 plays of 45 or more yards on the season.

Leipold became the head coach at Buffalo in December of 2014 after a triumphant career as the head coach at Wisconsin-Whitewater, which saw him earn six National Coach of the Year awards. In his first season there in 2007, the Warhawks went 14-1 and won the Division III national championship. In 2008, the team made it back to the title game and fell to Mount Union.

Wisconsin-Whitewater then went 45-0 over the next three seasons, winning three straight national championships. After a 7-3 campaign in 2012, Whitewater went 30-0 combined in 2013 and 2014 winning two more national titles with Leipold at the helm.

During his time there, Warhawk players totaled 56 All-America honors, with running back Justin Beaver winning the Gagliardi Trophy as the top player in Division III. Brent Allen won the Division III Rimington Award as the top center. Running back Levell Coppage earned D3Football.com Offensive Player of the Year honors, while Cole Klotz won those honors on the defensive side.

Leipold, a native of Jefferson, Wisconsin, began his coaching career at Whitewater in 1987 as a quarterbacks coach. He moved to the University of Wisconsin in 1991, where he served as a graduate assistant for Barry Alvarez for three seasons and helped the Badgers win a Big Ten title and a Rose Bowl appearance in 1993.

He then served as an assistant coach at Division II Nebraska-Omaha from 1994-2000, helping the Mavericks become three-time conference champions. He was promoted to offensive coordinator in 2000, before moving on to Nebraska where he worked for Frank Solich for four seasons. He then returned to Nebraska-Omaha for three years as the associate head coach and offensive coordinator, before moving on to Wisconsin-Whitewater in 2007.

Leipold is a 1987 graduate of Wisconsin-Whitewater, where he was a standout quarterback.

Leipold and his wife Kelly, have a daughter, Lindsey, and a son, Landon.

YEAR-BY-YEAR AS HEAD COACH

YEAR	TEAM	RECORD	BOWL	NOTES
2023	Kansas	8-4	Guaranteed Rate Bowl	First 8-win season since 2008, First CFP Ranking
2022	Kansas	6-7	Autozone Liberty Fi	rst Bowl game since 2008. First AP rank since 2009
2021	Kansas	2-10		First Big 12 Road win since 2008
2020	Buffalo	6-1	Camellia	Ranked No. 25
				1st Postseason Ranking in School History
2019	Buffalo	8-5	Bahamas	1st Bowl Win in School History
2018	Buffalo	10-4	Dollar General	1st 10-win Season in School History
2017	Buffalo	6-6		
2016	Buffalo	2-10		
2015	Buffalo	5-7		
2014	Wisconsin-Whitewater	15-0		Division III National Champs
2013	Wisconsin-Whitewater	15-0		Division III National Champs
2012	Wisconsin-Whitewater	7-3		
2011	Wisconsin-Whitewater	15-0		Division III National Champs
2010	Wisconsin-Whitewater	15-0		Division III National Champs
2009	Wisconsin-Whitewater	15-0		Division III National Champs
2008	Wisconsin-Whitewater	13-2		
2007	Wisconsin-Whitewater	14-1		Division III National Champs

Wisconsin-Whitewater (8 years): 109-6 Buffalo Record (6 years): 37-33 Kansas Record (3 years): 15-21 Career Record (15 years): 161-60

YEAR-BY-YEAR AS ASSISTANT COACH

YEAR	TEAM	RECORD	BOWL	NOTES
2006	Nebraska-Omaha	8-3		Division II Playoffs; Conference Champs
2005	Nebraska-Omaha	8-3		Division II Playoffs; Conference Champs
2004	Nebraska-Omaha	8-3		Conference Champs
2003	Nebraska	10-3	Alamo	Ranked No. 19
2002	Nebraska	7-7	Independence	
2001	Nebraska	11-2	Rose	Ranked No. 8
2000	Nebraska-Omaha	11-2		Division II Playoffs; Conference Champs
1999	Nebraska-Omaha	7-4		
1998	Nebraska-Omaha	9-3		Division II Playoffs; Conference Champs
1997	Nebraska-Omaha	8-3		
1996	Nebraska-Omaha	10-2		Division II Playoffs; Conference Champs
1995	Nebraska-Omaha	3-8		
1994	Nebraska-Omaha	1-10		
1993	Wisconsin	10-1-1	Rose	Ranked No. 6
1992	Wisconsin	5-6		
1991	Wisconsin	5-6		
1990	Wisconsin-Whitewater	10-1		Division III Playoffs; Conference Champs
1989	Doane	5-4-1		
1988	Wisconsin-Whitewater	9-3		Division III Playoffs; Conference Champs
1987	Wisconsin-Whitewater	7-3-1		



Head	Coach at	Kansas
2023	(8-4.5-4)	Bia 12: T-7th

DATE	OPPONENT	RESULT
9-1-23	Missouri State	W, 48-17
9-8-23	Illinois	W, 34-23
9-16-23	at Nevada	W, 31-24
9-23-23	BYU*	W, 38-27
9-30-23	at #3 Texas*	L, 14-40
10-7-23	UCF*	W, 51-22
10-14-23	at Oklahoma State*	L, 32-39
10-28-23	#6 Oklahoma*	W, 38-33
11-4-23	at Iowa State*	W, 28-21
11-11-23	Texas Tech*	L, 13-16
11-18-23	Kansas State*	L, 27-31
11-25-23	at Cincinnati*	W, 49-16
12-26-23	vs. UNLV	8:00 p.m. CT
	Guaranteed Rate Bowl (I	Phoenix, Arix.)

2022 (6-7, 3-6) Big 12: T-7th

DATE	OPPONENT	RESULT
9-2-22	Tennessee Tech	W, 56-10
9-10-22	at West Virginia*	W, 55-42 (OT)
9-17-22	at Houston	W, 48-30
9-24-22	Duke	W, 35-27
10-1-22	Iowa State*	W, 14-11
10-8-22	#17 TCU*	L, 31-38
10-15-22	at Oklahoma*	L, 42-52
10-22-22	at Baylor*	L, 23-35
11-5-22	#18 Oklahoma State	* W, 37-16
11-12-22	at Texas Tech*	L, 28-43
11-19-22	Texas*	L, 14-55
11-26-22	at #12 Kansas State*	L, 27-47
12-28-22	Arkansas I	L, 53-55 (3OT)
	AutoZone Liberty Bowl ((Memphis, Tenn.)

(2-10, 1-8) Big 12: 10th

OPPONENT	RESULT
South Dakota	W, 17-14
at Coastal Carolina	L, 22-49
Baylor*	L, 7-45
at Duke	L, 33-52
at Iowa State*	L, 7-59
Texas Tech (HC)*	L, 14-41
Oklahoma*	L, 23-35
at Oklahoma State*	L, 3-55
Kansas State*	L, 10-35
at Texas*	W, 57-56 (OT)
at TCU*	L, 28-31
West Virginia*	L, 28-34
	South Dakota at Coastal Carolina Baylor* at Duke at lowa State* Texas Tech (HC)* Oklahoma* at Oklahoma State* Kansas State* at Texas* at TCU*

Head Coach at Buffalo 2020 (6-1, 5-1) MAC East: 1st

DATE	OPPONENT	RESULT
11-4-20	at Northern Illinois*	W, 49-30
11-10-20	Miami (OH)*	W, 42-10
11-17-20	at Bowling Green*	W, 42-17
11-28-20	Kent State*	W, 70-41
12-12-20	Akron*	W, 56-7
12-18-20	Ball State	L, 28-38
	MAC Championship	(Detroit, Mich.)
12-25-20	Marshall	W, 17-10
	Camelia Bowl (Mo	ntgomery, Ala.)

2019 (8-5, 5-3) MAC East: T-2nd

DATE	OPPONENT	RESULT
8-29-19	Robert Morris	W, 38-10
9-7-19	at #15 Penn State	L, 13-45
9-14-19	at Liberty	L, 17-35
9-21-19	Temple	W, 38-22
9-28-19	at Miami (OH)*	L, 20-34
10-5-19	Ohio*	L, 20-21
10-19-19	at Akron*	W, 21-0
10-26-19	Central Michigan*	W, 43-20
11-2-19	at Eastern Michigan*	W, 43-13
11-14-19	at Kent State*	L, 27-30

11-20-19	Toledo*	W, 49-30
11-29-19	Bowling Green*	W, 49-7
12-20-19	Charlotte	W, 31-9
Makers Wanted Rahamas Rowl (Nassau Rahamas)		

2018 (10-4, 7-1) MAC East: 1st

4, /-I) MAC East: IST	
OPPONENT	RESULT
Delaware State	W, 48-10
at Temple	W, 36-29
Eastern Michigan*	W, 35-28
at Rutgers	W, 42-13
Army	L, 13-42
at Central Michigan*	W, 34-24
Akron*	W, 24-6
at Toledo*	W, 31-17
Miami (OH)*	W, 51-42
Kent State*	W, 48-14
at Ohio*	L, 17-52
at Bowling Green*	W, 44-14
Northern Illinois*	L, 29-30
MAC Championship	(Detroit, Mich.)
Troy	L, 32-42
Dollar General Bow	ıl (Mobile, Ala.)
	OPPONENT Delaware State at Temple Eastern Michigan* at Rutgers Army at Central Michigan* Akron* at Toledo* Miami (OH)* Kent State* at Ohio* at Bowling Green* Northern Illinois* MAC Championship Troy

2017 (6-6, 4-4) MAC East: 3rd

2017 (0	o, T T) I'IAC Eusti s	I G
DATE	OPPONENT	RESULT
8-31-17	at Minnesota	L, 7-17
9-9-17	at Army	L, 17-21
9-16-17	Colgate	W, 33-10
9-23-17	Florida Atlantic	W, 34-31
9-30-17	at Kent State*	W, 27-13
10-7-17	Western Michigan	L, 68-71
10-14-17	Northern Illinois*	L, 13-14
10-21-17	Miami (OH)*	L, 14-24
10-28-17	at Akron*	L, 20-21
11-7-17	Bowling Green*	W, 38-28
11-16-17	at Ball State*	W, 40-24
11-24-17	Ohio*	W, 31-24

2016 (2-10, 1-7) MAC East: 6th

DATE	OPPONENT	RESULT
9-2-16	Albany	L, 16-22
9-17-16	at Nevada	L, 14-38
9-24-16	Army	W, 23-20
10-1-16	at Boston College	L, 3-35
10-8-16	Kent State*	L, 20-44
10-15-16	Ball State*	L, 21-31
10-22-16	at Northern Illinois*	L, 7-44
10-27-16	Akron*	W, 41-20
11-3-16	at Ohio*	L, 10-34
11-12-16	Miami (OH)*	L, 24-35
11-19-16	at Western Michigan*	L, 0-38
11-25-16	at Bowling Green*	L, 19-27

2015 (5-7, 13-5) MAC East: 4th

DATE	OPPONENT	RESULT
9-5-15	Albany	W, 51-14
9-12-15	at Penn State	L, 14-27
9-19-15	at Florida Atlantic	W, 33-15
9-26-15	Nevada	L, 21-24
10-3-15	Bowling Green*	L, 22-28
10-17-15	at Central Michigan*	L, 14-51
10-24-15	Ohio*	W, 41-17
10-29-15	at Miami (OH)*	W, 29-24
11-5-15	at Kent State*	W, 18-17
11-11-15	Northern Illinois*	L, 30-41
11-21-15	at Akron*	L, 21-42
11-27-15	Massachusetts*	L, 26-31



ALL-TIME AGAINST (53-54) VS. DIVISION I

OPPONENT	RECORD
Akron	4-2
Albany	1-1
Arkansas	
Army	
Ball State	1-2
	^ ^
Boston Collogo	0-1
Boston College	4-2
Bowling Green	1 0
BYU Central Michigan	1-0
Central Michigan	2-1
Charlotte	1-0
Cincinnati	1-0
Coastal Carolina	0-1
Colgate	I-()
Duke	1-1
Delaware State	1-0
Eastern Michigan	2-0
Florida Atlantic	2-0
Houston	1-0
Illinois	
Iowa State	2 1
Kansas State	0-3
Kent State	4-2
Liborty	Λ 1
Marchall	1 0
Massachusetts	 0-1
Miami (Ohio)	0-1 3-3 0-1
	 0-1
Missouri State	1-0
Nevada	1-2
Nevada Northern Illinois	1-4
611.1	
Oklahoma State	1-2
Okidioma State	1 - 2
Penn State	0-2
KODELL MOLLIS	1-0
Rutgers	1-0
South Dakota	1-0
ICU	0-2
Temple	2-0
Tennessee Tech	
Texas	1-2
Texas Tech	0-3
Toledo	2-0
iroy	0-1
UCF	1 0
UNLV	0-0
West Virginia	1 1
Western Michigan	0-2
2023 Opponents in BOLD	





THE BORLAND FILE

Position:	Defensive Coordinator
Alma Mater:	Morningside College, 1985
Wife:	Gayle

Children: Evan and Jaren

COACHING HISTORY

2021-present Kansas (Defensive Coordinator) Buffalo (Defensive Coordinator) 2015-21 1994-2014

Wisconsin Whitewater (Assistant Coach) Baker University (Assistant Coach) 1991-94 **1989-91** Minnesota-Morris (Defensive Coord.) 1988-89 Florida (Graduate Assistant) 1986-88 Arizona Western (Assistant Coach) 1985-86 Wisconsin (Graduate Assistant)

Brian Borland is in his third season as defensive Mello Dotson and defensive end Jereme alongside KU head coach Lance Leipold in May conference.

In three seasons at Kansas, Borland has coached 12 All-Big 12 selections, one Big 12 Defensive Newcomer of the Year (Austin Booker, 2023), one NFL Draft pick (Kyron Johnson, 2021) and two others who signed to play in the NFL as undrafted free agents (Lonnie Phelps & Caleb Sampson, 2022).

In 2023, Kansas ranks fourth in the Big 12 in total defense and sixth in scoring defense. KU is also tied for second in the league with 26 tackles for loss and fifth in the league with 12 interceptions, including three returned for touchdowns. The 2023 season saw a two-win improvement from 2022 as the Jayhawks finished the regular season with eight wins for the first time since 2007. Kansas will appear in a bowl game for the second consecutive season, a feat accomplished by Kansas Football just once in program history.

The Javhawks were led by Big 12 Newcomer of the Year Austin Booker, who ranked third in the league in sacks and sixth in tackles for loss, and First Team All-Big 12 cornerback Cobee Bryant, who recorded three interceptions and returned tops in the conference. Seven members of the a fumble for a touchdown against BYU. Safety Kenny Logan Jr. earned All-Big 12 Second Team honors after leading the Jayhawks in tackles for

coordinator at Kansas after joining the staff Robinson received honorable mention from the

Borland guided KU's defense in 2022 as the Jayhawks qualified for a bowl game for the first time since 2008 and reached the Associated Press Top 25 for the first time since 2009. Kansas started the season 5-0 and hosted ESPN's College Gameday for the first time in program history.

Complementing a record-breaking offense, Buffalo's defense also had a strong season in 2020. The Bulls led the Mid-American Conference in total defense (360.4) and ranked second in the league in scoring defense (21.9). Buffalo led the MAC in sacks for the second straight year with 20 in a shortened season. which the Bulls went 6-1. Three members of the Buffalo defense were named All-MAC in 2020.

In 2019, Borland oversaw a defense that was arguably one of the best in school history. The Bulls led the MAC and ranked seventh in the nation in total defense, allowing 291 vards per game. Buffalo was especially stout against the run, allowing only 94.2 yards per game - good for fourth best in the national rankings and Buffalo defense were named All-MAC in 2019.

Buffalo ranked third in the MAC in total defense the fourth-straight season, while cornerback in 2018, allowing 355.4 yards per game - less



than two yards per game behind first place. The Bulls ranked second in the conference with 14 interceptions in 2018. It was the most by a Buffalo team since 2013. Eight different players recorded interceptions on the year.

Borland led a unit that ranked fifth in the MAC in scoring defense (24.8) in 2017 and had three defensive players were named All-MAC.

In 2016, Borland guided a defense that led the MAC and ranked 13th in the nation in pass defense, allowing 181.5 yards per game.

The Bulls were a very opportunistic defense in 2015, as they scored a school-record seven defensive touchdowns (by seven different players) to rank second in the nation. Three members of Borland's defense were named to the All-MAC team in 2015.

Borland also oversaw the development of five players who were either drafted or signed as NFL free agents during his time at Buffalo, while 20 defensive players earned all-conference honors during his tenure.

Prior to Buffalo, Borland spent the previous 21 seasons at Wisconsin-Whitewater. Since 2002, Borland served as the Warhawks defensive coordinator.

Borland began at UW-W in 1994, also serving as the defensive backs coach. He was a 2015 Wisconsin Football Coaches Association Hall of Fame inductee Borland was named Division III Coordinator of the Year in 2013 by Footballscoop.com after helping lead the Warhawks to the NCAA Division III national championship, the team's fifth in seven seasons. UW-Whitewater led the nation in scoring defense, allowing just 9.1 points per contest, and ranked No. 1 in the country in fumbles recovered (19) and turnovers forced (44) in 2013.

From 2009-14, Borland's defenses led the Wisconsin Intercollegiate Athletic Conference and ranked among the top 20 in the nation in rushing defense, scoring defense and total defense. The Warhawks also led the league in pass efficiency from 2010-13. During his time at Wisconsin-Whitewater, Borland coached at least one first-team all-conference player at his position from 1994 to 2014. He also coached the D3Football.com National Defensive Player of the Year on three separate occasions (2006, 2008 and 2013).

Borland earned Wisconsin Collegiate Assistant Coach of the Year honors from the Wisconsin Football Coaches Association in both 2004 and 2006. In 2009, Borland led the Warhawks to the fourth-best scoring defense in Division III. In 2010, the Warhawks were ranked second in NCAA Division III in run defense. In 2011, Borland's rushing defense was ranked first in the WIAC.

From 1994-2002, Borland also coached track and field at UW-Whitewater. In 2000, he led the Whitewater women's track and field team to a fourth-place finish at the NCAA Division III Outdoor Track and Field Championships. He earned NCAA D-III national coach of the year honors for his successful season.

Prior to Whitewater, Borland was the defensive coordinator for three years at Baker University (Kan.) from 1991-93, and at the University of Minnesota-Morris from 1989-90. He also was the head women's softball coach at Baker University and head track and field coach at Minnesota-Morris. Borland's other stops include stints as a graduate assistant football coach at the University of Florida and at the University of Wisconsin. He also coached defensive backs at Arizona Western College.

Borland played his college football at Morningside (Iowa) College (1981-84) where he was a four-year letterwinner and three-year starter at defensive back, and a team captain.

He has a wife, Gayle, and two sons, Evan and Jaren. Jaren Borland is currently the Head Strength & Conditioning Coach for the Angelo State football team.





THE PETERSON FILE

Position:	Co-Defensive Coordinator
Alma Mater:	Texas A&M, 2009
Wife:	Missy
Children:	Ellie, Emery, Everly

COACHING HISTORY

2023-Pres	ent r	(ansas (Co-Det. Coordinator)
2023	Kansas	s (DB's/Defensive Pass Game
		Coordinator)
2022		Kansas (Defensive Backs)
2021		Kansas (Analyst)
2020		Kansas (Safeties)
2019	New Me	xico (Defensive Coordinator)
2017-19		New Mexico (Safeties)
2012-16	Fre	esno State (Secondary/OLBs)
2010-11	Tex	as A&M (Graduate Assistant)

Jordan Peterson is in his fourth season as an assistant coach at Kansas, working with the defensive backs under head coach Lance Leipold. At the conclusion of the 2023 regular season, Peterson was elevated to be Kansas' Co-Defensive Coordinator.

Peterson has mentored four All-Big 12 selections during his time at Kansas, including two-time All-Big 12 First Team selection Cobee Bryant, who became the second Jayhawk cornerback in school history to twice be named First Team All-Conference. Bryant and Mello Dotson, an All-Big 12 Honorable Mention honoree, combined for seven interceptions in 2023, the most by a KU duo since 2007. Dotson returned two of those interceptions for touchdowns, doing so in back-to-back games as he became the first Jayhawk in school history with a pick-six in consecutive games.

The 2023 season was another step forward for Kansas Football as the Jayhawks had a two-win improvement in the regular season, finishing 8-4 to secure a winning record for the first time since 2008. The eight wins are the most by KU in the regular season since 2007 and the Jayhawks have claimed consecutive bowl berths for only the second time in program history.

In 2022, Peterson assisted as the Jayhawks qualified for a bowl game for the first time since 2008 and reached the Associated Press Top 25 for the first time since 2009. Kansas started the season 5-0 and hosted ESPN's College Gameday for the first time in program history.

New Mexico (Safeties)
He coached All-Big 12 First Team selection Cobee
Bryant, who finished with three interceptions and nine
pass breakups in 2022. He ranked fifth in the Big 12
with 12 passes defended in league play and totaled 38
Texas A&M (Graduate Assistant)
tackles on the year.

Peterson joined Kansas' staff on January 11, 2020, working the safeties. Prior to his arrival in Lawrence, Peterson had coached in five bowl games, including an appearance in the 2011 Cotton Bowl.

In his first season in Lawrence, Peterson coached Kansas' Kenny Logan Jr., to a standout season, where the sophomore snagged a team-high two interceptions and 58 tackles. Logan was a gamechanger for the KU secondary, recording four pass breakups, one forced fumble and one sack.

Peterson arrived at Kansas after serving as the defensive coordinator/safeties coach at New Mexico in 2019, where he oversaw the entire defense and held all duties associated with mentoring the Lobos' safeties. Peterson was hired to coach the New Mexico safeties in 2017, before being promoted to defensive coordinator and safeties coach in 2019.

In his first two seasons at New Mexico, Peterson guided the safeties unit to lead the team in tackles, with Jake Rothschiller and Stanley Barnwell Jr., recording 76 tackles in 2018.

Prior to his time at New Mexico, Peterson coached at Fresno State for five seasons, from 2012-16, helping the Bulldogs to three consecutive bowl games and a 2014 Mountain West Championship game appearance and a 2013 Mountain West title. He served a variety of positions with Fresno State, coaching both the secondary and outside linebackers. He also has served as recruiting coordinator and a special teams coach.

Peterson excelled in his role of secondary coach at Fresno State, coaching that position in 2012 when Fresno State went 9-4 and ranked second nationally in pass defense and fourth in pass efficiency defense. He also mentored safety Phillip Thomas to Mountain West Defensive Player of the Year honors in 2012.

Peterson got his start in coaching as a graduate assistant coach at Texas A&M in 2010 and 2011. That followed a four-year playing career with the Aggies, where he made 81 tackles and broke up 15 passes. He also forced two fumbles, recovered one fumble and picked off four passes. He returned one of those passes 48 yards for a touchdown against New Mexico. He was a two-time All-Big 12 Academic First Team selection, and he was a COSIDA Academic All-Region selection in 2008.

Peterson received his bachelor's degree in sport management from Texas A&M in 2009 along with his master's in education curriculum and instruction in 2010. He graduated from Lexington High School in Central Texas, where he earned first-team all-state honors as a defensive back and honorable mention honors as a quarterback his senior year. He was named Texas Prep Xtra Central Texas MVP.

He and his wife Missy have three daughters, Ellie, Emery and Everly.





THE GRIMES FILE

Position: Assistant Head Coach/Offensive Coordinator **Alma Mater:** UTEP, 1991; Texas A&M, 1997 Wife: **Children:** Bailey, Jada, Garrison, Greydon

COACHING HISTORY

2023-Pre	sent Kansas (Assistant HC/Offensive
	Coordinator)
2021-23	Baylor (Offensive Coordinator)
2018-20	BYU (Offensive Coordinator)
2014-17	LSU (Run Game Coordinator - OL)
2013	Virginia Tech (Run Game Coordinator - OL)
2009-12	Auburn (Offensive Line)
2007-08	Colorado (Assistant HC/Run Game
	Coordinator - OL)
2004-06	BYU (Offensive Line)
2001-03	Arizona State (Run Game
	Coordinator - OL)
2000	Boise State (Offensive Line)
1998-99	Hardin-Simmons (Offensive Line)
1996-97	Texas A&M (Graduate Assistant)
1995	Rice (Graduate Assistant)
1993-94	Riverside HS (Coach)

JEFF GRIMES ASSISTANT HEAD COACH/OFFENSIVE COORDINATOR

A 30-year coaching veteran, Jeff Grimes joined and the eighth-best total by a FBS player for the the Kansas staff under head coach Lance Leipold in December of 2023 as the Jayhawks' Offensive

Grimes is among the top offensive coaches in the country, being named as a finalist for the Frank Broyles Awards, awarded to the nation's top assistant coach in 2021 while at Baylor and 2020 at BYU.

Grimes comes to Kansas after three years at Baylor. where he served as the offensive coordinator and tight ends coach, coaching the Bears to the 2021 Big 12 Championship and directing one of the most productive offensive attacks in the country.

Grimes guided the Bears to drastic improvement in his first year at Baylor, as the Bears' offense ranked 10th nationally with 5.37 yards per rush and 30th nationally with 6.32 yards per play. Baylor increased its rushing production by 129 yards per game, compared the 2020 season, raising its rushing average from 90.3 vards per game (123rd nationally) to 219.3 yards per game (10th nationally). Grimes was among five finalists for the Brovles Award, while offensive lineman Connor Galvin was named the Big 12 Offensive Lineman of the Year and running back Abram Smith ranked among the nation's best in yards per carry (14th, 6.23), total rushing (5th, 1,601), and rushing touchdowns (tied for 39th, 12). Ben Sims (361 yards, 6 TDs) and Tyquan Thornton (948 yards, 10 TDs) each had career years for the Bears as well.

Baylor's offensive attack continued to excel in 2022, ranking among the top-10 in program history in a several categories, including scoring the seventhmost TDs (34), while totaling the 10th most total yards (5,380) and first downs (296). In the air, Baylor ranked fourth best in single-season history in completing 63 percent of its passing attempts. Individually, Richard Reese shattered the program standard for freshman rushing yards, earning Big 12 Offensive Newcomer of the Year honors.

Prior to his three seasons at Baylor, Grimes directed a high-powered offense at BYU in 2020 that finished its season ranked in the top-15 of 10 different statistical categories, including scoring (3rd, 43.5 ppg), total offense (7th, 522.2 ypg) and passing offense (8th, 332.1 ppg).

The 2020 BYU Cougars tied for the national lead in yards per play at 7.84, and led all of FBS in plays of 30 or more yards with 45. Overall, BYU scored 40 or more points nine times in 12 games.

Under Grimes' leadership, BYU quarterback Zach Wilson was named a finalist for the Heisman Trophy and Manning Award, as well as a semifinalist for the Walter Camp Player of the Year, the Maxwell Award and the Davey O'Brien Award. In 2020, Wilson passed for 3,692 yards, 33 touchdowns and posted a 196.4 passing efficiency. He finished the year ranked in the top-10 nationally in 11 offensive categories.

Led by All-American offensive lineman Brady Christensen, the BYU offensive line allowed only 12 sacks in 12 games, the eighth-best per game average in the country, and helped the Cougars to the fourth-most rushing touchdowns nationally with 34. Running back Tyler Allgeier rushed for 1,130 yards, the ninth-best total in BYU history

season.

Overall, BYU had four offensive players named to All-America teams in 2020, including Wilson. Christensen, and wide receiver Dax Milne. Additionally, freshman tight end Isaac Rex earned Freshman All-America honors from The Athletic. Wilson (1st round, No. 3 overall, New York Jets), Christensen (3rd round, Carolina) and Milne (7th round, Washington) were each selected in the 2021 NFL Draft.

In addition to his time as a coordinator, Grimes has extensive experience as one of the country's top offensive line coaches. Since 2000, 17 offensive linemen that played under Grimes have been selected in the NFL Draft including three first rounders (Levi Jones, Nate Solder and Greg Robinson).

He served as offensive line coach and run game coordinator at LSU from 2014-17. While in Baton Rouge. Grimes had three of his players selected in the NFL Draft to go along with nine earn All-SEC honors and four be selected as All-Americans (La'el Collins, Vadal Alexander, Ethan Pocic and Will Clapp).

LSU's offensive line helped pave the way for four consecutive 1,000-yard rushers in each of Grimes' four seasons. In 49 games as LSU's offensive line coach and run game coordinator, the Tigers had at least one running back reach the 100-yard rushing mark 34 times.

Grimes spent one season as run game coordinator and offensive line coach at Virginia Tech in 2013 following four seasons as offensive line coach at Auburn from 2009-12 that included the program's second National Championship in 2010.

During Auburn's 2010 national championship season. Grimes' coached an offensive line that helped set school records for total yards of offense (6.989) and points (577) for a second consecutive season. The Tigers were No. 5 nationally in rushing yards per game (284.8) and led the SEC in scoring (41.2). Auburn's 2010 team set school records for rushing touchdowns (41), passing touchdowns (31), rushing vards (3.987) and had three offensive linemen earn individual honors.

Grimes also had successful stints leading the offensive lines at Colorado (2007-08), BYU (2004-06), Arizona State (2001-03) and Boise State (2000). He got his start in collegiate coaching at Hardin-Simmons (1998-99), and also served as a graduate assistant at Texas A&M (1996-97) and Rice (1995). Following the completion of his playing career he coached at Riverside High School in El Paso (1993-94).

Grimes earned his bachelor's degree in education from UTEP in 1991 and a master's degree in education administration from Texas A&M in 1997. He and his wife, Sheri, have four children, daughters, Bailey and Jada, and sons, Garrison and Grevdon.





THE ZEBROWSKI FILE

Position:	Co-Offensive Coordinator
Alma Mater:	Mount Union, 1991
Wife:	Heather
Children:	Zachary, Lauren

COACHING HISTORY

2023-Present	Kansas (Co-Offensive Coordinator)
2021-23	Kansas (Quarterbacks)
2017-20	Buffalo (Quarterbacks)
2016	Hamline (Assistant Head Coach)
2011-15	Minnesota (Quarterbacks)
2010	Northern Illinois (Quarterbacks)
2007-09	Wisconsin-Whitewater (OC/QBs)
2003-06	Lakeland College (Head Coach)
1997-99	Southern Illinois (Assistant Coach)
1994-96	Berea (Ohio) HS (Assistant Coach)
1991-93	Preble Shawnee (Ohio)
	HS (Assistant Coach)

Jim Zebrowski is in his third season as the quarterbacks coach at Kansas under head coach Lance Leipold. Following the 2023 regular season, Zebrowski was promoted to Co-Offensive Coordinator for the Jayhawks.

Zebrowski has helped the Jayhawks to back-to-back bowl games for only the second time in program history, following an 8-4 record in 2023 as KU secured a winning record for the first time since 2008.

Zebrowski has mentored quarterbacks Jalon Daniels and Jason Bean to breakout campaigns, leading to Zebrowski's nomination for the Broyles Award in 2023 - awarded to the best assistant coach in college football. His leadership helped Bean step into the starting role in 2023, and led Kansas to

wins at Iowa State and Cincinnati this season. Kansas' offense passed for 2,672 yards this season along with 18 touchdowns and a 163.2 passing efficiency, which ranks second in the Big 12 Conference.

Both Bean and Daniels rank in the top-five in passing touchdowns in KU school history, along with ranking in the top-10 in school history in career passing yards.

In his second season at Kansas, Zebrowski mentored Daniels as he had a breakout campaign and led KU to a bowl game for the first time since 2008 and reached the Associated Press Top 25 for the first time since 2009. Kansas started the season 5-0 and hosted ESPN's College Gameday for the first time in program history.

Daniels was a Second Team All-Big 12 selection after completing 152-of-230 (66.1 percent) passes for 2,014 yards and 18 touchdowns, while adding 425 yards and seven touchdowns on the ground. He capped off the season with a record-setting performance in the AutoZone Liberty Bowl, where he went 37-of-55 for 544 yards and five touchdowns, while also rushing for a touchdown.

KU's offense has also seen success with Bean under center and the duo combined to throw for 32 touchdowns to eight interceptions in 2022. Daniels passed for 18 touchdowns and 2,014 yards in 2022. Daniels' 18 touchdowns tied for the fifth most in a season in school history, while Bean's 14 touchdown passes tied for eighth. Bean was also one of just five Power 5 quarterbacks in 2022 to have backto-back games of 250 yards passing and four touchdown

A coaching veteran in the Big Ten and Mid-American Conference, Zebrowski came to Kansas with 29 years of experience, including four seasons at Buffalo as the quarterbacks coach and co-offensive coordinator. He is well known for developing young quarterbacks within the programs he works for.

In 2020, Zebrowski helped Buffalo quarterback Kyle Vantrease develop into a solid starting quarterback for the Bulls. In a season that was dominated by the run game. Vantrease was still able to shine after he threw for 353 yards and four touchdowns against Miami (OH) and 365 yards and a score against Ball State in the MAC Championship game. He became the first UB quarterback since 2014 to throw for 350+ yards twice in the same season under Zebrowski's guidance.

In 2019, Zebrowski led two different young quarterbacks to an eight-win season and helped UB earn the program's first win in a bowl game. Redshirt-freshman Matt Myers began the season as the starter before suffering a seasonending injury in the fifth game. Myers had a standout performance against Penn State, throwing for 245 yards and a touchdown. Redshirt-sophomore Kyle Vantrease started the final eight games of the season and threw for 1,193 yards and eight touchdowns and ran for six additional touchdowns.

a signature victory over No. 6 Oklahoma and road Under Zebrowski's guidance in 2018, quarterback Tyree Jackson became the first player in school history to be named Mid-American Conference Offensive Player of the Year and the first quarterback in school history to be named All-MAC. He threw for 3,131 yards and 28 touchdowns - both were second in school history for a single season.

> During his first season at Buffalo in 2017, Zebrowski made an immediate impact with the Bulls. Despite an injury-riddled season that saw the Bulls have to start three different quarterbacks, Buffalo still led the MAC and set a school record with 3,490 passing yards on the year. Jackson threw for 2,096 yards and 14 touchdowns in eight games, including three 300-plus yard games. Backup Drew Anderson started against Western Michigan and threw for a school- and conference-record 597 yards and seven touchdowns.

> Prior to his time at Buffalo, Zebrowski was the quarterbacks coach at Minnesota from 2011-15 and helped lead the Gophers to three-straight bowl games. To touch on his development of young quarterbacks, he took Minnesota signal-caller Mitch Leidner from running the scout team to accounting for 2,250 yards and 21 touchdowns in 2014. Leidner had 10 rushing touchdowns, tying the school record for a quarterback.

> He helped lead the Gophers to the Meineke Car Care Bowl in 2012, the Texas Bowl in 2013 and the Citrus Bowl in 2014.

> Prior to coaching at Minnesota, Zebrowski was the quarterbacks coach at Northern Illinois in 2010. He tutored All-MAC quarterback Chandler Harnish, an NFL draft pick of the Indianapolis Colts. He also laid the foundation for Harnish's backup Jordan Lynch who was an All-American and a Heisman Trophy finalist in 2013. Featuring a highpowered offense that averaged over 35 points per game, Zebrowski helped lead the Huskies to the 2010 MAC Championship game and a win over Fresno State in the Humanitarian Bowl.

> This is the third time Zebrowski will serve under Leipold. The first was when he was the offensive coordinator and quarterbacks coach at Wisconsin-Whitewater from 2007-09. Over his tenure, the Warhawks went 42-3 and advanced to the Division III title game every year, winning it twice. Zebrowski was named the Wisconsin Football Coaches Association Assistant Coach of the Year and the FootballScoop.com Division III Coordinator of the Year in 2009. Most recently, Zebrowski served on Leipold's staff at Buffalo from 2017-2020.

> In 2004, he became the head coach at Lakeland University and led the Muskies to a 28-12 record over four seasons. He led Lakeland to a pair of Illini-Badger Conference championships and advanced to the Division III playoffs for the first time in school history.

> Zebrowski and his wife. Heather, who was named Female. Athlete of the Year during her volleyball playing days at Southern Illinois, have two children, Zachary and Lauryn. His son, Zach, is a quarterback at Central Missouri.





THE FUCHS FILE

Position:	Assistant Coach - Offensive Line
Alma Mater:	North Dakota State, 1995
Wife:	Emily
Children:	Hank. Jack and Gus

COACHING HISTORY

2021-pres	ent Kansas (Offensive Line)
2019-20	Buffalo (Offensive Line)
2014-18	Wyoming (Offensive Line)
2009-13	North Dakota State (Offensive Line)
2008	Southern Illinois (Offensive Line)
2007	Grand Valley State (Offensive Line)
2003-06	Nebraska-Omaha (Offensive Line)
2000-02	Minnesota-Crookston (Offensive Line)
1999	Wisconsin-Eau Claire (Offensive Line)
1997-98	Valley City State (Offensive Line)
1994-96	North Dakota State (GA)

SCOTT FUCHS 。

Scott Fuchs is in his third season at Kansas after Under Fuchs, in 2019 and 2020, the Bulls were joining the football staff in May 2021 as offensive line semifinalists for the Joe Moore Award, given coach.

In his time at Kansas, Fuchs has tutored seven All-Big 12 selections, including Dominick Puni, who was a two-time All-Big 12 selection and earned First Team honors in 2023. Center Mike Novitsky has earned All-Big honors in each of his three seasons at Kansas, while Earl Bostick Jr. was a two-time All-Big 12 selection before signing with the NFL's Dallas Cowboys following the 2023 NFL Draft.

The 2023 season was another step forward for Kansas Football as the Jayhawks had a two-win improvement in the regular season, finishing 8-4 to secure a winning record for the first time since 2008. The eight wins are the most by KU in the regular season since 2007 and the Jayhawks secured consecutive bowl berths for only the second time in program history. In 2023, the Kansas offensive line paved the way for the No. 4 rushing offense in the Big 12 as the Jayhawks ran for an average of 211.3 yards per game and a league-leading 31 touchdowns. KU also allowed 15 sacks, which ranked fourth in the conference.

In his second season at KU, Fuchs assisted as the Jayhawks qualified for a bowl game for the first time since 2008 and reached the Associated Press Top 25 for the first time since 2009. Kansas started the season 5-0 and hosted ESPN's College Gameday for the first time in program history.

Fuchs' offensive line helped pave the way for third-highest scoring offense in school history as the Jayhawks scored 35.6 points per game in 2022. Three of his players earned All-Big 12 honors, led by center Mike Novitsky who earned second team honors. Earl Bostick, Jr., and Dominick Puni both received honorable mention from the conference in 2022.

Fuchs is a 31-year veteran of college coaching and came to KU after coaching for two seasons at Buffalo. He previously worked with Kansas head coach Lance Leipold at various stops, including Buffalo and Nebraska-Omaha from 2004-06.

While at Buffalo, Fuchs has helped build the offensive line into one of the strongest units on the team. In 2020, Buffalo ranked second in the nation in rushing yards per game (287.4) and allowed only one sack on the season, which tied for the fewest in the country. Three of the Bulls' starting offensive linemen were named All-MAC, including Kayode Awosika who in 2021 signed an NFL free agent contract to play for the Philadelphia Eagles. Awosika was second-team All-American by the Football Writers Association of America (FWAA).

OFFENSIVE LINE

Under Fuchs, in 2019 and 2020, the Bulls were semifinalists for the Joe Moore Award, given annually to the best offensive line unit in the nation. In 2020, Fuchs was named one of five finalists for the FootballScoop Offensive Line Coach of the Year Award. He was also nominated for the 2020 Broyles Award, given to the top assistant coach in college football.

Prior to Buffalo, Fuchs spent five seasons at Wyoming from 2014-18. While at Wyoming, Fuchs developed All-American center Chase Roullier who went on to start for the Washington Football Team in the NFL. Fuchs helped design a blocking scheme for Wyoming running back Brian Hall who rushed for a school-record 4,287 over his career and helping coach an offense that ranked second in the nation in redzone offense in 2017. In 2016, Fuchs helped coach the Cowboy offense average 35.9 points per game, which ranked No. 2 in the Mountain West and No. 25 in the nation.

Fuchs coached the offensive line at North Dakota State, his alma mater, from 2009-13 before being hired at Wyoming. He helped lead the Bison to an astounding 43-2 record and three national titles between 2011 and 2013. In 2012 and 2013, Fuchs coached Consensus First Team All-America offensive tackle Billy Turner. Turner was selected in the third round of the 2014 NFL Draft by the Miami Dolphins. All total, Fuchs has coached nine All-Americans and 38 all-conference performers during his career.

Prior to returning to his alma mater, Fuchs coached one season at Southern Illinois in 2008. That team tied for the conference title and advanced to the first round of the FCS Playoffs. He also coached at Grand Valley State (2007), Nebraska-Omaha (2003-06), Minnesota-Crookston (2000-02), Wisconsin-Eau Claire (1999) and Valley City State (1997-98). The only school Fuchs did not coach the offensive line was his one season at Wisconsin-Eau Claire when he coached the defensive line.

As a player, Fuchs was named to the 1993 Kodak/ American Football Coaches Association first-team All-America squad as a senior offensive guard at North Dakota State. NDSU won three consecutive North Central Conference rushing titles during his three years as a starter. Fuchs was part of three North Central Conference Championship teams at NDSU in 1990, 1991 and 1992. In 1990 the Bison captured the NCAA Division II National Championship.

Scott and his wife, Emily, have three boys, Hank, Jack and Gus.





THE ONATOLU FILE

Position: Assistant Coach - Defensive Ends

& Special Teams

Alma Mater: Nebraska-Omaha, 2006 Wife: Jennifer

Children: Isaiah

COACHING HISTORY

2022-prese	nt Kansas (DEs/Special Teams)
2021	Kansas (Analyst)
2018-21	Buffalo (Defensive Ends)
2016-18	Buffalo (Cornerbacks)
2015-16	Buffalo (Player Personnel)
2010-15	Missouri State (Inside Linebackers)
2007-10	Nebraska-Omaha (Assistant Coach)

2006-07 Nebraska-Omaha (Graduate Assistant)

Taiwo Onatolu is in his second season as an assistant coach at Kansas and third on the Jayhawks' staff in 2023. He works with the defensive ends and special teams under head coach Lance Leipold.

Onatolu has tutored three players who have earned All-Big 12 recognition at Kansas, including 2023 Big 12 Defensive Newcomer of the Year Austin Booker. Booker, who was also an All-Big 12 First Team selection, ranked third in the league in sacks and sixth in tackles for loss. Jereme Robinson also received honorable mention honors in 2023 and Lonnie Phelps Jr., was an All-Big 12 Second Team selection in 2022 before joining the Cleveland Browns as an undrafted free agent following the 2023 NFL Draft.

The 2023 season was another step forward for Kansas Football as the Jayhawks had a two-win improvement in the regular season, finishing 8-4 to secure a winning record for the first time since 2008. The eight wins are the most by KU in the regular season since 2007 and the Jayhawks have claimed consecutive bowl berths for only the second time in program history.

In his first season as an on-field assistant coach, Onatolu assisted as the Jayhawks qualified for a bowl game for the first time since 2008 and reached the Associated Press Top 25 for the first time since 2009. Kansas started the season 5-0 and hosted ESPN's College Gameday for the first time in program history. That season, he tutored All-Big 12 Second Team selection Lonnie Phelps, Jr., who finished the season with 11.5 tackles for loss and seven sacks with six quarterback hurries.

Onatolu spent the 2021 season as an analyst on the Jayhawks' staff, before being promoted to an assistant coach in 2021. Onatolu previously worked at Buffalo as the defensive ends coach for three seasons and the cornerbacks coach for four seasons. While with the Bulls, he also coaches the specialists and had a stint as the director of player personnel.

During the 2020 season, Onatolu guided UB's defensive ends to record 12.5 of UB's 20 sacks to lead the MAC Malcolm Koonce led the way with five sacks en route to earning All-MAC First Team honors for the secondstraight season.

Under the guidance from Onatolu, the defensive unit was one of UB's strongest in 2019 as UB players ranked 1-2-3 in the MAC in sacks on the season behind Malcolm Koonce's (9), Taylor Riggins' (8.5) and Ledarius Mack's (8) stellar seasons. Koonce and Riggins were named to the All-MAC First Team and Mack was a second-team selection. Defensive ends accounted for 27.5 of the school-record 43 sacks the Bulls registered in 2019.

In 2018, Buffalo ranked fifth in the Mid-American Conference in pass defense, allowing 194 yards passing per game. The Bulls recorded 14 interceptions, eight of which came from cornerbacks. Cameron Lewis was named All-MAC Second Team after posting three interceptions and six pass breakups on the year.

While working with the corners, Onatolu helped lead Buffalo to be ranked fifth in the Mid-American Conference in pass defense in 2017, allowing 205 yards per game and added eight interceptions. In 2016, UB's defense led the MAC and ranked 13th in the nation in pass defense allowing 181.5 yards per game.

Prior to his stint at Buffalo, Onatolu spent five seasons at Missouri State working as an inside linebackers coach. In his first season at Missouri State in 2011, guided senior in David Ingram and a redshirt freshman in Andrew Beisel to outstanding seasons. Beisel went on to record a teamhigh 84 tackles, becoming the first MSU freshman since 1998 to lead the team in total stops and earned MVFC All-Newcomer Team distinctions. Ingram, who started all 11 games, tallied 77 tackles and finished third on the squad.

A native of Papillion, NE, Onatolu served as an assistant at his alma mater from 2007-10 at the University of Nebraska-Omaha.

As a student-athlete, Onatolu was a standout linebacker at UNO, starting four seasons for the Mavericks, earning All-NCC First Team honors three times and All-America First Team honors in 2004. He was the North Central Conference's Most Valuable Linebacker in 2004 after posting 98 tackles and five interceptions. He was in on 71 tackles as a senior, helping him earn All-America second and third-team honors by different agencies.

Onatolu finished his four-year stint at ONU as the program's No. 2 all-time tackler with 371 total stops. He also tallied 46.5 tackles for loss, 12.5 sacks, seven interceptions and 182 solo tackles in 44 games. He helped the Mavericks to a pair of NCC titles and a 2005 playoff

After completing his degree in communications, public affairs and community service from UNO in 2006, Onatolu stayed at UNO for two years as a graduate assistant coach, working with the team's linebackers.

Onatolu has a twin brother, Kenny, who has enjoyed a professional career that began with the Edmonton Eskimos in the Canadian Football League and included stints with the Minnesota Vikings and Carolina Panthers. He was also an All-NCC linebacker

Onatolu and his wife, Jennifer, have a son, Isaiah.





THE PANAGOS FILE

Position: Assistant Coach - Defensive Tackles Alma Mater: Maryland, 1993 Wife: Maureen Children: Olivia, Jack and Hayden

COACHING HISTORY

2022-pre	sent Kansas (Defensive Tackles)
2020-21	Rutgers (Defensive Line)
2019	Minnesota (Defensive Line)
2017-18	Temple (Assistant Head Coach/
D	efensive Line/Run Game Coordinator)
2016	Pittsburgh (Defensive Consultant)
2012-15	Rutgers (Defensive Line)
2007-11	UCF (Defensive Line)
2002-05	Minnesota Vikings (Assistant DL/
Assista	nt Special Teams/Def. Quality Control)
1994-97	C.R. James (Fla.) HS (Defensive Line)
1993	Maryland (Defensive Line)

Jim Panagos is in his second season as the defensive tackles coach at Kansas after joining Lance Leipold's staff on February 1, 2022.

The 2023 season was another step forward for Kansas Football as the Jayhawks had a two-win improvement in the regular season, finishing 8-4 to secure a winning record for the first time since 2008. The eight wins are the most by KU in the regular season since 2007 and the Jayhawks have claimed consecutive bowl berths for only the second time in program history.

In his first season at Kansas, Panagos assisted as the Jayhawks qualified for a bowl game for the first time since 2008 and reached the Associated Press Top 25 for the first time since 2009. Kansas started the season 5-0 and hosted ESPN's College Gameday for the first time in program history.

His veteran group finished with 9.0 sacks and 22.5 tackles for loss on the season. Following the year, Caleb Sampson signed as an undrafted free agent with the NFL's Indianapolis Colts

Panagos came to Kansas with more than 20 years of collegiate and NFL coaching experience. He spent the past two seasons at Rutgers, coaching the defensive line. He has also coached the defensive line at Minnesota. Temple and UCF, in addition to spending four seasons with the Minnesota Vikings.

The 2009 FootballScoop National Defensive Line Coach of the Year and a former Broyles Award nominee, Panagos has coached more than 20 future NFL players during his time as a college coach.

In 2020 at Rutgers, the Scarlet Knights led the Big Ten and ranked No. 11 nationally in tackles-for-loss per game at 7.8. Three Rutgers defensive linemen earned honorable mention All-Big Ten in Michael Dwumfour Julius Turner and Mike Tverdov. The Rutgers defense also forced 19 turnovers, which marked the program's most in a season since 2012. This past season, Turner earned honorable mention All-Big Ten honors again as the Rutgers defense totaled 73 tackles-for-loss.

Panagos spent the 2019 season at Minnesota, helping the Gophers to a 10-2 record and a spot in the Outback Bowl. Prior to that, the veteran defensive line coach spent two seasons at Temple, first as the defensive line coach and the second as the assistant head coach/run game coordinator. In 2018, Panagos helped the Temple defense rank among

DEFENSIVE TACKLES

the top three nationally in defensive touchdowns, forced turnovers and fumble recoveries. The Owls also ranked second in the American Athletic Conference in total defense, passing defense and three-and-outs.

In 2017, Panagos earned a nomination for the Broyles Award, given to the nation's top assistant coach annually. That season, the Owls recorded 39 sacks and 92 tacklesfor-loss, while Sharif Finch (15.5 TFLs, 8.5 sacks) and Jacob Martin (11 TFLs and 8 sacks) had breakout seasons, each earning second-team All-AAC honors.

Panagos spent the 2016 season as a defensive consultant at Pittsburgh. Before that, he had his first stint at Ruters, leading the defensive line from 2012 to 2015. In his first season, the Rutgers defense finished fourth in scoring defense and 10th in total defense. Additionally, defensive tackle Scott Vallone had a career-high 52 tackles and earned first-team All-Big East honors.

In 2014, Panagos tutored defensive tackle Darius Hamilton and defensive end Kemoko Turay to all-conference honors as Rutgers transitioned to the Big Ten. Turay was a secondround draft pick of the Indianapolis Colts, and just finished his fourth season in the NFL and has 12 career sacks.

Before arriving at Rutgers, Panagos spent five seasons as the defensive line coach at UCF. He helped the program reach three bowl games, including a win in the 2010 Liberty Bowl over Georgia. In his first season at UCF in 2007, the Knights recorded 39 sacks, which ranked 15th in the country. In 2009, he was named the National Defensive Line Coach of the Year by FootballScoop, while Jarvis Geathers (11) reached double digits in sacks. Also that year, Torell Troup was a second-round pick of the Buffalo Bills.

In 2011, UCF's defense ranked fourth in the country behind Florida State, South Carolina and Alabama.

Before his time in the college ranks, Panagos spent four seasons with the Minnesota Vikings as an assistant defensive line coach and defensive and offensive quality

He got his start in the coaching profession as a defensive line assistant at Maryland in 1993, where he graduated with a degree in criminal justice.

Panagos, a native of East Islip, N.Y., has a wife, Maureen, a daughter, Olivia, and two sons, Jack and Hayden.





THE SAMUEL FILE

Assistant Coach - Wide Receivers Kansas had the No. 4 scoring offense and No 7 total Position: Purdue, 1995 Alma Mater: Wife: Jaclyn Children:

COACHING HISTORY

2022-Pre	sent Kansas (Wide Receivers)
2021	Syracuse (Wide Receivers)
2020	UNLV (Pass Game Coordinator/WRs)
2011-19	Michigan State (WRs/DBs)
2010	Central Michigan (Wide Receivers)
2008-09	North Dakota State (Wide Receivers)
2007 Nel	oraska-Omaha (Offensive Coordinator)
2006	SE Missouri State (Wide Receivers)
2003-05	Nebraska-Omaha (DBs/OLBs/STs)
2001-02	Arizona (Graduate Assistant)
1998-00	Nebraska-Omaha (Graduate Assistant)

Terrence Samuel is in his second season as the wide receivers coach at Kansas after joining the staff of Lance Leipold in December 2021

Samuel has helped the Jayhawks to back-to-back bowl games for only the second time in program history, as the 2023 season was another step forward for Kansas Football. The Jayhawks had a two-win improvement in the regular season, finishing 8-4 to secure a winning record for the first time since 2008, while the eight wins are the most by KU in the regular season since 2007.

offense in the Big 12 in 2023, with six different wide of KU's veteran receivers – Lawrence Arnold and Luke Grimm – have also moved into the top 10 of multiple career categories at Kansas, including receptions, Brooklyn, Draven receiving yards and touchdowns.

> In his first season in Lawrence, Samuel assisted as the Jayhawks qualified for a bowl game for the first time since 2008 and reached the Associated Press Ton 25 for the first time since 2009. Kansas started the season 5-0 and hosted ESPN's College Gameday for the first time in program history.

> KU's offense had the third-highest scoring average in school history in 2022, averaging 35.6 points per game. The Jayhawks averaged 254.4 yards per game through the air, with wide receivers accounting for 144 receptions for more than 2,000 yards and 15 touchdowns.

> Samuel came to Kansas with 24 years of college football coaching experience, serving most recently as the wide receivers coach at Syracuse, and has also spent time at Michigan State, UNLV, Central Michigan, Arizona, North Dakota State, Southeast Missouri State and Nebraska-Omaha, where he worked alongside Leipold.

> This past season at Syracuse, Samuel oversaw a young Syracuse receivers room, whose top three pass catchers were all freshmen or sophomores. The team's leading receiver, redshirt freshman Courtney Jackson, had his best game in his final game, catching eight passes for 92 yards and two touchdowns.

> Samuel spent the 2020 season at UNLV, where the Rebels played just six games due to the COVID-19 pandemic. In that one season, receiver Kyle Williams set the program record with 5.8 receptions per game and went on to earn freshman All-America honors and was named the Mountain West Freshman of the Year.

> Prior to his one season at UNLV. Samuel spent nine seasons at Michigan State. During his time with the

Spartans, Samuel mentored two Big 10 Receivers of the Year in Tony Lippett (2014) and Aaron Burbridge (2015), while his receivers garnered All-Big Ten recognition eight times. Samuel also helped produce five NFL draft picks and another six players who made active NFL rosters.

Lippett and Burbridge were both first-team allconference selections while B.J. Cunningham, R.J. Shelton and Felton Davis III all earned second-team honors under Samuel's tutelage. Cunningham, Lippett and Burbridge were all draft picks as was Keshawn Martin (2012) and Keith Mumphrey (2015). In addition, Bennie Fowler played six seasons in the NFL as an undrafted free agent.

From Houston, Texas, Samuel was a part of eight bowl teams during his nine seasons with Michigan State. The Spartans earned trips to two New Year's Six bowls (Rose Bowl and Cotton Bowl) and a trip to the College Football Playoff in 2015, in addition to an Outback Bowl appearance and a Holiday Bowl appearance, among others.

Before spending nearly a decade at Michigan State, Samuel spent the 2010 season at Central Michigan. During that season with the Chippewas, wide receiver Cody Wilson recorded just the sixth 1,000-yard season in program history, tallying 83 receptions for 1,137 vards.

Samuel spent two seasons at North Dakota State from 2008-09, prior to his time at Central Michigan. In 2007, Samuel served as the offensive coordinator at Nebraska-Omaha, where he took over for Leipold, who served in that role for the previous three seasons. During that 2007 season, the Mavericks won a conference championship and posted a 10-1 record.

Samuel's time at Nebraska-Omaha in 2007 was his third time on staff there as he also served as the defensive backs coach in 2003 and 2004 and the outside linebackers coach and special teams coordinator in 2005. Leipold was on staff for two of those seasons on the other side of the ball. Samuel was also a graduate assistant there from 1998-2000, in addition to serving as a graduate assistant at Arizona in 2001 and 2002.

Samuel is a 1995 graduate of Purdue, where he was a four-year letter winner for the Boilermakers. He was awarded the 1994 Kiwanis Citizenship Award, which is presented to a Purdue player who excels most in the combined roles of player, student and community volunteer.

He has a wife, Jaclyn, a daughter, Brooklyn and a son, Draven.





THE SIMPSON FILE

Position:	Assistant Coach - Linebackers
Alma Mater:	Wisconsin-Whitewater, 1998
Wife:	Nicole
Children:	Jarryn, Riley, Noah

COACHING HISTORY

2021-Pre	sent Kansas (Linebackers)
2015-21	Buffalo (Co-Def. Coordinator/LBs)
2014	Eastern Michigan (Linebackers)
2010-13	Grand Valley State (Linebackers)
2008-10	Nebraska-Omaha (Assistant Coach)
2003-07	WiscWhitewater (Assistant Coach)
2002	Wisconsin-Platteville (Assistant Coach)
2001	Loras College (Graduate Assistant)
1999-00	Waunakee (Wisc.) HS (Assistant Coach)

Leipold's staff.

Simpson has helped the Jayhawks to back-to-back bowl games for only the second time in program history, as Prior to Buffalo, Simpson was the outside linebackers the 2023 season was another step forward for Kansas Football. The Jayhawks had a two-win improvement in the regular season, finishing 8-4 to secure a winning record Before his stop at EMU, Simpson spent the previous four for the first time since 2008, while the eight wins are the seasons as linebackers coach at Grand Valley State in in most by KU in the regular season since 2007.

In 2023, Simpson's linebacker room was led by senior Rich Miller, who ranked second on the team with 56 tackles, 4.0 tackles for loss and 2.0 sacks, and newcomer JB Brown, who was close behind with 54 stops, 6.0 tackles for loss and two sacks.

In 2022, Simpson assisted as the Jayhawks qualified for a bowl game for the first time since 2008 and reached the Associated Press Top 25 for the first time since 2009. Kansas started the season 5-0 and hosted ESPN's College Gameday for the first time in program history.

Leading his linebacker group in 2022 was Rich Miller, who ranked second on the team with 94 tackles, while also totaling three tackles for loss, one sack and one interception.

Simpson came to Kansas from Buffalo where he was on Leipold's staff for six seasons, also coaching linebackers. In 2020, he was promoted to co-defensive coordinator.

Under Simpson, Buffalo linebackers were one of the most Simpson arrived at GVSU following a two-year stint at consistent units on the team. At least one linebacker has the University of Nebraska-Omaha, where he coached been named All-MAC in each of Simpson's six seasons the defensive line. The Mavericks were 14-9 with one at Buffalo. In 2020, Buffalo middle linebacker James Patterson was a first-team All-MAC selection after leading the team in tackles and captaining a UB squad that led the MAC in total defense. In 2019, outside linebacker Kadofi Wright was an All-MAC Third Team selection. Middle linebacker Matt Otwinowski was named Academic All-MAC for the third time in 2019. The Bulls defense finished the season ranked seventh nationally in total defense and fourth nationally in rushing defense.

Simpson helped develop Khalil Hodge, arguably the best middle linebacker to ever play at Buffalo. In only three seasons, Hodge recorded 421 tackles, the third-highest total in school history. In 2018, three of the team's four leading tacklers were linebackers, including Hodge (144), James Patterson (77) and Jordan Collier (56).

In 2017, Hodge had one of the finest seasons by a linebacker in school history. The junior middle linebacker had an FBS-era record 154 tackles on the year to lead the MAC and rank second in the nation. Hodge was named All-MAC First Team for his efforts.

In 2016, for the second-straight season, Simpson's linebackers were the top three leading tacklers on the and in 2013 with the Detroit Lions. team. Hodge had a huge season for the Bulls, finishing with 123 tackles, the eighth most in school history for a single season and the second most in Buffalo's FBS era.

In 2015, Simpson's first season, the top three tacklers on the team were linebackers and for the first time since

Chris Simpson is in his third season at Kansas, coaching 2008, the Bulls had two different players with more than linebackers for the Jayhawks on head coach Lance 100 tackles as Nick Gilbo finished with 113 and Brandon Berry had 104. Berry was named All-MAC Second Team and Okezie Alozie was named third-team all-league.

coach at Eastern Michigan in 2014.

Allendale, Mich.. Grand Valley posted a 39-11 record and four Division II playoff victories. Simpson also tutored six All-Great Lakes Intercollegiate Athletic Conference (GLIAC) performers during that span.

Grand Valley closed the 2013 football campaign ranked third in the final American Football Coaches Association poll. The Lakers advanced to the NCAA DII National Semifinals for the eighth time after knocking off undefeated and No. 3 ranked Colorado State University-Pueblo.

His 2011 linebacking unit was a key component in a Laker defense that ended the year among the GLIAC leaders. GVSU led the league in tackles for loss (93) and sacks (36), while ranking second in scoring defense (20.2). GVSU limited opponents to 15.5 points per game in its last five games that season. Simpson's linebacking unit helped the Laker defense rank nationally in several categories, including the top 20 in tackles for loss and sacks in 2010. Ware and Justin Victor earned All-GLIAC accolades during the 2010 campaign.

appearance in the NCAA DII playoffs during his time on the staff.

Simpson spent five years at Division III national power Wisconsin-Whitewater where he was an assistant coach in charge of the linebackers. UWW was 42-3 his final three seasons with three-straight NCAA DIII National Championship game appearances and three Wisconsin Intercollegiate Athletic Conference crowns. The Warhawks claimed the 2007 National Championship in Leipold's first vear at the school.

In addition, Simpson coached two years (1999-2000) at Waunakee (Wis.) High School, one year (2001) at Loras College in Dubuque, Iowa, as a graduate assistant and one year (2002) at Wisconsin-Platteville. In the summer of 2006, Simpson was selected as a participant at the NCAA Men's Football Coaches Academy.

He also has received an NFL Minority Coaching Internship on six occasions, from the Green Bay Packers for defensive line and special teams in the summer of 2006, in 2007 with the Dallas Cowboys, in 2008 with the Carolina Panthers, in 2009 with the Minnesota Vikings and Cleveland Browns

Simpson and his wife, Nicole, have three children: Jarryn, Riley and Noah. Riley currently plays defensive back at Grand Valley State.





THE WALLACE FILE

Position:	Assistant Coach - Running Backs
Alma Mater:	Auburn, 2015
Wife:	Ashley
Children:	J.J

COACHING HISTORY

2020-Pre	esent Kansas (Running Backs)
2019	Air Force (Assistant Coach)
2018	Bethel College (Assistant Coach/DFO)
2016-17	Auburn (Graduate Assistant)

Jonathan Wallace is in his fourth season at Kansas In his first season in Lawrence, Wallace oversaw after joining the coaching staff in February of 2020. He currently serves as KU's running backs coach on head coach Lance Leipold's staff.

Wallace continues to draw recognition for his work in Lawrence, most recently being selected for the AFCA 35 Under 35 Coaches Leadership Institute in December 2023. Prior to the season, he was recognized as one of college football's rising stars in 2023, earning a spot on 247Sports' 30Under30 list heading into the season.

During the 2023 season, Kansas had one of the top running back rooms in the nation, led by junior Devin Neal, an All-Big 12 Second Team selection. Neal ranked fifth in the Big 12 with 1,209 yards on the ground, third in the league with 15 rushing touchdowns and an average of 6.6 yards per carry.

Neal and Daniel Hishaw Jr. have been a dynamic duo in the backfield, rushing for a combined 1,808 yards, which ranked fourth among FBS programs during the regular season. Hishaw ran for 599 yards and eight touchdowns on 116 carries, averaging 5.2 yards per carry. In KU's 51-22 victory over UCF on Oct. 7, Neal and Hishaw led the way as Kansas rushed for 399 yards and five touchdowns. The duo combined for 288 yards and three touchdowns, with both players rushing for more than 130 yards, marking the fourth time in KU history and first time since 1995 that two players rushed for 130+ yards in the same game.

In 2022, Wallace assisted as the Jayhawks qualified for a bowl game for the first time since 2008 and reached the Associated Press Top 25 for the first time since 2009. Kansas started the season 5-0 and hosted ESPN's College Gameday for the first time in program history.

Led by All-Big 12 honorable mention selection Devin Neal, Kansas rushed for 2,395 yards - an average of 184.2 per game - and scored 29 rushing touchdowns. Neal rushed for 1,090 yards and nine touchdowns on 180 carries, averaging 6.1 yards per carry and 83.8 yards per game as he became the first Jayhawk to rush for over 1,000 yards since 2019. He was also the first Jayhawk since June Henley in 1996 to rush for at least 190 yards in back-to-back games after rushing for 224 yards against Oklahoma State and 190 yards against Texas Tech. For his efforts against OSU, Neal was named the Big 12 Offensive Player of the Week.

Wallace came to Lawrence after spending the 2019 season coaching the tight ends at Air Force and the 2018 season on the staff at Bethel.

the Kansas rushing unit, which consisted of Pooka Williams Jr., and Velton Gardner and freshmen Daniel Hishaw Jr., and Amauri Pesek-Hickson. As true freshmen, Hishaw and Pesek-Hickson combined for more than 400 yards rushing and two touchdowns on iust over 90 carries.

Wallace spent the 2019 campaign at Air Force, helping lead the Falcons to an 11-2 overall mark and a win over Washington State in the Cheez-It Bowl. Air Force posted a 7-1 record in the Mountain West, a school record for conference wins, and finished the year in the Top 25 national rankings for the first time since 1998. Wallace's tight ends were instrumental in blocking for the FBS' second-ranked rushing offense, while the Falcons led the nation in fewest sacks allowed.

Wallace joined the Academy from Bethel, where he was wide receivers coach and director of football operations in 2018. He and Dearmon led the Wildcats to a 10-1 overall record and a conference championship.

Wallace was an offensive graduate assistant coach at Auburn from 2016-17 working with quarterbacks and wide receivers during the 2017 season. He helped the Tigers to a pair of bowl games and Southeastern Conference championship game appearance in his two seasons on the staff.

Wallace lettered as a quarterback at Auburn from 2012-14 and wide receiver in 2015 during his playing career. He started at quarterback the final four games of his freshman season and set an Auburn record for quarterback efficiency (139.60) Wallace also helped Auburn to the SEC title in 2013 and was part of the national championship run when Auburn finished the season 12-1. He was selected as a team captain in 2015 and earned the Unsung Hero Award. In addition, he was a selected as a member of the All-State Good Works team.

A native of Phenix City, Alabama, Wallace helped lead Central High School to a 12-2 record and the 6A AHSAA semifinals as a senior. He graduated from Auburn with a bachelor's in physical education in 2015 and a master's in adult education in 2017. He is married to Ashley Kotero, a former Auburn soccer student-athlete and former member of the Mexico national soccer team.





COACHES & SUPPORT STAFF



MATT LUBICK
SENIOR ANALYST-OFFENSE



MARK DELEONE SENIOR ANALYST-DEFENSE



JOE DAILEY
ANALYST - OFFENSE



OSCAR RODRIGUEZ
ANALYST - DEFENSE



SEAN SNYDER
SPECIAL ASSISTANT TO THE
HEAD COACH



AARON MILLER
ANALYST - SPECIAL TEAMS



BRIAN STOLDT
QUALITY CONTROL-DEFENSE



TERIL BOLDIIS
GRADUATE ASSISTANT OFFENSE



CHRIS LABIDOU GRADUATE ASSISTANT -OFFENSE



QUENTIN CARTER
GRADUATE ASSISTANT DEFENSE



DONAVON NATHANIEL
GRADUATE ASSISTANT DEFENSE



MATT GILDERSLEEVE DIRECTOR OF FOOTBALL SPORTS PERFORMANCE



ROB IANELLO GENERAL MANAGER



MICHAEL PAINTER
DIRECTOR OF FOOTBALL
OPERATIONS



NADIA JACKSON ASSISTANT DIRECTOR OF FOOTBALL OPERATIONS



GRANT MURRAY DIRECTOR OF PLAYER PERSONNEL



BILLY BONNEAU ASST. DIR. OF PLAYER PERSONNEL



ASHLEY GOODMAN
DIRECTOR OF PLAYER
DEVELOPMENT





DARRELL STUCKEY II DIRECTOR OF FOOTBALL RELATIONS



SCOTT ALIGO
DIRECTOR OF SCOUTING



GREG SVARCZKOPF DIRECTOR OF RECRUITING



DIRECTOR OF ON-CAMPUS
RECRUITING



HAYLEY GOLDIN ASSISTANT DIRECTOR OF ON-CAMPUS RECRUITING



STEPHEN CARBERRY
DIRECTOR OF FOOTBALL
ACADEMICS



DENESHA MCCUIN
ASSOC. DIRECTOR-ACADEMIC
AND CAREER COUNSELING



TAJA DOTSON
ASST. DIRECTOR-ACADEMIC
AND CAREER COUNSELING



TRENT CARTER
HEAD ATHLETIC TRAINER



MADISON BEENE ATHLETIC TRAINER



JAKE ROSENFELDT
ATHLETIC TRAINER



CODY DEARDORFF
ATHLETIC TRAINER



CONOR MCNALLY
ASSISTANT SPORTS
PERFORMANCE COACH



ERIC SCOTT
ASSISTANT SPORTS
PERFORMANCE COACH



PATRICK HAMPTON
ASSISTANT SPORTS
PERFORMANCE COACH



CHULA LOOMIS
ASSISTANT SPORTS
PERFORMANCE COACH



JIMMY LE
DIRECTOR OF FOOTBALL
VIDEO



JOHN LINTNER
ASSISTANT DIRECTOR OF
FOOTBALL VIDEO



DARREN HAIN
HEAD FOOTBALL
EQUIPMENT MANAGER



SETH HOLIDAY
ASSISTANT EQUIPMENT
MANAGER



STACEY POTTER
ASSISTANT DIETITIAN



MEGAN MCCANN
PEFORMANCE NUTRITION
ASSISTANT



ANDY EISCH
DIRECTOR OF
COMMUNICATIONS



DOUG SELF
ASSOCIATE DIRECTOR OF
COMMUNICATIONS



NATE CHASE SOCIAL MEDIA MANAGER



MATT HOLLAND
DIRECTOR OF FOOTBALL
CREATIVE VIDEO



TAYLOR KRYGER DIRECTOR OF FOOTBALL CREATIVE AND SOCIAL MEDIA



PARSON COVINGTON GRAPHIC DESIGNER



JASON RAMIREZ
FACILITY SUPERVISOR



TRACEY DILLON
ADMINISTRATIVE
ASSISTANT - HEAD COACH



EMILY ELLISON
ADMINISTRATIVE
ASSISTANT - ASSISTANT
COACHES



2023 ROSTER

NUMERICAL ROSTER

146	MERICAL ROS					
No.	Name			Wt.		Hometown (High School/Previous School)
0	Quentin Skinner					Claremore, Okla. (Claremore HS)
1	Kenny Logan Jr.			210		St. Augustine, Fla. (Menendez HS)
2	Lawrence Arnold			200		DeSoto, Texas (DeSoto HS)
2	Cobee Bryant					Evergreen, Ala. (Hillcrest HS)
3	Mello Dotson	CB	6-1	190	Jr.	Daytona Beach, Fla. (Mainland HS)
4	Devin Neal	RB	5-11	215	Jr.	Lawrence, Kan. (Lawrence HS)
4	Marvin Grant	S	6-2	210	RS-Jr.	Detroit, Mich. (Martin Luther King/Purdue)
5	O.J. Burroughs			185		Savannah, Ga. (IMG Academy)
5	Doug Emilien					Fort Lauderdale, Fla. (American Heritage/Minnesota)
6	Taiwan Berryhill Jr.			230		New Orleans, La. (St. Augustine HS)
6	Jalon Daniels			220		Lawndale, Calif. (Lawndale HS)
7	Trevor Wilson					Tallahassee, Fla. (Amos P. Godby HS)
8	Kwinton Lassiter				Sr.	
9	Jason Bean				RS-Sr.	Mansfield, Texas (Lake Ridge HS/North Texas)
9	Austin Booker				RS-So.	Greenwood, Ind. (Center Grove HS/Minnesota)
10	Jayson Gilliom					Suwanee, Ga. (North Gwinnett HS)
11	Luke Grimm			195		Raymore, Mo. (Raymore-Peculiar HS)
12	Torry Locklin				DC I*	Dealedala Tayas (Dealedala IIC)
13	Dylan Brooks					Rockdale, Texas (Rockdale HS) Roanoke, Ala. (Handley HS/Auburn)
13	Keaton Kubecka			205		Austin, Texas (Westlake HS)
14	Jalen Dye	<u>vv.i</u>				San Diego, Calif. (Cathedral Catholic HS/Palomar College)
14						Overland Park, Kan. (Blue Valley NW HS/Nebraska)
	Mikey Pauley Cole Ballard					Westfield, Ind. (Westfield HS)
15				225		
15	Craig Young					Fort Wayne, Ind. (Wayne HS/Ohio State)
16	Logan Brantley			210		Denver, Colo. (Cherry Creek HS)
16	Ben Easters					Brownsburg, Ind. (Brownsburg HS)
17	Jaden Hamm			245		Eudora, Kan. (Eudora HS)
17	Akili Hubbard	S				ellflower, Calif. (Bellflower HS/Golden West College)
18	Kalon Gervin				RS-Sr.	
18	Jack Jackson				RS-So.	Dallas, Texas (Highland Park HS)
19	TJ Crews			200		Lenexa, Kan. (Chris Prep Academy)
19	Tristian Fletcher				RS-So.	Cypress, Texas (Cy Ridge HS/Trinity Valley CC)
20	Donovan Gaines				RS-So.	Moore, Okla. (Southmoore HS)
20	Daniel Hishaw Jr.				RS-So.	
22	Brian Dilworth				RS-Fr.	Hollywood, Fla. (Chaminade-Madonna Prep)
23	Mason Ellis	<u>S</u>			RS-Fr.	Mulvane, Kan. (Mulvane HS)
24	Damarius McGhee				RS-So.	Pensacola, Fla. (Pensacola Catholic HS/LSU)
24	Reis Vernon Dylan McDuffie	P RB		185		Bixby, Okla. (Bixby HS) Buffalo, N.Y. (Sweet Home HS/Buffalo/Georgia Tech)
25	Kaleb Purdy	S				
25 26	Krishawn Brown				RS-Fr. RS-So.	Tulsa, Okla. (Booker T. Washington HS)
26	Johnny Thompson, Jr.			200		Company Deals Callif (Oals Chairting Calcas)
27	Taylor Davis	S				Canoga Park, Calif. (Oaks Christian School) Missouri City, Texas (Ridge Point HS)
				230		
28 28	JB Brown Sevion Morrison			215		Hughes, Ark. (Har-Ber HS/Bowling Green) Tulsa, Okla. (Edison HS/Nebraska)
29	Jameel Croft				Fr.	
30	Rich Miller	LB		230		Detroit, Mich. (Martin Luther King HS/Buffalo)
30	Carson Morgan			205		Dantanvilla Aul. (Dantanvilla LIC)
31	Landon Nelson	S			RS-So.	
32	Dylan Downing	LB	6-1		RS-Jr.	Kansas City, Kan. (Bishop Miege HS)
34	Owen Piepergerdes	. <u></u>			RS-So.	Kansas City, Mo. (Rockhurst HS)
34	Alex Raich	LB				ur, Switzerland (Quader Schulhaus/Golden West College)
35	Billy Conaway					Kansas City, Kan. (Shawnee Mission North/Butler CC)
35	Tony Terry			265		Landardon Mar (Landardon HC)
36	Isaiah Coppage			205		Jackson, Mo. (Jackson HS) Shawnee Mission, Kan. (Bishop Miege HS)
36	Patrick Joyner Jr.				RS-Sr.	Miami, Fla. (South Dade HS/Utah State)
37	Grayden Addison	Р.			RS-So.	Noblesville, Ind. (Noblesville HS)
37	Hayden Hatcher	.! DE			RS-Sr.	Council Bluffs, Iowa (Lewis Central HS)
38	Jack Schneider			195		Overland Park, Kan. (Blue Valley West HS)
39	Cole Mondi				RS-So.	1 1/ // 1100
	Tabor Allen					Lawrence, Kan. (Lawrence HS) Mansfield, Texas (Mansfield Lakeridge HS)
40	Devin Phillips	K		195 315		Monroe, La. (Neville HS/Colorado State)
40 41	Hunter Luke		5-10		RS-Sr. Fr.	Westlake, Texas (Westlake HS)
41	Ezra Vedral			215		Omaha, Neb. (Creighton Prep HS)
43	Max Muehlberger				RS-Fr.	Overland Park, Kan. (Blue Valley NW HS/Oklahoma St)
73	riax muchiberger	!.	· · · ·	240	11.	Overland Lark, Itali. (Dide valley INVV 115/Oklanoffld St)

ALPHABETICAL ROSTER

ALPHABETICA	AL ROSIE	
Grayden Addison	Р	37
Tabor Allen		40
Lawrence Arnold	WR	2
В		
Cole Ballard	QB	15
Lance Bassett	DL	98
Kobe Baynes	OL	70
Jason Bean		9
Taiwan Berryhill	LB	6
Austin Booker	DL	9
Logan Brantley		16
Jaydon Brittingham	DE	59
Dylan Brooks	DE	13
JB Brown	LB	28
Krishawn Brown	LB	26
Logan Brown	OL CB	52
Cobee Bryant	WR	2 86
Surahz Buncom OJ Burroughs		5
C burroughs	.S	<u></u>
Bryce Cabeldue	OL	77
Kenean Caldwell	DL	97
Marcus Calvin	DL	56
Jared Casey	TE	47
Calvin Clements		75
Isaiah Coppage	WR	36
Billy Conaway	RB	35
Quinton Conley	WR	81
TJ Crews IV		19
Jameel Croft	QB	29
D		
Jalon Daniels	QB	6
Jacoby Davis	СВ	47
Taylor Davis	S	27
Brian Dilworth	СВ	22
Mello Dotson	СВ	3
Dylan Downing	LB	32
Emory Duggar	LS	51
Tommy Dunn Jr.	DL	92
Jalen Dye	S	14
E		
Ben Easters	QB	16
Jake Eisenhauer	OL	63
Mason Ellis	S	23
Doug Emilien	WR	5
F Mason Fairchild	TE	89
IZ L.E L		
	LB	58 19
Michael Ford Jr.	OL	54
Maxwell Ford		83
G	<u></u>	55
Donovan Gaines	LB	20
	CB	18
Jayson Gilliom	S	10
Nolan Gorczca	OL	59
Marvin Grant	S	4
Damon Greaves	Р	95
Luke Grimm	WR	11
H		
Jaden Hamm	TE	17
Hayden Hatcher	DE	37
Blake Herold	DL	94
Daniel Hishaw Jr.	RB	20
		60
Akili Hubbard	S	17
J		
Jack Jackson	0.0	
Jack Jackson Patrick Joyner Jr.	QB	18 36



2023 ROSTER

No.	Name	Pos.	Ht.	Wt.	Yr. Hometown (High School/Previous Schoo	ol)
43	Andrew Russell	S			RS-Sr. Victor, N.Y. (Victor HS/Michigan	
44	Cornell Wheeler	LB			Jr. West Bloomfield, Mich. (West Bloomfield HS/Michigan	1)
45	Trevor Kardell	TE		255		
45	Dean Miller	DE			RS-So. Los Angeles, Calif. (Cathedral HS/Coll. of the Canyon	
46	Dillon Mong	TE	6-7	235	Fr. Shawnee Mission, Kan. (Shawnee Mission East HS	5)
46	Davion Westmoreland	DE			RS-So. Griffin, Ga. (Griffin HS/Hutchinson CC	.)
47	Jared Casey	TE	6-0	255	Jr. Plainville, Kan. (Plainville HS	5)
47	Jacoby Davis	CB		170		
49	Tyler Soukhot	CB			RS-So. Lawrence, Kan. (Lawrence HS	5)
50	Mike Novitsky	OL	6-5	305	RS-Sr. Victor, NY. (Victor HS/Buffalo))
51	Emory Duggar	LS			RS-So. Baton Rouge, La. (Catholic HS	
52	Logan Brown	OL			RS-Jr. Grand Rapids, Mich. (East Kentwood HS/Wisconsin	1)
52	D.J. Withers	DL	6-4	310	RS-So. Little Rock, Ark. (Joe T. Robinson HS	5)
53	Caleb Taylor	DL	6-4	315	Jr. St. Louis, Mo. (Staley HS	5)
54	Michael Ford Jr.	OL	6-3	305	Jr. Homewood, III. (Homewood-Flossmoor HS	5)
55	Ar'maj Reed-Adams	OL	6-5	325	RS-So. DeSoto, Texas (DeSoto HS	5)
56	Marcus Calvin	DL	6-2	320	Fr. St. Petersburg, Fla. (Gibbs HS	5)
57	Hank Kelly	OL	6-4	295	RS-So. Fayetteville, Ark. (Fayetteville HS	
58	Kael Farkes				RS-Fr. Lenexa, Kan. (Shawnee Mission Northwest HS	
59	Jaydon Brittingham	DE		250		5)
59	Nolan Gorczyca	OL	6-6	320	RS-So. Omaha, Neb. (Roncalli Catholic HS/Buffalo	
60	Luke Hosford	LS			RS-Jr. Cuyahoga Falls, Ohio (Woodridge HS	
63	Jake Eisenhauer	OL			RS-So. Salina, Kan. (Salina Central HS	5)
67	Dominick Puni	OL	6-5	320	RS-Sr. St. Charles, Mo. (Francis Howell Central HS/Central Missour	
70	Kobe Baynes				RS-So. Jacksonville, Fla. (Sandalwood HS/Louisville	
71	James Livingston	OL			RS-Fr. Dexter, Mich. (Dexter HS	
71	Grady Seyfert	DL		280		
72	Danny Robinson				RS-So. Overland Park, Kan. (Blue Valley Northwest HS	
73	Dre Doiron	OL			RS-So. London, Ontario (Catholic Central/Buffalo	
74	De'Kedrick Sterns				RS-So. Austin, Texas (Del Valle HS	
75	Calvin Clements			315		
76	Spencer Lovell	OL			RS-Jr.Fort Collins, Colo. (Rocky Mountain HS/Arizona State/Ca	
77	Bryce Cabeldue			315		
80	Mack Moeller				RS-So. Mission, Kan. (Bishop Miege HS	
81	Quinton Conley				RS-Fr. Kansas City, Mo. (Pembrooke HS	
82	Isreal Moses			185		
83	Grant Muffenbier			180		
84	Griffin Koch				RS-Fr. New Canaan, Conn. (IMG Academy	
85	Jarred Sample			185		
86	Surahz Buncom			175		
87	Will Huggins	TE			RS-So. Lenexa, Kan. (Shawnee Mission South HS	
88	Tevita Ahoafi-Noa	TE			RS-Sr. Salt Lake City, Utah (Highland HS/Snow College	
89	Mason Fairchild			260	C., A., - - - / / A., - - - I.G.	
90	Jereme Robinson	DL			Jr. Andale, Kan. (Andale HS Montgomery, Ala. (Carver HS	
91	Seth Keller	K			RS-Sr. Colleyville, Texas (Covenant Christian HS/Texas St	
92	Tommy Dunn Jr.	DL			RS-So. Garland, Texas (Naaman Forest HS	
93	Maxwell Ford	DE		210		
	Charlie Weinrich		5-11			
93 94	Blake Herold	K		280	RS-Fr. Leawood, Kan. (Blue Valley HS/Nebraska Fr. Shenandoah, Iowa (Shenandoah HS	
	Damon Greaves					
95		P DE	6-1	200		
96 97	Cole Petrus Kenean Caldwell				RS-So. St. Louis, Mo. (Vianney HS RS-So. Oak Grove, La. (Oak Grove HS	
	Lance Bassett	DL				
98	Ronald McGee	DL		290		
99	RUIIdiu MUUEE	DL	0-3	2/3	RS-Sr. Sumter, S.C. (Sumter HS/Buffalo	!2.

PRONUNCIATION GUIDE

Doug Emilien	Ee-million
Taiwan Berryhill	Tie-wan
Jayson Gilliom	Gill-ee-um
Keaton Kubecka	Key-ton Cue-beck-uh
Akili Hubbard	Uh-key-lee
Kalon Gervin	Kay-len
Daniel Hishaw Jr.	High-shaw
Sevion Morrison	Say-vee-on
Owen Piepergerdes	Pe-pur-ger-des
Ezra Vedral	Vuh-drall
Trevor Kardell	Car-dell

Davion Westmorela	and Day-vee-on
Mike Novitsky	No-vit-ski
Emory Duggar	Dug-er
Ar'maj Reed-Adam	s Ar-mah-jay
Kael Farkes	Far-kiss
Nolan Gorczyca	Gor-sik-uh
Dominick Puni	Poo-knee
Dre Doiron	Door-ee-in
Spencer Lovell	Love-ul
Surahz Buncom	Sir-ahz Bun-com
Tevita Ahoafi-Noa	Tuh-vee-tah Ah-ho-ah-fee Noah

Trevor Kardell	TE	45
Seth Keller	! Κ	91
Hank Kelly	OL	
Griffin Koch	WR	84
Keaton Kubecka	WR	13
L		
Kwinton Lassiter	CB	8
James Livingston	OL	71
Torry Locklin	RB	12
Kenny Logan Jr.	S	1
Spencer Lovell	OL	76
Hunter Luke	WR	41
M		
Dylan McDuffie	RB	25
Ronald McGee	DL	99
Damarius McGhee	CB	24
Dean Miller	DE	45
Rich Miller	LB	30
Mack Moeller	TE	49
Cole Mondi	LB	39
Dillon Mong	TE	46
Carson Morgan	RB	30
Sevion Morrison	RB	28
Israel Moses	WR	82
Max Muehlberger	TE	43
Grant Muffenbier	WR	83
N	٧٧!\	05
Devin Neal	RB	4
Landon Nelson	S	31
Tevita Noa	TE	88
Mike Novitsky		
P	С	
Mikey Pauley	QB	14
Cole Petrus	DE	96
Devin Phillips	DL	
Owon Dioporgardos	K	40 34
Owen Piepergerdes Dominick Puni	OL	
		67
Kaleb Purdy R	S	25
Alex Raich	LB	34
Armaj Reed-Adams	OL	55
Danny Robinson	OL OL	72
Jereme Robinson	DL	90
Andrew Russell	S	43
S		
Jared Sample	WR	85
Jack Schneider	CB	38
Town Low County	WR	3
Grady Seyfert	DL	
Quentin Skinner	WR	0
		49
De'Kedrick Sterns	CB	
T	UL	74
Caleb Taylor	DI	53
Tony Terry	DL	35
Tony Terry Reece Thomas	WR	29
Johnny Thompson Jr.	PR	2.0
V		
-	LB	41
Ezra Vedral Reis Vernon	P	24
W		24
Charlie Weinrich	K	93
		95
	DE LB	46
Cornell Wheeler Trevor Wilson	I D	44
THE WILL WILL COLD		-
DIMithors	WR	7
DJ Withers		7
DJ Withers Y	WR DL	
DJ Withers	WR DL	7





IOWA (2)

MINNESOTA (2) Grant Muffenbier Isreal Moses

MISSOURI (9)

Quinton Conley Owen Piepergerde

Trevor Kardell

Dominick Puni

Cole Petrus

Luke Grimm

Tony Terry

ALABAMA (4)	
Cobee Bryant	Evergreen
Tanaka Scott	Mobile
Tanaka Scott Jereme Robinson	Montgomery
Dylan Brooks	Roanoke
ARKANSAS (4)	
Carson Morgan	Bentonville
Hank Kelly	
JB Brown	Hughes Little Rock
D.J. Withers	LILLIE ROCK
ARIZONA (1)	
Kwinton Lassiter	Chandler
CALIFORNIA (6)	D - IIII
Akili Hubbard Johnny Thompson Jr.	Bellflower
Suraha Puncom	Canoga Park Chula Vista
Surahz Buncom Jalon Daniels	L awndale
Dean Miller	I os Angeles
Jalen Dye	San Diego
COLORADO (2)	
Logan Brantley	Denver
Spencer Lovell	Fort Collins
CONNECTICUT (1)	
Griffin Koch	New Canaan
FLORIDA (9)	
FLORIDA (9) Mello Dotson	Daytona Beach
FLORIDA (9) Mello Dotson Doua Emilien	Daytona Beach Fort Lauderdale
FLORIDA (9) Mello Dotson Doug Emilien Brian Dilworth	Daytona Beach Fort Lauderdale Hollywood
FLORIDA (9) Mello Dotson Doug Emilien Brian Dilworth Kobe Baynes	Daytona Beach Fort Lauderdale Hollywood Jacksonville
FLORIDA (9) Mello Dotson Doug Emilien Brian Dilworth Kobe Baynes Patrick Joyner Jr.	Daytona Beach Fort Lauderdale Hollywood Jacksonville Miami
FLORIDA (9) Mello Dotson Doug Emilien Brian Dilworth Kobe Baynes Patrick Joyner Jr. Damarius McGhee	Daytona Beach Fort Lauderdale Hollywood Jacksonville Miami Pensacola
FLORIDA (9) Mello Dotson Doug Emilien Brian Dilworth Kobe Baynes Patrick Joyner Jr. Damarius McGhee Kenny Logan Jr. Marcus Calvin	Daytona Beach Fort Lauderdale Hollywood Jacksonville Miami Pensacola St. Augustine St. Petersburg
FLORIDA (9) Mello Dotson Doug Emilien Brian Dilworth Kobe Baynes Patrick Joyner Jr.	Daytona Beach Fort Lauderdale Hollywood Jacksonville Miami Pensacola St. Augustine St. Petersburg
FLORIDA (9) Mello Dotson Doug Emilien Brian Dilworth Kobe Baynes Patrick Joyner Jr. Damarius McGhee Kenny Logan Jr. Marcus Calvin Trevor Wilson	Daytona Beach Fort Lauderdale Hollywood Jacksonville Miami Pensacola St. Augustine St. Petersburg
FLORIDA (9) Mello Dotson Doug Emilien Brian Dilworth Kobe Baynes Patrick Joyner Jr. Damarius McGhee Kenny Logan Jr. Marcus Calvin Trevor Wilson GEORGIA (3)	Daytona Beach Fort Lauderdale Hollywood Jacksonville Miami Pensacola St. Augustine St. Petersburg Tallahassee
FLORIDA (9) Mello Dotson Doug Emilien Brian Dilworth Kobe Baynes Patrick Joyner Jr. Damarius McGhee Kenny Logan Jr. Marcus Calvin Trevor Wilson GEORGIA (3) Dayion Westmoreland	Daytona Beach Fort Lauderdale Hollywood Jacksonville Miami Pensacola St. Augustine St. Petersburg Tallahassee
FLORIDA (9) Mello Dotson Doug Emilien Brian Dilworth Kobe Baynes Patrick Joyner Jr. Damarius McGhee Kenny Logan Jr. Marcus Calvin Trevor Wilson GEORGIA (3) Davion Westmoreland Ö.J. Burroughs	Daytona Beach Fort Lauderdale Hollywood Jacksonville Miami Pensacola St. Augustine St. Petersburg Tallahassee Griffin Savannah
FLORIDA (9) Mello Dotson Doug Emilien Brian Dilworth Kobe Baynes Patrick Joyner Jr. Damarius McGhee Kenny Logan Jr. Marcus Calvin Trevor Wilson GEORGIA (3) Dayion Westmoreland	Daytona Beach Fort Lauderdale Hollywood Jacksonville Miami Pensacola St. Augustine St. Petersburg Tallahassee Griffin Savannah
FLORIDA (9) Mello Dotson Doug Emilien Brian Dilworth Kobe Baynes Patrick Joyner Jr. Damarius McGhee Kenny Logan Jr. Marcus Calvin Trevor Wilson GEORGIA (3) Davion Westmoreland Ö.J. Burroughs Jayson Gilliom HAWAI'I (1)	Daytona Beach Fort Lauderdale Hollywood Jacksonville Miami Pensacola St. Augustine St. Petersburg Tallahassee Griffin Savannah Suwanee
FLORIDA (9) Mello Dotson Doug Emilien Brian Dilworth Kobe Baynes Patrick Joyner Jr. Damarius McGhee Kenny Logan Jr. Marcus Calvin Trevor Wilson GEORGIA (3) Davion Westmoreland Ö.J. Burroughs Jayson Gilliom HAWAI'I (1)	Daytona Beach Fort Lauderdale Hollywood Jacksonville Miami Pensacola St. Augustine St. Petersburg Tallahassee Griffin Savannah Suwanee
FLORIDA (9) Mello Dotson Doug Emilien Brian Dilworth Kobe Baynes Patrick Joyner Jr. Damarius McGhee Kenny Logan Jr. Marcus Calvin Trevor Wilson GEORGIA (3) Davion Westmoreland O.J. Burroughs Jayson Gilliom HAWAI'I (1) Landon Nelson	Daytona Beach Fort Lauderdale Hollywood Jacksonville Miami Pensacola St. Augustine St. Petersburg Tallahassee Griffin Savannah Suwanee
FLORIDA (9) Mello Dotson Doug Emilien Brian Dilworth Kobe Baynes Patrick Joyner Jr. Damarius McGhee Kenny Logan Jr. Marcus Calvin Trevor Wilson GEORGIA (3) Davion Westmoreland Ö.J. Burroughs Jayson Gilliom HAWAI'I (1) Landon Nelson	Daytona Beach Fort Lauderdale Hollywood Jacksonville Miami Pensacola St. Augustine St. Petersburg Tallahassee Griffin Savannah Suwanee
FLORIDA (9) Mello Dotson Doug Emilien Brian Dilworth Kobe Baynes Patrick Joyner Jr. Damarius McGhee Kenny Logan Jr. Marcus Calvin Trevor Wilson GEORGIA (3) Davion Westmoreland O.J. Burroughs Jayson Gilliom HAWAI'I (1) Landon Nelson	Daytona Beach Fort Lauderdale Hollywood Jacksonville Miami Pensacola St. Augustine St. Petersburg Tallahassee Griffin Savannah Suwanee
FLORIDA (9) Mello Dotson Doug Emilien Brian Dilworth Kobe Baynes Patrick Joyner Jr. Damarius McGhee Kenny Logan Jr. Marcus Calvin Trevor Wilson GEORGIA (3) Davion Westmoreland O.J. Burroughs Jayson Gilliom HAWAI'I (1) Landon Nelson ILLINOIS (1) Michael Ford Jr. INDIANA (5)	Daytona Beach Fort Lauderdale Hollywood Jacksonville Miami Pensacola St. Augustine St. Petersburg Tallahassee Griffin Savannah Suwanee Maui Homewood
FLORIDA (9) Mello Dotson Doug Emilien Brian Dilworth Kobe Baynes Patrick Joyner Jr. Damarius McGhee Kenny Logan Jr. Marcus Calvin Trevor Wilson GEORGIA (3) Davion Westmoreland O.J. Burroughs Jayson Gilliom HAWAI'I (1) Landon Nelson ILLINOIS (1) Michael Ford Jr. INDIANA (5) Ben Easters	Daytona Beach Fort Lauderdale Hollywood Jacksonville Miami Pensacola St. Augustine St. Petersburg Tallahassee Griffin Savannah Suwanee Maui Homewood
FLORIDA (9) Mello Dotson Doug Emilien Brian Dilworth Kobe Baynes Patrick Joyner Jr. Damarius McGhee Kenny Logan Jr. Marcus Calvin Trevor Wilson GEORGIA (3) Davion Westmoreland Ö.J. Burroughs Jayson Gilliom HAWAI'I (1) Landon Nelson ILLINOIS (1) Michael Ford Jr. INDIANA (5) Ben Easters Craig Young	Daytona Beach Fort Lauderdale Hollywood Jacksonville Miami Pensacola St. Augustine St. Petersburg Tallahassee Griffin Savannah Suwanee Maui Homewood Brownsburg Fort Wayne
FLORIDA (9) Mello Dotson Doug Emilien Brian Dilworth Kobe Baynes Patrick Joyner Jr. Damarius McGhee Kenny Logan Jr. Marcus Calvin Trevor Wilson GEORGIA (3) Davion Westmoreland O.J. Burroughs Jayson Gilliom HAWAI'I (1) Landon Nelson ILLINOIS (1) Michael Ford Jr. INDIANA (5) Ben Easters Craig Young Austin Booker	Daytona Beach Fort Lauderdale Hollywood Jacksonville Miami Pensacola St. Augustine St. Petersburg Tallahassee Griffin Savannah Suwanee Maui Homewood Brownsburg Fort Wayne Greenwood
FLORIDA (9) Mello Dotson Doug Emilien Brian Dilworth Kobe Baynes Patrick Joyner Jr. Damarius McGhee Kenny Logan Jr. Marcus Calvin Trevor Wilson GEORGIA (3) Davion Westmoreland O.J. Burroughs Jayson Gilliom HAWAI'I (1) Landon Nelson ILLINOIS (1) Michael Ford Jr. INDIANA (5) Ben Easters Craig Young Austin Booker Grayden Addison	Daytona Beach Fort Lauderdale Hollywood Jacksonville Miami Pensacola St. Augustine St. Petersburg Tallahassee Griffin Savannah Suwanee Maui Homewood Brownsburg Fort Wayne Greenwood Noblesville
FLORIDA (9) Mello Dotson Doug Emilien Brian Dilworth Kobe Baynes Patrick Joyner Jr. Damarius McGhee Kenny Logan Jr. Marcus Calvin Trevor Wilson GEORGIA (3) Davion Westmoreland O.J. Burroughs Jayson Gilliom HAWAI'I (1) Landon Nelson ILLINOIS (1) Michael Ford Jr. INDIANA (5) Ben Easters Craig Young Austin Booker	Daytona Beach Fort Lauderdale Hollywood Jacksonville Miami Pensacola St. Augustine St. Petersburg Tallahassee Griffin Savannah Suwanee Maui Homewood Brownsburg Fort Wayne Greenwood Noblesville

IOWA (2)	
Hayden Hatcher	Council Bluffs
Blake Herold	Shenandoah
KANSAS (25)	
Mason Fairchild	Andale
Grady Seyfert	Beloit
Grady Seylert	
Jaden Hamm	Eudora
Billy Conaway	Kansas City
Dylan Downing	Kansas City
Lance Bassett	Lawrence
Jaydon Brittingham	Lawrence
Calvin Clements	Lawrence
Cole Mondi	Lawrence
Devin Neal	Lawrence
Tyler Soukhot	Lawrence
Charlie Weinrich	Leawood
TJ Crews IV	Lenexa
Kael Farkes	Lenexa
Mack Moeller	Mission
Mason Ellis	Mulvane
Maxwell Ford	Overland Park
Max Muehlberger	Overland Park
Mikey Pauley	Overland Park
Danny Robinson	Overland Park
Jack Schneider	Overland Park
Jared Casey	Plainville
Jake Eisenhauer	Salina
Dillon Mong	Shawnee Mission
Isaiah Coppage	Shawnee Mission
isaiaii coppage	SHawriee Mission
LOUISIANIA (4)	
LOUISIANA (4)	D 1 D
Emory Duggar	Baton Rouge
Devin Phillips	Monroe
Taiwan Berryhill	New Orleans
Kenean Caldwell	Oak Grove
MICHIGAN (7)	
Jameel Croft	Detroit
Kalon Gervin	Detroit
Marvin Grant	Detroit
Rich Miller	Detroit
James Livingston	Dexter
Logan Brown	Grand Rapids
Cornell Wheeler	West Bloomfield
Corrieii wrieeier	**CSC DIOOTITICIO

Caleb Taylor Kaleb Purdy	St. Louis St. Peters
NEBRASKA (2)	
Nolan Gorczyca Ezra Vedral	
NEW MEXICO (1)	
Bryce Cabeldue	Clovis
NEW YORK (3)	
Dylan McDuffie	Buffalo
Mike Novitsky	Victor
Andrew Russell	Victor
OHIO (1)	0 1 5 11
Luke Hosford	Cuyahoga Falls
OKLAHOMA (6)	D: 1
Reis Vernon	01
Quentin Skinner	Claremore
Donovan Gaines	Moore
Daniel Hishaw Jr.	Moore Tulsa
Krishawn Brown	Tulsa
Sevion Morrison	Tulsa
SOUTH CAROLINA (1) Ronald McGee	Sumter
TEXAS (15)	
Keaton Kubecka	Austin
Hunter Luke	Austin
De'Kedrick Sterns Seth Keller	Austin
Seth Keller	Colleyville
Tristian Fletcher	Cyrpess
Jared Sample	Cypress
Jack Jackson	Dallas
Lawrence Arnold	DeSoto
Arriaj Reeu-Auarris	Desotto
Tommy Dunn Jr.	Garland
Jacoby Davis	Houston
Tabor Allen	Mansfield
Jason Bean Taylor Davis	Mansfield
laylor Davis	Missouri City
Torry Locklin	Rockdale
UTAH (1)	
Tevita Noa	Salt Lake City
AUSTRALIA (1)	
Damon Greaves	Busselton
CANADA (1)	
Dre Doiron	London, Ontario
SWITZERLAND (1)	
Alex Raich	Chur



Chanhassen Minneapolis

Jackson Kansas Clty

Kansas City Lee's Summit Raymore

St. Charles St. Louis



Notables

KU's all-time leading tackler among defensive backs and No. 6 in school history overall with 377 career tackles...Ranked No. 9 among active FBS players for career tackles (377) and No. 1 for solo tackles (258)...KU's leading tackler in each of the past three seasons, with 100+ tackles in 2021 and 2022.

KANSAS

Career Honors

2023: All-Big 12 Second Team...Preseason All-Big 12 First Team (Phil Steele), Preseason All-Big 12 Third Team (Athlon), Paul Hornung Award Watch List...2022: All-Big 12 Honorable Mention (Coaches), Athlon Sports First Team Preseason All-Big 12 (Defense – Safety), 2022 Athlon Sports Fourth Team Preseason All-Big 12 (Special Teams – Kick Retuner), 2022 Phil Steele Preseason All-Big 12 Fourth Team (Kick Return). 2021: All-Big 12 Second Team (PFF), All-Big 12 Second Team (Coaches), All-Big 12 (AP) 2020: All-Big 12 Honorable Mention (Returner).

2023 (Sr.): Missouri State: Recorded two tackles including an assisted tackle for loss in the season opener.. Illinois: Led the Jayhawks with eight total tackles (three solo, five assisted), along with an assisted tackle for loss...at Nevada: Led Kansas with 2.5 tackles for loss and nine tackles, six unassisted ...Forced a fumble for the fifth time in his career...His second tackle for loss forced a turnover on downs late in the fourth quarter...BYU: Returned an interception for a touchdown for the first time in his career ...Tied his career-high with two pass deflections...Totaled four tackles along with three solo tackles...at Texas: Logged eight total tackles (six solo) and one tackle for loss...UCF: Produced seven total tackles, eight of which being solo...at Oklahoma State: Recorded seven total tackles (three solo) and recorded a pass deflection. Oklahoma: Totaled ten tackles, six of which being solo...at lowa State: Tallied six tackles in the win over the Cyclones, three of those tackles were solo...Texas Tech: Tallied nine tackles, all of which were solo, also recorded a pass breakup in the contest...Kansas State: Tallied six solo tackles, also returned a kick for 34 yards in the contest...at Cincinnati: Led the Jayhawks with 10 tackles, including four solo and six assist...Added one pass breakup.

2023 Stats

Date	Opponent	UA-At-TT	TFL	Sack	Int.	PD	FF/R
9-1-23	Missouri State	1-1-2	0.5-1	0-0	0	0	0/0
9-8-23	Illinois	3-5-8	0.5-0	0-0	0	0	0/0
9-16-23	at Nevada	6-3-9	2.5-7	0-0	0	0	1/0
9-23-23	BYU	3-1-4	0-0	0-0	1	2	0/0
9-30-23	at Texas	6-2-8	1.0-4	0-0	0	0	0/0
10-7-23	UCF	6-1-7	0-0	0-0	0	0	0/0
10-14-23	at Oklahoma State	3-4-7	1.5-3	0-0	0	1	0/0
10-28-23	Oklahoma	6-4-10	0-0	0-0	0	0	0/0
11-4-23	at Iowa State	3-3-6	0-0	0-0	0	0	0/0
11-11-23	Texas Tech	9-0-9	0-0	0-0	0	1	0/0
11-18-23	Kansas State	6-0-6	0-0	0-0	0	0	0/0
11-25-23	at Cincinnati	4-6-10	0-0	0-0	0	1	0/0
2023		56-30-86	6.0-15	0-0	1	5	1/0
Career		258-119-377	11.5-30	1.0-6	6	17	5/2

Career Highs: Tackles - 15 (at TCU, 11-20-21), Tackles for Loss - 2.5 (at Nevada, 9-16-23), Sacks - 1.0 (vs. Oklahoma State, 10-3-20), Pass Deflections - 2 (Two Times, MR vs. BYU, 9-23-23), Forced Fumbles - 1 (Five Times, MR at Nevada, 9-16-23), Fumble recoveries - 1 (Two Times, MR vs. TCU, 10-8-22) Interceptions - 1 (Six Times, MR vs. BYU, 9-23-23)

2022 (Sr.): Tennessee Tech: Started on defense for the Jayhawks...Recorded four total tackles...One QB hurry...at West Virginia: Recorded 10 tackles against the Mountaineers (three solo, seven assisted)... Returned two kicks for 30 total yards...Collected second most tackles recorded in the game...at Houston: Compiled five tackles against the Cougars (three solo, two assisted)...Grabbed first interception of the season and returned it for 26 yards...Duke: Recorded four tackles in win over the Blue Devils (three solo, one assisted)...Also broke up a pass attempt...lowa State: Recorded four tackles (solo) in win over the Cyclones...Broke up a pass as well...TCU: Led both teams in tackles with 12 (eight solo, four assisted)...Forced and recovered a fumble against the Horned Frogs...Returned a kickoff for 21 yards...



at Oklahoma: Compiled a game-high 14 tackles (seven solo, seven assisted)... Intercepted a pass for his second of the season...Had a TFL of two yards...Returned a kickoff for 31 yards...at Baylor: Made eight tackles (five solo, three assisted) against the Baylor Bears...Oklahoma State: Led the Jayhawks in tackles with eight (six solo, two assisted)...Returned a kickoff for 15 yards against the Cowboys...at Texas Tech: Led the game in tackles with 11 (eight solo, three assisted)...Returned two kickoffs for 36 yards...Texas: Led the game in tackles with 10 (nine solo, one assisted)...Fourth time this season with game-high tackles...Returned four kickoffs for 66 yards...Longest kick return of the game was good for 34 yards...at Kansas State: Made six tackles against the Wildcats (five solo, one assisted)...Broke up a pass and assisted on a tackle-for-loss...Arkansas: Was second in tackles for the game against the Razorbacks at ten (seven solo, three assisted)...He also finished with a pass breakup.

2021 (Jr.): Led the Big 12 Conference with 113 tackles in 2021, the most by a Jayhawk since 2018 ... Logan's 113 tackles were the most by a safety in the NCAA ... Of Logan's 113 total tackles, 79 came unassisted, most in the Big 12 Conference and third nationally among all players ... He was the only player in the country to have at least 113 **2021 (Jr.)**: Led the Big 12 Conference with 113 tackles in 2021, the most by a Jayhawk since 2018 ... Logan's 113 tackles were the most by a safety in the NCAA ... Of Logan's 113 total tackles, 79 came unassisted, most in the Big 12 Conference and third nationally among all players ... He was the only player in the country to have at least 113 tackles, six pass breakups and multiple forced fumbles in the season ... Had five games with at least 10 tackles, including a career-high 15 tackles at TCU ... Against the Horned Frogs, he also recorded two tackles-for-loss, becoming the first Kansas defensive back to have 15 tackles and multipole tackles-for-loss in a game since Chris Harris in 2009 ... Along with his six pass breakups on the season, he recorded an interception against Texas Tech.

2020 (So.): All-Big 12 Honorable Mention (Returner)...Started on defense for the Jayhawks in eight games, while playing in all nine on the year...Tops among all Jayhawks in tackles with 58 total for the season (40 solo and 18 assisted)...Had 1.0 TFL (of six yards) and well as 1.0 sack for a loss of six yards...On pass defense, the sophomore cornerback registered one quarterback hurry, broke up three passes and made two interceptions, with a return of 12 yards, on the year...Also forced one fumble...On special teams, returned 13 kickoffs for a total of 345 yards, good for an average return of 26.5 yards...His longest return of the season was against ISU, when he went 100 yards for a touchdown. Coastal Carolina: Set a new career high in tackles with seven, surpassing his previous best of three, set three times in 2019...Returned one kick for 24 yards against the Chanticleers...at Baylor: Led KU's defense at Baylor with seven tackles, 1.0 sack and 1.0 TFL...Tied his career high in tackles, surpassing his previous high of three set against K-State in 2019... In the fourth quarter, recorded his first-career sack on Baylor quarterback Charlie Brewer...Oklahoma State: Again tops in tackles for the Jayhawks' defense with 12 total (eight solo, four assisted), a new career high...at West Virginia: Collected eight tackles (five solo, three assisted) in Morgantown and broke up a Mountaineer pass... at Kansas State: One of three Jayhawk captains for the annual Dillons Sunflower Showdown...Co-leader of the defensive effort in Manhattan, as he collected six solo tackles on the afternoon...lowa State: Tallied his first-career interception in the fourth quarter, returning it 12 yards to the Kansas 30-yard line...Also made three solo tackles and broke up one ISU pass on the afternoon...Leads the team with 43 total tackles on the season through six games...The sophomore's 100-yard kick return for a touchdown in the third quarter was the first of his career and he finished with 124 kickoff return yards in the game...The 100-yard return is the longest return of the season and is tied for second in program history - tied with Greg Heaggans vs. Missouri State (Sept. 14, 2002), Eric Vann vs. Oklahoma (Oct. 5, 1996) and June Henley vs. Colorado (Nov. 13, 1993)...at Oklahoma: One of three team captains for the Jayhawks in Norman...Intercepted an OU pass in the first quarter, his second INT in as many games...With his interceptions in back-to-back games, Logan became the first Jayhawk to accomplish such a feat since 2018, when Shakial Taylor recorded interceptions in consecutive games against Texas (11-17-2018) and Oklahoma (11-23-18)...Also returned five kickoffs, a new career high, for 118 yards with a long return of 38 yards on the afternoon...TCU: Recorded five tackles on the day (three solo, two assisted) and also registered a quarterback hurry against the Horned Frogs...Returned four kickoffs for a total of 64 yards, with a long return of 27 yards on the afternoon...at Texas Tech: Tallied three total tackles (two solo, one assisted) vs. the Red Raiders.

2019 (Fr.): Saw playing time in all 12 of KU's games as a true freshman...Contributed 14 total tackles to the Jayhawks' defensive effort throughout the season (11 solo and three assisted)...The team's top punt returner on the year, totaling 28 yards on five returns...That was good for an average of 5.6 yards per punt return with a long return of 14 yards...Also saw action on special teams as a kick returner; returned nine kickoffs for 160 yards, an average of 16.7 yards per return, with a long return of 25 yards. Indiana State: Saw action in the return game in the season opener...Returned one kick for 16 yards...Coastal Carolina: Saw playing time vs. the Chanticleers...Did not record any stats...at Boston College: Made three solo tackles on special teams, a new career high, in the Jayhawks' win over the Eagles...West Virginia: Did not record any statistics in his playing time against the Mountaineers... at TCU: Compiled 40 yards on three kickoffs, with a long return of 16 yards against the Horned Frogs...Oklahoma: Returned one kickoff for 24 yards...at Texas: Made his first punt return as a Jayhawk, good for 14 yards...Texas Tech: Tied his season and career high in tackles with three in KU's Homecoming victory over the Red Raiders...Kansas State: Made three total tackles (two solo, one assisted) for the third time this season in the annual Dillons Sunflower Showdown...at Oklahoma

Career Defensive Stats

Date	Opponent	UA-At-TT	TFL	Sack	Int.	PD	FF/R
9-13-19	at Boston College	3-0-3	0-0	0-0	0	0	0/0
10-26-19	Texas Tech	2-1-3	0-0	0-0	0	0	0/0
11-2-19	K-State	2-1-3	0-0	0-0	0	0	0/0
11-16-19	at Oklahoma State	1-1-2	0-0	0-0	0	0	0/0
11-23-19	at Iowa State	1-0-1	0-0	0-0	0	0	0/0
11-30-19	Baylor	2-0-2	0-0	0-0	0	0	0/0
2019		11-3-14	0-0	0-0	0	0	0/0
9-12-20	Coastal Carolina	6-1-7	0-0	0-0	0	0	0/0
9-26-20	at Baylor	4-3-7	1.0-6	1.0-6	0	0	1/0
10-3-20	Oklahoma State	8-4-12	0-0	0-0	0	1	0/0
10-17-20	at West Virginia	5-3-8	0-0	0-0	0	1	0/0
10-24-20	at Kansas State	6-0-6	0-0	0-0	0	0	0/0
10-31-20	Iowa State	3-0-3	0-0	0-0		1	0/0
11-7-20	at Oklahoma State	3-4-7	0-0	0-0	<u>1</u>	0	0/0
11-28-20	TCU	3-2-5	0-0	0-0	0	0	0/0
12-5-20	at Texas Tech	2-1-3	0-0	0-0	0	0	0/0
2020		40-18-58	1.0-6	1.0-6	2	3	1/0
9-3-21	South Dakota	4-3-7	0-0	0-0	0	1	0/0
9-10-21	at Coastal Carolina	3-6-9	0-0	0-0	0	2	0/0
9-18-21	Baylor	7-2-9	0-0	0-0	0	1	1/1
9-25-21	at Duke	9-3-12	0-0	0-0	0		1/0
10-2-21	at Iowa State	1-1-2	0-0	0-0	0	0	0/0
10-16-21	Texas Tech	6-0-6	0-0	0-0	1	1	0/0
10-23-21	Oklahoma	10-4-14	0-0	0-0	0	0	0/0
10-30-21	at Oklahoma State	5-2-7	1.0-1	0-0	0	0	0/0
11-6-21	Kansas State	5-2-7	0-0	0-0	0	0	0/0
11-13-21	at Texas	11-0-11	0-0	0-0	0	1	0/0
11-20-21	at TCU	8-7-15	2.0-8	0-0	0	0	0/0
11-27-21	West Virginia	10-4-14	1.0-1	0-0	0	0	0/0
2021		79-34-113	4.0-10	0.0	1	6	2/1
9-2-22	Tennessee Tech	4-0-4	0-0	0-0	0	0	0/0
9-10-22	at West Virginia	3-7-10	0-0	0-0	0	0	0/0
9-17-22	at Houston	3-2-5	0-0	0-0	1	0	0/0
9-24-22	Duke	3-1-4	0-0	0-0	0	1	0/0
10-1-22	Iowa State	4-0-4	0-0	0-0	0	1	0/0
10-8-22	TCU	8-4-12	0-0	0-0	0	0	1/1
10-15-22	at Oklahoma	7-7-14	1.0-2	0-0	1	0	0/0
10-22-22	at Baylor	5-3-8	0-0	0-0	0	0	0/0
11-5-22	Oklahoma State	6-2-8	0-0	0-0	0	0	0/0
11-12-22	at Texas Tech	8-3-11	0-0	0-0	0	0	0/0
11-19-22	Texas	9-1-10	0-0	0-0	0	0	0/0
11-26-22	at Kansas State	5-1-6	0.5-1	0-0	0	1	0/0
12-28-22	vs. Arkansas	7-3-10	0-0	0-0	0	1	0/0
2022		72-34-106	1.5-3	0-0	2	5	1/1
Career		258-119-377	11.5-30	1.0-6	6	17	5/2

Career Kick Return Stats

Date	Opponent	No.	Yds.	TD	Avg.
8-31-19	Indiana State	1	16	0	16.0
9-28-19	at TCU	3	40	0	13.3
10-5-19	Oklahoma	1	24	0	24.0
11-30-19	Baylor	4	70	0	17.5
2019		9	150	0	16.7
9-12-20	Coastal Carolina	1	24	0	24.0
9-31-20	Iowa State	2	124	1	62.0
11-7-20	at Oklahoma	2 5	118	0	23.6
11-28-20	TCU	4	65	0	16.0
12-5-20	at Texas Tech	1	15	0	15.0
2020		13	345	1	26.5
9-3-21	South Dakota	1	83	0	83.0
9-10-21	at Coastal Carolina	3	76	0	25.3
9-25-21	at Duke	4	72	0	18.2
10-23-21	Oklahoma	1	20	0	20.0
10-30-21	at Oklahoma State	1	18	0	18.0
11-6-21	Kansas State	1 2	43	0	21.5
11-20-21	at TCU	1	25	0	25.0
2021		13	337	0	25.9
9-2-22	Tennessee Tech	1	38	0	38.0
9-10-22	at West Virginia	2	30	0	15.0
10-8-22	TCU	1	21	0	21.0
10-15-22	at Oklahoma	1	31	0	31.0
11-5-22	Oklahoma State	1	15	0	15.0
11-12-22	at Texas Tech	2	36	0	18.0
11-19-22	Texas	4	66	0	16.5
2022		12	237	0	19.8
10-7-23	UCF	1	43	0	43.0
10-28-23	Oklahoma	3	68	0	22.7
11-4-23	at Iowa State	1	17	0	17.0
11-18-23	Kansas State	1	34	0	34.0
11-25-23	at Cincinnati	1	22	0	22.0
2023		7	184	0	26.3
Career		56	1,335	1	23.8
	hs: Kick Returns - 5 (at C				State

Career Highs: Kick Returns - 5 (at Oklahoma, 11-7-20), Yards - 124 (vs. Iowa State, 10-31-20), Touchdowns - 1 (vs. Iowa State, 10-31-20), Long - 100 (vs. Iowa State, 10-31-20).



State: Tallied a pair of tackles (one solo, one assisted) against the nationally ranked Cowboys in Stillwater...Returned a season and career-high two OSU punts for a total of six yards on special teams...at lowa State: Returned one Cyclone punt on the afternoon, good for eight yards...Also made one solo tackle in Ames...Baylor: Set new season and career highs in kickoffs returned with four, good for a total of 70 yards, with a long return of 25 yards...Recorded a pair of solo tackles against the nationally ranked Bears...Also had one punt return on the afternoon.

High School: Rated a three-star prospect by 247Sports.com and Rivals.com... Played for head coach Kyle Skipper at Menendez HS...Rushed for 1,202 yards with 18 touchdowns his senior season...Helped lead his team to an 8-3 record...Earned First Team All-St. John's County honors as an athlete...Also lettered in basketball and track & field.

Personal: Son of Coretta Blount and Kenneth Logan...Majoring in sports management, with a minor in business... Has one brother, Brandon James and one sister, Angelina Dejuese...Brother, Brandon, played college football at Florida... Chose Kansas over offers from USF, Auburn, Ole Miss, Nebraska, Iowa State, Miami (Fla.), Louisville, Minnesota, Pittsburgh, Purdue, UCF and others.



Bio

2023 (Jr.): Missouri State: Corralled four catches for 77 yards (game-high), including a 42-yard reception...Illinois: Caught two passes for 24 yards while also rushing for two yards on one attempt...at Nevada: Recorded four receptions good for 50 yards...BYU: Averaged 11 yards per catch on two receptions for 22 yards...at Oklahoma State: Caught two passes for 91 yards, good for 45.5 yards per reception...Also caught two touchdowns, tying his career high... Oklahoma: Caught two passes for 32 yards, good for 16 yards per reception in the win over the Sooners... at lowa State: Hauled in three passes for a total of 84 yards, good for 28 yards per catch... Texas Tech: Caught two passes for a total of 32 yards, good for 16 yards per reception... Kansas State: Caught two passes for a total of 23 yards, good for 11.5 yards per reception... at Cincinnati: Hauled in four passes for a total of 72 yards, good for 18 yards per catch

2022 (R-So.): Tennessee Tech: Caught one pass in season opener for 56 yards (game-long)...at West Virginia: Caught three passes on five targets for 50 yards... Secured the win for the Jayhawks with a TD catch in overtime...at Houston: Saw action in win over the Cougars...Rushed for 18 yards on one carry...Duke: Caught two passes for 19 yards in win over the Blue Devils...lowa State: Grabbed a catch for 10 yards in win over the Cyclones...TCU: Caught four passes for 98 yards and two TDs...Rushed the ball once for three yards...Recorded a tackle (solo)...at Oklahoma: Caught his only target for seven yards...Rushed for 20 yards against the Sooners... at Baylor: Caught four passes for 66 yards and a TD...Oklahoma State: Caught one pass for four yards against the Cowboys...at Texas Tech: Reeled in three catches for 29 yards and a TD...Has five TDs on the season...Texas: Caught four passes for 98 yards against the Longhorns, tying his career high in both receptions and yards... Arkansas: Had one catch for four yards in the Liberty Bowl vs the Razorbacks.

2021 (R-Fr.): Contributed for the Jayhawks in 11 games as a redshirt freshman... Saw time at wide receiver and extensive time on special teams...Recorded two solo tackles on the year, including one at Oklahoma State and one against in-state foe Kansas State.

2020 (Fr.): Did not see game action.

High School: Played at Claremore HS under Head Coach Blake Byars...Amassed 59 catches for 759 receiving yards in his career at Claremore, scoring nine receiving touchdowns...Only played in four games his senior season, hauling in nine receptions for 171 yards and three touchdowns before missing the rest of the season due to injury.

Personal: Son of Jamie Dillard and Reggie Skinner...Plans to major in business.

Career Receiving Stats

Date	Opponent	No.	Yds.	TD	Avg.
9-2-22	Tennessee Tech	1	56	0	56;0
9-10-22	at West Virginia	3	50	1	16.7
9-17-22	at Houston	1	-1	0	-1.0
9-24-22	Duke	2	19	0	9.5
10-1-22	Iowa State	1	10	0	10.0
10-8-22	TCU	4	98	2	24.5
10-15-22	at Oklahoma	1	7	0	7.0
10-22-22	at Baylor	4	66	1	16.5
11-5-22	Oklahoma State	1	4	0	4.0
11-12-22	at Texas Tech	3	29	1	9.7
11-19-22	Texas	4	98	0	24.5
12-28-22	vs. Arkansas	1	4	0	4.0
2022		26	440	5	16.9
	Missouri State	26 4	440 77	5	16.9 19.3
2022		4			
2022 9-1-23	Missouri State	2	77	0	19.3
2022 9-1-23 9-8-23	Missouri State Illinois	2	77 24	0	19.3 12.0
2022 9-1-23 9-8-23 9-16-23	Missouri State Illinois at Nevada	4 2 4	77 24 50	0 0 0	19.3 12.0 12.5
9-1-23 9-8-23 9-16-23 9-23-23	Missouri State Illinois at Nevada BYU	4 2 4 2 2	77 24 50 22	0 0 0 0	19.3 12.0 12.5 11.0
9-1-23 9-8-23 9-16-23 9-23-23 10-14-23	Missouri State Illinois at Nevada BYU at Oklahoma State	4 2 4 2 2 2	77 24 50 22 91	0 0 0 0 2	19.3 12.0 12.5 11.0 45.5
9-1-23 9-8-23 9-16-23 9-23-23 10-14-23 10-28-23	Missouri State Illinois at Nevada BYU at Oklahoma State Oklahoma	4 2 4 2 2 2	77 24 50 22 91 32	0 0 0 0 2 0	19.3 12.0 12.5 11.0 45.5 16.0
9-1-23 9-8-23 9-16-23 9-23-23 10-14-23 10-28-23 11-4-23	Missouri State Illinois at Nevada BYU at Oklahoma State Oklahoma at Iowa State	4 2 4 2 2 2 2 3	77 24 50 22 91 32 84	0 0 0 0 2 0	19.3 12.0 12.5 11.0 45.5 16.0 28.0
9-1-23 9-8-23 9-16-23 9-23-23 10-14-23 10-28-23 11-1-23	Missouri State Illinois at Nevada BYU at Oklahoma State Oklahoma at Iowa State Texas Tech	4 2 4 2 2 2 2 2 3	77 24 50 22 91 32 84 32	0 0 0 0 2 0 0	19.3 12.0 12.5 11.0 45.5 16.0 28.0 16.0
9-1-23 9-8-23 9-16-23 9-23-23 10-14-23 10-28-23 11-4-23 11-11-23 11-18-23	Missouri State Illinois at Nevada BYU at Oklahoma State Oklahoma at Iowa State Texas Tech Kansas State	4 2 4 2 2 2 2 2 3 2	77 24 50 22 91 32 84 32 23	0 0 0 0 2 0 0 0	19.3 12.0 12.5 11.0 45.5 16.0 28.0 16.0

Career Highs: Receptions - 4 (Six Times, MR at Cincinnati, 11-25-23), Yards - 98 (Two Times, MR vs. Texas, 11-19-22), Touchdowns - 2 (Two Times, MR at Oklahoma State, 10-14-23)

Career Rushing Stats

Date	Opponent	No.	Yds.	TD	Avg.
9-17-22	at Houston	1	18	0	18.0
10-8-22	TCU	1	8	0	8.0
10-15-22	at Oklahoma	1	20	0	20.0
2022		3	46	0	15.3
9-8-23	Illinois	1	2	0	2.0
Career		4	48	0	12.0

Career Highs: Rushes - 2 (at Oklahoma, 11-7-20), Yards - 12 (at Oklahoma, 11-7-20)





LAWRENCE ARNOLD

Wide Receiver | 6'3" | 200 | 3L | Jr. DeSoto, Texas | DeSoto HS

Notables

Ranked 9th in Kansas Football history with 1,653 career receiving yards...Recorded a season-high 112 receiving yards and a touchdown at Iowa State (11-4-23)...Set career-highs with 8 receptions for 119 yards vs. Arkansas in the 2022 AutoZone Liberty Bowl.

Career Honors

2023: Honorable Mention All-Big 12...Preseason All-Big 12 Fourth Team (Athlon, Phil Steele), Earl Campbell Tyler Rose Award Watch List.

Bio

2023 (Jr.): Missouri State: Completed four catches for 77 including a team-best 52-yard reception...Illinois: Caught a team-high five receptions on five targets for 89 yards...at Nevada: Hauled in five catches for 46 yards...BYU: Produced 34 yards on four receptions...at Texas: Completed one catch on two targets for five yards in the contest... UCF: Caught the first touchdown of his 2023 season with a five-yard reception, his only catch of the afternoon. at Oklahoma State: Caught five passes for 68 yards, good for 13.6 yards per reception. Oklahoma: Caught three passes for a total of 79 yards, good for 26.3 yards per catch... at lowa State: Hauled in three passes for 112 yards and a touchdown in the win over the Cyclones...Texas Tech: Hauled in two passes for a total of 44 yards, good for 22 yards per catch...Kansas State: Hauled in two passes for 17 yards, also caught his third touchdown of the season... at Cincinnati: Totaled three receptions for 74 yards.

2023 Stats

Date	Opponent	No.	Yds.	TD	Avg.
9-1-22	Missouri State	4	77	0	19.3
9-8-23	Illinois	5	89	0	17.8
9-16-23	at Nevada	5	46	0	9.2
9-23-23	BYU	4	34	0	8.5
9-30-23	at Texas	1	5	0	5.0
10-7-23	UCF	1	5	1	5.0
10-14-23	at Oklahoma State	5	68	0	13.6
10-28-23	Oklahoma	3	79	0	26.3
11-4-23	at Iowa State	3	112	1	37.3
11-11-23	Texas Tech	2	44	0	22.0
11-18-23	Kansas State	2	17	1	8.5
11-25-23	at Cincinnati	3	74	0	24.7
2023		38	650	3	17.1
Career		115	1,727	10	
1F A					

Career Highs: Receptions - 8 (Two Times, MR vs. Arkansas, 12-28-22), Yards - 119 (vs. Arkansas, 12-28-22), Long - 60 (at Texas Tech, 11-12-22), Touchdowns - 2 (Two Times, MR at Oklahoma, 10-16-22)

2022 (R-Soph.): Tennessee Tech: Made the start for KU at wide receiver...Caught four catches for 56 yards on five targets...at West Virginia: Grabbed three catches for 30 yards against the Mountaineers...at Houston: Led the Jayhawks in receptions with three for 24 yards on five targets...Duke: Made four catches on four targets, good for a team-high 84 yards...Reeled in a TD reception in win over Duke...lowa State: Did not record any stats...TCU: Grabbed three catches on six targets for 41 yards... Recorded 24 yards after the catch...at Oklahoma: Recorded season-high 113 yards on five catches...Also reeled in two TDs against the Sooners...at Baylor: Logged 53 yards on three catches against the Bears...Oklahoma State: Caught two passes for 18 yards and a TD against the Cowboys...at Texas Tech: Brought in a game-high 110 yards on four catches for his second game of the season with



100+ receiving yards...Texas: Caught his only target for a 42-yard gain...at Kansas State: Finished with five catches for 26 yards vs the Wildcats...Arkansas: Logged six catches for 119 yards and 53 yards after the catch making this game the third time of the season with 100+ receiving yards.

2021 (R-Fr): Contributor for the Jayhawks that saw playing time in 11 out of 12 KU games, while starting 9 of those games...Recorded 27 catches for 316 yards and three touchdowns...good for an average of 11.7 yards per catch, with a long reception of 37 yards...South Dakota: Caught his first two career touchdowns in the season opener, including the game-winner for a total of three catches and two touchdowns...at Coastal Carolina: Saw playing time against the Chanticleers... Had one reception of 37 yards (season high reception) and longest of his career... at Duke: First start...Made eight catches, good for 68 yards...Texas Tech: Saw action against the Red Raiders... Made one catch for 16 yards, including a touchdown... Oklahoma: Compiled four catches for a season high of 73 yards...Oklahoma State: Saw action against the Cowboys...Recorded one catch for 14 yards...Kansas State: Grabbed three catches for 21 yards...at Texas: Started against the Longhorns...Made one catch for 14 yards and one solo tackle... West Virginia: Saw playing time... Recorded one catch for 14 yards.

2020 (Fr.): Played in the first four games of the season, earning a start at Baylor... Caught six passes for a total of 45 yards, good for an average of 7.5 yards per catch. Coastal Carolina: Made his Kansas debut in the Jayhawks' season opener... Caught two passes for 18 yards against the Chanticleers...at Baylor: Started his first-career game at wide receiver against the Bears...Had one catch for seven yards... Oklahoma State: Accumulated 20 yards against OSU on three receptions with a long catch of 11 yards...at West Virginia: Saw playing time against the Mountaineers, but did not record any stats.

High School: Rated as a three star recruit by Rivals.com, 247 Sports and ESPN...The No. 43 prospect out of the Lone Star State, according to the Dallas Morning News... Ranked as the No. 81 recruit in the state of Texas according to Rivals...Projected to be a Power-5 starter according to 247Sports.com...Among the top-100 high school recruits in the state of Texas, according to the Waco Tribune-Herald...In his senior season he recorded 53 receptions with 877 receiving yards, with 15 receiving touchdowns...Earned first-team all-district honors as a junior...Earned first-team all-district selection as a sophomore.

Personal: Son of Olinda Bates-Cain and Keenan Cain...Plans to major in business management...Chose Kansas over offers from Southern Miss, Cal, Northwestern, Kansas State and others.

Career Receiving Stats

Date	Opponent	No.	Yds.	TD	Avg.
9-12-20	Coastal Carolina	2	18	0	9.0
9-26-20	at Baylor	1	7	0	7.0
10-3-20	Oklahoma State	3	20	0	6.7
2020		6	45	0	7.5
9-3-21	South Dakota	3	33	2	11.0
9-10-21	at Coastal Carolina	1	37	0	37.0
9-25-21	at Duke	8	65	0	8.5
10-16-21	Texas Tech	1	16	1	16.0
10-23-21	Oklahoma	4	73	0	18.3
10-30-21	at Oklahoma State	1	14	0	14.0
11-6-21	Kansas State	3	21	0	7.0
11-13-21	at Texas	4	30	0	7.5
11-20-21	at TCU	1	14	0	14.0
2021		26	303	3	10.9
9-2-22	Tennessee Tech	4	56	0	14.0
9-10-22	at West Virginia	3	30	0	10.0
9-17-22	at Houston	3	24	0	8.0
9-24-22	Duke	4	84	1	21.0
10-8-22	TCU	4 3 5 3 2	41	0	13.7
10-15-22	at Oklahoma	5	113	2	22.6
10-22-22	at Baylor	3	53	0	17.7
11-5-22	Oklahoma State	2	18	1	9.0
11-12-22	at Texas Tech	4	110	0	27.5
11-19-22	Texas	1	42	0	42.0
11-26-22	at Kansas State	4	26	0	6.5
12-28-22	vs. Arkansas	8	119	0	14.9
2022		44	716	4	16.6
9-1-22	Missouri State	4	77	0	19.3
9-8-23	Illinois	5	89	0	17.8
9-16-23	at Nevada	5	46	0	9.2
9-23-23	BYU	4	34	0	8.5
9-30-23	at Texas	1	5	0	5.0
10-7-23	UCF	1	5	1	5.0
10-14-23	at Oklahoma State	5	68	0	13.6
10-28-23	Oklahoma	3	79	0	26.3
11-4-23	at Iowa State	3	112	1	37.3

11-11-23	Texas Tech	2	44	0	22.0
11-18-23	Kansas State	2	17	1	8.5
11-25-23	at Cincinnati	3	74	0	24.7
2023		38	650	3	17.1
Career		115	1,727	10	15.0

Career Highs: Receptions - 8 (Two Times, MR vs. Arkansas, 12-28-22), Yards - 119 (vs. Arkansas, 12-28-22), Long - 60 (at Texas Tech, 11-12-22), Touchdowns - 2 (Two Times, MR at Oklahoma, 10-16-22)



Bio

2023 (RS-Jr.): Missouri State: Produced a career-high two tackles for loss and a total of four tackles in the season opener...Illinois: Recorded two solo tackles and two assists totaling four tackles at safety...Also had one pass breakup...at Nevada: Totaled four total tackles for the third time this season along with a solo tackle for loss...Forced a fumble, totaling two in his Kansas career...BYU: Totaled one tackle, assisted...at Texas: Totaled three tackles (two solo, one assist)...UCF: Recorded three solo tackles throughout the game...at Oklahoma State: Totaled four tackles, including two solo tackles...Oklahoma: Recorded eight total tackles in the win over the Sooners, seven of those tackles were solo... at lowa State: Assisted on a tackle in the win over the Cyclones...Texas Tech: Totaled six tackles (all solo), including a tackle for loss in the contest...Kansas State: Recorded three tackles (all solo) in the contest....at Cincinnati: Tallied five tackles (one solo, four assist) in the regular season finale.

2022 (RS-Jr.): Tennessee Tech: Recorded two solo tackles in season-opener... at West Virginia: Compiled three tackles against the Mountaineers (two solo, one assisted)...at Houston: Recorded a tackle (solo) against the Cougars...Duke: Logged four tackles (three solo, one assisted) and a pass break-up in win over the Blue Devils...lowa State: Recorded four tackles (two solo, two assisted) in win over the Cyclones...Grabbed two tackles against the Horned Frogs (one solo, one assisted)...at Oklahoma: Compiled six tackles against the Sooners (three solo, three assisted)...at Baylor: Led both sides with 11 tackles (seven solo, four assisted) for his season high...Oklahoma State: Recorded two tackles (one solo, one assisted) against the Cowboys...at Texas Tech: Made a solo tackle against the Red Raiders... Texas: Logged six tackles (five solo, one assisted)...One TFL for two yards...at Kansas State: Had five total tackles (four solo, one assisted) vs the Wildcats...Also had half a TFL....Arkansas: Finished with five total tackles (two solo, three assisted) against the Razorbacks...He also forced a fumble late in the game.

2021 (R-So. at Purdue): Started all 13 games for the Boilers in the secondary... Finished the season with 75 total tackles (52 solo, 23 assists)...Also contributed 2.5 TFLs and 3 passes defended...Posted a season-high nine tackles at Ohio State, including five solo stops...Finished with eight tackles apiece against Notre Dame, Illinois, Iowa and Northwestern...Picked up a tackle-for-loss at UConn and at Notre Dame...Combined for a tackle-for-loss versus Wisconsin...Broke up one pass each against Oregon State, Iowa and Indiana.

2020 (R-Fr. at Purdue): Played in four games as a reserve safety...Finished with 14 tackles (13 solo) and three tackles-for-loss...Had a memorable performance at Illinois on Halloween, recording four tackles and forcing a fumble that led to a touchdown...Also forced a fumble against Northwestern...Earned Academic All-Big Ten honors.

2019 (Fr. at Purdue): Played in three games as a reserve, preserving redshirt status...Posted two tackles in the three games.

High School: Rated as a four-star defensive back by Rivals.com, 247 Sports and ESPN...Named 2018 Detroit Public Schools League Defensive Player of the Year... Earned All-Detroit Area as a senior...Named 2018 first-team Division 3-4 All-State by the Associated Press...Martin Luther King High School went 12-2 during Grant's senior year, capturing the Michigan Division 3 state championship...Teammates on the 2018 team with current Jayhawk linebacker Rich Miller.



Career Defensive Stats

Date	Opponent	UA-At-TT	TFL	Sack	Int.	PD	FF/R
9-2-22	Tennessee Tech	2-0-2	0-0	0-0	0	0	0/0
9-10-22	at West Virginia	2-1-3	0-0	0-0	0	0	0/0
9-17-22	at Houston	1-0-1	0-0	0-0	0	0	0/0
9-24-22	Duke	3-1-4	0-0	0-0	0	1	0/0
10-1-22	Iowa State	2-2-4	0-0	0-0	0	0	0/0
10-8-22	TCU	1-1-2	0-0	0-0	0	0	0/0
10-15-22	at Oklahoma	3-3-6	0-0	0-0	0	0	0/0
10-22-22	at Baylor	7-4-11	0-0	0-0	0	0	0/0
11-5-22	Oklahoma State	1-1-2	0-0	0-0	0	0	0/0
11-12-22	at Texas Tech	1-0-1	0-0	0-0	0	0	0/0
11-19-22	Texas	5-1-6	1.0-2	0-0	0	0	0/0
11-26-22	at Kansas State	4-1-5	0.5-0	0-0	0	0	0/0
12-28-22	vs. Arkansas	2-3-5	0.5-0	0-0	0	0	1/0
2022		34-18-52	2.0-2	0-0	0	1	1/0
9-1-23	Missouri State	3-1-4	2.0-2	0-0	0	0	0/0
9-8-23	Illinois	2-2-4	0-0	0-0	0	1	0/0
9-16-23	at Nevada	1-3-4	1.0-1	0-0	0	0	1/0
9-23-23	BYU	0-1-1	0-0	0-0	0	0	0/0
9-30-23	at Texas	2-1-3	0-0	0-0	0	0	0/0
10-7-23	UCF	3-0-3	0-0	0-0	0	0	0/0
10-14-23	at Oklahoma State	2-2-4	0-0	0-0	0	0	0/0
10-28-23	Oklahoma	7-1-8	0-0	0-0	0	0	0/0
11-4-23	at Iowa State	0-1-1	0-0	0-0	0	0	0/0
11-11-23	Texas Tech	6-0-6	1.0-2	0-0	0	0	0/0
11-18-23	Kansas State	3-0-3	0-0	0-0	0	0	0/0
11-25-23	at Cincinnati	1-4-5	0-0	0-0	0	0	0/0
2023		30-16-46	4.0-5	0-0	0	1	1/0
Career	her Tackles 11 (at Da	64-34-98	6.0-6	0-0	0	2 1.(T)	2/0

Career Highs: Tackles - 11 (at Baylor, 10-22-22), Forced Fumbles - 1 (Two Times, MR at Nevada, 9-16-23), Tackles for loss - 2.0 (vs. Missouri State, 9-1-22), Pass Deflections - 1 (Two Times, MR vs. Illinois, 9-8-23)



Bio

2023 (Jr.): Illinois: Produced four solo tackles on the week two win...at Nevada: Recorded a pass deflection and a solo tackle...BYU: Produced a season-high six total tackles, five solo...Matched his career-high with 0.5 tackles for loss...at Texas: Totaled a team-best and career-high 13 tackles (nine solo, four assisted)... Produced his first solo tackle for loss...UCF: Recorded two solo tackles in the game. at Oklahoma State: Recorded five tackles, all of which being solo... Oklahoma: Recorded seven total tackles in the contest, six of which being solo... at lowa State: Tallied three tackles, two of which being solo in the win over the Cyclones... Texas Tech: Totaled three tackles (two solo) in the contest... Also recorded an interception and two pass breakups... Kansas State: Recorded four tackles (all solo) in the contest...at Cincinnati: Tallied two assist tackles.

2022 (Soph.): Tennessee Tech: Made the start safety to open the season... Contributed to the Jayhawks win with a tackle...at West Virginia: Recorded three tackles (solo) in win over the Mountaineers...at Houston: Recorded a tackle (solo) for the Jayhawks at safety...Duke: Contributed in the Jayhawks win over the Blue Devils by recording five tackles (solo)...Returned two punts for a total of 20 yards (long of 16)...lowa State: Recorded three tackles (solo) and a pass breakup in win over the Cyclones...TCU: Intercepted a pass against the Horned Frogs...Compiled five tackles (two solo, three assisted)...Assisted on a sack for a loss of a vard...at Oklahoma: Recorded season-high seven tackles against the Sooners (three solo, four assisted)...at Baylor: Recorded three solo tackles and a pass break-up against the Bears...Oklahoma State: Started at safety for the Jayhawks...at Texas Tech: Broke-up one pass attempt and recorded three solo tackles...Texas: Recorded six solo tackles against the Longhorns...Forced a fumble for his first of the season...at Kansas State: Finished with four tackles, all being solo vs the Wildcats...Arkansas: Had an interception...Finished with eight total tackles (four solo, four assisted) against the Razorbacks.

2021 (Fr): Freshman safety played in all 12 games for the Jayhawks...Finished the season with 26 tackles (22 solo and four assisted)...Along with one interception, two pass break-ups, and one forced fumble...South Dakota: Contributed in the Jayhawks win over the Coyotes by recording two solo tackles and one pass deflection...at Coastal Carolina: Saw playing time...Did not record any stats...Baylor:

Recorded a season high of five tackles (four solo and one assisted)...at Duke: Received first career start...Made three tackles at safety (two solo and one assisted) against the Blue Devils...at lowa State: recorded one tackle against the Cyclones... Texas Tech: Saw playing time against the Red Raiders ...Tallied a pair of tackles (two assisted)...Oklahoma: Made two tackles (one solo, one assisted)...at Oklahoma State: Contributed an assisted tackle against the Cowboys and a pass deflection... Kansas State: Recorded four tackles (solo) in the Sunflower Showdown and one interception...at Texas: Saw playing time...Had third 4+ tackle (solo) game of the season in the Jayhawks overtime win against the Longhorns and an interception... at TCU: Saw playing time and tallied two tackles (solo)...WVU: Saw playing time... Did not record any stats.

High School: A 247 Sports and Rivals three-star recruit...Coached by Bobby Acosta at IMG Academy...IMG ranked No. 1 in the MaxPreps High School Football Rankings after posting a perfect 8-0 record in 2020...Posted 37 tackles, two tackles-for-loss, four interceptions, five passes defended and two forced fumbles in six games as a senior...In 13 games as a sophomore at Savannah Christian HS in 2018, collected 89 tackles in 13 games with 10 interceptions and two forced fumbles...Picked off two passes as a freshman.

Personal: Son of Omar Burroughs and Tiffany Barnard...Step son of Kris Burroughs... Also drew interest from Georgia Tech, Tennessee, Coastal Carolina and others.

Career Defensive Stats

	lelisive Stats						/-
Date	Opponent	UA-At-TT		Sack	Int.		FF/R
9-3-21	South Dakota	2-0-2	0-0	0-0	0	.1	0/0
9-18-21	Baylor	4-1-5	0-0	0-0	0	0	1/0
9-25-21	at Duke	2-1-3	0-0	0-0	0	0	0/0
10-2-21	at Iowa State	1-0-1	0-0	0-0	0	0	0/0
10-16-21	Texas Tech	2-0-2	0-0	0-0	0	0	0/0
10-23-21	Oklahoma	1-1-2	0-0	0-0	0	0	0/0
10-30-21	at Oklahoma State	0-1-1	0-0	0-0	0	0	0/0
11-6-21	Kansas State	4-0-4	0-0	0-0	0	1	0/0
11-13-21	at Texas	4-0-4	0-0	0-0	1	0	0/0
11-20-21	at TCU	2-0-2	0-0	0-0	0	0	0/0
2021		22-4-26	0-0	0-0	1	2	1/0
9-2-22	Tennessee Tech	1-0-1	0-0	0-0	0	0	0/0
9-10-22	at West Virginia	3-0-3	0-0	0-0	0	0	0/0
9-17-22	at Houston	1-0-1	0-0	0-0	0	0	0/0
9-24-22	Duke	5-0-5	0-0	0-0	0	0	0/0
10-1-22	Iowa State	3-0-3	0-0	0-0	0	1	0/0
10-8-22	TCU	2-3-5	0.5-1	0-0	1	1	0/0
10-15-22	at Oklahoma	3-3-6	0-0	0-0	0	0	0/0
10-22-22	at Baylor	3-0-3	0-0	0-0	0	1	0/0
11-12-22	at Texas Tech	3-0-3	0-0	0-0	0	1	0/0
11-19-22	Texas	6-0-6	0-0	0-0	0	0	1/0
11-26-22	at Kansas State	4-0-4	0-0	0-0	0	0	0/0
12-28-22	vs. Arkansas	4-4-8	0-0	0-0	1	1	0/0
2022		38-11-49	0.5-1	0-0	2	5	1/0
9-8-23	Illinois	4-0-4	0-0	0-0	0	0	0/0
9-16-23	at Nevada	1-0-1	0-0	0-0	0	1	0/0
9-23-23	BYU	5-1-6	0.5-1	0-0	0	1	0/0
9-30-23	at Texas	9-4-13	1.0-2	0-0	0	0	0/0
10-7-23	UCF	2-0-2	0-0	0-0	0	0	0/0
10-14-23	at Oklahoma State	5-0-5	0-0	0-0	0	0	0/0
10-28-23	Oklahoma	6-1-7	0-0	0-0	0	0	0/0
11-4-23	at Iowa State	2-1-3	0-0	0-0	0	0	0/0
11-11-23	Texas Tech	2-1-3	0-0	0-0	1	2	0/0
11-18-23	Kansas State	4-0-4	0-0	0-0	0	0	0/0
11-25-23	at Cincinnati	0-2-2	0-0	0-0	0	0	0/0
2023		40-10-50		0-0	1	4	0/0
Career		100-25-125		0-0	4	12	2/0
	s: Tackles - 13 (at Te						

Career Highs: Tackles - 13 (at Texas, 9-30-23), Forced Fumbles - 1 (Two Times, MR vs. Texas, 11-19-22), Pass deflections - 1 (10 times, MR vs. BYU, 9-23-23), Interceptions - 1 (Four Times, MR vs. Texas Tech, 11-11-23)





Notables

First Kansas defensive back to earn All-Big First Team honors in consecutive seasons since Aqib Talib in 2006-07...Has scored four career touchdowns: two interception returns, one fumble return and one blocked field goal return...Tied for 10th in Kansas Football history with eight career interceptions.

Career Honors

2023: All-Big 12 First Team...Big 12 Defensive Player of the Week (Sept. 25)...Preseason All-Big 12 First Team (Big 12, Phil Steele), Bronko Nagurski Trophy Watch List, Lott IMPACT Preseason Watch List, Preseason All-Big 12 First Team (Athlon), Chuck Bednarik Award Watch List, Jim Thorpe Award Preseason Watch List...**2022**: All-Big 12 First Team (Coaches), All-Big 12 Second Team (AP)

Bio

2023 (Jr.): Missouri State: Caught his first interception of 2023 in the season opener...Logged two solo tackles including a tackle for a loss of five...Illinois: Recorded three tackles and a pass breakup in the week two win...BYU: Forced a fumble on a massive hit, recovered the fumble and returned it for a touchdown in the first quarter... Also recorded another interception for his second of the season...Recorded an 11-yard tackle for loss, his second tackle for loss of his career...Totaled three tackles, all solo...at Texas: Produced five total tackle, solo...UCF: Totaled seven tackles in the game, all solo. at Oklahoma State: Recorded one solo tackle and a deflection... at lowa State: Recorded two solo tackles for loss in the contest... Texas Tech: Tallied three tackles solo) in the contest... Kansas State: Recorded a solo tackle in the contest... Also recorded two pass breakups... at Cincinnati: Secured his third interception of the season, a one-handed highlight reel catch that reached No. 2 on ESPN's Top 10 Plays...Added three tackles and one pass breakup.

2023 Stats

Career		76-10-86	5.5-19	0-0	8	15	1/2
2023		28-2-30	4.0-18	0-0	3	5	1/1
11-25-23	at Cincinnati	2-1-3	0-0	0-0	1	1	0/0
11-18-23	Kansas State	1-0-1	0-0	0-0	0	2	0/0
11-11-23	Texas Tech	3-0-3	0-0	0-0	0	0	0/0
11-4-23	at Iowa State	2-0-2	2.0-2	0-0	0	0	0/0
10-14-23	at Oklahoma State	1-0-1	0-0	0-0	0	1	0/0
10-7-23	UCF	7-0-7	0-0	0-0	0	0	0/0
9-30-23	at Texas	5-0-5	0-0	0-0	0	0	0/0
9-23-23	BYU	3-0-3	1.0-11	0-0	1	0	1/1
9-8-23	Illinois	2-1-3	0-0	0-0	0	1	0/0
9-1-23	Missouri State	2-0-2	1.0-5	0-0	1	0	0/0
Date	Opponent	UA-At-TTd	TFL	Sack	Int.	PD	FF/R

Career Highs: Tackles - 7 (vs. UCF, 10-7-23), Tackles for loss - 2 (at lowa State, 11-4-23), Interceptions - 1 (Eight Times, MR at Cincinnati, 11-25-23), Pass Deflections - 3 (at Texas Tech, 11-12-22)

2022 (Soph.): Tennessee Tech: Started on defense for Kansas at cornerback...Recovered a blocked kick for a touchdown...at West Virginia: Sealed the win for Kansas with an interception in OT...Recorded four tackles (three solo, one assisted) and a pass breakup...Named Big 12 Defensive Player of the Week...at Houston: Recorded three tackles (solo) in win over the Cougars...Duke: Secured four tackles (solo) in win over the Blue Devils...lowa State: Logged six tackles (five solo, one assisted)...Grabbed his second interception of the season against the Cyclones...Also broke up a pass...TCU: Recorded a solo tackle and broke up a pass against the Horned Frogs...at Oklahoma: Compiled four tackles (three solo, one assisted)...at Baylor: Did not play...Oklahoma State: Logged six tackles (four solo, two assisted)...Grabbed an interception early in the first quarter against the Cowboys...Broke-up two pass attempts...at Texas Tech: Made three solo tackles and broke-up three pass attempts against the Red Raiders...Texas: Made one solo tackle...at Kansas State: Recorded one tackle, being a solo tackle...Arkansas: Finished with four total tackles (three solo, one assisted)...Also had a fumble recovery and a pass breakup in the Liberty Bowl vs the Razorbacks.



2021 (Fr): Saw playing time in 11 out of 12 KU games as a true freshman, while starting seven of those games...Made his first career start against Baylor... Contributed 21 total tackles to the Jayhawks' defensive efforts (19 solo and two assisted)...recorded a career high five tackles against TCU...Had 1.0 TFL (for one yard)...On pass defense, the freshman cornerback registered one quarterback hurry, as well as two interceptions, with a total return of 31 yards, on the year, including an interception return for a touchdown in the team's win over Texas...South Dakota: Saw playing time vs. the Coyotes...Did not record any stats...at Coastal Carolina: Recorded two solo tackles against the Chanticleers...Baylor: Made his first career start, rallied three solo tackles against the Bears...Duke: Saw action on defense... Did not record any stats...at Iowa State: Made a career high five tackles (solo)... Texas Tech: Secured four tackles (three solo and one assisted)...Oklahoma: Made fifth consecutive start...one tackle (solo) against the Sooners...Kansas State: Saw playing time against the Wildcats, recording one (solo) tackle...at Texas: Started and made four tackles (three solo and one assisted) in the overtime win against the Longhorns...at TCU: Saw playing time vs. the Horned Frogs...recorded one tackle (solo)...West Virginia: Started...Did not record any stats.

High School: Rated a three star recruit and the No. 28 recruit in the state of Alabama by Rivals...Coached by head coach Clinton Smith at Hillcrest HS...Selected to play in the 2019 Mississippi-Alabama All-Star game...Earned All-State First Team honors in 2018 and All-State Second Team honors in 2017...Helped lead the Jaguars to the 2017 Alabama Class 3A state championship...Had a four touchdown game in 2018, scoring on a reception, a fumble recovery, a kickoff return and an interception return...Recorded 38 tackles, including seven tackles for loss during his junior season, while forcing eight interceptions, five of which were returned for touchdowns Also lettered in basketball, baseball and track & field...Picked up all-region honors in basketball in 2018...Named to the 2018 All-Defensive Team in basketball.

Career Defensive Stats

Date	Opponent	UA-At-TTd	TFL	Sack	Int.	PD	FF/R
9-10-21	at Coastal Carolina	2-0-2	0-0	0-0	0	0	0/0
9-18-21	Baylor	3-1-4	0-0	0-0	0	0	0/0
10-2-21	at Iowa State	5-0-5	1.0-0	0-0	0	0	0/0
10-16-21	Texas Tech	3-1-4	0-0	0-0	0	0	0/0
10-23-21	Oklahoma	1-0-1	0-0	0-0	0	0	0/0
11-6-21	Kansas State	1-0-1	0-0	0-0	0	0	0/0
11-13-21	at Texas	3-1-4	0-0	0-0	1	1	0/0
11-20-21	at TCU	1-0-1	0-0	0-0	1	0	0/0
2021		19-3-22	1.0-0	0-0	2	1	0/0
9-10-22	at West Virginia	3-1-4	0-0	0-0	1	1	0/0
9-17-22	at Houston	3-0-3	0-0	0-0	0	0	0/0
9-24-22	Duke	4-0-4	0-0	0-0	0	0	0/0
10-1-22	Iowa State	5-1-6	0-0	0-0	1	1	0/0
10-8-22	TCU	1-0-1	0-0	0-0	0	1	0/0
10-15-22	at Oklahoma	3-1-4	0-0	0-0	0	0	0/0
11-5-22	Oklahoma State	4-2-6	0.5-1	0-0	1	2	0/0
11-12-22	at Texas Tech	3-0-3	0-0	0-0	0	3	0/0
11-19-22	Texas	1-0-1	0-0	0-0	0	0	0/0
11-26-22	at Kansas State	1-0-1	0-0	0-0	0	0	0/0
12-18-22	vs. Arkansas	3-1-4	0-0	0-0	0	1	0/1
2022		32-6-38	0.5-1	0-0	3	9	0/1
9-1-23	Missouri State	2-0-2	1.0-5	0-0	1	0	0/0
9-8-23	Illinois	2-1-3	0-0	0-0	0	1	0/0
9-23-23	BYU	3-0-3	1.0-11	0-0	1	0	1/1
9-30-23	at Texas	5-0-5	0-0	0-0	0	0	0/0
10-7-23	UCF	7-0-7	0-0	0-0	0	0	0/0
10-14-23		1-0-1	0-0	0-0	0	1	0/0
11-4-23	at Iowa State	2-0-2	2.0-2	0-0	0	0	0/0
11-11-23	Texas Tech	3-0-3	0-0	0-0	0	0	0/0
11-18-23	Kansas State	1-0-1	0-0	0-0	0	2	0/0
11-25-23	at Cincinnati	2-1-3	0-0	0-0	1	1	0/0
2023		28-2-30	4.0-18	0-0	3	5	1/1
Career		76-10-86	5.5-19	0-0	8	15	1/2

Career Highs: Tackles - 7 (vs. UCF, 10-7-23), Tackles for loss - 2 (at lowa State, 11-4-23), Interceptions - 1 (Eight Times, MR at Cincinnati, 11-25-23), Pass Deflections - 3 (at Texas Tech, 11-12-22)



Bio

2023 (R-So.): Illinois: Converted two catches on three targets for 15 yards... at Nevada: Recorded one catch for six yards... at Texas: Caught a career-long 15 yard reception for his only catch in the game... at lowa State: Caught one pass for a total of 21 yards in the win over the Cyclones... Texas Tech: Caught one pass for four yards in the contest

2022 (R-So.): Duke: Did not record any stats...lowa State: Caught a pass on one target for 11 yards in win over the Cyclones...TCU: Did not record any stats...at Oklahoma: Did not record any stats...at Baylor: Did not record any stats...Arkansas: Caught his only target for a 10 yard TD.

2021 (R-Fr. at Minnesota): Appeared in two games for the Golden Gophers...Made his debut at Colorado and also played at Northwestern...Earned Academic All-Big Ten honors.

2020 (Fr. at Minnesota): Redshirted and did not appear in a game.

High School: Rated as a three-star recruit by Rivals.com and 247 Sports...Was ranked as No. 51 recruit in the state of Florida and the 63rd best receiver in the country by 247 Sports...Prepped at American Heritage High School...As a senior, posted 36 catches for 595 yards and 12 touchdowns in 10 games...Finished his junior season with 602 yards and five touchdowns...Played for former NFL cornerback Patrick Surtain at American Heritage.

Career Receiving Stats

Date	Opponent	No.	Yds.	TD	Avg.
10-1-22	Iowa State	1	11	0	11.0
12-28-22	vs. Arkansas	1	10	1	10.0
2022		2	21	1	10.5
9-8-23	Illinois	2	15	0	7.5
9-16-23	at Nevada	1	6	0	6.0
9-30-23	at Texas	1	15	0	15.0
11-4-23	at Iowa State	1	21	0	21.0
11-11-23	Texas Tech	1	4	0	4.0
2023		6	61	0	10.2
Career		8	82	1	10.3

Career Highs: Receptions - 2 (vs. Illinois, 9-8-23), Yards - 21 (at Iowa State, 11-4-23), Touchdowns - 1 (vs. Arkansas, 12-28-22), Long - 21 (at Iowa State, 11-4-23)





Notables

Only player in Kansas Football history to record a pick-six in back-to-back games (vs. Oklahoma, 10-28-23; at lowa State (11-4-23)...Has tied the school record for single-season and career interceptions returned for a touchdown with two...Sits just outside the Top 10 in Kansas Football history with seven career interceptions.

Career Honors

2023: Named All-America Third Team by College Football Network...All-Big 12 Honorable Mention...**2021**: Academic All-Big 12 Football First Team.

Bio

2023 (Jr.): Missouri State: Recorded two solo tackles in the season opening win...Illinois: Caught the first interception of his 2023 campaign and recorded three total tackles...at Nevada: Broke up two passes and recorded his second-career tackle for loss...Totaled six tackles...BYU: Produced a career-high three pass deflections...Recorded one solo tackle...at Texas: Logged six total tackles, all solo...Tackled the runner behind the line for his second tackle for loss of the season...Produced one pass breakup...UCF: Totaled three tackles in the contest, all solo. at Oklahoma State: Tallied seven tackles (five solo), and recorded a pass deflection... Oklahoma: Returned an interception for a touchdown in the win over the Sooners... Also recorded an assisted tackle... at lowa State: Totaled three tackles, one solo in the contest... Also returned an interception for a touchdown... Texas Tech: Tallied eight tackles, all of which were solo including a sack for a loss of seven yards... Kansas State: Earned a solo tackle and his fourth interception of the season in the contest...

2023 Stats

Opponent	UA-At-TT	TFL	Sack	Int.	PD	FF/R
Missouri State	2-0-2	0-0	0-0	0	0	0/0
Illinois	2-1-3	0-0	0-0	1	1	0/0
at Nevada	5-1-6	1.0-2	0-0	0	2	0/0
BYU	1-0-1	0-0	0-0	0	3	0/0
at Texas	6-0-6	1.0-4	0-0	0	1	0/0
UCF	3-0-3	0-0	0-0	0	0	0/0
at Oklahoma State	5-2-7	0-0	0-0	0	1	0/0
Oklahoma	0-1-1	0-0	0-0	1	0	0/0
at Iowa State	1-2-3	0-0	0-0	1	0	0/0
Texas Tech	8-0-8	1.0-7	1.0-7	0	0	0/0
Kansas State	1-0-1	0-0	0-0	1	0	0/0
at Cincinnati	1-2-3	0-0	0-0	0	1	0/0
	35-9-44	3.0-13	1.0-7	4	11	0/0
	98-26-124	4.0-15	1.0-7	7	16	1/1
	Missouri State Illinois at Nevada BYU at Texas UCF at Oklahoma State Oklahoma at Iowa State Texas Tech Kansas State	Missouri State 2-0-2 Illinois 2-1-3 at Nevada 5-1-6 BYU 1-0-1 at Texas 6-0-6 UCF 3-0-3 at Oklahoma State 5-2-7 Oklahoma 0-1-1 at Iowa State 1-2-3 Texas Tech 8-0-8 Kansas State 1-0-1 at Cincinnati 1-2-3 35-9-44	Missouri State 2-0-2 0-0 Illinois 2-1-3 0-0 at Nevada 5-1-6 1.0-2 BYU 1-0-1 0-0 at Texas 6-0-6 1.0-4 UCF 3-0-3 0-0 at Oklahoma State 5-2-7 0-0 Oklahoma 0-1-1 0-0 at Iowa State 1-2-3 0-0 Texas Tech 8-0-8 1.0-7 Kansas State 1-0-1 0-0 at Cincinnati 1-2-3 0-0 35-9-44 3.0-13	Missouri State 2-0-2 0-0 0-0 Illinois 2-1-3 0-0 0-0 at Nevada 5-1-6 1.0-2 0-0 BYU 1-0-1 0-0 0-0 at Texas 6-0-6 1.0-4 0-0 UCF 3-0-3 0-0 0-0 at Oklahoma State 5-2-7 0-0 0-0 Oklahoma 0-1-1 0-0 0-0 at Iowa State 1-2-3 0-0 0-0 Texas Tech 8-0-8 1.0-7 1.0-7 Kansas State 1-0-1 0-0 0-0 at Cincinnati 1-2-3 0-0 0-0	Missouri State 2-0-2 0-0 0-0 0 Illinois 2-1-3 0-0 0-0 1 at Nevada 5-1-6 1.0-2 0-0 0 BYU 1-0-1 0-0 0-0 0 at Texas 6-0-6 1.0-4 0-0 0 UCF 3-0-3 0-0 0-0 0 at Oklahoma State 5-2-7 0-0 0-0 0 Oklahoma 0-1-1 0-0 0-0 1 at Iowa State 1-2-3 0-0 0-0 1 Texas Tech 8-0-8 1.0-7 1.0-7 0 Kansas State 1-0-1 0-0 0-0 1 at Cincinnati 1-2-3 0-0 0-0 0 35-9-44 3.0-13 1.0-7 4	Missouri State 2-0-2 0-0 0-0 0 0 Illinois 2-1-3 0-0 0-0 1 1 at Nevada 5-1-6 1.0-2 0-0 0 2 BYU 1-0-1 0-0 0-0 0 3 at Texas 6-0-6 1.0-4 0-0 0 1 UCF 3-0-3 0-0 0-0 0 0 at Oklahoma State 5-2-7 0-0 0-0 0 1 Oklahoma 0-1-1 0-0 0-0 1 0 at lowa State 1-2-3 0-0 0-0 1 0 Texas Tech 8-0-8 1.0-7 1.0-7 0 0 Kansas State 1-0-1 0-0 0-0 0 1 0 at Cincinnati 1-2-3 0-0 0-0 0 1 0

Career Highs: Tackles - 9 (vs. Duke, 9-24-22), Interceptions - 1 (Seven Times, MR vs. Kansas State, 11-18-23), Forced Fumbles - 1 (Texas Tech, 10-16-21), Tackles for loss - 1 (Two Times, MR at Nevada, 9-16-23), Pass Deflections - 3 (vs. BYU, 9-23-23), Sacks - 1 (vs. Texas Tech, 11-11-23)

2022 (Rs-Soph.): Tennessee Tech: Made the start at cornerback for the Jayhawks...Recorded a tackle and pass break-up...at West Virginia: Registered four tackles (solo) in Jayhawks win...at Houston: Compiled three tackles (solo) at cornerback for the Jayhawks...Duke: Led the Jayhawks in tackles with nine (eight solo, one assisted) against the Blue Devils...Broke-up two pass attempts and recorded a tackle-for-loss of two yards...lowa State: Logged a team-high seven tackles (five solo, two assisted) in win over the Cyclones...TCU: Recorded three tackles against the Horned Frogs (one solo, two assisted)...at Oklahoma: Grabbed seven tackles (three solo, four assisted) and two pass breakups against the Sooners...at Baylor: Intercepted his first pass of the season...Made four tackles (three solo, one assisted)...Oklahoma State: Recorded three tackles (solo) and an interception for 13 yards against the Cowboys...at Texas Tech: Recorded five tackles (three solo, two assisted)...Texas: Made two tackles against the Longhorns (one solo, one assisted)... at Kansas State: Recorded two tackles, both being solo...Arkansas: Finished with four tackles and one pass breakup in the Liberty Bowl vs the Razorbacks.



2021 (RS-Fr.): Started on defense for the Jayhawks in eight games, while playing in all 12 on the year...Had 24 total tackles (21 solo and three assisted)...Made a career high and season high 65-yard interception return against Duke.

2020 (Fr.): Saw playing time in a third of the team's nine games as a true freshman... Tallied a pair of tackles on defense in those three games, one each of the solo and assisted variety. Oklahoma State: Made his Jayhawk debut and registered a solo tackle against the Cowboys for the first stat of his collegiate career...at Kansas State: Saw playing time in the Dillons Sunflower Showdown without recording any statistics...at Oklahoma: Assisted on a tackle against the Sooners to bring his total tackles on the season to two.

High School: Rated a three star prospect by ESPN...Coached by head coach Scott Wilson at Mainland HS...Collected 46 total tackles and five interceptions as a senior...Registered 110 return yards on his five picks...Also tallied five pass breakups in 2019.

Personal: Son of Chenette Lord and Meiko Dotson...Brother, Meiko Dotson Jr., played at Garden City CC and is currently on the team at Florida Atlantic where he led the FBS in interceptions in 2019 with nine...Undecided on a major.

Career Defensive Stats

10-3-20 Oklahoma State 1-0-1 0-0 0-0 0 0 11-7-20 Oklahoma 0-1-1 0-0 0-0 0	0/0 00 0/0
11-7-20 Oklahoma 0-1-1 0-0 0-0 0	
	Ω/Ω
2020 1-1-2 0-0 0-0 0	
9-3-21 South Dakota 1-0-1 0-0 0-0 0	0/0
9-10-21 at Coastal Carolina 1-0-1 0-0 0-0 0	0/0
9-18-21 Baylor 3-0-3 0-0 0-0 0	0/1
9-25-21 at Duke 3-1-4 0-0 0-0 1 0	0/0
10-2-21 at Iowa State 2-0-2 0-0 0-0 0	0/0
10-16-21 Texas Tech 2-1-3 0-0 0-0 0 1	1/0
10-23-21 Oklahoma 2-0-2 0-0 0-0 0	0/0
10-30-21 at Oklahoma State 2-0-2	0/0
11-6-21 Kansas State 2-0-2 0-0 0-0 0	0/0
11-13-21 at Texas 1-0-1 0-0 0-0 0	0/0
2021 20-2-22 0-0 0-0 1 1	1/1
9-2-22 Tennessee Tech 1-0-1 0-0 0-0 1	0/0
9-10-22 at West Virginia 4-0-4 0-0 0-0 0	0/0
9-17-22 at Houston 3-0-3 0-0 0-0 0	0/0
9-24-22 Duke 8-1-9 1.0-2 0-0 0 2	0/0
10-1-22 Iowa State 5-2-7 0-0 0-0 0	0/0
10-8-22 TCU 1-2-3 0-0 0-0 0	0/0
10-15-22 at Oklahoma 3-4-7 0-0 0-0 2	0/0
10-22-22 at Baylor 3-1-4 0-0 0-0 1 0 11-5-22 Oklahoma State 3-0-3 0-0 0-0 1 0	0/0
	0/0
11-12-22 at Texas Tech 3-2-5 0-0 0-0 0	0/0
11-19-22 Texas 1-1-2 0-0 0-0 0	0/0
11-26-22 at Kansas State 2-0-2 0-0 0-0 0	0/0
12-28-22 vs. Arkansas 4-0-4 0-0 0-0 1	0/0
2022 41-13-54 1.0-2 0-0 2 6	0/0
9-1-23 Missouri State 2-0-2 0-0 0-0 0	0/0
9-8-23 Illinois 2-1-3 0-0 0-0 1 1	0/0
9-16-23 at Nevada 5-1-6 1.0-2 0-0 0 2 9-23-23 BYU 1-0-1 0-0 0-0 0 3	0/0
9-23-23 BYU 1-0-1 0-0 0-0 3	0/0
9-30-23 at Texas 6-0-6 1.0-4 0-0 0 1	0/0
10-7-23 UCF 3-0-3 0-0 0-0 0	0/0
10-14-23 at Oklahoma State 5-2-7 0-0 0-0 0 1	0/0
10-28-23 Oklahoma 0-1-1 0-0 0-0 1 0 11-4-23 at lowa State 1-2-3 0-0 0-0 1 0	0/0
	0/0
11-11-23 Texas Tech 8-0-8 1.0-7 1.0-7 0 0	0/0
11-18-23 Kansas State 1-0-1 0-0 0-0 1 0	0/0
11-25-23 at Cincinnati 1-2-3 0-0 0-0 1	0/0
2023 35-9-44 3.0-13 1.0-7 4 11	0/0
Career 98-26-124 4.0-15 1.0-7 7 16	1/1

Career Highs: Tackles - 9 (vs. Duke, 9-24-22), Interceptions - 1 (Seven Times, MR vs. Kansas State, 11-18-23), Forced Fumbles - 1 (Texas Tech, 10-16-21), Tackles for loss - 1 (Two Times, MR at Nevada, 9-16-23), Pass Deflections - 3 (vs. BYU, 9-23-23), Sacks - 1 (vs. Texas Tech, 11-11-23)



Bic

2023 (Jr.): Missouri State: Assisted on a tackle for loss and logged three total tackles in season-opener...at Nevada: Produced three total tackles in the week three win...at Texas: Logged one solo and one assisted tackle for two total...UCF: Matched his career-high and set a new season-high with eight total tackles (seven solo) in the game...Broke his career-high with 1.5 tackles for loss...Matches his career-high with one sack for a loss of eight... Oklahoma: Totaled seven tackles, six of which being solo in the win over the Sooners... at lowa State: Recorded one solo tackle in the win over the Cyclones... Texas Tech: Tallied five total tackles (four solo) in the contest... Kansas State: Recorded a solo tackle in the contest...

2022 (Jr.): Tennessee Tech: Recorded three solo tackles, one for a loss of two yards in season-opener...at West Virginia: Logged three assisted tackles against the Mountaineers, one for a loss of three yards...at Houston: Made three tackles (two solo, one assisted) in win over the Cougars...Tallied a sack (solo) for a loss of three yards...Duke: Did not record any stats...Iowa State: Recorded three tackles (two solo, one assisted)...Sacked the Cyclones once for a loss of 10 yards...TCU: Made three tackles (one solo, two assisted)...at Oklahoma: Recorded six tackles against the Sooners (three solo, three assisted)...at Baylor: Made three tackles (one solo, two assisted)...Oklahoma State: Made a solo tackle...at Texas Tech: Recorded eight tackles (seven solo, one assisted)...Made a TFL for three yards...Texas: Compiled four tackles (three solo, one assisted)...Broke-up a pass attempt...at Kansas State: Finished with two tackles, both being solo...Also had a sack vs the Wildcats... Arkansas: Finished with seven total tackles (two solo, five assisted)

2021 (So): Saw playing time in all 12 of KU's games as a sophomore...Started the first four games for the Jayhawks...Tallied 31 tackles (14 solo, 17 assisted)...South Dakota: Made two tackles (solo)...at Coastal Carolina: Posted four tackles (two solo, two assisted)...Baylor: Recorded three tackles (two solo, one assisted) against the Bears...at Duke: Made season high six tackles (two solo, four assisted)...at lowa State: Saw playing time...Did not record any stats...Texas Tech: Saw action against the Red Raiders making four tackles (one solo, three assisted)...Oklahoma: Collected two tackles (two assisted)...at Oklahoma State: Contributed four tackles (two solo, two assisted) against the Cowboys...Kansas State: Made one solo tackle... at Texas: Saw action...Did not record any stats...at TCU: Tallied four tackles (two solo, two assisted) against the Horned Frogs...West Virginia: Made one assisted

2020 (Fr.): Played in the final five games of the season with one start at Texas Tech...Collected five total tackles in his playing time, three of the solo variety and two assisted. at Kansas State: Made his Jayhawk debut in Manhattan during the Dillons Sunflower Showdown...lowa State: Recorded his first-career tackle (a solo) against the Cyclones...at Oklahoma: Played in his third-straight game against the Sooners, assisting on one tackle...TCU: Set career highs in both solo tackles and total tackles with two...at Texas Tech: Earned his first start of the season in Lubbock, at the LB position...One of 11 true freshmen who have now started a game throughout the season for KU...Assisted on one tackle before having to leave the game early due to injury.

High School: Rated as a three star recruit by Rivals.com, 247 Sports and ESPN... Ranked as the No. 39 recruit in the state of Louisiana, according to Rivals...Played under head coach Kenneth Dorsey Jr., at St. Augustine HS...Started at linebacker as a junior for St. Augustine HS, where he recorded 40 total tackles with three sacks and four tackles-for-loss...Helped St. Augustine into the second round of the Division I playoffs in 2018.

Personal: Son of Maria Andrade and Taiwan Berryhill...Plans to major in business... Chose Kansas over offers from Arkansas, Colorado State, Indiana, Tennessee and Memphis, among others.



Career Defensive Stats

Date	Opponent	UA-At-TT	TFL	Sack	Int.	PD	FF/R
10-31-20	Iowa State	1-0-1	0-0	0-0	0	0	0/0
11-7-20	at Oklahoma	0-1-1	0-0	0-0	0	0	0/0
11-28-20	TCU	2-0-2	0-0	0-0	0	0	0/0
12-5-20	at Texas Tech	0-1-1	0-0	0-0	0	0	0/0
2020		3-2-5	0-0	0-0	0	0	0/0
9-3-21	South Dakota	2-0-2	0-0	0-0	0	0	0/0
9-10-21	at Coastal Carolina	2-2-4	0-0	0-0	0	0	0/0
9-25-21	at Duke	2-4-6	0-0	0-0	0	0	0/0
10-16-21	Texas Tech	1-3-4	0-0	0-0	0	0	0/0
10-23-21	Oklahoma	0-2-2	0-0	0-0	0	0	0/0
10-30-21	at Oklahoma State	2-2-4	0-0	0-0	0	0	0/0
11-6-21	Kansas State	1-0-1	0-0	0-0	0	0	0/0
11-20-21	at TCU	2-2-4	0-0	0-0	0	0	0/0
2021		15-16-31	0-0	0-0	0	0	0/0
9-2-22	Tennessee Tech	3-0-3	1.0-2	0-0	0	0	0/0
9-10-22	at West Virginia	0-3-3	0.5-3	0-0	0	0	0/0
9-17-22	at Houston	2-1-3	1.0-3	1.0-3	0	0	0/0
10-1-22	Iowa State	2-1-3	1.0-10	1.0-10	0	0	0/0
10-8-22	TCU	1-2-3	0-0	0-0	0	0	0/0
10-15-22	at Oklahoma	3-3-6	0-0	0	0	0	0/0
10-22-22	at Baylor	1-2-3	1.0-3	0-0	0	0	0/0
11-5-22	Oklahoma State	1-0-1	0-0	0-0	0	0	0/0
11-12-22	at Texas Tech	7-1-8	1.0-3	0-0	0	0	0/0
11-19-22	Texas	3-1-4	0-0	0-0	0	1	0/0
11-26-22	at Kansas State	2-0-2	1.0-1	0-0	0	0	0/0
12-28-22	vs. Arkansas	2-5-7	0-0	0-0	0	0	0/0
2022		28-18-46		2.0-13		1	0/0
9-1-23	Missouri State	2-1-3	0.5-0		0	0	0/0
9-16-23	at Nevada	1-2-3	0-0	0-0	0	0	0/0
9-30-23	at Texas	1-1-2	0-0	0-0	0	0	0/0
10-7-23	UCF	7-1-8	1.5-9	1.0-8	0	0	0/0
10-28-23	Oklahoma	6-1-7	0-0	0-0	0	0	0/0
11-4-23	at Iowa State	1-0-1	0-0	0-0	0	0	0/0
11-11-23	Texas Tech	4-1-5	0-0	0-0	0	0	0/0
11-18-23	Kansas State	1-0-1	0-0	0-0	0	0	0/0
11-25-23	at Cincinnati	2-2-4	0-0	0-0	0	0	0/0
2023		25-9-34	2.0-9		0	0	0/0
Career		70-46-116		3.0-21		1	0/0
Career High	is: Tackles - 8 (Two Ti	imes, MR vs.	UCF, 10	-7-23),	Tackl	es for	loss

Career Highs: Tackles - 8 (Two Times, MR vs. UCF, 10-7-23), Tackles for loss - 1.5 (vs. UCF, 10-7-23), Sacks - 1.0 (Three Times, MR vs. UCF, 10-7-23), Pass Deflections - 1 (vs. Texas, 11-19-22).



Notables

2023 Big 12 Preseason Offensive Player of the Year...Currently No. 8 on KU's career passing list with 4,297 yards...Set a new school record for passing yards in a game with 544 yards vs. Arkansas in the 2022 AutoZone Liberty Bowl.

Career Honors

2023 (Jr.): Big 12 Preseason Offensive Player of the Year, Maxwell Award Watch List, Preseason All-Big 12 First Team (Big 12), Preseason All-Big 12 First Team (Athlon), Preseason All-Big 12 Second Team (Phil Steele), The Wuerffel Trophy Watch List, Davey O'Brien National Quarterback Award Preseason Watch List, Walter Camp Football Foundation Player of the Year Award Watch List, Manning Award Watch List, Johnny Unitas Golden Arm Award Watch List. **2022 (So.)**: Academic All-America Second Team, All-Big 12 Second Team (Coaches), AllState Sugar Bowl Manning Award Star of the Week (11/16)... 2021 Big 12 All-Academic First Team.

Bio

2023 (Jr.): Illinois: In first game of 2023, Daniels completed 21-of-29 passes (72.4 percent) for 277 yards and two touchdowns...Rushed for 24 yards on 11 carries including a 15-yard rush...at Nevada: Completed 77.7 percent (21-27) of his passes for 298 yards...BYU: Went 14-of-19 (73.7 percent) for 130 yards and three touchdowns, his sixth-career game with three-plus touchdowns...Averaged six yards a carry on nine rushes for 54 yards.

2022 (Jr.): Tennessee Tech: Started at quarterback for the Jayhawks...Completed 15-of-18 passes for 189 yards and one TD...Scrambled for 29 yards and a TD on three rush attempts...Recorded the longest pass completion of the game for 56 yards...at West Virginia: Completed 18-of-29 passes for 219 yards and three TDs... Completed a pass to eight different receivers...40-yard pass and completion for the game-long for the Jayhawks...Led the team with 85 rushing yards on 12 carries, averaging 7.1 yards per rush...at Houston: Completed 14-of-23 passes for 158 yards and three TDs...Led both teams in rushing with 123 yards and two TDs...Averaged 10.2 yards per carry... Tallied five total touchdowns against the Cougars...Recorded longest rush for 37 yards and longest pass completion for 60 yards...Completed a pass to 11 different Jayhawks...Named Walter Camp National Offensive Player of the Week...Duke: Completed 19 passes on 23 attempts for 324 yards...Logged five total TDs (four in the air, one on the ground)...Rushed the ball for 83 yards on 11 carries... Completed a pass to eight different receivers...Punted the ball 33 yards to stick it inside of the 20-yard-line...lowa State: Completed seven passes on 14 attempts for 93 yards...Rushed the ball for 9 yards and a TD in win over the Cyclones...TCU: Threw for 89 yards on 5-of-10 passing...Rushed seven times for six yards...Texas: Made the start at QB for the Jayhawks...Threw for 230 yards on 17-of-26 passing... Compiled two TDs through the air...Completed a pass to nine different receivers... Rushed the ball twice for 12 yards...at Kansas State: Threw for 168 yards and was 20-of-32 passing...Rushed for eight times for 51 yards and a TD vs the Wildcats... Arkansas: Went 37-of-55 passing for 544 yards, a new KU Football record...He also had six total TDs which was a new Liberty Bowl record...Rushed fourteen times for 21 yards and had a rushing touchdown.

2021 (So.): The sophomore played in six out of the Jayhawks 12 games, earning starts in the last three...Completed 81-of-117 pass attempts, good for 860 yards with seven touchdowns, and a 69.2% completion rate...Rushed for three TDs throughout the season for 83 yards...at Coastal Carolina: Went 3-of-5 for 49 yards along with two carries for 11 yards...Baylor: Saw little playing time and attempted one pass with no completions...Kansas State: Completed 13-of-19 pass attempts for 105 yards and one TD while rushing for three yards on two carries...at Texas: Made first start of the season and rallied the Jayhawks to an overtime win of 57-56 over the Longhorns... Also completed 21-of-30 passes for 202 yards and three TDs...While rushing for 45 yards and one TD on 11 carries...at TCU: Set a new career high by completing 22-of-30 passes good for 255 yards, two TDs, and one interception...Had six carries for 37 yards and one TD...Completed his longest pass of the season for 44 yards... West Virginia: Finished the season with another highly efficient game against the Mountaineers...Threw 22-of-32 for 249 yards, one TD, and two interceptions.

2020 (Fr.): The true freshman played in seven of KU's nine games this season, earning starts at QB in six...Completed 76-of-152 pass attempts, good for 718 yards through the air with one throwing touchdown and a 50.0% completion rate... Rushed for three TDs throughout the season to be the team's leader in rushing attempts with 73 carries and rushing TDs with his three...On special teams, punted once during the season, which went for 34 yards. Coastal Carolina: Made his debut as a Jayhawk in the season-opening game...Completed 1-of-2 pass attempts for a total of 13 yards...at Baylor: In his first-career start at quarterback, completed a career-high 19-of-33 passes for 159 yards...On the first drive of his collegiate career, led the Jayhawks down the field on an eight-play, 79-yard drive that resulted in a Pooka Williams Jr., touchdown...Oklahoma State: Made his second-career start at quarterback vs. the Cowboys...Completed 3-of-5 passes for two yards...at Kansas State: Started his third-career game in Manhattan, throwing for a career-high 207 yards on 22-of-39 passing...Scored the first touchdown of his Kansas career with an eight-yard rush in the second quarter...The touchdown was the fifth of the season for the Jayhawks...Also rushed for a career-high 27 yards on 17 carries...Recorded the first punt of his career in the third quarter, picking up 34 yards...lowa State: The freshman quarterback's 36-yard pass to Luke Grimm in the second quarter was the longest passing play of the season and the fifth-longest play of the season for the Kansas offense...His 13-yard rush in the third quarter was a career high, topping his 11-yard run vs. Baylor...Made his first start as an 18-year old; his previous three starts were when he was still just 17 years of age...at Oklahoma: Completed 11-of-31 passes to his receivers at Oklahoma for a total of 115 yards on the afternoon...TCU: One of six true freshmen to start on offense for the Jayhawks, he at QB...His 48-yard touchdown pass in the first quarter to Kwamie Lassiter II was the first of his career and KU's longest passing play of 2020.

High School: Labeled a three star recruit by ESPN and 247 Sports...Played under head coach Travis Clark at Lawndale HS in Lawndale, California...As a junior, he competed 136-of-237 passes for 2,351 yards and 26 touchdowns, while also rushing for 940 yards and 10 touchdowns on 96 attempts...Helped Lawndale to a 14-2 record in 2018.





_		
Caroor	Passing	State
Career	Passiliu	Stats

Date	Opponent	CmpAtt.	Pct.	Yds.	TD	Int	Rate
9-12-20	Coastal Carolina	1-2	50.0	13	0	0	104.6
9-26-20	at Baylor	19-33	57.6	159	0	0	98.0
10-3-20	Oklahoma State	3-5	60.0	2	0	0	63.4
10-24-20	at Kansas State	22-39	56.4	207	0	1	95.9
10-31-20	Iowa State	16-29	55.2	165	0	1	96.1
11-7-20	at Oklahoma	11-31	35.5	115	0	2	53.7
11-28-20	TCU	4-13	30.8	57	1	0	93.0
2020		76-152	50.0	718	1	4	86.6
9-10-21	at Coastal Carolina	3-5	60.0	49	0	0	142.3
9-18-21	Baylor	0-1	0.0	0	0	0	0.0
11-6-21	Kansas State	13-19	68.4	105	1	0	132.2
11-13-21	at Texas	21-30	70.0	202	3	0	159.6
11-20-21	at TCU	22-30	73.3	255	2	1	160.1
11-27-21	West Virginia	22-32	68.8	249	1	2	131.9
2021		81-117	69.2	860	7	3	145.6
9-2-22	Tennessee Tech	15-18	83.3	189	1	1	178.8
9-10-22	at West Virginia	18-29	62.1	219	3	0	159.6
9-17-22	at Houston	14-23	60.9	158	3	0	161.6
9-24-22	Duke	19-23	82.6	324	4	0	258.3
10-1-22	Iowa State	7-14	50.0	93	0	0	105.8
10-8-22	TCU	5-10	50.0	89	0	0	124.8
11-19-22	Texas	17-26	65.4	230	2	1	157.4
11-26-22	at Kansas State	20-32	62.5	168	0	0	106.6
12-28-22	vs. Arkansas	37-55	67.3	544	5	2	173.1
2022		152-230	66.1	2,014	18	4	162.0
9-8-23	Illinois	21-29	72.4	277	2	1	168.5
9-16-23	at Nevada	21-27	77.7	298	0	0	170.5
9-23-23	BYU	14-19	73.7	130	3	0	183.3
2023		56-75	74.7	705	5	1	173.0
Career		365-574	63.6	4,297	31	12	140.1

Career Highs: Completions - 37 (vs. Arkansas, 12-28-22), Attempts - 55 (vs. Arkansas, 12-28-22), Yards - 544 (vs. Arkansas, 12-28-22, Touchdowns - 5 (vs. Arkansas, 12-28-22), Rating - 258.3 (vs. Arkansas, 12-28-22), Long - 73 (vs. Duke, 9-24-22).

Career Rushing Stats

Date	Opponent	No.	Yds.	TD	Avg.
9-12-20	Coastal Carolina	2	-7	0	-3.5
9-26-20	at Baylor	14	23	0	1.6
10-3-20	vs. Oklahoma State	4	4	0	1.0
10-24-20	at Kansas State	17	27	2	1.6
10-31-20	Iowa State	16	36	1	2.3
11-7-20	at Oklahoma	16	-43	0	-2.7
11-28-20	TCU	5	-16	0	-3.2
2020		74	24	3	0.3
9-10-21	at Coastal Carolina	2	-11	0	-5.5
11-6-21	Kansas State	2	3	0	1.5
11-13-21	at Texas	11	45	1	4.1
11-20-21	at TCU	6	37	1	6.2
2021		21	74	2	3.5
9-2-22	Tennessee Tech	3	29	1	9.7
9-10-22	at West Virginia	12	85	0	7.1
9-17-22	at Houston	12	123	2	10.2
9-24-22	Duke	11	89	1	8.1
10-1-22	Iowa State	8	9	1	1.1
10-8-22	TCU	7	6	0	0.9
11-19-22	Texas	2	12	0	6.0
11-26-22	at Kansas State	8	51	1	6.4
12-28-22	vs. Arkansas	14	21	1	1.5
2022		77	425	7	5.5
9-8-23	Illinois	11	24	0	2.2
9-16-23	at Nevada	7	-4	0	-0.6
9-23-23	BYU	9	54	0	6.0
2023		27	74	0	2.7
Career		210	602	13	2.9
C	In an December 17 (a.t. 1/a.a.)	Ct . t . 1/	24 202 1/-	. 107 (11	

Career Highs: Rushes - 17 (at Kansas State, 10-24-20), Yards - 123 (Houston, 9-17-22), Touchdowns - 2 (Two Times, MR at Houston, 9-17-22), Long - 37 (at Houston, 9-17-22).





Notables

No. 5 in Kansas Football history with 3,006 career rushing yards...No. 3 in school history with 32 rushing touchdowns and No. 4 with 35 total touchdowns...Has rushed for 100+ yards 12 times in his career, six times in 2023 and in each of the last three games.

Career Honors

the third time this season.

2023 (Jr.): Second Team All-Big 12...Preseason All-Big 12 First Team (Big 12, Athlon, Phil Steele), Maxwell Award Watch List, Doak Walker Award Candidate **2022**: (So.) All-Big 12 Honorable Mention (RB, OPoY) (Coaches), Doak Walker Award National Running Back of the Week (11/5), Big 12 Offensive Player of the Week (11/5), Athlon Sports Second Preseason Team All-Big 12, Phil Steele Preseason All-Big 12 Third Team, Doak Walker Award Preseason Candidate List **2021**: (Fr.) Co-Big 12 Newcomer of the Week (10/25), Big 12 Offensive Player of the Week (11/15), Honorable Mention All-Big 12.

Bio

2023 (Jr.): Missouri State: Scored a 48-yard touchdown rush on his first touch of the season...Totaled 13 carries for 94 yards (7.2 avg.) and one touchdown...Recorded three receptions for 25 yards including a 16-yard touchdown catch...Illinois: Averaged 12 yards a carry with 120 rushing yards and a touchdown on just 12 carries...Caught four passes good for 47 yards...at Nevada: Carried the ball 17 times for 89 yards and three touchdowns... Caught a career-high 59-yard reception for his only catch of the game...BYU: Averaged 5.4 yards a carry for 91 yards on 17 carries...Grabbed three receptions for 14 yards...at Texas: Produced 45 yards on eight carries (5.6 avg.)...Completed two catches for ten yards...UCF: Averaged 12.8 yards per carry with one touchdown...Ran the ball 12 times for 154 yards...Caught one reception for 14 yards. at Oklahoma State: Recorded 66 rushing yards on 13 carries, good for 5.1 yards per carry...Also caught three passes for 15 yards... Oklahoma: Carried the ball 25 times for a total of 112 yards and a touchdown... AlsO caught two passes for a total of 12 receiving yards...at lowa State: Carried the ball 21 times for a total of 57 yards and two rushing touchdowns...Also caught two passes for a total of four yards...Texas Tech: Recorded 137 yards on 19 carries, good for 7.2 yards per carry...Recorded a 60 yard rushing touchdown, and caught two passes for an additional 12 yards...Kansas State: Carried the ball 18 times for a total of 138 yards...Also tied his career high in touchdowns with three...at Cincinnati: Rushed for 106 yards and two touchdowns on just 10 carries, averaging better than 10 yards per carry for

Date	Opponent	No.	Yds.	TD	Avg.
9-1-23	Missouri State	13	94	1	7.2
9-8-23	Illinois	10	120	1	12.0
9-16-23	at Nevada	17	89	3	5.2
9-23-23	BYU	17	91	0	5.4
9-30-23	at Texas	8	45	0	5.6
10-7-23	UCF	12	154	1	12.8
10-14-23	at Oklahoma State	13	66	0	5.1
10-28-23	Oklahoma	25	112	1	4.5
11-4-23	at Iowa State	21	57	2	2.7
11-11-23	Texas Tech	19	137	1	7.2
11-18-23	Kansas State	18	138	3	7.7
11-25-23	at Cincinnati	10	106	2	10.6
2023		183	1,209	15	6.6
Career		521	3,006	32	5.8

Career Highs: Rushes - 32 (vs. Oklahoma State, 11-5-22), Yards - 224 (vs. Oklahoma State, 11-5-22), Touchdowns - 3 (Three Times, MR vs. Kansas State, 11-18-23), Long - 80 (vs. Tennessee Tech, 9-2-22)

2022 (So.): Tennessee Tech: Started in season-opener...Attempted four rushes for 108 yards...Scored two touchdowns on the ground... Had one catch for 10 yards...at West Virginia: Ran for 42 yards and two touchdowns on 10 carries...Caught a 17 yard pass resulting in a touchdown...at Houston: Rushed for 54 yards on 14 touches, averaging 3.9 yards per carry...Duke: Carried the ball nine times for 54 yards, good for six yards/carry...Caught a pass for four yards in win over the Blue Devils...lowa State: Led the Jayhawks with 75 rushing yards on 12 carries, averaging 6.2 yards/carry...TCU: Led both teams in rushing with 88 yards on 15 touches, averaging 5.9 yards/carry...at Oklahoma: Rushed



for 84 yards on 12 carries against the Sooners...Scored a touchdown for his fifth of the season...Caught a pass for three yards...at Baylor: Rushed for 32 yards and a TD on 10 carries...Recorded a solo tackle against the Bears...Oklahoma State: Had a career day against the Cowboys...Rushed for 224 yards and a TD on 32 carries... Caught six passes for 110 yards...Tallied 334 total all-purpose yards...First Jayhawk to put up 200+ rushing yards and 100+ receiving yards in a single game....at Texas Tech: Rushed the ball 24 times for 190 yards...Game-long rushing play of 63 yards... Averaged 7.9 yards per carry...Caught four passes for eight yards...Led both teams n all-purpose yards for the second straight week with 198 yards...Texas: Rushed for 51 yards on 13 touches...Surpassed 1,000 rushing yards for the season against the Longhorns (1,002)...Arkansas: Lead the Jayhawks with 29 yards on nine carries.

2021 (Fr): First Kansas freshman to ever win the Big 12 Offensive Player of the Week...Ran for 707 vards including eight TD's off 158 carries...Averaged 4.2 vards per carry...Also had seven receptions for 57 yards including a touchdown...Started eight out of 12 games...South Dakota: Saw playing time in the season opener win over the Coyotes...at Coastal Carolina: Contributed 11 carries for 40 yards and one touchdown...Baylor: Saw playing time against the Bears...Ran 33 yards on 10 carries...at Duke: Registered first career start for the Jayhawks...Had 17 rushes for 107 yards and one touchdown...Personal best average of 6.3 yards per carry... at lowa St.: Had 15 rushes for 83 yards...Texas Tech: Saw playing time against the Red Raiders ...had 15 carries for 54 yards and one reception for seven yards...Oklahoma: Contributed 23 carries for 100 yards and two touchdowns against the Sooners...at Oklahoma State: Had nine carries for 25 yards... Kansas State: Ran for 62 yards off of 19 carries...Had two catches for 13 yards...at Texas: Racked up a season high 143 yards off of 24 carries and two receptions for 26 yards and one touchdown in the overtime win against the Longhorns...at TCU: Registered eighth consecutive start... Had one catch for 13 yards...Ran for 59 yards and one touchdown off 14 carries.

High School: A Rivals.com and 247 Sports composite three-star recruit...Ranked as a top 1,000 recruit nationally by 247 Sports at No. 415 and as the 24th best running back in the country by Rivals...Consensus No. 1 recruit in the state of Kansas... Played for Coach Steve Rampy, and helped lead team to a 9-1 record...Named to the 2020 All-State Football Top 11 by the Topeka Capital-Journal...Named First-Team Class 6A All-State by the Capital-Journal...Named First-Team All-State by the Wichita Eagle...Rushed for more than 1,300 yards and added 20 touchdowns as a senior for the Lions.

Personal: Son of Freda and Ryan McPhail...Has one sister, Embree...Also drew interest from Nebraska, Kansas State, Oklahoma State and others...Plans to major in physical therapy.

Career Rushing Stats

Career Rus	illing Stats				
Date	Opponent	No.	Yds.	TD	Avg.
9-3-21	South Dakota	1	2	0	2.0
9-10-21	at Coastal Carolina	11	40	1	3.6
9-18-21	Baylor	10	33	0	3.3
9-25-21	at Duke	17	107	1	6.3
10-2-21	at Iowa State	15	83	0	5.5
10-16-21	Texas Tech	15	54	0	3.6
10-23-21	Oklahoma	23	100	2	4.3
10-30-21	at Oklahoma State	9	25	0	2.8
11-6-21	Kansas State	19	62	0	3.3
11-13-21	at Texas	24	143	3	6.0
11-20-21	at TCU	14	59	1	4.2
2021		158	707	8	4.2
9-2-22	Tennessee Tech	4	108	2	27.0
9-10-22	at West Virginia	10	42	2	4.2
9-17-22	at Houston	14	54	0	3.9
9-24-22	Duke	9	54	0	6.0
10-1-22	Iowa State	12	75	0	6.2
10-8-22	TCU	15	88	0	5.9
10-15-22	at Oklahoma	12	84	1	7.0
10-22-22	at Baylor	10	32	1	3.2
11-5-22	Oklahoma State	32	224	1	7.0
11-12-22	at Texas Tech	24	190	0	7.9
11-19-22	Texas	13	51	0	3.9
11-26-22	at Kansas State	16	59	2	3.7
12-28-22	vs. Arkansas	9	29	0	3.2
2022		180	1,080	9	6.0
9-1-23	Missouri State	13	94	1	7.2
9-8-23	Illinois	10	120	1	12.0
9-16-23	at Nevada	17	89	3	5.2
9-23-23	BYU	17	91	0	5.4
9-30-23	at Texas	8	45	0	5.6
10-7-23	UCF	12	154	1	12.8
10-14-23	at Oklahoma State	13	66	0	5.1

Career		521	3,006	32	5.8
2023		183	1,209	15	6.6
11-25-23	at Cincinnati	10	106	2	10.6
11-18-23	Kansas State	18	138	3	7.7
11-11-23	Texas Tech	19	137	1	7.2
11-4-23	at Iowa State	21	57	2	2.7
10-28-23	Oklahoma	25	112	1	4.5

Career Highs: Rushes - 32 (vs. Oklahoma State, 11-5-22), Yards - 224 (vs. Oklahoma State, 11-5-22), Touchdowns - 3 (Three Times, MR vs. Kansas State, 11-18-23), Long - 80 (vs. Tennessee Tech, 9-2-22)

Career Receiving Stats

Date	Opponent	No.	Yds.	TD	Avg.
10-16-21	Texas Tech	1	7	0	7.0
10-30-21	at Oklahoma State	1	-2	0	-2.0
11-6-21	Kansas State	2	13	0	6.5
11-13-21	at Texas	2	26	1	13.0
11-20-21	at TCU	1	13	0	13.0
2021		7	57	1	8.1
9-2-22	Tennessee Tech	1	10	0	10.0
9-10-22	at West Virginia	1	17	1	17.0
9-24-22	Duke	1	4	0	4.0
10-8-22	TCU	1	1	0	1.0



Career Honors

2023 (R-Jr.): Named Big 12 Special Teams Player of the Week (Oct. 9)

Bio

2023 (R-Jr.): Missouri State: Was the lead return man on kickoffs, totaled two kick returns for 61 yards ... Caught two passes on two targets for 17 yards ... Illinois: Returned two kick offs for 41 yards ... Logged two catches for eight yards ... BYU: Returned three kickoffs for 47 yards (15.7 avg.) ... at Texas: Recorded the longest catch of the game for a 58-yard touchdown, the longest reception of his career ... Returned two kicks for 32 yards ... Rushed the ball once for three yards ... UCF: Returned a punt for an 82-yard touchdown, his first career punt return touchdown. at Oklahoma State: Caught four passes for 86 yards, good for 21.5 yards per reception... Also caught a touchdown against the Cowboys... Returned two kicks for 46 yards... Oklahoma: Caught one pass for three yards... Also returned three kicks for 46 yards in the win over the Sooners.

2022 (R-Jr.): at Baylor: Made season debut against the Bears ... Grabbed two catches for 52 yards ... Caught the game-long 47 yard play ... Returned a kickoff for two yards.

2021 (R-So): Saw playing time in all 12 games for the Jayhawks, while starting seven of those ... With 426 all-purpose yards, he posted 27 receptions for 364 yards and one TD ... Rushed for 42 yards off of seven carries ... Returned a single kick for 20 yards ... Posted two tackles (one solo, one assisted) ... He also punted twice for 85 yards, with 43 yards being the longest ... South Dakota: Had five catches for 50 yards in the win against the Coyotes ... at Coastal Carolina: Started against the Chanticleers ... Had one reception for 39 yards ... Baylor: Caught first career TD for KU off of a 5-yard reception ... Had one rush for 14 yards ... at Duke: Set new season high and career high catching five passes for 122 yards ... at lowa State: Made three catches for 55 yards ... Texas Tech: Started for fifth consecutive game ... Tallied two receptions for 16 yards ... Also had one rush for four yards against the Red Raiders \dots Oklahoma: Saw action against the Sooners recording two rushes for four yards \dots at Oklahoma State: Contributed two rushes for four yards and one kick-off return for 20 yards ... Kansas State: Had four carries for 53 yards ... at Texas: Made two catches for 12 yards ... Also had one rush for three yards in the 57-56 overtime win against the Longhorns ... at TCU: Saw playing time for KU ... West Virginia: Made two receptions for eight yards ... Had two rushes for 17 yards.

2020 (R-Fr. at Buffalo): Saw action in seven games for the Bulls...Totaled 16 catches for 319 yards and three touchdowns on the season...Finished the season with three catches for 50+ yards...Posted a 100-yard effort against Miami (Ohio) with two catches for 103 yards, including a 78-yard touchdown catch...Also notched a touchdown against Akron...Posted a career-high six catches for 118 yards against Ball State.



2019 (Fr. at Buffalo): Redshirted. Did not see game action.

High School: Prepped at Amos P. Godby High School...Had 33 catches for 972 yards and 12 touchdowns as a senior...Named First-Team All-Big Bend...Helped guide his team to an 11-1 record and playoff appearance as a senior...Team advanced to the Class 5A Regional Semifinals.

Career Receiving Stats

Opponent	No.	Yds.	TD	Avg.
South Dakota	5	50	0	10.0
at Coastal Carolina	1	39	0	39.0
Baylor	1	5	1	5.0
at Duke	5	122	0	24.4
at Iowa State	3	55	0	18.3
Texas Tech	2	16	0	8.0
at Oklahoma State	2	4	0	4.0
Kansas State	4	53	0	13.3
at Texas	2	12	0	6.0
	23	344	1	15.0
at Baylor	2	52	0	26.0
	2	52	0	26.0
Missouri State	2	17	0	8.5
Illinois	2	8	0	4.0
at Texas	1	58	1	58.0
at Oklahoma State	4	86	1	21.5
Oklahoma	1	3	0	3.0
	10	172	2	17.2
	39	588	3	15.1
	South Dakota at Coastal Carolina Baylor at Duke at lowa State Texas Tech at Oklahoma State Kansas State at Texas at Baylor Missouri State Illinois at Texas at Oklahoma State	South Dakota 5 at Coastal Carolina 1 Baylor 1 at Duke 5 at Iowa State 3 Texas Tech 2 at Oklahoma State 2 Kansas State 4 at Texas 2 23 23 at Baylor 2 Missouri State 2 Illinois 2 at Texas 1 at Oklahoma State 4 Oklahoma 1 10 39	South Dakota 5 50 at Coastal Carolina 1 39 Baylor 1 5 at Duke 5 122 at lowa State 3 55 Texas Tech 2 16 at Oklahoma State 2 4 Kansas State 4 53 at Texas 2 12 23 344 at Baylor 2 52 Missouri State 2 17 Illinois 2 8 at Texas 1 58 at Oklahoma State 4 86 Oklahoma 1 3 10 172 39 588	South Dakota 5 50 0 at Coastal Carolina 1 39 0 Baylor 1 5 1 at Duke 5 122 0 at lowa State 3 55 0 Texas Tech 2 16 0 at Oklahoma State 2 4 0 Kansas State 4 53 0 at Texas 2 12 0 at Baylor 2 52 0 Missouri State 2 17 0 Illinois 2 8 0 at Texas 1 58 1 at Oklahoma State 4 86 1 Oklahoma 1 3 0 10 172 2 39 588 3

Career Highs: Receptions - 5 (Two Times, MR at Duke, 9-25-21), Yards - 122 (at Duke, 9-25-21), Touchdowns - 1 (Three Times, MR at Oklahoma State, 10-14-23), Long - 58 (at Texas, 9-30-23)

Career Rushing Stats

No.	Yds.	TD	Avg.
1	14	0	14.0
1	4	0	4.0
2	4	0	2.0
1	3	0	3.0
5	25	0	5.0
5	25	0	5.0
	No. 1 2 1 5 5	1 14 1 4 2 4 1 3 5 25	1 14 0 1 4 0 2 4 0 1 3 0 5 25 0

Career Highs: Rushes - 1 (Two times, MR vs. Texas Tech, 10-16-21), Yards - 14 (vs. Baylor, 9-18-21)

Career Kick Return Stats

Date	Opponent	No.	Yds.	TD	Avg.
9-1-23	Missouri State	2	61	0	30.5
9-8-23	Illinois	2	41	0	20.5
9-23-23	BYU	3	47	0	15.7
9-30-23	at Texas	2	32	0	16.0
10-14-23	at Oklahoma State	2	46	0	23.0
10-28-23	Oklahoma	3	46	0	15.3
Career	<u> </u>	14	273	0	19.5

Career Highs: Returns - 3 (Two Times, MR vs. Oklahoma, 10-28-23), Yards - 61 (vs. Missouri State, 9-1-23)

Career Punt Return Stats

Date	Opponent	No.	Yds.	TD	Avg.
9-8-23	Illinois	1	-2	0	-2.0
10-7-23	UCF	1	82	1	82.0
11-18-23	Kansas State	1	2	0	2.0
2023		3	82	1	27.3

Career Highs: Returns - 1 (Three Times, MR vs. Kansas State, 11-18-23), Touchdowns - 1 (vs. UCF, 10-7-23), Long - 82 (vs. UCF, 10-7-23)



Bio

2023 (Sr.): Missouri State: Recorded the first interception of his career in the season-opener... Logged a forced fumble and an assisted tackle for loss for two tackles. Illinois: Caught the game-sealing interception for back-to-back games with an interception... BYU: Totaled two tackles, both solo ... at Texas: Produced one solo tackle in the contest. at Oklahoma State: Tied his career high in tackles with two, both of which were solo... Oklahoma: Assisted on three tackles in the win over the Sooners... Also recorded a pass deflection... at lowa State: Reached his career high in tackles with eight, five of which were solo... at Cincinnati: Recorded a solo tackle in the win over the Bearcats...

2022 (Sr.): Tennessee Tech: Recorded a solo tackle against the Golden Eagles ... Duke: Did not record any stats ... Iowa State: Did not record any stats ... TCU: Did not record any stats ... Texas: Recorded a solo tackle against the Longhorns ... at Kansas State: Finished with one solo tackle vs the Wildcats.

2020-21 (Jr.): Played in two games during the 2021 season, recording four tackles ... Made his KU debut against South Dakota, recording one tackle ... Tallied a solo tackle on the road at Duke.

2019-20 (So. at Butler CC): Played in five games at Butler Community College, tallying four tackles and one interception.

2018-19 (Fr. at Butler CC): Played in four games as a freshman for Butler, recording four tackles, including one for loss.

Personal: Son of Ericka and the late Kwamie Lassiter ... Father, Kwamie, played at KU from 1992-94, helping lead the Jayhawks to a win in the 1992 Aloha Bowl ... Father played in the NFL for the Arizona Cardinals (1995–2002), San Diego Chargers (2003) and St. Louis Rams (2004) ... Has five brothers: Eric, KaVon, Darius, Kwamie and Kwincy ... Also has two sisters: Devon and Darian ... His brother, Kwamie, played for KU from 2016-21 and currently plays in the NFL for the Cincinnati Bengals.

Career Defensive Stats

Cui cci Dc	iciisive otats						
Date	Opponent	UA-At-TT	TFL	Sack	Int.	PD	FF/R
9-2-22	Tennessee Tech	1-0-1	0-0	0-0	0	0	0/0
11-19-22	Texas	1-0-1	0-0	0-0	0	0	0/0
11-26-22	at Kansas State	1-0-1	0-0	0-0	0	0	0/0
2022		3-0-3	0-0	0-0	0	0	0/0
9-1-23	Missouri State	1-1-2	0.5-2	0-0	1	0	1/0
9-8-23	Illinois	0-0-0	0-0	0-0	1	0	0/0
9-23-23	BYU	2-0-2	0-0	0-0	0	0	0/0
9-30-23	at Texas	1-0-1	0-0	0-0	0	0	0/0
10-14-23	at Oklahoma State	2-0-2	0-0	0-0	0	0	0/0
10-28-23	Oklahoma	0-3-3	0-0	0-0	0	1	0/0
11-4-23	at Iowa State	5-3-8	0-0	0-0	0	0	0/0
11-25-23	at Cincinnati	1-0-1	0-0	0-0	0	0	0/0
2023		12-7-19	0.5-2	0-0	2	1	0/0
Career		15-7-22	0-5-2	0-0	2	1	1/0

Career Highs: Tackles - 8 (at Iowa State, 11-4-23), Interceptions - 1 (Two Times, MR vs. Illinois, 9-8-23), Tackles for Ioss - 0.5 (Missouri State, 9-1-23), Pass deflections - 1 (vs. Oklahoma, 10-28-23)







JASON BEAN

Quarterback | 6'3" | 195 | 2L | RS-Sr.
Mansfield, Texas | Lake Ridge HS/North Texas

Notables

Currently ranked No. 9 in Kansas Football history with 4,213 career passing yards and fourth in career touchdown passes with 32.

Career Honors

2023: All-Big 12 Honorable Mention (Coaches)

Bio

2023 (R-Sr.): Missouri State: Started at quarterback in the season-opener...Completed 22-of-28 passes (78.6 percent) for 276 yards and touchdowns including a 52-yard reception...at Texas: Got the start against the Longhorns...Completed nine passes on 21 attempts for 136 yards and a touchdown...Carried the ball seven times for 42 yards (6.0 avg.)...UCF: Got the start under center for KU...Complete eight passes on 12 attempts for 91 yards and a touchdown...Rushed the ball six times for 10 yards. at Oklahoma State: Notched career highs in Completions (23), Pass attempts (34), Passing Yards (410), and Passing Touchdowns (5)... Oklahoma: Completed 15 passes for a total of 216 yards... Also carried the ball four times for a total of 62 yards and a touchdown... at lowa State: Completed 14 passes for a total 287 yards and one touchdown in the win over the Cyclones... Texas Tech: Completed one pass for 13 yards in the contest... at Cincinnati: Completed 13 passes for a total of 250 yards and two touchdowns, also rushed for 90 yards and an additional two touchdowns in the victory...

2023 Stats

Date	Opponent	CmpAtt.	Pct.	Yds.	TD	Int	Rate
9-1-23	Missouri State	22-28	78.6	276	2	0	184.9
9-30-23	at Texas	9-21	42.9	136	1	0	113.0
10-7-23	UCF	8-12	66.7	91	1	0	157.9
10-14-23	at Oklahoma State	23-34	67.6	410	5	2	205.7
10-28-23	Oklahoma	15-32	46.9	218	0	2	91.6
11-4-23	at Iowa State	14-23	60.9	287	1	0	180.0
11-11-23	Texas Tech	1-4	25.0	13	0	0	52.3
11-25-23	at Cincinnati	13-17	76.5	250	2	0	238.8
2023		105-171	61.4	1,680	12	4	162.5
Career		294-489	60.1	4,213	32	14	145.4

Career Highs: Completions - 23 (at Oklahoma State, 10-14-23), Attempts - 34 (at Oklahoma State, 10-14-23), Yards - 410 (at Oklahoma State, 10-14-23), Touchdowns - 5 (at Oklahoma State, 10-14-23), Rate -238.8 (at Cincinnati, 11-25-23)

2022 (R-Sr.): Tennessee Tech: Rushed for 16 yards and a TD on two attempts...Completed one pass on one attempt for 16 yards... Duke: Rushed the ball one time for a yard in win over the Blue Devils...lowa State: Completed a pass for eight yards and rushed the ball for two yards in win over the Cyclones...TCU: Played QB for the Jayhawks in the second half...Threw for 262 yards on 16-of-24 passing with four TDs...Rushed the ball for 34 yards on seven carries...at Oklahoma: Threw for 265 yards and four TDs on 16-of-27 completions...Completed a pass to seven different receivers...Rushed the ball 10 times for 41 yards against the Sooners... at Baylor: Completed 16-of-27 passes for 232 yards and a TD...Rushed for 28 yards and a TD on eight carries...Punted once for 41 yards and stuck it inside the 20...Oklahoma State: Threw for 18-of-23 with 203 yards and 2 TDs...Rushed the ball for 93 yards and a TD on four carries...Game-long 73-yard touchdown run...Did not turn the ball over or allow a sack against the Cowboys...at Texas Tech: Completed 17-of-28 passes for 270 yards and three TDs...Recorded game-long pass completion of 66 yards on fourth down...Kept the ball on the ground four times for 10 yards and a TD...Has nine total TDs in the last three games...Texas: Threw for 12 yards on one-of-three passing...at Kansas State: 1-of-1 passing for a 12 yard gain and had a target.

2021 (R-Jr.): Started the first nine games for the Jayhawks...Set career highs in passing yards, attempts and completions at Duke...Completed 102-of-182 passes for 1,252 yards, six touchdowns, while rushing 92 times for 400 yards and two touchdowns...South Dakota: Made first career start at KU... Threw 17-26 for 163 yards and two touchdowns...Rushed 15 times for 54 yards...at Coastal: Completed 12-23 for 189 yards, while rushing 13 times for 102 yards and two touchdowns...Baylor: Went 8-17 for 57 yards and one touchdown...at Duke: Posted 19-32 passes for 323 yards and 2 touchdowns while rushing 15 times for 51 yards...at lowa State: Made 10-20 passes for 120 yards and rushed 5 times for 19 yards...Texas Tech: Completed 11-21 passes for 80 yards...Oklahoma: Recorded 17-23 pass completions for 246 yards and one touchdown, while rushing 14 times for 59 yards...at

Oklahoma State: Completed 3-10 passes for 10 yards...Kansas State: Threw 5-9 for 64 yards and rushed three times for 13 yards...at West Virginia: Saw playing time... Did not record any stats.

2020 (R-So. at North Texas): Completed 79-145 passes for 1131 yards, 14 touchdowns and five interceptions while also rushing 56 times for 346 yards and five touchdowns while appearing in eight games and making seven starts... Completed 21-36 passes for 251 yards, two touchdowns and an interception while rushing 13 times for 10 yards in the Myrtle Beach Bowl vs. Appalachian State on 12/21...Named Conference USA Offensive Player of the Week, earned a spot on the Davey O'Brien Award Great 8 list was named a Manning Award Star of the Week and was named the Earl Campbell Tyler Rose Award Player of the Week after his week seven performance at Middle Tennessee.

2019 (R-Fr. at North Texas): Completed 22-35 passes for 176 yards, an average of 25.1 yards per game, three touchdowns, three interceptions and a 62.9 completion percentage in seven appearances, also added 80 yards rushing on 13 attempts, an average of 6.2 yards a carry.

2018 (Fr. at North Texas): Redshirted his first season on campus after appearing in just one game for the Mean Green during his first season on campus...Made his collegiate debut vs. Utah State in the New Mexico Bowl on 12/15, carrying four times for 14 yards and going 0-2 passing with an interception.

High School: Prepped at Lake Ridge HS... Rated a three-star prospect by 247Sports composite rankings and 247Sports...Passed for 1,682 yards and 20 touchdowns, and rushed for 694 yards and three touchdowns for a Class 5A Division I state quarterfinalist as a senior...Passed for 2,956 yards and 29 touchdowns, and rushed for 530 yards and seven touchdowns as a junior...Second-team all-district 10-5A selection as a junior.

Career Passing Stats

Date	Opponent	CmpAtt.	Pct.	Yds.	TD	Int	Rate
9-3-21	South Dakota	17-26	65.4	163	2	0	143.4
9-10-21	at Coastal Carolina	12-23	52.2	189	0	0	121.2
9-18-21	Baylor	8-17	47.1	57	1	0	94.6
9-25-21	at Duke	19-32	59.4	323	2	2	152.3
10-2-21	at Iowa State	10-20	50.0	120	0	1	90.4
10-16-21	Texas Tech	11-21	52.4	80	0	1	74.9
10-23-21	Oklahoma	17-23	73.9	246	1	0	178.1
10-30-21	at Oklahoma State	3-10	30.0	10	0	2	-1.6
11-6-21	Kansas State	5-9	55.6	64	0	0	115.3
2021		102-181	56.4	1,252	6	6	118.8
9-2-22	Tennessee Tech	1-1	100.0	16	0	0	234.4
10-1-22	Iowa State	1-1	100.0	8	0	0	167.2
10-8-22	TCU	16-24	66.7	262	4	1	205.0
10-15-22	at Oklahoma	16-27	59.3	265	4	2	175.8
10-22-22	at Baylor	16-27	59.3	232	1	0	143.7
11-5-22	Oklahoma State	18-23	78.3	203	2	0	181.1
11-12-22	at Texas Tech	17-28	60.7	270	3	1	169.9
11-19-22	Texas	1-3	33.3	12	0	0	66.9
11-26-22	at Kansas State	1-1	100.0	12	0	0	200.8
12-28-22	vs. Arkansas	0-1	0.00	0	0	0	0.00
2022		87-136	64.0	1,280	14	4	171.1
9-1-23	Missouri State	22-28	78.6	276	2	0	184.9
9-30-23	at Texas	9-21	42.9	136	1	0	113.0
10-7-23	UCF	8-12	66.7	91	1	0	157.9
10-14-23	at Oklahoma State	23-34	67.6	410	5	2	205.7
10-28-23	Oklahoma	15-32	46.9	218	0	2	91.6
11-4-23	at Iowa State	14-23	60.9	287	1	0	180.0
11-11-23	Texas Tech	1-4	25.0	13	0	0	52.3
11-25-23	at Cincinnati	13-17	76.5	250	2	0	238.8
2023		105-171	61.4	1,680	12	4	162.5
Career		294-489	60.1	4,213	32	14	145.4

Career Highs: Completions - 23 (at Oklahoma State, 10-14-23), Attempts - 34 (at Oklahoma State, 10-14-23), Yards - 410 (at Oklahoma State, 10-14-23), Touchdowns - 5 (at Oklahoma State, 10-14-23), Rate -238.8 (at Cincinnati, 11-25-23)

Career Rushing Stats

Date	Opponent	No.	Yds.	TD	Avg.
9-3-2021	South Dakota	15	54	0	3.6
9-10-21	at Coastal Carolina	13	102	2	7.8
9-18-21	Baylor	12	62	0	5.2
9-25-21	at Duke	15	51	0	3.6
10-2-21	at Iowa State	5	19	0	3.8
10-16-21	Texas Tech	5	14	0	2.8
10-21-21	Oklahoma	14	59	0	4.2
10-30-21	at Oklahoma State	9	24	0	2.7

11-6-21	Kansas State	3	13	0	4.3
11-20-21	at TCU	1	1	0	1.0
2021		92	402	2	4.4
9-2-22	Tennessee Tech	2	16	1	8.0
9-24-22	Duke	1	1	0	1.0
10-1-22	Iowa State	2	2	0	1.0
10-8-22	TCU	7	34	0	4.9
10-15-22	at Oklahoma	10	41	0	4.1
10-22-22	at Baylor	8	25	1	3.1
11-5-22	Oklahoma State	4	93	1	23.2
11-12-22	at Texas Tech	4	10	1	2.5
2022		38	222	4	5.8
9-1-23	Missouri State	4	41	0	8.2
9-16-23	at Nevada	1	-2	0	-2.0
9-30-23	at Texas	7	42	0	6.0
10-7-23	UCF	6	10	0	1.7
10-14-23	at Oklahoma State	8	2	0	0.2
10-28-23	Oklahoma	4	62	1	15.5
11-4-23	at Iowa State	3	1	0	0.3
11-11-23	Texas Tech	3	15	0	5.0
11-25-23	at Cincinnati	4	90	2	22.5
2023		40	261	3	6.5
Career		164	841	10	5.1

Career Highs: Rushes - 15 (Two times, MR at Duke, 9-25-21), Yards - 102 (at Coastal Carolina, 9-10-21), Touchdowns - 2 (Two Times, MR at Cincinnati, 11-25-23), Long - 73 (vs. Oklahoma State, 11-5-22)



Bio

2023 (R-So.): Missouri State: Recorded a solo tackle in the first game of the 2023 season...Illinois: Produced second solo tackle of the season...at Nevada: Assisted on a tackle...BYU: Totaled two tackles, both solo...at Texas: Assisted on one tackle in the contest...UCF: Earned the first sack of his career, bringing the quarterback down for a loss of six yards...Finished the contest with two total tackles, both solo... at Oklahoma State: Finished the contest with one assisted tackle... Oklahoma: Assisted on a tackle in the victory over the Sooners... at Iowa State: Tallied five tackles in the contest, four of which were solo... Kansas State: Earned two solo tackles in the contest...at Cincinnati: Assisted on a tackle in the win over the Bearcats

2021 (Fr.): True Freshman who saw playing time in all 12 games for the Jayhawks, while starting three of those games...Had 18 tackles (14 solo, four assisted) and one pass break up... South Dakota: Saw his first playing time in the season opener, recording a season high two tackles (both solo)...at Coastal Carolina: Saw action, did not record any stats...Baylor: Posted one solo tackle against the Bears...at Duke: Contributed against the Blue Devils, did not record any stats...at lowa State: Made first start of the season against the Cyclones...Madeonel solo tackle...Texas Tech: Tallied two tackles (one solo, one assisted)...Oklahoma: Saw action against the Sooners...Made two tackles (one solo, one assisted)...at Oklahoma State: Recorded two tackles (both solo)...Kansas State: Posted a tackle (solo) against the Wildcats...at Texas: Contributed to the Jayhawks 57-56 overtime win over the Longhorns...Made one solo tackle...at TCU: Recorded two tackles (solo) for the Jayhawks...West Virginia: Saw action against the Mountaineers...Tallied a new season high and career high of five tackles (three solo, two assisted).

High School: A 247 Sports composite three-star recruit...Helped lead North Gwinnett Bulldogs to 9-4 record in 2020 and a top 20 ranking in the state of Georgia...Totaled 31 tackles as a senior with a pair of tackles-for-loss...Had a 98-yard interception return for a touchdown against McEachern HS...Had 55 tackles and three tackles-for-loss as a junior in 2019 with 16 passes defended and one interception...Began his high school career at Alpharetta before transferring to North Gwinnett.

Personal: Son of Rob and Brienna Gilliom...Has one brother, Robby Jr.,...Also drew interest from Navy, California, Connecticut and others.



Career Defensive Stats

Date	Opponent	UA-At-TT	TFL	Sack	Int.	PD	FF/R
9-3-21	South Dakota	2-0-2	0-0	0-0	0	0	0/0
9-18-21	Baylor	1-0-1	0-0	0-0	0	0	0/0
10-2-21	at Iowa State	1-0-1	0-0	0-0	0	0	0/0
10-16-21	Texas Tech	1-1-2	0-0	0-0	0	0	0/0
10-23-21	Oklahoma	1-0-1	0-0	0-0	0	0	0/0
10-30-21	at Oklahoma State	2-0-2	0-0	0-0	0	0	0/0
11-6-21	Kansas State	1-0-1	0-0	0-0	0	0	0/0
11-13-21	at Texas	1-0-1	0-0	0-0	0	0	0/0
11-20-21	at TCU	2-0-2	0-0	0-0	0	0	0/0
2021		12-1-13	0-0	0-0	0	0	0/0
9-1-23	Missouri State	1-0-1	0-0	0-0	0	0	0/0
9-8-23	Illinois	1-0-1	0-0	0-0	0	0	0/0
9-16-23	at Nevada	0-1-1	0-0	0-0	0	0	0/0
9-23-23	BYU	2-0-2	0-0	0-0	0	0	0/0
9-30-23	at Texas	0-1-1	0-0	0-0	0	0	0/0
10-7-23	UCF	2-0-2	1.0-6	1.0-6	0	0	0/0
10-14-23	at Oklahoma State	0-1-1	0-0	0-0	0	0	0/0
10-28-23	Oklahoma	0-1-1	0-0	0-0	0	0	0/0
11-4-23	at Iowa State	4-1-5	0-0	0-0	0	0	0/0
11-18-23	Kansas State	2-0-2	0-0	0-0	0	0	0/0
11-25-23	at Cincinnati	0-1-1	0-0	0-0	0	0	0/0
2023		12-6-18	1.0-6	1.0-6	0	0	0/0
Career		23-7-30	1.0-6	1.0-6	0	0	0/0

Career Highs: Tackles - 5 (at Iowa State, 11-4-23), Sacks - 1 (vs. UCF, 10-7-23), Tackles for loss - 1 (vs. UCF, 10-7-23)



Notables

Tied for No. 8 in Kansas Football history with 14 career receiving touchdowns, No. 9 in career receptions with 122 and 10th in receiving yards with 1,622...Hauled in a career-high 10 receptions for 167 yards and a touchdown vs. Arkansas in the AutoZone Liberty Bowl.

Bio

2023 (Jr.): Missouri State: Caught four passes on four targets for 33 yards and a touchdown...Illinois: Hauled in a 48-yard on the last drive of the first half which led to a touchdown...Caught three receptions for 69 yards...at Nevada: Averaged 13.8 yards per catch with four receptions good enough for 55 yards...BYU: Caught two touchdown passes for the second time in his career, first time this season... Totaled two receptions for 18 yards...at Texas: Converted one catch for two yards... UCF: Hauled in two receptions for a team-best 41 yards (20.5 avg.)... at Oklahoma State: Caught two passes for a total of 26 yards, good for 13 yards per reception... Oklahoma: Caught two passes for a total of 19 yards, good for 9.5 yards per reception... at lowa State: Caught three passes for a total of 32 yards, good for 10.7 yards per reception... Kansas State: Caught three passes for 44 yards in the contest...at Cincinnati: Hauled in three passes for a total of 56 yards, good for over 18.5 yards per catch.

2022 (Jr.): Tennessee Tech: Was targeted twice for two catches and 27 yards in season debut...at West Virginia: Led the Jayhawks with six catches on seven targets for 66 yards in win over the Mountaineers...at Houston: Recorded two catches for six yards in win over the Cougars...Grabbed a touchdown in the second quarter to give Kansas the lead...Duke: Led Kansas in receptions with four on five targets for 63 yards and a TD...Averaged 12.6 yards-per-catch...lowa State: Led the Jayhawks in receptions with 46 yards on four catches...TCU: Caught six passes on eight attempts for 73 yards and a TD...Led the Jayhawks in receptions for third straight game...at Oklahoma: Caught a pass for 19 yards against the Sooners...Oklahoma State: Brought in seven catches on seven targets for 65 yards against the Cowboys... at Texas Tech: Grabbed three catches on six targets for 29 yards and a TD...Texas: Reeled in three catches for 22 yards and a TD...at Kansas State: Finished with three catches for 48 yards...Arkansas: Finished the game vs the Razorbacks with a team high ten catches for 167 yards and a TD.

2021 (So.): Saw playing time in 10 of KU's 12 games, while starting six of those games...With 376 all-purpose yards, he had 22 receptions for 349 yards and three TDs...South Dakota: Started against the Coyotes...Collected 27 yards on a kick-return...at Coastal Carolina: Saw action for the Jayhawks...Set new season and

career highs of five receptions for 75 yards...Baylor: Made two catches for 25 yards... at Duke: Contributed for KU, did not record any stats...at Iowa State: Made one catch for 22 yards...Texas Tech: Posted three catches for 33 yards and one TD... Oklahoma: Tallied three catches for 50 yards and one TD...at Oklahoma State: Saw action against the Cowboys...Did not record any stats...Kansas State: Did not see game action...at Texas: Did not see game action...at TCU: Recorded four catches for 39 yards and one TD...West Virginia: Tallied four catches for 105 yards against the Mountaineers.

2020 (Fr.): Came on strong at the end of the season, making five of his six season appearances in the final five games of the year...Earned two-consecutive starts at WR, at OU and vs. TCU...Third on the team with 19 receptions for the year and second among the KU receivers with 255 yards accumulated through the air...Averaged 13.4 yards per catch, with a long reception of 37 yards...In a three-way tie for the team lead in receiving touchdowns with two for the season...On the ground, carried the ball three times for a net gain of 10 yards...Contributed one solo tackle and forced a fumble to round out his season stats. Oklahoma State: Made his collegiate debut against OSU, but did not record any stats...at Kansas State: Recorded his first statistics of the season in the Dillons Sunflower Showdown, catching one pass from fellow freshman quarterback, Jalon Daniels, for 28 yards...lt marked the Jayhawks' longest reception of the day...lowa State: Playing in his third game in the Crimson and Blue, set career highs in receiving yards with 53 and receptions with four... His 36-yard reception in the second quarter was a season high, breaking the 28vard reception he had at Kansas State...at Oklahoma: Forced the first fumble of his career on an Oklahoma interception return, which Earl Bostick Jr., recovered for Kansas...His forced fumble was the first by an offensive player since Josh Ford, a wide receiver, forced a fumble against Rice (9-8-2012)...Set a career high with 61 receiving yards, besting his 53-yard performance vs. Iowa State on four receptions, while adding two rushing attempts for 12 vards...TCU: One of six true freshmen to start on offense for KU against the Horned Frogs...It was his second-straight start at WR for the Jayhawks...Caught his first-career touchdown on a 14-vard pass from Miles Kendrick with 20 seconds left in the first half...Hauled in his second touchdown of the game on another throw from Kendrick, becoming the first KU receiver with multiple touchdown receptions in a game this season and the first since Stephon Robinson Jr., caught two against Texas Tech in 2019...Tied a career high in receptions and set a career high receiving yards with four receptions for 72 yards...His previous best came against OU last week when he put up 61 yards on four receptions...at Texas Tech: Played in his sixth game of the season in Lubbock... Set a career high in receptions with six, hauling in those six passes for 41 yards.

High School: Ranked as the No. 7 wide receiver in the state of Missouri, according to Max Preps...Rated as a three star recruit by Rivals.com, 247 Sports and ESPN... Chosen as a finalist for the Thomas A. Simone award (Most Outstanding high school football player in the Kansas City Metropolitan Area) and the Otis Taylor Award (Most Outstanding wide receiver/tight end in the Kansas City Metropolitan area)...Played in 33 games as a wide receiver for Raymore-Peculiar High School in Peculiar, Missouri, where he recorded 853 receiving yards and 10 touchdowns in 2019... Had 2,443 career receiving yards and 559 career rushing yards in three seasons at Ray-Pec.

Career Receiving Stats

Date	Opponent	No.	Yds.	TD	Avg.
10-24-20	at Kansas State	1	28	0	28.0
10-31-20	Iowa State	4	53	0	13.3
11-7-20	at Oklahoma	4	61	0	15.3
11-28-20	TCU	4	72	2	18.0
12-5-20	at Texas Tech	6	41	0	6.8
2020		19	255	2	13.4
9-10-21	at Coastal Carolina	5	75	0	15.0
9-18-21	Baylor	2	25	0	12.5
10-2-21	at Iowa State	1	22	0	22.0
10-16-21	Texas Tech	3	33	1	11.0
10-23-21	Oklahoma	3	50	1	16.7
11-20-21	at TCU	4	39	1	9.8
2021		18	244	3	13.6
9-2-22	Tennessee Tech	2	27	0	13.5
9-10-22	at West Virginia	6	66	0	11.0
9-17-22	at Houston	2	6	1	3.0
9-24-22	Duke	5	63	1	12.6
10-1-22	Iowa State	4	46	0	11.5
10-8-22	TCU	6	73	1	12.2
10-15-22	at Oklahoma	1	19	0	19.0
11-5-22	Oklahoma State	7	65	0	9.3
11-12-22	at Texas Tech	3	21	1	7.0
11-19-22	Texas	3	22	1	7.3
11-26-22	at Kansas State	3	48	0	16.0
12-28-22	vs. Arkansas	10	167	1	16.7
2022		52	623	6	12.0
9-1-23	Missouri State	4	33	1	8.3
9-8-23	Illinois	3	69	0	23.0
9-16-23	at Nevada	4 2	55	0	13.8
9-23-23	BYU	2	18	2	9.0



9-30-23	at Texas	1	2	0	2.0
10-7-23	UCF	2	41	0	20.5
10-14-23	at Oklahoma State	2	26	0	13.0
10-28-23	Oklahoma	2	19	0	9.5
11-4-23	at Iowa State	3	32	0	10.7
11-18-23	Kansas State	3	44	0	14.7
11-25-23	at Cincinnati	3	56	0	18.7
2023		29	395	3	13.6
Career		122	1,622	14	13.3

Career Highs: Receptions - 10 (vs. Arkansas, 12-28-22), Yards - 167 (vs. Arkansas, 12-28-22), Touchdowns - 2 (Two Times, MR vs. BYU, 9-23-23), Long - 48 (Two Times, MR vs. Illinois, 9-8-23)

Career Rushing Stats

Date	Opponent	No.	Yds.	TD	Avg.
11-7-20	at Oklahoma	2	12	0	6.0
11-28-20	TCU	1	-2	0	-2.0
2020		3	10	0	33
9-30-23	at Texas	1	-6	0	-6.0
Career		4	4	0	1.0

Career Highs: Rushes - 2 (at Oklahoma, 11-7-20), Yards - 12 (at Oklahoma, 11-7-20)

Career Kick Return Stats

Date	Opponent	No.	Yds.	TD	Avg.
9-3-21	South Dakota	1	27	0	27.0
2021		1	27	0	27.0
Career		1	27	0	27.0

Career Highs: Returns - 1 (vs. South Dakota, 9-3-21), Yards - 27 (vs. South Dakota, 9-3-21)

Career Punt Return Stats

Date	Opponent	No.	Yds.	TD	Avg.
11-4-23	at Iowa State	1	13	0	13.0
Caraar Ilia	has Deturne 1 (at laws Ctat	a 11 / 27\ \	/arda 17 (at	Laura C	tata

Career Highs: Returns - 1 (at Iowa State, 11-4-23), Yards - 13 (at Iowa State, 11-4-23)



Bio

2023 (Jr.): Missouri State: Recorded one reception for four yards in the season-opener...Illinois: Caught a four-yard touchdown for his first of 2023... Texas Tech: Hauled in one pass for a gain of 25 yards... Kansas State: Carried the ball four times for 19 yards in the contest... at Cincinnati: Carried the ball four times for a total of 22 yards, also caught a pass for a gain of seven yards...

2022 (R-Jr.): at West Virginia: Recorded a tackle (solo)...Recovered a fumble against the Mountaineers...at Houston: Made an appearance against Houston... Grabbed a catch on one target for a 60-yard touchdown play...Led both teams with 60 yards receiving...Also had the game-long play with his 60-yard touchdown reception...lowa State: Recovered a fumble for his second of the season in win over the Cyclones...TCU: Did not record any stats...at Oklahoma: Caught a pass for eight yards against the Sooners...at Baylor: Recorded a solo tackle...Oklahoma State: Did not record any stats...at Texas Tech: Did not record any stats...Texas: Rushed the ball three times for 10 yards...Caught a pass for 14 yards and a TD...Made a solo tackle against the Longhorns...at Kansas State: Rushed six times for 17 yards...Reeled in both his targets for 23 yards...Arkansas: Had three catches for 50 yards...Made a solo tackle in the Liberty Bowl vs the Razorbacks.

2021 (R-So.): Played in nine out of 12 games for the Jayhawks...With 141 all-purpose yards, he had three receptions for 24 yards and one touchdown...Also had 36 carries for 117 yards and two touchdowns... Had season high games at Duke followed by lowa State...Recorded his first career TDs against the Blue Devils with a reception for 20 yards and seven carries for 47 yards...Posted 12 rushes for 39 yards and one TD against the Cyclones.

2020 (R-Fr.): Played in three of the Jayhawks' nine games of the season...Did not record any statistics for the year. Saw playing time in each of the first two games of the season (Coastal Carolina and at Baylor) but did not record any stats...at West Virginia: Played for the Jayhawks in Morgantown without recording any statistics.

2019 (Fr.): Saw playing time in four of KU's games in the second half of the season as a true freshman...Carried the ball three times for the Jayhawks, gaining four

yards on the ground. at Texas: Made his Jayhawk debut...Carried the ball twice for KU, gaining a yard on each attempt...Texas Tech: Saw playing time in the Jayhawks' Homecoming victory over the Red Raiders, but did not record any stats...Kansas State: Did not record any statistics while on the field for Kansas during the annual Dillons Sunflower Showdown...at lowa State: Made his fourth appearance as a Jayhawk in Ames...Carried the ball once on the day, which was good enough to tie his season and career high of two yards.

High School: Garnered a three-star rating by 247Sports and ESPN...Lead Rockdale HS to a 13-3 record winning the Texas 3A state championship in 2017...Named TWSA 3A Offensive Player of the Year...Passed for 2,536 yards with 27 touchdowns and rushed for 2,434 yards with 32 touchdowns...Played under head coach Jeff Miller at Rockdale HS.

Personal: Son of Kelly and Kerry Locklin...Plans to major in business...Father, Kerry, played tight end at New Mexico State and then went on to play for the Los Angeles Rams and Denver Broncos of the NFL...Kerry Locklin is currently a defensive line coach for the Toronoto Argonauts of the CFL, and has also coached at Utah, Morehead State, Eastern Michigan, Fresno State, New York Jets and his alma mater New Mexico State...Chose Kansas over offers from New Mexico State and lowa State.

Career Rushing Stats

Career Ru	isining Stats				
Date	Opponent	No.	Yds.	TD	Avg.
10-19-19	at Texas	2	2	0	1.0
11-23-19	at Iowa State	1	2	0	2.0
2019		3	4	0	1.3
9-3-21	South Dakota	5	8	0	1.6
9-10-21	at Coastal Carolina	3	11	0	3.7
9-18-21	Baylor	2	0	0	0.0
9-25-21	at Duke	7	47	1	6.7
10-2-21	at Iowa State		39	1	3.3
10-16-21	Texas Tech		8	0	2.7
10-23-21	Oklahoma	7	3	0	1.0
10-30-21	at Oklahoma State	1	1	0	1.0
2021		36	117	2	3.3
9-2-22	Tennessee Tech	1	3	0	3.0
9-24-22	Duke	_	2	0	1.0
11-19-22	Texas	7	10	0	3.3
11-26-22	at Kansas State	6	17	1	2.8
2022		12	32	1	2.7
9-8-23	Illinois	1	1	0	1.0
11-18-23	Kansas State	4	19	0	4.8
11-25-23	at Cincinnati	4	20	0	5.0
2023		9	40	0	4.4
Career		60	193	3	3.2

Career Highs: Rushes - 12 (at Iowa State, 10-2-21), Yards - 47 (at Duke, 9-25-21), Touchdowns - 1 (Three times, MR at Kansas State, 11-26-22), Long - 36 (at Duke, 9-25-21)

Career Receiving Stats

Date	Opponent	No.	Yds.	TD	Avg.
9-25-21	at Duke	1	20	1	20.0
10-2-21	at Iowa State	1	1	0	1.0
11-6-21	Kansas State	1	3	0	3.0
2021		3	24	1	8.0
9-17-22	at Houston	1	60	1	60.0
10-15-22	at Oklahoma	1	8	0	8.0
11-19-22	Texas	1	14	1	14.0
11-26-22	at Kansas State	2	23	0	11.5
12-28-22	vs. Arkansas	3	50	0	16.7
2022		8	155	2	19.4
9-1-23	Missouri State	1	4	0	4.0
9-8-23	Illinois	1	4	1	4.0
11-11-23	Texas Tech	1	25	0	25.0
11-18-23	at Cincinnati	1	7	0	7.0
2023		4	40	1	10.0
Career		14	212	4	15.1

Career Highs: Receptions - 3 (vs. Arkansas, 12-28-22), Yards - 60 (at Houston, 9-17-22), Touchdowns - 1 (Four Times, MR vs. Illinois, 9-8-23), Long - 60 (at Houston, 9-17-22)





Career Honors

2023 (R-So.): Big 12 Defensive Newcomer of the Year...All-Big 12 First Team selection.

Bio

2023 (R-So.): Illinois: Sacked the quarterback twice for a total loss of 13 yards for a total of three tackles...at Nevada: Earned one total tackle...BYU: Produced a team-high seven total tackles, six solo...Sacked the quarterback 1.5 times for a loss of 15 yards...Earned a career-high 2.5 tackles for loss...at Texas: Earned seven total tackles for the second-straight time (five solo)... Logged 1.5 tackles for loss and half a sack...UCF: Sacked the quarterback for a loss of 12 while also forcing a fumble later in the first half...Logged two tackles for loss in the game...Finished with four total tackles, all solo. at Oklahoma State: Recorded new career high in tackles with nine, five of which were solo... Oklahoma: Totaled six tackles, four of which being solo in the victory over the Sooners...at lowa State: Assisted a tackle in the win over the Cyclones...Texas Tech: Totaled four tackles (all solo) including a sack for a loss of 12 yards...Kansas State: Tallied six solo tackles, and two tackles for loss, along with a sack...at Cincinnati: Tallied eight total tackles (three solo), and recorded a pass breakup in the win over the Bearcats.

2022 (So. at Minnesota): Made his Minnesota debut against Colorado and had one tackle for loss...Saw playing time against Rutgers...Played at Nebraska...Made one tackle against Northwestern...Saw game action against lowa and at Wisconsin.

2021 (Fr. at Minnesota): Did not see game action.

High School: Attended Center Grove High School in Greenwood, Indiana...Wore No. 94 for the Trojans...Helped lead his team to the 2020 Class 6A Indiana state title...As a junior, recorded 67 tackles and eight sacks...Consensus three-star recruit...Also played basketball...Coached by Eric Moore...Ranked as the No. 31 strong-side defensive end in the nation and the No. 9 overall recruit in Indiana by 247Sports.

Personal: Son of Duaine and Katie Booker...Has two siblings, Ariana and Aubrie...Father, Duaine, played college football at Liberty University and Taylor University...Mother, Katie, played college basketball at Taylor University.

Career Defensive Stats

Date	Opponent	UA-At-TT	TFL	Sack	Int.	PD	FF/R
9-8-23	Illinois	2-1-3	2.0-13	2.0-13	0	0	0/0
9-16-23	at Nevada	1-0-1	0-0	0-0	0	0	0/0
9-23-23	BYU	6-1-7	2.5-18	1.5-15	0	0	0/0
9-30-23	at Texas	5-2-7	1.5-4	0.5-2	0	0	0/0
10-7-23	UCF	4-0-4	2.0-14	1.0-12	0	0	1/0
10-14-23	at Oklahoma State	5-4-9	0-0	0-0	0	0	0/0
10-28-23	Oklahoma	4-2-6	1.0-1	1.0-1	0	0	0/0
11-4-23	at Iowa State	0-1-1	0-0	0-0	0	0	0/0
11-11-23	Texas Tech	4-0-4	1.0-12	1.0-12	0	0	1/0
11-18-23	Kansas State	6-0-6	2.0-9	1.0-6	0	0	0/0
11-25-23	at Cincinnati	3-5-8	0-0	0-0	0	1	0/0
2023		40-16-56	12.0-71	8.0-51	0	1	2/0

Career Highs: Tackles - 9 (at Oklahoma State, 10-14-23), Sacks - 2.0 (vs. Illinois, 9-8-23), Tackles for loss - 2.5 (vs. BYU, 9-23-23), Forced fumbles - 1 (Two Times, MR vs. Texas Tech, 11-11-23)





Rin

2023 (R-So.): Missouri State: Recorded his first solo tackle as a Jayhawk in the season-opener...at Nevada: Produced his first tackle for loss as a Jayhawk, totaling two tackles...at Texas: Assisted on one tackle in the game.

2022 (R-Fr. at Auburn): Backup to Derick Hall at rush end...played in nine games... first tackle came against Mercer...fumble recovery at Mississippi State...sack against Western Kentucky.

2021 (Fr. at Auburn): Did not see game action.

High School: Explosive defender from Class 4A state champion Handley High... totaled 51 tackles, 5.5 sacks and 16 caches for 212 yards and 4 TD as a tight end as a senior for Coach Larry Strain and the Tigers...Alabama-Mississippi All-Star Game selection...first team class 4A all-state as a junior and senior...ASWA state lineman of the year finalist...Under Armour All-American Game...recorded 64 tackles, 14 TFL as a junior...AL.com, AHSAA and MaxPreps all-state...ESPN rates him the No. 1 prospect in Alabama, while 24/7 ranks him No. 2...Rivals and 24/7 have him third nationally at his position; ESPN rates him No. 4 nationally...also a basketball letterman.

Career Defensive Stats

Date	Opponent	UA-At-TT	TFL	Sack	Int.	PD	FF/R
9-1-23	Missouri State	1-0-1	0-0	0-0	0	0	0/0
9-16-23	at Nevada	1-1-2	1.0-4	0-0	0	0	0/0
9-30-23	at Texas	0-1-1	0-0	0-0	0	0	0/0
2023		2-2-4	1.0-4	0-0	0	0	0/0

Career Highs: Tackles - 2 (at Nevada, 9-16-23), Tackles for loss - 1 (at Nevada, 9-16-23)



Bio

High School: A 247 Sports and Rivals 3-star recruit...Had a strong senior year with 53 catches for 828 yards and nine touchdowns in 15 games played...Helped team to a 14-1 record as a senior and a spot in the 6A state championship game... Member of the 2020 and 2021 state championship squads...Finished high school career with 99 catches for 1,654 yards and 23 touchdowns...Played for Coach Tony Salazar...High school had a 56-game winning streak.

Personal: Son of Dwayne Kubecka and Lori and Mike Winkelmann...Hobbies include playing the guitar and playing basketball and golf.



Bio

2023 (R-So.): at lowa State: Set a new career high in pass deflections with two in the win over the Cyclones.

Palomar College: Played one season at Palomar...Earned first team all-conference honors and was named the defensive MVP of team's bowl game...Finished with 52 tackles, four interceptions, four pass breakups and one forced fumble.

High School: Prepped at Cathedral Catholic High School...Advanced to state championship game as a senior...Named Honor Bowl MVP...Had 11 solo tackles as a senior in nine games...Also played two seasons of baseball.

Personal: Parents are Jermaine and Tricia Dye...Jermaine played 14 years of Major League Baseball, including five seasons with the Kansas City Royals...Has two siblings, Devin and Tiara.

Career Defensive Stats

Date	Opponent	UA-At-TT	TFL	Sack	Int.	PD	FF/R
9-1-23	Missouri State	0-0-0	0-0	0-0	0	1	0/0
11-4-23	at Iowa State	0-0-0	0-0	0-0	0	2	0/0
2023		0-0-0	0-0	0-0	0	3	0/0

Career Highs: Pass Deflections - 2 (at Iowa State, 11-4-23)



Bio

2022 (R-Fr.): Was on both the football and baseball rosters at Nebraska...Did not play in a game in 2022.

High School: Four-year letterwinner in football, basketball and baseball...On the gridiron, Pauley was an all-state quarterback...Completed 57 percent of his passes while throwing for 5,173 yards and 54 touchdowns in his career, according to MaxPreps...Pauley also rushed for 2,326 yards and 38 touchdowns for the Huskies and accumulated nearly 7,500 yards of total offense in his high school career with 88 total touchdowns...As a senior, threw for 1,945 yards, rushed for 1,214 yards and accounted for 45 total touchdowns to help Blue Valley Northwest to a 12-1 record and the school's first state title...Won the 2021 Thomas A. Simone Award, presented to the best high school football player in Kansas City and was the MaxPreps Kansas Player of the Year in 2022...On the baseball diamond, Pauley hit .320 with eight home runs as a junior for Blue Valley Northwest...Part of the Huskies program that won a regional championship in 2018...Ranked as the No. 1 catcher in Kansas by Perfect Game...Part of Northwest's 6A state championship basketball team in 2018, a regional title in 2019, a sectional title in 2020 and a State Championship Runnerup in 2022...Three-star football recruit ranked among the top 15 prospects in the state of Kansas...Signed his NLI with the Nebraska baseball program, spurning multiple football scholarship offers.





Notables

Joined Kansas as a walk-on prior to the 2023 season...Saw his first extended playing time against Texas Tech (11-11-23) before making his first career start against Kansas State (11-18-23) in the Dillons Sunflower Showdown.

Bic

2023 (Fr.): Missouri State: Saw time in the season-opener...Texas Tech: Completed nine passes for a total of 124 yards, also rushed for 20 yards in the contest...Kansas State: Completed 11 passes for a total of 162 yards and a touchdown, also carried the ball 10 times for a total of 55 yards.

High School: Played at Westfield high school under head coach Jake Gilbert...Was named to the 6A All-State Team...Was named an All-Academic Player for the 2022 season in Indiana...During the 2022 season he completed 133-of-210 passing for 1,654 yards and 11 touchdowns, while rushing for 655 yards and 13 touchdowns.

Personal: Son of Chris and Kristin Ballard...Has one sibling, Jake Gilbert...Father, Chris, is the General Manager for the Indianapolis Colts.

Career Passing Stats

Date	Opponent	CmpAtt.	Pct.	Yds.	TD	Int	Rate
11-11-23	Texas Tech	9-20	45.0	124	0	1	87.1
11-18-23	Kansas State	11-16	68.8	162	1	2	149.4
2023		20-36	55.6	286	1	3	114.8

Career Highs: Completions - 11 (vs. Kansas State, 11-18-23), Attempts - 20 vs. Texas Tech, 11-11-23), Yards - 162 (vs. Kansas State, 11-18-23), Rate -114.8 (vs. Kansas State, 11-18-23)

Career Rushing Stats

Date	Opponent	No.	Yds.	TD	Avg.
11-11-23	Texas Tech	10	20	0	2.0
11-18-23	Kansas State	10	55	0	5.5
2023		20	75	0	3.8

Career Highs: Rushes - 10 (Two Times, MR vs. Kansas State, 11-18-23), Yards - 55 (vs. Kansas State, 11-18-23), Long - 27 (vs. Kansas State, 11-18-23)



Career Honors

2023: Preseason All-Big 12 Fourth Team (Athlon, Phil Steele)

Bio

2023 (R-Sr.): Illinois: Recorded three tackles in the week two win...at Nevada: Sacked the quarterback for the first time in 2023 for a loss of one...Produced six total tackles, all solo...BYU: Earned two total tackles, both solo...Tallied one pass deflection...at Texas: Logged seven total tackles (two solo), a season-high... UCF: Totaled three tackles, two solo...Broke up one pass for the second time this season... at Oklahoma State: Notched four tackles, all of which were solo... Oklahoma: Recorded two solo tackles in the victory over the Sooners... at lowa State: Recorded four total tackles, one solo in the victory over the Cyclones... Also recorded half of a sack, and a pass breakup... Texas Tech: Tallied two tackles (one solo) in the contest... Kansas State: Recorded three solo tackles, including a tackle for loss... at Cincinnati: Recorded two solo tackles in the victory over the Bearcats...

2022 (Jr.): Tennessee Tech: Started for Kansas at safety...Recorded two tackles in season-opener (one solo, one assisted)...at West Virginia: Logged seven tackles against the Mountaineers (two solo, five assisted)...Recorded two pass breakups... Duke: Compiled five tackles in win over the Blue Devils (four solo, one assisted)... lowa State: Recorded five tackles (solo) against the Cyclones...Sacked the QB for a loss of eight yards...Also had a QBH in the Jayhawks' win...TCU: Made five tackles (four solo, one assisted)...Had a TFL for three yards and one QB hurry...at

Oklahoma: Recorded three tackles (two solo, one assisted)...Compiled a sack for a six-yard loss...at Baylor: Recorded first interception as a Jayhawk for 15 yards... Made four tackles (two solo, two assisted)...Oklahoma State: Assisted on a sack against the Cowboys to finish with five tackles (four solo, one assisted)...at Texas Tech: Made four tackles (three solo, one assisted)...Texas: Logged three tackles against the Longhorns (one solo, two assisted)...at Kansas State: Led the Jayhawks in tackles with eight (seven solo, one assisted)...Forced a fumble...Had a sack for a loss of five yards...Recorded a pass breakup and hurried the QB once...Arkansas: Finished with two tackles, both being assisted, vs the Razorbacks in the AutoZone Liberty Bowl.

2021 (Jr. at Ohio State): Played in all 12 games for the Buckeyes with 15 total tackles and nine solo stops...Had a 70-yard pick-six interception return against Maryland... Posted a season-high five tackles at Rutgers...Had three stops in 56-7 win over No. 7 Michigan State.

2020 (So. at Ohio State): Had five tackles in four games...Played in the first four games of the season...Had four solo tackles in 49-27 win against Rutgers.

2019 (Fr. at Ohio State): Appeared in 10 games, mostly on special teams for the Buckeyes as a true freshman...Had three tackles in win over Maryland and one tackle apiece against Northwestern and Miami (Ohio).

High School: Consensus three-star prospect...Prepped at Wayne High School for coach Derrick Moore...Played on both sides of the ball, catching 35 passes for 700 yards and 12 touchdowns as a receiver during his senior season...Two-time member of the WANE-TV Fab 15...Three-sport athlete, who also played basketball and ran track...Won the sectional 100-meter and 200-meter sprints during his junior season.

Career Defensive Stats

Date	Opponent	UA-At-TT	TFL	Sack	Int.	PD	FF/R
9-2-22	Tennessee Tech	1-1-2	0-0	0-0	0	0	0/0
9-10-22	at West Virginia	2-5-7	0-0	0-0	0	2	0/0
9-17-22	at Houston	7-0-7	1.0-2	1.0-2	0	0	0/0
9-24-22	Duke	4-1-5	0-0	0-0	0	0	0/0
10-1-22	Iowa State	5-0-5	1.0-8	1.0-8	0	0	0/0
10-8-22	TCU	4-1-5	1.0-3	0-0	0	0	0/0
10-15-22	at Oklahoma	2-1-3	1.0-6	1.0-6	0	0	0/0
10-22-22	at Baylor	2-2-4	0-0	0-0	1	1	0/0
11-5-22	Oklahoma State	4-1-5	0.5-2	0.5-2	0	0	0/0
11-12-22	at Texas Tech	3-1-4	0-0	0-0	0	0	0/0
11-19-22	Texas	1-2-3	0-0	0-0	0	0	0/0
11-26-22	at Kansas State	7-1-8	1.0-5	1.0-5	0	1	1/0
12-28-22	vs. Arkansas	0-2-2	0-0	0-0	0	0	0/0
2022		42-18-60	5.5-26	4.5-23	1	4	1/0
2022 9-8-23	Illinois	42-18-60 2-1-3	5.5-26 0-0	4.5-23 0-0	1	4	1/0 0/0
	Illinois at Nevada						
9-8-23		2-1-3	0-0	0-0	0	0	0/0
9-8-23 9-16-23	at Nevada	2-1-3 6-0-6	0-0 1.0-1	0-0 1.0-1	0	0	0/0 0/0
9-8-23 9-16-23 9-23-23	at Nevada BYU	2-1-3 6-0-6 2-0-2	0-0 1.0-1 0-0	0-0 1.0-1 0-0	0 0 0	0 0 1	0/0 0/0 0/0
9-8-23 9-16-23 9-23-23 9-30-23	at Nevada BYU at Texas	2-1-3 6-0-6 2-0-2 2-5-7	0-0 1.0-1 0-0 0-0	0-0 1.0-1 0-0 0-0	0 0 0 0	0 0 1 0	0/0 0/0 0/0 0/0
9-8-23 9-16-23 9-23-23 9-30-23 10-7-23	at Nevada BYU at Texas UCF	2-1-3 6-0-6 2-0-2 2-5-7 2-1-3	0-0 1.0-1 0-0 0-0 0-0	0-0 1.0-1 0-0 0-0 0-0	0 0 0 0	0 0 1 0	0/0 0/0 0/0 0/0 0/0
9-8-23 9-16-23 9-23-23 9-30-23 10-7-23 10-14-23	at Nevada BYU at Texas UCF at Oklahoma State	2-1-3 6-0-6 2-0-2 2-5-7 2-1-3 4-0-4	0-0 1.0-1 0-0 0-0 0-0 0-0	0-0 1.0-1 0-0 0-0 0-0 0-0	0 0 0 0 0	0 0 1 0 1 0	0/0 0/0 0/0 0/0 0/0 0/0 0/0
9-8-23 9-16-23 9-23-23 9-30-23 10-7-23 10-14-23 10-28-23	at Nevada BYU at Texas UCF at Oklahoma State Oklahoma	2-1-3 6-0-6 2-0-2 2-5-7 2-1-3 4-0-4 2-0-2	0-0 1.0-1 0-0 0-0 0-0 0-0 0-0	0-0 1.0-1 0-0 0-0 0-0 0-0 0-0	0 0 0 0 0	0 0 1 0 1 0	0/0 0/0 0/0 0/0 0/0 0/0 0/0
9-8-23 9-16-23 9-23-23 9-30-23 10-7-23 10-14-23 10-28-23 11-4-23	at Nevada BYU at Texas UCF at Oklahoma State Oklahoma at Iowa State	2-1-3 6-0-6 2-0-2 2-5-7 2-1-3 4-0-4 2-0-2 1-3-4	0-0 1.0-1 0-0 0-0 0-0 0-0 0-0 2.0-6	0-0 1.0-1 0-0 0-0 0-0 0-0 0-0 0-5-3	0 0 0 0 0 0	0 0 1 0 1 0 0	0/0 0/0 0/0 0/0 0/0 0/0 0/0 0/0
9-8-23 9-16-23 9-23-23 9-30-23 10-7-23 10-14-23 10-28-23 11-4-23 11-11-23	at Nevada BYU at Texas UCF at Oklahoma State Oklahoma at Iowa State Texas Tech	2-1-3 6-0-6 2-0-2 2-5-7 2-1-3 4-0-4 2-0-2 1-3-4 1-1-2	0-0 1.0-1 0-0 0-0 0-0 0-0 0-0 2.0-6	0-0 1.0-1 0-0 0-0 0-0 0-0 0-0 0.5-3 0-0	0 0 0 0 0 0 0	0 0 1 0 1 0 0 0	0/0 0/0 0/0 0/0 0/0 0/0 0/0 0/0 0/0
9-8-23 9-16-23 9-23-23 9-30-23 10-7-23 10-14-23 10-28-23 11-4-23 11-11-23 11-18-23	at Nevada BYU at Texas UCF at Oklahoma State Oklahoma at Iowa State Texas Tech Kansas State	2-1-3 6-0-6 2-0-2 2-5-7 2-1-3 4-0-4 2-0-2 1-3-4 1-1-2 3-0-3	0-0 1.0-1 0-0 0-0 0-0 0-0 0-0 2.0-6 0-0 1.0-6	0-0 1.0-1 0-0 0-0 0-0 0-0 0-0 0.5-3 0-0	0 0 0 0 0 0 0	0 0 1 0 1 0 0 1 0	0/0 0/0 0/0 0/0 0/0 0/0 0/0 0/0 0/0 0/0

Career Highs: Tackles - 8 (at Kansas State, 11-26-22), Pass Deflections - 2 (at West Virginia, 9-10-22), Sacks - 1.0 (Five Times, MR at Nevada, 9-16-23), Interceptions - 1 (at Baylor, 10-22-22), Forced fumbles - 1 (at Kansas State, 11-26-22), Tackles for loss - 2 (at Iowa State, 11-4-23)







Bic

High School: A 247 Sports and Rivals three-star recruit...Helped lead his team to a 5A state championship his senior year with a 24-17 win over Valor Christian... Coached by former NFL receiver Dave Logan...Totaled 53 tackles his senior season with 20 solo stops...Posted six interceptions and six tackles-for-loss as a senior... Selected to the Denver Post's 2022 All-Colorado Football Team...Named 2022 All-Centennial League First-Team.

Personal: Son of Wyndy Brantley...Has three siblings, Carson, Davenport and Skyler...Hobbies include video games and hanging with friends.



Bio

2023 (R-So.): at Cincinnati: made his debut in relief action at Cincinnati, guiding Kansas to a touchdown drive...Did not attempt a pass, but recorded one rushing attempt for three yards.

2022 (R-Fr.): Did not see game action.

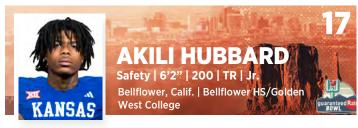
2021 (Fr.): Redshirted in his first season at Kansas.

High School: A 247 Sports and Rivals three-star recruit...Coached by John Hart... Led team to 8-2 record in 2020 and a No. 5 ranking in the state of Indiana by MaxPreps...Threw for 1,842 yards and 13 touchdowns as a senior...Had his best game of the year against Zionsville, where he completed 20 of 27 passes for 338 yards and five touchdowns to no interceptions...Threw for 1,816 yards and 23 touchdowns to just four interceptions as a junior at Brownsburg.



Bio

High School: Rated a three-star recruit by Rivals and 247Sports and a four-star by ESPN...Rated as the fifth best player in Kansas and the 25th overall tight end in the country...Named Class 4A All-State as a senior...Had nine catches for 131 yards and four touchdowns as a tight end, while also tallying 41 tackles, 4.0 tackles-for-loss, 2 sacks, 1 forced fumble and 1 fumble recovery for a touchdown as a senior.



Bio

Previous: Spent the 2022 season at Golden West College in Huntington Beach, California, coached by head coach Nick Mitchell...Helped Golden West to a 9-2 record in 2022, as Golden West's defense led the country in interceptions with 25... Accumulated 18 tackles and four interceptions in his season with Golden West... Played at Golden West with fellow Jayhawk Alex Raich.



Bio

2023 (R-Sr.): Missouri State: Produced two solo tackles in the first game of 2023... Illinois: Swatted the ball away for his first pass breakup of 2023...BYU: Totaled two tackles, one solo and one assisted...Tallied one pass deflection...UCF: Broke up one pass in the game... at Oklahoma State: Tallied two tackles in the contest, both of which were solo... at lowa State: Recorded a solo tackle in the win over the Cyclones... Texas Tech: Tallied three tackles (two solo) in the contest... at Cincinnati: Assisted on a tackle in the victory over the Bearcats.

2022 (R-Jr.): Tennessee Tech: Recorded two tackles in season opener (one solo, one assisted)...at West Virginia: Compiled four tackles against the Mountaineers (three solo, one assisted)...at Houston: Saw action against the Cougars...Broke-up a pass attempt...Duke: Recorded three tackles (solo) in win over the Blue Devils...lowa State: Grabbed three tackles (solo) in win over the Cyclones...at Oklahoma: Made five tackles (three solo, two assisted) against the Sooners...at Baylor: Recorded a solo tackle...Oklahoma State: Recorded a solo tackle-for-loss and broke-up a pass attempt...at Texas Tech: Broke-up a pass attempt against the Red Raiders... at Kansas State: Had one solo tackle vs the Wildcats...Arkansas: Finished with one solo tackle in the Liberty Bowl vs the Razorbacks.

2021 (R-Jr. at Michigan State): Played in four games with two starts, before going in the transfer portal...Started against Northwestern and Youngstown State... Posted eight solo tackles at Northwestern...Had two solo stops against Miami (Fla.)...Finished Michigan State career with 22 career games and nine career starts at cornerback

2020 (R-So. at Michigan State): Started six games for the Spartans...Played the fifth-most snaps on the defense...named a Big Ten Distinguished Scholar...Had four tackles apiece against Penn State, Ohio State, Northwestern, Iowa and Rutgers... Broke up two passes at Michigan and had two tackles in 27-24 win over the 13th-ranked Wolverines...Broke up a pass against No. 8 Northwestern in 29-20 win... Broke up one pass at Penn State.

2019 (R-Fr. at Michigan State): Played in 10 games with one start...Finished with eight total tackles...Had a season-high three tackles against Western Michigan in 51-17 win...Posted two tackles at Michigan.

2018 (Fr. at Michigan State): Played in three games and utilized redshirt season... Appeared against Northwestern, Rutgers and Oregon.

High School: Prepped at Cass Technical...Ranked as the top player in the state of Michigan by Rivals.com, ESPN.com and the Detroit Free Press...Ranked as the 113th best player in the country by Rivals...247 Sports ranked him as the 260th best player in the country...Selected to play in Under Armour All-America Game in Orlando...Named Associated Press Division I Player of the Year...Named to Detroit Free Press and Detroit News Dream Team...Chosen to USA Today's All-Michigan First Team.

Career Defensive Stats

Date	Opponent	UA-At-TT	TFL	Sack	Int.	PD	FF/R
9-2-22	Tennessee Tech	1-1-2	0-0	0-0	0	0	0/0
9-10-22	at West Virginia	3-1-4	0-0	0-0	0	0	0/0
9-17-22	at Houston	0-0-0	0-0	0-0	0	1	0/0
9-24-22	Duke	3-0-3	0-0	0-0	0	0	0/0
10-1-22	Iowa State	3-0-3	0-0	0-0	0	0	0/0
10-15-22	at Oklahoma	3-2-5	0-0	0-0	0	0	0/0
10-22-22	at Baylor	1-0-1	0-0	0-0	0	0	0/0
11-5-22	Oklahoma State	1-0-1	1.0-1	0-0	0	1	0/0
11-12-22	at Texas Tech	0-0-0	0-0	0-0	0	1	0/0
11-19-22	Texas	0-0-0	0-0	0-0	0	1	0/0
11-26-22	at Kansas State	1-0-1	0-0	0-0	0	0	0/0
12-28-22	vs. Arkansas	1-0-1	0-0	0-0	0	0	0/0
2022		17-4-21	1.0-1	0-0	0	4	0/0
9-1-23	Missouri State	2-0-2	0-0	0-0	0	0	0/0
9-8-23	Illinois	0-0-0	0-0	0-0	0	1	0/0
9-23-23	BYU	1-1-2	0-0	0-0	0	1	0/0
10-7-23	UCF	0-0-0	0-0	0-0	0	1	0/0
10-14-23	at Oklahoma State	2-0-2	0-0	0-0	0	0	0/0
11-4-23	at Iowa State	1-0-1	0-0	0-0	0	0	0/0



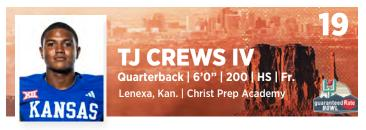
11-11-23	Texas Tech	2-1-3	0-0	0-0	0	0	0/0
11-25-23	at Cincinnati	0-1-1	0-0	0-0	0	1	0/0
2023		8-3-11	0-0	0-0	0	4	0/0
Career		25-7-32	1.0-1	0-0	0	8	0/0

Career Highs: Tackles - 5 (at Oklahoma, 10-15-22), Pass Deflections - 1 (Seven Times, MR at Cincinnati, 11-25-23), Tackles for loss - 1.0 (vs. Oklahoma State, 11-5-22).



Bio

High School: Played high school ball at Highland Park high school in Dallas ... Led the Scotts to a 9-3 record as a senior ... Also played baseball at Highland Park.



Bio

High School: Prepped at Christ Prep Academy in Lenexa, Kansas under head coach Tom Hurley...Was named the offensive MVP for the team in 2022...Scored a teamhigh 15 touchdowns as a senior...Helped Christ Prep to a 5-5 record in 2023 and was named to the National Home School Football All-Star Game in 2022.

Personal: Son of Ted and Michelle Crews...Has two siblings, Olivia and Dean.



Bio

2023 (R-So.): at Cincinnati: Assisted on a tackle in the victory over the Bearcats

2022 (So.): Tennessee Tech: Recorded a solo tackle against the Golden Eagles. at West Virginia: Did not record any stats...at Texas Tech: Made a solo tackle.

Career Defensive Stats

Date	Opponent	UA-At-TT	TFL	Sack	Int.	PD	FF/R
9-2-22	Tennessee Tech	1-0-1	0-0	0-0	0	0	0/0
11-12-22	at Texas Tech	1-0-1	0-0	0-0	0	0	0/0
11-25-23	at Cincinnati	0-1-1	0-0	0-0	0	0	0/0
2022		2-1-3	0-0	0-0	0	0	0/0

Career Highs: Tackles - 1 (Three Times, MR at Cincinnati, 11-25-23)



Bio

2023 (R-So.): Missouri State: Recorded one tackle in the season-opening win... Illinois: Produced his second tackle of the 2023 season.

2022 (R-So.): Duke: Did not record any stats...lowa State: Did not record any stats... TCU: Made a tackle (solo) against the Horned Frogs...at Oklahoma: Recorded a solo tackle against the Sooners...Texas: Recorded a solo tackle.

2021 (RS-Fr.): Saw action in a pair of home games – Kansas State and West Virginia...Played on special teams.

2020 (Fr.): Did not see game action.

High School: Played at Southmoore high school under head coach Jeremy Stark... Also played on the school's baseball team...Was named to the All-State first team on defense in 2019...Cousin, Daniel Hishaw Jr., also plays for the Jayhawks.

Career Defensive Stats

Date	Opponent	UA-At-TT	TFL	Sack	Int.	PD	FF/R
10-8-22	TCU	1-0-1	0-0	0-0	0	0	0/0
10-15-22	at Oklahoma	1-0-1	0-0	0-0	0	0	0/0
11-19-22	Texas	1-0-1	0-0	0-0	0	0	0/0
2022		3-0-3	0-0	0-0	0	0	0/0
9-1-23	Missouri State	0-1-1	0-0	0-0	0	0	0/0
9-8-23	Illinois	0-1-1	0-0	0-0	0	0	0/0
2023		0-2-2	0-0	0-0	0	0	0/0
Career		3-2-5	0-0	0-0	0	0	0/0
Career High	Career Highs: Tackles - 1 (Five Times, MR vs. Illinois, 9-8-23).						



Career Honors

2023: College Football Comeback Player of the Year Watch List... Doak Walker Award Candidate

Bic

2023 (R-So.): Missouri State: Rushed for 29 yards on four carries (7.2 avg.) and a touchdown in the first game of 2023...Illinois: Ran the ball 12 times for 98 yards (8.2 avg.) and a touchdown, second of the season...at Nevada: Totaled nine carries for 48 yards and a touchdown...BYU: Averaged 7.5 yards a carry for 60 yards on just eight chances...at Texas: Ran the ball eight times for 44 yards and a touchdown, his fourth in five games...UCF: Rushed the ball 19 times for a career-high 134 yards and two touchdowns...Averaged 7.1 yards per rush... at Oklahoma State: Carried the ball eight times for a total of 24 yards, good for three yards per carry... Oklahoma: Carried the ball 12 times for a total of 51 yards... Also tied his career high in rushing touchdowns with two... at lowa State: Carried the ball nine times for a total of 29 yards in the win over the Cyclones... Texas Tech: Carried the ball 13 times for a total of 35 yards... Kansas State: Carried the ball nine times for a total of 22 yards in the victory over the Bearcats...

2022 (R-So.): Tennessee Tech: Rushed for 56 yards and a TD on five carries... Targeted once for a five-yard reception...at West Virginia: Rushed for 63 yards and two TDs against the Mountaineers...Averaged 6.3 yards per carry on 10 rushes...at Houston: Produced consistently for the Jayhawks in win over the Cougars...Rushed for 51 yards and a TD on 11 carries...Also caught a pass for 17 yards...Averaged 4.6 yards per play on the ground...Duke: Recorded career-long TD play on a 73-yard catch and run...Rushed for 61 yards on 10 carries...Led the Jayhawks in all-purpose yards with 134...Averaged 6.1 yards/carry...lowa State: Carried the ball eight times for 28 yards and a TD for his sixth of the season.



2021 (R-Fr.): Did not see any game action.

2020 (Fr.): The team's second-leading rusher this fall, accumulating 229 net yards on 52 carries, good for an average of 4.4 yards per carry...The freshman RB found the end zone twice in his first season donning the Crimson and Blue...His long rush of the season went for 47 yards and he averaged 28.6 yards per game... Through the air, he caught five passes for a total of 28 yards, good for an average of 5.6 yards per reception...On kickoffs, returned four for 45 yards, good for an 11.2 average, with a long return of 19 yards. Coastal Carolina: Made his collegiate debut against the Chanticleers...Carried the ball two times for two yards...at Baylor: Rushed the ball once against the Bears in Waco...Oklahoma State: Gained 51 yards on five carries, with a long rush of 15 yards, against OSU, new career bests in all categories...at West Virginia: Saw playing time in Morgantown but did not record any statistics...at Kansas State: In the starting lineup at running back for the first time this season and in his collegiate career...Carried the ball six times for a total of 14 yards...Has appeared in all 5 games this season, rushing a total of 14 times for 67 yards...lowa State: Scored his first-career touchdown as a Jayhawk in the second quarter against the Cyclones for KU's first touchdown of the game...Has played in each of the team's first six games of the season, rushing a total of 20 times for 69 yards...at Oklahoma: In the third quarter, recorded a 47-yard rush, a career long... It was the second-longest rush by a Jayhawk this season and the longest rush that didn't result in a touchdown...Also set new career highs in rushing yards (73) and attempts (10); his previous bests were six rushes (accomplished on two occasions) and 51 yards...at Texas Tech: Made his third start (at RB) while playing in his eighth game of the season for the Jayhawks...In the fourth quarter he found the end zone on a 12-yard touchdown run, the second of his career...Registered a career high in rushing attempts and yards, carrying 22 times for 87 yards...His previous high of 10 carries for 73 yards came at Oklahoma (11/7)...Also caught three passes for a gain of 21 yards through the air.

High School: Rated as a three star recruit by Rivals.com, 247 Sports and ESPN... Ranked No. 25 in the state of Oklahoma, according to 247 Sports...Played in 36 games for Moore HS for head coach Brad Hill, where he rushed for 1,099 yards in his senior season...Recorded 2,544 career rushing yards and 45 touchdowns... Averaged 91.6 yards per game and 6.4 yards per carry his senior year...Named the overall or offensive player of the game six games in a row in 2019...Earned Most Valuable Player of District 6A-I-2 in 2019.

Career Rushing Stats

Curcu itu	Silling Stats				
Date	Opponent	No.	Yds.	TD	Avg.
9-12-20	Coastal Carolina	2	2	0	1.0
9-26-20	at Baylor	1	0	0	0.0
10-3-20	Oklahoma State	5	51	0	10.2
10-24-20	at Kansas State	6	14	0	2.3
10-31-20	Iowa State	6	2	1	0.3
11-7-20	at Oklahoma	10	73	0	7.3
12-5-20	at Texas Tech	22	87	1	4.0
2020		55	229	2	4.4
9-2-22	Tennessee Tech	5	56	1	11.2
9-10-22	at West Virginia	10	63	2	6.3
9-17-22	at Houston	11	51	1	4.6
9-24-22	Duke	10	64	0	6.4
10-1-22	Iowa State	8	28	1	3.5
2022		44	262	5	6.0
9-1-23	Missouri State	4	29	1	7.2
9-8-23	Illinois	12	98	1	8.2
9-16-23	at Nevada	9	48	1	5.3
9-23-23	BYU	8	60	0	7.5
9-30-23	at Texas	8	44	1	5.5
10-7-23	UCF	19	134	2	7.1
10-14-23	at Oklahoma State	8	24	0	3.0
10-28-23	Oklahoma	12	51	2	4.2
11-4-23	at Iowa State	9	29	0	3.2
11-11-23	Texas Tech	13	35	0	2.7
11-18-23	Kansas State	9	22	0	2.4
11-25-23	at Cincinnati	5	25	0	5.0
2023		116	599	8	5.2
Career		212	1,090	16	5.1
Caroor Hig	he: Duchos - 22 (at Toyas	Toch 12-5-2	(1) Varde - 17	1 (vc II	CE 10-

Career Highs: Rushes - 22 (at Texas Tech, 12-5-20), Yards - 134 (vs. UCF, 10-7-23), Touchdowns - 2 (Three Times, MR vs. Oklahoma, 10-28-23), Long - 47 (at Oklahoma, 11-7-20).

Career Receiving Stats

Date	Opponent	No.	Yds.	TD	Avg.
10-24-20	at Kansas State	1	9	0	9.0
10-31-20	Iowa State	1	-2	0	-2.0
12-5-20	at Texas Tech	3	21	0	7.0
2020		5	28	0	5.6
9-2-22	Tennessee Tech	1	5	0	5.0
9-17-22	at Houston	1	17	0	17.0
9-24-22	Duke	1	73	1	73.0
2022		3	95	1	31.7
10-28-23	Oklahoma	1	9	0	9.0
Career		9	132	1	14.7

Career Highs: Receptions - 3 (at Texas Tech, 12-5-20), Yards - 73 (vs. Duke, 9-24-22), Touchdowns - 1 (vs. Duke, 9-24-22), Long - 73 (vs. Duke, 9-24-22).



Bio

2022 (Fr.): Arkansas: Finished the game vs the Razorbacks with one tackle.

High School: Rated as a three star by Rivals and 247 Sports out of Chaminade-Madonna Prep, where he is a three-sport athlete between football, volleyball and basketball...Was named a Miami Herald 5A-Ind first-team selection in 2020 after helping Chaminade-Madonna reach the 3A championship...Recorded seven interceptions, two pass breakups and 29 tackles, in 2020...In 2019, he started as a sophomore, leading the Lions to the 3A state title...Recorded three interceptions and two forced fumbles as a sophomore...Received offers from Auburn, Arkansas and Boston College, among others.

Career Defensive Stats

Date	Opponent	UA-At-TT	TFL	Sack	Int.	PD	FF/R
12-28-22	vs. Arkansas	0-1-1	0-0	0	0	0	0/0
Career Hig	hs: Tackles - 1 (vs	Arkansas, 12-28	-22)				



Bio

2023 (R-Fr.): Has appeared in every game, contributing on special teams.

2022 (Fr.): Did not see any game action, redshirted.

High School: A 247 Sports 3-star recruit...Rated as a 2-star recruit by Rivals.com... Prepped at Mulvane High School for Coach Daniel Myears...Sports in Kansas first-team all-state as a senior...First-team all-conference and county as a senior...As a senior, totaled 37.5 tackles, 12 pass breakups and four interceptions...Also played quarterback for Mulvane and threw for 1,569 yards and 13 touchdowns, while rushing for 1,152 yards and 21 touchdowns on 183 carries.





Bio

2023 (So. at LSU): Appeared in 1 game with no starts...Pressed into action at cornerback in win over Auburn.

2021 (Fr. at LSU): Made 12 appearances as a rookie in 2021...Started at cornerback against Kansas State in the Texas Bowl...Had his best game as a Tiger in that contest, recording 5 tackles...Missed only the McNeese game in week 2.

High School: A four-star cornerback/athlete from Pensacola Catholic in the panhandle of Florida...Rated with four-stars by ESPN, 247 Sports and Rivals...247 Sports Composite rankings has him rankings...24/7 Composite Rankings have him as ranked No. 185 nationally, No. 14 at his position and No. 28 in the state of Florida... As a senior in 2020, recorded three Interceptions and had six touchdowns...In 2019 season he helped Pensacola Catholic post an 11-1 mark...Named first team 3A All-State by FloridaHSFootball.com...Selected for the Under Armour All American Game... Was also invited to the US Army All American Bowl.



Career Honors

2021 (So.): Academic All-Big 12 Football First Team.

Bic

2022 (Jr.): at West Virginia: Averaged 43 yards on three punt attempts...Stuck one punt inside the 20-yard-line...at Houston: Punted twice for an average of 43 yards per punt...Long of the game was 53 yards...One punt placed inside the 20-yard line...Duke: Punted once for 45 yards and inside the 20-yard line in win over the Blue Devils...lowa State: Punted six times for a total of 239 yards, averaging 39.8 yards/punt...Stuck three punts inside the 20-yard line...TCU: Punted three times for 125 yards, averaging 41.7 yards/punt...Punted one inside the 20-yard line...at Oklahoma: Punted five times for 212 yards, averaging 42.4 yards/punt...Stuck one inside the 20-yard line...at Total yards...Averaged 31.5 yards/punt...Oklahoma State: Punted three times for 94 yards...Stuck one punt inside the 20-yard line...at Texas Tech: Punted twice for 96 yards...Averaged 48 yards/punt with one sticking inside the 20-yard line...

2021 (So.): Posted 49 punts for 1,981 yards, averaging 40.4 yards per punt on the 12-game season for KU... South Dakota: Had a season-long punt of 59 yards and two touchbacks...Baylor: Punted a season high of eight times for 376 yards against Baylor...Tallied 16 fair catches and six punts of 50+ yards on the season, along with seven inside the 20-yard line.

2020 (Fr.): Took over the team's punting duties for the final five games of the season...Punted 38 times for 1,438 yards for an average of 37.8 yards per punt... His long punt of the year was good for 50 yards...He had a single touchback...Fair catches were called on 11 of his punts...He landed four punts within the 20-yard line...Punted the football 50 or more yards once on the year.at Kansas State: Punted for the first time of his college career during the Dillons Sunflower Showdown, registering a 32-yard punt in the second quarter...His five total punts accumulated 173 yards, good for a 34.6 average...His long punt of the day went 39 yards and one landed inside the 20-yard line...lowa State: His 44-yard punt in the first quarter eclipsed his previous season-high 39-yard punt against Kansas State...Later in the game, the freshman bested that mark on a 50-yard punt at the end of the first quarter against the Cyclones...at Oklahoma: Set new career marks in punts (nine) and punt yards (331), besting his five kick and 258 yard performance vs. Iowa State (10-31-20)...He also tallied five punts at Kansas State (10-24-20)...TCU: Set a career high in punts and punt yards with 11 punts for 408 yards on the afternoon, besting his game last week against Oklahoma when he punted nine times for 331 yards...at

Texas Tech: Punted seven times against the Red Raiders for a total of 268 yards, good for an average of 38.3 yards per punt...His long punt of the game went for 44 yards and he dropped one punt within the 20-yard line.

High School: adidas All-American out of Bixby HS under head coach Loren Montgomery...Named First Team All-State by the Tulsa World and the Oklahoman... Was Named District 6A-II-2 Special Teams Player of the Year and First Team All-District...Three-time Academic All-State selection.

Career	Punting	Stats
--------	----------------	-------

Date	Opponent	No.	Yds.	Avg.
10-24-20	at Kansas State	5	173	34.6
10-31-20	Iowa State	5	258	43.0
11-7-20	at Oklahoma	9	331	36.8
11-28-20	TCU	11	408	37.1
12-5-20	at Texas Tech	7	268	38.3
2020		38	1,438	37.8
9-3-21	South Dakota	7	281	40.1
9-10-21	at Coastal Carolina	1	38	38.0
9-18-21	Baylor	8	376	47.0
9-25-21	at Duke	4	131	38.3
10-2-21	at Iowa State	5	208	41.6
10-16-21	Texas Tech	4	129	32.3
10-23-21	Oklahoma	1	36	36.0
10-30-21	at Oklahoma State	7	310	44.3
11-6-21	Kansas State	4	177	44.2
11-13-21	at Texas	4	153	38.2
11-20-21	at TCU	3	102	34.0
11-27-21	West Virginia	1	40	40.0
2021		49	1,981	40.4
9-10-22	at West Virginia	3	129	43.0
9-17-22	at Houston	2	86	43.0
9-24-22	Duke	1	45	45.0
10-1-22	Iowa State		239	39.8
10-8-22	TCU	6 3	125	41.7
10-15-22	at Oklahoma	5	212	42.4
10-22-22	at Baylor	2 3	63	31.5
11-5-22	Oklahoma State	3	94	31.3
11-12-22	at Texas Tech	2	96	48.0
11-19-22	Texas		118	39.3
11-26-22	at Kansas State	5	190	38.0
2022		35	1,397	39.9
Career		122	4,816	39.5

Career Highs: Punts - 11 (vs. TCU, 11-28-20), Yards - 408 (vs. TCU, 11-28-20), Game average - 48.0 (at Texas Tech, 11-12-22).



Bio

2023 (R-Sr.): Missouri State: Took his first touch as a Jayhawk to the house for a 17-yard touchdown run...Illinois: Rushed for 19 yards on seven carries...at Nevada: Got 13 yards on five carries...BYU: Carried the ball twice for 17 yards (8.5 avg.)... UCF: Rushed the ball 13 times for 180 yards and two touchdowns, all KU careerhighs.. at Cincinnati: Carried the ball eight times for a total of 47 yards and a touchdown in the win over the Bearcats.

Previous: College football veteran who played four seasons at Buffalo (2018-21) and one at Georgia Tech (2022) before transferring to Kansas...Rushed for 1,049 yards and 11 touchdowns in 2021, his final season at Buffalo.

Career Rushing Stats

Date	Opponent	No.	Yds.	TD	Avg.
9-1-23	Missouri State	6	40	1	6.7
9-8-23	Illinois	7	19	0	2.7
9-16-23	at Nevada	5	13	0	2.6
9-23-23	BYU	2	17	0	8.5
10-7-23	UCF	13	91	2	7.0
11-25-23	at Cincinnati	8	47	1	5.9
2023		41	227	4	5.5

Career Highs: Rushes - 13 (vs. UCF, 10-7-23), Yards - 91 (vs. UCF, 10-7-23), Touchdowns - 2 (vs. UCF, 10-7-23)





Bio

2023 (R-Fr.): Appeared in the season opener against Missouri State, recorded no stats.

2022 (Fr.): Redshirted in his first season at Kansas.



Bio

2023 (R-So.): Appeared in one game this season, recording no stats.

2021 (R-Fr.): Saw game action on special teams for the Jayhawks in three games.

2020 (Fr.): Did not see game action.

High School: Rated as a three star recruit by Rivals.com, 247 Sports and ESPN... Ranked as the No. 11 recruit in the state of Oklahoma according to Rivals and No. 58 in his position in the country...Started as a linebacker for Booker T. Washington HS under head coach Brad Calip...In the 2018 season he recorded 119 tackles with 93 solo and 14 sacks, which helped Booker T. reach the class 6A state semifinals.



Bio

High School: A 247 Sports and Rivals 3-star recruit...Ranked as the No. 83 prospect in the state of California by Rivals...Rushed for 1,035 yards and 16 touchdowns on 152 carries as a senior...Finished high school career with 1,964 rushing yards and 25 touchdowns...Also had 37 catches for 263 yards in his career...First-Team All-Marmonte League as a senior...Named to the CIF Upper Division Team...Finished his career with three-straight 100-yard contests...Rushed for a season-high 180 yards against Calabasas.



Bio

High School: A 247 Sports and Rivals 3-star recruit...Played for Coach Rick LaFavers at Ridge Point...Touchdown Club of Houston 2022 Defensive Player of the Year finalist...Totaled 45 tackles as a senior with three tackles-for-loss and two interceptions...Finished his three-year varsity career with 191 tackles and nine interceptions...Helped his team to a 10-3 record and 8-0 district mark as a senior...Named to the District 20-6A First-Team as a junior...Named District 20-6A Defensive Newcomer of the Year as a sophomore in 2020...Also lettered in track and field.



Bio

2023 (Jr): Missouri State: Recorded a tackle for loss and four total tackles in first game at Kansas...Illinois: Sacked the quarterback and earned another tackle for loss totaling two...Ended the night with six total tackles...at Nevada: Forced his first fumble as a Jayhawk...Recorded an 11-yard tackle for loss...Recorded three total tackles...BYU: Sacked the quarterback once for a loss of 10 yards...Totaled three solo tackles...at Texas: Totaled nine tackles (five solo) in the game... at Oklahoma State: Tied his career high in tackles with nine, seven of which were solo... Oklahoma: Recorded five tackles in the contest, four of which being solo... at lowa State: Recorded two total tackles in the win over the Cyclones... Also recorded a tackle for loss... Texas Tech: Recorded two solo tackles in the contest... Kansas State: Recorded four tackles (all solo) in the contest... at Cincinnati: Totaled seven tackles (three solo) in the victory over the Bearcats.

2022 (Jr. at Bowling Green): Played in all 13 of BGSU's games...Made a careerhigh eight tackles in season opener at UCLA...Notched six tackles and 1.0 sacks against Eastern Kentucky...Recorded five tackles and forced two fumbles inside the BGSU's five-yard line against Marshall...Made four tackles, 0.5 sack, forced a fumble and broke up a pass at Mississippi State...Made three stops and recovered a fumble at Akron...Notched three tackles in win over Miami (OH)...Recorded three stops at Central Michigan...Recorded three tackles in win over Western Michigan... Made four stops and 1.5 TFLs against Kent State...Notched eight tackles at Ohio... Made three stops in the Quick Lane Bowl against New Mexico State.

2021 (So. at Bowling Green): Played in all 12 of BGSU's games...Made 22 total tackles and 1.0 TFL...Recovered a fumble at Tennessee...Made three stops at Tennessee, vs. Murray State and at Minnesota...Notched his lone TFL against Ohio.

2020 (Fr. at Bowling Green): Played all five games for the Falcons...Posted his first career tackle at Akron.

High School: Played three years of varsity football for Chris Wood at Har-Ber High School...2019 all-state outside linebacker...2018 all-conference...Earned Jonesboro Sun's "Best Under The Sun" recognition in 2018...2017 defensive skill player of the year...Named a team captain.

Career Defensive Stats

Date	Opponent	UA-At-TT	TFL	Sack	Int.	PD	FF/R
9-1-23	Missouri State	2-2-4	0.5-2	0-0	0	1	0/0
9-8-23	Illinois	3-3-6	2.0-7	1.0-6	0	1	0/0
9-16-23	at Nevada	2-1-3	1.0-11	0-0	0	0	1/0
9-23-23	BYU	3-0-3	1.0-10	1.0-10	0	0	0/0
9-30-23	at Texas	5-4-9	0-0	0-0	0	0	0/0
10-14-23	at Oklahoma State	7-2-9	0-0	0-0	0	0	0/0
10-28-23	Oklahoma	4-1-5	0-0	0-0	0	0	1/1
11-4-23	at Iowa State	1-1-2	1.0-2	0-0	0	0	0/0
11-11-23	Texas Tech	2-0-2	0-0	0-0	0	0	0/0
11-18-23	Kansas State	4-0-4	0-0	0-0	0	0	0/0
11-25-23	at Cincinnati	3-4-7	0-0	0-0	0	0	0/0
2023		36-18-54	4.5-32	1.0-16	0	2	2/1

Career Highs: Tackles - 9 (Two Times, MR at Oklahoma State, 10-14-23), Tackles for loss - 2 (vs. Illinois, 9-8-23), Sacks - 1.0 (Two Times, MR vs. BYU, 9-23-23), Pass deflections - 1 (Two Times, MR vs. Illinois, 9-8-23)





Rio

2023 (Jr): Missouri State: Ran the ball eight times for 48 yards and a touchdown in the season-opening win... at Cincinnati: Carried the ball twice for a total of 21 yards, good for over 10 yards per carry.

2022 (R-So.): Tennessee Tech: Carried the ball eight times against the Golden Eagles for 70 yards and a TD...Recorded a 30-yard run and averaged 8.8 yards a carry...at West Virginia: Carried the ball once for seven yards against the Mountaineers...at Houston: Broke away for a 30-yard rush against the Cougars... Recorded a catch for 13 yards...lowa State: Returned two kickoffs for a total of 58 yards in win over the Cyclones...TCU: Rushed the ball once for a game-long 40 yards...at Oklahoma: Rushed for one yard on three carries against the Sooners... at Baylor: Caught one pass for 12 yards...Texas: Rushed for 11 yards on five touches against the Longhorns...Returned three kicks for 63 yards, longest being a 34-yard return.

2021 (R-Fr. at Nebraska): Appeared in seven games, rushing 30 times for 116 yards and one touchdown...Made his Cornhusker debut against Fordham, rushing nine times for 31 yards and two touchdowns...Had three carries for 15 yards at No. 20 Michigan State...Also had a 14-yard reception against the Spartans...Had five carries for 26 yards against Northwestern, including a four-yard touchdown run... Had four carries for 19 yards at Minnesota...Named to Nebraska Scholar-Athlete Honor Roll in spring, 2021.

2020 (Fr. at Nebraska): Did not see game action, redshirted.

High School: Prepped at Edison High School in Oklahoma, where he set school record for career rushing yards...Morrison broke the previous record (4,009), held by Spencer Tillman, who went on to be an All-American at Oklahoma and a Super Bowl champion...Morrison had 1,798 rushing yards as a senior, averaging nearly 10 yards per carry, while scoring 26 touchdowns...Also caught eight passes for 276 yards...Named district offensive player of the year, in addition to winning the Ford Award as the player of the year in Northeast Oklahoma...State's leading rusher as a junior with 2,728 yards...Also scored 39 total touchdowns and averaged 12.8 yards per carry...Tulsa World All-State First Team member...Consensus four-star recruit.

Career Rushing Stats

Date	Opponent	No.	Yds.	TD	Avg.
9-2-22	Tennessee Tech	8	70	1	8;8
9-10-22	at West Virginia	1	7	0	7.0
9-17-22	at Houston	1	30	0	30.0
9-24-22	Duke	2	3	0	1.5
10-8-22	TCU	1	40	0	40.0
10-15-22	at Oklahoma	3	1	0	0.3
10-22-22	at Baylor	2	3	0	1.5
11-19-22	Texas	5	11	0	2.2
2022		23	165	1	7.2
9-1-23	Missouri State	8	41	1	5.1
11-25-23	at Cincinnati	2	21	0	10.5
2023		10	62	0	6.2
Career		33	227	2	6.9
Caroor High	e: Duchoc - Q (Two Timo	c MD vc Mice	COURT STATE	0-1-27\ \	/ardc

Career Highs: Rushes - 8 (Two Times, MR vs. Missouri State, 9-1-23), Yards - 70 (vs. Tennessee Tech, 9-2-22), Touchdowns - 1 (Two Times, MR vs. Missouri State, 9-1-23).

Career Receiving Stats

Date	Opponent	No.	Yds.	TD	Avg.
9-17-22	at Houston	1	13	0	13.0
10-8-22	TCU	1	1	0	1.0
10-22-22	at Baylor	1	12	0	12.0
2022		3	26	0	8.7
11-18-23	Kansas State	2	17	0	8.5
Career		5	43	0	8.6
Caroor High	he: Docantions - 2 (vs K	ancac State 11	_10_27\ Var	dc - 17 (v	c

Career Highs: Receptions - 2 (vs. Kansas State, 11-18-23), Yards - 17 (vs. Kansas State, 11-18-23)

Career Kick Return Stats

Date	Opponent	No.	Yds.	TD	Avg.
10-1-22	Iowa State	2	58	0	29.0
11-19-22	Texas	3	63	0	21.0
12-28-22	vs. Arkansas	1	7	0	7.0
2022		6	128	0	21.3
Career		6	128	0	21.3

Career Highs: Returns - 3 (vs. Texas, 11-19-22), Yards - 63 (vs. Texas, 11-19-22)



Bio

High School: A 247 Sports and Rivals 3-star recruit...Ranked as the 11th best prospect in the state of Michigan by 247 and the 12th best by Rivals...Named to the 2022 Michigan Associated Press Division 3-4 All-State Team...Attended the same high school as current Jayhawks Rich Miller and Marvin Grant... Posted 33 tackles, 2.0 TFL's, and eight interceptions, including five interceptions returned for a touchdown as a senior...On offense, caught 46 passes for 791 yards and 11 touchdowns...Helped lead his team to back-to-back state championships...As a senior, MLK High School topped Muskegon 56-27 to claim the state title...In 2021, MLK topped DeWitt 25-21 for the championship.



Career Honors

2023 (Sr.): Preseason All-Big 12 Third Team (Athlon)...2021 (Jr.): Honorable Mention All-Big 12.

Bio

2023 (Sr.): Missouri State: Totaled a team-best seven tackles with six solo in the first game of 2023...Illinois: Recorded two solo tackles...at Nevada: Produced 1.5 tackles for loss for his first in 2023...Totaled four solo tackles and two assists for six total...BYU: Recorded four total tackles, three assisted...at Texas: Earned three tackles, all solo...UCF: Totaled five tackles, three solo...Assisted on a tackle for loss... at Oklahoma State: Notched five tackles in the contest, three of which were solo... Oklahoma: Recorded three tackles in the contest, two of which being solo...at lowa State: Notched eight total tackles in the win... Also recorded a sack for a loss of seven yards...Texas Tech: Tallied eight tackles (seven solo), also recorded a sack for a loss of five yards in the contest...Kansas State: Recorded three solo tackles and a pass breakup in the contest...at Cincinnati: Tallied two tackles and a pass breakup in the victory over the Bearcats.

2022 (Sr.): Tennessee Tech: Started at linebacker for the Jayhawks...Recorded six tackles in season opener (two solo, four assisted)...at West Virginia: The sophomore led both teams with 12 tackles (seven solo, five assisted)...Second career game with 10-plus tackles...at Houston: Led both teams in tackles for second game in a row with nine against the Cougars (seven solo, two assisted)...Recorded a TFL of seven yards...Duke: Recorded four tackles (solo) in win over the Blue Devils...lowa State: Logged seven tackles (two solo, five assisted) in win over the Cyclones...Also assisted on a TFL of one yard...TCU: Compiled nine tackles (five solo, four assisted), one being an assisted TFL of a yard...at Oklahoma: Recorded nine tackles against the Sooners (four solo, five assisted)...at Baylor: Made seven tackles (six solo, one assisted)...Oklahoma State: Recorded six tackles against the Cowboys (five solo, one assisted)...Logged a sack for a loss of four yards...Grabbed an interception late in the game for a 37-yard return...at Texas Tech: Made six tackles (four solo, two assisted)...Texas: Compiled four tackles (three solo, one assisted)...Hurried the QB once...at Kansas State: Finished with four tackles, all being solo...Arkansas: Lead the Jayhawks with eleven total tackles (three solo, 8 assisted) vs the Razorbacks in the AutoZone Liberty Bowl.

2021 (Jr.): Saw action in all 12 games for KU, while starting in nine...Made his KU debut against South Dakota...Ranked 54th in the league and second on the Jayhawks with 79 total tackles on the season (57 solo, 22 assisted)...Also contributed five tackles-for-loss and two sacks on the season...Had one forced fumble and one fumble recovery...Duke: Recorded a career high 14 tackles against the Blue Devils with seven solo stops and seven assists...at lowa St.: Posted five tackles, including three solo tackles...Texas Tech: Finished with seven solo tackles and one sack against the Red Raiders...The seven solo tackles tied his career high... at Oklahoma St.: Posted nine tackles and one tackle-for-loss against the Cowboys... Had seven solo tackles and two assists...Kansas St.: Finished with a career-high eight solo tackles and one pass breakup...at Texas: Tied his career high with eight solo tackles, and picked up a tackle-for-loss and fumble recovery...West Virginia:



Finished with nine tackles, two tackles-for-loss and one sack in the season finale against the Mountaineers.

2020 (So. at Buffalo): Appeared in seven games... Had 13 tackles, including a tackle for loss on the season... Named Academic All-MAC... Had five tackles and a tackle for loss at Northern Illinois (11/4)... Had two tackles against Miami (OH) (11/10)... Had three tackles against Bowling Green (11/17)... Also registered a tackle against Kent State (11/28), Akron (12/12) and Marshall (12/25).

2019 (Fr. at Buffalo): Saw action in all 13 games, primarily on special teams... Had nine tackles on the season... Had a season-best two tackles at Eastern Michigan (11/2).

High School: Linebacker from Martin Luther King High School in Detroit... Helped lead the Crusaders to a state championship in 2016 and 2018... Named Detroit News first-team All-State and MLive second-team All-State in 2018... Named first-team Detroit News All-Detroit his senior season.

Career Defensive Stats

Career De	rensive Stats						
Date	Opponent	UA-At-TT	TFL	Sack	Int.	PD	FF/R
9-3-21	South Dakota	1-0-1	0-0	0-0	0	0	0/0
9-10-21	at Coastal Carolina	2-2-4	0-0	0-0	0	1	0/0
9-18-21	Baylor	1-0-1	0-0	0-0	0	0	0/0
9-25-21	at Duke	7-7-14	0-0	0-0	0	0	0/0
10-2-21	at Iowa State	3-2-5	0-0	0-0	0	0	0/0
10-16-21	Texas Tech	7-0-7	1.0-1	1.0-12	0	0	0/0
10-23-21	Oklahoma	3-3-6	0-0	0-0	0	0	1/0
10-30-21	at Oklahoma State	7-2-9	1.0-2	0-0	0	0	0/0
11-6-21	Kansas State	8-0-8	0-0	0-0	0	1	0/0
11-13-21	at Texas	8-0-8	1.0-1	0-0	0	0	0/1
11-20-21	at TCU	3-4-7	0-0	0-0	0	0	0/0
11-27-21	West Virginia	7-2-9	2.0-15	1.0-14	0	0	0/0
2021		57-22-79	5.0-19	2.0-26	0	2	1/1
9-2-22	Tennessee Tech	2-4-6	0-0	0-0	0	0	0/0
9-10-22	at West Virginia	7-5-12	0-0	0-0	0	0	0/0
9-17-22	at Houston	7-2-9	1.0-7	0-0	0	0	0/0
9-24-22	Duke	4-0-4	0-0	0-0	0	0	0/0
10-1-22	Iowa State	2-5-7	0.5-1	0-0	0	0	0/0
10-8-22	TCU	5-4-9	0.5-1	0-0	0	0	0/0
10-15-22	at Oklahoma	4-5-9	0-0	0-0	0	0	0/0
10-22-22	at Baylor	6-1-7	0-0	0-0	0	0	0/0
11-5-22	Oklahoma State	5-1-6	1.0-4	1.0-4	1	1	0/0
11-12-22	at Texas Tech	4-2-6	0-0	0-0	0	0	0/0
11-19-22	Texas	3-1-4	0-0	0-0	0	0	0/0
11-26-22	at Kansas State	4-0-4	0-0	0-0	0	0	0/0
12-28-22	vs. Arkansas	3-8-11	0-0	0-0	0	0	0/0
2022		56-38-94	3.0-13	1.0-4	1	1	0/0
9-1-23	Missouri State	6-1-7	0-0	0-0	0	0	0/0
9-8-23	Illinois	2-0-2	0-0	0-0	0	0	0/0
9-16-23	at Nevada	4-2-6	1.5-5	0-0	0	0	0/0
9-23-23	BYU	1-3-4	0-0	0-0	0	0	0/0
9-30-23	at Texas	3-0-3	0-0	0-0	0	0	0/0
10-7-23	UCF	3-2-5	0.5-0	0-0	0	0	0/0
10-14-23	at Oklahoma State		0-0	0-0	0	0	0/0
10-28-23	Oklahoma	2-1-3	0-0	0-0	0	0	0/0
11-4-23	at Iowa State	5-3-8	1.0-7	1.0-7	0	0	0/0
11-11-23	Texas Tech	7-1-8	1.0-5	1.0-5	0	0	0/0
11-18-23	Kansas State	3-0-3	0-0	0-0	0	<u>y</u>	0/0
11-25-23	at Cincinnati	0-2-2	0-0	0-0	0	1	0/0
2023	at officialists	39-17-56	4.0-17	2.0-12	0	2	0/0
Career		152-77-229	12.0-49	5.0-35		5	1/1
		,,	.2.0 -73	2.0 33	_		., .



Bio

High School: Played at Bentonville West High School, where he accumulated over 1,500 rushing yards and 700 career receiving yards...Tallied 17 total touchdowns... Was named Arkansas 7A West Second Team All-Conference...Was named a team captain at Bentonville West High School.



Bio

2023 (So.): Has appeared in 10 games, contributing on special teams.

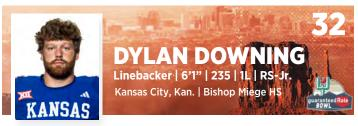
2022 (R-Fr.): Texas: Saw the field for the first time, recorded a solo tackle late in the second half.

2021 (Fr.): Did not see game action, redshirted.

High School: He was a two year varsity starter for San Luis Obispo High School before moving to lowa... He then was a varsity starter for his senior year at Valley High School in West Des Moines, lowa...Finished his high school career with 255 tackles, 19 tackles-for-loss, 43 passes broken up, three interceptions and three forced fumbles...Earned All-League and All-State honors as a junior and senior.

Career Defensive Stats

Date	Opponent	UA-At-TT	TFL	Sack	Int.	PD	FF/R
11-19-22	Texas	1-0-1	0-0	0-0	0	0	0/0
Career Hig	hs: Tackles - 1 (\						



Bio

2023 (R-Jr.): Has appeared in all 12 games, contributing primarily on special teams...at Cincinnati: Recorded a tackle in the victory.

2022 (R-So.): Duke: Saw playing time, did not record any stats...lowa State: Did not record any stats...TCU: Recorded a tackle (solo) against the Horned Frogs...at Texas Tech: Recorded a solo tackle against the Red Raiders...at Kansas State: Finished the game vs the Wildcats with two tackles, both being solo.

2021 (R-Fr.): Contributed for the Jayhawks in nine games...Did not record any stats.

2020 (Fr.): Contributed for the Jayhawks in nine games...Did not record any stats.

High School: Played for Bishop Miege High School...Helped lead the team to four-straight state championships, starting all four years...Received Bobby Bell Award given to the top lineman/linebacker in small class football in the Kansas City metro area...Recorded 131 total tackles his senior year of high school...Junior year registered 142 tackles, three forced fumbles, one sack and two interceptions... Sophomore year also recorded over 100 tackles with a total of 102...Also punted, averaging 45.7 yards per punt as a junior.

Career Defensive Stats

Date	Opponent	UA-At-TT	TFL	Sack	Int.	PD	FF/R	
10-8-22	TCU	1-0-1	0-0	0-0	0	0	0/0	
11-12-22	at Texas Tech	1-0-1	0-0	0-0	0	0	0/0	
11-26-22	at Kansas State	2-0-2	0-0	0-0	0	0	0/0	
2022		4-0-4	0-0	0-0	0	0	0/0	
11-25-23	at Cincinnati	1-0-1	0-0	0-0	0	0	0/0	
Career		5-0-5	0-0	0-0	0	0	0/0	
Career Highs: Tackles - 2 (at Kansas State, 11-26-22).								





Bio

2023 (R-So.): Has seen action in five games, connecting on 6-of-6 extra point attempts...at Iowa State: Made both of his PAT attempts in the win over Iowa State.

2023 (R-Fr.): Appeared in three games, connecting on one field goal and going 9-for-9 on extra point attempts.

2021 (Fr): Did not see game action.

Career Kicking Stats

Date	Opponent	FGM-A	Pct.	XPM-A	Pct. F	Pts.
11-19-22	Texas	0-0	0.00	2-2	100.0	2
11-26-22	at Kansas State	0-0	0.00	3-3	100.0	3
12-28-22	vs. Arkansas	1-1	100.0	4-4	100.0	7
2022		1-1	100.0	9-9	100.0	12
9-1-23	Missouri State	0-0	0.0	1-1	100.0	1
10-7-23	UCF	0-0	0.0	1-1	100.0	1
10-14-23	at Oklahoma State	0-0	0.0	1-1	100.0	1
11-4-23	at Iowa State	0-1	0.0	2-2	100.0	2
11-25-23	at Cincinnati	0-0	0.0	1-1	100.0	1
2023		0-1	0.0	6-6	100.0	6
Career		1-2	50.0	13-13	100.0	18

Career Highs: Long - 36 (vs. Arkansas, 12-28-22), Field Goals Made - 1 (vs. Arkansas, 12-28-22), Extra Points Made - 4 (vs. Arkansas, 12-28-22), Points - 7 (vs. Arkansas, 12-28-22).



Bio

2023 (R-Jr.): Has appeared in 11 games, contributing primarily on special teams.

2022 (Jr.): Appeared in two games, redshirted.

Previous: Transferred to Kansas from Golden West College ahead of the 2022 season...Played two seasons at Golden West.

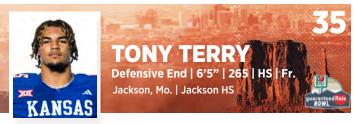


Bio

2021 (So. at Butler CC): Did not record any stats.

2019 (Fr. at South Dakota): Spent his freshman season at South Dakota, playing in four games...Caught two passes for 73 yards, including his first career touchdown against Northern Iowa, which came on a 56-yard strike.

High School: Prepped at Shawnee Mission North High School...Was selected to play in the 28th Kansas vs. Missouri All-Star Game, where he was the MVP with a 165-yard and one touchdown rushing performance.



Bio

High School: Attended Jackson High School in Jackson, Missouri, where he was named Class 5 All-Region and SEMO All-Conference honors...Recorded 143 career tackles, 29 tackles-for-loss, six socks and eight blocked kicks...Was a part of a standout defense that recorded six shutouts over his last two seasons, allowing an average of 11.3 points per game during the span...Was a finalist for the Derland Moore Award for the top defensive player in the SEMO Conference...Began playing football in second grade and played tight end/wide receiver until reaching high school.



Bio

High School: Played for Jon Holmes at Bishop Miege High School...Was named the 2022 Otis Taylor Award Winner, awarded to the Kansas City Metro's best wide receiver/tight end...Caught 84 passes for 1,309 yards and 17 touchdowns in 2022... Helped Bishop Miege to the Class 4A State Title in 2022...Was selected to play in the 2023 Kansas Shrine Bowl...Received an invite to the Blue-Grey All-American Bowl.



Bio

2023 (R-Sr.): Illinois: Sacked the quarterback for a loss of one...Recorded two solo tackles...at Nevada: Got the start and produced two total tackles...at Texas: Produced one solo tackle in the contest...UCF: Totaled two tackles in the game, both solo...at Oklahoma State: Recorded two tackles, one solo, also assisted a tackle for loss...Oklahoma: Recorded three tackles in the victory over the Sooners, two of which being solo... Kansas State: Recorded a solo tackle...at Cincinnati: Recorded four tackles in the win over the Bearcats.

2022 (Sr. at Utah State): Totaled 31 tackles during his junior season, recording 3.0 tackles-for-loss, 1 sack and 1 pass break up...Opened the season against UConn, recording 0.5 tackle-for-loss and an assisted tackle...Assisted on a tackle in the loss to Alabama...Assisted on a tackle-for-loss against Weber State...Recorded three tackles against UNLV...Tallied three tackles against BYU...Recorded three tackles and an assisted tackle-for-loss against Air Force...Added three tackles against Colorado State...Had a season high four tackles against Wyoming, also added a pass break up...Recorded three tackles and a sack against New Mexico...Added two tackles against Hawaii...Saw action against San Jose State Recorded two tackles against Boise State...:Finished off his season with 4 tackles and an assisted tackle-for-loss in the bowl game against Memphis.

2021 (Jr. at Utah State): Played in all 14 games, making eight starts... Finished the season with 29 tackles (18-solo, 11-assist), which included 3.5 sacks and 7.5 tackles for loss, to go along with one pass breakup and a safety... Had three tackles, including 1.0 sacks and a career-best 2.0 tackles for loss, and a safety at Washington State in the season opener... Had a career-high four tackles at Air Force... Had 1.5 tackles for loss as part of his career-high-tying four stops against Boise State... Recorded a career-best 1.5 sacks at New Mexico State...Had three tackles, to go along with his first-career pass breakup, at New Mexico...Had two tackles, including 0.5 tackles for loss, at No. 19 San Diego State in the Mountain West Championship Game.



2020 (RS-So. at Miami): Saw action in four games...Made season debut in romp of Florida State...Played in road win at Virginia Tech...Competed in regular season finale against North Carolina...Had one tackle in 2020 Cheez-It Bowl against Oklahoma State.

2019 (RS-Fr. at Miami): Saw action in one game during regular season...Missed most of season while recovering from offseason surgery.

2018 (Fr. at Miami): Saw action in four games in regular season...Totaled five tackles...Made career debut in win over Savannah State, finishing with three tackles...Posted career-high two tackles for loss against Tigers...Had one tackle in win over FIU...Lone tackle in regular season finale vs. Pittsburgh was half tackle for loss...Redshirted season.

High School: Four-star prospect by ESPN.com and earned a three-star rating from 247Sports.com and Rivals.com... Rated as the 23rd-best prospect at his position by ESPN.com and No. 38 at his position by 247Sports.com...Selected to the 2017 Miami Herald All-Dade First Team...Helped guide South Dade High School in Homestead, Florida, to the Class 8A Regional Playoffs and a 9-2 record during his senior year, as he registered 87 total tackles and forced a pair of fumbles...Was named to the 2016 Miami Herald All-Dade First Team as a junior while playing for Keys Gate HS... Logged 63 tackles and registered 15 sacks during junior season.

Career Defensive Stats

Date	Opponent	UA-At-TT	TFL	Sack	Int.	PD	FF/R
9-8-23	Illinois	2-0-2	1.0-1	1.0-1	0	0	0/0
9-16-23	at Nevada	1-1-2	0-0	0-0	0	0	0/0
9-30-23	at Texas	1-0-1	0-0	0-0	0	0	0/0
10-7-23	UCF	2-0-2	0-0	0-0	0	0	0/0
10-14-23	at Oklahoma State	1-1-2	0.5-1	0-0	0	0	0/0
10-28-23	Oklahoma	2-1-3	0-0	0-0	0	0	0/0
11-18-23	Kansas State	1-0-1	0-0	0-0	0	0	0/0
11-25-23	at Cincinnati	1-3-4	0-0	0-0	0	0	0/0
2023		11-6-17	1.5-2	1.0-1	0	0	0/0

Career Highs: Tackles - 4 (at Cincinnati, 11-25-23), Sacks - 1 (vs. Illinois, 9-8-23), Tackles for loss - 1 (vs. Illinois, 9-8-23)



Bio

2023 (R-So.): Has appeared in all 12 games...Serves as KU's holder on extra points and field goals.

2022 (R-Fr.): Texas: Made his Jayhawk debut against the Longhorns ... Punted once for 28 yards.

2021 (Fr.): Did not see game action.

High School: Participated at the Kohl's National Scholarship Camp in July, 2020... Also earned an invite to the 2020 Kohl's National Underclassman Challenge and the 2019 Kohl's Winter Showcase Camp...Averaged 43.1 yards per punt as a senior with a long of 78 yards...First-Team All-Conference as a junior and senior...MaxPreps First-Team All-State as a senior.

Career Punting Stats

Date	Opponent	No.	Yds.	Avg.
11-19-22	Texas	1	28	28.0
12-28-22	vs. Arkansas	4	158	39.5
2022		5	186	37.2

Career highs: Punts - 4 (vs. Arkansas, 12-28-22), Yards - 158 (vs. Arkansas, 12-28-22), Game average - 39.5 (vs. Arkansas, 12-28-22).



Bio

2023 (R-Sr.): Missouri State: Produced two tackles for loss totaling a team-high seven tackles...Illinois: Recorded three total tackles and assisted on one tackle for loss...BYU: Totaled two solo tackles in the contest...at Texas: Assisted on a sack for a loss of one yard...Totaled one tackle...UCF: Assisted on a tackle for his only tackle of the game... Oklahoma: Assisted a tackle in the victory over the Sooners... at lowa State: Assisted on four tackles in the win over the Cyclones... Texas Tech: Recorded two solo tackles in the contest... Kansas State: Recorded three solo tackles, including a tackle for loss in the contest... at Cincinnati: Recorded three tackles in the win over the Bearcats...

2022 (R-Sr.): Tennessee Tech: Made three tackles in season opener (one solo, two assisted)...Recorded a half-sack for a loss of two yards...One-and-a-half TFL for five yards...at West Virginia: Recorded two tackles (one solo, one assisted) in win over the Mountaineers...at Houston: Listed four tackles (two solo, two assisted) against the Cougars...Duke: Did not record any stats...lowa State: Did not record any stats...TCU: Recorded a tackle (assisted)...at Oklahoma: Recorded a solo tackle and a QB hurry...Recovered two fumbles against the Sooners...at Baylor: Made two tackles (one solo, one assisted)...Oklahoma State: Assisted on two tackles, one of them being a sack against the Cowboys...at Texas Tech: Made a solo tackle...Texas: Compiled two solo tackles against the Longhorns...Arkansas: Finished with three tackles, all being assisted...He also registered a pass breakup in the Liberty Bowl vs the Razorbacks.

2021 (R-Jr.): Contributed in three games for KU, before using a redshirt season... Had six tackles on the year (four solo, two assisted)...at Coastal Carolina: Posted two solo tackles from his defensive end spot...at Duke: Recorded his first career fumble recovery and registered three tackles.

2020 (Jr.): Saw playing time in eight of KU's nine games this fall, missing only the season finale at Texas Tech...Made seven tackles in those eight games, five solo and two assisted...Also recorded 1.0 TFL (for a loss of a yard). Coastal Carolina: Saw playing time against the Chanticleers in the Jayhawks' season opener but did not record any stats...at Baylor: Assisted on two tackles against the Bears for his first-career KU stats...Oklahoma State: Made three solo tackles against OSU, one for a loss of a yard, the first TFL of his Kansas career...at West Virginia: Played in his fourth-straight game of the season in Morgantown...Did not record any stats...at Kansas State: Played in his fifth-straight game of the season, making one solo tackle on the afternoon...lowa State: Contributed a solo tackle against the Cyclones...Has seen playing time in each of KU's first six games of the season...at Oklahoma: Did not register any stats while playing in his seventh game of the season in Norman... TCU: Again saw playing time for the Jayhawks without registering any stats.

2019 (So.): Made appearances in six games without recording any stats for the season. Indiana State: Saw playing time but did not record any stats...West Virginia: Made his second appearance as a Jayhawk, but did not record any statistics against the Mountaineers...Oklahoma: Took to the field against the Sooners, but did not record any stats...at Texas: Saw playing time in Austin, but did not record any stats... Saw playing time at home vs. both Texas Tech and Kansas State, but did not record any statistics...at Oklahoma State: Did not play in Stillwater.

Career Defensive Stats

Date	Opponent	UA-At-TT	TFL	Sack	Int.	PD	FF/R
9-26-20	at Baylor	0-2-2	0.0	0-0	0	0	0/0
10-3-20	Oklahoma State	3-0-3	1.0-1	0-0	0	0	0/0
10-24-20	at Kansas State	1-0-1	0-0	0-0	0	0	0/0
10-31-20	Iowa State	1-0-1	0-0	0-0	0	0	0/0
2020		5-2-7	1.0-1	0.0	0	0	0/0
9-3-21	South Dakota	1-0-1	0-0	0-0	0	0	0/0
9-10-21	at Coastal Carolina	2-0-2	0-0	0-0	0	0	0/0
9-25-21	at Duke	1-2-3	0-0	0-0	0	0	0/1
2021		4-2-6	0-0	0-0	0	0	0/1
9-2-22	Tennessee Tech	1-2-3	1.5-5	0.5-2	0	0	0/0
9-10-22	at West Virginia	1-1-2	0-0	0-0	0	0	0/0
9-17-22	at Houston	2-2-4	0-0	0-0	0	0	0/0
10-8-22	TCU	0-1-1	0-0	0-0	0	0	0/0
10-15-22	at Oklahoma	1-0-1	0-0	0-0	0	0	0/0
10-22-22	at Baylor	1-1-2	0-0	0-0	0	0	0/0
11-5-22	Oklahoma State	0-2-2	0.5-0	0-0	0	0	0/0



11-12-22	at Texas Tech	1-0-1	0-0	0-0	0	0	0/0
11-19-22	Texas	2-0-2	0-0	0-0	0	0	0/0
12-28-22	vs. Arkansas	0-3-3	0-0	0-0	0	1	0/0
2022		9-12-21	2.0-5	0.5-2	0	1	0/0
9-1-23	Missouri State	2-5-7	2.0-3	0-0	0	0	0/0
9-8-23	Illinois	0-3-3	0.5-1	0-0	0	0	0/0
9-23-23	BYU	2-0-2	0-0	0-0	0	0	0/0
9-30-23	at Texas	0-1-1	0.5-1	0.5-1	0	0	0/0
10-7-23	UCF	0-1-1	0-0	0-0	0	0	0/0
10-28-23	Oklahoma	0-1-1	0-0	0-0	0	0	0/0
11-4-23	at Iowa State	0-4-4	0-0	0-0	0	0	0/0
11-11-23	Texas Tech	2-0-2	0-0	0-0	0	0	0/0
11-18-23	Kansas State	3-0-3	1.0-1	0-0	0	0	0/0
11-25-23	at Cincinnati	1-2-3	0-0	0-0	0	0	0/0
2023		10-17-27	4.0-6	0.5-1	0	0	0/0
Career		28-33-61	7.0-12	1.0-3	0	1	0/1
Carpor High	se Tacklos - 7 (vs. l	Missouri Stat	9-1-27	() Tack	as for	Loss -	20

Career Highs: Tackles - 7 (vs. Missouri State, 9-1-23), Tackles for Loss - 2.0 (vs. Missouri State, 9-1-23), Sacks - 0.5 (Two Times, MR at Texas, 9-30-23) Fumble recoveries - 1 (at Duke, 9-25-21).



Bio

High School: Prepped at Blue Valley West high school under head coach Josh Koerkenmeier...Was named First Team All-State and First Team All-Conference as a defensive back in 2022...Was named Second Team all EKL as a wide receiver... Selected to play in the 2023 Kansas Shrine Bowl...Finished the 2023 season with 15.5 tackles, 3 pass deflections and an interception, while catching 31 passes for 551 yards and 8 touchdowns.



Bio

2023 (R-So.): Has not seen game action.

2022 (R-Fr.): Did not see game action.

2021 (Fr.): Did not see game action, redshirted.

High School: Four-year starter for Lawrence High, where he played for coach Steve Rampy...Helped his team go 17-3 during his junior and senior seasons... First-Team All-Metro, as selected by PrepsKC...First-Team All-State All Classes... Kansas High School Defensive Player of the Year finalist...First-Team All-Sunflower League.



Career Honors

2021 (So.): Academic All-Big 12 Football First Team.

Rio

at Kansas: KU's kickoff specialist over each of the past four seasons...Has 133 touchbacks on 216 attempts, including 55 this season.

High School: Letterwinner in football and soccer at Mansfield Lakeridge High School, where he played under head coach Kirk Thor...Team was district champions in 2018...He connected on 8-of-11 field goals while notching 42 touchbacks on kickoffs in 2020...Was named District 7-6A special teams MVP in 2020...Also named to Academy All-District all four years and was selected as Academy All-State in 2020...Was named honorable mention All-District in soccer from 2016-18, and academic All-District from 2017-19.

Career Kickoff Stats

Date	No.	Yds.	Avg.	TB	OB
2020	18	943	52.4	6	0
2021	43	2,705	62.9	29	1
2022	79	4,826	61.1	43	2
2023	76	4,711	62.0	55	2
Career	216	13,185	61.0	133	5



Career Honors

2023: Preseason All-Big 12 Fourth Team (Phil Steele)

Bio

2023 (RS-Sr.): Illinois: Produced one solo tackle...BYU: Totaled one solo tackle, his second of the season...at Texas: Earned a career-high three total tackles, all solo... at Oklahoma State: Tallied one solo tackle in the contest... Oklahoma: Totaled two tackles in the contest, one of which being solo... Kansas State: Recorded a solo tackle in the contest

2021 (Sr. at Colorado State): Has started every game he's appeared in during his college career (36)...Finished the season with 33 tackles, including 4.0 TFLs and 2.5 sacks...Recorded a quarterback hurry and recovered one fumble on the season... Had a season-best five tackles in a game three times (Vandy, at Wyoming, Air Force)...Had sacks in back-to-back weeks at Toledo and at lowa...Had a season-best three solo stops at Wyoming

2020 (Jr. at Colorado State): Appeared in two games, starting both...Has started every game he's played in during his college career...Finished the season with six tackles, two solo and one tackle for loss...Lone TFL was a sack...Added one pass defended

2019 (So. at Colorado State): First career sacks came vs. San Diego State, a game where he had a season-best five tackles...Had two quarterback hurries vs. Western Illinois...Tied for ninth on the team with 29 tackles...Posted 7.5 tackles for loss and 3.5 sacks...Finished with three quarterback hurries

2018 (Fr. at Colorado State): Started the first 10 games of the season before an injury kept him out of the final two...finished the season with 26 tackles (6 solo), including 3.0 tackles for loss and 1.5 sacks, and added one pass breakup, three QB hurries and one forced fumble...together with CB Rashad Ajayi, became first true freshman duo at CSU to start at least nine games since 2010...Made collegiate debut in season opener vs. Hawai'i (Aug. 25) and made three tackles, including first career TFI

High School: Rated a four-star recruit by ESPN, and was ranked No. 245 nationally



by ESPN...Was ESPN's sixth-ranked player out of Louisiana and the 12th-ranked offensive guard in the nation...Earned several all-state honors as a senior...Led Neville High School to Class 2-4A state titles in 2014 and 2015.

Career Defensive Stats

Date	Opponent	UA-At-TT	TFL	Sack	Int.	PD	FF/R
9-8-23	Illinois	1-0-1	0-0	0-0	0	0	0/0
9-23-23	BYU	1-0-1	0-0	0-0	0	0	0/0
9-30-23	at Texas	3-0-3	0-0	0-0	0	0	0/0
10-14-23	at Oklahoma State	1-0-1	0-0	0-0	0	0	0/0
10-28-23	Oklahoma	1-1-2	0-0	0-0	0	0	0/0
11-18-23	Kansas State	1-0-1	0-0	0-0	0	0	0/0
11-25-23	at Cincinnati	2-1-3	0-0	0-0	0	0	0/0
2023	·	10-2-12	0-0	0-0	0	0	0/0

Career Highs: Tackles - 3 (Two Times, MR at Cincinnati, 11-25-23)



Bio

High School: Played at Westlake HS under head coach Tony Salazar...As a junior, helped Westlake to the 2021 6A State Championship...Played in four games in 2022 due to injury...Westlake finished 14-1 in 2022, falling in the state semi-final round which concluded a 54 game winning streak...Was a two-time Region 4 finalist in the 300m hurdles and was on the 2023 state finalist 4×100 meter relay team at Westlake...Teammate, Keaton Kubecka, also signed to KU.



Bio

High School: Played for head coach Tim Johnk at Creighton Prep HS in Omaha... Played in the 2022 River Battle Bowl for Nebraska...Was named to the 102nd World-Herald All-Nebraska football team – second team defense in 2022.



Bio

2022 (Fr. at Oklahoma State): Did not see any game action, redshirted.

High School: Rated as a two-star recruit by Rivals out of Blue Valley Northwest HS...Rated as the No. 1 tight end in the state by Kansas Prep Redzone...Named KFBCA All-State First Team as a senior...Played as a hybrid WR/TE, where he helped BVNW to the State Championship as a senior...Was named a team captain for the 2021 season.



Bio

2023 (Sr.): Appeared in two games before suffering a season-ending injury.

2022 (Jr.): at Houston: Made season debut for the Jayhawks at safety...Recorded two tackles (solo) in win over the Cougars...Duke: Contributed in the Jayhawks win over the Blue Devils...Recorded a tackle (solo)...lowa State: Did not record any stats...at Baylor: Recorded a solo tackle against the Bears...at Texas Tech: Did not record any stats...at Kansas State: Finished with a solo tackle vs the Wildcats... Arkansas: Had a solo tackle in the Liberty Bowl vs the Razorbacks.

Career Defensive Stats

Date	Opponent	UA-At-TT	TFL	Sack	Int.	PD	FF/R
9-24-22	Duke	1-0-1	0-0	0-0	0	0	0/0
10-22-22	at Baylor	1-0-1	0-0	0-0	0	0	0/0
11-26-22	at Kansas State	1-0-1	0-0	0-0	0	0	0/0
12-28-22	vs. Arkansas	1-0-1	0-0	0-0	0	0	0/0
2022		4-0-4	0-0	0-0	0	0	0/0
Career		4-0-4	0-0	0-0	0	0	0/0

Career Highs: Tackles - 1 (Four Times, MR vs. Arkansas, 12-28-22).



Bio

2023 (Jr.): at Nevada: Recorded a career-high three tackles...BYU: Brought the runner down behind the line for a loss of three, his first-career tackle for loss... Totaled three tackles, all solo...at Texas: Produced a Kansas career-high five total tackles (one solo)...Recorded his first career interception with under a minute left in the first half...UCF: Earned two tackles in the game, both solo...at Oklahoma State: Tallied four solo tackles and a solo tackle for loss...Oklahoma: Recorded five total tackles in the victory, four of those tackles were solo...Texas Tech: Earned one solo tackle in the contest...at Cincinnati: Assisted on four tackles in the victory over the Bearcats.

2022 (R-So.): Duke: Saw game action, did not record any stats...lowa State: Did not record any stats.

2021 (R-Fr.): Saw game action in eight games for the Jayhawks ...Saw extensive time on special teams... Made one assisted tackled against lowa State.

 $\textbf{2020 (Fr at Michigan.)} : \ \mathsf{Did} \ \mathsf{not} \ \mathsf{see} \ \mathsf{game} \ \mathsf{action}.$

High School: Prepped at West Bloomfield High School...Helped lead team to 10-2 record as a senior and a spot in the state quarterfinals...Four-year varsity starter, who was part of 2017 team that advanced to state championship game...Four-star prospect according to Rivals.com, including the fifth-best prospect in the state of Michigan and the 245th best player overall in the country...Finished his senior season with 130 tackles, 10 tackles-for-loss, three sacks, two forced fumbles and one fumble recovery...Posted 165 tackles, 12 tackles-for-loss and three fumble recoveries as a junior...MLive Detroit's Defensive Player of the Year...2019 Detroit News Dream Team member...Detroit News All-North team honoree during his iunior and senior seasons.



Career Defensive Stats

Date	Opponent	UA-A-TT	TFL	Sack	Int.	PD	FF/R
10-2-21	at Iowa State	0-1-1	0-0	0-0	0	0	0/0
2021		0-1-1	0-0	0-0	0	0	0/0
9-16-23	at Nevada	2-1-3	0-0	0-0	0	0	0/0
9-23-23	BYU	3-0-3	1.0-3	0-0	0	0	1/0
9-30-23	at Texas	1-4-5	0-0	0-0	1	0	0/0
10-7-23	UCF	2-0-2	0-0	0-0	0	0	0/0
10-14-23	at Oklahoma State	4-0-4	1.0-2	1.0-2	0	0	0/0
10-28-23	Oklahoma	4-1-5	2.0-2	0-0	0	0	0/1
11-11-23	Texas Tech	1-0-1	0-0	0-0	0	0	0/0
11-25-23	at Cincinnati	0-4-4	0-0	0-0	0	0	0/0
2023		17-10-27	4.0-7	1.0-2	1	0	1/1
Career		17-11-28	4.0-7	1.0-2	1	0	1/1

Career Highs: Tackles - 5 (Two Times, MR vs. Oklahoma, 10-28-23), Tackles for loss - 2 (vs. Oklahoma, 10-28-23), Forced fumbles - 1 (vs. BYU, 9-23-23), Fumble recoveries - 1 (vs. Oklahoma, 10-28-23) Interceptions - 1 (at Texas, 9-30-23), Sacks - 1 (at Oklahoma State, 10-14-23)



Bio

2023 (Jr.): Missouri State: Got 22 yards on two catches in the first game of 2023... BYU: His only catch of the day was a 15-yard touchdown reception, his first of 2023... UCF: Hauled in one catch for 12 yards, his fourth of the season... at Oklahoma State: Caught one pass for 20 yards in the contest.

2022 (R-So.): at Houston: Made season debut against the Cougars...Recorded a catch for 17 yards on one target...Duke: Saw action in win over the Blue Devils... Recorded three catches for 44 yards...Logged his first TD as a Jayhawk in the first quarter...lowa State: Did not record any stats...TCU: Grabbed a catch on one attempt for four yards...Returned a kickoff for three yards...at Oklahoma: Did not record any stats...at Texas Tech: Did not record any stats.

2021 (R-Fr.): Saw action in 11 games at tight end for the Jayhawks...Had five catches for 86 yards, including a long reception of 44 yards...Made his first career start vs. Baylor...at Oklahoma St.: Posted two catches for 12 yards, with a long reception of seven... at Texas: Hauled in two catches for 30 yards, including an influential 16-yard catch...at TCU: Hauled in a 44-yard catch against the Horned Frogs.

2020 (Fr.): Saw his first playing time of the season in the team's final game of the year. at Texas Tech: Made his Jayhawk debut in Lubbock to close out the Jayhawks' regular season.

High School: Rated a three star recruit and the No. 21 tight end in the state of Missouri by 247 Sports...Earned a three-star rating by Rivals and ESPN...Played in 30 games at Lee's Summit West HS under head coach Vincent Careswell...Recorded 501 receiving yards and three touchdowns in 2019...Hauled in 1,944 career receiving yards and 23 touchdowns...Also lettered in baseball at Lee's Summit West and was named to the 2019 Missouri High School Baseball Coaches Association All-State second-team as a catcher.

Career Receiving Stats

oui cci i	tocciving otats					
Date	Opponent	No.	Yds.	TD	Avg.	
10-30-21	at Oklahoma State	2	12	0	6.0	
11-13-21	at Texas	2	30	0	15.0	
11-20-21	at TCU	1	44	0	44.0	
2021		5	86	0	17.2	
9-17-22	at Houston	1	17	0	17.0	
9-24-22	Duke	3	44	1	14.7	
10-8-22	TCU	1	4	0	4.0	
2022		5	65	1	13.0	
9-1-23	Missouri State	2	22	0	11.0	
9-23-23	BYU	1	15	1	15.0	
10-7-23	UCF	1	12	0	12.0	
10-14-23	at Oklahoma State	1	20	0	20.0	
2023		5	69	1	13.8	
Career		15	220	2	14.7	

Career Highs: Receptions - 3 (vs. Duke, 9-24-22), Yards - 44 (Two Times, MR vs. Duke, 9-24-22), Long - 44 (at TCU, 11-20-21), Touchdowns - 1 (Two Times, MR vs. BYU, 9-23-23)



Bio

2023 (R-So.): Missouri State: Recorded a solo tackle in season-opener ... at Nevada: Produced a solo tackle... at Oklahoma State: Tied his career high in tackles with one solo tackle.

2022 (So.): Appeared in three games, including the AutoZone Liberty Bowl, redshirted...Arkansas: Finished with one tackle that was assisted in the AutoZone Liberty Bowl vs the Razorbacks.

College of the Canyons: Played in eight games as a freshman in 2021...Finished with 20 total tackles, including 12 solo stops...Proved to be a menace in the backfield with 5.5 tackles-for-loss and 2.5 sacks on the season...Added two pass breakups on the season.

High School: Prepped at Cathedral High School in Los Angeles as a senior...Named First-team All-Foothill League...Named to All-Area Team...Named Team MVP as a senior...Played at Valencia High prior to Cathedral.

Career Defensive Stats

Date	Opponent	UA-At-TT	TFL	Sack	Int.	PD	FF/R		
12-28-22	vs. Arkansas	0-1-1	0-0	0-0	0	0	0/0		
2022		0-1-1	0-0	0-0	0	0	0/0		
9-1-23	Missouri State	1-0-1	0-0	0-0	0	0	0/0		
9-16-23	at Nevada	1-0-1	0-0	0-0	0	0	0/0		
10-14-23	at Oklahoma State	1-0-1	0-0	0-0	0	0	0/0		
2023		3-0-3	0-0	0-0	0	0	0/0		
Career		3-1-4	0-0	0-0	0	0	0/0		
Career Hi	Career Highs: Tackles - 1 (Four Times, MR at Oklahoma State, 10-14-23)								



Bio

High School: Prepped under head coach Justin Hoover and Shawnee Mission East high school ... Was named Sports in Kansas 2022 6A All-State Honorable Mention ... Compiled 19 receptions for 288 yards and 3 touchdowns in 20222 ... Also plays Basketball for Shawnee Mission East.



Bio

2023 (R-So.): Missouri State: Recorded a solo tackle...at Nevada: Assisted on one tackle...BYU: Produced his second solo tackle of the 2023 season...at Texas: Totaled one tackle, assisted.

2022 (So.): at Baylor: Recorded first tackle (solo) as a Jayhawk.

Hutchinson Community College: Played two seasons at Hutchinson, playing in 19 total games...Totaled 89 tackles in his career with 17 tackles-for-loss and 7.5 sacks, to go with three fumble recoveries, one forced fumble and one interception...As a sophomore in 2021, totaled 54 tackles in 11 games with 11.5 tackles-for-loss and 6.5 sacks...Had 5.5 tackles-for-loss in eight games as a freshman in 2020...Second-team all-conference selection as a sophomore.



High School: Prepped at Griffin High School, where he advanced to the state playoffs in each of his four seasons with the program...Earned 5A All-Conference First Team honors as a senior.

Career Defensive Stats

Date	Opponent	UA-A-TT	TFL	Sack	Int.	PD	FF/R
10-15-22	at Baylor	1-0-1	0-0	0-0	0	0	0/0
11-19-22	Texas	0-1-1	0-0	0-0	0	0	0/0
2022		1-1-2	0-0	0-0	0	0	0/0
9-1-23	Missouri State	1-0-1	0-0	0-0	0	0	0/0
9-16-23	at Nevada	0-1-1	0-0	0-0	0	0	0/0
9-23-23	BYU	1-0-1	0-0	0-0	0	0	0/0
9-30-23	at Texas	0-1-1	0-0	0-0	0	0	0/0
2023		2-2-4	0-0	0-0	0	0	0/0
Career		3-3-6	0-0	0-0	0	0	0/0
Career Hi	ighs: Tackles - 1 (Six	Γimes, MR	at Texa	as, 9-3	0-23)		



High School: Rated a three-star by Rivals and 247 Sports out of North Shore Senior High School under head coach Jon Kay...Helped the Mustangs to back-to-back State Championship appearances, including a State Championship in 2021... Was named 21-6a First Team All-Defense in 2022...Recorded a pass breakup and interception in the 2022 6a State Championship Game.



Career Honors

2023 (Jr.): Nominated for the Burlsworth Trophy, presented to the most outstanding player in FBS football who began his career as a walk-on. 2021 (R-Fr.): Academic All-Big 12 Football First Team.

Bic

2023 (Jr.): Illinois: Recorded one catch, his first touchdown of 2023, for five yards... BYU: Produced a season-high two receptions for 27 yards in the first half...at Texas: Corralled one catch for 16 yards... at Oklahoma State: Caught one pass for nine yards in the contest... at Iowa State: Caught one pass for a total of 13 yards... at Cincinnati: Hauled in a 15 yard touchdown pass in the win over the Bearcats...

2022: (R-So.): Tennessee Tech: Recorded a solo tackle against the Golden Eagles in season opener...at West Virginia: Grabbed two catches on two targets for 23 yards in win over Mountaineers...at Houston: Contributed in win over the Cougars with an eight-yard TD catch...Duke: Logged two catches for 24 yards in win over the Blue Devils...lowa State: Grabbed a catch for 30 yards in win over the Cyclones... TCU: Did not record any stats...at Oklahoma: Caught a pass for nine yards against the Sooners...at Baylor: Recorded a catch for 20 yards...Oklahoma State: Caught two passes for six yards and a TD against the Cowboys...at Texas Tech: Grabbed one catch for a game-long 66 yards that resulted in a TD on fourth down...Texas: Reeled in one catch for nine yards...at Kansas State: Finished with four catches for 23 yards...Arkansas: Caught both his targets for six yards and a TD.

2021: (R-Fr.): Played in nine out of 12 games for the Jayhawks as a tight end...Had eight receptions for 101 yards and two touchdowns on the year...Made first career start in the last game of the 2021 season against West Virginia...at Texas: Caught the game-winning-2-point conversion at Texas in the KU overtime 57-56 win...at TCU: Had four catches for 34 yards and one touchdown against the Horned Frogs with a long reception of 10 yards...West Virginia: Posted a career-high 67 yards on four catches and a touchdown...Had his long reception of 43 yards.

High School: Was an 11-time letterwinner at Plainville high school between football, basketball and track & field...Played under head coach Grant Stephenson for the Cardinals football team...Named first team All Conference all four years in football...

Had over 2,000 yards rushing during two seasons at running back, while adding nine interceptions, 425 tackles and 30 total touchdowns over his career...First Team All-State for three years, while being a nominee for player of the year during two of those seasons...In basketball, team was Sub-State Champions twice, while he scored over 1,500 career points...Was named first team All-Conference for three years, first team All-State for three years and player of the year nominee for two years in basketball...Named to the All-Conference team and All-State team in track & field for two years.

Career Reco	eiving Stats				
Date	Opponent	No.	Yds.	TD	Avg.
11-20-21	at TCU	4	34	1	8.5
11-27-21	West Virginia	4	67	1	16.8
2021		8	101	2	12.6
9-10-22	at West Virginia	2	23	0	11.5
9-17-22	at Houston	1	8	1	8.0
9-24-22	Duke	2	24	0	12.0
10-1-22	Iowa State	1	30	0	30.0
10-15-22	at Oklahoma	1	9	0	9.0
10-22-22	at Baylor	1	20	0	20.0
11-5-22	Oklahoma State	2	6	1	3.0
11-12-22	at Texas Tech	1	66	1	66.0
11-19-22	Texas	1	9	0	9.0
11-26-22	at Kansas State	4	23	0	5.8
12-28-22	vs. Arkansas	2	6	1	3.0
2022		16	218	3	13.6
9-8-23	Illinois	1	5	1	5.0
9-23-23	BYU	2	27	0	13.5
9-30-23	at Texas	1	16	0	16.0
10-14-23	at Oklahoma State	1	9	0	9.0
11-4-23	at Iowa State	1	13	0	13.0
11-25-23	at Cincinnati	1	15	1	15.0
2023		7	85	2	12.1
Career		31	404	7	13.0

Career Highs: Receptions - 4 (Three Times, MR at Kansas State, 11-26-22), Yards - 67 (vs. West Virginia, 11-27-21), Touchdowns - 1 (Seven times, MR at Cincinnati, 11-25-23)



High School: Played high school football at Lawrence High ... Was a standout receiver at Lawrence high, graduating in 2020.



Bio

2022 (R-So.): Played in final five games of the 2022 season as KU's longsnapper, replacing Luke Hosford due to injury

2021 (R-Fr.): Did not see game action.

2020 (Fr.): Did not see game action, redshirted.





Career Honors

2023 (R-Sr.): Preseason All-Big 12 First Team (Big 12, Athlon), Preseason All-Big 12 Second Team (Phil Steele), Rimington Trophy Watch List. 2022 (R-Jr.): All-Big 12 Second Team (Coaches), Preseason Rimington Trophy Watch List. 2021 (R-So.): All-Big 12 Honorable Mention.

Bio

2022 (R-Sr.): Tennessee Tech: Started at offensive line against the Golden Eagles in season opener...at West Virginia: Started against the Mountaineers at offensive line... at Houston: Made the start in win over the Cougars...Has not allowed a sack through first three games of the season...Duke: Started at center for the Jayhawks in win over the Blue Devils...lowa State: Started at center for the Jayhawks in win over the Cyclones...TCU: Started at center for the Jayhawks...at Oklahoma: Started at offensive line against the Sooners...at Baylor: Started at offensive line against the Bears...Oklahoma State: Did not allow a sack against the Cowboys...at Texas Tech: Started on the offensive line for the Jayhawks...Texas: Started on the offensive line for the Jayhawks...Texas: Started on the offensive line for the Jayhawks...

2021 (R-Jr.): Started at center all 12 games for the Jayhawks... Named to the preseason Rimington Trophy Watch List...Did not allow a sack or commit a penalty in 799 total snaps for the Jayhawks...According to PFF, graded out at 96% or better in pass blocking efficiency in all 12 games...Led an offensive line that allowed just 16 sacks in 12 games after allowing 43 sacks in nine games in 2020 without Novitsky...Has not allowed a sack in 2,302 career collegiate snaps.

2020 (R-So. at Buffalo): Started seven games at center...Named first-team All-MAC...Named Academic All-MAC...Helped block for an offense that ranked second in the nation in rushing yards per game (287.4) and allowed only one sack on the season... Unit was a semifinalist for the Joe Moore Award, given to the top offensive line in FBS...Helped guide the way for RB Jaret Patterson rushing for 1,072 yards and 19 touchdowns in just six games.

2019 (R-Fr. at Buffalo): Started all 13 games at center... Named Academic All-MAC... Part of a unit that was named honorable mention for the Joe Moore Award as one of the top 15 offensive line units in the nation... Helped block for an offense that rushed for a school-record 3,256 yards and allowed a program-low eight sacks...Named to the FWAA Freshman All-American Team Mid-season Watch List.

2018 (Fr. at Buffalo): Played in three games, and utilized redshirt season.

High School: Prepped at Victor High School, where he was also recruited to play lacrosse...Played defensive end and tight end for the Blue Devils...Named All-State Honorable Mention as a junior after having 53 tackles and three interceptions as well as averaged 16.2 yards per catch and scored two touchdowns... Named a Monroe County All-Star...As a senior, he was the Monroe County Division Player of the Year and the Daily Messenger Player of the Year...Also a two-time state champion in lacrosse.







Bio

2023 (R-Jr.): Appeared in two games before suffering a season-ending injury.

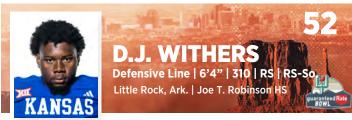
2022 (R-So. at Wisconsin): Appeared in six games, making three starts for the Badgers.

2021 (R-So. at Wisconsin): Played in all 13 games for the Badgers, earning his second letter.

2020 (R-Fr. at Wisconsin): Earned first letter, appearing in all 7 games...made Badger debut vs. Illinois on Oct. 23.

2019 (Fr. at Wisconsin): Did not see playing time, redshirted.

High School: Five-star recruit by 247 Sports...four-star recruit by ESPN and Rivals... All-American Bowl selection...helped East Kentwood capture OK Conference championship as a senior...all-state as a junior and senior...All-OK Conference selection as a junior and senior...team captain as a senior...also starred in track, helping East Kentwood to back-to-back state titles as a sophomore and junior... won consecutive Division 1 state championships in the shot put as a sophomore and junior...finished eighth in shot put as a junior and 10th as a senior at New Balance Nationals...four-year all-academic selection...coach was Tony Kimbrough.



Bio

2023 (R-So.): Has played in all 12 games, making 10 starts...Illinois: totaled one tackle, a tackle for loss covering two yards...at Texas: recorded one assisted tackle... UCF: recovered a fumble...Oklahoma: tallied one solo tackle...at Iowa State: had one assist tackle, a half tackle for loss for one yard...Texas Tech: totaled a season-high two solo tackles...at Cincinnati: had two tackles for the second straight game, with one solo and one assist.

2022 (R-Fr.): Tennessee Tech: Assisted one tackle in season opener against the Golden Eagles...Duke: Recorded a solo tackle in win over the Blue Devils...Iowa State: Did not record any stats...TCU: Hurried the QB once against the Horned Frogs...at Texas Tech: Assisted on a tackle against the Red Raiders...Texas: Made three solo tackles against the Longhorns, one being a TFL of a yard...at Texas: Assisted on one tackle in the game...UCF: Recovered a fumble late in the second quarter, the first fumble recovery in his career... at lowa State: Assisted on a tackle in the win over the Cyclones... Texas Tech: Earned two tackles (both solo) in the contest...

2021 (Fr.): Made his first career appearance at Oklahoma State...Did not record any stats.

High School: A 247 Sports composite three-star recruit...Coached by Todd Eskola... Helped lead team to a 9-4 mark and a top 25 state ranking...Posted 69 tackles and 13 sacks as a senior...Also caused four fumbles, defended two passes and notched an interception...Had 75 tackles with eight sacks as a junior...Sports Illustrated All-American Candidate...Helped team win a state championship in 2019 as a junior... Ranked as seventh-best high school player in Arkansas by MaxPreps.

Career Defensive Stats

Date	Opponent	UA-At-TT	TFL	Sack	Int.	PD	FF/R
9-2-22	Tennessee Tech	0-1-1	0-0	0-0	0	0	0/0
9-24-22	Duke	1-0-1	0-0	0-0	0	0	0/0
11-12-22	at Texas Tech	0-1-1	0-0	0-0	0	0	0/0
11-19-22	Texas	3-0-3	1.0-1	0-0	0	0	0/0
2022		4-2-6	1.0-1	0-0	0	0	0/0
9-8-23	Illinois	1-0-1	1.0-2	0-0	0	0	0/0
9-30-23	at Texas	0-1-1	0-0	0-0	0	0	0/0
10-7-23	UCF	0-0-0	0-0	0-0	0	0	0/1
10-28-23	Oklahoma	1-0-1	0-0	0-0	0	0	0/0
11-4-23	at Iowa State	0-1-1	0.5-0	0-0	0	0	0/0
11-11-23	Texas Tech	2-0-2	0-0	0-0	0	0	0/0
11-25-23	at Cincinnati	1-1-2	0-0	0-0	0	0	0/0
Career		9-5-14	2.5-3	0-0	0	0	0/1

Career Highs: Tackles - 3 (vs. Texas, 11-19-22), Tackles-for-loss - 1.0 (Two Times, MR vs. Illinois, 9-8-23), Fumble recoveries - 1 (vs. UCF, 10-7-23)



Rid

2023 (Jr.): 2023 (Jr.): Recorded two tackles, including one solo tackle, also recorded a tackle for loss in the contest... at lowa State: Tallied three total tackles, including One solo tackle... Also recorded half of a sack in the win over the Cyclones...

2022 (So.): Tennessee Tech: Recorded a half-sack for a one-yard loss in season opener...at West Virginia: Did not record any stats...at Houston: Did not record any stats...buke: Did not record any stats...lowa State: Recorded two tackles (one solo, one assisted) in win over the Cyclones...TCU: Assisted on a tackle against the Horned Frogs...at Oklahoma: Recorded four tackles (one solo, three assisted), one of the assisted tackles came for a loss...at Texas Tech: Assisted on a tackle against the Red Raiders.

2021 (R-Fr.): Saw action in all 12 games for KU, while starting four contests... Registered 14 total tackles (eight solo, six assisted) with a career high two tackles-for-loss against South Dakota for five yards...at Coastal Carolina: Totaled three tackles, including two solo stops...at Duke: Posted a career-high four tackles against the Blue Devils with two solo tackles and two assists...Also tallied a quarterback hurry...at Oklahoma State: Picked up an assisted tackle...at Texas: Collected one solo tackle.

2020 (Fr.): Saw playing time in each of KU's final three games of the season... Recorded three tackles (one solo, two assisted)...Forced a fumble, which was returned for 15 yards. at Oklahoma: Made his first appearance for the Jayhawks this season and recorded his first stats, collecting two assisted tackles against the Sooners...TCU: Recorded his first stats as a Jayhawk when the freshman defensive lineman made a solo tackle in the second quarter...at Texas Tech: Played on KU's defense for the third game in a row...In the fourth quarter, he recovered and returned KU's third forced fumble of the day for 15 yards...The fumble recovery was a career first for the freshman from Kansas City, Missouri.

High School: Rated a three star strongside defensive end by Rivals.com...Also earned a three-star rating from ESPN and 247 Sports...Helped Staley HS to the District Championship in 2019 under the direction of head coach Phil Lite...Voted First Team All-Conference his junior year at Hazelwood Central HS in St. Louis, Missouri...Had a breakout game in the playoffs against Raytown during his senior year, scoring two touchdowns, including an interception, while recording two sacks and seven tackles.



Career Defensive Stats

Date	Opponent	UA-At-TT	TFL	Sack	Int.	PD	FF/R
11-7-20	Oklahoma	0-2-2	0-0	0-0	0	0	0/0
11-28-20	TCU	1-0-1	0-0	0-0	0	0	0/0
12-5-20	at Texas Tech	0-0-0	0-0	0-0	0	0	1/0
2020		1-2-3	0-0	0-0	0	0	1/0
9-3-2021	South Dakota	2-0-2	2-5	0-0	0	0	1/0
9-10-21	at Coastal Carolina	2-1-3	0-0	0-0	0	0	0/0
9-18-21	Baylor	1-1-2	0-0	0-0	0	0	0/0
9-25-21	at Duke	2-2-4	0-0	0-0	0	0	0/0
10-30-21	at Oklahoma State	0-1-1	0-0	0-0	0	0	0/0
11-13-21	at Texas	1-0-1	0-0	0-0	0	0	0/0
11-20-21	at TCU	0-1-1	0-0	0-0	0	0	0/0
2021		8-6-14	2-5	0-0	0	0	0/0
9-2-22	Tennessee Tech	0-1-1	0-0	0-0	0	0	0/0
10-1-22	Iowa State	1-1-2	0-0	0-0	0	0	0/0
10-8-22	TCU	0-1-1	0-0	0-0	0	0	0/0
10-15-22	at Oklahoma	1-3-4	0.5-0	0-0	0	0	0/0
11-12-22	at Texas Tech	0-1-1	0-0	0-0	0	0	0/0
2022		2-7-9	0.5-0	0.5-0	0	0	0/0
10-14-23	at Oklahoma State	1-1-2	1.0-2	0-0	0	1	0/0
11-4-23	at Iowa State	1-2-3	0.5-3	0.5-3	0	0	0/0
2023		2-3-5	1.5-5	0.5-3	0	1	0/0
Career		13-18-31	4.0-10	1.0-3	0	0	1/0

Career Highs: Tackles - 4 (Two Times, MR at Oklahoma, 10-15-22), Tackles for Loss - 2 (vs. South Dakota, 9-3-12) Fumble recoveries - 1 at (Texas Tech, 12-5-20), Sacks - 0.5 (Two Times, MR at Iowa State, 11-4-23)



Bio

2023 (Jr.): All-Big 12 Second Team (AP)

Bio

 $\bf 2023~(Jr.):$ Has started 11 games for Kansas this season, including one at left guard and 10 at right guard.

2022 (R-So.): Started all 13 games for Kansas at right guard...at West Virginia: Started for the Jayhawks on the offensive line...Has not allowed a sack through two games...at Houston: Made the start on the offensive line in win over the Cougars... Has not allowed a sack through first three games of the season...Duke: Saw game time on the offensive line in win over the Blue Devils...lowa State: Started on the offensive line for the Jayhawks in win over the Cyclones...TCU: Started on the offensive line for the Jayhawks...at Oklahoma: Started at offensive line against the Sooners...at Baylor: Started at offensive line against the Bears...Oklahoma State: Did not allow a sack against the Cowboys...at Texas Tech: Started on the offensive line for the Jayhawks...Texas: Started on the offensive line for the Jayhawks...Did not allow a sack against the Longhorns...at Kansas State: Started on the offensive line for the Jayhawks.

2021 (R-Fr.): Started at right guard on the offensive line in 11 of 12 games for the Jayhawks... Made his first KU start at guard at Coastal Carolina, and started every remaining game after that...Also saw time at right tackle in season opener against South Dakota...Was part of an offensive line that allowed just 16 sacks in 12 games... Helped lead the way for running back Devin Neal, who averaged 4.5 yards per carry on 158 totes, while scoring eight rushing touchdowns.

2020 (Fr. at Buffalo): Utilized his redshirt season his first year with the Bulls.

High School: Offensive lineman who prepped at Homewood-Flossmoor High School in Illinois...A 2019 Chicago Tribune Southtown Football All-Area Second Team selection... 2019 SWSC All-Conference selection...Dual-sport standout at Homewood-Flossmoor, also shining in wrestling...Went 24-8 at heavyweight and was named SWSC All-Conference in 2018.



Bio

High School: A 247 Sports and Rivals three-star recruit...Posted 76 tackles his senior season with 63 solo stops and 13 assists...Posted seven sacks and six quarterback hurries as a senior...Also posted three forced fumbles and two fumble recoveries...Played for head coach Louis Murphy...Named to the Pinellas County Athletic County Football South Division Team...Named the Defensive Line MVP of the 28th Annual Pinellas County All-Star Game...Posted 44 tackles and four sacks as a junior for Gibbs...Also lettered in basketball, averaging double figure points for the varsity team as a sophomore and junior.



Bio

2023 (So.): Has started 11 games at left guard this season.

2021 (R-Fr.): Saw action in three games for the Jayhawks on the offensive line and special teams...Did not record any stats.

2020 (Fr.): Played in the team's last five games of the season, starting three of those contests (vs. ISU, vs. TCU and at Texas Tech)...at Kansas State: Saw his first playing time as a Jayhawk at K-State in the Dillons Sunflower Showdown...lowa State: Made his first-career start against Iowa State, at right guard...at Oklahoma: Played in his third-straight game on the offensive line...TCU: One of six true freshmen who started on offense for the Jayhawks against the Horned Frogs... He manned the RG position...at Texas Tech: Rounded out the season with another start at RG, his third of the season, and played in five of the Jayhawks' nine games overall.

High School: Three star recruit out of DeSoto HS, as labeled by Rivals.com, 247 Sports and ESPN...Coached by Claude Mathis at DeSoto, where he helped the Eagles to a 9-3 record in 2019...Ranked the No. 25 recruit in the state of Texas according to MaxPreps...The Dallas Morning News listed him among the top-100 players in the Lone Star State, coming in at No. 72...Played at Mesquite Horn prior to his senior season at DeSoto...Competed in shot put and discus for Mesquite Horn's track & field team as a sophomore in 2018.



Bio

2022 (R-Fr.): Did not see game action.

2021 (Fr.): Did not see game action, redshirted.

High School: Played for Coach Casey Dick at Fayetteville HS...Earned three varsity football letters...State champion in track in field in the shotput...Member of the 2020 Arkansas Senior Super Team.





Rio

2022 (Fr.): Did not see game action, redshirted.

High School: Prepped at Shawnee Mission Northwest...Helped team advance to the state playoffs in each of his four years...Two-time second-team All-Sunflower League selection...Two-time second-team all-state selection on the offensive line... Also competed in track and field.



Bio

High School: Played under head coach Clint Bowen at Lawrence high school... Cousin of Kansas' Calvin Clements...Also played basketball for the Lions.



Bio

2022 (R-Fr.): Appeared in one game, playing vs. Tennessee Tech in reserve action.

2021 (Fr. at Buffalo): Preserved Redshirt status, playing in four games for the Bulls...Saw action on the offensive line against Wagner, Nebraska, Coastal Carolina and Old Dominion.

High School: Prepped at Roncalli Catholic High School...Three-year starter and a team captain...Two-time All-State Class B selection...Two-time All-River Cities Conference selection...Two-time All-District Selection.



Career Honors

2023 (R-Jr.): Preseason All-Big 12 Third Team (Phil Steele)

Bio

2023 (R-Jr.): Has appeared in every game this season as KU's long snapper.

2022 (R-So.): Tennessee Tech: Made the start at long-snapper in season opener... at Houston: Made an appearance at long-snapper in win over Houston...Duke: Saw game time in win over the Blue Devils...lowa State: Did not record any stats...TCU: Made the start at long-snapper against the Horned Frogs.

2021 (R-Fr.): Primary snapper on special teams for the Jayhawks, handling punt, field goal and extra point duties...Appeared in all 12 games, making two solo tackles on the year.

2020 (R-Fr.): Saw playing time in three games in the second half of the season... Did not record any stats in his second year as a Jayhawk. at Kansas State: Saw his first playing time of the season in the Dillons Sunflower Showdown...at Texas Tech: Made his second appearance of the year in Lubbock, without recording any stats on the afternoon.

2019 (Fr.): Made two appearances near the end of the season for the Jayhawks. at Oklahoma State: The rookie long snapper made his first appearance as a Jayhawk in Stillwater against the nationally ranked Cowboys...at lowa State: Played for the second time this season against the Cyclones in Ames.

High School: Played at Woodridge High School in Cuyahoga Falls, Ohio...Looking to translate his strong impact on special teams to the college level.



Bio

2022 (R-Fr.): Did not see game action.

2021 (Fr.): Did not see game action, redshirted.

High School: Played for Coach Mark Sandbo at Salina Central...Kansas Honor Scholar winner...Winner of the Buddy McConnell (MVP) Award at Salina Central... 5A All-State Honorable Mention...AVCTL Division 2 First-Team Offensive Line.





Baylor: Started at offensive line against the Bears...Oklahoma State: Did not allow a sack against the Cowboys...at Texas Tech: Started on the offensive line for the Jayhawks...Texas: Started on the offensive line for the Jayhawks...Did not allow a sack against the Longhorns... at Kansas State: Started on the offensive line for the Jayhawks. University of Central Missouri: Played four seasons at UCM... Earned honorable mention all-conference honors in 2019... Started all 13 games at left tackle in 2019 for the Mules...Played in seven games as a true freshman in 2018...Started the final three games of the 2018 season at right tackle. High School: Prepped at Francis Howell Central High School in St. Louis metro area... Did not allow a sack during his high school career...Also competed in volleyball for four seasons and track and field as a senior. Personal: Parents are Jessica and Teu Puni...Has two older brothers, Derrick and Devin, who both played football at Central Missouri...Derrick signed as an undrafted free agent with the





Eastern Michigan.



Bio

2022 (R-So.): Has appeared in all 12 games, making three starts at right guard (Missouri State, at Texas, at Cincinnati).

2022 (R-Fr.): Appeared in three games as a reserve offensive lineman.

2021 (R-Fr. at Louisville): Did not see any game action.

2020 (Fr. at Louisville): Did not see any game action, redshirted.

High School: Mid-year enrollee...played for Adam Geis at Sandalwood High School...62nd-ranked offensive guard and 124th-ranked player in the state of Florida...rated as the No. 78 offensive guard by 247Sports, which also lists him as the No. 132 overall target in the Sunshine State .. rated by ESPN as the 26th-best player at his position and 80th-best player in the state...played both offensive guard and defensive tackle...earned first team all-conference honors...received offers from Arkansas, Boston College, Duke, Florida State, Illinois, Mississippi, South Carolina, USF, Utah, and Virginia Tech.



Bio

2022 (Fr.): Did not appear in any games, redshirted.

High School: A 247 Sports 3-star recruit...Ranked as a 2-star recruit by Rivals.com... Prepped at Dexter High School for Coach Phil Jacobs...First-team all-state selection by the Detroit News as a senior...Named first-team all-state Division 2 by the Detroit Free-Press as a senior...First-team All-State, Associated Press as a senior...Two-time first-team Ann Arbor Dream Team selection...First-team all-region and honorable mention All-Southeastern Conference White honors as a junior.



Bio

High School: Prepped under head coach Brad Gober at Beloit high school...Named to the Kansas Football Coaches Association Top 11 Team...All-Vype Defensive Player of the Year in Central Kansas...Named Sports in Kansas 2A Defensive Player of the Year in over the last two seasons...Finished the 2022 season with 52 tackles, 21 tackles-for-loss, 1.0 sacks and 2 fumble recoveries...Also participated in track and field at Beloit HS.



Bio

2022 (R-So.): Did not see game action.

2021 (R-Fr.): Did not see game action.

2020 (Fr.): Did not see game action, redshirted.

High School: Played at Blue Valley Northwest HS under head coach Clint Rider Credited with 13 pancake blocks, two fumble recoveries and three blocked field goals in 2019...Named All-Eastern Kansas League Honorable Mention as a senior... Earned Blue Valley Northwest's August Athlete of the Month in 2019...Voted a football team captain as a junior and senior...Selected for BVNW Victory and Honor Award in 2019...Also earned three letters in wrestling...Voted a wrestling team captain as a senior...Named to the All-Academic team for wrestling as a junior.



Bio

2022 (R-So.): Appeared in three games as a reserve.

2021 (R-Fr. at Buffalo): Academic All-MAC selection...Started at right tackle for the Bulls in 10 games, while appearing in all 12 games...Helped pave the way for a unit that averaged 195 rushing yards per game.

2020 (Fr. at Buffalo): Redshirted his first season with the Bulls.

High School: Prepped at Catholic Central in Ontario, Canada...Named a 2019 Pro Football Hall of Fame World Bowl All-American...Earned the 2018 Jim Allen Award, given to the best offensive lineman in the conference...Two-time all-conference selection.



Bio

2022 (R-Fr.): Appeared in three games.

2021 (Fr.): Did not see game action, redshirted.

High School: A 247 Sports and Rivals three-star recruit...Coached by Charles Burton...2019 District 25-6A First-Team All-District...Selected to play in the Hawaii Tiki Bowl...Part of an offensive line that blocked for a 1,000-yard rusher and a 2,500-yard passer in 2019...Also competed in track and field.





Bio

2023 (Fr.): Has appeared in each of KU's last two games of the regular season.

High School: Played at Lawrence Free State High School, where he was rated the No. 8 player in the state of Kansas by Rivals and 247Sports...Was named to the Lawrence Journal-World's All-Area team...Played his first two seasons of high school football at eight-man Veritas Christian before transferring to Free State in 2021...Quickly became an anchor to the Free State offensive line, leading them to an 8-3 record in 2021.



Bio

2023 (R-Jr.): Has played in 10 games this sesaon, providing depth along the offensive line and on special teams.

2022 (R-So. at Cal): Played in and started each of the first three games at right guard before suffering a season-ending injury in game three at Notre Dame... Recorded one tackle on the season.

2020 (R-So. at Arizona State): Appeared in all four games in a COVID shortened season, playing on special teams and rotating in n the offensive line.

2019 (R-Fr. at Arizona State): Saw action in 12 of 13 games, serving as a reserve offensive lineman and on special teams.

2018 (Fr. at Arizona State): Was able to earn some postseason experience without it counting against his eligibility, making his first career appearance in the Las Vegas Bowl.

High School: Listed as a three-star prospect by and the No. 78 offensive guard in America by 24/7 Sports...Recognized as a CHSAA/MaxPreps All-State Honorable Mention after an outstanding senior season...Helped pave the way for a rushing attack that averaged 156.2 yards per game...Multi-sport athlete that also played basketball which helped improve footwork and agility.



Bio

2023 (R-Jr.): Started 11-of-12 regular season games at right tackle...Helped pave the way for KU's rushing attack, which ranks fourth in the Big 12 with 211.3 yards per game.

2022 (R-So.): Started all 13 games during the 2022 season at right tackle as the Jayhawks advanced to a bowl game for the first time since 2008.

2021 (R-Fr): Started at right tackle in all 12 contests for the Jayhawks...Was part of an offensive line that allowed just 16 sacks in 12 games, after allowing 43 sacks in nine games in 2020...Helped freshman running back Devin Neal rush for 707 yards and eight touchdowns on 158 carries...Blocked for quarterback Jalon Daniels, who completed 55 of 92 passes for six touchdowns in the final three games of the season

2020 (Fr.): Played in four of the Jayhawks' last five games of the season...Earned starts in the final two games, vs. TCU and at Texas Tech. at Kansas State: Saw his

first playing time as a Jayhawk in the Dillons Sunflower Showdown...at Oklahoma: Made his second appearance in the Crimson and the Blue in Norman; did not record any stats on the afternoon...TCU: One of six true freshmen to start on offense for KU against the Horned Frogs...His first-career start came at the RT position...at Texas Tech: Earned his second-consecutive start of the season at RT in Lubbock, which was his fourth appearance for the Jayhawks this fall...Did not register any statistics on the day.

High School: Coached by head coach Cal Fullerton at Clovis HS...Helped lead the Wildcats to the district championship in 2019...Earned All-State First Team honors on offense as a senior...Also named All-State Second Team on defense...Picked up All-District First Team honors in 2019...Named the Golden Helmet Award winner as a senior...Picked up Most Improved Player honors for Clovis HS in 2018...Also lettered in basketball and baseball...Helped lead the Wildcats to the 2019 district tournament basketball title as a junior, on his way to honorable mention all-district honors...Earned all-district honors in baseball as a junior.



Rio

2023 (R-So.): Has appeared in two games, recording no stats.

2022 (R-Fr.): Did not see game action.

2021 (Fr.): Did not see game action, redshirted.

High School: Appeared on varsity all four years of his high school career...Finished his senior season with 66 catches for 1,164 yards and 14 total touchdowns...Selected for 2021 Kansas Shrine Bowl.



Bio

2023 (R-So.): Has not seen game action.

2022 (Fr.): Did not see game action, redshirted.

High School: Attended Pembroke Hill High School where he earned high academic honors and was a 4 year letter-winner in three sports...He was selected as an All-State wide receiver, All-State safety and was also selected to the All-District Team as a punter...In high school, he was a three-sport athlete, achieving All-State honors in track & field (4×100 and 4×200). He also earned All-District honors in basketball and was selected to play in the coveted Di'Renna All Star Game...Quinton and his two brothers (Devin and Darin Conley) were three of the four legs of the 4×100 and they set a new school record at Pembroke Hill...He also holds the Pembroke Hill career touchdown record...He was also a member of the first ever Jr. NBA World Championship team.



Bio

High School: Prepped at De La Salle high school in Minneapolis, Minnesota, where he was a three-year starter and team captain for the football team...Also plays basketball and track & field...Ran a 11.75 in the 100 meters and 23.25 in the 200 meters for the track & field team.









Bio

2022 (Fr.): Did not see game action, redshirted.

High School: Played wide receiver at IMG Academy.



Bio

High School: A 247 Sports and Rivals 3-star recruit...Hauled in 31 catches for 685 yards and six touchdowns as a senior...Finished career with 60 catches for 1,282 yards and 10 touchdowns...Also had 128 rushing yards and two touchdowns during his high school career...Team posted a 7-4 record and 5-2 district mark in 2022... Played for Coach Sean McAuliffe...Topped the 100-yard mark twice during his senior season.



Bio

High School: Rated as a three-star recruit by Rivals and 247 Sports ... Played wideout at Mater Dei Catholic under head coach John Joyner ... Caught 30 passes for 467 yards and 9 touchdowns as a senior, helping the Crusaders to a 13-0 record and a State Championship ... Also played baseball and track and field at Mater Dei.



RIO

2022 (R-Jr.): Appeared in 11 games, recorded no stats.

Prior to Kansas: A 247 Sports 3-star recruit...Rated as a 2-star recruit by Rivals. com...Played at Snow College after a standout high school career at Highland HS... Caught nine passes for 159 yards and four touchdowns in seven games for Snow College during the Spring 2021 season...Helped lead team to an NJCAA national runner-up finish...A 2017 graduate of Highland High School in Salt Lake City...Played mostly defense at Highland and totaled 29 tackles and three sacks as a senior.



Career Honors

2023 (R-Sr.): Preseason All-Big 12 Fourth Team (Phil Steele), Lou Groza Award Watch List

Bio

2023 (R-Sr.): Missouri State: Converted two field goals on two attempts (100 percent) and two PATs for eight points...Illinois: Converted a career-high 41-yard field goal along with another field goal and four PATs for 10 points...at Nevada: Hit a career-long 44-yard field goal...Made four point after attempts (100 percent)... BYU: Converted on a 23-yard field goal in the fourth quarter...Went a perfect 5-for-5 in PATs....at Texas: Converted both PAT attempts for two points on the afternoon... UCF: Went 5-for-5 in PAT attempts...Made a 25-yard FG attempt... at Oklahoma State: Went 1-for-2 on PAT attempts in the contest... Oklahoma: Made both PAT's in the contest... Also made two field goals, tying his career high... at lowa State: Made both of his extra point attempts in the win over the Cyclones... Texas Tech: Converted both field goal attempts and a extra point in the contest... Kansas State: Went 3-4 on PAT attempts in the contest... at Cincinnati: Went 7-7 in PAT attempts in the victory..

2022 (R-Jr. at Texas State): Burlsworth Trophy nominee (most outstanding player who began his FBS career as a walk-on)...Two-time Sun Belt Special Teams Player of the Week (Oct. 10, 2022 and Nov. 19, 2022)...Lou Groza Award Preseason Watch List...Preseason All-Sun Belt First Team (coaches/media)...Phil Steele Preseason All-Sun Belt First Team....PFF Preseason All-Sun Belt First Team....Athlon Sports All-Sun Belt Second Team...Dave Campbell's Preseason All-Texas College Second Team

2021 (R-So. at Texas State): All-Sun Belt Honorable Mention...PFF All-Sun Belt Second Team...Played in all 12 games...15-of-18 in field goals (83.3%)...Long of 48 yards...32-of-32 on PATs...Led the team in points scored (77)...Most points by a Bobcat since 2014 (Robert Lowe)...Set the school record for field goals made in a season...4th in the Sun Belt in field goals made (15)...3rd-best success rate among Sun Belt field goal kickers with at least 15 attempts (83.3%)...3rd in the Sun Belt with 1.3 field goals made per game...Season-long 48-yard make was tied for 6th longest in the Sun Belt.

2020 (R-Fr. at Texas State): Phil Steele All-Sun Belt Fourth Team...Scored 62 points after making eight field goals and 32 extra-point attempts...Connected on five 40-yard field goals...Rushed for one touchdown...Sun Belt Special Teams Player of the Week after scoring 10 points against Louisiana...Rushed 12 yards for a touchdown and kicked four extra points against the Ragin' Cajuns...Scored a season-high 11 points against Arkansas State when he connected on a season-long 48-yard field goal, a 41-yard field goal, and five extra points...Kicked two field goals, including one from 41 yards, against South Alabama...Scored eight points with five extra points and a 40-yard field goal in his first game at ULM.

Career Kicking Stats

Date	Opponent	FGM-A	Pct.	XPM-A	Pct.	Pts.
9-1-23	Missouri State	2-2	100.0	5-5	100.0	11
9-8-23	Illinois	2-2	100.0	4-4	100.0	10
9-16-23	at Nevada	1-1	100.0	4-4	100.0	7
9-23-23	BYU	1-1	100.0	5-5	100.0	8
9-30-23	at Texas	0-0	0.00	2-2	100.0	2
10-7-23	UCF	1-2	50.0	5-5	100.0	8
10-14-23	at Oklahoma State	0-0	0.0	1-2	50.0	1
10-28-23	Oklahoma	2-3	66.7	2-2	100.0	8
11-4-23	at Iowa State	0-1	0.0	2-2	100.0	2
11-11-23	Texas Tech	2-2	100.0	1-1	100.0	7
11-18-23	Kansas State	0-0	0.00	3-4	75.0	3
11-25-23	at Cincinnati	0-0	00.0	6-6	100.0	6
2023		11-14	78.6	40-42	95.2	73

Career Highs: Long - 44 (at Nevada, 9-16-23), Field Goals Made - 2 (Four Times, MR vs. Texas Tech, 11-11-23), Extra Points Made - 6 (at Cincinnati, 11-25-23), Points - 11 (vs. Missouri State, 9-1-23).





Notables

Reached 1,000 career receiving yards against Kansas State (11-18-23)...Ranked No. 4 in Kansas Football history for receptions by a tight end with 80...Recorded his 10th career receiving touchdown in the season finale at Cincinnati (11-25-23).

Career Honors

2023 (Sr.): All-Big 12 Honorable Mention...Semifinalist for the William V. Campbell Trophy...Nominated for Allstate AFCA Good Works Team, Preseason All-Big 12 Third Team (Athlon, Phil Steele)...John Mackey Award Preseason Watch List. 2022 (Sr.): All-Big 12 Second Team (Coaches) 2021 (Jr.): Academic All-Big 12 Football First Team. 2020 (So.): Academic All-Big 12 Football First Team.

Bio

2023 (Sr.): Missouri State: Converted two receptions into 22 yards in the season-opening win...Illinois: Caught one reception for 16 yards...at Nevada: Led Kansas with 74 yards on five receptions...at Texas: Completed two catches for thirty yards (15.0 avg.)...UCF: Hauled in a team-high three receptions for 19 yards in the contest...at Oklahoma State: Hauled in five passes for 95 yards, good for 19 yards per catch... Also tied his career high in touchdowns with two... Oklahoma: Caught three passes for 62 yards in the victory over the Sooners... Texas Tech: Caught two passes for a total of 20 yards, good for 10 yards per reception... Kansas State: Hauled in one pass for a gain of 59 yards... at Cincinnati: Caught a 26 yard touchdown pass in the win over the Bearcats.

2023 Stats

Date	Opponent	No.	Yds.	TD	Avg.
9-1-23	Missouri State	2	21	0	10.5
9-8-23	Illinois	1	16	0	16.0
9-16-23	at Nevada	5	74	0	14.8
9-30-23	at Texas	2	30	0	15.0
10-7-23	UCF	3	19	0	6.3
10-14-23	at Oklahoma State	5	95	2	19.0
10-28-23	Oklahoma	3	62	0	20.7
11-11-23	Texas Tech	2	20	0	10.0
11-18-23	Kansas State	1	59	0	59.0
11-25-23	at Cincinnati	1	26	1	26.0
2023		25	422	3	16.9
Career		80	1,082	10	13.5

Career Highs: Receptions - 6 (Two Times, MR vs. Arkansas, 12-28-22), Yards - 106 (at Oklahoma, 10-15-22), Touchdowns - 2 (Two Times, MR at Oklahoma State, 10-14-23)

2022 (Sr.): Tennessee Tech: Caught two passes for six yards and a TD against the Golden Eagles...at West Virginia: Grabbed a TD pass for 10 yards against the Mountaineers...at Houston: Recorded a catch for four yards in win over the Cougars...Duke: Saw playing time, did not record any stats...lowa State: Started at TE for the Jayhawks in win over the Cyclones...TCU: Caught three passes on three targets for 80 yards and a TD...Recorded 39 YAC...at Oklahoma: Led the Jayhawks in receptions with six...Logged 106 yards and two TDs for his fourth score of the season...at Baylor: Caught two passes for 19 yards...Assisted on a tackle against the Bears...Oklahoma State: Did not record any stats...at Texas Tech: Led the Jayhawks in receptions with five on six targets...Reeled in 49 yards through the air...Texas: Caught five passes on five targets...Logged 48 yards against the Longhorns to put him over 500 receiving yards on the season...at Kansas State: Had four catches for 41 yards vs the Wildcats...Arkansas: Completed six of his seven passes for 80 yards and a TD.

2021 (Jr.): Played in 11 of the Jayhawks' twelve games, while starting in nine...Hauled in 13 catches for 128 yards and one touchdown...His longest catch was for 20 yards...Tallied three solo tackles on the year... South Dakota: Had four receptions for 58 yards, including a one-handed grab on the sideline that was selected for SportsCenter's Top 10 Plays...Baylor: Collected three catches for 13 yards... Texas Tech: Caught a single pass for seven yards...at Oklahoma State: Had one catch for a six-yard gain...Kansas State: Made two catches for 13 yards...at Texas: Posted two catches for 31 yards and his first career touchdown in the 57-56 overtime win against the Longhorns.

2020 (So.): Academic All-Big 12 Football First Team...A starter for KU's offense in six of the nine games in which he played...Caught five passes for a total of 57 yards, good for an average of 11.4 yards



per reception...His long catch of the year was 27 yards while his average receptions per game was 6.3 for the season. Coastal Carolina: Played in the Jayhawks' seasonopener, but did not record any statistics...at Baylor: Made his first start of the season at tight end against the Baylor Bears, did not record any stats...Oklahoma State: Played against the Cowboys but did not record any stats...at West Virginia: Kansas' starting tight end in Morgantown, his second starting assignment of the season... Did not record any stats...at Kansas State: One of three Jayhawk captains for the annual Dillons Sunflower Showdown...Made his first catch of the season in the second quarter for 27 yards, the longest reception of his career...His previous long of 23 yards came in 2019...Set a career high in catches with two and yards with 38...His previous best of one reception was made twice in 2019, most recently at TCU...lowa State: Started at fullback for the Jayhawks against ISU...His three receptions on the day set a new career high and totaled 19 yards of offense...at Oklahoma: One of three team captains against the Sooners...Earned his fifth start of the season in Norman, this time at wide receiver...Has played in all seven games this season...TCU: One of KU's four captains for the game...Started his sixth game of the season (TE) and has seen playing time for the Jayhawks in all eight of their contests...at Texas Tech: The starter at tight end for KU in Lubbock, his seventh start of the season, while having seen playing time in all nine games...Did not record any statistics on the day.

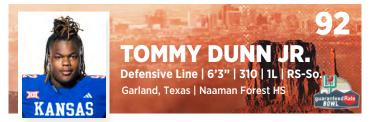
2019 (Fr.): Saw action in all 12 of KU's games this year, earning two starts...Caught two passes for a total of 32 yards with a long reception of 23 yards. Indiana State: Saw playing time but did not record any stats...Coastal Carolina: Made his first Jayhawk start at tight end vs. the Chanticleers...at Boston College: Caught one pass for nine yards from quarterback Carter Stanley, the first reception of his collegiate career... West Virginia: Saw playing time against the Mountaineers, but did not record any statistics in the game...at TCU: His one reception against the Horned Frogs tied his career best...The 23-yard catch was the longest of his young career at KU...Oklahoma: Earned his second start of the season at tight end against the Sooners...Did not record any stats on the day...at Texas: Saw playing time in Austin, but did not record any stats...Did not have any statistics vs. Texas Tech, Kansas State, at Oklahoma State, at lowa State or vs. Baylor while on the field for the Jayhawks.

High School: Rated a two-star prospect by Rivals.com...Helped lead Andale HS to an 11-1 record his senior season playing defensive end and tight end...Played under head coach Dylan Schmidt at Andale HS...Selected to play in the 2019 Kansas Shrine Bowl...Named a Top 100 Senior by SportsinKansas.com...Tabbed All-State Top 11 by the Topeka Capitol-Journal...Named Class 3A All-State by the Wichita Eagle and Topeka Capital-Journal.

Career Receiving Stats

Date	Opponent	No.	Yds.	TD	Avg.
9-13-19	at Boston College	1	9	0	9.0
9-28-19	at TCU	1	23	0	23.0
2019		2	32	0	16.0
10-24-20	at Kansas State	2	38	0	19.0
10-31-20	Iowa State	3	19	0	6.3
2020		5	57	0	8.1
9-3-21	South Dakota	4	58	0	14.5
9-18-21	Baylor	3	13	0	4.3
10-16-21	Texas Tech	1	7	0	7.0
10-30-21	at Oklahoma State	1	6	0	6.0
11-6-21	Kansas State	2	13	0	6.5
11-13-21	at Texas	2	31	1	15.5
2021		13	128	1	9.8
9-2-22	Tennessee Tech	2	6	1	3.0
9-10-22	at West Virginia	1	10	1	10.0
9-17-22	at Houston	1	4	0	4.0
10-8-22	TCU	3	80	1	26.7
10-15-22	at Oklahoma	6	106	2	17.7
10-22-22	at Baylor	2 5	19	0	9.5
11-12-22	at Texas Tech		49	0	9.8
11-19-22	Texas	5	48	0	9.6
11-26-22	at Kansas State	4	41	0	10.3
12-28-22	vs. Arkansas	6	80	1	13.3
2022		35	443	6	12.7
9-1-23	Missouri State	2	21	0	10.5
9-8-23	Illinois	1	16	0	16.0
9-16-23	at Nevada	5	74	0	14.8
9-30-23	at Texas	2	30	0	15.0
10-7-23	UCF	3	19	0 2	6.3
10-14-23	at Oklahoma State	5	95	2	19.0
10-28-23	Oklahoma	5 3 2	62	0	20.7
11-11-23	Texas Tech	2	20	0	10.0
11-18-23	Kansas State	1	59	0	59.0
11-25-23	at Cincinnati	1	26	1	26.0
2023		25	422	3	16.9
Career		80	1,082	10	13.5

Career Highs: Receptions - 6 (Two Times, MR vs. Arkansas, 12-28-22), Yards - 106 (at Oklahoma, 10-15-22), Touchdowns - 2 (Two Times, MR at Oklahoma State, 10-14-23)



Bio

2023 (R-So.): Missouri State: Assisted on a tackle for loss for his only tackle of the contest...at Nevada: Forced a fumble for the first time in his career...Recorded his first solo sack for a loss of seven...BYU: Earned a season-high two total tackles, both solo...at Texas: Totaled one tackle, assisted...at Oklahoma State: Recorded one solo tackle in the contest...Oklahoma: Recorded two solo tackles in the victory over the Sooners...Texas Tech: Earned three tackles (two solo) in the contest...Kansas State: Recorded two solo tackles in the contest.

2022 (R-Fr.): Tennessee Tech: Recorded two solo tackles in season opener (one for a loss)...Duke: Did not record any stats...lowa State: Recorded a tackle (solo) in win over the Cyclones...at Oklahoma: Assisted on a tackle against the Sooners... Oklahoma State: Hurried the QB once...Made three tackles (two solo, one assisted) and assisted on a sack for a loss of two yards...at Texas Tech: Made a solo tackle... Texas: Recorded a solo tackle against the Longhorns.

High School: A Rivals.com and 247 Sports composite three-star recruit...Coached by Jesse Perales...Led team to a 6-1 district record...Totaled 39 tackles, eight tackles-for-loss and five sacks as a senior...Also caught two passes for 58 yards and a touchdown on offense...Had 45 tackles, six tackles-for-loss and four sacks as a junior...Selected as Texas 10-6A newcomer of the year as a sophomore in 2018.

Career Defensive Stats

Date	Opponent	UA-At-T	T TFL	Sack	Int.	PD	FF/R
9-2-22	Tennessee Tech	2-0-2	1.0-1	0-0	0	0	0/0
10-1-22	Iowa State	1-0-1	0-0	0-0	0	0	0/0
10-15-22	at Oklahoma	0-1-1	0-0	0-0	0	0	0/0
11-5-22	Oklahoma State	2-1-3	0.5-2	0.5-2	0	0	0/0
11-12-22	at Texas Tech	1-0-1	0-0	0-0	0	0	0/0
11-19-22	Texas	1-0-1	0-0	0-0	0	0	0/0
2022		7-2-9	1.5-3	0.5-2	0	0	0/0
9-1-23	Missouri State	0-1-1	0.5-1	0-0	0	0	0/0
9-16-23	at Nevada	1-0-1	1.0-7	1.0-7	0	0	1/0
9-23-23	BYU	2-0-2	0-0	0-0	0	0	0/0
9-30-23	at Texas	0-1-1	0-0	0-0	0	0	0/0
10-14-23	at Oklahoma State	0-1-1	0-0	0-0	0	0	0/0
10-28-23	Oklahoma	2-0-2	0-0	0-0	0	0	0/0
11-11-23	Texas Tech	2-1-3	0-0	0-0	0	0	0/0
11-18-23	Kansas State	2-0-2	0-0	0-0	0	0	0/0
2023		9-4-13	1.5-8	1.0-7	0	0	1/0
Career		16-6-22	3.0-11	1.5-9	0	0	1/0

Career Highs: Tackles - 3 (Two Times, MRvs. Texas Tech, 11-11-23), Tacklesfor-loss - 1 (at Nevada, 9-16-23), Sacks - 0.5 (vs. Oklahoma State, 11-5-22), Forced fumbles - 1 (at Nevada, 9-16-23)









MANSAS

2023 (Jr.): All-Big 12 Honorable Mention.

Bio

2023 (Jr.): Missouri State: Brought the quarterback down once for a loss of five in the first game of 2023.. Illinois: Recorded a team-best two sacks for a loss of eight in the week two win...at Nevada: Produced two solo tackles...BYU: Assisted on a sack for a loss of one...Totaled one tackle for loss...Earned three total tackles...at Texas: Totaled three tackles, all solo...Sacked the quarterback for a loss of two, totaling five sacks on the year.. UCF: Totaled two tackles, both solo...Recorded a pass deflection for the third-straight time. at Oklahoma State: Recorded one tackle, along with one pass deflection in the contest...Oklahoma: Recorded three solo tackles in the victory over the Sooners...Also recorded a tackle for loss... at lowa State: Tallied three solo tackles and a pass deflection in the in over the Cyclones...Texas Tech: Recorded two tackles (both solo) along with a pass deflection in the contest...Kansas State: Tallied a solo tackle in the contest...at Cincinnati: Recorded a solo tackle in the win over the Bearcats.

2023 Stats

Date	Opponent	UA-At-TT	TFL	Sack	Int.	PD	FF/R
9-1-23	Missouri State	1-0-1	1.0-5	1.0-5	0	0	0/0
9-8-23	Illinois	2-0-2	2.0-8	2.0-8	0	0	0/0
9-16-23	at Nevada	2-0-2	0-0	0-0	0	0	0/0
9-23-23	BYU	1-2-3	1.0-2	0.5-1	0	1	0/0
9-30-23	at Texas	3-0-3	1.0-2	1.0-2	0	1	0/0
10-7-23	UCF	2-0-2	0-0	0-0	0	1	0/0
10-14-23	at Oklahoma State	1-0-1	0-0	0-0	0	1	0/0
10-28-23	Oklahoma	3-0-3	1.0-1	0-0	0	0	0/0
11-4-23	at Iowa State	3-0-3	0-0	0-0	0	1	0/0
11-11-23	Texas Tech	2-0-2	0-0	0-0	0	1	0/0
11-18-23	Kansas State	1-0-1	0-0	0-0	0	0	0/0
11-25-23	at Cincinnati	1-0-1	0-0	0-0	0	0	0/0
2023		22-2-24	6.0-18	4.5-16	0	6	0/0
Career		53-22-75	19.0-58	8.5-42	0	6	2/2

Career Highs: Tackles - 6 (vs. Arkansas, 12-28-22), Tackles for Loss - 2.0 (Three Times, MR vs. Illinois, 9-8-23), Sacks - 2.0 (vs. Illinois, 9-8-23), Blocked FG's - 1 (vs. Tennessee Tech, 9-2-22), Forced fumbles - 1 (Two Times, MR at Baylor, 10-22-22), Fumble recoveries - 1 (Two Times, MR at Baylor, 10-22-22), Pass deflections - 1 (Six Times, MR vs. Texas Tech, 11-11-23)

2022 (Jr.): Tennessee Tech: Recorded two tackles for a total loss of three yards in season opener...at West Virginia: Logged two tackles (solo) against the Mountaineers...at Houston: Recorded three tackles (two solo, one assisted) in win over the Cougars...Forced and recovered a fumble against Houston...Tallied a sack (solo) for a loss of two yards... Duke: Recorded two tackles (solo) in win over the Blue Devils...lowa State: Recorded three assisted tackles, one of them a sack for five yards and a TFL in win over the Cyclones...TCU: Assisted on two tackles against the Horned Frogs...at Oklahoma: Logged four tackles (two solo, two assisted)...at Baylor: Forced and recovered a fumble for a 49 yard return... Made two solo tackles, one of them for a loss of 15 yards...Oklahoma State: Hurried the QB once on four solo tackles... Recorded two solo tackles-for-loss of five yards...at Texas Tech: Assisted on a tackle against the Red Raiders...at Kansas St: Finished with two tackles vs the Wildcats, both being solo...Arkansas: Had six total tackles (five solo, one assisted)...Also had two sacks for a loss of seven total yards vs the Razorbacks in the AutoZone Liberty Bowl.

2021 (So.): Saw action in nine of 12 games for the Jayhawks while starting in one...Had 14 tackles (eight solo, six assisted) including 3 1/2 tackles-for-loss...at Coastal Carolina: Posted two tackles against the Chanticleers...at Duke: Posted two assisted stops with a ½ tackle-for-loss...Oklahoma: Picked up his first solo tackle-for-loss of the season against the Sooners...at TCU: Collected a season-high three tackles – all solo – and one sack against the Horned Frogs...West Virginia: Finished the season with three tackles – two solo and one assist—and a tackle-for-loss against the Mountaineers.



2020 (Fr.): Played in six of the Jayhawks' nine games this season...Totaled three tackles (one solo and two assisted) as well as 1.0 TFL (for a loss of a yard) in his playing time in his first collegiate football season. at Baylor: Made his Kansas debut against the Bears, but did not record any stats...Oklahoma State: Assisted on one tackle against the Cowboys for his first stats as a Jayhawk...lowa State: Donned the Crimson and Blue for the third game this season, but did not register any statistics against the Cyclones...at Oklahoma: Assisted on a tackle against the Sooners, registering his second tackle of the season...TCU: Got his first-career tackle-for-loss in the fourth quarter against the Horned Frogs...It was also his first-career solo tackle as a Jayhawk...at Texas Tech: Made his sixth appearance for KU in the team's nine-game season.

High School: Rated a three-star prospect by 247Sports.com...Helped lead Carver High School to an 8-3 mark in 2018...Played for head coach James Thompson at Carver...Also lettered in basketball, helping lead the Wolverines to the Alabama Class 6A state title in 2018.

Career Defensive Stats

Date	Opponent	UA-At-TT	TEI	Sack	Int.	PD	FF/R
	• •						-
10-3-20	Oklahoma State	0-1-1	0-0	0-0	0	0	0/0
11-28-20	TCU	1-0-1	1-1	0-0	0	0	0/0
2020		1-1-2	1-1	0-0	0	0	0/0
9-10-21	at Coastal Carolina	0-2-2	0-0	0-0	0	0	0/0
9-25-21	at Duke	0-2-2	0.5-1	0-0	0	0	0/0
10-2-21	at Iowa State	1-0-1	0-0	0-0	0	0	0/0
10-16-21	Texas Tech	0-1-1	0-0	0-0	0	0	0/0
10-23-21	Oklahoma	1-1-2	1.0-1	0-0	0	0	0/0
10-30-21	at Oklahoma State	1-0-1	0-0	0-0	0	0	0/0
11-20-21	at TCU	3-0-3	1.0-2	1.0-2	0	0	1/0
2021		6-6-12	2.5-4	1.0-2	0	0	0/0
9-2-22	Tennessee Tech	1-1-2	1.5-2	0.5-2	0	0	0/0
9-10-22	at West Virginia	2-0-2	0-0	0-0	0	0	0/0
9-17-22	at Houston	2-1-3	1.0-2	1.0-2	0	0	1/1
9-24-22	Duke	2-0-2	0-0	0-0	0	0	0/0
10-1-22	Iowa State	0-3-3	1.0-5	0.5-5	0	0	0/0
10-8-22	TCU	0-2-2	0-0	0-0	0	0	0/0
10-15-22	at Oklahoma	2-2-4	0-0	0-0	0	0	0/0
10-22-22	at Baylor	2-0-2	1.0-15	1.0-15	0	0	1/1
11-5-22	Oklahoma State	4-0-4	2.0-5	0-0	0	0	0/0
11-12-22	at Texas Tech	0-1-1	0-0	0-0	0	0	0/0
11-19-22	Texas	0-1-1	0-0	0-0	0	0	0/0
11-26-22	at Kansas State	2-0-2	0-0	0-0	0	0	0/0
12-28-22	vs. Arkansas	5-1-6	2.0-7	0-0	0	0	0/0
2022		22-12-34	8.5-36	3.0-24	0	0	2/2
9-1-23	Missouri State	1-0-1	1.0-5	1.0-5	0	0	0/0
9-8-23	Illinois	2-0-2	2.0-8	2.0-8	0	0	0/0
9-16-23	at Nevada	2-0-2	0-0	0-0	0	0	0/0
9-23-23	BYU	1-2-3	1.0-2	0.5-1	0	1	0/0
9-30-23	at Texas	3-0-3	1.0-2	1.0-2	0	1	0/0
10-7-23	UCF	2-0-2	0-0	0-0	0	1	0/0
10-14-23	at Oklahoma State	1-0-1	0-0	0-0	0	1	0/0
10-28-23	Oklahoma	3-0-3	1.0-1	0-0	0	0	0/0
11-4-23	at Iowa State	3-0-3	0-0	0-0	0	1	0/0
11-11-23	Texas Tech	2-0-2	0-0	0-0	0	1	0/0
11-18-23	Kansas State	1-0-1	0-0	0-0	0	0	0/0
11-25-23	at Cincinnati	1-0-1	0-0	0-0	0	0	0/0
2023		22-2-24	6.0-18	4.5-16		6	0/0
Career		53-22-75	19.0-58			6	2/2
Caracrilli	when Tablilas C (va /	\ r / 2 2 2 2 2 1	2 20 221	Table	a far l	000	2.0

Career Highs: Tackles - 6 (vs. Arkansas, 12-28-22), Tackles for Loss - 2.0 (Three Times, MR vs. Illinois, 9-8-23), Sacks - 2.0 (vs. Illinois, 9-8-23), Blocked FG's - 1 (vs. Tennessee Tech, 9-2-22), Forced fumbles - 1 (Two Times, MR at Baylor, 10-22-22), Fumble recoveries - 1 (Two Times, MR at Baylor, 10-22-22), Pass deflections - 1 (Six Times, MR vs. Texas Tech, 11-11-23)



RIO

2022 (Fr. at Nebraska): Did not see any game action, redshirted.

High School: The Blue Valley HS product connected on 40-of-41 PATs as a senior and made seven field goals, with a long of 57 yards...Weinrich recorded touchbacks on 44 of 64 kickoffs and handled the punting chores for Blue Valley, helping his team to an 8-2 record and a trip to the second round of the state playoffs...As a junior, Weinrich connected on 7-of-11 field goals, including a 51-yarder and made all 29 of his PAT attempts in helping Blue Valley to a 6-2 record...Weinrich was a second-team selection to the prestigious All-Simone team in 2020, honoring the top players in the Kansas City Metro area...Weinrich attended the Kohl's National Scholarship Camp in 2020 and 2021 and was among the leaders in kicking competitions at the camp.



Bio

High School: A 247 Sports and Rivals 3-star recruit...Two-way standout, who played on the defensive line and receiver...Played for Coach Ty Ratliff at Shenandoah... Set the school single season record for receptions (60) and receiving yards (712) during his junior season...Also caught three touchdown passes...Posted 73 tackles, 14.5 tackles-for-loss, three sacks and one interception, which he returned for a touchdown, during the 2021 season...Also lettered in basketball.



Bio

Previous: Played in the Australian Football League for the Hawthorn Football Club...Trained with Prokick Academy.

Career Punting Stats

Date	Opponent	No.	Yds.	Avg.
9-8-23	Illinois	1	37	37.0
9-16-23	at Nevada	3	119	39.7
9-23-23	BYU	2	84	42.0
9-30-23	at Texas	6	272	45.3
10-7-23	UCF	1	39	39.0
10-14-23	at Oklahoma State	2	76	38.0
10-28-23	Oklahoma	2	86	43.0
11-4-23	at Iowa State	3	116	38.7
11-11-23	Texas Tech	4	132	33.0
11-18-23	Kansas State	3	119	39.7
11-25-23	at Cincinnati	3	101	33.7
2023	·	30	1,181	39.4

Career highs: Punts - 6 (at Texas, 9-30-23), Yards - 272 (at Texas, 9-30-23), Game average - 45.3 (at Texas, 9-30-23)





Bio

2023 (R-So.): at Oklahoma State: Recorded one solo tackle in the contest.

2022 (R-Fr.): Tennessee Tech: Recorded a solo tackle in season opener against the Golden Eagles...Duke: Saw playing time, did not record any stats...lowa State: Saw playing time, did not record any stats...

High School: Versatile player, who played offensive tackle, tight end, running back, punter, linebacker and defensive end for his Vianney...Played for coach Chad Masters...Posted 38 tackles with six sacks as a senior...Earned All-Conference and All-District honors.

Career Defensive Stats

Date	Opponent	UA-At-TT	TFL	Sack	Int.	PD	FF/R
9-2-22	Tennessee Tech	1-0-1	0-0	0-0	0	0	0/0
2022		1-0-1	0-0	0-0	0	0	0/0
10-14-23	at Oklahoma State	1-0-1	0-0	0-0	0	0	0/0
Career		2-0-2	0-0	0-0	0	0	0/0

Career Highs: Tackles - 1 (Two Times, MR at Oklahoma State, 10-14-23)



Bio

2023 (R-So.): Missouri State: Earned one solo tackle in the season opener...at Nevada: Recorded two total tackles.

2021 (So.): Played in 10 games during the season, starting at defensive tackle in six of those games...Got his first career start against Texas Tech...Recorded 13 tackles on the season...South Dakota: Recorded 3 tackles in the season-opener against the Coyotes...at Coastal Carolina: Tallied one tackle at Coastal Carolina...at Duke: Recorded two tackles on the road at Duke...Texas Tech: Recorded one tackle in his first career start...at Oklahoma State: Recorded one tackle against the Cowboys... Kansas State: Recorded one tackle against the Wildcats...at TCU: Tallied two tackles at TCU...West Virginia: Finished his sophomore season with one tackle against the Mountaineers.at Cincinnati: Assisted on a tackle in the win over the Bearcats...

2020 (Fr.): Played in six of KU's nine games as a true freshman on the defensive line. Coastal Carolina: Made his collegiate debut against the Chanticleers in the Jayhawks' season opener but did not record any stats...at Baylor: Saw playing time against the Bears in Waco but did not record any stats...Oklahoma State: Played against the Cowboys but did not record any stats...at West Virginia: Did not record any statistics while on the field for the Jayhawks in Morgantown...at Kansas State: Took to the field for the fifth-straight game of the season without collecting any stats on the afternoon...at Oklahoma: Played against the Sooners in Norman but did not record any stats.

High School: Rated a three star recruit by Rivals and 247 Sports...247 Sports had him ranked as the No. 37 recruit in the state of Louisiana...Was selected to play in the 2019 Louisiana Gridiron football All Star Game...Helped Oak Grove to win the 2019 1A Louisiana state championship...Was an honorable mention All-State and first team All-District selection as a sophomore in 2017.

Career Defensive Stats

Date	Opponent	UA-At-TT	TFL	Sack	Int.	PD	FF/R
9-3-21	South Dakota	3-0-3	1-0	0-0	0	0	0/0
9-10-21	at Coastal Carolina	0-1-1	0-0	0-0	0	0	0/0
9-25-21	at Duke	0-2-2	0-0	0-0	0	0	0/0
10-16-21	Texas Tech	1-0-1	0-0	0-0	0	0	0/0
10-30-21	at Oklahoma St.	1-0-1	0-0	0-0	0	0	0/0
11-13-21	at Texas	1-1-2	0-0	0-0	0	0	0/0
11-20-21	at TCU	0-2-2	0-0	0-0	0	0	0/0
2021		6-6-12	1-0	0-0	0	0	0/0
9-1-23	Missouri State	1-0-1	0-0	0-0	0	0	0/0
9-16-23	at Nevada	1-1-2	0-0	0-0	0	0	0/0
11-25-23	at Cincinnati	0-1-1	0-0	0-0	0	0	0/0
2023		2-2-4	0-0	0-0	0	0	0/0
Career		8-8-16	1-0	0-0	0	0	0/0
C 1111	L T I . I	Security Delta		1) TI.	I		1 /

Career Highs: Tackles - 3 (vs. South Dakota, 9-3-21), Tackles for Loss - 1 (vs. South Dakota, 9-3-21).



Bio

High School: Played high school ball at Lawrence high school under head coach Clint Bowen...Led the team with 2.0 sacks in 2022...Played in 10 games with 47 total tackles as a senior...Also played basketball and track and field for the Lions... Played at the same high school as current Jayhawks Devin Neal and Cole Mondi.



Rio

2022 (Sr.): Appeared in one game, recorded no stats.

2021 (Jr.): Appeared in 11 games...Totaled 11 tackles (7 solo, 4 assist)...Added one-half tackle for loss.

2020 (Jr. at Buffalo): Appeared in four games and started once... had seven tackles and a sack on the season... had three tackles and a sack against Northern Illinois (11/4)... had two tackles against Marshall (12/25).

2020 (So. at Buffalo): Played in 13 games as a reserve defensive tackle...had 11 tackles and a sack on the season...had a season-best three tackles against both Miami (OH) (9/28) and Ohio (10/5)...had two tackles and a sack against Central Michigan (10/26).

Junior College/High School: Defensive tackle who transferred to Buffalo after playing one season at Highland Community College in Kansas...Named All-Conference Honorable Mention after totaling 32 tackles, four tackles for loss, 1.5 sacks and two forced fumbles in 2018...Graduated from Sumter High School in South Carolina...Had 61 tackles, 5.5 tackles for loss, 2.5 sacks and a forced fumble his senior season.

Career Defensive Stats

	CICIIOIT C CIGIO						
Date	Opponent	UA-At-TT	TFL	Sack	Int.	PD	FF/R
9-3-21	South Dakota	3-0-3	0-0	0-0	0	0	0/0
9-10-21	at Coastal Carolina	0-1-1	0-0	0-0	0	0	0/0
9-18-21	Baylor	1-0-1	0-0	0-0	0	0	0/0
9-25-21	at Duke	1-1-2	0-0	0-0	0	0	0/0
10-30-21	at Oklahoma State	0-2-2	0.5-1	0.5-1	0	0	0/0
11-20-21	at TCU	2-0-2	0-0	0-0	0	0	0/0
2021		7-4-11	0.5-1	0.5-1	0	0	0/0
Career		7-4-11	0-0	0-0	0	0	0/0

Career Highs: Tackles - 3 (vs. South Dakota, 9-3-21), Tackles for Loss - 0.5 (at Oklahoma State, 10-30-21), Sacks - 0.5 (at Oklahoma State, 10-30-21)



RESULTS

OPPONENT	SCORE	RESULT	ATTENDANCE
Missouri St.	W	48-17	41091
Illinois	W	34-23	45809
at Nevada	W	31-24	16890
BYU*%	W	38-27	47233
at Texas*	L	14-40	102986
UCF*	W	51-22	46107
at Oklahoma State*	L	32-39	53855
Oklahoma*%	W	38-33	47233
at Iowa State*%	W	28-21	61500
Texas Tech*%	L	13-16	47233
Kansas State*%	L	27-31	47233
at Cincinnati*	W	49-16	38,193
	Missouri St. Illinois at Nevada BYU*% at Texas* UCF* at Oklahoma State* Oklahoma*% at Iowa State*% Texas Tech*% Kansas State*%	Missouri St. W Illinois W at Nevada W BYU*% W at Texas* L UCF* W at Oklahoma State* L Oklahoma*% W at Iowa State*% W Texas Tech*% L Kansas State*% L	Missouri St. W 48-17 Illinois W 34-23 at Nevada W 31-24 BYU*% W 38-27 at Texas* L 14-40 UCF* W 51-22 at Oklahoma State* L 32-39 Oklahoma*% W 38-33 at Iowa State*% W 28-21 Texas Tech*% L 13-16 Kansas State*% L 27-31

*Big 12 Conference Game, % Sellout

TEAM STATISTICS

SCORING 403 309 POINTS PER GAME 33.6 25.8 POINTS OFF TURNOVERS 65 47 FIRST DOWNS 257 244 RUSHING 115 104 PASSING 121 122 PENALTY 21 18 RUSHING YARDAGE 256 2005 YARDS GAINED RUSHING 2787 2286 YARDS GAINED RUSHING 251 281 RUSHING ATTEMPTS 460 448 AVERAGE PER RUSH 5.5 4.5 AVERAGE PER GAME 211.3 1671 TDS RUSHING 31 24 PASSING YARDAGE 2672 2526 COMP-ATT-INT 181-283-8 229-347-12 AVERAGE PER PASS 9.4 7.3 AVERAGE PER GAME 222.7 210.5 TDS PASSING 18 11. TOTAL DELAYS 743 795 AVERAGE PER GAME 434.0 377.6 KICK RETURNS: #-YARDS 25-513	TEAM STATISTICS	KU	OPP.
POINTS PER GAME 33.6 25.8 POINTS OFF TURNOVERS 65 47 FIRST DOWNS 257 244 RUSHING 115 104 PASSING 121 122 122 182 18 RUSHING 121 121 122 18 122 18 RUSHING 47 2536 2005 121 18 RUSHING 47 2536 2005 121 18 RUSHING 47 2536 2005 121 18 RUSHING 47 253 2286 47 2286 47 2536 2005 1281 1281 18 RUSHING 47 253 2286 47 2286 47 2536 2005 1281 1281 1281 1281 1281 1281 1281 128	SCORING		
POINTS OFF TURNOVERS 257			
FIRST DOWNS RUSHING RUSH RUSHING RUSHING RUSH RUSHING RUSH RUSHING RUSH RUSHING RUSH RUSHING RUSH RUSH RUSHING RUSH RUSH RUSH RUSH RUSH RUSH RUSH RUSH			
RUSHING 115 104 PASSING 121 121 122 PENALTY 21 18 RUSHING YARDAGE 2536 2005 YARDS GAINED RUSHING 2787 2286 YARDS GAINED RUSHING 251 281 RUSHING ATTEMPTS 460 448 AVERAGE PER RUSH 5.5 4.5 AVERAGE PER GAME 211.3 167.1 TDS RUSHING 31 24 PASSING YARDAGE 2672 2526 COMP-ATT-INT 181-283-8 229-347-12 AVERAGE PER PASS 9.4 7.3 AVERAGE PER GAME 14.8 11.0 AVERAGE PER GAME 222.7 210.5 TDS PASSING 18 13 TOTAL OFFENSE 5208 4531 TOTAL DEFENSE 540 455 AVERAGE PER PLAY 7.0 5.7 AVERAGE PER GAME 434.0 377-6 KICK RETURNS: #-YARDS 25-513 11-211 PUNT RETURNS: #-YARDS 25-513 11-211 PUNT RETURNS: #-YARDS 12-162 8-48 KICK RETURN AVERAGE 20.5 19.2 KICK RETURN AVERAGE 21.6 -3.0 INT RETURN AVERAGE 13.5 6.0 FUMBLES-LOST 14-6 13-5 PENALTIES-YARDS 31-1227 45-1808 AVERAGE PER GAME 43.7 46.7 PUNT SETURN AVERAGE 39.1 38.9 FUNT RETURN AVERAGE 39.6 40.2 AVERAGE PER PROME 43.7 46.7 PUNT RETURN AVERAGE 39.1 38.9 FUNT			244
PENALTY 21 18 RUSHING YARDAGE 2536 2005 YARDS GAINED RUSHING 2787 2286 YARDS LOST RUSHING 251 281 RUSHING ATTEMPTS 460 448 AVERAGE PER RUSH 5.5 4.5 AVERAGE PER RUSH 5.5 4.5 AVERAGE PER ROME 211.3 1671 TDS RUSHING 31 24 PASSING YARDAGE 2672 2526 COMP-ATT-INT 181-283-8 229-347-12 AVERAGE PER PASS 9.4 7.3 AVERAGE PER CATCH 14.8 11.0 AVERAGE PER GAME 222.7 210.5 TDS PASSING 18 13 TOTAL OFFENSE 5208 4531 TOTAL PLAYS 743 795 AVERAGE PER PLAY 7.0 5.7 AVERAGE PER GAME 434.0 37.6 KICK RETURNS: #-YARDS 5-108 2-6 INT RETURN S: #-YARDS 12-162 8-48 KICK RETURN	RUSHING		104
RUSHING YARDAGE 2536 2005 YARDS GAINED RUSHING 2787 2286 YARDS LOST RUSHING 251 281 RUSHING ATTEMPTS 460 448 AVERAGE PER RUSH 5.5 4.5 AVERAGE PER RUSH 5.5 4.5 AVERAGE PER GAME 211.3 167.1 TDS RUSHING 31 24 PASSING YARDAGE 2672 2526 COMP-ATT-INT 181-283-8 229-347-12 AVERAGE PER PASS 9.4 7.3 AVERAGE PER GAME 222.7 210.5 AVERAGE PER GAME 23.6 AVERAGE PER GAME 3.6 AVERAGE PER GAME 3.6 AVERAGE PER GAME 434.0 377.6 AVERAGE PER GAME 43.10 377.6 AVERAGE PER GAME 43.10 377.6 AVERAGE 20.5 19.2 PUNT RETURNS #-YARDS 12-162 8-48 AVERAGE 13.5 6.0 AVERAGE 21.6 -3.0 AVERAGE 21.6 AVERAGE	PASSING		
YARDS GAINED RUSHING 2787 2286 YARDS LOST RUSHING 251 281 RUSHING ATTEMPTS 460 448 AVERAGE PER RUSH 5.5 4.5 AVERAGE PER GAME 211.3 167.1 TDS RUSHING 31 24 PASSING YARDAGE 2672 2526 COMP-ATT-INT 181-283-8 229-347-12 AVERAGE PER PASS 9.4 7.3 AVERAGE PER CATCH 14.8 11.0 AVERAGE PER GAME 222.7 210.5 TDS PASSING 18 13 TOTAL OFFENSE 5208 4531 TOTAL PLAYS 743 795 AVERAGE PER PLAY 7.0 5.7 AVERAGE PER GAME 434.0 377.6 KICK RETURNS: #-YARDS 25-513 11-21 PUNT RETURNS: #-YARDS 12-162 8-48 KICK RETURN AVERAGE 20.5 19.2 PUNT RETURN AVERAGE 13.5 6.0 FUMBLES-LOST 14-6 13-6	PENALTY	21	18
VARDS LOST RUSHING 251 281 RUSHING ATTEMPTS 460 448	RUSHING YARDAGE	2536	2005
RUSHING ATTEMPTS 460 448 AVERAGE PER RUSH 5.5 4.5 AVERAGE PER RUSH 3.1 167.1 TDS RUSHING 31 24 PASSING YARDAGE 2672 2526 COMP-ATT-INT 181-283-8 229-347-12 AVERAGE PER PASS 9.4 7.2 AVERAGE PER PASS 9.4 10.0 AVERAGE PER GAME 222.7 210.5 TDS PASSING 18 13 TOTAL OFFENSE 5208 4531 TOTAL OFFENSE 5208 4531 TOTAL PLAYS 743 795 AVERAGE PER PLAY 7.0 5.7 AVERAGE PER PLAY 7.0 5.7 KICK RETURNS: #-YARDS 25-513 11-211 PUNT RETURNS: #-YARDS 12-162 8-48 KICK RETURN AVERAGE 20.5 19.2 PUNT RETURN AVERAGE 20.5 19.2 PUNT RETURN AVERAGE 13.5 6.0 INT RETURN AVERAGE 13.5 6.0 FUMBLES-LOST 14-6 13-44 PENALTIES-YARDS 55-524 60-560 AVERAGE PER GAME 43.7 46.7 PUNTS-YARDS 31-1227 45-1808 AVERAGE PER GAME 43.7 46.7 PUNTS-YARDS 39-6 40.2 NET PUNT AVERAGE 38.3 36.0 KICK GETURN AVERAGE 39.1 38.9 TIME OF POSSESSION / GAME 30:22 29:28 AVERAGE PER KICK 62.0 61.3 NET PUNT AVERAGE 39.1 38.9 TIME OF POSSESSION / GAME 30:22 29:28 TIME OF POSSESSION / GAME 30:22 29:28 TRD-DOWN CONVERSION 6/17 11/18 ARD-DOWN PCT 48% 42% ARD-DOWN PCT 35% 61% SACKS BY-YARDS 0-0 0-0 TOUCHDOWNS SCORED 54 37 FIELD GOALS - ATTEMPTS 11-15 16-21 ON-SIDE KICKS ON-SIDE KICKS 0-0 0-1 RED-ZONE SCORES (40-46) 87% (46-47) 98% RED-ZONE TOUCHDOWNS (31-46) 67% (32-47) 60% ATTENDANCE 321222 273424	YARDS GAINED RUSHING	2787	2286
AVERAGE PER RUSH 5.5 4.5 AVERAGE PER GAME 211.3 167.1 TDS RUSHING 31 244 PASSING YARDAGE 2672 2526 COMP-ATT-INT 181-283-8 229-347-12 AVERAGE PER PASS 9.4 7.3 AVERAGE PER PASS 9.4 7.3 AVERAGE PER GAME 222.7 210.5 TDS PASSING 18 13 TOTAL OFFENSE 5208 4531 TOTAL OFFENSE 5208 4531 TOTAL PLAYS 743 795 AVERAGE PER GAME 434.0 377.6 KICK RETURNS: #-YARDS 25-513 11-211 PUNT RETURNS: #-YARDS 5-108 2-66 INT RETURNS: #-YARDS 12-162 8-48 KICK RETURN AVERAGE 20.5 19.2 PUNT RETURN AVERAGE 20.5 19.2 PUNT RETURN AVERAGE 13.5 6.0 FUMBLES-LOST 14-6 13-4 PENALTIES-YARDS 55-524 60-560 AVERAGE PER GAME 43.7 46.7 EVENALTIES-YARDS 31-1227 45-1808 AVERAGE PER GAME 43.7 46.7 EVENALTIES-YARDS 31-1227 45-1808 AVERAGE PER BAME 43.7 46.7 EVENALTIES-YARDS 31-1227 45-1808 AVERAGE PER PUNT 39.6 40.2 NET PUNT AVERAGE 38.3 36.0 KICKOFFS-YARDS 77-4776 64-5925 KICK AVERAGE PER KICK 62.0 61.3 NET KICK AVERAGE 39.1 38.9 TIME OF POSSESSION / GAME 30:22 29:28 TIME OF POSSESSION / GAME 30:22 39:28 TIME OF POS	YARDS LOST RUSHING	251	281
AVERAGE PER GAME TDS RUSHING 31 24 PASSING YARDAGE COMP-ATT-INIT 181-283-8 229-347-12 AVERAGE PER PASS 9.4 7.3 AVERAGE PER CATCH 14.8 11.0 AVERAGE PER GAME 222.7 210.5 TDS PASSING 18 13 TOTAL OFFENSE 5208 4531 TOTAL PLAYS AVERAGE PER JAY BIT JAY AVERAGE PER JAY AVERAGE JAY BIT JAY	RUSHING ATTEMPTS		448
TDS RUSHING 31 24 PASSING YARDAGE 2672 2526 COMP-ATT-INT 181-283-8 229-347-12 AVERAGE PER PASS 9,4 7.3 AVERAGE PER CATCH 14.8 11.0 AVERAGE PER GAME 222.7 210.5 TDS PASSING 18 13 TOTAL OFFENSE 5208 4531 TOTAL PLAYS 743 795 AVERAGE PER GAME 434.0 37.6 KICK RETURNS: #-YARDS 25-513 11-211 PUNT RETURNS: #-YARDS 5-108 2-6 INT RETURNS: #-YARDS 12-162 8-48 KICK RETURN AVERAGE 20.5 19.2 PUNT RETURN AVERAGE 21.6 -3.0 INT RETURN AVERAGE 13.5 6.0 FUMBLES-LOST 14-6 13-4 PENALTIES-YARDS 55-524 60-560 AVERAGE PER GAME 43.7 46.7 PUNTS-YARDS 31-1227 45-1808 AVERAGE PER GAME 43.7 46.7			
PASSING YARDAGE 2672 2526 COMP-ATT-INT 181-283-8 229-347-12 AVERAGE PER PASS 9.4 7.3 AVERAGE PER CATCH 14.8 11.0 AVERAGE PER GAME 222.7 210.5 TDS PASSING 18 13 TOTAL OFFENSE 5208 4531 AVERAGE PER PLAY 7.0 5.7 AVERAGE PER PLAY 7.0 5.7 VELY PUNT RETURN SETATORS 12-162 8-48 KICK RETURN AVERAGE 113.5 6.0 PUNT RETURN		211.3	167.1
COMP-ATT-INT 181-283-8 229-347-12 AVERAGE PER PASS 9,4 7.3 AVERAGE PER CATCH 14.8 11.0 AVERAGE PER GAME 222.7 20.5 TDS PASSING 18 13 TOTAL OFFENSE 5208 4531 TOTAL PLAYS 743 795 AVERAGE PER GAME 434.0 377.6 KICK RETURNS: #-YARDS 25-513 11-211 PUNT RETURNS: #-YARDS 5-108 2-6 KICK RETURN S: #-YARDS 12-162 8-48 KICK RETURN AVERAGE 20.5 19.2 PUNT RETURN AVERAGE 21.6 -3.0 INT RETURN AVERAGE 13.5 6.0 FUMBLES-LOST 14-6 13-4 PENALTIES-YARDS 55-524 60-560 AVERAGE PER GAME 43.7 46.7 PUNTS-YARDS 31-1227 45-1808 AVERAGE PER FUNT 39.6 40.2 NET PUNT AVERAGE 38.3 36.0 KICKOFFS-YARDS 77-4776 64-5925			-
AVERAGE PER PASS 9.4 7.3 AVERAGE PER CATCH 14.8 11.0 AVERAGE PER GAME 222.7 210.5 TOS PASSING 18 13 TOTAL OFFENSE 5208 4531 TOTAL OFFENSE 5208 4531 TOTAL PLAYS 743 795 AVERAGE PER PLAY 7.0 5.7 AVERAGE PER GAME 434.0 37.6 KICK RETURNS: #-YARDS 25-513 11-211 PUNT RETURNS: #-YARDS 5-108 26 INT RETURNS: #-YARDS 12-162 8-48 KICK RETURN AVERAGE 20.5 19.2 PUNT RETURN AVERAGE 20.5 19.2 PUNT RETURN AVERAGE 13.5 6.0 INT RETURN AVERAGE 13.5 6.0 FUMBLES-LOST 14-6 13-4 PENALTIES-YARDS 55-524 60-560 AVERAGE PER GAME 43.7 46.7 PUNTS-YARDS 31-1227 45-1808 AVERAGE PER GAME 43.7 46.7 PUNTS-YARDS 31-1227 45-1808 AVERAGE PER ROME 39.6 40.2 NET PUNT AVERAGE 38.3 36.0 KICKOFFS-YARDS 77-4776 64-3925 AVERAGE PER KICK 62.0 61.3 NET KICK AVERAGE 39.1 38.9 TIME OF POSSESSION / GAME 30-22 29-28 SRD-DOWN CONVERSION 64/133 66/156 SRD-DOWN PCT 48% 42% ARD-DOWN CONVERSION 64/133 66/156 SRD-DOWN PCT 35% 61% SACKS BY-YARDS 0 0 0 TOUCHDOWNS SCORED 54 37 TOUCHDOWNS SCORED 54 37 TILL DOWN CONVERSION 61-21 ON-SIDE KICKS 0-0 0-1 RED-ZONE SCORES (40-46) 87% (46-47) 98% RED-ZONE TOUCHDOWNS (31-46) 67% (32-47) 68% PAT-ATTEMPTS (46-48) 96% (27-27) 100% ATTENDANCE 32122 273424			
AVERAGE PER CATCH 14.8 11.0 AVERAGE PER GAME 222.7 210.5 TDS PASSING 18 13 TOTAL OFFENSE 5208 4531 TOTAL DLAYS 743 795 AVERAGE PER PLAY 7.0 5.7 AVERAGE PER GAME 434.0 377.6 KICK RETURNS: #-YARDS 25-513 11-211 PUNT RETURNS: #-YARDS 5-108 26 INT RETURN AVERAGE 20.5 19.2 PUNT RETURN AVERAGE 21.6 -3.0 INT RETURN AVERAGE 13.5 6.0 FUMBLES-LOST 14-6 13-4 PENALTIES-YARDS 55-524 60-560 AVERAGE PER GAME 43.7 46.7 PUNTS-YARDS 31-1227 45-1808 AVERAGE PER GAME 43.7 46.7 PUNTS-YARDS 31-1227 45-1808 AVERAGE PER BUNT 39.6 40.2 NET PUNT AVERAGE 38.3 36.0 NET KICK AVERAGE 39.1 38.9 TIME OF POSSESSION / GAME 30-22 29-28 RD-DOWN CONVERSION 64/133 66/156 AVERAGE PER KICK 62.0 61.3 NET KICK AVERAGE 39.1 38.9 TIME OF POSSESSION / GAME 30-22 29-28 RD-DOWN CONVERSION 64/133 66/156 AVENDOWN PCT 35% 61% SACKS BY-YARDS 0-0 0 TOUCHDOWN SCORED 54 37 FIELD GOALS - ATTEMPTS 11-15 16-21 ON-SIDE KICKS 0-0 0-1 RED-ZONE TOUCHDOWNS (31-46) 67% (32-47) 68% PED-ZONE TOUCHDOWNS (31-46) 67% (32-47) 68% PAT-ATTEMPTS (46-48) 96% (27-27) 100% ATTENDANCE 32122 273424			
AVERAGE PER GAME TOTAL OFFENSE TOTAL PLAYS			
TDS PASSING 18 13 TOTAL OFFENSE 5208 4531 TOTAL PLAYS 743 795 AVERAGE PER PLAY 7.0 5.7 AVERAGE PER GAME 434.0 377.6 KICK RETURNS: #-YARDS 25-513 11-211 PUNT RETURNS: #-YARDS 5-108 26 INT RETURNS: #-YARDS 12-162 8-48 KICK RETURN AVERAGE 20.5 19.2 PUNT RETURN AVERAGE 21.6 -3.0 INT RETURN AVERAGE 21.6 -3.0 INT RETURN AVERAGE 13.5 6.0 FUMBLES-LOST 14-6 13-4 PENALTIES-YARDS 55-524 60-560 AVERAGE PER GAME 43.7 46.7 PUNTS-YARDS 31-1227 45-180 AVERAGE PER GAME 43.7 46.7 PUNTS-YARDS 31-1227 45-180 NET PUNT AVERAGE 38.3 36.0 KICKOFFS-YARDS 77-4776 64-3925 AVERAGE PER KICK 62.0 61.3			
TOTAL OFFENSE 5208 4531 TOTAL PLAYS 743 795 AVERAGE PER PLAY 7.0 5.7 AVERAGE PER GAME 434.0 377.6 KICK RETURNS: #-YARDS 25-513 11-211 PUNT RETURNS: #-YARDS 5-108 26 INT RETURN S. #-YARDS 12-162 8-48 KICK RETURN AVERAGE 20.5 19.2 PUNT RETURN AVERAGE 21.6 -3.0 INT RETURN AVERAGE 13.5 6.0 FUMBLES-LOST 14-6 13-4 PENALTIES-YARDS 55-524 60-560 AVERAGE PER GAME 43.7 46.7 PUNTS-YARDS 31-1227 45-1808 AVERAGE PER GAME 43.7 46.7 PUNT AVERAGE 38.3 36.0 KICKOFFS-YARDS 77-4776 64-3925 AVERAGE PER KICK 62.0 61.3 NET KICK AVERAGE 39.1 38.9 TIME OF POSSESSION / GAME 30.22 29:28 SRD-DOWN CONVERSION 64/133			
TOTAL PLAYS 743 795 AVERAGE PER PLAY 7.0 5.7 AVERAGE PER GAME 434.0 377.6 KICK RETURNS: #-YARDS 25-513 11-211 PUNT RETURNS: #-YARDS 12-162 8-48 KICK RETURN AVERAGE 20.5 19.2 PUNT RETURN AVERAGE 21.6 -3.0 INT RETURN AVERAGE 13.5 6.0 FUMBLES-LOST 14-6 13-4 PENALTIES-YARDS 55-524 60-560 AVERAGE PER GAME 43.7 46.7 PUNTS-YARDS 31-1227 45-1808 AVERAGE PER PUNT 39.6 40.2 NET PUNT AVERAGE 38.3 36.0 KICKOFFS-YARDS 77-4776 64-3925 AVERAGE PER KICK 62.0 61.3 NET KICK AVERAGE 39.1 38.9 TIME OF POSSESSION / GAME 30:22 29:28 3RD-DOWN CONVERSION 64/133 66/156 3RD-DOWN PCT 48% 42% 4RD-DOWN CONVERSION 6/17			
AVERAGE PER PLAY AVERAGE PER GAME AVERAGE BY AVERAGE AVERAGE PER GAME AVERAGE BY			
AVERAGE PER GAME 434.0 377.6 KICK RETURNS: #-YARDS 25-513 11-211 PUNT RETURNS: #-YARDS 5-108 26 INT RETURNS: #-YARDS 12-162 8-48 KICK RETURN AVERAGE 20.5 19.2 PUNT RETURN AVERAGE 20.5 6.0 INT RETURN AVERAGE 13.5 6.0 INT RETURN AVERAGE 13.5 6.0 FUMBLES-LOST 14-6 13-4 PENALTIES-YARDS 55-524 60-560 AVERAGE PER GAME 43.7 46.7 PUNTS-YARDS 31-1227 45-1808 AVERAGE PER PUNT 39.6 40.2 NET PUNT AVERAGE 38.3 3.0 KICKOFFS-YARDS 77-4776 64-3925 AVERAGE PER KICK 62.0 61.3 NET KICK AVERAGE 39.1 38.9 TIME OF POSSESSION / GAME 30:22 29:28 3RD-DOWN CONVERSION 64/133 66/156 3RD-DOWN PCT 48% 42% 4RD-DOWN CONVERSION 6/17 11/18 SACKS BY-YARDS 25-150 15-122 MISC YARDS 0-0 TOUCHDOWNS SCORED 54 37 FIELD GOALS - ATTEMPTS 11-15 16-21 ON-SIDE KICKS 0-0 C1-27) 100% PAT-ATTEMPTS (46-48) 96% (32-47) 98% PAT-ATTEMPTS (46-48) 96% (32-47) 100% PAT-ENDANCE 32122 273424			
KICK RETURNS: #-YARDS 25-513 11-211 PUNT RETURNS: #-YARDS 5-108 26 INT RETURNS: #-YARDS 12-162 8-48 KICK RETURN AVERAGE 20.5 19.2 PUNT RETURN AVERAGE 21.6 -3.0 INT RETURN AVERAGE 13.5 6.0 FUMBLES-LOST 14-6 13-4 PENALTIES-YARDS 55-524 60-560 AVERAGE PER GAME 43.7 46.7 PUNTS-YARDS 31-1227 45-1808 AVERAGE PER PUNT 39.6 40.2 NET PUNT AVERAGE 38.3 36.0 NET KICK OFFS-YARDS 77-44776 64-3925 AVERAGE PER KICK 62.0 61.3 NET KICK AVERAGE 39.1 38.9 TIME OF POSSESSION / GAME 30:22 29:28 3RD-DOWN CONVERSION 64/133 66/156 3RD-DOWN PCT 48% 42% 4RD-DOWN PCT 48% 42% 4RD-DOWN PCT 55% 61% SACKS BY-YARDS 25-150			
PUNT RETURNS: #-YARDS 5-108 26 INT RETURNS: #-YARDS 12-162 8-48 KICK RETURN AVERAGE 20.5 19.2 PUNT RETURN AVERAGE 21.6 -3.0 INT RETURN AVERAGE 13.5 6.0 FUMBLES-LOST 14-6 13-4 PENALTIES-YARDS 55-524 60-560 AVERAGE PER GAME 43.7 46.7 PUNTS-YARDS 31-1227 45-1808 AVERAGE PER PUNT 39.6 40.2 NET PUNT AVERAGE 38.3 36.0 KICKOFFS-YARDS 77-44776 64-3925 AVERAGE PER KICK 62.0 61.3 NET KICK AVERAGE 39.1 38.9 TIME OF POSSESSION / GAME 30:22 29:28 3RD-DOWN CONVERSION 64/133 66/156 3RD-DOWN PCT 48% 42% 4RD-DOWN PCT 48% 42% 4RD-DOWN PCT 35% 0 0 TOUCHDOWNS SCORED 54 37 FIELD GOALS - ATTEMPTS 11-15			
INT RETURNS: #-YARDS 12-162 8-48 KICK RETURN AVERAGE 20.5 19.2 PUNT RETURN AVERAGE 21.6 -3.0 INT RETURN AVERAGE 13.5 6.0 FUMBLES-LOST 14-6 13-4 PENALTIES-YARDS 55-524 60-560 AVERAGE PER GAME 43.7 46.7 PUNTS-YARDS 31-1227 45-1808 AVERAGE PER PUNT 39.6 40.2 NET PUNT AVERAGE 38.3 36.0 KICKOFFS-YARDS 77-4776 64-3925 AVERAGE PER KICK 62.0 61.3 NET KICK AVERAGE 39.1 38.9 TIME OF POSSESSION / GAME 30:22 29:28 SRD-DOWN CONVERSION 64/133 66/156 SACKS BY-YARDS 0 0 TOUCHDOWN SCORED 54 37 FIELD GOALS - ATTEMPTS 11-15 16-21 ON-SIDE KICKS 0-0 0-1 RED-ZONE SCORES (40-46) 87% (46-47) 98% PAT-ATTEMPTS (46-48) 96% (27-27) 100% C-POINT CONVERSION-ATTEMPTS (0-6) 0% (4-11) 36% ATTENDANCE 321222 273424		25-513	
KICK RETURN AVERAGE 20.5 19.2 PUNT RETURN AVERAGE 21.6 -3.0 INT RETURN AVERAGE 13.5 6.0 FUMBLES-LOST 14-6 13-4 PENALTIES-YARDS 55-524 60-560 AVERAGE PER GAME 43.7 46.7 PUNTS-YARDS 31-1227 45-1808 AVERAGE PER PUNT 39.6 40.2 NET PUNT AVERAGE 38.3 36.0 KICKOFFS-YARDS 77-4776 64-3925 AVERAGE PER KICK 62.0 61.3 NET KICK AVERAGE 39.1 38.9 TIME OF POSSESSION / GAME 30:22 29:28 3RD-DOWN CONVERSION 64/133 66/156 3RD-DOWN PCT 48% 42% 4RD-DOWN CONVERSION 6/17 11/18 4RD-DOWN PCT 35% 61% SACKS BY-YARDS 25-150 15-122 MISC YARDS 0 0 TOUCHDOWNS SCORED 54 37 FIELD GOALS - ATTEMPTS 11-15 16-21			
PUNT RETURN AVERAGE 21.6 -3.0 INT RETURN AVERAGE 13.5 6.0 FUMBLES-LOST 14-6 13-4 PENALTIES-YARDS 55-524 60-560 AVERAGE PER GAME 43.7 46.7 PUNTS-YARDS 31-1227 45-1808 AVERAGE PER PUNT 39.6 40.2 NET PUNT AVERAGE 38.3 36.0 KICKOFFS-YARDS 77-4776 64-3925 AVERAGE PER KICK 62.0 61.3 NET KICK AVERAGE 39.1 38.9 TIME OF POSSESSION / GAME 30:22 29:28 3RD-DOWN CONVERSION 64/133 66/156 4RD-DOWN CONVERSION 61/17 11/18 4RD-DOWN PCT 35% 61% SACKS BY-YARDS 25-150 15-122 MISC YARDS 0 0 TOUCHDOWNS SCORED 54 37 FIELD GOALS - ATTEMPTS 11-15 16-21 ON-SIDE KICKS 0-0 0-1 RED-ZONE TOUCHDOWNS (31-46) 67% (4			
INT RETURN AVERAGE			19.2
FUMBLES-LOST 14-6 13-4 PENALTIES-YARDS 55-524 60-560 AVERAGE PER GAME 43.7 46.7 PUNTS-YARDS 31-1227 45-1808 AVERAGE PER PUNT 39.6 40.2 NET PUNT AVERAGE 38.3 36.0 KICKOFFS-YARDS 77-4776 64-3925 AVERAGE PER KICK 62.0 61.3 NET KICK AVERAGE 39.1 38.9 TIME OF POSSESSION / GAME 30.22 29.28 3RD-DOWN CONVERSION 64/133 66/156 3RD-DOWN PCT 48% 42% 4RD-DOWN PCT 35% 61% SACKS BY-YARDS 25-150 15-122 MISC YARDS 0 0 TOUCHDOWNS SCORED 54 37 FIELD GOALS - ATTEMPTS 11-15 16-21 ON-SIDE KICKS 0-0 0-1 RED-ZONE TOUCHDOWNS (30-46) 87% (46-47) 98% PAT-ATTEMPTS (46-48) 96% (27-27) 100% 2-POINT CONVERSION-ATTEMPTS (0-6) 0% </td <td></td> <td></td> <td></td>			
PENALTIES-YARDS 55-524 60-560 AVERAGE PER GAME 43.7 46.7 PUNTS-YARDS 31-1227 45-1808 AVERAGE PER PUNT 39.6 40.2 NET PUNT AVERAGE 38.3 36.0 KICKOFFS-YARDS 77-44776 64-3925 AVERAGE PER KICK 62.0 61.3 NET KICK AVERAGE 39.1 38.9 TIME OF POSSESSION / GAME 30:22 29:28 3RD-DOWN CONVERSION 64/133 66/156 3RD-DOWN PCT 48% 42% 4RD-DOWN PCT 35% 61% SACKS BY-YARDS 25-150 15-122 MISC YARDS 0 0 TOUCHDOWNS SCORED 54 37 FIELD GOALS - ATTEMPTS 11-15 16-21 ON-SIDE KICKS 0-0 0-1 RED-ZONE TOUCHDOWNS (30-46) 87% (46-47) 98% PAT-ATTEMPTS (46-48) 96% (27-27) 100% 2-POINT CONVERSION-ATTEMPTS (0-6) 0% (4-11) 36% ATTENDANCE 3			
AVERAGE PER GAME 43.7 46.7 PUNTS-YARDS 31-1227 45-1808 AVERAGE PER PUNT 39.6 40.2 NET PUNT AVERAGE 38.3 36.0 KICKOFFS-YARDS 77-4776 64-3925 AVERAGE PER KICK 62.0 61.3 NET KICK AVERAGE 39.1 38.9 TIME OF POSSESSION / GAME 30:22 29:28 3RD-DOWN CONVERSION 64/133 66/156 3RD-DOWN CONVERSION 64/133 66/156 3RD-DOWN CONVERSION 6/17 11/18 4RD-DOWN CONVERSION 6/17 11/18 ARD-DOWN PCT 35% 61% SACKS BY-YARDS 25-150 15-122 MISC YARDS 0 0 0 TOUCHDOWNS SCORED 54 37 FIELD GOALS - ATTEMPTS 11-15 16-21 ON-SIDE KICKS 0-0 0-1 RED-ZONE TOUCHDOWNS (31-46) 87% (46-47) 98% RED-ZONE TOUCHDOWNS (31-46) 67% (32-47) 160% ATTENDANCE 321222 273424			
PUNTS-YARDS 31-1227 45-1808 AVERAGE PER PUNT 39.6 40.2 NET PUNT AVERAGE 38.3 36.0 KICKOFFS-YARDS 77-4776 64-3925 AVERAGE PER KICK 62.0 61.3 NET KICK AVERAGE 39.1 38.9 TIME OF POSSESSION / GAME 30.22 29.28 3RD-DOWN CONVERSION 64/133 66/156 3RD-DOWN CONVERSION 6/17 11/18 4RD-DOWN CONVERSION 6/17 11/18 4RD-DOWN PCT 35% 61% SACKS BY-YARDS 25-150 15-122 MISC YARDS 0 0 TOUCHDOWNS SCORED 54 37 FIELD GOALS - ATTEMPTS 11-15 16-21 ON-SIDE KICKS 0-0 0 RED-ZONE SCORES (40-46) 87% (46-47) 98% RED-ZONE TOUCHDOWNS (31-46) 67% (32-47) 68% PAT-ATTEMPTS (46-48) 96% (27-27) 100% 2-POINT CONVERSION-ATTEMPTS (0-6) 0% (4-11) 36% ATTENDAN		13 7	
AVERAGE PER PUNT 39.6 40.2 NET PUNT AVERAGE 38.3 36.0 KICKOFFS-YARDS 77-4776 64-3925 AVERAGE PER KICK 62.0 61.3 NET KICK AVERAGE 39.1 38.9 TIME OF POSSESSION / GAME 30:22 29:28 3RD-DOWN CONVERSION 64/133 66/58 3RD-DOWN PCT 48% 42% 4RD-DOWN CONVERSION 6/17 11/18 4RD-DOWN PCT 35% 61% SACKS BY-YARDS 25-150 15-122 MISC YARDS 0 0 TOUCHDOWNS SCORED 54 37 FIELD GOALS - ATTEMPTS 11-15 16-21 ON-SIDE KICKS 0-0 0-1 RED-ZONE SCORES (40-46) 87% (46-47) 98% RED-ZONE TOUCHDOWNS (31-46) 67% (32-47) 68% PAT-ATTEMPTS (46-48) 96% (27-27) 100% 2-POINT CONVERSION-ATTEMPTS (0-6) 0% (4-11) 36% ATTENDANCE 321222 273424			
NET PUNT AVERAGE 38.3 36.0 KICKOFFS-YARDS 77-4776 64-3925 AVERAGE PER KICK 62.0 61.3 NET KICK AVERAGE 39.1 38.9 TIME OF POSSESSION / GAME 30:22 29:28 3RD-DOWN CONVERSION 64/133 66/156 3RD-DOWN PCT 48% 42% 4RD-DOWN CONVERSION 6/17 11/18 4RD-DOWN PCT 35% 61% SACKS BY-YARDS 25-150 15-122 MISC YARDS 0 0 TOUCHDOWNS SCORED 54 37 FIELD GOALS - ATTEMPTS 11-15 16-21 ON-SIDE KICKS 0-0 0-1 RED-ZONE SCORES (40-46) 87% (46-47) 98% PAT-ATTEMPTS (46-48) 96% (27-27) 100% 2-POINT CONVERSION-ATTEMPTS (0-6) 0% (4-11) 36% ATTENDANCE 321222 273424			
KICKOFFS-YARDS 77-4776 64-3925 AVERAGE PER KICK 62.0 61.3 NET KICK AVERAGE 39.1 38.9 TIME OF POSSESSION / GAME 30.22 29:28 3RD-DOWN CONVERSION 64/133 66/156 4RD-DOWN PCT 48% 42% 4RD-DOWN PCT 35% 61% 5ACKS BY-YARDS 25-150 15-122 MISC YARDS 0 0 TOUCHDOWNS SCORED 54 37 FIELD GOALS - ATTEMPTS 11-15 16-21 ON-SIDE KICKS 0-0 0-1 RED-ZONE SCORES (40-46) 87% (46-47) 98% PAT-ATTEMPTS (46-48) 96% (27-27) 100% 2-POINT CONVERSION-ATTEMPTS (0-6) 0% (4-11) 36% ATTENDANCE 321222 273424			
AVERAGE PER KICK 62.0 61.3 NET KICK AVERAGE 39.1 38.9 TIME OF POSSESSION / GAME 30.22 29.28 3RD-DOWN CONVERSION 64/133 66/156 3RD-DOWN PCT 48% 42% 4RD-DOWN CONVERSION 6/7 11/18 4RD-DOWN PCT 35% 61% SACKS BY-YARDS 25-150 15-122 MISC YARDS 0 0 TOUCHDOWNS SCORED 54 37 FIELD GOALS - ATTEMPTS 11-15 16-21 ON-SIDE KICKS 0-0 0-1 RED-ZONE SCORES (40-46) 87% (46-47) 98% RED-ZONE TOUCHDOWNS (31-46) 67% (32-47) 68% PAT-ATTEMPTS (46-48) 96% (27-27) 100% 2-POINT CONVERSION-ATTEMPTS (0-6) 0% (4-11) 36% ATTENDANCE 321222 273424			
NET KICK AVERAGE 39.1 38.9 TIME OF POSSESSION / GAME 30:22 29:28 3RD-DOWN CONVERSION 64/133 66/156 3RD-DOWN PCT 48% 42% 4RD-DOWN CONVERSION 6/17 11/18 ARD-DOWN PCT 35% 61% SACKS BY-YARDS 25-150 15-122 MISC YARDS 0 0 TOUCHDOWNS SCORED 54 37 FIELD GOALS - ATTEMPTS 11-15 16-21 ON-SIDE KICKS 0-0 0-1 RED-ZONE SCORES (40-46) 87% (46-47) 98% PAT-ATTEMPTS (46-48) 96% (27-27) 100% 2-POINT CONVERSION-ATTEMPTS (0-6) 0% (4-11) 36% ATTENDANCE 321222 273424			
3RD-DOWN CONVERSION 64/133 66/156 3RD-DOWN PCT 48% 42% 4RD-DOWN CONVERSION 6/17 11/18 4RD-DOWN PCT 35% 61% SACKS BY-YARDS 25-150 15-122 MISC YARDS 0 0 TOUCHDOWNS SCORED 54 37 FIELD GOALS - ATTEMPTS 11-15 16-21 NSIDE KICKS 0-0 0-1 RED-ZONE SCORES (40-46) 87% (46-47) 98% RED-ZONE TOUCHDOWNS (31-46) 67% (32-47) 68% PAT-ATTEMPTS (46-48) 96% (27-27) 100% 2-POINT CONVERSION-ATTEMPTS (0-6) 0% (4-11) 36% ATTENDANCE 321222 273424			
3RD-DOWN PCT 48% 42% 4RD-DOWN CONVERSION 6/17 11/18 4RD-DOWN PCT 35% 61% SACKS BY-YARDS 25-150 15-122 MISC YARDS 0 0 TOUCHDOWNS SCORED 54 37 FIELD GOALS - ATTEMPTS 11-15 16-21 ON-SIDE KICKS 0-0 0-1 RED-ZONE SCORES (40-46) 87% (46-47) 98% RED-ZONE TOUCHDOWNS (31-46) 67% (32-47) 68% PAT-ATTEMPTS (46-48) 96% (27-27) 100% 2-POINT CONVERSION-ATTEMPTS (0-6) 0% (4-11) 36% ATTENDANCE 321222 273424	TIME OF POSSESSION / GAME	30:22	
3RD-DOWN PCT 48% 42% 4RD-DOWN CONVERSION 6/17 11/18 4RD-DOWN PCT 35% 61% SACKS BY-YARDS 25-150 15-122 MISC YARDS 0 0 TOUCHDOWNS SCORED 54 37 FIELD GOALS - ATTEMPTS 11-15 16-21 ON-SIDE KICKS 0-0 0-1 RED-ZONE SCORES (40-46) 87% (46-47) 98% RED-ZONE TOUCHDOWNS (31-46) 67% (32-47) 68% PAT-ATTEMPTS (46-48) 96% (27-27) 100% 2-POINT CONVERSION-ATTEMPTS (0-6) 0% (4-11) 36% ATTENDANCE 321222 273424	3RD-DOWN CONVERSION	64/133	66/156
4RD-DOWN PCT 35% 61% SACKS BY-YARDS 25-150 15-122 MISC YARDS 0 0 TOUCHDOWNS SCORED 54 37 FIELD GOALS - ATTEMPTS 11-15 16-21 ON-SIDE KICKS 0-0 0-1 RED-ZONE SCORES (40-46) 87% (46-47) 98% RED-ZONE TOUCHDOWNS (31-46) 67% (32-47) 68% PAT-ATTEMPTS (46-48) 96% (27-27) 100% 2-POINT CONVERSION-ATTEMPTS (0-6) 0% (4-11) 36% ATTENDANCE 321222 273424	3RD-DOWN PCT	48%	
SACKS BY-YARDS 25-150 15-122 MISC YARDS 0 0 TOUCHDOWNS SCORED 54 37 FIELD GOALS - ATTEMPTS 11-15 16-21 ON-SIDE KICKS 0-0 0-1 RED-ZONE SCORES (40-46) 87% (46-47) 98% RED-ZONE TOUCHDOWNS (31-46) 67% (32-47) 68% PAT-ATTEMPTS (46-48) 96% (27-27) 100% 2-POINT CONVERSION-ATTEMPTS (0-6) 0% (4-11) 36% ATTENDANCE 321222 273424	4RD-DOWN CONVERSION	6/17	11/18
MISC YARDS 0 0 TOUCHDOWNS SCORED 54 37 FIELD GOALS - ATTEMPTS 11-15 16-21 ON-SIDE KICKS 0-0 0-1 RED-ZONE SCORES (40-46) 87% (46-47) 98% RED-ZONE TOUCHDOWNS (32-47) 68% PAT-ATTEMPTS (46-48) 96% (27-27) 100% 2-POINT CONVERSION-ATTEMPTS (0-6) 0% (4-11) 36% ATTENDANCE 321222 273424	4RD-DOWN PCT	35%	61%
TOUCHDOWNS SCORED 54 37 FIELD GOALS - ATTEMPTS 11-15 16-21 ON-SIDE KICKS 0-0 0-1 RED-ZONE SCORES (40-46) 87% (46-47) 98% RED-ZONE TOUCHDOWNS (31-46) 67% (32-47) 68% PAT-ATTEMPTS (46-48) 96% (27-27) 100% 2-POINT CONVERSION-ATTEMPTS (0-6) 0% (4-11) 36% ATTENDANCE 321222 273424		25-150	15-122
FIELD GOALS - ATTEMPTS 11-15 16-21 ON-SIDE KICKS 0-0 0-1 RED-ZONE SCORES (40-46) 87% (46-47) 98% RED-ZONE TOUCHDOWNS (31-46) 67% (32-47) 68% PAT-ATTEMPTS (46-48) 96% (27-27) 100% 2-POINT CONVERSION-ATTEMPTS (0-6) 0% (4-11) 36% ATTENDANCE 321222 273424			
ON-SIDE KICKS 0-0 0-1 RED-ZONE SCORES (40-46) 87% (46-47) 98% RED-ZONE TOUCHDOWNS (31-46) 67% (32-47) 68% PAT-ATTEMPTS (46-48) 96% (27-27) 100% 2-POINT CONVERSION-ATTEMPTS (0-6) 0% (4-11) 36% ATTENDANCE 321222 273424			
RED-ZONE SCORES (40-46) 87% (46-47) 98% RED-ZONE TOUCHDOWNS (31-46) 67% (32-47) 68% PAT-ATTEMPTS (46-48) 96% (27-27) 100% 2-POINT CONVERSION-ATTEMPTS (0-6) 0% (4-11) 36% ATTENDANCE 321222 273424			
RED-ZONE TOUCHDOWNS (31-46) 67% (32-47) 68% PAT-ATTEMPTS (46-48) 96% (27-27) 100% 2-POINT CONVERSION-ATTEMPTS (0-6) 0% (4-11) 36% ATTENDANCE 321222 273424			
PAT-ATTEMPTS (46-48) 96% (27-27) 100% 2-POINT CONVERSION-ATTEMPTS (0-6) 0% (4-11) 36% ATTENDANCE 321222 273424			
2-POINT CONVERSION-ATTEMPTS (0-6) 0% (4-11) 36% ATTENDANCE 321222 273424			
ATTENDANCE 321222 273424			
CAMEC / AVC DED CAME 7/45000 5/54005			
GAMES / AVG PER GAME 7/45889 5/54685	JAMES / AVU PER GAME	//42009	5/54685

SCORE BY QUARTER

	1Q	2Q	3Q	4Q	OT	Total
Kansas	73	124	101	105	0	403
Opponents	61	80	67	101	0	309

RUSHING

Devin Neal	12	183							
DCVIIIIVCUI		100	1232	23	1209	6.6	15	75	100.8
Daniel Hishaw	12	116	640	41	599	5.2	8	29	49.9
Jason Bean	11	41	327	68	259	6.3	3	50	23.5
Dylan McDuffie	12	41	231	4	227	5.5	4	36	18.9
Cole Ballard	4	20	117	42	75	3.8	0	27	18.8
Jalon Daniels	3	27	121	47	74	2.7	0	17	24.7
Sevion Morrison	4	10	62	0	62	6.2	1	16	15.5
Torry Locklin	12	9	42	2	40	4.4	0	19	3.3
Lawrence Arnolo	12	1	10	0	10	10.0	0	10	0.8
Ben Easters	1	1	3	0	3	3.0	0	3	3.0
Quentin Skinner	12	1	2	0	2	2.0	0	2	0.2
Luke Grimm	12	1	0	6	-6	-6.0	0	0	-0.5
Team	12	9	0	18	-18	-2.0	0	0	-1.5
Total	12	460	2787	251	2536	5.5	31	75	211.3
Opponents	12	448	2286	281	2005	4.5	24	72	167.1

PASSING

	G	EFFIC	CMP-ATT-INT	PCT	YDS	TD	LNG	AVG/G
Jason Bean	11	162.5	105-171-4	61.4	1681	12	80	152.8
Jalon Daniels	3	173.0	56-75-1	74.7	705	5	59	235.0
Cole Ballard	5	114.8	20-36-3	55.6	286	1	59	57.2
Devin Neal	11	0.0	0-1-0	0.0	0	0	0	0.0
Total	12	158.6	181-283-8	64.0	2672	18	80	222.7
Opponents	12	132.6	229-347-12	66.0	2526	13	53	210.5

RECEIVING

	G	NO	YDS	AVG	TD	LONG	AVG/G
Lawrence Arnold	12	38	650	17.1	3	80	54.2
Luke Grimm	12	29	395	13.6	3	48	32.9
Quentin Skinner	12	27	507	18.8	2	49	42.3
Mason Fairchild	12	25	422	16.9	3	59	35.2
Devin Neal	12	24	214	8.9	1	59	17.8
Trevor Wilson	11	10	172	17.2	2	58	15.6
Jared Casey	12	7	85	12.1	2	24	7.1
Douglas Emilien	12	6	61	10.2	0	21	5.1
Trevor Kardell	9	5	69	13.8	1	20	7.7
Torry Locklin	12	4	40	10.0	1	25	3.3
Tanaka Scott	9	3	31	10.3	0	21	3.4
Sevion Morrison	4	2	17	8.5	0	12	4.3
Daniel Hishaw	12	1	9	9.0	0	9	0.8
Total	12	181	2672	14.8	18	80	222.7
Opponents	12	229	2526	11.0	13	53	210.5

TOTAL OFFENSE

	G	PLAYS	RUSH	PASS	TOTAL	AVG/G
Jason Bean	11	212	259	1681	1940	176.4
Devin Neal	12	184	1209	0	1209	100.8
Jalon Daniels	3	102	74	705	779	259.7
Daniel Hishaw	12	116	599	0	599	49.9
Cole Ballard	4	56	75	286	361	90.3
Dylan McDuffie	12	41	227	0	227	18.9
Sevion Morrison	4	10	62	0	62	15.5
Torry Locklin	12	9	40	0	40	3.3
Lawrence Arnold	12	1	10	0	10	0.8
Ben Easters	1	1	3	0	3	3.0
Quentin Skinner	12	1	2	0	2	0.2
Luke Grimm	12	1	-6	0	-6	-0.5
Team	12	0	-18	0	-18	-1.5
Total	12	743	2536	2672	5208	434.0
Opponents	12	795	2005	2526	4531	377.6



		Œ
	RI	

	PATS								
	TD	FGs	KICK	RUSH	RCV	PASS	DXP	SAF	PTS
Devin Neal	16	. -	. -	-	-	-	-	-	96
Seth Keller	-	11-14	40-42	-	-	-	-	-	73
Daniel Hishaw	8	_	_	-		-	-	-	48
Dylan McDuffie	4	. -	. -	-	-	-	-	-	24
Mason Fairchild	3	-	-	-	_	-	-	-	18
Lawrence Arnold	3	_	_	_		-	-	-	18
Luke Grimm	3	. -	. -	-	-	-	-	-	18
Trevor Wilson	3	-	-	-	_	-	-	-	18
Jason Bean	3	_	_	_		-	-	-	18
Jared Casey	2	-	-	-	_	-	-	-	12
Ra'Mello Dotson	2	-	-	-	-	-	-	-	12
Quentin Skinner	2	-	-	-	-	-	-	-	12
Kenny Logan Jr.	1	-	-	-	-	-	-	-	6
Torry Locklin	1	-	-	-	-	-	-	-	6
Trevor Kardell	1	-	-	-	-	-	-	-	6
Sevion Morrison	1	-	-	-	-	-	-	-	6
Cobee Bryant	1	-	-	-	-	-	-	-	6
Owen Piepergerdes	-	0-1	6-6	-	-	-	-	-	6
Total	54	11-15	46-48	0	0	0	0	0	403
Oppopopts	77	16-21	27-27	7	1	1	2	^	700

KICK RETURNS

	NO	YDS	AVG	TD	LONG
Trevor Wilson	14	273	19.5	0	34
Kenny Logan Jr.	7	184	26.3	0	43
Jared Casey	2	34	17.0	0	22
Dylan McDuffie	1	10	10.0	0	10
Torry Locklin	1	12	12.0	0	12
Total	25	513	20.5	0	43
Opponents	11	211	19.2	0	52

PUNT RETURNS

	NO	YDS	AVG	טו	LONG
Trevor Wilson	3	82	27.3	1	82
Torry Locklin	1	13	13.0	0	13
Luke Grimm	1	13	13.0	0	13
Total	5	108	21.6	1	82
Opponents	2	-6	-3.0	0	0

FUMBLE RETURNS

NO	YDS	AVG	TD	LONG
1	22	22.0	1	22
1	6	6.0	0	6
1	0	0.0	0	0
1	0	0.0	0	0
4	28	7.0	1	22
6	6	1.0	0	6
	1 1 1 4 6	1 22 1 6 1 0	1 22 22.0 1 6 6.0 1 0 0.0 1 0 0.0 4 28 7.0	1 22 22.0 1 1 6 6.0 0 1 0 0.0 0 1 0 0.0 0 4 28 7.0 1

INTERCEPTIONS

	NO	YDS	AVG	TD	LONG
Ra'Mello Dotson	4	90	22.5	2	50
Cobee Bryant	3	33	11.0	0	24
Kwinton Lassiter	2	3	1.5	0	3
Kenny Logan Jr.	1	30	30.0	1	30
O.J. Burroughs	1	0	0.0	0	0
Cornell Wheeler	1	6	6.0	0	6
Total	12	162	13.5	3	50
Opponents	8	48	6.0	0	20

FIELD GOAL SEQUENCE

	KANSAS	OPPONENTS
Missouri St.	(28),(35)	(37)
Illinois	(41),(30)	
Nevada	(44)	(42)
BYU	(23)	(33),(34)
UCF	(25),32	
Oklahoma	(24),(29),42	
Iowa St.	41,50	(35),(29)
Texas Tech	(24),(22)	(32),(31),48,(30)
Texas		(26),(30),50,47
Oklahoma St.		(28),(26),(21),43,(42)
Cincinnati		(49),42

Numbers in (parentheses) indicate field goal was made.

FIELD GOALS

	FGM-FGA	PCT	1-19	20-29	30-39	40-49	50-99	LG	BLK
Seth Keller	11-14	78.6	0-0	7-7	2-3	2-4	0-0	44	0
Owen Piepergerdes	0-1	0.0	0-0	0-0	0-0	0-0	0-1	0	0
Opponents	16-21	76.2	0-0	5-5	8-8	3-7	0-1	49	0

PUNTING

	NO.	YDS	AVG	LON	G TB	FC	120	50+	BLK
Damon Greaves	30	1181	39.4	53	0	18	11	1	0
Team	1	46	46.0	0	0	0	0	0	1
Total	31	1227	39.6	53	0	18	11	1	1
Opponents	45	1808	40.2	62	4	20	17	6	0

KICKOFFS

	NO.	YDS	AVG	TB	ОВ	RETN	NET	YDLN
Tabor Allen	76	4711	62.0	55	2			
Seth Keller	1	65	65.0	1	0			
Total	77	4776	62.0	56	2	11	39.1	25
Opponents	64	3925	61.3	36	1	25	38.9	26

ALL-PURPOSE

	G	RUSH	REC	PR	KOR	IR	TOT	AVG/G
Devin Neal	12	1209	214	0	0	0	1423	118.6
Lawrence Arnold	12	10	650	0	0	0	660	55.0
Daniel Hishaw	12	599	9	0	0	0	608	50.7
Trevor Wilson	11	0	172	82	273	0	527	47.9
Quentin Skinner	12	2	507	0	0	0	509	42.4
Mason Fairchild	12	0	422	0	0	0	422	35.2
Luke Grimm	12	-6	395	13	0	0	402	33.5
Jason Bean	11	259	0	0	0	0	259	23.5
Dylan McDuffie	12	227	0	0	10	0	237	19.8
Kenny Logan Jr.	12	0	0	0	184	30	214	17.8
Jared Casey	12	0	85	0	34	0	119	9.9
Torry Locklin	12	40	40	13	12	0	105	8.8
Ra'Mello Dotson	12	0	0	0	0	90	90	7.5
Sevion Morrison	4	62	17	0	0	0	79	19.8
Cole Ballard	4	75	0	0	0	0	75	18.8
Jalon Daniels	3	74	0	0	0	0	74	24.7
Trevor Kardell	9	0	69	0	0	0	69	7.7
Douglas Emilien	12	0	61	0	0	0	61	5.1
Cobee Bryant	12	0	0	0	0	33	33	2.8
Tanaka Scott	9	0	31	0	0	0	31	3.4
Cornell Wheeler	11	0	0	0	0	6	6	0.5
Ben Easters	1	3	0	0	0	0	3	3.0
Kwinton Lassiter	12	0	0	0	0	3	3	0.3
Team	12	-18	0	0	0	0	-18	-1.5
Total	12	2536	2672	108	513	162	5991	499.3
Opponents	12	2005	2526	-6	211	48	4784	398.7



DEFENSE

	CD												
	GP	SOLO	Α	TOTAL	TFL/YDS	NO-YARDS	INT-YDS	BRUP	QBH	RCV-YDS	FF	KICK	SAF
1 Kenny Logan Jr.	12	56	30	86	6-15	· · · · · · · · · · · · · · · · · · ·	1-30	5			1	· · · · · · · · · · · · · · · · · · ·	
30 Rich Miller	12	39	17	56	4-17	2-12		2	2				
9 Austin Booker	12	40	16	56	12-71	8-61		1			2		
28 JB Brown	12	36	18	54	6-34	2-16		2	1	1-0	2		
5 O.J. Burroughs	12	40	10	50	1.5-3		1-0	4					
4 Marvin Grant	12	30	16	46	4-5			1			1		
3 Ra'Mello Dotson	12	35	9	44	3-13	1-7	4-90	9					
15 Craig Young	12	27	11	38	4-13	1.5-4		3					
6 Taiwan Berryhill	10	25	9	34	2-9	1-8			1				
2 Cobee Bryant	12	28	2	30	4-18		3-33	5		1-22	1		
44 Cornell Wheeler	11	17	10	27	4-7	1-2	1-6		1	1-0	1		
37 Hayden Hatcher	11	10	17	27	4-6	0.5-1			2				
90 Jereme Robinson	12	22	2	24	6-18	4.5-16		6	6				
7 Gage Keys	12	13	8	21					4				
8 Kwinton Lassiter	12	12	7	19	0.5-2		2-3	1			1		
10 Jayson Gilliom	12	12	6	18	1-6	1-6							
36 Patrick Joyner Jr.	12	11	6	17	2.5-15	2-14							
92 Tommy Dunn Jr.	11	9	4	13	1.5-8						1		
40 Devin Phillips	11	10	2	12									
18 Kalon Gervin	12	8	3	11				4	1				
52 DJ Withers	12	5	3	8	1.5-2				1	1-6			
53 Caleb Taylor	12	2	3	5	1.5-5	0.5-3		1					
46 Davion Westmoreland	8	2	2	4									
13 Dylan Brooks	6	2	2	4	1-4								
97 Kenean Caldwell	12	2	2	4									
12 Torry Locklin	12	2	1	3									
45 Dean Miller	12	3		3									
20 Donovan Gaines	12		2	2									
24 Damarius McGhee	2	1		1									
19 Tristian Fletcher	3		1	1									
0 Quentin Skinner	12	1		1									
7 Trevor Wilson	11		1	1									
89 Mason Fairchild	12	1		1									
54 Michael Ford Jr.		1		 1				······································		······································			
25 Dylan McDuffie	12	1		 1				······································		······································	1		
32 Dylan Downing	12			 1						······································			
3 Tanaka Scott	9			 1						······································			
67 Dominick Puni	11	1	······································			······································		···········					······································
45 Trevor Kardell	9	1		 1						······································			
96 Cole Petrus	11	1			··············			·······		······································		.	······································
14 Jalen Dye	12			1					<u>:</u>			.	
Totals	12	508	220	728	70-271	25-150	12-162	45	20	4-28	11	0	0
Opponents	12	478	186	664	53-238	15-122	8-48	31	21	6-6	10	3	0



GAME-BY-GAME STATISTICS

	FINALS	COR	RE BY	QU.	ARTER	FIRS	T DO	WNS	RU	SHIN	G	PAS	SING		TOTAL	OFFENSE	PUNTING	FUMBLES	PENALTY	THIRD	TOTAL
GAME	SCORE	1	2	3	4	RU	PA PN	TOT	ATT	YDS	TD	C-A-I	YDS	TD	ATT	YDS	NO-YDS	NO-LOST	NO-YDS	DOWNS	TOP
Missouri St.	17	7	3	0	7	3	6 1	10	27	96	1	14-21-2	143	1	48	217	6-238	1-0	6-50	1-9	26:13
Kansas	49	7	10	10	21	12	13 2	27	38	245	4	22-28-0	259	0	66	521	0-0	1-1	3-35	6-11	33:47
Illinois	23	0	7	8	8	4	13 2	19	28	139	2	19-28	202	1	56	341	4-166	0-0	6-58	4-10	23:21
Kansas	34	14	14	6	0	12	12 3	27	44	262	2	21-29	277	2	73	539	1-37	2-1	4-34	9-13	36:39
Kansas	31	7	3	14	7	8	14 2	24	40	143	4	21-27-0	298	0	67	441	3-119	2-1	7-53	7-11	31:51
Nevada	24	0	10	7	7	7	4 3	14	37	150	3	15-22-0	113	0	59	263	5-233	5-0	3-30	7-15	28:09
BYU	27	7	10	3	7	1	19 3	23	22	9	1	30-51-2	357	2	73	366	1-35	2-1	3-30	6-14	30:05
Kansas	38	14	0	14	10	14	8 1	23	37	221	0	14-19-0	130	2	56	351	2-84	0-0	7-70	4-8	29:55
Kansas	14	10	3	13	14	4	6 1	11	25	124	1	9-21-0	136	1	46	260	6-272	3-1	3-20	0-8	18:27
Texas	40	10	3	13	14	14	19 0	33	51	336	4	25-35-1	325	11	86	661	0-0	0-0	4-34	9-15	39:41
UCF	22	0	0	8	14	13	8 0	21	38	202	1	15-23-0	169	2	61	371	4-148	1-1	5-40	7-12	25;35
Kansas	51	3	21	13	14	17	7 1	25	51	399	5	8-12-0	91	11	63	490	1-39	0-0	2-20	6-9	34;25
Kansas	32	7	18	7	0	4	15 0	19	29	90	0	23-34-2	410	5	63	500	3-122	2-0	3-22	7-13	28:29
Oklahoma S	St, 39	17	7	3	12	11	16 0	27	38	218	2	28-41-0	336	2	79	554	4-148	1-0	3-12	6-15	31:31
Oklahoma	33	0	21	6	6	10	7 2	19	55	269	5	14-19-1	171	0	74	440	4-152	2-2	11-101	2-10	28:50
Kansas	38	7	10	9	12	10	11 4	25	41	225	4	15-32-2	218	0	73	443	2-86	1-1	5-55	4-14	31:10
Kansas	28	7	7	7	7	2	11 3	16	35	74	2	14-23-0	287	1	58	361	3-116	0-0	8-80	6-13	30:27
Iowa State	21	0	3	8	10	4	10 2	16	29	75	2	21-27-1	258	0	56	333	4-170	0-0	7-65	6-12	29:33
Texas Tech	16	10	0	3	3	12	7 2	21	44	136	1	19-25-1	176	0	69	312	5-232	1-0	4-45	4-14	31:23
Kansas	13	0	0	0	13	10	6 2	18	45	207	1	10-25-1	137	0	70	344	4-132	0-0	4-31	7-15	28:37
Kansas Sta	te 31	7	9	8	7	9	8 3	20	37	166	2	13-24-1	165	2	61	331	4-131	0-0	2-30	8-15	26:40
Kansas	27	7	13	7	0	11	7 1	19	41	234	3	11-16-1	162	1	57	396	3-119	2-1	5-59	5-11	33:20
Kansas	49	0	21	7	21	11	11 1	23	34	312	5	13-17-0	250	2	51	562	3-101	1-0	4-45	3-7	27:19
Cincinnati	16	3	7	0	6	16	5 0	21	42	231	0	16-31-1	111	2	73	342	4-155	0-0	6-65	6-15	32:41


GAME-BY-GAME OFFENSIVE STARTERS

	WR/TE	LT	LG	С	RG	RT	TE	TE/WR/RB	WR	QB	RB
Missouri St.	Grimm	Puni	Ford	Novitsky	Baynes	Cabeldue	Fairchild	Casey	Arnold	Bean	Neal
Illinois	Skinner	Puni	Adams-Reed	Novitsky	Ford	Cabeldue	Fairchild	Wilson	Arnold	Daniels	Bean
Nevada	Kardell	Puni	Adams-Reed	Novitsky	Ford	Cabeldue	Fairchild	Casey	Arnold	Daniels	Neal
BYU	Skinner	Puni	Adams-Reed	Novitsky	Ford	Cabeldue	Fairchild	Grimm	Arnold	Daniels	Neal
Texas	Skinner	Puni	Adams-Reed	Novitsky	Baynes	Cabeldue	Casey	Hishaw	Arnold	Bean	Neal
UCF	Grimm	Puni	Adams-Reed	Novitsky	Ford	Cabeldue	Casey	Hishaw	Arnold	Bean	Neal
Oklahoma St.	Grimm	Puni	Adams-Reed	Novitsky	Ford	Cabeldue	Fairchild	Casey	Arnold	Bean	Neal
Oklahoma	Scott	Puni	Adams-Reed	Novitsky	Ford	Cabeldue	Fairchild	Hishaw	Arnold	Bean	Neal
Iowa State	Scott	Puni	Adams-Reed	Novitsky	Ford	Cabeldue	Fairchild	Hishaw	Locklin	Bean	Neal
Texas Tech	Scott	Puni	Adams-Reed	Novitsky	Ford	Cabeldue	Grimm	Skinner	Arnold	Bean	Neal
Kansas State	Grimm	Puni	Adams-Reed	Novitsky	Ford	Cabeldue	Fairchild	Skinner	Arnold	Ballard	Hishaw
Cincinnati	Grimm	Puni	Adams-Reed	Novitsky	Ford	Baynes	Fairchild	Casey	Arnold	Bean	Neal

GAME-BY-GAME DEFENSIVE STARTERS

	DE	DT	DT	DE	LB	LB	LB	CB	S	S	СВ
Missouri St.	Hatcher	Phillips	Withers	Robinson	Berryhill	Miller	Young	Bryant	Logan Jr.	Grant	Dotson
Illinois	Hatcher	Phillips	Dunn Jr.	Robinson	Brown	Miller	Young	Bryant	Logan Jr.	Grant	Dotson
Nevada	Joyner Jr.	Phillips	Withers	Robinson	Brown	Miller	Young	Lassiter	Logan Jr.	Grant	Dotson
BYU	Hatcher	Phillips	Withers	Robinson	Brown	Miller	Young	Bryant	Logan Jr.	Grant	Dotson
Texas	Hatcher	Phillips	Withers	Robinson	Brown	Miller	Young	Bryant	Logan Jr.	Grant	Dotson
UCF	Hatcher	Phillips	Withers	Robinson	Brown	Miller	Young	Bryant	Logan Jr,	Grant	Dotson
Oklahoma St.	Joyner Jr.	Phillips	Withers	Robinson	Brown	Miller	Young	Bryant	Logan Jr.	Grant	Dotson
Oklahoma	Booker	Phillips	Withers	Robinson	Brown	Miller	Young	Bryant	Logan Jr.	Grant	Dotson
Iowa State	Hatcher	Keys	Withers	Robinson	Brown	Miller	Young	Bryant	Logan Jr.	Grant	Dotson
Texas Tech	Hatcher	Keys	Withers	Robinson	Berryhill	Miller	Young	Bryant	Logan Jr.	Grant	Dotson
Kansas State	Hatcher	Keys	Withers	Robinson	Brown	Miller	Young	Bryant	Logan Jr.	Grant	Dotson
Cincinnati	Hatcher	Phillips	Withers	Robinson	Berryhill	Miller	Young	Bryant	Logan Jr.	Grant	Dotson





GAME-BY-GAME LEADERS

	PASSING	RUSHING	RECEIVING	TACKLES	SACKS
Missouri St.	Jason Bean (22-28, 276 yds, 2 TD)	Devin Neal (13 att, 94 yds, TD)	Lawrence Arnold (4 rec, 77 yds)	Miller (6-1-7)/Hatcher (2-5-7)	Jereme Robinson (1.0-5)
Illinois	Jalon Daniels (21-29, 277 yds, 2 TD)	Devin Neal (10 att, 120 yds, TD)	Lawrence Arnold (5 rec, 89 yds)	Kenny Logan Jr. (3-5-8)	Booker (2.0-13)/Robinson(2.0-8)
Nevada	Jalon Daniels (21-27, 298 yds, OTD)	Devin Neal (17 att, 89 yds, 3 TD)	Mason Fairchild (5 rec, 74 yds)	Kenny Logan Jr. (6-3-9)	Dunn Jr. (1.0-7)/Young (1.0-1)
BYU	Jalon Daniels (14-19, 130 yds, 3TD)	Devin Neal (17 att, 91 yds)	Lawrence Arnold (4 rec, 34 yds)	Austin Booker (6-1-7)	Austin Booker (1.5-15)
Texas	Jason Bean (9-21, 136 yds, 1 TD)	Devin Neal (8 att, 45 yds)	Mason Fairchild (3 rec, 30 yds)	OJ Burroughs (9-4-13)	Jereme Robinson (1.0-2)
UCF	Jason Bean (8-12, 91 yds, 1 TD)	Devin Neal (12 att, 154 yds, 1 TD)	Mason Fairchild (3 rec, 19 yds)	Taiwan Berryhill (7-1-8)	Berryhill/Booker/Gilliom/Joyner
Oklahoma St.	Jason Bean (23-34, 410 yds, 5 TD)	Devin Neal (13 att, 66 yds)	Mason Fairchild (5 rec, 95 yds, 2 TD)	Brown (7-2-9)/Booker (5-49)	Cornell Wheeler (1.0-2)
Oklahoma	Jason Bean (13-32, 218 yds)	Devin Neal (25 att, 112 yds, 1 TD)	Lawrence Arnold (3 red, 79 yds)	Kenny Logan Jr. (6-4-10)	Austin Booker (1.0-1)
Iowa State	Jason Bean (14-23, 287 yds, 1 TD)	Devin Neal (21 att, 57 yds, 2 TD)	Lawrence Arnold (3 rec, 112 yds, 1 TD)	Miller (5-3-8)/Lassiter (5-3-8)	Rich Miller (1.0-7)
Texas Tech	Cole Ballard (9-20, 124 yds)	Devin Neal (19 att, 137 yds, 1 TD)	Lawrence Arnold (2 rec, 44 yds)	Kenny Logan Jr. (9-0-9)	Dotson(1-7)/Miller (1-5)/Booker (1-12)
Kansas State	Cole Ballard (11-16, 162 yds, 1 TD)	Devin Neal (18 att, 138 yds, 3 TD)	Luke Grimm (3 rec, 44 yds)	Booker (6-0-6)/Logan Jr. (6-0-6)	Austin Booker (1-6)
Cincinnati	Jason Bean (13-17, 250 yds, 2 TD)	Devin Neal (10 att, 106 yds, 2 TD)	Quentin Skinner (4 rec, 72 yds)	Logan Jr. (4-6-10)	

GAME-BY-GAME PASSING

#6 JALON DANIELS	COMP	ATT	INT	PCT	YARDS	TD	LONG	SACK	YDS	EFFIC.
Illinois	21	29	1	72.4	277	2	48	2	15	168.5
Nevada	21	27	0	77.8	298	0	59	2	14	170.49
BYU	14	19	0	73.7	130	3	24	1	12	183.3
TOTALS	56	75	1	74.7	705	5	59	5	41	173.0
#9 JASON BEAN	COMP	ATT	INT	PCT	YARDS	TD	LONG	SACK	YDS	EFFIC.
Missouri State	22	28	0	78.6	276	2	52	0	0	184.9
Texas	9	21	0	42.9	136	1	58	0	0	112.97
UCF	8	12	0	66.7	91	1	22	1	12	157.87
Oklahoma St.	23	34	2	67.6	410	5	49	4	27	205.7
Oklahoma	15	32	2	46.9	218	0	39	0	0	91.6
Iowa State	14	23	0	60.8	287	1	80	0	0	180.03
Texas Tech	1	4	0	25.0	13	0	13	0	0	52.3
Cincinnati	13	17	0	76.5	250	2	40	0	0	238.8
TOTALS	105	171	4	61.4	1681	12	80	5-39	162.5	
#15 COLE BALLARD	COMP	ATT	INT	PCT	YARDS	TD	LONG	SACK	YDS	EFFIC.
Texas Tech	9	20	1	45.0	124	0	31	3	27	87.1
Kansas State	11	16	2	68.8	162	1	59	2	15	149.4
TOTALS	20	36	3	55.6	286	1	59	5	42	114.8





GAME-BY-GAME RUSHING

	NO/YDS/TD	MSU	ILL	NEV	BYU	UT	UCF	OSU	OU	ISU	TTU	KSU	CIN	
Devin Neal	183-1209/15	13-94/1	10-120/1	17-89/3	17-91/0	8-45/0	12-154/1	13-66/0	25-112/1	21-57/2	19-137/1	18-138/3	10-106/2	
Daniel Hishaw	116-599/8	4-29/1	12-98/1	9-48/1	8-60/0	8-44/1	19-134/2	8-24/0	12-51/2	9-29/0	13-35/0	9-22/0	5-25/0	
Jason Bean	41-259/3	5-41/0	-	12/0	-	7-42/0	6-10/0	8-0/0	4-62/1	3-1/0	3-15/0	DNP	4-90/2	
Dylan McDuffie	41-227/4	6-40/1	7-19/0	5-13/0	2-17/0	-	13-91/2	-	-	-	-	-	8-47/1	
Jalon Daniels	27-74/0	DNP	11-24/0	74/0	9-54/0	DNP	DNP	DNP	DNP	DNP	DNP	DNP	DNP	
Cole Ballard	20-75/0	-	DNP	DNP	DNP	DNP	DNP	-	DNP	-	10-20/0	10-55/0	DNP	
Sevion Morrison	10-62/1	8-41/1	DNP	DNP	DNP	DNP	DNP	DNP	DNP	DNP	-	-	2-21/0	
Torry Locklin	9-40/0	-	1-1/0	-	-	-	-	-	-	-	-	4-19/0	4-20/0	
Lawrence Arnold	1-10/0	-	-	-	-	-	1-10/0	-	-	-	-	-	-	
Ben Easters	1-3/0	DNP	DNP	DNP	DNP	DNP	DNP	DNP	DNP	DNP	DNP	DNP	1-3/0	
Quentin Skinner	1-2/0	-	1-2/0	-	-	-	-	-	-	-	-	-	-	
Luke Grimm	16/0	-	-	-	-	16/0	-	-	-	-	-	-	-	

GAME-BY-GAME RECEIVING

	NO/YDS/TD	MSU	ILL	NEV	BYU	UT	UCF	OSU	OU	ISU	TTU	KSU	CIN
Lawrence Arnold	38-650/3	4-77/0	5-89/0	5-46/0	4-34/0	1-5/0	1-5/1	5-68/0	3-79/0	3-112/1	2-44/0	2-17/1	3-74/0
Luke Grimm	29-395/3	4-33/1	3-69/0	4-55/0	2-18/2	1-2/0	2-41/0	2-26/0	2-19/0	3-32/0	-	3-44/0	3-56/0
Quentin Skinner	27-507/2	4-77/0	2-24/0	4-50/0	2-22/0	-	-	2-91/2	2-32/0	3-84/0	2-32/0	2-23/0	4-72/0
Mason Fairchild	25-422/3	2-21/0	1-16/0	5-74/0	-	2-30/0	3-19/0	5-95/2	3-62/0	-	2-20/0	1-59/0	1-26/1
Devin Neal	24-214/1	3-25/1	4-47/0	1-59/0	3-14/0	2-10/0	1-14/0	3-15/0	2-12/0	2-4/0	2-12/0	1-2/0	-
Trevor Wilson	10-172/2	2-17/0	2-8/0	-	-	1-58/1	-	4-86/1	1-3/0	DNP	-	-	-
Jared Casey	7-85/2	-	1-5/1	-	2-27/0	1-16/0	-	1-9/0	-	1-13/0	-	-	1-15/1
Douglas Emilien	6-61/0	-	2-15/0	1-6/0	-	1-15/0	-	-	-	1-21/0	1-4/0	-	-
Trevor Kardell	5-69/1	2-22/0	-	-	1-15/1	-	1-12/0	1-20/0	-	-	DNP	DNP	DNP
Torry Locklin	4-40/1	1-4/0	1-4/1	-	-	-	-	-	-	-	1-25/0	-	1-7/0
Tanaka Scott	3-31/0	DNP	DNP	1-8/0	-	-	-	-	1-2/0	1-21/0	-	-	-
Sevion Morrison	2-17.0	-	DNP	-	2-17/0	-							
Daniel Hishaw	1-9/0	-	-	-	-	-	-	-	1-9/0	-	-	-	-



CAM	E D	/-GAM	IC T/	CVI	FC
GAM	IE-B1	r=GAM	IE 14		ES

	UA-A	TOT	MSU	ILL	NEV	BYU	UT	UCF	OSU	OU	ISU	TTU	KSU	CIN
Kenny Logan Jr.	56-30	76	1-1	3-5	6-3	3-1	6-2	6-1	3-4	6-4	3-3	9-0	6-0	4-6
Austin Booker	40-16	48	-	2-1	1-0	6-1	5-2	4-0	5-4	4-2	0-1	4-0	6-0	3-5
Rich Miller	39-17	48 54	6-1	2-0	4-2	1-3	3-0	3-2	3-2	2-1	5-3	7-1	3-0	3-5 0-2
JB Brown	36-18	47	2-2	3-3	2-1	3-0	5-4	-	7-2	4-1	1-1	2-0	4-0	3-4
O.J. Burroughs	40-10	48	-	4-0	1-0	5-1	9-4	2-0	5-0	6-1	2-1	2-1	4-0	0-2
Marvin Grant	30-16	41	3-1	2-2	1-3	0-1 1-0	2-1	3-0	2-2	7-1 0-1	0-1	6-0	3-0	1-4
Ra'Mello Dotson	35-9	41	3-1 2-0	2-1	5-1	1-0	6-0	3-0	5-2	0-1	1-2	8-0	1-0	1-2
Craig Young	27-11	36	-	2-1	6-0	2-0	2-5	2-1	4-0	2-0	1-3	1-1	3-0	2-0
Taiwan Berryhill	25-9	30	2-1	DNP	1-2	DNP	1-1	7-1	-	6-1	1-0	4-1	1-0	2-2
Cobee Bryant	28-2	27	2-0	2-1	-	3-0	5-0	7-0	1-0	-	2-0	3-0	1-0	2-1
Cornell Wheeler	17-610	23	DNP	-	2-1	3-0	1-4	2-0	4-0	4-1	-	1-0	-	0-4
Hayden Hatcher	10-17		2-5	0-3	DNP	2-0	0-1	0-1		0-1	0-4	2-0	3-0	1-2
Jereme Robinson	22-2	24 23 16 18	1-0 0-2 1-1	0-3 2-0	2-0	1-2	0-1 3-0	0-1 2-0	1-0	3-0	3-0	2-0	1-0	1-0 2-3
Gage Keys	13-8	16	0-2	-	1-0	1-0	1-1	-	3-0	1-2	1-0	1-0	2-0	2-3
Kwinton Lassiter	12-7	18	1-1	-	-	2-0	1-0	-	2-0	0-3	5-3	-	-	1-0
Jayson Gilliom	12-6	17	1-0	1-0	0-1	2-0	0-1	2-0	0-1	0-1	4-1	-	2-0	0-1 1-3
Patrick Joyner Jr.	11-6	13	-	2-0	1-1	-	1-0	2-0	1-1	2-1	-	-	1-0	1-3
Tommy Dunn Jr.	9-4	13	0-1	-	1-0	2-0	0-1	-	0-1	2-0	DNP	2-1	2-0	-
Devin Phillips	10-2	13 13 9 10	-	1-0	-	1-0	3-0	-	1-0	1-1	-	DNP	1-0	2-1 0-1
Kalon Gervin	8-3	10	2-0	-	-	1-1	-	-	2-0	-	1-0	2-1	-	0-1
DJ Withers	5-3	6	-	1-0	-	-	0-1	-	-	1-0	0-1	2-0	-	1-1
Caleb Taylor	2-3	5	-	-	-	-	-	-	1-1	-	1-2	-	-	-
Dylan Brooks	2-3 2-2	4	1-0	DNP	1-1	DNP	0-1	-	-	DNP	DNP	DNP	DNP	-
Davion Westmoreland	2-2	4	1-0	DNP	0-1	1-0	0-1	-	-	DNP	DNP	-	DNP	-
Kenean Caldwell	2-2	3	1-0	-	1-1	-	-	-	-	-	-	-	-	0-1
Dean Miller	3-0 2-1	3	1-0	-	1-0	-	-	-	1-0 1-0	-	-	-	-	-
Torry Locklin	2-1	3	-	0-1 0-1	-	1-0	-	-	1-0	-	-	-	-	-
Donovan Gaines	0-2	2	0-1	0-1	-	-	-	-	-	-	-	-	-	-
Quentin Skinner	1-0	1		-	-	-	-	-	1-0	-	-	-	-	-
Tanaka Scott	1-0 1-0	1	DNP	DNP	-	-	-	-	1-0 DNP	-	-	-	DNP	-
Damarius McGhee		1	-	DNP	DNP	DNP	DNP	DNP		DNP	DNP	DNP	DNP	1-0
Dylan McDuffie	1-0	1	-	-	-	-	-	-	1-0	-	-	-	-	-
Dylan Downing	1-0	1	-	-		-		-		-	-	-	-	1-0
Trevor Kardell	1-0 1-0 1-0	1	-	-	-	-	-	-	-	1-0	-	DNP	DNP	DNP
Michael Ford Jr.	1-0	1	-	1-0	-	-	-	-	-	DNP	-	-	DNP	-
Dominick Puni	1-0 1-0	1	-	-	-	DNP	-	-	-	1-0	-	DNP	-	-
Mason Fairchild		1	-	-	-	-	-	-	1-0 1-0	-	-	-	-	-
Cole Petrus	1-0	1	-	-	-	-	-	-	1-0	DNP			-	-
Trevor Wilson	0-1	1	-	0-1	-	-	-	-	-	-	DNP	-	-	-
Tristian Flethcer	0-1	1	-	DNP	DNP	DNP	DNP	-	DNP	DNP	DNP	DNP	DNP	0-1

GAME-BY-GAME TACKLES-FOR-LOSS

	UA-A	TOT	MSU	ILL	NEV	BYU	UT	UCF	OSU	OU	ISU	TTU	KSU	CIN	
Austin Booker	11-2	12.0	-	2.0-13	-	2.5-18	1.5-4	2.0-14	-	1.0-1	-	1.0-12	2.0-9	-	
JB Brown	6-0	6.0	1.0-4	2.0-7	1.0-11	1.0-10	-	DNP	-	-	1.0-2	-	-	-	
Jereme Robinson	5-2	6.0	1.0-5	2.0-8	-	1.0-2	1.0-2	-	-	1.0-1	-	-	-	-	
Kenny Logan Jr.	4-4	6.0	0.5-1	0.5-0	2.5-7	-	1.0-2	-	1.5-3	-	-	-	-	-	
Cobee Bryant	4-0	4.0	1.0-5	-	-	1.0-11	-	-	-	-	2.0-2	-	-	-	
Marvin Grant	4-0	4.0	2.0-2	-	1.0-1	-	-	-	-	-	-	1.0-2	-	-	
Cornell Wheeler	4-0	4.0	DNP	-	-	1.0-3	-	-	1.0-2	2.0-2	-	-	-	-	
Craig Young	3-2	4.0	DNP	-	1.0-1	-	-	-	-	-	2.0-6	-	1.0-6	-	
Rich Miller	3-2	4.0	-	-	1.5-5	-	-	0.5-0	-	-	1.0-7	1.0-5	-	-	
Hayden Hatcher	2-4	4.0	2.0-3	0.5-1	DNP	-	0.5-1	-	-	-	-	-	1.0-1	-	
Ra'Mello Dotson	3-0	3.0	-	-	1.0-2	-	1.0-4	-	-	-	-	1.0-7	-	-	
Patrick Joyner Jr.	2-1	2.5	-	1.0-1	-	-	-	1.0-13	0.5-1	-	-	-	-	-	
Taiwan Berryhill	1-2	2.0	0.5-0	DNP	-	DNP	-	1.5-9	-	-	-	-	-	-	
O.J. Burroughs	1-1	1.5	-	-	-	0.5-1	1.0-2	-	-	-	-	-	-	-	
DJ Withers	1-1	1.5	DNP	1.0-2	-	-	-	-	-	-	0.5-0	-	-	-	
Caleb Taylor	1-1	1.5	-	-	-	-	-	-	1.0-2	-	0.5-3	-	-	-	
Tommy Dunn Jr.	1-1	1.5	0.5-1	DNP	1.0-7	-	-	-	-	-	-	-	-	-	
Jayson Gilliom	1-0	1.0	-	-	-	-	-	1.0-6	-	-	-	-	-	-	
Dylan Brooks	1-0	1.0	-	DNP	1.0-4	DNP	-	-	-	DNP	-	DNP	DNP	-	
Kwinton Lassiter	0-1	0.5	0.5-2	-	-	-	-	-	-	-	-	-	-	-	

GAME-BY-GAME SACKS UA-A TOT

	UA-A	101	MOU	ILL	MEA	DIU	UI	UCF	030	00	130	110	N3U	CIN
Austin Booker	7-2	8	-	2-13	-	1.5-15	0.5-2	1-12	-	1-1	-	1-12	1-6	-
Jereme Robinson	4-1	4.5	1-5	2-8	-	0.5-1	1-2	-	-	-	-	-	-	-
JB Brown	2-0	2	-	1-6	-	1-10	-	DNP	-	-	-	-	-	-
Rich Miller	1-0	1	-	-	-	-	-	-	-	-	1-7	1-5	-	-
Patrick Joyner Jr.	2-0	2	-	1-1	-	-	-	1-13	-	-	-	-	-	-
Craig Young	1-1	1.5	DNP	-	1-1	-	-	-	-	-	0.5-3	-	-	-
Ra'Mello Dotson	1-0	1	-	-	-	-	-	-	-	-	1-7	-	-	-
Taiwan Berryhill	1-0	1	-	DNP	-	DNP	-	1-8	-	-	-	-	-	-
Jayson Gilliom	1-0	1	-	-	-	-	-	1-6	-	-	-	-	-	-
Cornell Wheeler	1-0	1	DNP	-	-	-	-	-	1-2	-	-	-	-	-
Hayden Hatcher	0-1	0.5	-	-	DNP	-	0.5-1	-	-	-	-	-	-	-
Caleb Taylor	0-1	0.5	-	-	-	-	-	-	-	-	0.5-3	-	-	-





DRIVE SUPERLATIVES

	KANSAS	OPPONENT
Most Plays/Result	18, Texas Tech (Downs)	17, vs. UCF (TD) / UCF (TD)
Most Yards/Result	95, Missouri State (TD)	90, Iowa State (TD)
Most Time/Result	8:43, Texas Tech (Downs)	7:23, Nevada (TD)

SCORING	DRI	/E AN	ALYSIS	
	KAN	SAS	OPPOI	NENTS
YARDAGE	TD	FG	TD	FG
No Drive	4			
Negative Yds.				
0-9				1
10-19			2	
20-29	2			2
30-39	2	1	1	
40-49		3	1	2
50-59	3	1	3	4
60-69	7	1	3	6
70-79	26	4	21	2
80-89	8	1	4	
90-99	1		1	

GAME OPENING DRIVES												
	K	ANSA	S	OP	PONE	NTS						
OPPONENTS	PTS.	1STD	YDS.	PTS.	1STD	YDS.						
Missouri St.	7	2	70	0	0	-6						
Illinois	7	5	82	0	0	5						
Nevada	7	4	75	0	1	13						
BYU	0	2	45	0	0	-11						
Texas	0	1	29	7	4	88						
UCF	3	4	82	0	3	39						
Oklahoma St.	0	1	18	7	3	77						
Oklahoma	0	3	40	0	0	8						
Iowa State	7	4	87	0	0	9						
Texas tech	0	0	1	7	4	50						
Kansas State	0	0	9	7	3	75						
Cincinnati	0	2	31	3	3	44						

SECOND	HAL	F O	PEN	ING	DRI	VES	5
	K	ANSA	S	OP	PONEI	NTS	
OPPONENTS	PTS.	1STD	YDS.	PTS.	1STD	YDS.	
Missouri St.	7	5	69	0	0	9	
Illinois	3	1	45	0	1	34	
Nevada	0	1	31	0	0	4	
BYU	7	4	75	0	0	0	
Texas	7	2	75	7	2	71	
UCF	7	0	75	6	2	75	
Oklahoma St.	7	3	75	3	4	66	
Oklahoma	0	1	17	0	1	22	
Iowa State	7	4	75	8	4	75	
Texas Tech	0	0	8	7	1	11	
Kansas State	7	1	65	7	3	87	
Cincinnati	7	4	75	0	4	50	

DRIVE CHART

	AIX I						
DRIVE START	1-9	10-19	20-29	30-39	40-49	50+	
RESULT	NO/TD/FG	NO/TD/FG	NO/TD/FG	NO/TD/FG	NO/TD/FG	NO/TD/FG	
Missouri State	0/0/0	1/0/1	3/2/1	6/2/0	0/0/0	2/2/0	
Illinois	0/0/0	4/2/0	3/2/0	2/0/1	1/0/0	1/0/1	
Nevada	0/0/0	1/1/0	8/3/1	1/0/0	0/0/0	1/0/0	_
BYU	0/0/0	1/1/0	5/1/1	1/1/0	1/0/0	1/0/0	
Texas	0/0/0	1/0/0	9/2/0	1/0/0	0/0/0	0/0/0	
UCF	0/0/0	1/0/1	3/3/0	1/1/0	1/1/0	3/1/0	_
Oklahoma St.	0/0/0	3/0/0	10/5/0	1/0/0/	0/0/0	0/0/0	
Oklahoma	0/0/0	3/0/1	4/2/0	2/1/0	1/0/1	2/1/0	
Iowa State	0/0/0	2/1/0	5/2/0	2/0/0	0/0/0	0/0/0	_
Texas Tech	2/0/0	1/0.0	8/0/2	1/1/0	0/0/0	0/0/0	
Kansas State	0/0/0	1/1/0	4/2/0	2/1/0	2/0/0	0/0/0	
Cincinnati	0/0/0	1/0/0	5/3/0	2/2/0	2/2/0	0/0/0	

THREE-AND-OUTS

	KANSAS	OPPONENT
	THREE-AND-OUT/DRIVES	THREE-AND-OUT/DRIVES
Missouri State	0/12	5/11
Illinois	1/11	2/11
Nevada	2/11	4/10
BYU		1/10
Texas	5/11	0/11
UCF	0/9	4/11
Oklahoma State	2/14	2/13
Oklahoma	2/12	4/14
Iowa State	2/9	2/10
Texas Tech	4/12	1/11
Kansas State	2/9	3/11
Cincinnati	1/10	2/11



KANSAS SCORING DRIVES

OPPOMENT PLAYS VDS. TIME DRIVE SCORING PLAY Missouri St. 4 70 149 TD Nead 48-yd runs Missouri St. 10 75 502 FG Keller 28-yd FG Missouri St. 10 75 502 FG Keller 28-yd FG Missouri St. 10 55 507 FG Keller 35-yd FG Missouri St. 4 23 214 TD Morrison 5-yd run Missouri St. 4 23 214 TD Morrison 5-yd run Missouri St. 4 23 214 TD Morrison 5-yd run Missouri St. 4 23 214 TD Morrison 5-yd run Missouri St. 4 23 214 TD Morrison 5-yd run Missouri St. 4 23 25 TD Casey 5-yd pass Millinois 13 85 635 TD No Ale 14-yd run Millinois 13 47 55 14	KANSA		UK	ING	DKI A E 2	
Missouri St. 3 75 1:11 TD Grimm 14-yd pass Missouri St. 9 69 4:22 TD McDuffile 17-yd run Missouri St. 9 69 4:22 TD McDuffile 17-yd run Missouri St. 5 75 4:39 TD Hishaw 24-yd run Missouri St. 4 23 2:14 TD Morrison 5-yd run Illinois 10 82 4:21 TD Locklin 4-yd pass Illinois 13 85 6:35 TD Casey 5-yd pass Illinois 13 85 6:35 TD Casey 5-yd pass Illinois 14 75 0:36 TD Hishaw 1-yd run Illinois 7 37 3:14 FG Keller 4-yd FG Nevada 9 75 5:14 TD Neal 3-yd run Nevada 13 47 5:54 FG Keller 4-yd FG Nevada 16 84:14 TD <						
Missouri St. 10 75 5.02 FG Keller 28-yd FG Missouri St. 10 55 5.07 FG McDuffiel 7-yd run Missouri St. 8 75 4:39 TD Hishaw 24-yd run Missouri St. 4 23 2:14 TD Morrison 5-yd run Missouri St. 4 23 2:14 TD Morrison 5-yd run Missouri St. 4 23 2:14 TD Locklin 4-yd pass Millinois 10 82 4:21 TD Locklin 4-yd pass Millinois 11 94 7:50 TD Hishaw 1-yd run Millinois 1 94 7:50 TD Hishaw 1-yd run Mevada 9 7:55 7:14 TD Neal 4-yd run Nevada 13 47 5:54 FG Keller 44-yd FG Nevada 16 84 4:41 TD Hishaw 1-yd run Nevada 2 75 0:33						
Missouri St. 9 69 4.22 TD McDuffle 17-yd run Missouri St. 10 55 5:07 FG Keller 35-yd FG Missouri St. 8 75 4:39 TD Hishaw 24-yd run Missouri St. 4 23 2:14 TD Morrison 5-yd run Missouri St. 4 23 2:14 TD Morrison 5-yd run Illinois 13 85 6:35 TD Cosely 5-yd pass Illinois 13 85 6:35 TD Hishaw 1-yd run Illinois 4 75 0:36 TD Hishaw 1-yd run Illinois 5 45 1:37 FG Keller 30-yd FG Nevada 9 75 5:14 TD Neal 3-yd run Nevada 13 47 5:54 FG Reller 30-yd Reller 34-yd FG Nevada 2 75 0:33 TD Neal 1-yd run Nevada 2 75 4:17						
Missouri St. 10 55 5.07 FG Keller 35-yd FG Missouri St. 8 75 4:39 TD Hishaw 24-yd run Missouri St. 4 23 2:14 TD Morrison 5-yd run Illinois 10 82 4:21 TD Locklin 4-yd pass Illinois 11 94 7:05 TD Neal 4-yd run Illinois 11 94 7:05 TD Hishaw 1-yd run Illinois 14 75 0:36 TD Hishaw 1-yd run Illinois 5 45 1:37 FG Keller 41-yd FG Illinois 7 37 3:14 FG Keller 41-yd FG Nevada 9 75 5:14 TD Neal 3-yd run Nevada 11 84 4:41 TD Heal 3-yd run BYU 8 66 4:10 D Seal 3-yd run BYU 8 86 4:10 D Seardell						
Missouri St. 8 75 4:39 TD Hishaw 24-yd run Missouri St. 4 23 2:14 TD Neal 6-yd run Missouri St. 4 23 2:14 TD Morrison 5-yd run Illinois 10 82 4:21 TD Locklin 4-yd pass. Illinois 11 34 7:05 TD Neal 4-yd run Illinois 4 7:5 0:36 TD Hishaw 1-yd run Illinois 4 7:5 0:36 TD Mela 1-yd run Nevada 9 7:5 5:14 TD Neal 3-yd run Nevada 9 7:5 5:14 TD Mela 3-yd run Nevada 11 84 4:41 TD Mela 1-yd run Nevada 12 7:00-33 TD Neal 1-yd run Nevada 9 7:5 4:17 TD Neal 3-yd run BYU 10 8:6 4:10 TD Kardell 15-yd pass						
Missouri St. 5 28 2-21 TD Meal 6-yd run Missouri St. 4 23 2-14 TD Morrison 5-yd run Illinois 10 82 4-21 TD Locklin 4-yd pass Illinois 13 85 6-35 TD Casey 5-yd pass Illinois 4 75 0-36 TD Meler 4-yd FG Illinois 5 45 1-37 FG Keller 4-yd FG Nevada 9 75 5-14 TD Neal 3-yd run Nevada 13 34 5-54 FG Keller 4-yd FG Nevada 13 34 4-41 TD Hishaw 1-yd run Nevada 16 34 4-41 TD Hishaw 1-yd run Nevada 17 5 4-17 TD Neal 1-yd runble return Nevada 9 75 4-17 TD Neal 1-yd runble return Nevada 9 75 4-17 TD <						
Missouri St. 4 23 2:14 TD Morrison 5-yd run Illinois 10 82 4:21 TD Locklin 4-yd pass Illinois 11 94 7:05 TD Neal 4-yd run Illinois 1 94 7:05 TD Hishaw 1-yd run Illinois 5 45 1:37 FG Keller 4-yd FG Illinois 7 37 3:14 FG Keller 30-yd FG Nevada 9 75 5:14 TD Neal 3-yd run Nevada 13 47 5:54 FG Keller 44-yd FG Nevada 11 84 4:41 TD Hall-yd run Nevada 1 75 50:33 TD Neal 3-yd run BVU - - - TD Mall 3-yd run BVU - - - TD Logan 30-yd INT return BYU 10 75 6:05 TD Grimm 3-yd pass						
Illinois 10						
Illinois						
Illinois						
Illinois						
Illinois 5 45 1-37 FG Keller 41-yq FG Keller 30-yq FG						
Illinois						
Nevada 9 75 5.14 TD Neal 3-yd run Nevada 13 47 5:54 FG Keller 44-yd FG Nevada 1 18 4:41 TD Hishaw 1-yd run Nevada 2 75 00:33 TD Neal 1-yd run Nevada 9 75 4:17 TD Neal 1-yd run Nevada 9 75 4:17 TD Meal 1-yd run BYU - - TD Logan 30-yd INT return BYU 10 75 6:05 TD Grimm 15-yd pass BYU 10 75 6:05 TD Grimm 15-yd pass BYU 12 69 6:29 FG Keller 23-yd FG Texas 5 75 2:47 TD Hishaw 18-yd run UCF 13 82 7:03 FG Keller 25-yd FG UCF 13 82 7:03 FG Keller 25-yd FG UCF						
Nevada 13 47 5:54 FG Keller 44-yd FG Nevada 11 84 4:41 TD Hishaw 1-yd run Nevada 2 75 00:33 TD Neal 1-yd run Nevada 9 75 4:17 TD By 10 Neal 3-yd run BYU - - - TD Bryant 22-yd fumble return BYU 10 - - TD Logan 30-yd INT return BYU 10 75 6:05 TD Grimm 15-yd pass BYU 10 75 6:05 TD Grimm 15-yd pass BYU 12 69 6:29 FG Keller 23-yd FG Texas 5 75 2:47 TD Hishaw 18-yd run Texas 4 75 1:52 TD Wilson 58-yd pass UCF 13 82 7:03 FG Keller 23-yd FG UCF 19 69 4:22 TD Arnold 5-yd ru						
Nevada 11 84 4:41 TD Hishaw I-yd run Nevada 2 75 00:33 TD Neal 3-yd run BYU - - - TD Bryant 22-yd fumble return BYU - - - TD Bryant 22-yd fumble return BYU - - - TD Logan 30-yd INT return BYU 10 75 6-05 TD Grimm 5-yd pass BYU 7 64 3-38 TD Grimm 13-yd pass BYU 12 69 6-29 FG Keller 23-yd FG Texas 5 75 2-47 TD Hishaw 18-yd run Texas 4 75 1-52 TD Wilson 58-yd pass UCF 13 82 7-03 FG Keller 25-yd run UCF 9 69 4-22 TD Arnold 5-yd catch UCF 10 75 5-59 TD McDuffie 1-yd run						
Nevada 2 75 00:33 TD Neal 1-yd run Nevada 9 75 4:17 TD Neal 3-yd run BYU - - TD Brynt 22-yd fumble return BYU 8 86 4:10 TD Kardell 15-yd pass BYU 10 75 6:05 TD Grimm 15-yd pass BYU 10 75 6:05 TD Grimm 15-yd pass BYU 12 69 6:29 FG Keller 23-yd FG Texas 5 75 2:47 TD Hishaw 18-yd run Texas 4 75 1:52 TD Wilson 58-yd pass UCF 13 82 7:03 FG Keller 25-yd FG UCF 13 82 7:03 FG Keller 25-yd FG UCF 12 72 6:13 TD Hishaw 18-yd run UCF 12 72 6:13 TD Hishaw 18-yd run UCF						
Nevada 9 75 4:17 TD Bryant 22-yd fumble return BYU - - - TD Bryant 22-yd fumble return BYU - - - TD Logan 30-yd INT return BYU 10 75 6:05 TD Grimm 15-yd pass BYU 7 64 3:38 TD Grimm 15-yd pass BYU 12 69 6:29 FG Keller 23-yd FG Texas 5 75 2:47 TD Hishaw 18-yd run Texas 4 75 1:52 TD Wilson 58-yd pass UCF 13 82 7:03 FG Keller 25-yd FG UCF 12 72 6:13 TD Arnold 5-yd cate UCF 12 72 6:13 TD McDuffie 1-yd run UCF 10 75 5:59 TD McDuffie 1-yd run UCF 10 75 4:20 TD McDuffie 1-yd run <						
BYU - - TD Bryant 22-yd fumble return BYU - - - TD Kardell 15-yd pass BYU 10 75 6:05 TD Grimm 5-yd pass BYU 7 64 3:38 TD Grimm 13-yd pass BYU 12 69 6:29 FG Keller 23-yd FG Texas 5 75 2:47 TD Hishaw 18-yd run Texas 4 75 1:52 TD Milson 58-yd pass UCF 13 82 7:03 FG Keller 25-yd FG UCF 13 82 7:03 FG Keller 25-yd pass UCF 19 69 4:22 TD Arnold 5-yd catch UCF 10 75 5:59 TD McDuffie 1-yd run UCF 10 75 5:59 TD McDuffie 1-yd run UCF 10 75 5:59 TD McDuffie 1-yd run UCF						
BYU 8 86 4:10 TD Kardell 15-yd pass BYU - - - TD Logan 30-yd INT return BYU 10 75 6:05 TD Grimm 15-yd pass BYU 7 6:4 3:38 TD Grimm 13-yd pass BYU 12 69 6:29 FG Keller 23-yd FG Texas 5 75 2:47 TD Hishaw 18-yd run Texas 4 75 1:52 TD Wilson 58-yd pass UCF 13 82 7:03 FG Keller 25-yd FG UCF 9 69 4:22 TD Arnold 5-yd catch UCF 10 75 0:12 TD McDuffie 1-yd run UCF 10 75 5:59 TD McDuffie 1-yd run UCF 1 75 2:12 TD McDuffie 1-yd run UCF 7 35 3:20 TD McDuffie 1-yd run		9		4:1/		
BYU - - - TD Logan 30-yd INT return BYU 10 75 6:05 TD Grimm 13-yd pass BYU 7 64 3:38 TD Grimm 13-yd pass BYU 12 69 6:29 FG Keller 23-yd FG Texas 5 75 2:47 TD Hishaw 18-yd run Texas 4 75 1:52 TD Wilson 58-yd pass UCF 13 82 7:03 FG Keller 25-yd FG UCF 9 69 4:22 TD Arnold 5-yd catch UCF 12 72 6:13 TD Hishaw 3-yd run UCF 10 75 5:59 TD McDuffie 1-yd run UCF 1 75 0:12 TD McDuffie 1-yd run UCF 4 54 2:02 TD McDuffie 1-yd run UCF 7 35 3:20 TD McDuffie 1-yd run		.		4.10		
BYU 10 75 6:05 TD Grimm 5-yd pass BYU 7 64 3:38 TD Grimm 13-yd pass BYU 12 69 6:29 FG Keller 23-yd FG Texas 5 75 2:47 TD Hishaw 18-yd run Texas 4 75 1:52 TD Wilson 58-yd pass UCF 13 82 7:03 FG Keller 25-yd FG UCF 9 69 4:22 TD Arnold 5-yd catch UCF 12 72 6:13 TD Hishaw 3-yd run UCF 10 75 5:59 TD McDuffie 1-yd run UCF 10 75 5:59 TD McDuffie 1-yd run UCF 4 54 2:02 TD McDuffie 1-yd run UCF 4 54 2:02 TD McDuffie 1-yd run UCF 4 54 2:02 TD McDuffie 1-yd run		8				
BYU 7 64 3:38 TD Grimm 13-yd pass BYU 12 69 6:29 FG Keller 23-yd FG Texas 5 75 2:47 TD Hishaw 18-yd run Texas 4 75 1:52 TD Wilson 58-yd pass UCF 13 82 7:03 FG Keller 25-yd FG UCF 9 69 4:22 TD Arnold 5-yd catch UCF 12 72 6:13 TD Hishaw 3-yd run UCF 10 75 5:59 TD McDuffie 1-yd run UCF 10 75 5:59 TD McDuffie 1-yd run UCF 4 54 2:02 TD Hishaw 7-yd run UCF 7 35 3:20 TD McDuffie 1-yd run UCF 7 35 3:20 TD McDuffie 1-yd run Oklahoma St. 5 75 2:11 TD Wilson 47-yd pass		- 10				
BYU 12 69 6:29 FG Keller 23-yd FG Texas 5 75 2:47 TD Hishaw 18-yd run Texas 4 75 1:52 TD Wilson 58-yd pass UCF 13 82 7:03 FG Keller 25-yd FG UCF 9 69 4:22 TD Arnold 5-yd catch UCF 12 72 6:13 TD Hishaw 3-yd run UCF 1 75 0:12 TD Neal 75-yd run UCF 1 75 0:12 TD McDuffie 1-yd run UCF 4 54 2:02 TD McDuffie 1-yd run UCF 7 35 3:20 TD McDuffie 1-yd run UCF 7 35 3:20 TD McDuffie 1-yd run Oklahoma St. 5 75 2:11 TD Wilson 47-yd pass Oklahoma St. 9 75 4:28 TD Fairchild 44-yd pass <td></td> <td></td> <td></td> <td></td> <td></td> <td></td>						
Texas 5 75 2:47 TD Hishaw 18-yd run Texas 4 75 1:52 TD Wilson 58-yd pass UCF 13 82 7:03 FG Keller 25-yd Pass UCF 9 69 4:22 TD Arnold 5-yd catch UCF 12 72 6:13 TD Hishaw 3-yd run UCF 10 75 5:59 TD McDuffie 1-yd run UCF 10 75 5:59 TD McDuffie 1-yd run UCF 4 54 2:02 TD McDuffie 1-yd run Oklahoma St. 5 75 2:11 TD McBuffie 1-yd run						
Texas 4 75 1:52 TD Wilson 58-yd pass UCF 13 82 7:03 FG Keller 25-yd FG UCF 9 69 4:22 TD Arnold 5-yd cafe UCF 12 72 6:13 TD Hishaw 3-yd run UCF 1 75 0:12 TD Neal 75-yd run UCF 10 75 5:59 TD McDuffie 1-yd run UCF 4 54 2:02 TD Hishaw 7-yd run UCF 7 35 3:20 TD McDuffie 1-yd run UCF 7 35 3:20 TD McBondard UCF 7 35 3:20 TD Acaicaaa UCF						Keller 25-yu Fu
UCF 13 82 7:03 FG Keller 25-yd FG UCF 9 69 4:22 TD Arnold 5-yd catch UCF 12 72 6:13 TD Hishaw 3-yd run UCF 1 75 0:12 TD Neal 75-yd run UCF 10 75 5:59 TD McDuffie 1-yd run UCF 4 54 2:02 TD Hishaw 7-yd run UCF 7 35 3:20 TD McDuffie 1-yd run Oklahoma St. 5 75 2:11 TD Wilson 47-yd pass Oklahoma St. 9 75 4:28 TD Fairchild 30-yd pass Oklahoma St. 5 75 1:46 TD Skinner 49-yd pass Oklahoma St. 7 7 1:46 TD Skinner 49-yd pass Oklahoma St. 7 5:47 TD Dotson 37-yd INT return Oklahoma St. 8 75 3:47 TD Dotson 37-y						Milean FO and many
UCF 9 69 4:22 TD Arnold 5-yd catch UCF 12 72 6:13 TD Hishaw 3-yd run UCF 1 75 0:12 TD Neal 75-yd run UCF 10 75 5:59 TD McDuffie 1-yd run UCF 4 54 2:02 TD Hishaw 7-yd run UCF 7 35 3:20 TD McDuffie 1-yd run Oklahoma St. 5 75 2:11 TD Milson 47-yd pass Oklahoma St. 5 75 1:46 TD Fairchild 30-yd pass Oklahoma St. 8 75 3:47 TD Dotson 37-yd INT return Oklahoma 10 79 5:20 TD Hishaw 9-yd run <td></td> <td></td> <td></td> <td></td> <td></td> <td></td>						
UCF 12 72 6:13 TD Hishaw 3-yd run UCF 1 75 0:12 TD Neal 75-yd run UCF 10 75 5:59 TD McDuffie 1-yd run UCF 4 54 2:02 TD Hishaw 7-yd run UCF 7 35 3:20 TD McDuffie 1-yd run Oklahoma St. 5 75 2:11 TD Mison 47-yd pass Oklahoma St. 9 75 4:28 TD Fairchild 30-yd pass Oklahoma St. 2 72 0:44 TD Fairchild 44-yd pass Oklahoma St. 8 75 3:47 TD Skinner 49-yd pass Oklahoma 10 79 5:20 TD Dotson 37-yd INT return Oklahoma 10 79 5:20 TD Hishaw 9-yd run Oklahoma 12 79 3:26 FG Keller 24-yd FG Oklahoma 5 45 2:45 FG Keller 24-yd FG Okl						
UCF 1 75 0:12 TD Neal 75-yd run UCF 10 75 5:59 TD McDuffie 1-yd run UCF 4 54 2:02 TD Hishaw 7-yd run UCF 7 35 3:20 TD McDuffie 1-yd run Oklahoma St. 5 75 2:11 TD Wilson 47-yd pass Oklahoma St. 9 75 4:28 TD Fairchild 30-yd pass Oklahoma St. 2 72 0:44 TD Fairchild 44-yd pass Oklahoma St. 5 75 1:46 TD Skinner 49-yd pass Oklahoma St. 8 75 3:47 TD Dotson 37-yd INT return Oklahoma 10 79 5:20 TD Hishaw 9-yd run Oklahoma 12 79 3:26 FG Keller 24-yd FG Oklahoma 1 38 0:08 TD Bean 38-yd run Oklahoma 7 65 3:03 TD Hishaw 1-yd run						
UCF 10 75 5:59 TD McDuffie 1-yd run UCF 4 54 2:02 TD Hishaw 7-yd run UCF 7 35 3:20 TD McDuffie 1-yd run Oklahoma St. 5 75 2:11 TD Wilson 47-yd pass Oklahoma St. 9 75 4:28 TD Fairchild 30-yd pass Oklahoma St. 2 72 0:44 TD Fairchild 44-yd pass Oklahoma St. 5 75 1:46 TD Skinner 49-yd pass Oklahoma St. 8 75 3:47 TD Dotson 37-yd INT return Oklahoma 10 79 5:20 TD Hishaw 9-yd run Oklahoma 12 79 3:26 FG Keller 24-yd FG Oklahoma 5 45 2:45 FG Keller 29-yd FG Oklahoma 7 65 3:03 TD Bean 38-yd run Oklahoma 7 80 1:10 TD Neal 9-yd run Oklahoma						
UCF 4 54 2:02 TD Hishaw 7-yd run UCF 7 35 3:20 TD McDuffie 1-yd run Oklahoma St. 5 75 2:11 TD Wilson 47-yd pass Oklahoma St. 9 75 4:28 TD Fairchild 30-yd pass Oklahoma St. 2 72 0:44 TD Fairchild 44-yd pass Oklahoma St. 5 75 1:46 TD Skinner 49-yd pass Oklahoma St. 8 75 3:47 TD Dotson 37-yd INT return Oklahoma - - - TD Dotson 37-yd INT return Oklahoma 10 79 5:20 TD Hishaw 9-yd run Oklahoma 12 79 3:26 FG Keller 24-yd FG Oklahoma 1 38 0:08 TD Bean 38-yd run Oklahoma 7 65 3:03 TD Hishaw 1-yd run Oklahoma 7 80 1:10						
UCF 7 35 3:20 TD McDuffie 1-yd run Oklahoma St. 5 75 2:11 TD Wilson 47-yd pass Oklahoma St. 9 75 4:28 TD Fairchild 30-yd pass Oklahoma St. 2 72 0:44 TD Fairchild 44-yd pass Oklahoma St. 5 75 1:46 TD Skinner 49-yd pass Oklahoma St. 8 75 3:47 TD Dotson 37-yd INT return Oklahoma 10 79 5:20 TD Hishaw 9-yd run Oklahoma 10 79 5:20 TD Hishaw 9-yd run Oklahoma 12 79 3:26 FG Keller 24-yd FG Oklahoma 5 45 2:45 FG Keller 29-yd FG Oklahoma 7 65 3:03 TD Bean 38-yd run Oklahoma 7 80 1:10 TD Neal 9-yd run Oklahoma 7 80 1:10 TD Neal 9-yd run Oklahoma 7 80						
Oklahoma St. 5 75 2:11 TD Wilson 47-yd pass Oklahoma St. 9 75 4:28 TD Fairchild 30-yd pass Oklahoma St. 2 72 0:44 TD Fairchild 44-yd pass Oklahoma St. 8 75 1:46 TD Skinner 49-yd pass Oklahoma St. 8 75 3:47 TD Dotson 37-yd INT return Oklahoma 10 79 5:20 TD Hishaw 9-yd run Oklahoma 10 79 5:20 TD Hishaw 9-yd run Oklahoma 12 79 3:26 FG Keller 24-yd FG Oklahoma 5 45 2:45 FG Keller 29-yd FG Oklahoma 1 38 0:08 TD Bean 38-yd run Oklahoma 7 65 3:03 TD Hishaw 1-yd run Oklahoma 7 80 1:10 TD Neal 9-yd run Oklahoma 7 80 1:10 <td></td> <td></td> <td></td> <td></td> <td></td> <td></td>						
Oklahoma St. 9 75 4:28 TD Fairchild 30-yd pass Oklahoma St. 2 72 0:44 TD Fairchild 44-yd pass Oklahoma St. 5 75 1:46 TD Skinner 49-yd pass Oklahoma St. 8 75 3:47 TD Skinner 42-yd pass Oklahoma Oklahoma 10 79 5:20 TD Dotson 37-yd INT return Oklahoma 10 79 5:20 TD Hishaw 9-yd run Oklahoma 12 79 3:26 FG Keller 24-yd FG Oklahoma 5 45 2:45 FG Keller 29-yd FG Oklahoma 1 38 0:08 TD Bean 38-yd run Oklahoma 7 65 3:03 TD Hishaw 1-yd run Oklahoma 7 80 1:10 TD Neal 9-yd run Oklahoma 7 80 1:10 TD Neal 9-yd run Oklahoma 7 80 1:1						Wilson 47-vd pass
Oklahoma St. 2 72 0:44 TD Fairchild 44-yd pass Oklahoma St. 5 75 1:46 TD Skinner 49-yd pass Oklahoma St. 8 75 3:47 TD Skinner 42-yd pass Oklahoma Oklahoma 10 79 5:20 TD Dotson 37-yd INT return Oklahoma 10 79 5:20 TD Hishaw 9-yd run Oklahoma 12 79 3:26 FG Keller 24-yd FG Oklahoma 5 45 2:45 FG Keller 29-yd FG Oklahoma 1 38 0:08 TD Bean 38-yd run Oklahoma 7 65 3:03 TD Hishaw 1-yd run Oklahoma 7 80 1:10 TD Neal 9-yd run Oklahoma 7 80 1:10 TD Neal 9-yd run Oklahoma 7 80 1:10 TD Neal 9-yd run Oka State 9 87 4:32			/.3 75			
Oklahoma St. 5 75 1:46 TD Skinner 49-yd pass Oklahoma St. 8 75 3:47 TD Skinner 42-yd pass Oklahoma 1 75 3:47 TD Dotson 37-yd INT return Oklahoma 10 79 5:20 TD Hishaw 9-yd run Oklahoma 12 79 3:26 FG Keller 24-yd FG Oklahoma 5 45 2:45 FG Keller 29-yd FG Oklahoma 1 38 0:08 TD Bean 38-yd run Oklahoma 7 65 3:03 TD Hishaw 1-yd run Oklahoma 7 80 1:10 TD Neal 9-yd run Oklahoma 7 80 1:10 TD Neal 9-yd run Oklahoma 7 80 1:10 TD Neal 9-yd run Oksate 9 87 4:32 TD Neal 6-yd run Okas State 9 87 4:32 TD			/3 72			
Oklahoma St. 8 75 3:47 TD Skinner 42-yd pass Oklahoma - - - TD Dotson 37-yd INT return Oklahoma 10 79 5:20 TD Hishaw 9-yd run Oklahoma 12 79 3:26 FG Keller 24-yd FG Oklahoma 5 45 2:45 FG Keller 29-yd FG Oklahoma 1 38 0:08 TD Bean 38-yd run Oklahoma 7 65 3:03 TD Hishaw 1-yd run Oklahoma 7 65 3:03 TD Neal 9-yd run Oklahoma 7 80 1:10 TD Neal 9-yd run Oklahoma 7 80 1:10 TD Neal 9-yd run Oklahoma 7 80 1:10 TD Neal 6-yd run Oklahoma 7 80 1:10 TD Neal 6-yd run Oklahoma 7 80 1:10 TD Neal 6			<i>!.2</i> -			
Oklahoma - - - TD Dotson 37-yd INT return Oklahoma 10 79 5:20 TD Hishaw 9-yd run Oklahoma 12 79 3:26 FG Keller 24-yd FG Oklahoma 5 45 2:45 FG Keller 29-yd FG Oklahoma 1 38 0:08 TD Bean 38-yd run Oklahoma 7 65 3:03 TD Hishaw 1-yd run Oklahoma 7 80 1:10 TD Neal 9-yd run Oklahoma 7 80 1:10 TD Neal 9-yd run Oklahoma 7 80 1:10 TD Neal 6-yd run Oklahoma 7 80 1:10 TD Neal 1-yd run </td <td></td> <td></td> <td></td> <td></td> <td></td> <td></td>						
Oklahoma 10 79 5:20 TD Hishaw 9-yd run Oklahoma 12 79 3:26 FG Keller 24-yd FG Oklahoma 5 45 2:45 FG Keller 29-yd FG Oklahoma 1 38 0:08 TD Bean 38-yd run Oklahoma 7 65 3:03 TD Hishaw 1-yd run Oklahoma 7 80 1:10 TD Neal 7-yd run Oklahoma 7 80 1:10 TD Neal 6-yd run Iowa State 9 87 4:32 TD Neal 6-yd run Iowa State - - - TD Dotson 50-yd INT return Iowa State 11 75 5:36 TD Neal 1-yd run Iewas Tech 4 70 1:42 TD Neal 60-yd run Iewas Tech 11 71 4:57 FG Keller 22-yd FG Kansas State 11 82 6:10 TD						
Oklahoma 12 79 3:26 FG Keller 24-yd FG Oklahoma 5 45 2:45 FG Keller 29-yd FG Oklahoma 1 38 0:08 TD Bean 38-yd run Oklahoma 7 65 3:03 TD Hishaw 1-yd run Oklahoma 7 80 1:10 TD Neal 9-yd run Iowa State 9 87 4:32 TD Neal 6-yd run Iowa State - - - TD Dotson 50-yd INT return Iowa State 11 75 5:36 TD Neal 1-yd run Ievas Tech 4 70 1:42 TD Neal 60-yd run Ievas Tech 11 71 4:57 FG Keller 24-yd FG Texas Tech 14 77 1:55 FG Keller 22-yd FG Kansas State 11 82 6:10 TD Neal 36-yd run Kansas State 8 76 4:28 TD		10				
Oklahoma 5 45 2:45 FG Keller 29-yd FG Oklahoma 1 38 0:08 TD Bean 38-yd run Oklahoma 7 65 3:03 TD Hishaw 1-yd run Oklahoma 7 80 1:10 TD Neal 9-yd run Iowa State 9 87 4:32 TD Neal 6-yd run Iowa State - - - TD Dotson 50-yd INT return Iowa State 11 75 5:36 TD Neal 1-yd run Iexas Tech 4 70 1:42 TD Neal 60-yd run Iexas Tech 11 71 4:57 FG Keller 24-yd FG Iexas Tech 14 77 1:55 FG Keller 22-yd FG Kansas State 11 82 6:10 TD Neal 36-yd run Kansas State 8 76 4:28 TD Neal 9-yd run Kansas State 13 75 7:00 TD <td></td> <td></td> <td></td> <td></td> <td></td> <td></td>						
Oklahoma 1 38 0:08 TD Bean 38-yd run Oklahoma 7 65 3:03 TD Hishaw 1-yd run Oklahoma 7 80 1:10 TD Neal 9-yd run Iowa State 9 87 4:32 TD Neal 6-yd run Iowa State - - TD Dotson 50-yd INT return Iowa State 11 75 5:36 TD Neal 1-yd run Texas Tech 4 70 1:42 TD Neal 60-yd run Texas Tech 11 71 4:57 FG Keller 24-yd FG Texas Tech 14 77 1:55 FG Keller 22-yd FG Kansas State 11 82 6:10 TD Neal 36-yd run Kansas State 8 76 4:28 TD Neal 9-yd run Kansas State 13 75 7:00 TD Arnold 5-yd pass Kansas State 13 65 1:32 TD <td< td=""><td></td><td></td><td></td><td></td><td></td><td></td></td<>						
Oklahoma 7 65 3:03 TD Hishaw 1-yd run Oklahoma 7 80 1:10 TD Neal 9-yd run Iowa State 9 87 4:32 TD Neal 6-yd run Iowa State - - - TD Dotson 50-yd INT return Iowa State 11 75 5:36 TD Neal 1-yd run Texas Tech 4 70 1:42 TD Neal 60-yd run Texas Tech 11 71 4:57 FG Keller 24-yd FG Kansas Stech 14 77 1:55 FG Keller 22-yd FG Kansas State 1 82 6:10 TD Neal 36-yd run Kansas State 8 76 4:28 TD Neal 9-yd run Kansas State 13 75 7:00 TD Arnold 5-yd pass Kansas State 3 65 1:32 TD Neal 3-yd run Cincinnati 5 77 2:38 <td< td=""><td></td><td></td><td></td><td></td><td></td><td></td></td<>						
Oklahoma 7 80 1:10 TD Neal 9-yd run Iowa State 9 87 4:32 TD Neal 6-yd run Iowa State - - - TD Dotson 50-yd INT return Iowa State 11 75 5:36 TD Neal 1-yd run Texas Tech 4 70 1:42 TD Neal 60-yd run Texas Tech 11 71 4:57 FG Keller 24-yd FG Texas Tech 14 77 1:55 FG Keller 22-yd FG Kansas State 11 82 6:10 TD Neal 36-yd run Kansas State 8 76 4:28 TD Neal 9-yd run Kansas State 13 75 7:00 TD Arnold 5-yd pass Kansas State 3 65 1:32 TD Neal 2-yd run Cincinnati 5 77 2:38 TD Neal 7-yd run Cincinnati 5 66 2:22						
lowa State 9 87 4:32 TD Neal 6-yd run lowa State - - - TD Dotson 50-yd INT return lowa State 11 75 5:36 TD Neal 1-yd run Texas Tech 4 70 1:42 TD Neal 60-yd run Texas Tech 11 71 4:57 FG Keller 24-yd FG Texas Tech 14 77 1:55 FG Keller 22-yd FG Kansas State 11 82 6:10 TD Neal 36-yd run Kansas State 8 76 4:28 TD Neal 9-yd run Kansas State 13 75 7:00 TD Arnold 5-yd pass Kansas State 3 65 1:32 TD Neal 3-yd run Cincinnati 5 77 2:38 TD Neal 13-yd run Cincinnati 5 66 2:22 TD Casey 15-yd pass Cincinnati 2 56 0:17						Neal 9-vd run
lowa State - - - TD Dotson 50-yd INT return lowa State 11 75 5:36 TD Neal 1-yd run Texas Tech 4 70 1:42 TD Neal 60-yd run Texas Tech 11 71 4:57 FG Keller 24-yd FG Texas Tech 14 77 1:55 FG Keller 22-yd FG Kansas State 11 82 6:10 TD Neal 36-yd run Kansas State 8 76 4:28 TD Neal 9-yd run Kansas State 13 75 7:00 TD Arnold 5-yd pass Kansas State 3 65 1:32 TD Neal 2-yd run Cincinnati 5 77 2:38 TD Neal 31-yd run Cincinnati 5 66 2:22 TD Casey 15-yd pass Cincinnati 2 56 0:17 TD Fairchild 26-yd pass Cincinnati 8 75 3:07						
lowa State 11 75 5:36 TD Neal 1-yd run Texas Tech 4 70 1:42 TD Neal 60-yd run Texas Tech 11 71 4:57 FG Keller 24-yd FG Texas Tech 14 77 1:55 FG Keller 22-yd FG Kansas State 11 82 6:10 TD Neal 36-yd run Kansas State 8 76 4:28 TD Neal 9-yd run Kansas State 13 75 7:00 TD Arnold 5-yd pass Kansas State 3 65 1:32 TD Neal 2-yd run Cincinnati 5 77 2:38 TD Neal 33-yd run Cincinnati 5 66 2:22 TD Casey 15-yd pass Cincinnati 2 56 0:17 TD Fairchild 26-yd pass Cincinnati 8 75 3:07 TD Neal 30-yd run Cincinnati 3 79 1:37		.	<u>0</u> /	- 7.54		
Texas Tech 4 70 1:42 TD Neal 60-yd run Texas Tech 11 71 4:57 FG Keller 24-yd FG Texas Tech 14 77 1:55 FG Keller 22-yd FG Kansas State 11 82 6:10 TD Neal 36-yd run Kansas State 8 76 4:28 TD Neal 9-yd run Kansas State 13 75 7:00 TD Arnold 5-yd pass Kansas State 3 65 1:32 TD Neal 32-yd run Cincinnati 5 77 2:38 TD Neal 13-yd run Cincinnati 5 66 2:22 TD Casey 15-yd pass Cincinnati 2 56 0:17 TD Fairchild 26-yd pass Cincinnati 8 75 3:07 TD Neal 30-yd run Cincinnati 3 79 1:37 TD Bean 43-yd run		11	75	5.76		
Texas Tech 11 71 4:57 FG Keller 24-yd FG Texas Tech 14 77 1:55 FG Keller 22-yd FG Kansas State 11 82 6:10 TD Neal 36-yd run Kansas State 8 76 4:28 TD Neal 9-yd run Kansas State 13 75 7:00 TD Arnold 5-yd pass Kansas State 3 65 1:32 TD Neal 2-yd run Cincinnati 5 77 2:38 TD Neal 13-yd run Cincinnati 5 66 2:22 TD Casey 15-yd pass Cincinnati 2 56 0:17 TD Fairchild 26-yd pass Cincinnati 8 75 3:07 TD Neal 30-yd run Cincinnati 3 79 1:37 TD Bean 43-yd run			/.3 70			
Texas Tech 14 77 1:55 FG Keller 22-yd FG Kansas State 11 82 6:10 TD Neal 36-yd run Kansas State 8 76 4:28 TD Neal 9-yd run Kansas State 13 75 7:00 TD Arnold 5-yd pass Kansas State 3 65 1:32 TD Neal 2-yd run Cincinnati 5 77 2:38 TD Neal 13-yd run Cincinnati 5 66 2:22 TD Casey 15-yd pass Cincinnati 2 56 0:17 TD Fairchild 26-yd pass Cincinnati 8 75 3:07 TD Neal 30-yd run Cincinnati 3 79 1:37 TD Bean 43-yd run						
Kansas State 11 82 6:10 TD Neal 36-yd run Kansas State 8 76 4:28 TD Neal 9-yd run Kansas State 13 75 7:00 TD Arnold 5-yd pass Kansas State 3 65 1:32 TD Neal 2-yd run Cincinnati 5 77 2:38 TD Neal 13-yd run Cincinnati 5 66 2:22 TD Casey 15-yd pass Cincinnati 2 56 0:17 TD Fairchild 26-yd pass Cincinnati 8 75 3:07 TD Neal 30-yd run Cincinnati 3 79 1:37 TD Bean 43-yd run			<u>/.!</u>			
Kansas State 8 76 4:28 TD Neal 9-yd run Kansas State 13 75 7:00 TD Arnold 5-yd pass Kansas State 3 65 1:32 TD Neal 2-yd run Cincinnati 5 77 2:38 TD Neal 13-yd run Cincinnati 5 66 2:22 TD Casey 15-yd pass Cincinnati 2 56 0:17 TD Fairchild 26-yd pass Cincinnati 8 75 3:07 TD Neal 30-yd run Cincinnati 3 79 1:37 TD Bean 43-yd run						
Kansas State 13 75 7:00 TD Arnold 5-yd pass Kansas State 3 65 1:32 TD Neal 2-yd run Cincinnati 5 77 2:38 TD Neal 13-yd run Cincinnati 5 66 2:22 TD Casey 15-yd pass Cincinnati 2 56 0:17 TD Fairchild 26-yd pass Cincinnati 8 75 3:07 TD Neal 30-yd run Cincinnati 3 79 1:37 TD Bean 43-yd run						
Kansas State 3 65 1:32 TD Neal 2-yd run Cincinnati 5 77 2:38 TD Neal 13-yd run Cincinnati 5 66 2:22 TD Casey 15-yd pass Cincinnati 2 56 0:17 TD Fairchild 26-yd pass Cincinnati 8 75 3:07 TD Neal 30-yd run Cincinnati 3 79 1:37 TD Bean 43-yd run			<u>; .</u> 75			
Cincinnati 5 77 2:38 TD Neal 13-yd run Cincinnati 5 66 2:22 TD Casey 15-yd pass Cincinnati 2 56 0:17 TD Fairchild 26-yd pass Cincinnati 8 75 3:07 TD Neal 30-yd run Cincinnati 3 79 1:37 TD Bean 43-yd run						
Cincinnati 5 66 2:22 TD Casey 15-yd pass Cincinnati 2 56 0:17 TD Fairchild 26-yd pass Cincinnati 8 75 3:07 TD Neal 30-yd run Cincinnati 3 79 1:37 TD Bean 43-yd run						
Cincinnati 2 56 0:17 TD Fairchild 26-yd pass Cincinnati 8 75 3:07 TD Neal 30-yd run Cincinnati 3 79 1:37 TD Bean 43-yd run						
Cincinnati 8 75 3:07 TD Neal 30-yd run Cincinnati 3 79 1:37 TD Bean 43-yd run						
Cincinnati 3 79 1:37 TD Bean 43-yd run			<u>50</u>			
Cincinnati 2 FO OFF TD Deal 43-yol uli			<i>1.</i> 3			
LINGUIGHT / NO USE III	Cincinnati	<u>3</u>	59	0:55	TD	Bean 50-yd run

OPPONENT SCORING DRIVES

OPPONENT	PLAYS	YDS.	TIME	DRIVE	SCORING PLAY
Missouri St.	10	46	5:37	TD	Robinson 2-yd pass
Missouri St.	7	53	3:10	FG	Rozanc 37-yd FG
Missouri St.	6	75	3:21	TD	Robinson 5-yd rush
Illinois	7	75	2:31	TD	Reiman 4-yd pass
Illinois	5	75	2:11	TD	Altmyer 72-yd run
Illinois	11	80	4:47	TD	Altmyer 6-yd run
Nevada	8	24	4:00	FG	Talton 42-yd FG
Nevada	10	78	4:55	TD	Dollars 3-yd run
Nevada	4	65	1:34	TD	Lewis 6-yd run
Nevada	13	75	7:23	TD	Lewis 2-yd run
BYU	10	75	4:50	TD	Lassiter 7-yd pass
BYU	13	75	5:25	TD	Martin 10-yd pass
BYU	12	68	4:07	FG	Ferrin 33-yd FG
BYU	8	58	3:46	FG	Ferrin 34-yd FG
BYU	12	<u>55</u>	5:34	TD	Marion 6-yd rush
		<i>1.</i> 3 88	2:45	TD	Ewers 30-yd run
Texas	7		6:26		
Texas	14	76		FG	Auburn 26-yd FG
Texas	5	63	2:50	FG	Auburn 30-yd FG
Texas	5	71	1:31	TD	Brooks 54-yd run
Texas	5	32	1:52	TD	Brooks 1-yd run
Texas	8	72	3:25	TD	Mitchell 9-yd pass
Texas	12	75	5:51	TD	Ewers 1-yd run
UCF	4	75	1:47	TD	Holler 13-yd catch
UCF	17	75	8:07	TD	Harvey 4-yd run
UCF	5	75	1:39	TD	Pittman 23-yd catch
Oklahoma St.		77	1:45	TD	Gordon 17-yd pass
Oklahoma St.	9	83	3:00	TD	Presley 20-yd pass
Oklahoma St.	. 8	64	3:04	FG	Hale 28-yd FG
Oklahoma St.	2	53	0:48	TD	Gordon 42-yd run
Oklahoma St.	13	66	5:45	FG	Hale 26-yd FG
Oklahoma St.	10	74	4:52	FG	Hale 21-yd FG
Oklahoma St.	9	50	3:50	TD	Presley 6-yd run
Oklahoma St.		9	1:42	FG	Hale 42-yd FG
Oklahoma	10	75	3:54	TD	Gabriel 7-yd run
Oklahoma	9	66	3:11	TD	Walker 2-yd run
Oklahoma	4	17	1:38	TD	Gabriel 9-yd run
Oklahoma	7	75	2:28	TD	Sawchuk 3-yd run
Oklahoma	4	14	1:23	TD	Gabriel 1-yd run
Iowa State	7	50	0:35	FG	Contreraz 35-yd FG
Iowa State	9	75	5:58	TD	Sanders 6-yd run
Iowa State	12	90	6:59	TD	Becht 2-yd run
Texas Tech	7	50	2:54	TD	Brooks 5-yd run
Texas Tech	15	42	5:22	FG	Garcia 32-yd FG
Texas Tech	<u>13</u>	22	3:42	FG	Garcia 31-yd FG
Texas Tech	<u>0</u>	63	0:26	FG	Garcia 30-yd FG
	.1 5	75	1:16	TD	Sinnott 11-yd pass
Kansas State		/3 7E			
Kansas State	8	75	3:33	TD	Johnson 11-yd pass
Kansas State		87	4:01		Giddens 1-yd run
Kansas State	6	55	3:01	TD	Howard 15-yd run
Cincinnati	12	44	6:48		Brown 49-yd FG
Cincinnati	13	75	5:05		Montgomery 11-yd pass
Cincinnati	12	67	5:58	TD	Wiggins 7-yd pass



KANSAS IN THE RED ZONE

													Failed to Sco	re Inside	Red Zone
DATE	OPPONENT	SCORE	TIMES IN RZ	TIMES SCORED	TOTAL PTS	TDS	RUSH TDS	PASS TDS	FGS MADE	FGA	DOWN	INT	FUMB	HALF	GAME
Sept. 1	Missouri St.	W, 48-17	6	6	34	4	2	2	2	2	0	0	0	0	0
Sept. 8	Illinois	W, 34-23	5	5	31	4	2	2	1	1	0	0	0	0	0
Sept. 16	at Nevada	W, 31-24	5	4	28	4	4	0	0	0	0	0	0	0	1
Sept. 23	BYU	W, 38-27	4	4	24	3	0	3	1	1	0	0	0	0	0
Sept. 30		L, 14-40	0	0	0	0	0	0	0	0	0	0	0	0	0
Oct. 7	UCF	W, 51-22	7	6	37	5	4	1	1	2	0	0	0	0	0
Oct. 14	at Oklahoma St.	L, 32-39	1	0	0	0	0	0	0	0	0	1	0	0	0
Oct. 28	Oklahoma	W, 38-33	6	5	25	3	3	0	2	3	0	0	0	0	0
Nov. 4	at Iowa St.	W, 28-21	2	2	14	2	2	0	0	0	0	0	0	0	0
Nov. 11	Texas Tech	L, 13-16	3	2	6	0	0	0	2	2	1	0	0	0	0
Nov. 18	Kansas State	L, 27-31	4	3	20	3	2	1	0	0	0	1	0	0	0
Nov. 25	at Cincinnati	W, 49-16	3	3	21	3	2	1	0	0	0	0	0	0	0
	Totals		46	40	240	31	21	10	9	11	1	2	0	0	1
	40 of 46 (07 00/)														

OPPONENTS IN THE RED ZONE

												Failed	to Score Inside Re	d Zone	
DATE	OPPONENT	SCORE	TIMES IN RZ	TIMES SCORED	TOTAL PTS	TDS	RUSH TDS	PASS TDS	FGS MADE	FGA	DOWN	INT	FUMB	HALF	GAME
Sept. 1	Missouri St.	W, 48-17	3	3	17	2	1	1	1	1	0	0	0	0	0
Sept. 8	Illinois	W, 34-23	2	2	15	2	1	1	0	0	0	0	0	0	0
Sept. 16	at Nevada	W, 31-24	4	4	24	3	3	0	1	1	0	0	0	0	0
Sept. 23	BYU	W, 38-27	5	5	27	3	1	2	2	2	0	0	0	0	0
Sept. 30	Texas	L, 14-40	5	5	26	3	2	1	2	2	0	0	0	0	0
Oct. 7	UCF	W, 51-22	2	2	13	2	1	1	0	0	0	0	0	0	0
Oct. 14	at Oklahoma St.	L, 32-39	6	6	29	3	1	2	3	3	0	0	0	0	0
Oct. 28	Oklahoma	W, 38-33	6	5	33	5	5	0	0	0	1	0	0	0	0
Nov. 4	at Iowa State	W, 28-21	4	4	21	2	2	0	2	2	0	0	0	0	0
Nov. 11	Texas Tech	L, 13-16	4	4	16	1	1	0	3	3	0	0	0	0	0
Nov. 18	Kansas State	L, 27-31	4	4	29	4	2	2	0	0	0	0	0	0	0
Npv. 25	at Cincinnati	W, 49-16	2	2	13	2	0	2	0	0	0	0	0	0	0
	Totals		47	46	263	32	30	12	14	14	1	0	0	0	0
	46 of 47 (97.9%)														

KANSAS THIRD DOWN CONVERSIONS

DATE	OPPONENT	SCORE	OVERALL	PCT.	1ST QTR	PCT.	2ND QTR	PCT.	3RD QTR	PCT.	4TH QTR	PCT.	ОТ	PCT.
Sept. 1	Missouri St.	W, 48-17	6-11	54.5	0-2	0.0	1-2	50.0	3-4	75.0	2-3	66.7	0-0	0.0
Sept. 8	Illinois	W, 34-23	9-13	69.2	5-5	100.0	2-3	66.7	0-2	0.0	2-3	66.7	0-0	0.0
Sept. 16	at Nevada	W, 31-24	7-11	63.6	1-2	50.0	3-5	60.0	1-1	100.0	2-3	66.7	0-0	0.0
Sept. 23	BYU	W, 38-27	4-8	50.0	0-1	0.0	0-2	0.0	2-2	100.0	2-3	66.7	0-0	0.0
Sept. 30	at Texas	L, 14-40	0-8	0.0	0-2	0.0	0-2	0.0	0-2	0.0	0-2	0.0	0-0	0.0
Oct. 7	UCF	W, 51-22	6-9	66.7	2-3	66.7	2-3	66.7	1-1	100.0	0-3	0.0	0-0	0.0
Oct. 14	at Oklahoma St.	L, 32-39	7-13	53.8	2-3	66.7	2-4	50.0	3-3	100.0	0-3	0.0	0-0	0.0
Oct. 28	Oklahoma	W, 38-33	4-14	28.6	3-4	75.0	1-3	33.3	0-2	0.0	0-5	0.0	0-0	0.0
Nov. 4	at Iowa State	W, 28-21	6-13	46.2	1-3	33.3	1-4	25.0	2-3	66.7	2-3	66.7	0-0	0.0
Nov. 11	Texas Tech	L, 13-16	7-15	46.7	1-3	33.3	3-5	60.0	0-2	0.0	3-5	60.0	0-0	0.0
Nov. 18	Kansas State	L, 27-31	5-11	45.5	1-3	33.3	4-4	100.0	0-3	0.0	0-1	0.0	0-0	0.0
Nov. 25	at Cincinnati	W, 49-16	3-7	42.9	1-2	50.0	0-1	0.0	1-2	50.0	1-2	50.0	0-0	0.0
	Kansas		64-133	48.1	17-33	51.5	19-38	50.0	13-27	48.1	15-35	42.9	0-0	0.0
	Opponents		66-156	42.3	12-34	35.3	14-40	35.0	17-37	45.9	23-45	51.1	0-0	0.0

KANSAS FOURTH DOWN CONVERSIONS

DATE	OPPONENT	SCORE	OVERALL	PCT.	1ST QTR	PCT.	2ND QTR	PCT.	3RD QTR	PCT.	4TH QTR	PCT.	OT	PCT.
Sept. 1	Missouri St.	W, 48-17	1-2	50.0	0-1	0.0	0-0	0.0	0-0	0.0	1-1	100.0	0-0	0.0
Sept. 8	Illinois	W, 34-23	0-1	0.0	0-0	0.0	0-0	0.0	0-0	0.0	0-1	0.0	0-0	0.0
Sept. 16	at Nevada	W, 31-24	0-0	0.0	0-0	0.0	0-0	0.0	0-0	0.0	0-0	0.0	0-0	0.0
Sept. 23	BYU	W, 38-27	0-1	0.0	0-1	0.0	0-0	0.0	0-0	0.0	0-0	0.0	0-0	0.0
Sept. 30	at Texas	L, 14-40	0-2	0.0	0-0	0.0	0-0	0.0	0-1	0.0	0-1	0.0	0-0	0.0
Oct. 7	UCF	W, 51-22	0-0	0.0	0-0	0.0	0-0	0.0	0-0	0.0	0-0	0.0	0-0	0.0
Oct. 14	at Oklahoma St.	L, 32-39	0-2	0.0	0-0	0.0	0-0	0.0	0-0	0.0	0-2	0.0	0-0	0.0
Oct. 28	Oklahoma	W, 38-33	2-3	66.7	0-1	0.0	0-0	0.0	0-0	0.0	2-2	100.0	0-0	0.0
Nov. 4	at Iowa State	W, 28-21	1-1	100.0	1-1	100.0	0-0	0.0	0-0	0.0	0-0	0.0	0-0	0.0
Nov. 11	Texas Tech	L, 13-16	0-2	0.0	0-0	0.0	0-2	0.0	0-0	0.0	0-0	0.0	0-0	0.0
Nov. 18	Kansas State	L, 27-31	1-2	50.0	1-1	100.0	0-0	0.0	0-0	0.0	0-1	0.0	0-0	0.0
Nov. 25	at Cincinnati	W, 49-16	1-1	100.0	0-0	0.0	0-0	0.0	0-0	0.0	1-1	100.0	0-0	0.0
	Kansas		6-17	35.3	2-5	40.0	0-2	0.0	0-1	0.0	4-9	44.4	0-0	0.0
	Opponents		11-18	61.1	4-5	80.0	3-4	75.0	2-4	50.0	2-5	40.0	0-0	0.0

KANSAS TIME OF POSSESSION

DATE	OPPONENT	SCORE	OVERALL	1ST QTR	2ND QTR	3RD QTR	4TH QTR	ОТ
Sept. 1	Missouri St.	W, 48-17	33:47	05:13	06:22	09:38	12:34	00:00
Sept. 8	Illinois	W, 34-23	36:39	10:56	08:23	07:13	10:07	00:00
Sept. 16	at Nevada	W, 31-24	31:51	07:56	07:51	07:44	08:20	00:00
Sept. 23	BYU	W, 38-27	29:55	08:24	04:42	06:02	10:47	00:00
Sept. 30	at Texas	L, 14-40	18:27	03:57	04:49	05:00	04:41	00:00
Oct. 7	UCF	W, 51-22	34:25	07:03	11:39	06:11	09:32	00:00
Oct. 14	at Oklahoma St.	L, 32-39	28:29	04:57	10:45	07:51	04:56	00:00
Oct. 28	Oklahoma	W, 38-33	31:10	05:07	09:56	05:53	10:14	00:00
Nov. 4	at Iowa State	W, 28-21	30:27	09:19	07:03	08:54	05:11	00:00
Nov. 11	Texas Tech	L, 13-16	28:37	03:18	13:09	03:36	08:34	00:00
Nov. 18	Kansas State,	L 27-31	33:20	08:24	11:26	04:53	08:37	00:00
Nov. 25	at Cincinnati	W, 49-16	27:19	04:43	08:13	04:43	09:40	00:00
	Kansas	Total	364:24	79:15	104:18	77:38	103:13	00:00
		Avg.	30:22	06:36	08:42	06:28	08:36	00:00
	Opponents	Total	353:39	79:27	95:06	72:16	106:50	00:00
		Avg.	29:28	06:37	07:55	06:01	08:54	00:00



SEASON GAME HIGHS

Kansas Individuals		
Rushes	25	Devin Neal vs Oklahoma (10/28/23)
Yards Rushing	154	Devin Neal vs UCF (10/07/2023)
TD Rushes	3	Devin Neal vs Kansas State (11/18/2023)
		Devin Neal at Nevada (09/16/2023)
Long Rush	75	Devin Neal vs UCF (10/07/2023)
Pass Attempts	34	Jason Bean at Oklahoma State (10/14/2023)
Pass Completions	23	Jason Bean at Oklahoma State (10/14/2023)
Yards Passing	410	Jason Bean at Oklahoma State (10/14/2023)
Touchdown Passes	5	Jason Bean at Oklahoma State (10/14/2023)
Long Pass	80	Jason Bean at Iowa State (11/04/2023)
Receptions	5	Mason Fairchild at Oklahoma State (10/14/2023)
		Lawrence Arnold at Oklahoma State (10/14/2023)
		Lawrence Arnold at Nevada (09/16/2023)
		Mason Fairchild at Nevada (09/16/2023)
		Lawrence Arnold vs Illinois (09/08/2023)
Yards Receiving	112	Lawrence Arnold at Iowa State (11/04/2023)
TD Receptions	2	Mason Fairchild at Oklahoma State (10/14/2023)
		Quentin Skinner at Oklahoma State (10/14/2023)
		Luke Grimm vs BYU (09/23/2023)
Long Reception	80	Lawrence Arnold at Iowa State (11/04/2023)
Punts	6	Damon Greaves at Texas (09/30/23)
Punting Average	45.3	Damon Greaves at Texas (09/30/23)
Long Punt	53	Damon Greaves at Texas (09/30/23)
Punts Inside 20	3	Damon Greaves vs Kansas State (11/18/2023)
		Damon Greaves at Texas (09/30/23)
Long Punt Return	82	Trevor Wilson vs UCF (10/07/2023)
Long Kickoff Return	43	Kenny Logan Jr. vs UCF (10/07/2023)
Tackles	13	OJ Burroughs at Texas (09/30/23)
Sacks	2	Jereme Robinson vs Illinois (09/08/2023)
	2	Austin Booker vs Illinois (09/08/2023)
Tackles for Loss	2.5	Austin Booker vs BYU (09/23/2023)
	2.5	Kenny Logan Jr. at Nevada (09/16/2023)

Ka	nsas	Team

Kalisas Italii		
Rushes	51	UCF (10/07/2023)
Yards Rushing	399	UCF (10/07/2023)
Yards per Rush	9.2	at Cincinnati (11/25/23)
TD Rushes	5	at Cincinnati (11/25/23)
		UCF (10/07/2023)
Pass Attempts	34	at Oklahoma State (10/14/2023)
Pass Completions	23	at Oklahoma State (10/14/2023)
Yards Passing	410	at Oklahoma State (10/14/2023)
Yards Per Pass	14.7	at Cincinnati (11/25/23)
TD Passes	5	at Oklahoma State (10/14/2023)
Total Plays	73	vs Oklahoma (10/28/23)
		Illinois (09/08/2023)
Total Offense	562	at Cincinnati (11/25/23)
Yards Per Play	11.0	at Cincinnati (11/25/23)
Points	51	UCF (10/07/2023)
Sacks By	4	UCF (10/07/2023)
		Illinois (09/08/2023)
First Downs	27	Illinois (09/08/2023)
	27	Missouri St. (09/01/2023)
Penalties	8	at Iowa State (11/04/2023)
Penalty Yards	80	at Iowa State (11/04/2023)
Turnovers	3	vs Kansas State (11/18/2023)
Punts	6	at Texas (09/30/23)
Punting Avg.	45.3	at Texas (09/30/23)
Long Punt	53	at Texas (09/30/23)
Punts Inside 20	3	vs Kansas State (11/18/2023)
		at Texas (09/30/23)
Long Punt Return	82	UCF (10/07/2023)

_			
Onno	nent	Indiv	iduals

Opponent individuals		
Rushes	33	Tahj Brooks vs Texas Tech (11/11/23)
Yards Rushing	217	Jonathan Brooks at Texas (09/30/23)
TD Rushes	3	Dillon Gabriel vs Oklahoma (10/28/23)
Long Rush	72	Luke Altmyer vs Illinois (09/08/2023)
Pass Attempts	51	Kedon Slovis vs BYU (09/23/2023)
Pass Completions	30	Kedon Slovis vs BYU (09/23/2023)
Yards Passing	357	Kedon Slovis vs BYU (09/23/2023)
TD Passes	2	Will Howard vs Kansas State (11/18/2023)
		Alan Bowman at Oklahoma State (10/14/2023)
		Timmy McClain vs UCF (10/07/2023)
		Kedon Slovis vs BYU (09/23/2023)
Long Pass	53	Brendon Lewis at Nevada (09/16/2023)
Receptions	10	Adonai Mitchell at Texas (09/30/23)
Yards Receiving	141	Adonai Mitchell at Texas (09/30/23)
TD Receptions	1	13x, MR Dee Wiggins & Ryan Montgomery at Cincinnati (11/25/23)
Long Reception	53	Dalevon Campbell at Nevada (09/16/2023)
Field Goals	4	Alex Hale at Oklahoma State (10/14/2023)
Long Field Goals	49	Carter Brown at Cincinnati (11/25/23)
Punts	6	Grant Burkett vs Missouri St. (09/01/2023)
Punting Avg.	46.6	Matt Freem at Nevada (09/16/2023)
Long Punt	62	Matt Freem at Nevada (09/16/2023)
Punts Inside 20	4	Hugh Robertson vs Illinois (09/08/2023)
Long Punt Return	none	
Long Kickoff Return	52	Jaylin Noel at Iowa State (11/04/2023)
Tackles	12	Todric McGee vs Missouri St. (09/01/2023)
Sacks	2.5	Collin Oliver at Oklahoma State (10/14/2023)
Tackles for Loss	2	Jonathan Thompson at Cincinnati (11/25/23)
lackies for Loss	_	Austin Moore vs Kansas State (11/18/2023)
		Bralyn Lux vs Texas Tech (11/11/23)
		Key Lawrence vs Oklahoma (10/28/23)
		Josh Celiscar vs UCF (10/07/2023)
		Malachi Lawrence vs UCF (10/07/2023)
		Jer'Zhan Newton vs Illinois (09/08/2023)
Interceptions	1	Kobe Savage vs Kansas State (11/18/2023)
interceptions	1	Marques Sigle vs Kansas State (11/18/2023)
		Dadrion Taylor-Demerson vs Texas Tech (11/11/23)
		Billy Bowman vs Oklahoma (10/28/23)
		Ethan Downs vs Oklahoma (10/28/23)
		Kendal Daniels at Oklahoma State (10/14/2023)
		Dylan Smith at Oklahoma State (10/14/2023)
		Xavier Scott vs Illinois (09/08/2023)

Opponent Team Rushes

Opponent ream		
Rushes	55	vs Oklahoma (10/28/23)
Yards Rushing	336	at Texas (09/30/23)
Yards per Rush	6.6	at Texas (09/30/23)
TD Rushes	5	vs Oklahoma (10/28/23)
Pass Attempts	51	BYU (09/23/2023)
Pass Completions	30	BYU (09/23/2023)
Yards Passing	357	BYU (09/23/2023)
Yards per Pass	9.6	at Iowa State (11/04/2023)
TD Passes	2	at Cincinnati (11/25/23)
		at Oklahoma State (10/14/2023)
		UCF (10/07/2023)
		BYU (09/23/2023)
Total Plays	86	at Texas (09/30/23)
Total Offense	661	at Texas (09/30/23)
Yards per Play	7.7	at Texas (09/30/23)
Points	40	at Texas (09/30/23)
Sacks By	4	at Oklahoma State (10/14/2023)
First Downs	33	at Texas (09/30/23)
Penalties	11	vs Oklahoma (10/28/23)
Penalty Yards	101	vs Oklahoma (10/28/23)
Turnovers	3	BYU (09/23/2023)
Punts	6	Missouri St. (09/01/2023)
Punting Avg.	46.6	at Nevada (09/16/2023)
Long Punt	62	at Nevada (09/16/2023)
Punts Inside 20	4	Illinois (09/08/2023)
Long Punt Return	0	4x, last BYU (09/23/2023)



THE LAST TIME KANSAS ...

TEAM

TEAM	
Scored 80+ points	86 vs. South Dakota State, 1947
Scored 70-79 points	76, Nebraska, 2007
	62, Southeastern Louisiana, 2007
Scored 50-59 points	51 UCF, 2023
Scored 40-49 points	49 at Cincinnati, 2023
	55 at West Virginia, 2022, 45 at Houston, 2022
	556, Missouri, 1975
	405 vs. Rutgers, 2018
Rushed for 300-399 yards	312 at Cincinnati, 2023
	234 vs. Kansas State, 2023
Passed for 500+ yards	544 vs. Arkansas, 2022
Passed for 400-499 yards	410 at Oklahoma State, 2023
Passed for 300-399 yards	351 vs. TCU, 2022
Rushed/Passed for 200+ yards	312 rush, 250 pass at Cincinnati, 2023
Had 600+ yards of total offense	603 vs. Arkansas, 2022
Had 500-599 yards of total offense	562 at Cincinnati, 2023
	vs. Central Michigan, 2014 (Pierson 74 yd run)
Won on final offensive play	at Texas, 2021 (Casey 2 pt. conversion)
	t West Virginia, 2022 (Bryant interception in OT)
Lost on final defensive play	at TCU, 2021 (Kell 25 yd FG)
Won in overtime	at West Virginia, 2022
Lost in overtime	vs. Arkansas (55-53), 2022
Recorded a safety	vs. Nicholls, 2018
Recorded two safeties	vs. Southeastern Louisiana, 2007
Recorded two defensive touchdowns	vs. BYU, 2023
Recorded 6+ sacks	6.0, vs. Illinois, 2023
Executed a two-point conversion	vs. Arkansas, 2022
	97 at Houston, 2022
	vs. Missouri State, 2023
	at Cincinnati, 2023
Recorded a shutout	vs. Louisiana Tech, 2008
Held opponent to 0 yards rushing	(-31) vs. Southeastern Louisiana, 2007
Blocked multiple kicks in a game 2	2, vs. South Dakota State, 2011 (2 Blocked Punts)
	2, vs. South Dakota State, 2011
Scored a special teams TD	Trevor Wilson vs. UCF, 2023
Scored a special teams & defensive TD	vs. FIU, 2007
	rn for TD vs. BYU, 2023
	10, at West Virginia, 2020
	4, at Nevada, 2023
Had a weather delay	58 minutes, vs. Oklahoma, 2023

INDIVIDUAL OFFENSE

Rushed for 200+ yards	224, Devin Neal vs. Oklahoma State, 2022
Rushed for 150-199 yards	190, Devin Neal at Texas Tech, 2022
Two Players Rushed for 100+ yards	Devin Neal (154), Daniel Hishaw, (134) vs. UCF, 2023
Three Players Rushed for 100+ yards	Smith (253), Banks (120) and Wright (116), vs. Missouri, 1975
Had 40+ carries	40, June Henley vs. Iowa State, 1996
Had 30-39 carries	32, Devin Neal vs. Oklahoma State, 2022
Had 25-29 carries	25, Devin Neal, vs. Oklahoma, 2023
Rushed for 5 TDs	Never
Rushed for 4 TDs	James Sims vs. Colorado, 2010
Rushed for 3 TDs	Devin Neal vs. Kansas State, 2023
Passed for 500+ yards	544, Jalon Daniels vs. Arkansas, 2022
Passed for 400-499 yards	410, Jason Bean at Oklahoma State, 2023
Passed for 300-399 yards	323, Jason Bean at Duke, 2021
Threw 5+ TDs	5, Jason Bean at Oklahoma State, 2023
Threw 4 TDs	4, Jason Bean at Oklahoma, 2022
Threw 3 TDs	3, Jalon Daniels vs. BYU, 2023
Rushed and Passed for 5+ Touchdown	s 6, Jalon Daniels vs. Arkansas, 2022
Had 60+ pass attempts	62, Peyton Bender vs. Central Michigan, 2017
Had 50-59 pass attempts	55, Jalon Daniels, vs. Arkansas, 2022
Had 40-49 pass attempts	44, Carter Stanley at Iowa State, 2019
Had 30-39 pass attempts	32, Jason Bean vs. Oklahoma, 2023
Had 30+ pass completions	37, Jalon Daniels, vs. Arkansas, 2022
Had 25-29 pass completions	26, Carter Stanley vs. Texas Tech, 2019
QB Rush for 100+ yards	123, Jalon Daniels at Houston, 2022
QB Rush for 100+ yards, pass for 200-	+ yards (121 / 217) Bill Whittemore vs. Colorado,
2002	
Had 15+ catches	16, Kerry Meier vs. Iowa State, 2009

Had 10-14 catches	10, Luke Grimm vs. Arkansas, 2022
Had Two Players with 10+ catches	Dezmon Briscoe (14)
	and Kerry Meier (10) vs. Missouri, 2009
Had 250+ yards receiving	269, Dezmon Briscoe at Oklahoma, 2008
Had 200-249 yards receiving	233, Steven Sims Jr. vs. K-State, 2017
Had 150-199 yards receiving	167, Luke Grimm vs. Arkansas, 2022
Had Two Players 100+ yards receiving	Luke Grimm (167), Lawrence Arnold (119)
	vs. Arkansas, 2022
Had 100+ yards rushing and receiving	Devin Neal (224 rush, 110 receiving)
	vs. Oklahoma State, 2022
Had 200+ yards rushing and 100+ yards received	ving Devin Neal (224 rush, 110 receiving)
	vs. Oklahoma State, 2022
Had a touchdown rushing and receiving	Devin Neal vs. Missouri State, 2023
3 Players with 100+ yards receiving	Never
Had 4+ TD receptions	4, Quintin Smith vs. Louisville, 1989
Had 3 TD receptions	3, Dezmon Briscoe vs. Minnesota, 2008
Had 2 TD receptions 2, Mason Fairchild &	Quentin Skinner at Oklahoma State, 2023

INDIVIDUAL DEFENSE

INDIVIDUAL DEL ENGE	
Intercepted 3 passes	3, Bill Crank vs. Tulane, 1958
Intercepted 2 passes	2, Hasan Defense at West Virginia, 2018
Returned multiple interceptions for TDs	2, Patrick Brown vs. UAB, 1997
Returned an interception for a TD	50, Ra'Mello Dotson at Iowa State, 2023
Interception Return for 100+ yards	100, Aqib Talib vs. FIU, 2007
Recorded 15+ Tackles	15, Kenny Logan Jr. at TCU, 2021
Recorded 10-14 Tackles	10, Kenny Logan Jr. at Cincinnati, 2023
Two Players with 10+ Tackles (11) Rich Mi	ller, (10) Kenny Logan Jr. vs. Arkansas, 2022
Three players with 10+ Tackles	(12) Joe Dineen Jr., (10) Keith Loneker Jr.,
	(10) Tyrone Miller Jr., at Texas, 2017
Recorded 5+ Sacks	5, Brandon Perkins vs. Louisiana Tech, 2005
Recorded 4 Sacks	5, Brandon Perkins vs. Louisiana Tech, 2005
Recorded 3 Sacks	3, Lonnie Phelps vs. Tennessee Tech, 2022
Had 5+ Pass Breakups	5, JaCorey Shepherd vs. Iowa State
Recorded 2+ Fumble Recoveries	2, Hayden Hatcher at Oklahoma, 2022
Returned a fumble for a TD	22, Cobee Bryant vs. BYU, 2023
Recorded fumble recovery and interception	Cobee Bryant vs. BYU, 2023

INDIVIDUAL SPECIAL TEAMS

INDIVIDUAL SPECIAL TEAMS	
Returned a Kickoff for a Touchdown	100, Kenny Logan Jr., vs. Iowa State, 2020
Punt Return for a Touchdown	82, Trevor Wilson vs. UCF, 2023
Blocked a Punt	Stephon Robinson Jr., vs. Nicholls, 2018
Blocked Punt Return for a TD	Dakota Lewis vs. FIU, 2007
Blocked a FG	Jereme Robinson vs. Tennessee Tech, 2022
Blocked FG Return for a TD	61, Cobee Bryant vs. Tennessee Tech, 2022
Blocked a PAT	Team, at Oklahoma, 2018
Returned a PAT for a Two-Point Conversion	Carl Nesmith vs. Texas, 2000
Executed a Fake Punt for a First Down	Ryan Schadler at West Virginia, 2018
Executed a Fake Field Goal	T.J. Millweard and Trent Smiley vs. TCU, 2014
Executed an onside kick	Tabor Allen vs. Arkansas, 2022
Made 5+ Field Goals	5, Bruce Kallmeyer vs. Wichita State, 1983
Made 4 Field Goals	4, Scott Webb vs. Kansas State, 2006
Made a Field Goal of 50+ Yards	50, Jacob Borcila, at Duke, 2021
Recorded a 70+ yard Punt	76, Kyle Thompson at Texas, 2018
Recorded a 60-69 yard Punt	60, Reis Vernon at Oklahoma, 2022



THE LAST TIME A KANSAS OPPONENT ...

т	F	Δ	м	
•	_	~		

IEAN	
Scored 80+ points	Never
Scored 70-79 points	70 at Oklahoma State, 2011
Scored 60-69 points	62 at Oklahoma, 2020
Scored 50-59 points	55 vs. Arkansas, 2022
Scored 40-49 points	40 at Texas, 2023
Rushed for 500+ yards	510 at Oklahoma, 2014
Rushed for 400-499 yards	426 vs. West Virginia, 2015
Rushed for 300-399 yards	336 at Texas, 2023
Rushed for 200-299 yards	218 at Oklahoma State, 2023
Passed for 500+ yards	548, at Texas Tech, 2016
Passed for 400-499 yards	403, at Oklahoma, 2022
Passed for 300-399 yards	336 at Oklahoma State, 2023
Rushed/Passed for 200+ yards	336 pass, 218 rush, at Oklahoma State, 2023
Had 600+ yards of total offense	661 at Texas, 2023
Had 500-599 yards of total offense	554 at Oklahoma State, 2023
Scored on first offensive play	vs. Texas, 2017 (49-yard reception)
Won on final offensive play	at TCU, 2021 (Kell 25 yd FG)
Lost on final defensive play	at Texas, 2021 (Casey 2 pt. Conversion)
Won in overtime	55-53, vs. Arkansas, 2022
Lost in overtime	55-42 at West Virginia, 2022
Recorded a safety	at Baylor, 2020 (sack)
Recorded two safeties	at Texas, 2001
Recorded two defensive touchdowns	TCU, 2020 (fumble ret., INT ret.)
Recorded two special teams touchdowns	at Kansas State, 2020 (two punt returns)
Zero punts in a game	at Texas, 2023
Zero sacks allowed in a game	at Cincinnati, 2023
Held KU to 0 yards rushing	-25 at TCU, 2017
Blocked multiple kicks in a game	at Texas, 2019 (blocked 2 FGs)
	vs. TCU, 2020 (Punt Return TD)
Scored a special teams & defensive TD	vs. TCU, 2020

INDIVIDUAL OFFENSE

Rushed for 300+ yards	427, Samaje Perine at Oklahoma, 2014
Rushed for 200+ yards	217, Jonathan Brooks at Texas, 2023
Two Players Rushed for 100+ yard	ls Jefferson (130), Dubinion (1112) vs. Arkansas, 2022
Three Players Rushed for 100+ yards	Howard (129), Smallwood (115), Shell (108) vs. West Virginia, 2015
Had a 90+ yard run from scrimma	ge 93, D'Onte Foreman at Texas, 2015
Had 40+ carries	51, D'Onta Foreman vs. Texas, 2016
Had 30-39 carries	33, Tahj Brooks vs. Texas Tech, 2023
Had 25-29 carries	29, Ollie Gordon at Oklahoma State, 2023
Rushed for 5+ TDs	5, Samaje Perine at Oklahoma, 2014
Rushed for 4 TDs	Gunnar Holmberg at Duke, 2021
Rushed for 3 TDs	3, Dillon Gabriel vs. Oklahoma, 2023
	Never
Passed for 400-499 yards	403, Dillon Gabriel at Oklahoma, 2022
Passed for 300-399 yards	336, Alan Bowman at Oklahoma State, 2023
Threw 5+ TDs	6, Casey Thompson at Texas, 2021
Threw 4 TDs	Brock Purdy, at Iowa State, 2021
Threw 3 TDs	JT Daniels at West Virginia, 2022
Had 50+ pass attempts	51, Kedon Slovis vs. BYU, 2023
Had 40-49 pass attempts	41, Alan Bowman at Oklahoma State, 2023
Had 30-39 pass attempts	35, Quinn Ewers at Texas, 2023
Had 30+ pass completions	Hunter Dekkers vs. Iowa State, 2022
Had 25-29 pass completions	28, Alan Bowman at Oklahoma State, 2023
Had completion percentage of 75	percent (Min. 20 pass attempts)
	76.0% Behren Morton vs. Texas Tech, 2023 (19-of-25)

Had completion percentage of 80 percent (Min. 20 pass attempts)

84.3% Baker Mayfield vs. Oklahoma (27-of-32)

	84.3%, Baker Mayfield vs. Oklanoma (27-of-32)
Had completion percentage of 90+ p	ercent (Min. 20 pass attempts)
95.	8%, Geno Smith at West Virginia 2012 (23-of-24)**
QB Rush for 100+ yards	130, KJ Jefferson vs. Arkansas, 2022
QB Rush for 100+ yards, pass for 200)+ yardsKJ Jefferson (130 rush, 287 pass) Arkansas,
2022	
Had 15+ catches	15, Dana Alexander vs. Missouri, 2009
Had 10-14 catches	10 Adonai Mitchell at Texas, 2023
Had Two Players with 10+ catches	Never*
Had 250+ yards receiving	300, Adarius Bowman vs. Oklahoma State, 2006

Had 200-249 yards receiving 206, Quentin Johnson, vs. TCU, 2022 Had 150-199 yards receiving 152 Bryce Ford-Wheaton at West Virginia, 2022 Had 100+ yards rushing and receiving

0. Gordon (68 r	rushing, 116 receiving) at Oklahoma State, 2023
Had a touchdown rushing and receiving	Ta'Zhawn Henry at Houston, 2022
2 Players with 100+ yards receiving	Ollie Gordon (116), Rashod Owens (112),
	at Oklahoma State, 2023
3 Players with 100+ yards receiving	Never*
Had 4+ TD receptions	4, Adarius Bowman vs. Oklahoma, 2006
Had 3 TD receptions	Xavier Worthy, at Texas, 2021
Had 2 TD receptions	Bryce Ford-Wheaton at West Virginia, 2022

INDIVIDUAL DEFENSE

Intercepted 3+ passes	3, Darcel McBath Texas Tech, 2008	
Intercepted 2 passes	Kolby Harvell-Peel at Oklahoma State, 2019	
Returned multiple interceptions for TDs	Never*	
Returned an interception for a TD	CJ Ceasar vs. TCU, 2020	
Interception Return for 100+ yards	Never*	
Recorded 15+ Tackles	15, Raaquan Davis at Baylor, 2016	
Recorded 10-14 Tackles	10, Beau Freyler at Iowa State, 2023	
Two Players with 10+ Tackles	12, Chris Paul JR. and 10, Dwight McGlothern	
	vs. Arkansas, 2022	
Recorded 5+ Sacks	Never*	
Recorded 4 Sacks	Never*	
Recorded 3 Sacks	35, Josaiah Steward at Coastal Carolina, 2021	
Forced 2 fumbles	K.J. Smith at Baylor, 2014	

INDIVIDUAL SPECIAL TEAMS

Returned a Kickoff for a Touchdown	Tristan Ebner at Baylor, 2020
Kickoff Return of 100 Yards	Tristan Ebner at Baylor, 2020
Two returns for TDs P	Phillip Brooks at Kansas State, 2020 (Punts)
Punt Return for a Touchdown	Derius Davis vs. TCU, 2020
Blocked a Punt	Alex Spillum, at Coastal Carolina, 2021
Blocked a Punt Return for a TD	Alex Spillum, at Coastal Carolina, 2021
Blocked a FG	Nick McCann vs. Texas Tech, 2019
Blocked FG Return for a TD	Deonte Roberts (64) vs. Rutgers, 2018
Blocked a PAT	Xavier Ross at Oklahoma State, 2023
Returned a PAT for a Two-Point Conversion	Keenan Garber vs. Kansas State, 2023
Made 5+ Field Goals	5, Jeff Jacke, at Missouri, 1992
Made 4+ Field Goals	Alex Hale, at Oklahoma State, 2023
Made a Field Goal of 50+ Yards	52, M. McCrane, at Kansas State, 2014
Recorded a 70+ yard Punt	73, Quinn Sharp, Oklahoma State, 2012
Recorded a 60-69 yard Punt	62, Matt Freem, at Nevada, 2023





KANSAS	RECORDS
FIRST DO	OWNS

31	vs. Arkansas	2022 Liberty Bowl
29	vs. Houston	2005 Fort Worth Bowl
28	vs. NC State	2003 Tangerine Bowl
26	vs. Minnesota	2008 Insight Bowl
24	vs. NC State	1973 Liberty Bowl
21	vs. Rice	1961 Bluebonnet Bowl
	vs. UCLA	1995 Aloha Bowl
19	vs. Pittsburg	1975 Sun Bowl
	vs. Virginia Tech	2008 Orange Bowl
18	vs. BYU	1992 Aloha Bowll

RUSHING ATTEMPTS

козпіі	NG ALIEMPIS	
67	vs. Pittsburgh	1975 Sun Bowl
66	vs. Rice	1961 Bluebonnet Bowl
59	vs. Penn State	1969 Orange Bowl
49	vs. BYU	1992 Aloha Bowl
43	vs. UCLA	1995 Aloha Bowl
40	vs. NC State	2003 Tangerine Bowl
	vs. Mississippi State	1981 Hall of Fame Bowl
39	vs. Houston	2005 Fort Worth Bowl
36	vs. Virginia Tech	2008 Orange Bowl
34	vs. Arkansas	2022 Liberty Bowl

RUSHING YARDS

342	vs. Pittsburgh	1975 Sun Bowl
293	vs. Rice	1961 Bluebonnet Bowl
277	vs. UCLA	1995 Aloha Bowl
220	vs. NC State	2003 Tangerine Bowl
198	vs. Houston	2005 Fort Worth Bowl
172	vs. BYU	1992 Aloha Bowl
130	vs. NC State	1973 Liberty Bowl
106	vs. Mississippi State	1981 Hall of Fame Bowl
101	vs. Minnesota	2008 Insight Bowl
95	vs. Virginia Tech	2008 Orange Bowl

PASS ATTEMPTS

56	vs. Arkansas	2022 Liberty Bowl
42	vs. NC State	2003 Tangerine Bowl
38	vs. NC State	1973 Liberty Bowl
	vs. Virginia Tech	2008 Orange Bowl
36	vs. Minnesota	2008 Insight Bowl
32	vs. Houston	2005 Fort Worth Bowl
31	vs. Mississippi State	1981 Hall of Fame Bowl
28	vs. UCLA	1995 Aloha Bowl
19	vs. Georgia Tech	1948 Orange Bowl
18	vs. Penn State	1969 Orange Bowl

PASS COMPLETIONS

37	vs. Arkansas	2022 Liberty Bowl
28	vs. Minnesota	2008 Insight Bowl
24	vs. NC State	1973 Liberty Bowl

21	vs. Virginia Tech	2008 Orange Bowl
	vs. Houston	2005 Fort Worth Bowl
20	vs. NC State	2003 Tangerine Bowl
19	vs. UCLA	1995 Aloha Bowl
15	vs. Mississippi State	1981 Hall of Fame Bowl
12	vs. BYU	1992 Aloha Bowl
10	vs. Georgia Tech	1948 Orange Bowl

PASS YARDS

544	vs. Arkansas	2022 Liberty Bowl
345	vs. Minnesota	2008 Insight Bowl
340	vs. Houston	2005 Fort Worth Bowl
292	vs. UCLA	1995 Aloha Bowl
249	vs. Virginia Tech	2008 Orange Bowl
243	vs. NC State	2003 Tangerine Bowl
218	vs. NC State	1973 Liberty Bowl
200	vs. BYU	1992 Aloha Bowl
171	vs. Mississippi State	1981 Hall of Fame Bowl
165	vs. Penn State	1969 Orange Bowl

TOUCHDOWN PASSES

5	vs. Arkansas	2022 Liberty Bowl
	vs. Minnesota	2008 Insight Bowl

TOTAL OFFENSE PLAYS

91 (67 rush, 14 pass)	

TOTAL OFFENSE YARDS

603	vs. Arkansas	2022 Liberty Bowl
548	vs. UCLA	1995 Aloha Bowl
538	vs. Houston	2005 Fort Worth Bowl
446	vs. Houston	2008 Insight Bowl
344	vs. Virginia Tech	2008 Orange Bowl

TOUCHDOWNS

1	7 vs. UCLA	1995 Aloha Bow
-		

POINTS SCORED

55	vs. Arkansas	2022 Liberty Bowl
51	vs. UCLA	1995 Aloha Bowl
42	vs. Minnesota	2008 Insight Bowl
	vs. Houston	2005 Fort Worth Bowl
33	vs. Rice	1961 Bluebonnet Bowl

COMBINED POINTS

108	vs. Arkansas	2022 Liberty Bowl
82	vs. NC State	2003 Tangerine Bowl
81	vs. UCLA	1995 Aloha Bowl
63	vs. Minnesota	2008 Insight Bowl
55	vs. Houston	2005 Fort Worth Bowl

FEWEST POINTS ALLOWED

vs. Rice	1961 Bluebonnet E

10	vs. Mississippi State	1981 Hall of Fame Bowl
13	vs. Houston	2005 Fort Worth Bowl
15	vs. Penn State	1969 Orange Bowl
20	vs. Georgia Teceh	1948 Orange Bowl
	vs. BYU	1992 Aloha Bowl

INTERCEPTIONS

3	vs. Virginia Tech	2008 Orange Bowl
3	vs. Houston	2005 Fort Worth Bowl

OPPONENT RECORDSFIRST DOWNS

34	NC State	2003 Tangerine Bowl
29	Arkansas	2022 Liberty Bowl
21	UCLA	1995 Aloha Bowl
20	Virginia Tech	2008 Orange Bowl
	Minnesota	2008 Insight Bowl
19	BYU	1992 Aloha Bowl
17	Penn State	1969 Orange Bowl
	NC State	1973 Liberty Bowl
16	Pittsburgh	1975 Sun Bowl
15	Houston	2005 Fort Worth Bowl

FEWEST FIRST DOWNS

9	Georgia Tech	1948 Orange Bowl
11	Rice	1961 Bluebonnet Bowl
12	Mississippi State	1981 Hall of Fame Bowl
15	Houston	2005 Fort Worth Bowl
16	Pittsburgh	1975 Sun Bowl
17	Penn State	1969 Orange Bowl
	NC State	1973 Liberty Bowl
19	BYU	1992 Aloha Bowl
20	Virginia Tech	2008 Orange Bowl
	Minnesota	2008 Insight Rowl

20	INC State	1973 Liberty DOWI
55	Penn State	1969 Orange Bowl
53	Pittsburgh	1975 Sun Bowl
	Mississippi State	1981 Hall of Fame Bowl
52	Arkansas	2022 Liberty Bowl
45	UCLA	1995 Aloha Bowl
42	Virginia Tech	2008 Orange Bowl
38	Minnesota	2008 Insight Bowl
32	BYU	1992 Aloha Bowl
27	Rice	1961 Bluebonnet Bowl

RUSHING YARDS

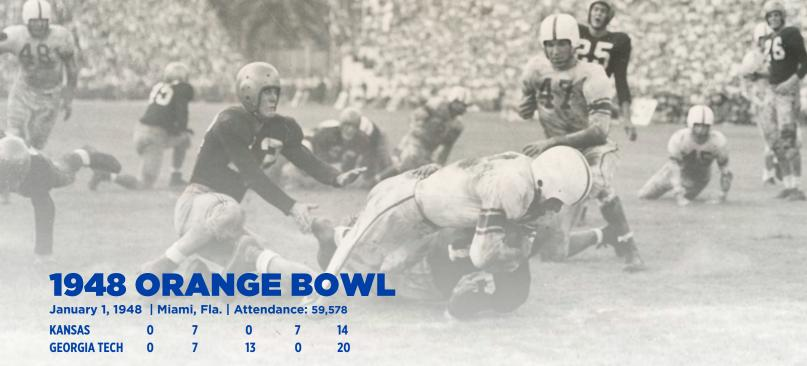
394	Arkansas	2022 Liberty Bowl
372	Pittsburgh	1975 Sun Bowl
286	UCLA	1995 Aloha Bowl
250	Mississippi State	1981 Hall of Fame Bowl
207	Penn State	1969 Orange Bowl



188	NC State	1973 Liberty Bowl	KANSAS INDIVIDUAL RECORDS	RECEIVING YARDS
172 142	NC State BYU	2003 Tangerine Bowl 1992 Aloha Bowl	RUSHING ATTEMPTS 24 Nolan Cromwell vs. Pittsburgh (1975 Sun Bowl)	201 Dezmon Briscoe vs. Minnesota (2008 Insight Bowl) 167 Luke Grimm vs. Arkansas (2022 Liberty Bowl)
144	D10	1932 Alona Dowi	20 Garfield Taylor vs. Missisippi State (1981 HOF Bowl)	142 Rodney Harris vs. BYU (1992 Aloha Bowl)
FEWES	T RUSHING YARDS		18 Ken Coleman vs. Rice (1961 Bluebonnet Bowl)	119 Lawrence Arnold vs. Arkansas (2022 Liberty Bowl)
30 58	Houston	2005 Fort Worth Bowl	Maurice Douglas vs. BYU (1992 Aloha Bowl)	116 Isaac Byrd vs. UCLA (1995 Aloha Bowl)
58	Rice	1961 Bluebonnet Bowl	John Riggins vs. Penn State (1969 Orange Bowl)	113 Kerry Meier vs. Minnesota (2008 Insight Bowl)
75	Georgia Tech	1948 Orange Bowl	17 Bill Whittemore vs. NC State (2003 Tangerine Bowl) 16 Jake Sharp vs. Minnesota (2008 Insight Bowl)	109 Brandon Rideau vs. NC State (2003 Tangerine Bowl)
80 135	Minnesota Virginia Tech	2008 Insight Bowl 2008 Orange Bowl	16 Jake Sharp vs. Minnesota (2008 Insight Bowl) Jon Cornish vs. Houston (2005 Fort Worth Bowl)	101 Dexton Fields vs. Virginia Tech (2008 Orange Bowl) 86 Charles Gordon vs. Houston (2005 Fort Worth Bowl)
133	virginia recii	2000 Oralige Bowl	15 Brandon McAnderson vs. Virginia Tech (2008 Orange Bowl)	80 Mason Fairchild vs. Arkansas (2022 Liberty Bowl)
PASS A	TTEMPTS		15 Blandon Territocison vs. Vilginia Tech (2000 orange 2011)	33.7 maista (2022 Elberty Borry
46	NC State	2003 Tangerine Bowl	RUSHING YARDS	TOTAL OFFENSE YARDS
44	Houston	2005 Fort Worth Bowl	118 Laverne Smith vs. Pittsburgh (1975 Sun Bowl)	565 Jalon Daniels vs. Arkansas (2022 Liberty Bowl)
38 35	UCLA	1995 Aloha Bowl	107 June Henley vs. UCLA (1995 Aloha Bowl)	351 Todd Reesing vs. Minnesota (2008 Insight Bowl)
35	Minnesota	2008 Insight Bowl	Ken Coleman vs. Rice (1961 Bluebonnet Bowl)	PUNTS (POST 10CO)
31	BYU Vicalia Tarah	1992 Aloha Bowl	105 Robert Miller vs. NC State (1973 Liberty Bowl)	PUNTS (POST 1960)
29	Virginia Tech Arkansas	2008 Orange Bowl 2022 Liberty Bowl	101 Jon Cornish vs. Houston (2005 Fort Worth Bowl) 99 Nolan Cromwell vs. Pittsburgh (1975 Sun Bowl)	9 Bucky Scribner vs. Mississippi State (1981 Hall of Fame Bowl) 8 Dan Eichloff vs. BYU (1992 Aloha Bowl)
23	Penn State	1969 Orange Bowl	87 Clark Green vs. NC State (2003 Tangerine Bowl)	Billy Bell vs. Penn State (1969 Orange Bowl)
20	Rice	1961 Bluebonnet Bowl	84 Bill Whittemore vs. NC State (2003 Tangerine Bowl)	7 Justin Laird vs. Houston (2005 Fort Worth Bowl)
19	Georgia Tech	1948 Orange Bowl	78 Eric Vann vs. UCLA (1995 Aloha Bowl)	5 Kyle Tucker vs. Virginia Tech (2008 Orange Bowl)
			75 Brandon McAnderson vs. Virginia Tech (2008 Orange Bowl)	4 Mark Harris vs. NC State (1973 Liberty Bowl)
PASS C	OMPLETIONS			Alonso Rojas vs. Minnesota (2008 Insight Bowl)
38	NC State	2003 Tangerine Bowl	LONGEST RUN	Grayden Addison vs. Arkansas (2022 Liberty Bowl)
20	Minnesota	2008 Insight Bowl	67 Eric Vann vs. UCLA (1995 Aloha Bowl)	3 Curtis Angel vs. NC State (1973 Liberty Bowl)
	Houston	2005 Fort Worth Bowl		
19	Arkansas	2022 Liberty Bowl	PASS ATTEMPTS	PUNTING YARDS
15	UCLA	1995 Aloha Bowl	55 Jalon Daniels vs. Arkansas (2022 Liberty Bowl) 41 Bill Whittemore vs. North Carolina State (2003 Tangerine Bowl)	407 Bucky Scribner vs. Mississippi State (1981 Hall of Fame Bowl)
14	BYU Virginia Tech	1991 Aloha Bowl 2008 Orange Bowl	41 Bill Whittemore vs. North Carolina State (2003 Tangerine Bowl) 37 Todd Reesing vs. Virginia Tech (2008 Orange Bowl)	386 Dan Eichloff vs. BYU (1992 Aloha Bowl) 314 Justin Laird vs. Houston (2005 Fort Worth Bowl)
12	Penn State	1969 Orange Bowl	35 Todd Reesing vs. Virginia Tech (2008 Orange Bowl) 35 Todd Reesing vs. Minnesota (2008 Insight Bowl)	250 Kyle Tucker vs. Virginia Tech (2008 Orange Bowl)
12 11	Rice	1961 Bluebonnet Bowl	29 Jason Swanson vs. Houston (2005 Fort Worth Bowl)	190 Alonso Rojas vs. Minnesota (2008 Insight Bowl)
"	Georgia tech	1948 Orange Bowl	29 Jason Swanson vs. Houston (2005 Fort Worth Bowl) 27 Mark Williams vs. UCLA (1995 Aloha Bowl)	130 Alonso Rojas vs. Piliniesota (2000 hisight bowl)
	000.310.100		23 Chip Hilleary vs. BYU (1992 Aloha Bowl)	PUNTING AVERAGE
INTERC	EPTIONS THROWN		22 Steve Smith vs. Mississippi State (1981 HOF Bowl) 17 Bobby Douglass vs. Penn State (1969 Orange Bowl)	50.0 Kyle Tucker vs. Virginia Tech (2008 Orange Bowl)
3	Virginia Tech	2008 Orange Bowl		48.3 Dan Eichloff vs. BYU (1992 Aloha Bowl)
3	Houston	2005 Fort Worth Bowl	17 David Jaynes vs. NC State (1973 Liberty Bowl)	48.0 Jalon Daniels vs. Arkansas (2022 Liberty Bowl)
				48.0 Darrin Simmons vs. UCLA (1995 Aloha Bowl)
	IG YARDS		PASS COMPLETIONS	47.5 Alonso Rojas vs. Minnesota (2008 Insight Bowl)
481	NC State	2003 Tangerine Bowl	37 Jalon Daniels vs. Arkansas (2022 Liberty Bowl)	
287 262	Arkansas BYU	2022 Liberty Bowl	27 Todd Reesing vs. Minnesota (2008 Insight Bowl) 22 Chip Hilleary vs. BYU (1992 Aloha Bowl)	LONGEST PUNT
251	Minnesota	1992 Aloha Bowl 2008 Insight Bowl	22 Chip Hilleary vs. BYU (1992 Aloha Bowl) 20 Todd Reesing vs. Virginia Tech (2008 Orange Bowl)	63 Bucky Scribner vs. Mississippi State (1981 Hall of Fame Bowl)
214	Houston	2005 Fort Worth Bowl	Kevin Kolb vs. Houston (2005 Fort Worth Bowl)	INTERCEPTIONS
171	Virginia Tech	2003 Fort Worth Bowl	Bill Whittemore vs. NC State (2003 Tangerine Bowl)	2 Theo Baines vs. Houston (2005 Fort Worth Bowl)
163	Rice	1961 Bluebonnet Bowl	18 Mark Williams vs. UCLA (1995 Aloha Bowl)	1 Multiple
154	Penn State	1969 Orange Bowl	18 Mark Williams vs. UCLA (1995 Aloha Bowl) 9 Bobby Douglass vs. Penn State (1969 Orange Bowl)	· · · · · · · · · · · · · · · · · · ·
			David Jaynes vs. NC State (1973 Liberty Bowl)	INTERCEPTION RETURN
FEWES	T PASSING YARDS		8 Steve Smith vs. Mississippi State (1981 HOF Bowl)	60 Aqib Talib vs. Virginia Tech (2008 Orange Bowl)
51 60	Mississippi State	1981 Hall of Fame Bowl		
	Pittsburgh	1975 Sun Bowl	PASSING YARDS	PUNT RETURNS
86	NC State	1973 Liberty Bowl	544 Jalon Daniels vs. Arkansas (2022 Liberty Bowl)	4 Charles Gordon vs. Houston (2005 Fort Worth Bowl)
129	Georgia Tech	1948 Orange Bowl	313 Todd Reesing vs. Minnesota (2008 Insight Bowl)	3 Dan Wagoner vs. Mississippi State (1981 Hall of Fame Bowl)
136	UCLA	1995 Aloha Bowl	307 Jason Swanson vs. Houston (2005 Fort Worth Bowl) 288 Mark Williams vs. UCLA (1995 Aloha Bowl)	2 Multiple
TOLICH	DOWN PASSES		288 Mark Williams Vs. UCLA (1995 Alona Bowl) 243 Bill Whittemore vs. NC State (2003 Tangerine Bowl)	PUNT RETURN YARDS (POST 1960)
5	NC State	2003 Tangerine Bowl	227 Todd Reesing vs. Virginia Tech (2008 Orange Bowl)	85 Brian Murphy vs. Houston (2005 Fort Worth Bowl)
ž			165 Bobby Douglass vs. Penn State (1969 Orange Bowl)	47 Ashaundai Smith vs. UCLA (1995 Aloha Bowl)
TOTAL	OFFENSE PLAYS		126 Chip Hilleary vs. BYU (1992 Aloha Bowl)	45 Donnie Shanklin vs. Penn State (1969 Orange Bowl)
83	UCLA	1995 Aloha Bowl	110 Mike Frederick vs. Mississippi State (1981 HOF Bowl)	17 Aqib Talib vs. Virginia Tech (2008 Orange Bowl)
				15 Daymond Patterson vs. Minnesota (2008 Insight Bowl)
	OFFENSE YARDS		TOUCHDOWN PASSES	
681	Arkansas	2022 Liberty Bowl	5 Jalon Daniels vs. Arkansas (2022 Liberty Bowl)	LONGEST PUNT RETURN
653	NC State	2003 Tangerine Bowl	4 Todd Reesing vs. Minnesota (2008 Insight Bowl)	85 Brian Murph vs. Houston (2005 Fort Worth Bowl)
432 422	Pittsburgh UCLA	1975 Sun Bowl	Jason Swanson vs. Houston (2005 Fort Worth Bowl) 3 Mark Williams vs. UCLA (1995 Aloha Bowl)	LONGEST VICKOEF DETUDN
404	BYU	1995 Aloha Bowl 1992 Aloha Bowl	3 Mark Williams vs. UCLA (1995 Aloha Bowl) 2 Bill Whittemore vs. NC State (2003 Tangerine Bowl)	LONGEST KICKOFF RETURN 54 Maurice Douglas vs. BYU (1992 Aloha Bowl)
361	Penn State	1969 Orange Bowl	Z Bill Willterliole Vs. IVC State (2003 Tallgerlile BOWL)	34 Pidurice Douglas Vs. BTO (1992 Alorid BOWI)
331	Minnesota	2008 Insight Bowl	CONSECUTIVE PASSES COMPLETED	FIELD GOALS
306	Virginia Tech	2008 Orange Bowl	14 Todd Reesing vs. Minnesota (2008 Insight Bowl)	2 Dan Eichloff vs. BYU (1992 Aloha Bowl)
		2000 0.490 20	101 minessed (2000 morgin 2011)	1 Multiple
FEWES	T TOTAL OFFENSE YARDS		LONGEST PASS	
204	Georgia Tech	1948 Orange Bowl	77 Mark Williams to Isaac Byrd vs. UCLA (1995 Aloha Bowl)	LONGEST TOUCHDOWN RUSH
221	Rice	1961 Bluebonnet Bowl		67 Eric Vann vs. UCLA (1995 Aloha Bowl)
244	Houston	2005 Fort Worth Bowl	RECEPTIONS	
274	NC State	1973 Liberty Bowl	14 Dezmon Briscoe vs. Minnesota (2008 Insight Bowl)	LONGEST TOUCHDOWN PASS
301	Mississippi State	1981 Hall of Fame Bowl	10 Luke Grimm vs. Arkansas (2022 Liberty Bowl)	77 Isaac Byrd vs. UCLA (1995 Aloha Bowl)
TOUCH	DOWNS		Kerry Meier vs. Minnesota (2008 Insight Bowl) 9 Brandon Rideau vs. NC State (2003 Tangerine Bowl)	LONGEST FIELD GOAL
8		2003 Tangerine Bowl	9 Brandon Rideau vs. NC State (2003 Tangerine Bowl) 8 Lawrence Arnold vs. Arkansas (2022 Liberty Bowl)	LONGEST FIELD GOAL 48 Dan Eichloff vs. BYU (1992 Aloha Bowl)
υ 	NC State	ZOOS TATIGETINE BOWL	Bruce Adams vs. NC State (2003 Tangerine Bowl)	48 Dan Eichloff vs. BYU (1992 Aloha Bowl)
POINTS	SCORED		7 Dexton Fields vs. Virginia Tech (2008 Orange Bowl)	MOST POINTS SCORED
56	NC State	2003 Tangerine Bowl	Garfield Taylor vs. Mississippi State (1981 HOF Bowl)	18 Dezmon Briscoe vs. Minnesota (2008 Insight Bowl)
55	Arkansas	2022 Liberty Bowl	5 John Mosier vs. Penn State (1969 Orange Bowl)	Section States 13.1 mm (South (2000 marght blown)
33	Pittsburgh	1975 Sun Bowl	2 2	
31	NC State	1973 Liberty Bowl		
30	UCLA	1995 Aloha Bowl		









SCORING S	SUMMARY	GTU-KU
GTU Pa	tton 24 pass from Still (Bowen kick), 9:53 – 2	7-0
KAN Ev	ans 12 run (Fambrough kick), 6:30 – 2	7-7
GTU Qu	ieen 16 pass from Still (Bowen kick), 9:08 – 3	14-7
GTU Pa	tton 4 pass from Still (kick failed), 1:20 – 3	20-7
KAN Ev	ans 12 pass from Hogan (Fambrough kick), 6:55 – 4	20-14

STATISTICS	KU	GT
First Downs	14	9
Rushing Yards	77	75
Passing Yards	158	129
Passes (Att-Comp)	19-10	19-11
Had Intercepted	1	0
Punts & Average	7-34	9-40
Fumbles Lost	1	1
Yards Penalized	37	70

MIAMI - Their hopes blasted by a heartbreaking last-minute fumble by Quarterback Lynne McNutt, the Kansas Jayhawkers bowed to the Georgia Tech Yellow Jackets 14 to 20 in a spectacular grid battle in Miami's Orange Bowl this afternoon.

Faced with a 6-point deficit, Kansas recovered a fumble on the Tech 44 and moved to the 23-yard line where McNutt pitched to Otto Schnellbacher who raced down the sideline for what looked like a touchdown. The officials ruled the Jayhawker end stepped out of bounds on the 10, however, and All-America Ray Evans plunged to the two. The fateful fumble occurred on the next play with a minute and 10

seconds to go and Tech stalled until the final gun.

First Quarter

Georgia Tech won the toss and elected to receive. Matthews took Evans' kickoff on the goal line and returned to the 21. Tech lost 9 yards in two plays and Williams' partially blocked punt was taken by Evans on the 45 and returned to the 40. Kansas lost three yards in three tries and Pattee was thrown on the 40 yard-line trying to run on a fourth down bad pass from center.

Tech chalked up a first down in two running plays and an 8-yard pass. Still to Castleberry, on the Kansas 37, Kansas held and Bowen punted into the end zone. Pattee skirted right end for four yards and Evans picked up a first down on the 36 with a 12-yard plunge thru center. Kansas lost two yards on a running play and two passes and Pattee punted out 40 yards to Petit on the Tech 26 from where the ball was returned to the 35. Three plays failed to produce a first down and Williams booted a 58-yard punt out of bounds on the Kansas 4 yard line. The Jayhawkers picked up four yards and Scott punted out to Petit who was nailed on the Kansas 47. Tech picked up a first down, but K.U. stiffened as the first quarter ended.

Second Quarter

Kansas smeared Mathews for a 10 yard loss and Williams punted to the Kansas 6. Bertuzzi and Evans drove to the 15 and Pattee punted 40 yards to the Tech 45. Tech lost three yards and Williams punted to Evans who returned to the 12. Kansas was penalized to the one-half yard line. Patee punted to Mathews who returned to the Kansas 26. After a futile line plunge and an incomplete pass, Still rifled to Patton for the first touchdown of the game. Bowen's try for extra point was good and Tech led 7 to 0.

French took the kickoff and raced it back 20 yards to the Kansas 35. Evans pitched to Schnellbacher for 18 yards. Griffith slashed a 12 yard path around left end for 12 yards. Evans skirted right end for five. Griffith tucked in 6 yards in two plunges and Hogan rifled 17 yards to French. Taking a handoff from Hogan, all-American Evans ripped the center of the Tech line for 13 yards and a Kansas touchdown. Fambrough's try for extra point was good, knotting the score at 7 all. Petit took Evans kickoff and returned to the 12. Checked for a 3-yard gain, Williams botted to Scott who returned to the Tech 45. Kansas gained 1 yard in 3 tries and Pattee kicked out on the Tech 20. Tech lost two yards and Still punted out on the Kansas 46. Evans faded to pass and lost 11 yards. A Hogan to Schnellbacher pass was incomplete, and Schmidt caught a pitch from Evans out of bounds, but got a first down on the Tech 43 on an interference penalty. Griffith and Evans plunged for 16 yards in three plays as the half ended. Score, Kansas 7, Georgia Tech 7.

Third Quarter

McCoy returned Evans kickoff to the Tech 15. Sparked by Still's perfect pitches, Tech moved to the Kansas 15 where Still rifled to Queen who went over for the second touchdown. Bowen's try for extra point was good and Tech went out in front 14 to 7. Evans took Jordan's long kickoff boot in the end zone and returned to the Kansas 20. Kansas was held for two yards and Pattee booted out to Mathews who stopped at the Tech 40. Bowen and McCoy ran for 9 yards and Still pitched a long pass to Jordan who went over the goal line, but the gain was nullified by in off sides penalty.

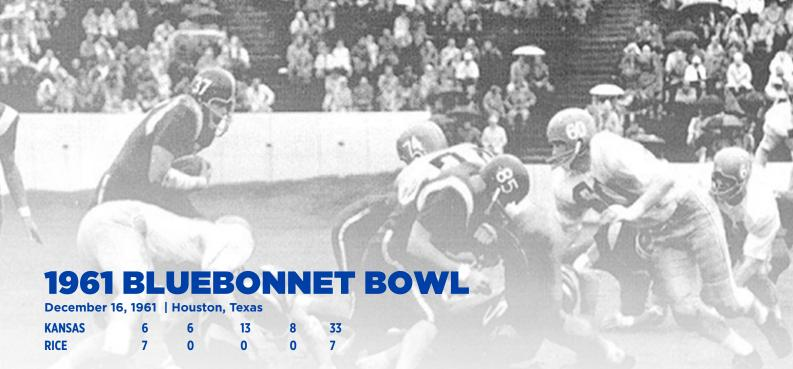
Williams punted out on the Kansas 21. Evans hit center for 4 but Scott's pass was intercepted by Smith on the K.U. 35. On 5 running plays and a 12-yard toss from Still to Broadnax, Tech moved to the Kansas 4 where Still passed to Patton who outran Schnellbacher for the third marker. Bowen's try for the extra point was wide. Griffith caught Jordan's kickoff and ran back to the 20. Evans failed on two pass attempts to Schnellbacher and McNutt and then heaved a 34-yard toss to End Bryan Sperry who made a great catch the closely guarded. Score Georgia Tech 20, Kansas 7.

Fourth Quarter

Kansas gained a yard and Scott punted into the end zone. Tech got and automatic first down on a holding penalty, but failed to gain and Williams punted to Hogan on the Kansas 44. Scott smashed center for 3 yards, Hogan passed to Sperry for seven yards. Pattee gained ten yards and Hogan passed to Pattee for 8. Kansas picked up five yards and Hogan rifled a pass to Sperry who was thrown on the Tech 12. Scott dropped a backward pass for a 6-yard loss. Tech was penalized five yards and All-America Ray Evans took a 13-yard pass from Hogan for a touchdown. Bowen hit center for 2. Queen broke loose but fumbled and K.U. recovered on Tech 42. French and Evans made five to the 42 after a delay penalty on Kansas. McNutt passed to Schnellbacher who was ruled out on Tech 10. Evans hit center for 8. The Yellow Jackets were penalized to the one. McNutt fumbled and Tech recovered on the two. Georgia Tech froze the ball the remaining minute with the quarterback holding the ball.

The bowl spectacle got under way at 2 p.m. when bands from the University of Kansas, Miami and other surrounding communities massed on the playing field to play the national anthem. Under a clear sky with temperatures in the upper 70's, the 60,000 fans packed into the huge bowl let out a great cheer as the music ended and the game got underway.







SCORING SUMMARY	KAN-RICE
KAN Coleman 1 run (kick failed), 5:05 – 1	7-0
RICE Burrell 5 pass from Kerbow (Blume kick), 0:45 – 1	6-7
KAN Coleman 1 run (pass failed), 1:16 – 2	12-7
KAN McClinton 6 run (Barnes kick), 9:02 – 3	19-7
KAN McFarland 13 run (kick failed), 2:08 – 3	26-7
KAN McFarland 12 run (Boydston pass from Hadl), 7:40	- 4 33-7

49¢ +1¢ tax per copy

STATISTICS	KAN	RICE
First Downs	21	11
Rushes & Yards	66-293	27-58
Passing Yards	64	163
Passes (Att-Comp)	10-7	20-11
Had Intercepted	2	0
Punts & Average	3-37	6-31
Fumbles Lost	0	3
Yards Penalized	15	0

KANSAS

Rushing: Hadl 8-25, McFarland 12-60, McClinton 13-37, Coleman 18-107, Jarrett 5-23, Baughman 5-16, Wilson 4-20, Leiker 1-5 Passing: Hadl 10-7-2, 64

Receiving: Leiker 2-21, McFarland 1-14, McClinton 1-15, Boydston 1-5, Wilson 1-9, Deer 1-0

RICE

Rushing: Blume 6-26 Passing: Kerbow 16-10-0, 156 **HOUSTON -** Kansas ran Rice University ragged with double reverses and the power of Ken Coleman Saturday as the Jayhawks crushed the favored Owls 33-7 in the third annual Bluebonnet Bowl football game.

Coleman, a 201 pound sophomore, scored twice while grinding out 107 yards in 18 carries. Roger McFarland got two more on neatly executed double reverses. John Hadl, who Friday denied charges he had signed a pro contract, directed all five Kansas scoring drives and. set up one of Coleman's touchdowns: with a 41 yard scamper on a faked fourth down punt.

Immediately after the game, a scout for the San Diego Chargers of the American Football League met Hadl under the south goalpost and signed the Kansas star to a 1962 contract

Rice took a brief 7-0 lead with 6 yard drive late in the first period, but Hadl's beautiful run fed the Kansas comeback and the Owls made only one other serious threat.

A light rain that fell throughout the nationally televised game cut attendance at the 70,000-seat Rice Stadium to 52,000. Bluebonnet officials, however, said that 61,000 tickets had been sold.

Rice had been favored by 3 points to score its fifth victory in seven postseason bowl games. Kansas was making its first bowl appearance since losing to Georgia Tech 14-20 in the 1948 Orange Bowl.

Coleman was voted the game's most outstanding back. Elvin Basham, chunky Kansas guard was the outstanding lineman.

Rice's touchdown came on a five-yard pass from Randy Kerbow to Johnny Burrell.

The Kansas scoring drives covered 59, 65, 50, 36 and 69 yards. After Coleman had scored the first two touchdowns, Curtis McClinton ran the Jayhawk lead to 19-7 by carrying over from the four.

McFarland's touchdown runs caught Rice flatfooted and covered 9 and 12 yards each. Hadl, who completed seven of 10 passes for 64 yards, started the first Kansas drive with a 14 yard pass to McFarland. Coleman then took over and moved 32 yards to the Rice four in four carries.

Gary Poage started Rice toward its only score with a 21 yard run to the Kansas 48. Kerbow passed 11 yards to Burrell and Butch Blume put the Owls within striking distance with an: 18-yard run to the 12. Blume also kicked the extra point.

Hadl's 41-yard run carried to the Rice 19 midway in the second period. On the next play Coleman ran over three Rice defenders while powering 18 yards to the one. He plunged over on the next play. In the last 28 seconds of the half, Kerbow completed three passes that moved Rice 61 yards. Bob Wayt caught a 35-yarder at the Kansas five as the halftime gun sounded.

Coleman and McFarland accounted for all but McClinton's four yard touchdown run on the 50-yard drive.

Late in the period, Fred Eisman recovered a Rice fumble at the Owl 36 and McFarland got his first double reverse six-pointer 11 plays later. A 13-yard pass from Hadl to Tony Leiker moved it to the 14, the only pass of the drive.

Kansas stayed on the ground all the way on its final drive, with Coleman contributing 21 of the 69 yards in four carries.

Kansas quarterback John Hadl on his memory of the 1961 bowl game:

"On a fourth down, I faked a punt and ran (41 yards to the Rice 19-yardline) right before the half. That turned the momentum around and we were able to beat them. After the game I signed my contract with the San Diego Chargers under the goalpost." Kansas quarterback John

Hadl on his favorite moments of the 1961 bowl game:

"After the game I signed my contract with the San Diego Chargers under the goalpost, so I remember that. What was funny was that Curtis McClinton signed his too (with the Dallas Texans – now the Kansas City Chiefs). He had a bonus check with him coming off the field, and he accidentally stuck the check in the locker next to his, thinking it was his locker. He went crazy looking for that check. I think it was 10 grand at the time. I remember that clearly because everybody in the locker room was looking for that check."







SCORIN	IG SUMMARY	KAN-PSU
KAN	Reeves 2 run (Bell kick), 3:05 - 1	7-0
PSU	Pitman 13 run (Garthwaite kick), 11:08 – 2	7-7
KAN	John Riggins 1 run (Bell kick), 12:38 – 4	14-7
PSU	Burkhart 3 run (Campbell run), 0:15 – 4	14-15

JANUARY FIRST . MIAMI, FLORIDA

STATISTICS	KU	GT
First Downs	14	9
Rushing Yards	77	75
Passing Yards	158	129
Passes (Att-Comp)	19-10	19-11
Had Intercepted	1	0
Punts & Average	7-34	9-40
Fumbles Lost	1	1
Yards Penalized	37	70

KANSAS

Rushing: Riggins 18-47, Shanklin 15-20, Reeves 3-7, Jackson 1-5, Jr. Riggins 2-5, Douglass 20-(-8)
Passing: Douglass 17-9-4, 165, Shanklin 1-0-0, 0
Receiving: Mosier 5-77, Shanklin 1-42, Jackson 1-19, McGowan 1-16, Jr. Riggins 1-11

PENN STATE

Rushing: Campbell 18-101 Passing: Burkhart 23-12-2, 154 Receiving: Kwalick 6-74 **MIAMI** - Penn State, getting life when Kansas had 12 men on the field during a two-point conversion attempt, converted the extra try into a 15-14 victory over KU in the 35th Orange Bowl football classic.

Kansas forced Penn State to punt with 2:04 left in the game. The Jayhawks needed to run out the clock to earn the victory. They couldn't do it. Twice 204-pound tackle Mike Reid threw KU quarterback Bobby Douglass for loses and, with fourth and 23, the Jays were forced to punt.

Kicker Billy Bell's punt was deflected by safety Neal Smith and rolled dead at the 50. Only 1:16 remained. Penn State wasted no time. Quarterback Chuck Burkhart lofted the ball high to halfback Bob Campbell who caught it in front of Tommy Anderson and rambled to the three before the KU safety could bring him down. Twice fullback Tom Cherry tried to rip up the middle, but was stopped successively by Dave Morgan and Pat Hutchens. Then Burkhart kept the ball, sweeping around left end for the touchdown that made it 14-13. Just 15 seconds were left. It was two-point conversion time and Burkhart swept to his right, flung the ball to Campbell and watched as Anderson and Dave Morgan batted the pass away for what looked like a thrilling climax to a KU victory.

Hardly a jubilant Kansas fan saw and official wave a red flag. The Jays had 12 men on the field and were charged with illegal procedure. It was like being handed a million dollars, then discovering it was counterfeit money. Seconds later, the two teams lined up again and Burkhart sent Campbell roaring to the end zone to give an Eastern team its first Orange Bowl victory in nine tries. It was a finish as one person said, that will go down in history and be debated for as long as they play football. It also dulled Kansas' finest defensive effort of the season. In the first half, the Jayhawks gave up twice as many first downs and twice as much total yardage as the Nittany Lions. But, in the clutch Kansas defenders had it.

Four Penn State errors kept the Jays alive while they tried to get something going offensively. Micky Doyle's interceptionthe only one of the year for the senior linebackerstopped an early PSU drive. Just minutes later, linebacker sidekick Emery Hicks covered a Don Abbey fumble at the KU 35. Both times, however, the Jayhawks couldn't get going. Finally, still in the first quarter another linebackerthis time Pat Hutchensswiped a Burkhart aerial and it led to a score. Gobbling up 45 yards in nine plays Mike Reeves bulled in from the two with 3:08 left until the second stanza. The Jays stayed on the ground in the drive. Fullback John Riggins ripped off the longest gain12 yards. Donnie Shanklin, the miniature 168-pound tailback who was the be named most valuable player in the game, produced two runs good for 15 yards. For Reeves, who alternated at fullback with John Riggins much of the year, it was ironically his only score of the season.

Unable to move early in the second quarter, Bell punted from the 12 and PSU started from the KU 47. Just six plays later, the Lions pushed over to knot the count at 7-7. Speedster halfback Charlie Pittman stormed up the middle for the last 13 practically untouched with 11:08 until halftime. A 42-yard pass from Douglass to Shanklin carried KU to the Penn State 35 on the next series of downs, but the drive petered out as Mike Reid and Steve Smear, the other tackle, dropped Douglass for a four-yard loss and Shanklin for a five-yard setback. After an exchange of punts Douglass passed from his own 12 intending the ball for Junior Riggins. Linebackers Dennis Onkotz deflected the pass into the arms of cornerback Mike Smith at the 35 and the 185-pound sophomore raced to the 11 before being bumped out of bounds. A Campbell run moved the ball to the nine and Doyle made another defensive gem. He hit fullback Cherry, forcing a fumble that end Vernon. Vanoy leaped on

For the Jayhawks, it was still no go, and the ball changed hands three times before Bob Garthwaite's 31-yard field goal attempt went far wide right on the last play of the half. Halftime in the stands and the press box, was spent discussing what happened to the predicted wild offensive show. Eastern writers grumbled that Penn State should have been far ahead. Midwestern writers whistled a sigh of relief. Penn State, no one would argue, looked like the better team. Those mistakes. That's what hurt the Nittany Lions. As the second half opened, the unbeaten Pennsylvanians set out to prove it. KU received the kickoff, but it took only three plays before Bell had to toe the ball again. Starting on its own 33, Penn State began to creep along. Two Burkhart passes, good for 40 yards to All-American Ted Kwalick and a 12-yarder to end Greg Edmonds, were the big gainers as the Lions streamcrolled to the Kansas five.

A touchdown appeared inevitable. The KU defense, maligned oft-times for giving up a lot of points, stood poised. What ensued was the finest hour for that underrated defense all season. Cherry, a 220-pound battering ram, rumbled to the two. On second down he was stopped at the one by Morgan. On third down, Cherry again toted and he was stopped at the half-yard line by middle guard Al Jakobeic and Vanoy. On fourth and goal, Hicks burst in to dump Pittman on the two as he tried to slice off left tackle. Apparently the gutsy goallist stand was all the dormant Kansas offense needed. Beginning at the two, the Jays strung up four straight first downs to their own 35.

Passes to George McGowan (16 yards) and wingback John Jackson (19 yards) penetrated to the P-State 31. A five-yard wingback reverse by Jackson went to the 26. Seconds later, Bell tried a 42-yard field goal after the drive fizzled. His kick fell far short. The quarter ended scoreless, but for the first time, the Jays knew they could move. Yet, early in the fourth quarter, it took the play that helped Shanklin earn the MVP honor to put the Jays on top 14-7.

With fourth and an inch or so to go at their own 14, the Lions punted. Shanklin fielded it on the KU 47, got a timely block from Hicks and skirted down the south sidelines, reversed his field, spun off a would-be tackler and finally was lassoed from behind by Pittman on the seven. Big John Riggins burst through the one and scored on the next play with 12:38 remaining. Bell's kick was good, but the Lions had plenty of time. The KU defense, however, stopped them at their own 36. After Steve Brezna's punt, KU began a march from its own 38. It resulted in what will be remembered as the second most discussed happening in a game full of happenings. Two Douglass passes to Mosier and a piling-on call helped moved the ball all the way to PSU's 14 before Shanklin leaped and skipped off tackle to the seven. It was third and three when Shanklin advanced the ball to the five to make it fourth and one.

A field goal would have given Kansas a 17-7 lead, but coach Pepper Rodgers, in an ultimate fateful decision, decided to go for the first down. John Riggins was stacked up at the line of scrimmage and Penn State took over. And again the Kansas defense forced to punt. With 6:25 left, the Jays managed a first down but also had to kick. Penn State had the ball with 3:32 yet to tick off. And, would you believe, again the Jays stopped the powerful Lion attack after three plays setting the stage for those climactic two minutes that will be discussed, rehashed and wept over for many moons. Campbell led the Lions in rushing with 104 yards in 18 carries while John Riggins paced KU with just 52 in 18 tries. Penn State finished 11-0 on the season and Kansas ends at 9-2. Before the game, the Lions were installed as a half point favorite. They didn't miss by much.









SCORI	NG SUMMARY	NCSU-KAN
NCSU	Fritz 2 run (Sewell kick), 4:09 - 1	7-0
KAN	Miller 12 pass from Jaynes (Love kick), 14:15 – 2	7-7
NCSU	FG Sewell 33, 4:54 – 2	10-7
KAN	FG Love 28, 0:37 – 2	10-10
NCSU	Fritz 8 run (Sewell kick), 9:20 – 3	17-10
NCSU	Young 12 run (Sewell kick), 4:50 – 4	24-10
NCSU	Henderson 31 INT return (Sewell kick), 4:03 – 4	31-10
KAN	KAN – Miller 12 run (Adams pass from Jaynes), 0:34 – 4	4 31-18

STATISTICS	KU	NCSU
First Downs	24	17
Rushes & Yards	31-130	56-188
Passing Yardage	218	86
Passes (Att-Comp)	38-24	14-7
Had Intercepted	2	1
Return Yardage	7	44
Punts & Average	2-37	1-38
Fumbles Lost	1	0
Penalties & Yards	4-37	3-35

Rushing: Miller 15-104, Williams 10-26, Jaynes 6-0

Passing: Jaynes 38-24-2, 218

Receiving: Adams 8-73, Edwards 4-38. Williams 4-31, Miller 4-19, Hosack 1-20, Saathoff 1-17, Ross 1-14, Smith 1-6

NC STATE

Rushing: Fritts 18-83 Passing: Shaw 8-5-1, 71 Receiving: Gargano 4-48 first downs and total offense.

But the Wolfpack won the game, 31-18, to make KU 1-3 in its post season bowl appearances. The only Kansas bowl win came in 1961, a 31-7 rout of Rice in the Bluebonnet Bowl.

In retrospect, it was probably Kansas' kicking game, or lack of it, which caused the most trouble Monday. Time and again poor kickoff coverage, mediocre punting and shaky kick receiving put the Jayhawks in bad field position. Kansas never once started a drive in State territory. The Jayhawks had to march 70 yards for a first quarter score, from their own 18 to State's 11 for a field goal and 74 yards for a last-gasp TD in the final period.

Although out-first downed 24-17 and out-offensed 348 yards to 274, the Pack needed to go only 52 yards for its first score, 19 for its second TD, and NCS got another when freshman defensive tackle Jim Henderson intercepted a Dave Jaynes pass and carried it 31 yards for the tally which made it 31-10.

Even though Kansas had impressive offensive statistics, the Jayhawks never really appeared that sharp. Fullback Robert Miller enjoyed the best game of his career in rushing for 104 yards. Jaynes threw 24 completions in 38 attempts for 218 yards and Bruce Adams had several spectacular catches among his eight receptions.

Yet there were a lot of dropped passes by Kansas players, too. Defensively, Kansas never surrendered a huge gainer but at the same time forced only one turnoverKurt Knoff's third quarter interception.

"I'd like to compliment North Carolina State," said KU coach Don Fambrough in the locker room. "They have a very fine football team and they deserved the win."

"They came back in the second half and controlled the ball. We were not sharp on offense. We were dropping balls and doing things you just can't do. Of course, they had a lot to do with that. We didn't get a fumble recovery and threw a couple of interceptions which hurt."

At halftime, the score was deadlocked at 10. State broke the ice when Adams, KU's deep man on punts, stumbled (Adams claimed and TV reruns showed he was tripped) while trying to field a punt. When he fell the ball hit his leg and the Pack took possession on KU's 19.

Adams came up fast signaling a fair catch, but tripped over a Carolinian and missed the ball. NC State safety Ralph Stringer plucked the loose ball and ran into the end zone, but officials the ball," Adams said. "I asked one official what was the rule about me tripping over someone. He said, 'I wasn't down there.' I tried to get an explanation from another official but he just turned an walked away."

Two plays later fullback Stan Fritts went in from the eight and State had a 17-10 lead.

Early in the final stanza, KU drove to the Wolfpack 23, but Mike Love, who had booted a 28-yard field goal in the second quarter, missed from 40 yards out and State followed with the drive that broke KU's back.

More than eight minutes of clock time was erased as the Pack went 80 yards in 17 plays. Only one play was a pass. Longest of the 16 runs was Charley Young's 12-yard TD dash at 4:50. Young's tally made it 24-10. Four KU plays later, Henderson snatched the pass which iced it.

"We are a better football team than the way we played tonight." Fambrough said. "But at the same time, that is in no way meant to take anything from North Carolina State. Tonight they were the better team."

State coach Lou Holtz, as one might expect, was ecstatic.


"We were tired of hearing things that belittled the Atlantic Coast Conference," he said. "I don't want to take anything away from Kansas, but I think we showed some folks that we do play good football in our league.

"We're not real fancy. We just try to run at people, and I feel we do a pretty good job of that. We wanted to do several things. We wanted to punish their receivers, not give the deep one, force Jaynes to go to his secondary receivers and keep him contained."

One thing Kansas maintained Monday night was its string of injuries. Linebacker Dean Baird and defensive tackle Fedro Dillon both left in the first quarter with knee wounds and each will require surgery. Those ailments brought to 14 the number of serious injuries which struck Kansas this season.

Also hurt Monday night were running back Delvin Williams who missed the last quarter with a back injury and tight end Ken Saathoff who took a blow to the head. Neither injury was believed serious, however.







SCORI	NG SUMMARY	PITT-KAN
PITT	Walker 60 run (Long kick), 2:11 – 1	7-0
PITT	Dorsett 8 run (kick failed), 14:42 – 2	13-0
PITT	Dorsett 2 run (run failed), 0:26 – 2	19-0
KAN	Smith 55 run (Swift kick), 4:32 – 3	19-7
PITT	Walker 2 run (Long kick), 12:49 – 4	26-7
KAN	Smith 17 run (kick failed), 6:11 – 4	26-13
PITT	Jones 7 pass from Haygood (Long kick), 3:15 – 4	33-13
KAN	Sharp 38 pass from McMichael (run failed), 2:02 – 4	33-19

STATISTICS	KAN	PITT
First Downs	19	16
Rushes & Yards	67-342	53-372
Passing Yardage	76	60
Passes (Att-Comp)	14-4	13-8
Had Intercepted	1	2
Return Yardage	3	4
Punts & Average	5-37	5-35
Fumbles Lost	2	0
Penalties & Yards	5-25	10-95

Rushing: Smith 16-118, Cromwell 24-99, Banks 13-64, Sharp 3-21, Wright 4-19, McMichael 1-8, Campfield 5-8, McCamy 1-5 Passing: McMichael 8-4-0, 76, Cromwell 6-0-1, 0 Receiving: Sharp 1-38, Fender 1-16, McCamy 1-14, Smith 1-8

PITTSBURGH

Rushing: Tony Dorsett 27-142, Elliott Walker 11-123, Robert Haygood

14-101

Passing: Haygood 13-8-1, 60

EL PASO - Pittsburgh gave Kansas a painful lesson in how to run the football here today and posted an impressive 33-19 victory over the Jayhawks before a capacity crowd of over 30,000the first sellout in the 41-year history of the game.

The Panthers beat down two early Jayhawk threats to surge to a 19-0 halftime lead on the running of quarterback Robert Haygood, fullback Elliott Walker and All-American tailback Tony Dorsett. And the Pitt defense seemed always equal to the challenge of the Kansas Wishbone offense when it counted

Kansas' hopes of victory were badly weakened by penalties, too many errors, and poor tackling and defensive lapses that often let Panther backs drive for added yardage after it appeared they had been stopped.

Haygood, Walked and Dorsett all rushed for well over 100 yards each and it wasn't until the second half that Kansas really got into contention following a costly slump following its early thrusts.

Walker and Dorsett each scored two touchdowns for Pitt, and Kansas running star Laverne Smith scored on runs of 56 and 15 yards in the second half in a gallant effort to spark a Jayhawk rally. The final KU score came on a 38-yard scoring pass from substitute quarterback Scott McMichael to reserve halfback Skip Sharp.

Kansas made too many costly errors in the first half, to let the game get beyond reach. Adjustments at the half projected the Jayhawks back in to the battle after intermission, but the Panthers had far too much momentum.

The Jayhawk offense was badly hindered by the lack of a productive passing attack. Quarterback Nolan Cromwell either overthrew or couldn't locate receivers, and the only type of aerial threat came when McMichael, the passer, replaced Cromwell, the runner, in the dying moments.

The McMichael-Sharp touchdown play came with 2:02 to go in the game.

It was KU's fourth loss in five bowl tries, the only victory coming in 1961 against Rice, 33-7, in the Bluebonnet Bowl in Houston.

Kansas went to the dressing room trailing 19-0 at the half following a close officiating call deep in Pitt territory, a long run by Walker, a short Pitt drive after KU interfered with a punt receiver and a Kansas fumble set up a Panther scoring punch just before intermission.

Kansas was plagued by penalties and ball-handling miscues., but Pitt also had penalty problems and might have led by a wider halftime margin but for infractions.

On its first possession following reception of the opening kickoff. Kansas scored on an 82-yard play that involved an option run by Cromwell and a pitch to Bill campfield who raced untouched into the end zone. But Cromwell's pitch was ruled an illegal forward pass and the touchdown was erased.

With 9:40 left in the first quarter, the Jayhawks got the ball on their 20 after a 57-yard Carson Long field goal fell short and drove to the Pitt 16 for fourth and inches. Cromwell, fullback Norris Banks and Skip Sharp did the bulk of the running in the Jayhawk wishbone.

On fourth down, Cromwell thrust himself ahead on a sneak and seemed to have the first down. But the officials ruled Pitt held, did not bother to measure despite protests from KU coach Bud Moore and Pitt flew back to score.

The Panthers took a 7-0 lead on a pitch from quarterback Haygood to fullback Walked that covered 60-yards. It amounted to a 14-point play because the fourth-down call cost Kansas a touchdown, then Pitt scored.

Pitt had to drive only about 35 yards for its second touchdown when Kansas interfered with a receiver on a punt. All-American Dorsett exploded the final six yards and Long's kick was wide

With 4:04 to go in the half, Kansas had the ball at its own 49 in good field position. But the Cromwell-Banks handoff misfired. Pitt recovered and the Panthers used most of the rest of the time to drive to paydirt.


Dorsett pounded in from the two with 26 seconds left. A conversion pass try was intercepted to hold the count to 19-0.

At halftime, Pittsburgh had 302 total yards to KU's 116, and out-first-downed the Jayhawks 12-6.

Dorsett had 112 yards in 15 carries, with two touchdowns; Walker had 96 in five tries and one score; Heygood was 13-70 in rushing. Cromwell had 32 yards on 11 carries in the first half.







MSU Bond 17 run (Morgan kick), 14:48 – 1		7-0
MSU Moore 14 FG, 10:5	5 – 2	10-0
STATISTICS	KU	MSU
First Downs	14	12
Rushes & Yards	40-106	53-250
Passing Yardage	171	51
Passes (Att-Comp)	31-15	16-5
Had Intercepted	2	0
Return Yardage	19	35
Punts & Average	9-45	9-44
Fumbles & Lost	1-1	5-1
Penalties & Yards	7-82	10-65

MSU-KU

KANSAS

Rushing: Jones 7-20, Taylor 20-61, Smith 7-(-9), Frederick 5-(-35),

Passing: Smith 22-8-2, 61, Frederick 9-7-0, 110

SCORING SUMMARY

Receiving: Taylor 7-41, Bastin 2-20, Capers 2-57, Johnson 3-34,

Jones 1-19

Tackles: McNorton 16, Toburen 10, Foote 7, Wagoner 6

MISSISSIPPI STATE

Rushing: Bond 17-90 Passing: Bond 16-5-0, 51 Receiving: Haddix 2-16 **BIRMINGHAM (Lawrence Journal World)** - The Jayhawks wrapped up the old year with a 10-0 loss to Mississippi State, but 1982 has arrived and so, perhaps, has Mike Frederick.

Frederick is a 6-1, 165-pound freshman quarterback for the Jayhawks who received his college football baptismal against the Bulldogs.

Oh, Frederick had played a couple of minutes against Colorado during the regular season, but Thursday was his first real opportunity under fire.

"I was nervous all right," said the young Miami native, "but coach Don Fambrough gave him another chance with 1:29 remaining in the game.

He almost led the Jayhawks to a touchdown. First, he hit Wayne Capers for 45 yards and then connected with Bob Johnson for 19 and eight yards on successive plays.

Moment's later, Frederick passed to Garfield Taylor for nine yards to the MSU five. Time ran out as he was sacked on the next play, but Mississippi State had too many men on the field and the ball was moved to the two-yard line for one more play with :00 on the scoreboard.

Frederick tried to hit Johnson in the corner of the end zone. He missed.

"He (Johnson) ran an out pattern and he was supposed to run a fade," Frederick explained, "so I just threw the ball and it went in the ground."

No, the Jayhawks didn't score, but Frederick showed enough stuff to attract Fambrough's attention.

I wouldn't criticize him, no way," Fambrough said. "All he needs is to play. I feel good about having him and Seurer (Frank) next year."

With Seurer sidelined with a bad elbow, Fambrough had moved Frederick, a junior varsity signal-caller this season, up behind veteran Steve Smith.

Smith struggled so Fambrough went to Frederick.

"I was just trying to establish some offense," the KU coach said. "It was obvious we didn't have anything going. Frederick's just a freshman and it wouldn't have surprised me if he'd thrown his first pass into the press box."

Frederick missed the press box by plenty, completing seven of nine aerials for 110 yards. His only problem was waiting too

long to throw at times. He was sacked on five occasions. If Frederick is KU's New Year's baby, then Smith, a fifth-year senior, was Old Man 1981. His career ended Thursday and, it goes without saying, not in the fashion he preferred.

"For me, this was something more than another game," Smith said softly.


"Later we'll look back on it and not feel too bad, but that doesn't help me right now."

Offensive guard David Lawrence, Smith's roommate for the last five years, knew what was racing through his friend's mind

"I really feel for him," Lawrence said, looking over toward where Smith was dressing. "He didn't up any more than the offensive linemen, the running backs or the receivers. He just stands out because he plays quarterback.

"I'll tell you, no one is a better leader or person than Steve Smith and I think everyone in Lawrence, Kansas, knows that."







SCORII	NG SUMMARY	KAN-BYU
BYU	Heimuli 94 kickoff return (Lauder kick)	7-0
KAN	Harris 74 pass from Gay (Eichloff kick)	7-7
KAN	Safety, Willis tackled in the end zone	9-7
BYU	Willis 29 run (Luader kick)	9-14
KAN	FG Eichloff 42	12-14
BYU	Sterling 10 pass from Young (conversion failed)	12-20
KAN	Hilleary 1 run (Hilleary run)	20-20
KAN	FG Eichloff 48	23-20
KAN	Hilleary 1 run (Hilleary run)	20-20

STATISTICS	KU	BYU
First Downs	18	19
Rushes & Yards	49-172	32-142
Passing Yardage	200	262
Passes (Att-Comp)	12-24	15-31
Had Intercepted	0	1
Return Yardage	12	18
Punts & Average	8-48.3	4-48.3
Fumbles & Lost	0-0	1-0
Penalties & Yards	7-55	7-73

Rushing: Douglas 18-68, White 8-37, Levine 6-26, Hilleary 14-23, Cozzens 2-12, Powell 1-6 Passing: Hilleary 23-11-0, 126, Gay 1-1-0, 74 Receiving: R. Harris 4-142, Licursi 3-17, White 2-15, Fette 1-16, Powell 1-6, Cozzens 1-4

BYU

Rushing: Willis 11-52 Passing: Young 31-15-1, 262 Receiving: Daman 4-99 **HONOLULU (Lawrence Journal World)** - Judging from how well their Christmas went, Kansas' football players and coaches must have been very good boys this year.

The Jayhawks awoke Friday and ran over to Aloha Stadium and unwrapped a 23-20 win over Brigham Young in the Aloha Bowl

A bowl win isn't just another fruitcake for KU's football program. This was the first in 31 years.

"Needless to say, we're ecstatic," coach Glen Mason said. "We're not a program that's spoiled yet. We get excited about every little thing, except this pouring water on the old coach is getting a little old."

During their 8-4 season, players doused Mason with coolers of water after wins over Kansas State and Oklahoma. They got him again after beating BYU.

"They threw two buckets on me today," Mason said. "I read in the paper it can cause heart attacks."

It should do his heart good to think that the Jayhawks' reliable old weapon, kicker Dan Eichloff, has a year's eligibility left, and that KU has found a new weapon in sophomore Rodney

Harris moved from tight end to wide receiver during practice for the Aloha Bowl. On Friday, he caught four passes for 142 yards, including a 74-yarder for a touchdown and a 48-yarder to spark Kansas out of a case of third-quarter doldrums and out of a 20-12 hole.

Eichloffno bumhit two of two field goals. His kick from 48 yards out with 2:57 left provided KU's winning margin.

Kansas actually trailed twice, and the first time it took just 13 seconds. Hema Heimuli fielded Eichloff's opening kickoff and returned it 94 yards for a touchdown.

It took the Jayhawks 18 seconds to tie it. Their first play was a six-yard naked reverse by quarterback Chip Hilleary. On second down at the KU 26, Hilleary lateraled to wide receiver Matt Gay, and Gay, under pressure, lofted a pass to Harris, who ran it in untouched.

"We had that planned," Mason said. "We were going to do that in the first two plays of the game."

The pass was designed to go to tight end Dwayne Chandler. Harris was Gay's second option as a receiver.

"It didn't work exactly the way we worked on it, but Rodney was a heck of a lot more open than we ever worked on it,"

Mason said.

By halftime, the Jayhawks had a field goal and a safetydefensive tackle Chris Maumalanga nailed BYU's Jamal Willis in the end zoneand had rolled up 208 yards offense to 144 for Brigham Young. But they trailed, 14-12.

The cougars owned the third quarter, outgaining KU, 187-33, but only managed to stretch their lead to 20-12. One of three missed field goals by kicker David Lauder came in that span.

That left the door open. With 12 minutes left, Kansas made its first first down in 11:46, and on the next play, Hilleary scored two plays later on a one-yard option keeper, and he ran a naked reverse for the two-point conversion and a 20-all tie.

On their next possession, after converting a crucial fourth down at midfield, the Jayhawks went ahead on Eichloff's last field goal.


With 2:11 left, Charley Bowen intercepted a pass by Cougar quarterback Tom Young, and KU needed one first down to guarantee a win.

Deja vu. One late first down against Colorado, and the Jayhawks would have won that one, too.

"I used that as an example in the huddle," Hilleary said.







SCORIN	IG SUMMARY	KAN-UCLA
KAN	Moore 9 pass from Williams (McCord kick), 9:36 - 1	7-0
KAN	Henley 49 run (McCord kick), 13:33 – 2	14-0
KAN	FG McCord, 1:29 – 2	17-0
KAN	Henley 2 run, 11:17 – 3	23-0
UCLA	Melsby 8 pass from McNown (Merten kick), 7:40 – 3	23-7
KAN	Byrd 77 pass from Williams (McCord kick), 6:35 – 3	30-7
KAN	Carter 27 pass from Williams (McCord kick), 3:14 – 3	37-7
UCLA	Jordan 8 pass from McNown (Merten kick), 13:44 – 4	38-14
UCLA	Abdul-Jabbar 5 run (Melsby from Merten), 12:43 – 4	38-22
KAN	Williams 6 run (McCord kick), 4:30 – 4	44-22
UCLA	Melsby 7 pass from McNown (run Jabbar), 3:07 – 4	44-30
KAN	Vann 67 run (McCord kick), 2:05 – 4	51-30

STATISTICS	KAN	UCLA
First Downs	21	21
Rushes & Yards	43-277	45-286
Passing Yardage	292	136
Passes (Att-Comp)	28-19	38-15
Had Intercepted	1	0
Return Yardage	05	170
Punts & Average	2-48.0	4-44.8
Fumbles & Lost	0-0	1-1
Penalties & Yards	4-32	6-37

Rushing: Henley 13-107, Vann 5-78, Williams 11-48, Levine 11-22, A. Smith 2-4, Galbreath 1-(-3)
Passing: Williams 27-18-1, 288, Rutz 1-1-0, 4

Receiving: Byrd 4-116, Henley 3-41, A. Smith 3-22, Moore 2-19, Carter 2-32, Friday 2-32, Foy 1-4, Vann 1-7, Levine 1-19

UCLA

Rushing: Abdul-Jabbar 26-157 Passing: McNown 34-13-3, 121 Receiving: Helsby 5-35 **HONOLULU -** Kansas' football team went to the Aloha Bowl looking for a shootout, but it was hit and miss for UCLA.

A comparison of the respective quarterbacks tells the story of which gunslinger was quicker to the draw. Kansas senior quarterback Mark Williams completed 18 of his 27 pass attempts for 288 yards and three touchdowns.

"If I had to say what the difference in the gam was, I thought Williams at quarterback was absolutely outstanding," UCLA football coach Terry Donahue said.

The Jayhawks built a 23-0 lead before the Bruins finally got on the scoreboard. With 7:40 remaining in the third quarter, UCLA freshman quarterback Cade McNown hit freshman split end Brad Melsby on a quick slant for an eight-yard touchdown.

McNown was inconsistent all game, though, completing only 13 of 34 passes for 121 yards. Although he did manage three touchdowns, they came late in the game.

"We didn't really get it going," McNown said. "We were just inconsistent the whole first half."

The closest the Bruins came to catching the Jayhawks was a 37-22 deficit with 12:43 remaining in the contest. This was made possible be freshman free safety Vito Clemente, who recovered an onside pooch kick following McNown's second touchdown pass.

After UCLA recovered the ball on the Kansas 30-yard line, it only took five plays and 1:01 to get into the end zone. Junior talkback Karim Abdul-Jabbar started left at the five yard line and then turned upfield for the score.

Abdul-Jabbar did his part for the Bruins, as he had all year, finishing with 152 yards rushing and a touchdown on 26 carries. He also had four receptions for 34 yards.

On the ensuing drive, the Jayhawks marched down to the Bruins' 21-yard line before UCLA junior cornerback Paul Guidry intercepted a Williams pass.

UCLA took possession of the ball on its own five-yard line with a chance to cut into the 15-point Kansas lead, but couldn't convert a first down. Abdul-Jabbar was stopped for no gain on third down and one and freshman tailback Akil Davis was stopped for a four-yard loss on fourth down.

"We didn't let up in the second half," McNown said. "Even though the score didn't indicate it, we all came away winners."

Kansas added to its lead three players later, as Williams used

a play-action fake and rolled out to his left. Putting a move on UCLA junior free safety Anthony Cobbs, Williams ran in for a six-yard score with 4:30 to play.

Both teams added a touchdown in the closing minutes and the Jayhawks held on for 51-30 victory.

"We thought we could make as many big plays as they could," UCLA junior outside linebacker Abdul McCullough said. "The big difference was their playmakers made plays and ours didn't."

Donahue, who is retiring to work as an analyst for CBS, came a full circle as he coached in his first bowl game for Kansas and coached in his last bowl game against the Jayhawks.

The finale is one he would just as soon not remember.

"Its obviously disappointing for me to leave coaching on this note," the UCLA coach said. "I thought that if we lost I wouldn't feel as bad as I feel. I think it was an accomplishment for this team to get to a bowl game.

"I just wish we could have performed better than we did."







SCORING S	SUMMARY	NCST-KU
NCST W	/ashington 45 pass from Rivers (Kiker kick), 13:58 – 1	7-0
KAN G	ordon 23 pass from Whittemore (Brooks kick), 10:41 – 1	7-7
NCST W	/ashington 14 pass from Rivers (Kiker kick), 8:43 – 1	14-7
NCST M	cClendon 1 run (Kiker kick), 1:23 – 1	21-7
	rooks 28 yard field goal, 4:01 – 2	21-10
NCST M	cClendon 3 pass from Rivers (Kiker kick), :45 – 2	28-10
	reen 11 pass from Whittemore (Brooks kick), 10:45 – 3	28-17
NCST C	ark 40 pass from Rivers (Kiker kick), 7:24 – 3	35-17
NCST D	avis 10 run (Kiker kick), 6:03 – 3	42-17
KU B	eck 39 yard field goal, 3:42 – 3	42-20
KU W	/hittemore 9 run (Whittemore pass failed) 14:18 – 4	42-26
	otchery 21 pass from Rivers (Kiker kick), 12:57 – 4	49-26
NCST C	otchery 21 pass from Rivers (Kiker kick), 12:57 – 4	56-26

STATISTICS	KU	NCST
First Downs	28	34
Rushes & Yards	40-220	22-172
Passing Yardage	243	481
Passes (Att-Comp)	42-20	46-38
Had Intercepted	2	0
Return Yardage	86	0
Punts & Average	4-30.8	1-53.0
Fumbles & Lost	0-0	0-0
Penalties & Yards	9-75	9-86

Rushing: Green 14-87, Whittemore 17-84, Gordon 3-36, Simmons 1-9, Randle 5-4

Passing: Whittemore 20-41-2, 243, Green 0-1-0, 0 Receiving: Rideau 9-109, Gordon 4-73, Green 3-30, M. Johnson 2-21, Anderson 1-12, Simmons 1-(-2)

NC STATE

Rushing: McLendon 7-72 Passing: Rivers 37-45-0, 475 Receiving: Cotchery 13-171 **ORLANDO (Lawrence Journal World)** - Kansas University's football team had nearly a month to prepare for Philip Rivers.

It wasn't enough.

Rivers set North Carolina State and Tangerine Bowl records Monday night at Florida Citrus Bowl for completions (37), completion percentage (82.2), passing yards (475), touchdown passes (five) and total offense (495 yards).

Tangerine Bowl officials had billed their game as a highscoring duel between Rivers and KU's Bill Whittemore. Both senior quarterbacks delivered, but it was Rivers who came out on the winning end of a 56-26 blowout.

"You never know if you're going to be able to blow the door open," said Rivers, who finished 37-of-45 and at one point completed 16 consecutive passes. "We thought going in we'd have the opportunity to make some plays. We felt like there were some holes right behind their linebackers, and that's where we attacked"

Rivers set KU opponent records for completions and was one yard shy of matching the 476 passing yards Utah's Mike Fouts struck the Jayhawks for in a 1996 game. N.C. State's 481 passing yards, however, was a record.

"We didn't get anything done," KU coach Mark Mangino said of his defense, which had finished the regular season allowing averages of 392.6 total yards and 28.3 points.

The Wolfpack's 56 points were the most by a KU opponent this season, as were their 653 total yards. N.C. State scored on eight of its 11 drives.

"We didn't play well on defense at all," Mangino said. "There's no excuses. We should be better. We should play better. We should tackle better. We should cover better. We should play the run better, and we didn't."

Rivers was unstoppable in the first half, completing 21 of 24 passes for 268 yards and three touchdowns. It took N.C. State (8-5) only three plays and 62 seconds to take the lead. Rivers completed a 45-yard touchdown pass to Richard Washington to begin the onslaught.

Kansas (6-7) countered with a nine-play scoring drive, capped by Whittemore's 23-yard TD pass to Charles Gordon, but Rivers and the Wolfpack answered with another quick strike. Rivers hooked up with Washington for a 14-yard TD at the end of a scoring drive that took just 1:58 off the clock.

N.C. State had controlled the ball for only three minutes but

already had 14 points on the board with 8:43 to go in the first quarter.

Kansas was able to move the ball against N.C. State's maligned defense, but the Jayhawks netted only three points the rest of the first half. KU's next drive stalled at the NCSU 33, and Kansas opted to punt on fourth-and-15.

"It's always frustrating when you have a long drive and you're not able to finish," offensive lineman Adrian Jones said. "We always talk about finishing, but we didn't finish."

Senior Curtis Ansel pinned the Pack down on their own three, but NCSU simply mounted a 97-yard scoring drive. Rivers completed five of six passes for 72 yards, and T.A. McLendon made it 21-7 with a one-yard run.

Kansas again drove into Pack territory at the 35, but A.J. Davis picked off a Whittemore pass and returned it 48 yards to the KU 39. N.C. State kicker Adam Kiker later missed a 49-yard field-goal attempt — marking the only time the Wolfpack failed to score in the first half.

Jerod Brooks made a 28-yard field goal for Kansas with 4:05 remaining, but McLendon tacked on a three-yard TD reception with 45 seconds left in the half.

Kansas opened the second half with a nine-play scoring drive capped by Whittemore's 11-yard shovel pass to Clark Green, which cut the deficit to 28-17.

Whittemore passed for 243 yards and two touchdowns in his final college game. He also ran for a TD and set a Tangerine Bowl record for rushing yards by a quarterback with 84.

Rivers added a 40-yard TD to Brian Clark, and Reggie Davis added a 10-yard touchdown run. By the time Johnny Beck kicked a 39-yard field goal for KU with 3:42 left in the third quarter, the game's outcome wasn't in question.


After Whittemore's nine-yard TD run pulled KU within 42-26, N.C. State added a 21 yard TD reception by Jerricho Cotchery — who caught 13 passes for 171 yards — and a 26-yard TD run by McLendon.

Mangino wasn't concerned with the Wolfpack piling on late. And the coach said he had no problem with Amato showcasing Rivers for a national television audience. The quarterback left the game, along with Cotchery, with 8:10 remaining.

Mangino's offense, meanwhile, finished with 463 total yards.







SCOR	ING SUMMARY	KU-UH
KU	Murph 85 punt return (Webb kick), 10:26 – 1	7-0
UH	Bell 32 yard field goal, 14:22 – 2	7-3
KU	Cornish 13 pass from Swanson (Webb kick), 12:49 – 2	14-3
UH	Kolb 1 run (Bell kick), 00:57 – 2	14-10
KU	Cornish 30 pass from Swanson (Webb kick), 12:43 – 3	21-10
UH	Lawrence 44 yard field goal, 8:29 – 3	21-13
KU	Simmons 32 pass from Swanson (Webb kick), 4:57 – 3	28-13
KU	Keith 14 int return (Webb kick), 12:23 – 4	35-13
KU	Murph 48 pass from Swanson (Webb kick), 9:08 – 4	42-13

STATISTICS	KU	UH
First Downs	29	15
Rushes & Yards	39-198	24-30
Passing Yardage	340	214
Passes (Att-Comp)	32-21	44-20
Had Intercepted	0	3
Return Yardage	45	0
Punts & Average	2-43.0	7-44.9
Fumbles & Lost	1-1	1-0
Penalties & Yards	14-138	4-54

Rushing: Cornish 16-101, McAnderson 7-41, Swanson 7-33, C. Green 9-23 Passing: Swanson 29-19-0, 307, Luke 3-2-0, 33 Receiving: Gordon 6-86, Slmmons 5-77, Murph 4-78, Cornish 2-43, Henry 2-33, Fine 2-23

HOUSTON

Rushing: Battle 3-8 Passing: Kolb 43-20-3, 214 Receiving: Avery 5-71

2005 season with a 42-13 victory over Houston in the Fort Worth Bowl Friday night at Amon G. Carter Stadium. The win gave the Jayhawks their first bowl victory since winning the 1995 Aloha Bowl and the most wins (seven) in a decade.<?xml:namespace prefix="o" ns="urn:schemasmicrosoft-com:office:office"?>

Junior Brian Murph put Kansas (7-5) on the board early when he returned a Houston punt 85 yards for a touchdown. The punt return for a touchdown was the first of Murph's career and KU's longest of the season. Sophomore Scott Webb kicked the extra point to give the Jayhawks a 7-0 lead 10:26 into the game.

Houston (6-6) scored its first points of the game in the second quarter (14:22) when freshman Ben Bell kicked a 32-yard field goal. Kansas answered on the ensuing possession with a fiveplay, 60-yard drive that resulted in a 13-yard shovel pass from senior Jason Swanson to junior Jon Cornish for a touchdown. Webb converted on the extra point to give KU a 14-3 lead.

The Cougars capped a 42-yard, seven-play drive with a touchdown when junior Kevin Kolb scored on a one-yard keeper with 57 seconds remaining in the half. Bell's extra point brought UH within four, and KU headed into the break leading 14-10.

The KU defense struck early in the second half when senior Theo Baines intercepted a Kolb pass and ran it 16 yards to KU's 30-yard line. Two plays later, Cornish took another shovel pass from Swanson (12:43) 30 yards for his second touchdown of the day and 11th of the season. Webb's kick gave the Jayhawks a 21-10 advantage.

After a 44-yard field goal by Houston's T.J. Lawrence, Swanson connected with senior Mark Simmons on a 32-yard pass to top off an 80-yard, 3:32 scoring drive. The TD and extra point (Webb) gave KU a 28-13 lead with 4:57 left in the third stanza.

KU pulled away when senior Charlton Keith picked off a Kolb pass at the Jayhawks' 14-yard line 2:37 into the fourth quarter and ran it in for a touchdown. The interception was Keith's first and marked his second career touchdown. Just over a minute later. Baines nabbed his second interception of the day, giving KU the ball on the UH 46-yard line.

quarter, a 48-yard pass from Swanson, to give the Jayhawks a 42-13 advantage.

Swanson threw for four touchdowns and had 19 completions on 29 attempts for 307 yards in the final game of his career. Swanson joined Kolb as the teams' 2005 Fort Worth Bowl





SCOF	KU-VT	
KU	1st (5:15) - Talib, 60 interception return (Webb kick)	7-0
KU	2nd (12:00) – Webb, 32 FG	10-0
KU	2nd (7:03) – Henry, 13 pass from Reesing (Webb kick)	17-0
VT	2nd (1:24) – Ore, 1 run (Dunlevy kick)	17-7
VT	3rd (11:35) – Harper, 84 punt return (Dunlevy kick)	17-14
KU	4th (10:57) - Reesing, 2 run (Webb kick)	24-14
VT	4th (3:00) – Harper, 20 pass (Dunlevy kick)	24-21

KU	VT
19	20
36-95	42-135
249	171
38-21	31-14
1	3
4-64	7-222
5-50.0	5-38.6
1-0	0-0
5-70	4-27
	19 36-95 249 38-21 1 4-64 5-50.0

Rushing: McAnderson 15-75, Sharp 9-33, Team 1-(-1), Reesing 10-(-6), Talib 1-(-6)
Passing: Reesing 37-20-1, 227

Receiving: Fields 7-101, Sharp 4-30, Meier 2-24, Briscoe 2-20, Henry 2-20, Fine 2-14, Brown 1-22, McAnderson 1-18 Interceptions: Talib 1-60, Thornton 1-30, Harris 1-0

VIRGINIA TECH

Rushing: Ore 23-116 Passing: Glennon 28-13-2, 160 Receiving: Harper 4-64 MIAMI GARDENS, Fla. - Sophomore quarterback Todd Reesing threw a touchdown pass and ran for another, while Orange Bowl Most Valuable Player Aqib Talib returned an interception 60 yards for a touchdown as the eighth-ranked Jayhawks earned a 24-21 FedEx Orange Bowl triumph over No. 3 Virginia Tech Thursday at Dolphin Stadium.

It marked KU's second bowl victory in the last three seasons, and its first Bowl Championship Series win. The Jayhawks (12-1) finished perhaps their greatest season with a school record 12 victories.

In a game that was billed to be a clash between KU's offense and Virginia Tech's defense, it was the Jayhawk defense and special teams that led the way.

KU matched a bowl game record with three interceptions, while five different Jayhawks collected quarterback sacks. Of the three interceptions, none was bigger than Talib's first quarter pick that he returned 60 yards to give Kansas a 7-0 advantage. It was KU's first defensive touchdown since Talib returned an interception 100 yards against Florida International earlier this season.

Senior place kicker Scott Webb stretched KU's lead to 10-0 with 12 minutes remaining in the first half. After Chris Harris picked off Tech's Sean Glennon, the Jayhawks capitalized with a 32-yard field goal from the left hash mark.

KU took a 17-0 advantage when Reesing led the Jayhawks on a 10-play, 59-yard drive that culminated with a 13-yard strike to Marcus Henry on a slant across the middle. It marked Reesing's 36th career touchdown pass, giving him the top total in team history.

Virginia Tech answered the Reesing touchdown with a 13play, 52-yard drive that ended with a one-yard plunge by Brandon Ore. It made the score 17-7 going into halftime.

The Hokies cut the lead to 17-14 on an 86-yard punt return by Justin Harper early in the second half. Harper received a pitch from the original punt receiver Eddie Royal on a reverse, and scampered 86 yards down the near sideline for a touchdown.

Tech threatened again in the third quarter, but KU held onto its lead when junior Joe Mortensen blocked a 25-yard field goal. It was the Jayhawks' first field goal block of the season.

The Jayhawks took advantage of another Hokie turnover early in the fourth quarter. Following a Justin Thornton interception deep in Tech territory, Reesing stretched the KU lead to 24-14 with a two-yard run on a bootleg to the near side. It was the quarterback's third rushing touchdown of the season.

Tech again fought back to within one score on a 21-yard pass from Glennon to Harper with three minutes remaining. The Hokies held Kansas on a fourth down try from the Tech 23 and marched the ball 77 yards on 14 plays.

After the score, the Hokies tried an onside kick, but were negated possession when Raimond Pendleton recovered the ball at Tech's 43-yardline. From there, the Jayhawks moved the ball down to the Hokie one-yard line to run out the final two minutes, 59 seconds of the contest.


Reesing finished the game with 227 yards on 20-of-37 passing. He had one touchdown and one interception. Eight different Jayhawks hauled in passes, including junior Dexton Fields who finished with seven catches for 101 yards. Henry had two catches for 20 yards.

Senior Brandon McAnderson carried the ball 15 times for 75 yards, including a handful of big runs to keep the clock moving late in the fourth quarter. He also completed a pass attempt on a fake punt late in the third stanza.

Junior Mike Rivera led KU's defense with seven solo tackles and five assisted tackles as well as a tackle for a loss.







SCORI	NG SUMMARY K	AN-MIN
KAN	1st (14:49) Briscoe, 80 pass from Reesing (Branstetter kick	7-0
UM	1st (13:18) - Hoese, 1 run (Monroe kick)	7-7
UM	1st (4:48) - Hoese, 2 run (Monroe kick)	7-14
KAN	1st (0:12) - Meier, 4 pass from Reesing (Branstetter kick)	14-14
KAN	2nd (8:49) - Briscoe, 6 pass from Reesing (Branstetter kick) 21-14
KAN	2nd (1:07) - Wilson, 4 pass from Reesing (Branstetter kick)	28-14
KAN	3rd (8:033) - Briscoe, 32 pass from Meier (Branstetter kick)	35-14
UM	4th (13:01) - Decker, 6 pass from Weber (Monroe kick)	35-21
KAN	4th (1:33) - Sharp, 2 run (Branstetter kick)	42-21

KU	UM
26	20
29-101	38-80
345	251
28-36	20-35
1	0
9-470	5-254
4-47.5	5-41.0
0-0	1-1
4-33	7-41
	26. 29-101 345 28-36 1 9-470 4-47.5 0-0

Rushing: Sharp 16-64, Reesing 12-38 Passing: Reesing 27-35-1, 313, Meier 1-1-0, 32 Receiving: Briscoe 14-201, Meier 10-113, Wilson 2-17, Biere 1-9, Fields

MINNESOTA

Rushing: Weber 12-31 Passing: Weber 19-34-0, 176 Receiving: Decker 8-149

Kansas football to a 42-21 victory against Minnesota in the 20th Insight Bowl on Wednesday.

Kansas improved to 8-5 on the season, while Minnesota dropped to 7-6. The victory gave the Jayhawks their third straight bowl win in the past four seasons - all under head coach Mark Mangino - as well as their fifth bowl victory in their last six games.

Reesing completed 27 of 35 passes for 313 yards and four touchdowns, while Briscoe pulled in 14 catches for 201 yards and three scores. Kerry Meier added 10 receptions for 113 vards and one touchdown, and also threw for one touchdown.

Briscoe's 14 catches tied Meier's school record for a singlegame, while his 201 yards rank as the fifth-best day in school history. Meier's 10 catches tied for the eighth best day in school history as he went over the 100-yard mark for the fifth

On defense KU's trio of senior linebackers shined. Mike Rivera matched a career high with 14 tackles, while Joe Mortensen also tied his career best with 13 stops. Linebacker mate James Holt added eight tackles, with four for loss, including three sacks. The three sacks were the most by a Javhawk since David McMillan had three at Missouri in 2004. Holt finished the year with at least one sack in six straight games.

Briscoe was named the game's most valuable offensive player while Holt was tabbed the game's top defender.

Kansas struck first scoring on a 60-yard pass play from Reesing to Briscoe on the game's opening play from scrimmage. The 60-yard scoring toss was the longest for the Jayhawks since Briscoe scored on a 69-yard reception at Oklahoma back on Oct. 18.

The score was the quickest for the Jayhawks since Greg Heaggans returned the opening kickoff 100 yards for a touchdown against Southwest Missouri State in 2002.

However, Minnesota responded on its first possession, as the Gophers threw a 75-yard pass on their opening play to set up a guick touchdown. The 75-vard pass was the longest allowed by the Jayhawks this season by 20 yards.

Trailing 14-7, in the first quarter, Kansas scored the game's next 28 points to take a 35-14 lead in the third period.

The Jayhawks scored on four of their first five possessions, while shutting Minnesota down after the Gophers scored the first two times they had the ball. After that UM's next six Reesing was nearly flawless in the first half throwing four touchdown passes and at one point completing a schoolrecord 14 straight passes. His 14 straight completions beat the old school mark of 12 by two different players – Mark Williams vs. Iowa Sate in 1995 and Mike Norseth vs. Florida State in 1985. He finished the first 30 minutes hitting 19 of 23 passes for 221 yards and the four scores.

In the first half, Briscoe had 10 catches for 147 yards and two scores, while Meier added five receptions for 43 yards and a touchdown. Johnathan Wilson added the other first-half touchdown reception.

The Jayhawks also rushed for 86 yards in the first half, as Jake Sharp had 54 yards on 11 carries and Reesing added 32 yards on six rushing attempts.

KU produced 307 yards of total offense in the first half, while the Jayhawk defense limited the Minnesota offense to 194 yards. Eighty-seven of the Gophers first-half yards came on their first drive of the game.

Midway through the second quarter Briscoe had reached the 100-yard receiving mark for the fourth straight game, setting a new school record for consecutive 100-yard games. The sophomore had two touchdown receptions among his first six catches for 106 yards.

Reesing continued his record-setting career as he threw for a touchdown pass for the 18th consecutive game. He became the school's all-time pass attempt leader as well, moving ahead of Frank Seurer.

With four touchdown tosses, Reesing finished the year with 32, one shy of his school mark set last season. He also threw for 300 yards for the 13th time in his career and eighth time this season.









SCORING	G SUMMARY	ARK-KAN
ARK	C.Little 37 yd FG	3-0
KAN	K.Thomas 29 yd pass from J.Daniels (O.Piepergerdes kick)	3-7
ARK	M.Landers 59 yd pass from K.Jefferson (C.Little kick)	10-7
ARK	T.Washington 17 yd pass from K.Jefferson (C.Little kick)	17-7
ARK	K.Jefferson 3 yd rush (C.Little kick)	24-7
ARK	A.Green 20 yd rush (C.Little kick)	31-7
KAN	M.Fairchild 24 yd pass from J.Daniels (M.Fairchild pass from J.Daniels failed)	31-13
ARK	R.Dubinion 2 yd rush (C.Little kick)	38-13
KAN	K.Thomas 2 yd rush (O.Piepergerdes kick)	38-20
KAN	O.Piepergerdes 36 yd FG	38-23
KAN	D.Emilien 10 yd pass from J.Daniels (O.Piepergerdes kick)	38-30
KAN	L.Grimm 21 yd pass from J.Daniels (L.Arnold pass from J.Daniels)	38-38
KAN	J.Casey 2 yd pass from J.Daniels (O.Piepergerdes kick)	38-45
ARK	R.Dubinion 6 yd rush (C.Little kick)	45-45
ARK	K.Jefferson 20 yd rush (J.Wilson pass from Jefferson)	53-45
KAN	J.Daniels 2 yd rush (J.Casey pass from Daniels)	53-53
ARK	R.Dubinion pass from #1 K.Jefferson	56-53

STATISTICS	KU	ARK
First Downs	31	29
Rushing Yards	59	394
Passing Yards	544	287
Passes (Att-Comp)	37-56	19-29
Had Intercepted	2	1
Punts & Average	5-41.2	6-37.0
Fumbles Lost	1	1
Yards Penalized	34	61

Rushing: Neal 9-39, Daniels, 14-21 Passing: Daniels 37-55-2, 544 Receiving: Grimm 10-167, Arnold 8-119, Fairchild 6-80, Locklin 3-50

Rushing: 14-130, Dubinion 20-112, Green 13-99 Passing: Jefferson 19-29-1, 287 Receiving: Green 4-30, Landers 3-121, Dubinion 3-19, Wilson 2-47

Kansas quarterback Jalon Daniels set a plethora of singlegame and KU bowl records, leading the Jayhawks back from a 25-point deficit to force overtime. Kansas scored the last 25 points of regulation, including an 18-0 advantage in the fourth quarter to force overtime after trailing 38-13 with 8:43 to play in the third quarter. The Jayhawks forced a turnover, recovered an onside kick and scored two touchdowns in the final 1:05 to tie the game at 38-all.

Daniels, who became the first Kansas quarterback to ever top the 500-yard mark, set the Kansas single-game school record for passing yards (544) and yards of total offense (565), setting new AutoZone Liberty Bowl records for both as well. Daniels also set the Liberty Bowl record for touchdown passes with five, which is a KU bowl record and matches the secondmost in school history for a single game. Daniels finished the game 37-for-55 for 544 yards and five touchdowns while adding 21 yards and a touchdown on 14 rushing attempts.

Daniels was named KU's Outstanding Offensive Player, while OJ Burroughs, with eight tackles and an interception, earned the Outstanding Defensive Player honor.

Arkansas scored midway through the third quarter to go up 38-13, but momentum swung the way of the Jayhawks after that. KU covered 86 yards in just five plays on its next drive, using long receptions from wide receiver Luke Grimm and Mason Fairchild to get into position for running back Ky Thomas to score on a two-yard touchdown run. The touchdown from Thomas, his second score of the game and second rushing touchdown of the season, put the Jayhawks down 38-20 at the end of the third quarter.

Kansas had possession near the Arkansas red zone at the start of the fourth quarter and ended the drive with a 37-yard field goal from Owen Piepergerdes, which made it 38-23 with 14:07 to play. Things appeared bleak for the Jayhawks after they turned it over on downs with 3:52 to play, but the defense came up big with a turnover to again swing momentum. Marvin Grant forced a fumble that was recovered by Cobee Bryant and returned 37 yards, giving the Jayhawks new life with 2:43 to play.

Daniels led the Jayhawks down the field in seven plays and found Douglas Emilien for a 10-yard touchdown to make it 38-30 with 1:05 to play. On the ensuing kickoff, safety Kenny Logan made the onside recovery for the Jayhawks, giving KU a chance to tie the game in the final minute. That's exactly what happened as Daniels again led his team right down the

Arnold for the conversion to complete the comeback.

Arkansas had time for five plays, but they only crossed midfield on the final play as time ran out in regulation.

In overtime, Kansas got the ball first and scored on fourth and goal from the two-yard line as Daniels found Jared Casey to give the Jayhawks a 45-38 lead, KU's first lead since 7-3 in the first quarter. Arkansas needed just two plays to tie the game at 45-all, sending the game into a second overtime.

The Razorbacks got the ball first in double overtime and again scored in two plays, taking a 53-45 lead after a successful twopoint conversion. Daniels scored on a two-yard touchdown run, setting up for a crucial two-point play to tie the game. On KU's attempt, Daniels again rushed the ball and was stopped short, but Arkansas was flagged for targeting, giving the Jayhawks a second chance. KU made the most of it as Daniels again found Casey in the flat to tie the game at 53-53.

Triple overtime meant two-point attempts only, with Arkansas going first. The Razorbacks were successful on their attempt, while Kansas' fell incomplete to end the Jayhawks longest bowl game in history.

Kansas set new bowl game records for first downs (32), pass attempts (56), pass completions (37), touchdown passes (5), total offense plays (90), and total offense yards (603).

Daniels led the way offensively with a single-game school record 544 passing yards and five passing touchdowns, breaking the previous record of 498 yards by Todd Reesing against Missouri on Nov. 28, 2009. He also set a new singlegame school record with 565 yards of total offense, surpassing the mark of 509 set by Mike Norseth against Vanderbilt on Sept. 9, 1985.

Kansas had two receivers over the century mark as Grimm had career-highs of 10 receptions and 167 yards and a touchdown, while Lawrence Arnold had eight receptions for 119 yards. Fairchild, Thomas, Casey and Emilien each had touchdown receptions as 11 different Jayhawks caught a pass from Daniels in the win.





UNIVERSITY OF KANSAS

GATELIAY DISTRICT

