



2024 BASEBALL GAME NOTES

MIZZOU STRATEGIC COMMUNICATIONS • 1 CHAMPIONS DRIVE SUITE 200, COLUMBIA, MO 65211 • MUTIGERS.COM

	EUE4 SCREDULE/ RES	ULIS
FEBRI	JARY (4-4)	
16	at Cal Poly	L, 2-3
16	at Cal Poly	W, 3-1
17	at Cal Poly	W, 12-8
22	vs Cal State Bakersfield [^]	W, 6-3
23	at San Diego State^	L, 3-10
24	at UC San Diego^	L, 4-8
24	at UC San Diego^	W(11), 5-4
27	SOUTHEAST MISSOURI	L(8), 3-8

24 COUEDINE /DECINTO

MARCH (4-4)

MALCI	1 (+ +)	
1	NORTHERN KENTUCKY	L, 1-3
2	NORTHERN KENTUCKY	W, 28-10
3	NORTHERN KENTUCKY	L, 15-16
5	LINDENWOOD	W, 5-4
8	PURDUE FORT WAYNE	L, 7-9
9	PURDUE FORT WAYNE	L, 7-9
9	PURDUE FORT WAYNE	W(8), 11-1
10	PURDUE FORT WAYNE	W, 20-2
12	at Kansas	6 p.m.
15	at (2) Arkansas*	6:30 p.m.
16	at (2) Arkansas*	2 p.m.
17	at (2) Arkansas*	2 p.m.
19	vs Kansas#	6 p.m.
22	KENTUCKY*	6 p.m.
23	KENTUCKY*	3 p.m.
24	KENTUCKY*	11 a.m.
26	vs. Illinois@	6 p.m.
28	at Vanderbilt*	6 p.m.
29	at Vanderbilt*	6 p.m.
30	at Vanderbilt*	1 p.m.

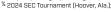
APRIL (0-0)

/ 11 1111	(8 8)	
2	UT MARTIN	6 p.m.
3	UT MARTIN	3 p.m.
5	FLORIDA*	6 p.m.
6	FLORIDA*	3 p.m.
7	FLORIDA*	1 p.m.
9	SIU EDWARDSVILLE	6 p.m.
11	at Georgia*	6 p.m.
12	at Georgia*	5 p.m.
13	at Georgia*	1 p.m.
16	at Missouri State	6:30 p.m.
19	LSU*	7 p.m.
20	LSU*	4 p.m.
21	LSU*	2 p.m.
23	MISSOURI STATE	6 p.m.
25	at Tennessee*	6 p.m.
26	at Tennessee*	5:30 p.m.
27	at Tennessee*	11 a.m.
30	LINDENWOOD	6 p.m.

MAY (0-0)

3	SOUTH CAROLINA*	6 p.m.
4	SOUTH CAROLINA*	3 p.m.
5	SOUTH CAROLINA*	1 p.m.
10	AUBURN*	6 p.m.
11	AUBURN*	3 p.m.
12	AUBURN*	1 p.m.
16	at Mississippi State*	TBD
17	at Mississippi State*	TBD
18	at Mississippi State*	TBD
21-26	at SEC Tournament [%]	TBD

^ Tony Gwynn Legacy; * SEC game; # at Kansas City, Mo.; @ at Sauget, Ill.; % 2024 SEC Tournament (Hoover, Ala.);





MISSOURI 8-8



KANSAS

9-5

MARCH 12 • 6 P.M. • HOGLUND BALLPARK • LAWRENCE, KAN.



MISSOURI TIGERS Head Coach: Kerrick Jackson

Record at MU: 8-8 (1st) Overall Record: 84-103 (5th)



KANSAS JAYHAWKS

Head Coach: Dan Fitzgerald **Record at KU**: 34-37 (2nd)

Overall Record: same

SERIES INFORMATION

Facility: Hoglund Ballpark (2,500)

Date: Tuesday, March 12 First Pitch: 6 p.m. (CDT)

Watch: ESPN+ (Steven Davis/Kevin Wheeler)

Listen: Tiger Radio Network (Tex Little/Matt Michaels) Varsity Network App (search 'Missouri')

Live Stats: KUAthletics.com

Series Record: MU leads 219-129-2

PROJECTED STARTING PITCHERS

MISSOURI

LHP **(35)** Daniel Wissler (6-2, 185, So., O'Fallon, Mo.) 2-1, 5.11 ERA | 5 G/2 GS, 12.1 IP, 14 H, 7 ER, 2 BB, 12 K

KANSAS

LHP **(57) Evan Shaw** (6-4, 205, Jr., Fridley, Minn.) O-O, 11.81 ERA | 6 G/O GS, 5.1 IP, 6 H, 7 ER, 5 BB, 11 K

LEADING OFF

- University of Missouri baseball kicks off a five-game road swing Tuesday (March 12) with the first of two nonconference meetings with Kansas at Hoglund Ballpark in Lawrence, Kan.
- The Tigers, who will play the Jayhawks next Tuesday at Kauffman Stadium in Kansas City as well, bring a sizable 219-129-2 overall series advantage into this year's first meeting with KU.
- MU has won three straight meetings with Kansas and holds a 68-52 advantage vs. the Jayhawks in Lawrence.
- Tuesday's game will be Mizzou's final nonconference tuneup before opening the 2024 SEC season this weekend against No. 2 Arkansas in Fayetteville.

FOLLOW THE ACTION

- Tuesday's contest will be streamed live on ESPN+ with Steven Davis and Kevin Wheeler calling the action.
- Every Missouri baseball game in 2024 will be produced by the Tiger Radio Network and streamed live via the Varsity Network app, with Tex Little and Matt Michaels once again handling broadcast duties.
- Fans can follow the Tigers online by visiting MUTigers.com, or through social media via X (@MizzouBaseball), $Instagram \ (\textbf{@Missouri_Baseball}) \ and \ Facebook \ (\textbf{MizzouBaseball}).$

				A	ROU	ND THE HORN							
NO.	NAME (B/T)	POS	нт	WT	YR	HOMETOWN	G	AVG	R	н	HR	RBI	SB
24	Jedier Hernandez (R/R)	С	6-0	200	Jr.	Trenton, N.J.	9	.361	11	13	1	11	1
3	Danny Corona (L/R)	3B	6-3	215	Jr.	Brooklyn, N.Y.	13	.178	3	8	0	4	1
4	Matt Garcia (L/R)	SS	6-0	190	Gr.	Orlando, Fla.	6	.333	6	7	0	6	2
19	Trevor Austin (R/R)	2B	5-10	188	Sr.	Jefferson City, Mo.	16	.345	18	20	7	16	0
18	Jackson Lovich (R/R)	1B	6-4	192	So.	Overland Park, Kan.	16	.377	18	23	5	19	3
10	Jackson Beaman (R/R)	RF	6-1	230	So.	Lincoln, Mo.	11	.364	12	8	3	12	0
20	Kaden Peer (L/R)	CF	6-2	185	Fr.	Chesterfield, Mo.	10	.235	8	8	0	8	1
8	Tucker Moore (S/R)	LF	6-1	198	RFr.	Castle Rock, Colo.	15	.276	15	16	1	4	2
17	Thomas Curry (R/R)	DH	5-11	230	Fr.	Hartland, Wis.	13	.304	15	14	2	14	0
6	Jeric Curtis (R/R)	OF	6-0	170	So.	Cypress, Texas	10	.211	2	8	0	4	5
7	Drew Culbertson (R/R)	INF	6-0	180	Fr.	Greenwood, Ind.	12	.273	9	12	1	2	4
12	Justin Colon (R/R)	INF	6-3	180	Jr.	Carolina, Puerto Rico	7	.381	6	8	1	9	1
88	Mateo Serna (S/R)	С	6-0	195	Fr.	Doral, Fla.	8	.185	3	5	1	6	0
ΝП	NAME (B/T)	шт	WT	VD	· c/	re w-i e	10	ш	K/BI		ВЛЛ		EDA

NO.	NAME (B/T)	HT	WT	YR	G/GS	W-L	S	IP	Н	K/BB	BAA	ERA
35	Daniel Wissler (L/L)	6-2	185	So.	5/2	2-1	0	12.1	14	12/2	.280	5.11
43	Javyn Pimental (L/L)	6-3	220	Jr.	3/2	0-0	0	12.2	13	17/2	.265	2.84
13	Jacob Peaden (R/R)	6-2	200	Gr.	6/0	1-1	3	9.2	13	8/5	.342	6.52
23	lan Lohse (L/L)	6-0	199	Sr.	4/0	0-1	0	8.1	9	8/4	.273	8.64
26	Ryan Magdic (L/L)	6-5	240	Gr.	4/0	0-0	0	8.0	7	11/3	.233	3.38
25	Brock Lucas (R/R)	6-3	229	So.	3/0	1-0	1	7.2	7	6/4	.233	3.52
39	Charlie Miller (R/R)	6-3	185	Fr.	6/0	0-0	0	5.1	5	9/4	.263	3.38
54	Josh McDevitt (R/R)	6-2	195	Fr.	5/0	0-0	0	5.0	5	8/2	.263	3.60
41	Nic Smith (L/L)	6-3	198	So.	6/0	0-1	0	4.2	7	3/6	.389	9.64
47	Ben Pedersen (R/R)	6-6	210	Gr.	4/0	0-0	0	4.0	2	2/1	.167	2.25
41	Nic Smith (L/L)	6-3	198	So.	6/0	0-1	0	4.2	7	3/6	.389	9.64

MEDIA INFORMATION

CREDENTIALS

Media credentials will be issued to members of the working media only. Children, spouses and other non-workers are prohibited. Media members should request credentials by emailing Associate Director of Strategic Communications Eric Doennig at least one calendar day prior to each midweek game or weekend series. All credentials will be available for pickup at the main gate to Taylor Stadium.

INTERVIEW POLICY

Missouri head coach Kerrick Jackson and select players will meet the media following each home game at Taylor Stadium.

Postgame interviews will be conducted in the team meeting room, located in the McArtor Baseball Facility down the left field line. Media members should meet a member of the Mizzou Strategic Communications staff at the entrance behind the left field concourse.

INTERNET/WIFI

High speed wireless Internet is available throughout Taylor Stadium. Ethernet lines are provided for visiting radio broadcasts. WiFi login information is available in the Taylor Stadium pressbox.

STATS/ROSTERS/NOTES

Mizzou baseball information, including stats, box scores, team rosters and game notes are available at MUTigers.com as they become available. In an effort to limit our waste, hard copies of game notes, stat packs and media guides will not be distributed to media on game days.

Starting lineups and live stats are available through Mizzou Stathroadcast com

MIZZOU STRATEGIC COMMUNICATIONS

For all media requests, contact Associate Director of Strategic Communications Eric Doennig at least 24 hours in advance.

Eric Doennig

Associate Director of Strategic Communications

Office Phone: 573-884-8519 Cell Phone: 417-430-6680 Email: ericdoennig@missouri.edu

Vince Lewis

Student Assistant

FOLLOW THE TIGERS

Website MUTigers.com

X/Twitter

@MizzouBaseball

@Missouri_Baseball

Facebook MizzouBaseball



2024 MIZZOU BASEBALL ROSTER

NO.	NAME	YR.	POS.	В/Т	HT.	WT.	HOMETOWN / PREVIOUS
1	Juju Stevens	OF	6-0	180	R/R	Jr.	Woodbridge, Conn. / Amity HS
3	Danny Corona	INF	6-3	215	L/R	Jr.	Brooklyn, N.Y. / Wake Forest
4	Matt Garcia	INF	6-0	190	S/R	Gr.	Orlando, Fla. / Bethune-Cookman
5	Brock Daniels	INF	6-1	195	L/R	So.	St. Louis, Mo. / Oklahoma
6	Jeric Curtis	OF	6-0	170	R/R	So.	Cypress, Texas / Texas Tech
7	Drew Culbertson	INF	6-0	180	R/R	Fr.	Greenwood, Ind. / Center Grove HS
8	Tucker Moore	С	6-1	198	S/R	RFr.	Castle Rock, Colo. / Douglas County HS
10	Jackson Beaman	OF	6-1	230	R/R	So.	Lincoln, Mo. / Lincoln HS
11	Jack Holubowski	INF	6-2	205	R/R	Fr.	Chesterfield, Mo. / Marquette HS
12	Justin Colon	INF	6-3	180	R/R	Jr.	Carolina, Puerto Rico / Monteverde Acad.
13	Jacob Peaden	RHP	6-2	200	R/R	Gr.	Greenville, N.C. / Davidson
14	Isaiah Frost	OF	5-11	197	L/L	Jr.	Lee's Summit, Mo. / Blue Springs South HS
17	Thomas Curry	С	5-11	230	R/R	Fr.	Hartland, Wis. / Arrowhead HS
18	Jackson Lovich	INF	6-4	192	R/R	So.	Overland Park, Kan. / Blue Valley West HS
19	Trevor Austin	INF/OF	5-10	188	R/R	Sr.	Jefferson City, Mo. / Helias HS
20	Kaden Peer	OF	6-2	185	L/R	Fr.	Chesterfield, Mo. / CBC HS
22	Kadden Drew	LHP	6-2	210	R/L	Jr.	Scottsdale, Ariz. / Paradise Valley CC
23	lan Lohse	LHP	6-0	199	L/L	Sr.	St. Louis, Mo. / Marquette HS
24	Jedier Hernandez	С	6-0	200	R/R	Jr.	Trenton, N.J. / Seton Hall
25	Brock Lucas	RHP	6-3	229	R/R	So.	St. Elizabeth, Mo. / St. Elizabeth HS
26	Ryan Magdic	LHP	6-5	240	L/L	Gr.	Beamsville, Ontario / Florida Southern
27	Tyler Macon	INF	5-11	175	R/R	Fr.	Kirkwood, Mo. / Kirkwood HS
28	RJ Jimerson	OF	5-10	185	R/R	So.	Chicago, III. / Memphis
30	Carter Rustad	RHP	6-4	194	R/R	5th	Kansas City, Mo. / San Diego
32	Kaden Jacobi	RHP	6-3	220	R/R	Jr.	O'Fallon, Mo. / St. Charles CC
35	Daniel Wissler	LHP	6-2	185	L/L	So.	O'Fallon, Mo. / Fort Zumwalt West HS
38	Bryce Mayer	RHP	6-3	210	R/R	Jr.	Marthasville, Mo. / St. Charles CC
39	Charlie Miller	RHP	6-3	185	R/R	Fr.	Lohman, Mo. / Russellville HS
40	Victor Quinn	RHP	6-1	217	R/R	Jr.	O'Fallon, Mo. / Oregon State
41	Nic Smith	LHP	6-3	198	L/L	So.	Jamestown, Tenn. / Alvin C. York Institute
43	Javyn Pimental	LHP	6-3	220	L/L	Jr.	Kane'ohe, Hawai'i / Arizona
44	Xavier Lovett	RHP	6-0	190	R/R	Jr.	Houston, Texas / Memphis
47	Ben Pedersen	RHP	6-6	210	R/R	Gr.	Duluth, Minn. / Duluth Marshall HS
48	Logan Lunceford	RHP	6-0	180	R/R	So.	Edmond, Okla. / Santa Fe HS
50	Ben Smith	RHP	6-2	195	R/R	Fr.	Springfield, Mo. / Springfield Catholic HS
54	Josh McDevitt	RHP	6-2	195	R/R	Fr.	Effingham, III. / Effingham HS
58	Miles Garrett	RHP	5-10	165	R/R	Jr.	Stone Mountain, Ga. / Vanderbilt
88	Mateo Serna	С	6-0	195	S/R	Fr.	Doral, Fla. / American Heritage HS

COACHING STAFF

Head Coach: 45 Kerrick Jackson (1st season, 6th overall at Mizzou)

Assistant Coach: O Jabari Brown (1st season)

Assistant Coach: 9 Tim Jamieson (1st season, 29th overall at Mizzou)

Assistant Coach: 2 Bryson LeBlanc (1st season) Director of Operations: Alex Barton (3rd season)

Director of Player Development: Joseph Dattoli (1st season) Director of Player Personnel: Jose Carballo (1st season) Graduate Assistant: Anthony Hansen (1st season)

Athletic Trainer: Kyle Holland (1st season)

Assistant Director of Athletic Performance: John Grundy (1st season)

PRONUNCIATIONS

6	Jeric Curtis	JAIR-ick
11	Jack Holubowski	hall-uh-BOW-ski
12	Justin Colon	Cuh-LOAN
13	Jacob Peaden	PEE-dun
18	Jackson Lovich	LOW-vitch
23	lan Lohse	LOW-see
24	Jedier Hernandez	JAY-dee-ear
26	Ryan Magdic	mag-DEESH
30	Carter Rustad	REW-stadd

32	Kaden Jacobi	juh-COE-bee
43	Javyn Pimental	JAY-vin pim-en-tall
48	Logan Lunceford	LUNTZ-fuhrd
88	Mateo Serna	muh-TAY-oh SIR-nuh



QUICK FACTS

Name of School	University of Missouri
City/Zip	Columbia, Mo., 65205
Founded	1839
Enrollment	30,667
Nickname / Colors	Tigers / Black & Gold
StadiumTaylor	r Stadium at Simmons Field
Capacity	3,031
Affiliation / Conference	NCAA Division I / SEC
President / Chancellor	Mun Y. Choi
Faculty Athletics Representa	itivePamela Bruzina
Interim Director of Athletics.	Marcy Girton
Ticket Office Phone	1-800-CAT-PAWS

HISTORY

First Year of Baseball18	391
All-Time Record (130 years) 2,424-1,701-21 (.58	37)
All-Time SEC Record (11 years)98-193-1 (.33	37)
Postseason Appearances	22
Last Postseason Appearance20)12
College World Series Appearances	6
Last College World Series Appearance19	64
Regular Season Conference Titles	
Last Conference Title1996 (Big	8)
Conference Tournament Titles	З
Last Conference Tournament Title2012 (Big	12)

COACHING / SUPPORT STAFF

Record at Mizzou / Years8-8 (.500) / 1st
Overall Record / Years84-103 (.449) / 5th
Assistant Coach / Pitching Tim Jamieson
Alma Mater New Orleans, '81
Assistant Coach / HittingBryson LeBlanc
Alma MaterMissouri, '06
Assistant CoachJabari Brown
Alma Mater Claflin, '16
Director of Player Personnel Jose Carballo
Alma Mater Bethune-Cookman, '16
Director of Player DevelopmentJoseph Dattoli
Alma MaterSouthern, '20
Director of Baseball Operations Alex Barton
Alma Mater Missouri, '19
Graduate Assistant Anthony Hansen
Alma Mater William Jewell, '22

TEAM INFORMATION

2023 Record	30-24
SEC Record / Finish	10-20 / 7th-Eastern
Letterwinners Returning / Lost	18 / 16
Starters Returning / Lost	3 / 7
Pitchers Returning / Lost	10 / 6
Newcomers	20

MIZZOU MOMENT

March 11, 2001...Mizzou blanked Kansas by a 1-0 score, as the trio of Shaun Marcum, Pete Sansone and Ryan Stegall held the Jayhawks to six hits in a pitchers' duel that gave the Tigers a series win over their rivals.

The Tigers plated the game's lone run in the seventh inning. With one out, **Kurt Propst** singled to center field. **W.T. Hoover** entered the game as a pinch-runner for Propst and stole second base. **Wes Fewell** walked to bring up **Luke Cassis**, who doubled to center to score Hoover.

Stellar defensive play allowed MU to make the run stand. In the ninth, the Tigers turned a 5-4-3 double play to end the game, after Kansas put runners on first and third with one out. The twin-killing gave Stegall his third save of the season and Marcum his first collegiate victory after tossing four hitless innings to start the game.

Missouli	.دعد	.500	TU	JJU		عد	10/	J4	J	~	154	- 20	υ		70	JJ	TU			+10	U	/	C T
Kansas	.310	.953	14	462	1	08	143	32	2	23	108	3 24	8 .5	537	70	20	83	14	4 .4	416	8	1	8
PITCHING	ERA	WHIP	W-L	G	CG	SH	S۷	IP	Н	R	ER	ВВ	SO	2B	3B	HR	AB	BAA	WP	НВР	вк	SFA	SHA
Missouri	5.72	1.46	8-8	16	0	0	4	137.0	147	99	87	53	140	26	6	16	538	.273	22	24	2	9	10
Kansas	4.39	1.39	9-5	14	0	0	1	121.0	111	75	59	57	124	16	6	10	458	.242	9	18	0	2	5

SERIES HISTORY

- Tuesday's game will mark the 351st meeting of the Tigers and Jayhawks.
- Mizzou holds a 219-129-2 all-time edge over KU.
- The Tigers have won 68 of the 120 games played in the series in Lawrence, but just one of the last seven contests at Hoglund Ballpark (dating back to 2010).
- Last year, the Tigers claimed an 8-3 win over KU at Kauffman Stadium (March 22) in Kansas City, before finishing the season sweep with a 9-7 victory in Columbia (May 2).
- Offense has been the story in the last seven games in the series, with the Tigers averaging 9.4 runs per outing in going 5-2 vs. the Jayhawks.

SCOUTING MISSOURI

- Missouri posted a 30-24 regular-season finish last spring, including a 10-20 SEC mark.
- Kerrick Jackson was named the 15th head coach in Mizzou history in June, returning to Columbia to lead a program for which he served as an assistant coach from 2011-15 under Mizzou Hall of Fame head coach (and current pitching coach) Tim Jamieson.
- The Tigers return three regular starters from last season, led by senior INF/OF Trevor Austin, who batted .311 with eight homers and 10 steals to help bolster the MU offense.
- Senior INF Matt Garcia turned in a solid debut season with the Tigers, providing clutch hitting and lock-down defense on the MU infield.
- Additionally, junior INF Justin Colon returns for Mizzou and earning significant playing time at shortstop over each of his first two seasons in Columbia.
- MU should also receive a lift from sophomore INF Jackson Lovich and junior OF Juju Stevens, who each made key contributions in limited duty in 2023.
- Several newcomers could also make early contributions, including junior INF Danny Corona, who helped Wake Forest to a 2023 College World Series berth, C Jedier Hernandez, a standout behind the plate for Seton Hall the last two seasons, and sophomore OF Jeric Curtis, a Texas Tech transfer who brings significant speed to the Tiger outfield and batting order.
- On the mound, sophomore RHP Logan Lunceford is back to help anchor Mizzou's weekend rotation after posting 68 strikeouts to lead all SEC freshman hurlers last spring.
- Junior LHP Javyn Pimental also contributed mightily to the Tigers' mound efforts in 2023, making eight starts for the Tigers.
- Mizzou should also benefit from the potential return of a pair of veterans who missed significant time last spring; LHP lan Lohse and RHP Carter Rustad missed significant portions of 2023 due to injury following promising starts to the campaign.
- New arms like RHP Xavier Lovett and RHP Bryce
 Mayer could compete for starting rotation spots, while
 RHP Jacob Peaden may give the back end of the
 Tigers' bullpen a strong presence.

MIZZOU BY THE NUMBERS

- Missouri is coming off a 30-win campaign last spring, which marked the 20th time the Tigers reached the 30-win plateau in the last 30 seasons, as well as the 35th time overall.
- 1B Jackson Lovich leads the Tigers with 19 RBIs and brings a career-best 11-game hit streak into Tuesday's contest.

- Lovich has reached base safely via a hit or walk in all 16 contests this season and is hitting .395 over the course of his current hit streak that dates back to February 24.
- LHP Daniel Wissler struck out a career-best five hitters in his last start, March 5 vs. Lindenwood.
- INF Justin Colon registered his first four-hit game as a Tiger vs. Northern Kentucky (March 3). The junior also posted career bests for runs scored (4) and RBIs (5) vs. NKU.
- 2B Trevor Austin leads the club with seven home runs after bingeing on Purdue Fort Wayne pitching with four round-trippers in four games last weekend.
- Austin has been red-hot over the last 10 games, hitting .412 (14-for-34) with five homers and 13 RBIs, as well as an OPS of 1.535.
- OF Jackson Beaman has been lethal at the plate over the same stretch as well, batting .500 (7-for-14) with three round-trippers, 12 RBIs and a club-leading .680 on-base percentage.
- C Jedier Hernandez has gunned down three would-be basestealers on the season.
- RHP Ben Pedersen logged three consecutive scoreless relief outings as part of his return from a two-year absence due to injuries. The 6-foot-6 Minnesota native has allowed just two hits over a combined 4.0 innings to date.
- OF Thomas Curry enjoyed a debut to remember at Cal Poly, as the freshman paced all Mizzou hitters with his .444 average, while homering and driving in four runs.
- RHP Carter Rustad notched career victory No. 15
 Saturday with 6.0 strong innings in MU's win over PFW.
- Over their last 21 1/3 combined innings, Mizzou starting pitchers have posted a 1.26 ERA.
- As a team, Mizzou has been hit by 35 pitches this season, good for fourth in the SEC.
- RHP Jacob Peaden shares the SEC lead for saves (3 and ranks second in games finished (5).
- The Tigers rank fourth in the conference in stolen bases (21) as well, led by OF Jeric Curtis' five steals.
- In their last 16 home games at Taylor Stadium dating back to May 2, 2023, the Tigers have hit .335 (175-for-523) as a team with 42 home runs, while averaging 11.0 runs per contest.
- All 13 Mizzou hitters who came to the plate in Sunday's 20-2 rout of Purdue Fort Wayne recorded at least one hit, while seven different Tigers drove in multiple runs in the victory.
- In its 28-10 rout of Northern Kentucky on March 2, Mizzou scored 14 times in the first inning, marking its biggest rally since 2005.
- The Tigers' 28 runs in the victory not only marked the most for an SEC squad this season, but also represented their top single-game total since a 28-2 win over Arkansas-Pine Bluff on March 24, 2010.

SCOUTING KANSAS

- Under second-year head coach Dan Fitzgerald, the Jayhawks are off to a 9-5 start after taking two of three from No. 3 TCU to open the Big 12 season over the weekend.
- The Jayhawks are hitting .310 as a team, as the duo of OF Lenny Ashby (.375) and C Jake English (.357) have combined for 11 home runs and 28 RBIs to lead KU.
- On the hill, KU has fashioned a 4.39 ERA, led by RHP Patrick Steitz's 0.96 mark.
- RHP **Hunter Cranton** has been KU's most dependable arm out of the bullpen, logging seven consecutive scoreless outings to start the season.

				SE	C STA	NDINGS
EASTERN DIVIS	ION					WESTER
SCHOOL	SEC	SEC%	OVERALL	Н	Α	SCHOOL
Georgia	0-0	.000	16-1	13-1	1-0	Texas A&I
Tennessee	0-0	.000	15-1-1	13-0-1	0-0	Alabama
Vanderbilt	0-0	.000	14-3	11-3	0-0	LSU
Kentucky	0-0	.000	13-3	8-2	3-0	Arkansas
South Carolina	0-0	.000	13-3	13-1	1-1	Auburn
Florida	0-0	.000	10-5	7-3	3-2	Mississip
Missouri	0-0	.000	8-8	4-5	3-3	Ole Miss

WESTERN DIVISION					
H A	A				
2-0 1-	-0				
2-0 2-	-0				
3-2 2-	-0				
1-1 0-	-0				
3-2 0-	-0				
1-4 0-	-0				
D-3 2-	-2				
	3-2 O				

*Through March 10

HOME COOKIN'

- Mizzou has found the friendly confines of Taylor Stadium much to its liking over a recent offensive surge spanning the last seven home games of the 2023 campaign and its first nine home contests of the new season.
- Since May 2 of last year, the Tigers have hit .335 as a team while homering 42 times and averaging 11.0 runs per outing.
- Over the same stretch, Mizzou has scored in doubledigits nine times and registered at least 10 hits 10 times in going 10-6 at Taylor.
- 2B Trevor Austin has been the key linchpin in the Tigers' power surge at Taylor, clubbing seven of MU's 42 home runs over the 16-game span.

LOVIN' LOVICH

- 1B Jackson Lovich will bring a career-best 11-game hit streak into Tuesday's game.
- The sophomore from Overland Park, Kan., is hitting .357 (17-for-43) with four of his five home runs on the season and 15 RBIs during the same stretch.
- Lovich has slugged .721 for the season and has reached base safely via a hit or walk in all 16 contests in 2024.
- He also leads the Tigers in multi-hit (7) and multi-RBI (6) games and ranks 14th in the SEC in hitting (.377).

WELCOME MATT

- INF Matt Garcia barely missed a beat in his twoweek absence due to injury to start the 2024 season, logging a 2-for-3 afternoon in his first start of the year March 5 in Mizzou's win over Lindenwood.
- The Orlando, Fla., product reached base in three of his four trips to the plate, including back-to-back singles and a stolen base.
- Since Garcia's return to the Tigers lineup, the Mizzou offense has hit .329 and averaged 10.0 runs per game.
- Garcia started 37 games on the Tigers infield in his first season with Mizzou last spring and will once again provide a defensive anchor for MU after fielding at a .977 clip in 2023.

TARGET: TREVOR

- 2B Trevor Austin has made a habit of reaching base throughout his four-year career with the Tigers, particularly when it comes to serving as a target, logging 37 free bases due to hit by pitches.
- Austin, the SEC's active leader in HBPs, was hit by a pitch four times during Mizzou's initial home stand of the season, running his 2024 total to eight HBPs, which ranks third in the SEC.
- As a result, the Jefferson City native has climbed to fourth on Mizzou's career HBP chart, passing Brock Bond and Dan Opel on March 5 when he was hit by a

- pitch in the seventh inning of MU's 5-4 victory over Lindenwood.
- Austin is six HBPs away from matching Jacob Priday's career total of 43 in the No. 3 position on the list.
- John McKee (2004-07) owns the Tigers' all-time mark of 70 HBPs, and John Hay (1989-93) ranks second with 51 HBPs.

FRESH LOOK

- Mizzou has received contributions from up and down its roster, but the Tigers' talented crop of freshmen have been perhaps their most consistent performers.
- MU's four primary freshman position players —SS
 Drew Culbertson, OF Thomas Curry, OF Tucker Moore and OF Kaden Peer — each rank among the Tigers' top batters offensive contributors.
- The quartet has combined to hit .275 (50-for-182) with four homers and seven stolen bases (in seven attempts) through 16 games.
- Culbertson has logged three multi-hit outings to date, hitting .273 overall while starting 11 games at shortstop.
- Moore has spent time in the leadoff spot in the MU batting order, recording four multi-hit performances and reaching base safely in 13 of his 15 games.
- Curry has hit a pair of homers and notched four multi-RBI efforts, while drawing a team-best 10 walks.
- Peer has heated up as well, registering his first threehit effort Sunday vs. Purdue Fort Wayne.
- Additionally, C Mateo Serna has contributed at the plate, driving in three runs in last week's victory over Lindenwood. The Florida native doubled in his first atbat as a Tiger at Cal Poly (Feb. 17) and has made seven starts behind the plate for MU.

MIZZOU CAREER HIT BY PITCH

NO.	PLAYER	YEARS	HBP
1.	John McKee	2004-07	70
2.	John Hay	1989, 91-93	51
3.	Jacob Priday	2005-08	43
4.	Trevor Austin	2021-pr	37
5.	Brock Bond	2006-07	36
	Dane Opel	2010-13	36
7.	Ryan Stegall	1999-01	34
8.	Conner Mach	2009-12	33
	Luke Mann	2019-23	33
10.	Ryan Ampleman	2009-11	32
	Trey Harris	2015-18	32
	Jayce Tingler	2000-03	32

* HBP totals available beginning with 1979 season

A HUB FOR MID-MISSOURI

- The University of Missouri generates \$5 billion in economic impact for the state of Missouri.
- The larger University of Missouri System, comprised of four universities, generated \$6.5 billion in economic impact on the Show Me State.
- The University of Missouri supports nearly 50,000 direct and indirect jobs, both full and part time, in the state.
- Mizzou Athletics generated \$319.1 million in economic impact over the last fiscal year.
- The Tigers support and sustain 3,591 jobs annually.
- Mizzou Athletics has generated \$15.9 million in state and local taxes.

MIZZOU RECORD WHEN...


14112200	TALOUND WITHIN	
at Taylor	Stadium:	4-5
Away:		3-3
Neutral S	Site:	1-0
Day Gam	nes:	6-5
_	ames:	
vs. LHP s	starter:	0-4
vs. RHP s	starter:	8-4
Mizzou s	scores first:	4-2
Opponen	nt scores first:	4-6
Mizzou s	scores 0-2 runs:	0-2
Mizzou s	scores 3-5 runs:	3-3
Mizzou s	scores 6-9 runs:	1-2
Mizzou s	scores 10+ runs:	4-1
Opponen	nt scores 0-2 runs:	3-0
Opponen	nt scores 3-5 runs:	3-2
Opponen	nt scores 6-9 runs:	1-4
Opponen	nt scores 10+ runs:	1-2
Leading	after 6 innings:	7-2
Tied afte	er 6 innings:	0-0
Trailing a	after 6 innings:	1-6
Leading	after 7 innings:	5-2
Tied afte	er 7 innings:	1-0
Trailing a	after 7 innings:	0-6
Leading	after 8 innings:	4-2
Tied afte	er 8 innings:	0-0
Trailing a	after 8 innings:	1-5
Mizzou h	nits a HR:	7-5
	doesn't hit a HR:	
1-run gar	mes:	2-2
Walk-off	fs:	0-0
	nings (home):	
Extra inn	nings (away/neutral):	1-0
Series op	peners:	0-4
Series fir	nales:	3-1
Come-fro	om-behind wins:	3
Monday:		0-0
Tuesday:	r	1-1
Wedneso	day:	0-0
Thursday	у:	1-0
Friday:		1-4
Saturday	y:	3-2
Sunday:		2-1

#MIZZOUMADE IN MLB

Pete Fairbanks	Tampa Bay Rays
Kyle Gibson	St. Louis Cardinals
Tanner Houck	Boston Red Sox
Max Scherzer	Texas Rangers

IN MiLB

Konnor AshClearwater Threshers (Phillies
Ian BedellPeoria Chiefs (Cardinals)
Jacob CantleberryTulsa Drillers (Dodgers)
Chris CorneliusReading Fightin' Phils (Phillies)
Josh DayHillsboro Hops (Diamondbacks)
Drew GarrettClearwater Threshers (Phillies)
Robbie GlendinningNW Arkansas Naturals (Royals)
Trey HarrisHarrisburg Senators (Nationals)
Nathan LandrySalem Red Sox (Red Sox)
Josh LesterNorfolk Tides (Orioles)
Reggie McClainSWB Railriders (Yankees)
Spencer MilesSan Jose Giants (Giants)
Kameron MisnerDurham Bulls (Rays)
Bryce Montes de OcaSyracuse Mets
Torin MontgomeryJupiter Hammerheads (Marlins)
Michael Plassmeyer Lehigh Valley Iron Pigs (Phillies)
TJ SikkemaNW Arkansas Naturals (Royals)
Rob ZastryznyNashville Sounds



WELCOME WAGON

- Nineteen different players have made their Mizzou debuts over the first four weeks of the season.
- In the Tigers season opener at Cal Poly, seven newcomers found their names in the lineup: RHP Bryce Mayer, 3B Danny Corona, C Jedier Hernandez, DH Thomas Curry, CF Jeric Curtis, SS Drew Culbertson and LF Tucker Moore.
- On the mound, several new faces contributed to the Tigers' series win, with LHP Ryan Magdic and RHP Jacob Peaden combining for 4.0 hitless innings of relief in a 3-1 victory, while RHP Charlie Miller and C Mateo Serna also saw action in game three.
- Last week, OF Kaden Peer made a pair of starts in the outfield, while RHP Kaden Jacobi, RHP Victor Quinn and RHP Josh McDevitt all made their first appearances for the Tigers in San Diego.
- On MU's recently completed home stand, four more newcomers have introduced themselves to the Mizzou faithful: RHP Miles Garrett made his debut as a Tiger vs. SEMO, before RHP Xavier Lovett and OF RJ Jimerson made their first appearances for vs. NKU (March 2) and RHP Ben Smith worked an inning in Sunday's series finale with Purdue Fort Wayne.

ROAD TO REDEMPTION

- RHP Miles Garrett is one of two MU hurlers returning from lengthy absences due to injuries. RHP Ben Pedersen also returned from a lengthy absence February 24 with his first mound appearance for the Tigers since May 15, 2021.
- Both Garrett and Pedersen missed all of the 2022 and 2023 seasons due to their injuries.
- Pedersen has been nearly untouchable so far in 2024, logging scoreless outings in three of those. In two of his three outings at Taylor Stadium, he worked hitless innings vs. SEMO (Feb. 27) and NKU (March 3).

NON-CON DOMINATION

- Mizzou has claimed eight nonconference victories over the first four weeks of the season, continuing a string of recent dominance in nonconference play.
- The Tigers logged a 20-3 mark against non-SEC foes last spring, after going 18-3 in nonconference play in 2022
- MU has an overall mark of 46-14 in non-SEC competition since the start of the 2022 season.
- Over the last decade, the Tigers' dominance has been equally as pronounced, with MU winning nearly 100 more nonconference games than it has lost (173-74), good for a .700 winning percentage.

NOW THAT'S A RALLY

- Mizzou utilized a first-inning rally of historic proportions to log its first home victory of 2024 — a 28-10 rout of Northern Kentucky (March 2).
- The Tigers sent 17 batters to the plate in scoring 14 runs in the opening frame, marking their biggest inning since a 17-run rally vs. Texas Tech on April 1, 2005
- In that 25-0 win over Texas Tech, current Tiger
 assistant coach Bryson LeBlanc factored prominently
 in the Tigers' key rally, walking twice and scoring
 before grounding out in a second inning that saw 23
 MU hitters come to the plate.

TIGERS AT THE TURNSTILES

- Mizzou shattered its program record for total home attendance last spring, drawing 37,133 fans over 23 dates to eclipse the previous program mark of 31,450 (2008).
- MU finished its 2023 home campaign with its 20th crowd of 1,000 or more fans — and its 17th in a row.
- Mizzou ran its streak of consecutive crowds of 1,000 or more to 21 in a row (until March 5).
- In its 23 home dates at Taylor Stadium, the Tigers drew five crowds of at least 2,000 fans, as well as an average of 1,614 spectators per date, both of which represent high-water marks for the program.
- Last season's attendance growth marked a 43-percent increase in average home attendance from the 2022 season, when MU drew 1,127 fans per home date (and 28,181 for the entire season).

TIGER TRAILBLAZER

- Kerrick Jackson has already enjoyed a personal moment of 'NOW' as the St. Louis product became the first Black head coach in SEC history with his appointment to the Tigers' top job.
- Jackson also picked up a significant honor from Baseball America in December, earning the publication's 2023 Trailblazer of the Year honor.
- Jackson has left his mark in just four seasons as a
 Division I head coach, including leading Southern to
 the 2019 Southwestern Athletic Conference crown and
 an NCAA Regional berth, as well as guiding Memphis
 to its first winning season in six years last spring.
- Additionally, Jackson has impacted the college baseball landscape through his work on the American Baseball Coaches Association's Diversity in Baseball Committee, a body for which he has served as chairman since its creation in 2018. The council works to improve diversity in the coaching ranks through a professional development program and an increased focus on youth baseball.

TIGERS IN THE MLB DRAFT

- Four 2023 Missouri baseball standouts continued the Tigers' tradition of professional talent production with their selections in the MLB Draft in July.
- P **Chandler Murphy** was taken by Tampa Bay in the

MIZZOU NONCONFERENCE SUCCESS

YEAR	VS. NON-SEC SCHOOLS	.PCT
2024	8-8	.500
2023	20-3	.870
2022	18-3	.857
2021	7-14	.333
2020	11-5	.688
2019	21-5	.808
2018	22-3	.880
2017	21-5	.808
2016	17-8	.680
2015	14-11	.560
2014	14-9	.609
TOTAL	173-74	.700

MIZZOU HOME ATTENDANCE

NO.	SEASON	TOTAL	AVG.
1.	2023	37,133	1,614
2.	2008	30,450	1,210
3.	2019	29,737	1,101
4.	2022	28,181	1,127
5.	2007	26,957	1,037
6.	2016	26,044	930
7.	2018	25,912	864
8.	2017	25,796	832
9.	2012	24,581	820
10.	2006	23,906	886

12th round (363rd overall), before 3B **Luke Mann** was picked by Oakland in the 14th round (406th overall) on the final day of the draft.

The two selections doubled Mizzou's 2023 crop
of draftees to a total of four, joining fourth-round
selection P Austin Troesser (New York Mets) and P
Zach Franklin (Chicago White Sox), who were picked
on day two of the draft.


IN THE 'NOW'

- New Tiger bench boss Kerrick Jackson has undertaken the challenge of revitalizing Missouri's tradition-rich program, part of which has included a re-branding of sorts.
- Casual observers of any number of Mizzou's fall or preseason workouts will undoubtedly have taken note of a new and unique slogan around Taylor Stadium.

 Jackson and his staff introduced the #MizzouNDW branding an acronym for No Opportunity Wasted providing his student-athletes an entirely new way of approaching the game and the way they go about working to achieve their common goal of returning Mizzou to national prominence.
- #MizzouNOW was developed with a focus on appreciating the present and working toward taking advantage the opportunities immediately in front of the Tigers.

GOING DEEP

- Mizzou powered up to hit nine home runs last week and has now out-homered the opposition, 24-16.
- The Tigers are 7-5 when hitting at least one home run and 1-3 when they fail to go deep.
- Eleven different Tigers have homered in the first 16 games, continuing a recent trend that was evident in 2023, when 14 different Tigers hit at least one homer.
- 2B Trevor Austin and 1B Jackson Lovich have powered the early attack for MU. Austin clubbed three homers in four games at the Tony Gwynn Legacy series (Feb. 22-24), then pounded four balls out of the yard in this past weekend's series with PFW.
- Lovich blasted his fifth homer of the season Sunday vs. PFW.
- Austin has produced a pair of two-homer games, first in a 6-3 win over CSUB (Feb. 22), as well as this past Saturday's 11-1 victory over PFW.
- Two Tigers—SS Drew Culbertson and OF Isaiah
 Frost hit their first collegiate home runs as part of
 a three-homer barrage by the Tigers in the second
 inning vs. CSUB.
- The long ball for Frost not only represented his first HR as a Tiger, but also his first hit.
- In their last 29 games, extending back to April 29, 2023, 19 different Tigers have combined to hit 57 round-trippers.
- In their last 16 games at Taylor Stadium, the Tigers have gone deep a mind-boggling 42 times.
- MU clubbed 79 homers in 2023, which represented the program's top total since the 1998 squad blasted a school-record 110 hombs.
 - Mizzou reached the 75-home run plateau on just four previous occasions 1998, 1988, 1986 and 1985.



COMING HOME

- Head coach Kerrick Jackson did not have to look far when adding the initial pieces of his Mizzou coaching staff. He selected former Tiger head coach Tim Jamieson for his pitching coach, completing a homecoming for the Mizzou Athletics Hall of Famer.
- Jamieson brings 28 years of coaching experience on the Missouri campus into his new role as the Tigers pitching coach.
- In 22 seasons as Mizzou's head baseball coach, Jamieson led the Tigers to 698 wins, trailing only Gene McArtor (733) on MU's coaching wins list.
- He coached eight All-Americans at Mizzou and saw 75 of his players drafted, including 19 Major Leaguers.
- Jamieson returns to his hometown of Columbia after serving as pitching coach under Jackson in his lone season at Memphis, where the duo helped lead the Tigers to their first winning season since 2017.
- Prior to his stop at UM, Jamieson spent three seasons (2020-22) as pitching coach at Southern Illinois, helping the Salukis compile a 96-42 record.
- Jamieson garnered 1996 Big 8 Coach of the Year and 2007 Big 12 Co-Coach of the Year honors, as his Missouri teams won 35 games or more nine times during his head coaching career.
- He led Mizzou to seven consecutive NCAA postseason appearances from 2003 to 2009, including the program's first Super Regional berth in 2006. He was also selected to lead USA Baseball's Collegiate National Team as head coach in 2011.
- Jamieson, a graduate of Columbia Rock Bridge High School, is married to a Mizzou graduate, the former Cindy Thornton.

SPEAKING OF HOMECOMINGS...

- Another new Mizzou assistant coach (and former Tiger) is making a return to his old stomping grounds.
 Bryson LeBlanc joined Jamieson on Kerrick Jackson's first MU staff after spending five seasons on the coaching staff at UC San Diego.
- LeBlanc, who was named one of D1Baseball.com's picks for its '100 Assistant Coaches Athletic Directors Should Know' list this past fall, patroled the MU outfield for Jamieson on the previously mentioned 2006 Regional-winning club.
- He helped guide UC San Diego through its transition to the NCAA Division I level, including a 34-18 campaign last spring that culminated in the program's first Big West Conference title.
- In all, 46 of LeBlanc's former players have been selected in the MLB Draft, including 14 who have been taken in the top 10 rounds. Six of those have advanced to the big leagues.

HALL WORTHY

- Even before his return as a member of the Tigers' new coaching staff, Tim Jamieson knew he'd be making a trip to Columbia in 2023 after his selection for induction to the Missouri Intercollegiate Athletics Hall of Fame in late May.
- Jamieson became the fourth former Tiger head baseball coach to be tabbed for Mizzou's highest athletic honor, joining Don Faurot, John 'Hi' Simmons and Gene McArtor
- Jamieson took the Tigers to a Big Eight Conference championship in 1996, completing a worst-to-first turnaround – the first in Big Eight history – and in 2012 the Tigers won the Big 12 Conference Tournament title.
- Overall, he took nine teams to the NCAA Tournament, including seven straight appearances from 2003-09 and a Super Regional trip in 2006.

SHOW-ME STATE TO THE SHOW

- Tiger great P Max Scherzer claimed his second World Series title with the Texas Rangers' first world championship in a five-game series with Arizona.
- Scherzer became the fourth Tiger to earn multiple World Series championships, adding to his 2019 title with Washington.
- Another former Mizzou stalwart, Rangers special assistant to the G.M. Ian Kinsler (2003), also claimed his second World Series ring with the victory, following his first title as an active player with Boston in 2018.
- In all, eight Mizzou baseball alums have won World Series titles as players: in addition to Kinsler (2018) and Scherzer (2019 and 2023), Homer Summa (1929 and 1930), Darold Knowles (1973 and 1974), Mike Shannon (1964 and 1967), Glenn Wright (1925), Charlie James (1964) and Tim Laudner (1987) also claimed Fall Classics.

TIGERS ON THE TUBE

- Missouri is slated to appear in eight linear broadcasts on the ESPN family of networks over the course of the 2024 season.
- Mizzou's SEC matchups and select non-conference games will stream on SEC Network+.
- Tuesday's contest with Kansas will be streamed live on ESPN+.

KERRICK JACKSON

FIRST YEAR • NEBRASKA '99

A veteran coach with experience at all levels of baseball, **Kerrick Jackson** was tabbed as Missouri's 15th head coach in June 2023.

Since that time, Jackson has undertaken the challenge of revitalizing the Tigers' tradition-rich program. These efforts have included hiring a diverse staff, recruiting a new-look roster and providing his pupils an entirely new way of approaching the game—and the way they go about working to achieve their common goal of returning Mizzou to national prominence.

While the work is well underway, Jackson will officially become the first Black Southeastern Conference head baseball coach to lead his team into action when the Tigers open their 2024 campaign in February. Furthermore, he will be just the fourth Black collegiate coach to guide a Power Five baseball program and the first to do so since the 2021 season.

In recognition of these efforts, *Baseball America* named Jackson its 2023 Trailblazer of the Year in December, capping an already historic year for the new Mizzou coach.

In addition to his success on the diamond as a collegiate coach, including leading Southern University to the 2019 Southwestern Athletic Conference crown and an NCAA Regional berth and guiding the University of Memphis to its first winning season in six years last spring, Jackson continues to serve as a relentless advocate for minorities in college baseball, especially in the coaching ranks. He helped form the American Baseball Coaches Association's Diversity in Baseball Committee and has served as its chairman since its creation in 2018. That body works to improve diversity in the coaching ranks through a professional development program and an increased focus on youth baseball.

Jackson returned to Columbia after having served as a Mizzou assistant from 2011-15. Known as a developer of players, a tireless recruiter, and a strong talent evaluator, Jackson is a well-respected leader in baseball circles, serving on the American Baseball Coaches Association Board of Directors and as chair of their Diversity in Baseball committee.

Prior to his season at Memphis, Jackson was the President of the MLB Draft League from 2020-22, a six-team summer baseball league sponsored by Major League Baseball and featuring a split-season amateur-professional format.

Jackson served as the head coach at Southern University from 2018-20, where he took a nine-win team in 2018 to 32 wins, a conference championship, and the NCAA Tournament the following season, earning SWAC and Louisiana Sports Writers Association Coach of the Year accolades. His 2018 Jaguar team boasted the athletic department's highest men's team GPA and received national recognition for its community service efforts.

Jackson worked for the Boras Corporation as a certified player agent for two years from 2016-17, where he identified prep and college players with the best chance to develop into Major League talent.

He served as an assistant coach and recruiting coordinator at Mizzou from 2011-15, working with the Tigers' hitters, outfielders, and infielders. Mizzou made back-to-back trips to the Big 12 Conference Tournament Championship in 2011-12, culminating with the program's first Big 12 title in 2012. The Tigers had multiple nationally-ranked recruiting classes, including 24th in 2012, 12th in 2014 and a consensus Top-30 class in 2015.

Before heading to Missouri, Jackson served as the Midwest Area Scouting Supervisor for the Washington Nationals from 2008-10, overseeing Missouri, Kansas, Arkansas, Iowa, Nebraska and the Dakotas.

His other collegiate coaching stops include assistant stints at St. Louis Community College-Meramec (2008), Nicholls State (2006-07), Jefferson (Mo.) College (2004-05), Coffeyville (Kan.) Community College (2003),



Emporia State (2002) and Fairfield (2001). Jackson also has extensive experience in the summer collegiate leagues, as he has coached in the Cape Cod League and New England Collegiate Baseball League.

Jackson spent two years at St. Louis Community College-Meramec as a student-athlete, where the team finished third at the JUCO World Series in 1995. Following that, he played at Bethune-Cookman University in 1996, leading the squad to its first-ever conference championship and regional appearance. Jackson concluded his playing career at Nebraska in 1997, graduating in 1999 with a bachelor's degree in sociology.

Jackson and his wife, Talia, have two sons, Zion and Lazarus.

THE JACKSON FILE



PERSONAL INFORMATION Hometown: St. Louis, Mo.

Wife: Talia

Children: Zion and Lazarus
Education: Nebraska (1999)
Years in Coaching: 18th
Twitter: @Im_That_Dad_KJ
Instagram: @im_that_dad_kj

COACHING CAREER

Years	School/Org.	Position
2001	Fairfield	Assistant Coach
2002	Emporia State	Assistant Coach
2003	Coffeyville CC	Assistant Coach
2004-05	Jefferson College	Assistant Coach
2006-07	Nicholls State	Assistant Coach
2008	STL CC-Meramec	Assistant Coach
2008-10	Nationals MW Area	Scouting Supervisor
2011-15	Missouri	Assistant Coach
2016-17	Boras Corp.	Certified Player Agent
2018-20	Southern	Head Coach
2020-22	MLB Draft League	President
2023	Memphis	Head Coach
2024	Missouri	Head Coach

JACKSON'S HEAD COACHING RECORD

YEAR	SCHOOL	OVERALL	CONFERENCE	NOTABLE
2018	Southern	9-33	6-15	Highest team GPA at Southern
2019	Southern	32-24	18-6	SWAC Tournament Champions/NCAA Starkville Regional berth
2020	Southern	6-10	3-0	COVID-19 shortened season
2023	Memphis	29-28	10-14	First winning season since 2017/Four All-AAC honorees
2024	Missouri	8-8	0-0	2023 Baseball America Trailblazer of the Year
TOTALS	Southern (3 years)	47-67	27-21	
	Memphis (1 year)	29-28	10-14	
	Missouri (1 year)	8-8	0-0	
	Career (5 vears)	84-103	37-35	

March 12 • at Kansas 2024 RESULTS

2024 RECORD: 8-8 [HOME: 4-5; ROAD: 3-3; SEC: 0-0; NEUTRAL: 1-0]

DATE	OPPONENT	SCORE	INNS	OVERALL	SEC	PITCHER OF RECORD	ATT.	TIME
FEB 16, 2024	at CAL POLY-1	L, 2-3	9	0-1	-	MAYER (0-1)	-	2:18
FEB 16, 2024	at CAL POLY-2	W, 3-1	9	1-1	-	RUSTAD (1-0)	1829	2:27
FEB 17, 2024	at CAL POLY	W, 12-8	9	2-1	-	WISSLER (1-0)	1139	3:20
FEB 22, 2024	vs CSU BAKERSFIELD	W, 6-3	9	3-1	-	LUCAS (1-0)	122	2:54
FEB 23, 2024	at SAN DIEGO STATE	L, 3-10	9	3-2	-	MAYER (0-2)	1127	3:10
FEB 24, 2024	at UC SAN DIEGO-1	L, 4-8	9	3-3	-	RUSTAD (1-1)	-	2:40
FEB 24, 2024	at UC SAN DIEGO-2	W, 5-4	11	4-3	-	PEADEN (1-0)	466	3:39
FEB 27, 2024	SOUTHEAST MISSOURI	L, 3-8	8	4-4	-	WISSLER (1-1)	1522	2:33
MAR 1, 2024	NORTHERN KENTUCKY	L, 1-3	9	4-5	-	MAYER (0-3)	1124	2:28
MAR 2, 2024	NORTHERN KENTUCKY	W, 28-10	7	5-5	-	RUSTAD (2-1)	1450	3:06
MAR 3, 2024	NORTHERN KENTUCKY	L, 15-16	9	5-6	-	PEADEN (1-1)	1351	3:38
MAR 5, 2024	LINDENWOOD	W, 5-4	9	6-6	-	WISSLER (2-1)	926	2:31
MAR 8, 2024	PURDUE FORT WAYNE	L, 7-9	9	6-7	-	LOHSE (0-1)	931	2:45
MAR 9, 2024	PURDUE FORT WAYNE-1	L, 7-9	9	6-8	-	N. SMITH (0-1)	-	2:50
MAR 9, 2024	PURDUE FORT WAYNE-2	W, 11-1	8	7-8	-	RUSTAD (3-1)	1056	2:35
MAR 10, 2024	PURDUE FORT WAYNE	W, 20-2	7	8-8	-	LUNCEFORD (1-0)	1313	2:17

March 12 • at Kansas 2024 OVERALL STATISTICS

BATTING

Name	ВА	G-GS	AB	R	Н	2B	3B	HR	RBI	ТВ	SLG%	ВВ	нвр	SO	GDP	OB%	SF	SH	SB	SBA	PO	Α	Ε	FA
Colon, Justin	.381	7-6	21	6	8	1	0	1	9	12	.571	7	0	5	0	.536	0	1	1	1	3	15	2	.900
Lovich, Jackson	.377	16-16	61	18	23	4	1	5	19	44	.721	9	4	13	0	.474	2	0	3	3	115	7	2	.984
Beaman, Jackson	.364	11-7	22	12	8	2	0	3	12	19	.864	9	2	6	0	.559	1		0	0	19	0	0	1.000
Hernandez, Jedier	.361	9-9	36	11	13	4	0	1	11	20	.556	2	3	4	1	.429	1	0	1	1	70	5	2	.974
Austin, Trevor	.345	16-16	58	18	20	5	1	7	16	48	.828	5	8	8	0	.465	0	3	0	2	27	40	1	.985
Garcia, Matt	.333	6-5	21	6	7	1		0	6	8	.381	2	1	2	0	.400	1	0	2	2	2	7	1	.900
Frost, Isaiah	.333	5-2	9	4	3	1	0	1	4	7	.778	4		4	0	.538	0		0	0	7	0	0	1.000
Curry, Thomas	.304	13-13	46	15	14	6		2	14	26	.565	10	4	14	1	.459	1	1	0	0	1	1	0	1.000
Moore, Tucker	.276	15-15	58	15	16	3	0	1	4	22	.379	8	3	16	0	.391	0	0	2	2	26	0	0	1.000
Culbertson, Drew	.273	12-11	44	9	12	1	0	1	2	16	.364	3	1	17	2	.333	0		4	4	17	22	4	.907
Stevens, Juju	.250	1-1	4	0	1	0	0	0	0	1	.250	0	1	2	0	.400	0	0	1	1		0	0	.000
Peer, Kaden	.235	10-10	34	8	8	1	0	0	8	9	.265	5	3	5	0	.381	0	1	1	1	18	0	0	1.000
Daniels, Brock	.222	5-2	9	1	2	0		1	4	5	.556	3		4	0	.385	1	0	0	1		1	0	1.000
Curtis, Jeric	.211	10-10	38	2	8	2	1	0	4	12	.316	3	2	13	0	.302	0	1	5	6	22	0	0	1.000
Jimerson, RJ	.200	3-1	5	1	1		0	0	1	1	.200	0	1	1	0	.333	0		0	0	3	0	0	1.000
Serna, Mateo	.185	8-7	27	3	5	2	0	1	6	10	.370	1	1	9	1	.241	0	0	0		72	2	3	.961
Corona, Danny	.178	13-13	45	3	8	1	0	0	4	9	.200	7	1	13	1	.296	1	0	1	1	6	15	0	1.000
Totals	.292	16-16	538	132	157	34	3	24	124	269	.500	78	35	136	6	.410	8	7	21	25	411	129	17	.969
Opponents	.273	16-16	538	99	147	26	6	16	90	233	.433	53	24	140	8	.359	9	10	15	20	406	144	11	.980

LOB - Team (128), Opp (126). OPs turned - Team (8), Opp (9). CI - Team (2), Serna 1, Hernandez 1. IBB - Team (1), Curry 1. Picked off - Austin 2, Culbertson 1.

PITCHING

Name	ERA	W-L	G-GS	CG	SHO	sv	IP	н	R	ER	ВВ	SO	2B	3B	HR	AB	BAA	WP	НВР	BK	SFA	SHA
Pedersen, Ben	2.25	0-0	4-0	0	0/0	0	4.0	2	1	1	1	2	0	0	0	12	.167	1	1	0	2	0
Rustad, Carter	2.33	3-1	4-4		0/0	0	19.1	13	8	5	2	19	3	0	2	73	.178	1	6	0	0	
Pimental, Javyn	2.84	0-0	3-2	0	0/0	0	12.2	13	5	4	2	17	2		1	49	.265	1	1	0		1
Magdic, Ryan	3.38	0-0	4-0	0	0/0	0	8.0	7	3	3	3	11	1	1	1	30	.233	2		1	1	
Miller, Charlie	3.38	0-0	6-0		0/0	0	5.1	5	2	2	4	9	1		0	19	.263	1		0		
Lucas, Brock	3.52	1-0	3-0		0/0	1	7.2	7	3	3	4	6	2	0	0	30	.233		2	0	0	
McDevitt, Josh	3.60	0-0	5-0		0/0	0	5.0	5	2	2	2	8	1		0	19	.263		2	0		1
Wissler, Daniel	5.11	2-1	5-2		0/0	0	12.1	14	7	7	2	12	2	1	3	50	.280	1	2	0	0	1
Quinn, Victor	5.40	0-0	2-0		0/0	0	1.2	1	1	1	1	1	0		0	5	.200		3	0		
Peaden, Jacob	6.52	1-1	6-0	0	0/0	3	9.2	13	7	7	5	8	3		2	38	.342	1	2	1		4
Mayer, Bryce	6.75	0-3	4-4		0/0		20.0	17	17	15	8	19	7	2	2	75	.227	1	1		1	0
Lunceford, Logan	8.36	1-0	4-4	0	0/0	0	14.0	23	15	13	1	12	2	1	1	63	.365	4	2	0	2	1
Lohse, Ian	8.64	0-1	4-0		0/0		8.1	9	8	8	4	8	1	0	2	33	.273	3			2	0
Smith, Nic	9.64	0-1	6-0	0	0/0	0	4.2	7	5	5	6	3	0		1	18	.389	3	1	0	1	2
Jacobi, Kaden	13.50	0-0	3-0	0	0/0	0	2.2	8	4	4	0	4	1	1	0	15	.533	2	1	0		0
Lovett, Xavier	13.50	0-0	1-0		0/0	0	0.2	1	5	1	4	1	0	0	0	4	.250			0	0	0
Smith, Ben	18.00	0-0	1-0	0	0/0	0	1.0	2	2	2	0		0		1	5	.400	0		0		0
Garrett, Miles	99.00	0-0	1-0	0	0/0	0	0.0	0	4	4	4	0	0	0	0	0	.000	1	0	0	0	0
Totals	5.72	8-8	16-16	0	0/0	4	137.0	147	99	87	53	140	26	6	16	538	.273	22	24	2	9	10
Opponents	8.31	8-8	16-16	0	0/0	2	135.1	157	132	125	78	136	34	3	24	538	.292	24	35	3	8	7

PB - Team (1), Serna 1, Opp (6). Pickoffs - Team (2), Pimental 1, Wissler 1, Opp (3).

2024 BATTING GAME-BY-BAME

March 12 • at Kansas

BATTING

DATE	OPPONENT	АВ	R	н	RBI	2B	3B	HR	ВВ	IBB	SB	CS	НВР	SAC	SF	GDP	K	PO	Α	E	AVG
FEB 16	at Cal Poly-1	32	2	8	2	2	0	0	3	0	0	1	1	0	0	0	8	24	8	1	.250
FEB 16	at Cal Poly-2	31	3	5	3	3	0	1	3	1	0	0	0	1	0	0	15	27	4	2	.206
FEB 17	at Cal Poly	40	12	13	10	5	1	2	2	0	3	1	4	0	0	0	13	27	6	2	.252
FEB 22	vs CSUB	37	6	11	6	3	0	4	3	0	4	0	2	1	0	0	8	27	7	2	.264
FEB 23	at San Diego State	31	3	6	2	0	0	0	6	0	2	0	5	0	0	1	11	24	5	0	.251
FEB 24	at UC San Diego-1	36	4	10	4	1	0	1	2	0	3	0		1	0	0	11	24	6	2	.256
FEB 24	at UC San Diego-2	42	5	11	5	0	0	1	5	0	1	0	1	1	1	0	10	33	13	0	.257
FEB 27	SOUTHEAST MISSOURI	26	3	6	2	1	0	1	3	0	0	1	1	0	0	1	5	24	11	0	.255
MAR 1	NORTHERN KENTUCKY	28	1	4	0	1	0	0	4	0	2	1	1	1	0	1	12	27	11	2	.244
MAR 2	NORTHERN KENTUCKY	34	28	17	27	5	0	2	11	0	1	0	7	0	2	0	8	21	7	2	.270
MAR 3	NORTHERN KENTUCKY	37	15	12	14	2	1	3	7	0	0	0	2	0	2	1	7	27	10	0	.275
MAR 5	LINDENWOOD	30	5	7	4	0	0	0	3	0	2	0	4	0	0	1	6	27	9	0	.272
MAR 8	PURDUE FORT WAYNE	33	7	8	7	2	1	1	4	0	1	0	1	1	1	0	6	27	10	0	.270
MAR 9	PURDUE FORT WAYNE-1	. 35	7	10	7	3	0	3	3	0	0	0		0	0	0	8	27	14	0	.271
MAR 9	PURDUE FORT WAYNE-2	32	11	10	11	3	0	2	10	0	2	0	2	1	0	0	5	24	6	3	.274
MAR 10	PURDUE FORT WAYNE	34	20	19	20	3	0	3	9	0	0	0	4	0	2	1	3	21	2	1	.292
	TOTALS	538	132	157	124	34	3	24	78	1	21	4	35	7	8	6	136	411	129	17	.292

2024 PITCHING GAME-BY-GAME

March 12 • at Kansas

PITCHING

DATE	OPPONENT			_	ER	ВВ	so	2B	38	HR	WP	вк	нвр	DP		00005	147		sv	FB 4
		IP	Н	R											IBB	SCORE	W			2.25
FEB 16	at Cal Poly-1	8.0	7	3	2	3	1	2	1	0	2	0	0	1	0	2-3	0	1	0	2.23
FEB 16	at Cal Poly-2	9.0	1	1	1	3	11	0	0		2	0	3	1	0	3-1	1	1	1	1.59
FEB 17	at Cal Poly	9.0	16	8	6	1	8	3	0	0	2	0	1	0	0	12-8	2	1	2	3.12
FEB 22	vs CSU Bakersfield	9.0	10	3	3	2	10	1	0	1	0	0	2	1	0	6-3	3	1	3	3.09
FEB 23	at San Diego State	8.0	11	10	10	3	12	3	1	0	1	0	1		0	3-10	3	2	3	4.60
FEB 24	at UC San Diego-1	8.0	8	8	6	3	8	3	0	1	2	0	2	1	0	4-8	3	3	3	5.12
FEB 24	at UC San Diego-2	11.0	13	4	4	4	12	2	0	0	1	1	3	0	0	5-4	4	3	3	4.79
FEB 27	SOUTHEAST MISSOURI	8.0	7	8	8	6	9	0	0	2	2	0	6	1	0	3-8	4	4	3	5.14
MAR 1	NORTHERN KENTUCKY	9.0	4	3	2	3	11	0	0	1	1	0	1	0	0	1-3	4	5	3	4.78
MAR 2	NORTHERN KENTUCKY	7.0	9	10	6	6	3	0	1	2	1	0	3	0	0	28-10	5	5	3	5.02
MAR 3	NORTHERN KENTUCKY	9.0	17	16	16	8	9	5	2	2	2	0	0	0	0	15-16	5	6	3	6.06
MAR 5	LINDENWOOD	9.0	8	4	4	3	13	1	0	1	1	0	1	1	0	5-4	6	6	4	5.88
MAR 8	PURDUE FORT WAYNE	9.0	12	9	9	3	12	3	1	3	1	0	0	0	0	7-9	6	7	4	6.13
MAR 9	PURDUE FORT WAYNE-1	9.0	13	9	8	5	8	2	0	2	3	1	0	1	0	7-9	6	8	4	6.27
MAR 9	PURDUE FORT WAYNE-2	8.0	6	1	0	0	11	1	0	0	0	0	1	1	0	11-1	7	8	4	5.88
MAR 10	PURDUE FORT WAYNE	7.0	5	2	2	0	2	0	0	1	1	0	0	0	0	20-2	8	8	4	5.72
	TOTALS	137.0	147	99	87	53	140	26	6	16	22	2	24	8	0	132-99	8	8	4	5.72

Mateo Serna TEAM

MISCELLANEOUS STATISTICS

March 12 • at Kansas

PLATE	PRODI	UCT	ION		
MULTI-HIT GAMES	2	3	4	5+	TOTAL
Trevor Austin	20	4	-	-	24
Matt Garcia	7	2	-	-	9
Jackson Lovich	6	2	-	-	8
Justin Colon	3	1	1	-	5
Tucker Moore	4	-	-	-	4
Drew Culbertson	2	1	-	-	3
Thomas Curry	2	1	-	-	3
Jedier Hernandez	2	2	-	-	3
Juju Stevens	3	-	-	-	3
Jeric Curtis	1	1	-	-	2
Jackson Beaman	-	2	-	-	2
Kaden Peer	1	1	-	-	2
Danny Corona	1	-	-	-	1
Isaiah Frost	1	-	-	-	1
TEAM	53	17	1	0	71
MULTI-RBI GAMES	2	3	4	5+	TOTAL
Trevor Austin	12	3	-	-	15
Matt Garcia	4	5	-	-	9
Jackson Lovich	4	2	2	-	8
Justin Colon	2	1	-	1	4
Thomas Curry	2	1	1	-	4
Juju Stevens	1	1	1	-	3
Jedier Hernandez	2	-	1	-	3
Kaden Peer	2	1	-	-	3
Jackson Beaman	-	1	-	1	2
Danny Corona	1	-	-	-	1
Jeric Curtis	1	-	-	-	1
Brock Daniels	-	1	-	-	1
Isaiah Frost	-	1	-	-	1
Mateo Serna	-	1	-	-	1

HITTING STREAKS	CAREER	CURRENT
Jackson Lovich	11	11
Trevor Austin	15	7
Thomas Curry	5	5
Jedier Hernandez	5	5
Tucker Moore	5	4
Mateo Serna	3	3
Matt Garcia	11	2
Danny Corona	4	2
Justin Colon	4	1
Drew Culbertson	4	1
Jeric Curtis	2	1
Kaden Peer	2	1
Jackson Beaman	1	1
Brock Daniels	1	1
Isaiah Frost	1	1
Juju Stevens	1	1

HUME RUN TRACKER											
No.	Name	Date	Opponent	On-Base	Inn	Outs	Count	Exit Velo	Launch	Distance	
1.	Thomas Curry	Feb 16	Cal Poly	1	5	1	0-2				
2.	Justin Colon	Feb 17	Cal Poly	0	4	0	3-1				
3.	Jackson Lovich	Feb 17	Cal Poly	0	8	2	2-2				
4.	Isaiah Frost	Feb 22	CSUB	0	2	0	0-1				
5.	Drew Culbertson	Feb 22	CSUB	0	2	2	0-1				
6.	Trevor Austin	Feb 22	CSUB	0	2	2	0-2				
7.	Trevor Austin	Feb 22	CSUB	0	5	0	1-2				
8.	Jackson Lovich	Feb 24	UC San Diego	1	1	2	0-1				
9.	Trevor Austin	Feb 24	UC San Diego	0	7	2	0-1				
10.	Tucker Moore	Feb 27	SEMO	0	7	1	1-1				
11.	Jackson Lovich	Mar 2	NKU	1	1	2	1-2				
12.	Jackson Beaman	Mar 2	NKU	2	1	2	3-2				
13.	Jackson Lovich	Mar 3	NKU	0	4	0	3-2				
14.	Thomas Curry	Mar 3	NKU	0	4	0	1-2				
15.	Jedier Hernandez	Mar 3	NKU	0	6	0	2-1				
16.	Trevor Austin	Mar 8	PFW	1	8	0	1-0				
17.	Jackson Beaman	Mar 9	PFW	1	4	1	3-2				
18.	Jackson Beaman	Mar 9	PFW	0	7	0	3-2				
19.	Mateo Serna	Mar 9	PFW	0	7	1	1-1				
20.	Trevor Austin	Mar 9	PFW	0	1	2	3-2				
21.	Trevor Austin	Mar 9	PFW	0	3	0	0-1				
22.	Trevor Austin	Mar 10	PFW	1	3	1	0-0				
23.	Brock Daniels	Mar 10	PFW	1	5	1	1-2				
24.	Jackson Lovich	Mar 10	PFW	0	5	1	0-0				

2024 GAME NOTES											M
March 12 • at Kansas									MISCELL	ANEOUS ST	
INNING-BY-INNING	1	2	3	4	5	6	7	8	9	EX	TOTAL
Mizzou	22	15	14	20	16	23	11	8	2	1	132
Opponents	14	15	9	10	14	15	7	8	7	0	99
WHEN MIZZOU SCORES	0	1	2	3	4	5	6	7	8	9	10+
W-L	0-0	0-1	0-1	1-2	0-1	2-0	1-0	0-2	0-0	0-0	4-1
WHEN OPP SCORES	0	1	2	3	4	5	6	7	8	9	10+
W-L	0-0	2-0	1-0	1-2	2-0	0-0	0-0	0-0	1-2	0-2	1-2
WHEN LEADING AFTER	1	2	3	4	5	6	7	8			
W-L	2-2	4-1	4-1	5-1	7-1	7-2	5-2	4-2			
WHEN TRAILING AFTER	1	2	3	4	5	6	7	8			
W-L	2-3	3-6	3-5	1-6	1-7	1-6	0-6	1-5			
WHEN TIED AFTER	1	2	3	4	5	6	7	8			
W-I	4-3	1-1	1-2	2-1	n-n	n-n	1-0	<u>n</u> -n			

INDIVIDUAL GAME HIGHS

W-L		4-3 1-1	
T	EAM	SAME HIGHS	
BATTING			
At bats:	42	at UC San Diego (2/24	/24]
Runs scored:	28	vs NKU (3/2/24)	
Hits:	19	vs Purdue FW (3/10/2	4]
RBIs:	27	vs NKU (3/2/24)	
Doubles:	5	at Cal Poly (2/17/24)	
	5	vs NKU (3/2/24)	
Triples:	1	(three times)	
Home runs:	4	vs CSU Bakersfield (2/21	./24]
Total bases:	31	vs Purdue FW (3/10/2	(4)
Walks:	11	vs NKU (3/2/24)	
Strikeouts:	15	at Cal Poly (2/16/24)	
Sac hits:	1	(seven times)	
Sac flies:	2	(three times)	
Stolen bases:	4	vs CSU Bakersfield (2/21	./24]
Hit by pitch:	7	vs NKU (3/2/24)	
Caught stealing:	1	(four times)	
Runners LOB:	12	(three times)	
Hit into DP:	2	at San Diego State (2/23	/24]
FIELDING			
Putouts:	33	at UC San Diego (2/24	/24]
Assists:	14	vs Purdue FW (3/9/24	.]
Errors:	3	vs Purdue FW (3/9/24	.]
Passed Balls:	1	vs Purdue FW (3/9/24	.]
DPs turned:	1	(eight times)	
PITCHING			
Innings pitched:	11.0	at UC San Diego (2/24	/24]
Runs allowed:	16	vs NKU (3/2/24)	
Earned runs:	16	vs NKU (3/2/24)	
Walks allowed:	8	vs NKU (3/2/24)	
Strikeouts:	13	vs Lindenwood (3/5/2	4]
Hits allowed:	17	vs NKU (3/2/24)	
Doubles allowed	: 5	vs NKU (3/2/24)	
Triples allowed:	2	vs NKU (3/2/24)	
Homers allowed	: 3	vs Purdue FW (3/8/24	,]
	_		

Wild pitches: 3 vs Purdue FW (3/9/24)

SEMO (2/27/24)

6

		NEIVIBOAE GAME MONS
BATTING		
At bats:	6	LOVICH, Jackson at UC San Diego (2/24/24)
	6	HERNANDEZ, Jedier vs NKU (3/2/24)
Runs scored:	4	COLON, Justin vs NKU (3/2/24)
	4	BEAMAN, Jackson vs NKU (3/2/24)
Hits:	4	COLON, Justin vs NKU (3/2/24)
RBIs:	7	BEAMAN, Jackson vs NKU (3/2/24)
Doubles:	2	AUSTIN, Trevor at Cal Poly (2/17/24)
Triples:	1	(three times)
Home runs:	2	(three times)
Total bases:	9	BEAMAN, Jackson vs Purdue FW (3/9/24)
Walks:	3	LOVICH, Jackson at San Diego State (2/23/24)
	3	PEER, Kaden vs NKU (3/2/24)
Strikeouts:	4	MOORE, Tucker at Cal Poly (2/16/24)
Sac hits:	1	(seven times)
Sac flies:	1	(eight times)
Stolen bases:	2	CURTIS, Jeric at UC San Diego (2/24/24)
	2	CULBERTSON, Drew vs NKU (3/1/23)
Hit by pitch:	2	(four times)
Caught stealing:	1	(four times)
Runners LOB:	7	HERNANDEZ, Jadier at UC San Diego (2/24/24)
EIEI DING		
FIELDING Dutoute:	19	(seven times)
Putouts: Assists:	12 5	AUSTIN, Trevor vs SEMO (2/27/24)
പാഖാവാ.	5	AUSTIN, Trevor vs Purdue FW (3/8/24)
Errors:	2	SERNA, Mateo vs NKU (3/1/24)
Passed Balls:	1	SERNA, Mateo vs NNO (3/1/24) SERNA, Mateo vs Purdue FW (3/9/24)
DPs turned:	N/A	N/A
Di J tuilleu.	14//7	14/1
PITCHING		
Innings pitched:	6.0	MAYER, Bryce vs Purdue FW [3/8/24]
	6.0	RUSTAD, Carter vs Purdue FW (3/9/24)
Runs allowed:	7	LUNCEFORD, Logan vs NKU (3/3/24)
Earned runs:	7	LUNCEFORD, Logan vs NKU (3/3/24)
Walks allowed:	4	GARRETT, Miles vs SEMO (2/27/24)
	4	LOVETT, Xavier vs NKU (3/2/24)
Strikeouts:	8	MAYER, Bryce vs Purdue FW (3/8/24)
	8	RUSTAD, Carter vs Purdue FW (3/9/24)
Hits allowed:	8	LUNCEFORD, Logan at Cal Poly (2/17/24)
Doubles allowed:	3	MAYER, Bryce vs Purdue FW (3/8/24)
Triples allowed:	1	(six times)
Homers allowed:		LOHSE, Ian vs Purdue FW (3/8/24)
	2	PEADEN, Jacob vs Purdue FW (3/9/24)
Wild pitches:	2	(three times)
Hit batters:	3	QUINN, Victor vs SEMO (2/27/24)

ا	MISCELLANY
THREADS	
in White	0-2
In Black	3-2
In Gold	3-3
in Gray	2-1
HATS	
Gold bill	1-1
Black bill	7-7
WEATHER	
Sunny	4-3
Night	2-4
Cloudy	2-1
Indoors	0-0
> 80	0-0
70-79	
60-69	3-2
50-59	4-0
< 50	1-3

Hit batters:



19

2022

 $\mathsf{INF}/\mathsf{OF} \bullet \mathsf{SR.} \bullet \mathsf{R}/\mathsf{R} \bullet \mathsf{JEFFERSON} \mathsf{CITY}, \mathsf{MO}.$

NOTABLE

- Recorded a career-best 59 hits, 45 runs, 36 RBIs and 32 walks
- · Registered 19 multi-hit and nine multi-RBI performances last sprina
- · Hit .320 with runners in scoring position

CAREER HIGHS

Hits: 3, five times (last vs PFW (3/8/24))

Doubles: 2, three times (last at Cal Poly (2/17/24)

Triples: 1, three times (last vs NKU (3/3/24) Home Runs: 2, twice (last vs PFW (3/9/24) RBI: 4, at LSU (4/23/22)

Runs Scored: 3, six times (last vs NKU (3/3/24) Walks: 3, two times (last at SIUE (4/26/23)
Stolen Bases: 2, two times, last at Missouri State (4/11/23)

2024

	Totals	58	18	20	16	5	1	7	5	0
3/10	Purdue Fort Wayne		2	1	2	0	0	1	1	0
3/9	Purdue Fort Wayne		1	1	0	1	0	0	0	0
3/9	Purdue Fort Wayne		2	2	2	0	0	2	2	0
3/8	Purdue Fort Wayne		2	3	3	1	0	1	0	0
3/5	Lindenwood*	3	1	1	0	0	0	0	0	0
3/3	Northern Kentucky	* 5	3	3	2	0	1	0	0	0
3/2	Northern Kentucky	* 1	3	1	3	1	0	0	1	0
3/1	Northern Kentucky	* 2	0	0	0	0	0	0	1	0
2/27	SEMO*	4	0	0	0	0	0	0	0	0
2/24	at UC San Diego*	5	1	2	1	0	0	1	0	0
2/24	at UC San Diego*	5	0	1	0	0	0	0	0	0
2/23	at San Diego State	* 3	0	1	0	0	0	0	0	0
2/22	vs CSU Bakersfield	*4	2	2	2	0	0	2	0	0
2/17	at Cal Poly*	5	1	2	0	2	0	0	0	0
2/16	at Cal Poly*	4	0	0	0	0	0	0	0	0
2/16	at Cal Poly*	3	0	0	1	0	0	0	0	0
Date	Opponent	AB	R	Н	RBI	2B	3B	HR	BB	SB
LULT										

						_	-	-	_	_
2023										
Date	Opponent	AB	R	Н	RBI	2B	3B	HR	BB	SB
2/17	vs Oklahoma State*	2	Ö	1	0	1	0	0	1	0.0
2/18	vs Texas*	5	ō	1	ö	ö	ŏ	ö	ö	ŏ
2/19	vs TCU*	5	2	3	1	1	1	0	0	-0
2/23	at FIU*	4	-	2	1	'n	Ö	1	0	Ö
2/24	at FIU*	4	1	0	i	ŏ	ŏ	ö	1	ŏ
2/25	at FIU*	5	1	2	<u> </u>	0	ō	1	0	0
2/26	at FIU*	2	2	0	<u> </u>	ō	ō	Ö	2	1
2/28	Lindenwood*	2	1	1	2	0	ō	0	1	0
3/4	Texas Southern*	2	0	0	0	0	0	0	1	
3/4	Texas Southern*	2	1	2	2	0	ō	0	1	- 2
3/5	Texas Southern*	5	1	1	2	1	ō	0	Ö	
3/7	Western Illinois*	3	0	2	0	1	0	0	1	
3/10	NJIT*	3	2	3	3	Ö	ō	1	Ō	Ö
3/10	NJIT*	3	ō	ō	0	ō	ō	Ö	0	Ö
3/12	NJIT*	3	1	1	0	0	0	0	0	
3/15	Lamar*	3	1	Ö	0	ō	ō	0	1	Ö
3/17	Tennessee*	3	3	2	1	2	ō	0	Ö	Ö
3/19	Tennessee*	3	ō	2	2	0	0	0	0	
3/19	Tennessee*	3	1	1	1	0	0	0	1	1
3/22	vs Kansas*	3	2	Ö	Ö	0	ō	0	2	
3/24	at South Carolina*	3	0	1	1	0	0	0	1	
3/25	at South Carolina*	4	0	0	0	0	0	0	0	
3/25	at South Carolina*	4	Ō	1	0	0	Ō	0	2	0
3/28	vs Illinois*	4	1	1	0	0	0	0	0	0
3/29	at Lindenwood*	4	0	2	1	0	0	0	1	1
3/31	at Kentucky*	2	0	0	1	0	0	0	1	0
4/1	at Kentucky*	4	0	1	0	1	0	0	0	0
4/2	at Kentucky*	4	0	1	1	0	0	0	1	1
4/6	Vanderbilt*	4	0	0	0	0	0	0	1	0
4/7	Vanderbilt*	2	0	0	0	0	0	0	2	0
4/8	Vanderbilt*	4	0	1	0	0	0	0	0	0
4/11	at Missouri State*	3	2	0	0	0	0	0	1	2
4/13	at Texas A&M*	3	1	1	0	0	0	0	1	0
4/14	at Texas A&M*	3	1	1	0	1	0	0	0	0
4/15	at Texas A&M*	4	0	0	1	0	0	0	0	0
4/18	Missouri State*	4	1	1	0	0	0	0	0	1
4/21	Alabama*	3	0	1	1	0	0	0	1	0
4/22	Alabama*	4	1	2	0	1	0	0	0	0
4/23	Alabama*	3	0	0	0	0	0	0	1	0
4/26	at SIUE*	2	1	1	0	0	0	0	3	0
4/28	at Florida*	3	0	0	0	0	0	0	0	0
4/29	at Florida*	5	1	2	2	0	0	1	0	0
4/30	at Florida*	5	0	2	2	1	0	0	0	0
5/2	Kansas*	4	3	2	0	0	1	0	0	0
5/4	Ole Miss*	4	0	0	0	0	0	0	0	0
5/5	Ole Miss*	4	2	2	2	0	0	1	0	0
5/6	Ole Miss*	5	1	2	1	1	0	0	1	0
5/12	Georgia*	4	2	2	1	0	0	0	0	1
5/13	Georgia*	4	3	2	1	0	0	1	1	0
5/14	Georgia*	3	1	1	1	0	0	1	0	0
5/19	at Auburn*	2	0	0	0	0	0	0	1	0
5/19	at Auburn*	3	1	2	0	0	0	0	1	0

0 0 0

2 8 32 10

189 45 59 36 11

0

at Auburn' vs Auburn'

Totals

Date	Opponent	AB	R	Н	RBI	2B	3B	HR	ВВ	SB
2/18	at Nicholls State*	3	2	2	2	1	0	1	0	0
2/19	at Nicholls State*	3	3	2	1	0	0	0	1	1
2/20	at Nicholls State*	1	1	0	1	0	0	0	0	1
2/21	at Nicholls State*	3	2	1	0	0	0	0	2	0
2/23	at Southern*	3	0	0	0	0	0	0	0	0
2/25	at ULM*	4	1	1	0	0	0	0	1	0
2/27	at ULM*	1	1	0	1	0	0	0	0	1
3/4	Tarleton State*	3	2	0	0	0	0	0	0	0
3/5	Tarleton State*	3	1	1	0	0	0	0	0	0
3/9	Gonzaga*	5	0	1	0	0	0	0	0	0
3/12	vs San Francisco*	4	0	0	0	0	0	0	0	0
3/15	Saint Louis	1	0	0	0	0	0	0	0	0
3/18	at Vanderbilt	1	0	0	0	0	0	0	0	0
3/19	at Vanderbilt*	3	0	0	0	0	0	0	0	0
3/20	at Vanderbilt*	2	0	0	0	0	0	0	0	0
4/3	South Carolina*	3	2	2	0	1	0	0	1	0
4/6	Kansas*	5	2	2	1	1	0	0	1	0
4/8	at Tennessee*	4	1	1	1	0	0	0	1	0
4/9	at Tennessee*	4	1	1	0	0	0	0	0	0
4/10	at Tennessee*	3	0	0	0	0	0	0	0	0
4/12	Western Illinois*	3	1	3	3	1	0	1	0	0
4/14	Kentucky*	3	2	1	0	0	0	0	1	0
4/15	Kentucky*	3	0	1	0	0	0	2	0	0
4/16	Kentucky*	5	1	1	0	0	0	0	0	0
4/19	Missouri State*	1	1	1	0	0	0	0	3	0
4/21	at LSU*	4	2	2	0	1	0	0	0	0
4/22	at LSU*	4	0	1	0	0	0	0	1	0
4/23	at LSU*	4	1	2	4	0	0	1	1	0
4/26	at Missouri State*	4	0	1	0	0	0	0	0	0
4/29	Mississippi State*	4	0	1	0	0	0	0	0	0
4/30	Mississippi State*	4	2	2	1	2	0	0	1	0
5/1	Mississippi State*	3	1	1	0	0	0	0	1	0
5/3	SEMO*	4	1	2	1	0	0	1	0	0
5/6	at Ole Miss*	5	0	2	0	0	0	0	0	0
5/7	at Ole Miss*	4	1	2	0	1	0	0	0	0
5/8	at Ole Miss*	5	0	0	0	0	0	0	0	0
5/13	Florida*	3	1	1	1	0	0	1	0	0
5/14	Florida*	3	1	2	0	0	0	2	0	0
5/15	Florida*	4	1	1	1	0	0	1	0	0
5/19	at Georgia*	6	0	2	3	0	0	0	0	0
5/20	at Georgia*	5	0	0	0	0	0	0	0	0
5/21	at Georgia*	5	0	Ō	0	0	0	0	0	<u> </u>
						_		_		

2021										
Date	Opponent	AB	R	Н	RBI	2B	3B	HR	ВВ	SB
2/19	at Grand Canyon*	3	0	0	0	0	0	0	0	0
2/20	at Grand Canyon*	4	0	0	0	0	0	0	1	0
2/21	at Grand Canyon	1	1	1	0	0	0	0	0	0
2/26	Omaha	1	0	0	0	0	0	0	0	0
2/27	Omaha	0	1	0	0	0	0	0	1	0
2/27	Omaha	1	1	0	0	0	0	0	1	0
3/5	vs Dallas Baptist	0	0	0	0	0	0	0	1	0
3/13	at Illinois State	1	0	0	0	0	0	0	0	0
3/13	at Illinois State	0	0	0	0	0	0	0	1	0
3/25	Vanderbilt	1	0	0	0	0	0	0	0	0
3/26	Vanderbilt*	2	0	0	0	0	0	0	1	0
3/27	Vanderbilt	1	0	0	0	0	0	0	0	0
3/30	at Kansas	1	0	0	0	0	0	0	0	0
4/1	Texas A&M*	4	0	1	0	0	0	0	0	0
4/2	Texas A&M*	3	2	1	1	0	0	1	0	0
4/3	Texas A&M*	2	0	0	0	0	0	0	0	0
4/11	at South Carolina	0	0	0	0	0	0	0	0	0
4/25	Georgia*	3	2	2	1	0	0	1	1	0
4/27	at K-State*	1	0	0	0	0	0	0	0	0
5/2	at Alabama*	2	0	1	0	1	0	0	0	0
5/9	Tennessee	1	0	0	0	0	0	0	0	0
	Totals	32	7	Б	2	1	П	2	7	

145 35 43 22 8 0 6 19

CAR	EER	STATS

Totals

Totals	.301	133-119	425	105	128	25	3	23	76	63	13
2024	.345	16-16	58	18	20	5	1	7	16	5	0
2023	.311	54-54	190	45	59	11	2	8	36	32	10
2022	.297	42-40	145	35	43	8	0	6	22	19	3
2021	.188	21-9	32	7	6	1	0	2	2	7	0
YEAR	AVG	GP-GS	AB	R	Н	2B	3B	HR	RBI	BB	SB



INF • SO. • R/R • LINCOLN, MO.

NOTABLE

- Missed the 2023 season due to injury
- Hit .292 with 10 homers and 37 RBIs in the Northwoods League
- · First collegiate hit was in a three-run homer against SLU in 2022

CAREER HIGHS

Hits: 3, twice (last vs PFW (3/9/24) Doubles: 1, twice (last vs PFW (3/10/24) Triples: N/A

Home Runs: 2, vs PFW (3/9/24) **RBI:** 7, vs NKU [3/2/24] **Runs Scored:** 4, vs NKU [3/2/24]

Walks: 2, three times (last vs PFW (3/10/24)

Stolen Bases: N/A

2024

	Totals	22	12	8	12	2	п	3	9	п
3/10	Purdue Fort Wayn	ie*2	2	1	1	1	0	0	2	0
3/9	Purdue Fort Wayn	ie*3	2	3	3	0	0	2	1	0
3/9	Purdue Fort Wayn	ie*2	3	0	0	0	0	0	2	0
3/3	Northern Kentuck	y* 3	0	0	1	0	0	0	2	0
3/2	Northern Kentuck	y* 3	4	3	7	1	0	1	1	0
2/24	UC San Diego	1	0	0	0	0	0	0	0	0
2/23	San Diego State	1	0	0	0	0	0	0	0	0
2/22	CSU Bakersfield	0	0	0	0	0	0	0	0	0
2/17	at Cal Poly	0	0	0	0	0	0	0	0	0
2/16	at Cal Poly*	4	0	0	0	0	0	0	0	0
2/16	at Cal Poly*	3	1	1	0	0	0	0	1	0
Date	Opponent	AB	R	Н	RBI	2B	3B	HR	BB	SB

2022										
Date	Opponent	AB	R	Н	RBI	2B	3B	HR	BB	SB
2/18	at Nicholls State	1	0	0	0	0	0	0	0	0
2/21	at Nicholls State*	1	2	0	0	0	0	0	0	0
2/23	at Southern	1	0	0	0	0	0	0	1	0
3/6	Tarleton State	1	0	0	0	0	0	0	0	0
3/15	Saint Louis	1	1	1	3	0	0	1	0	0
3/29	vs Illinois	2	0	0	0	0	0	0	0	0
4/6	Kansas	2	0	0	0	0	0	0	0	0
4/12	Western Illinois	1	0	0	0	0	0	0	0	0
	Totals	11	1	1	3	0	0	1	1	0

CAREER STATS

T-4-1-	070	10.0		10	_	_	_	_	45	10	_
2024	.364	11-7	22	12	8	2	0	3	12	9	0
2022	.091	8-1	11	1	1	0	0	1	3	1	
YEAR	AVG	GP-GS	AB	R	Н	2B	3В	HR	RBI	BB	SB



INF • JR. • R/R • CAROLINA, PUERTO RICO

- · Batted .236 with 21 hits, 17 runs and 13 RBIs in 2023
- Recorded back-to-back multi-hit games in non-conference play Tallied an on-base percentage of .357 while collecting six steals

CAREER HIGHS

Hits: 4, vs NKU (3/2/23)

Doubles: 1, eight times (last vs NKU (3/2/23) **Triples:** 1, at Georgia (5/20/22)

Home Runs: 1, five times, last at Cal Poly (2/17/24) **RBI:** 5, vs NKU (3/2/23)

Runs Scored: 4, vs NKU (3/2/23)

Walks: 2, six times (last vs Lindenwood (3/5/24)

Stolen Bases: 2, vs Lindenwood (2/28/23)

2024

2023

	Totals	21	6	8	9	1	0	1	7	1
3/5	Lindenwood*	2	0	1	1	0	0	0	2	0
3/3	Northern Kentucky	*3	1	0	0	0	0	0	2	0
3/2	Northern Kentucky	* 5	4	4	5	1	0	0	1	0
2/24	at UC San Dlego*	3	0	0	0	0	0	0	0	0
2/23	at San Dlego State	* 2	0	1	1	0	0	0	2	0
2/17	at Cal Poly*	5	1	2	2	0	0	1	0	1
2/16	at Cal Poly	1	0	0	0	0	0	0	0	0
Date	Opponent	AB	R	Н	RBI	2B	ЗВ	HR	BB	SB

Totals

Date	Opponent	AB	R	Н	RBI	2B	3B	HR	BB	SB
2/17	vs Oklahoma State*	3	0	1	1	0	0	0	0	0
2/18	vs Texas*	3	0	1	0	0	0	0	0	0
2/19	vs TCU*	4	0	1	0	0	0	0	1	0
2/23	at FIU*	4	0	0	0	0	0	0	0	0
2/24	at FIU*	3	1	2	0	1	0	0	0	0
2/25	at FIU*	3	1	1	1	0	0	0	0	0
2/26	at FIU*	3	0	1	0	0	0	0	1	1
2/28	Lindenwood*	2	3	1	1	0	0	0	1	2
3/4	Texas Southern*	3	Ω	Ω	0					Π

2023 (continued)									
3/5	Texas Southern*	3	3	3	3	1	0	0	0	0
3/7	Western Illinois*	3	2	2	1	0	0	1	1	1
3/10	NJIT*	2	1	1	0	1	0	0	0	0
3/10	NJIT*	3	0	0	0	0	0	0	0	0
3/12	NJIT*	2	0	0	1	0	0	0	0	0
3/15	Lamar*	2	1	1	1	0	0	1	1	0
3/17	Tennessee*	4	0	0	0	0	0	0	0	0
3/19	Tennessee*	3	0	0	0	0	0	0	0	0
3/19	Tennessee*	1	2	1	1	0	0	0	2	1
3/22	vs Kansas*	1	0	1	2	0	0	0	2	0
3/24	at South Carolina*	3	2	0	0	0	0	0	1	
3/25	at South Carolina*	3	0	0	0	0	0	0	0	0
3/25	at South Carolina*	5	0	1	0	1	0	0	0	0
3/28	vs Illinois*	4	0	1	1	0	0	0	0	0
3/29	at Lindenwood*	2	0	0	0	0	0	0	0	0
3/31	at Kentucky*	3	0	0	0	0	0	0	0	0
4/2	at Kentucky*	3	1	1	0	0	0	0	0	0
4/6	Vanderbilt*	3	0	0	0	0	0	0	1	1
4/7	Vanderbilt*	3	0	0	0	0	0	0	0	0
4/18	Missouri State*	2	0	0	0	0	0	0	0	0
4/23	Alabama*	2	0	0	0	0	0	0	0	0
4/26	at SIUE	0	0	0	0	0	0	0	0	0
4/28	at Florida	0	0	0	0	0	0	0	0	0
4/29	at Florida*	4	0	1	0	0	0	0	0	0
	Totals	89	17	21	13	4	0	2	11	6

2022										
Date	Opponent	AB	R	Н	RBI	2B	3B	HR	ВВ	SB
2/18	at Nicholls State	2	0	0	0	0	0	0	0	0
2/23	at Southern	2	1	1	0	1	0	0	0	1
3/5	Tarleton State	1	0	0	0	0	0	0	0	0
3/6	Tarleton State	0	0	0	0	0	0	0	0	0
3/15	Saint Louis	0	1	0	0	0	0	0	1	0
3/18	at Vanderbilt	1	0	0	0	0	0	0	0	0
3/26	Arkansas*	4	1	2	2	0	0	0	0	0
3/27	Arkansas*	3	0	0	0	0	0	0	0	0
3/30	SIUE	0	1	0	0	0	0	0	1	0
4/2	South Carolina	0	1	0	0	0	0	0	0	0
4/12	Western Illinois	2	1	1	1	1	0	0	0	0
4/14	Kentucky	1	0	0	0	0	0	0	0	0
4/16	Kentucky	2	0	0	0	0	0	0	0	0
4/19	Missouri State	1	0	0	0	0	0	0	0	0
4/29	Mississippi State	1	1	1	1	0	0	1	0	0
5/3	SEMO*	3	0	1	0	0	0	0	2	0
5/7	at Ole Miss*	2	0	0	0	0	0	0	0	0
5/8	at Ole Miss*	4	1	2	2	1	0	1	0	0
5/13	Florida*	3	0	0	0	0	0	0	0	0
5/20	at Georgia	2	3	2	0	0	1	0	1	0
	Totals	34	11	10	6	3	1	2	5	1

CAREER	STATS										
YEAR	AVG	GP-GS	AB	R	Н	2B	3B	HR	RBI	BB	SB
2022	.294	20-6	34	11	10	3	1	2	6	5	1
2023	.236	33-31	89	17	21	4	0	2	13	11	6
2024	.381	7-7	19	6	7	1	0	1	9	7	1
Totalo	271	CO-42	144	24	20	0	1	-	20	22	_



INF • JR. • L/R • BROOKLYN, N.Y.

- Hit .275 with 84 RBIs and 18 home runs in his two years at Wake
- Earned Winston-Salem Region All-Tournament honors in 2023
- Helped Wake Forest to a 2023 College World Series appearance

CAREER HIGHS

Hits: 3, five times, last vs Alabama (6/11/23) **Doubles:** 1, 18 times, last vs CSU Bakersfield (2/22/24) Triples: 1, at Boston College (4/2/22) Home Runs: 2, five times, last vs Alabama (6/11/23) RBI: 6, two times, last vs Alabama (6/11/23)

Runs Scored: 4, at Gardner-Webb (4/27/22) Walks: 2, six times, last vs Boston College (5/7/23) Stolen Bases: 1, five times, last at Cal Poly (2/17/24)

	Totals	45	3	8	4	1	0	0	7	1
3/10	Purdue Fort Wayne	e*2	0	1	2	0	0	0	1	0
3/9	Purdue Fort Wayne	e*4	0	0	0	0	0	0	0	0
3/9	Purdue Fort Wayne	e*3	1	1	0	0	0	0	1	0
3/8	Purdue Fort Wayne	e*2	0	0	1	0	0	0	1	0
3/5	Lindenwood*	4	0	0	0	0	0	0	0	0
3/1	Northern Kentucky	3	0	0	0	0	0	0	1	0
2/27	SEMO*	3	0	0	0	0	0	0	0	0
2/24	at UC San Diego*	5	0	2	0	0	0	0	1	0
2/23	at San Diego State	* 4	0	0	0	0	0	0	0	0
2/22	vs CSU Bakersfield	l* 4	0	1	0	1	0	0	1	0
2/17	at Cal Poly*	4	2	1	1	0	0	0	1	1
2/16	at Cal Poly*	3	0	1	0	0	0	0	0	0
2/16	at Cal Poly*	4	0	1	0	0	0	0	0	0
Date	Opponent	AB	R	Н	RBI	2B	3B	HR	BB	SB
2024										

2023 (at Wake Forest)									
Date	Opponent	AΒ	R	Н	RBI	2B	3В	HR	ВВ	SB
2/17	Youngstown St.*	4	1	2	0	1	0	0	0	0
2/18	Illinois*	4	0	2	0	0	0	0	0	0
2/19	Youngstown St.	1	1	1	0	0	0	0	0	0
2/19	Illinois*	3	1	1	0	1	0	0	0	0
2/21	at UNC-Greensbord	o* 5	1	1	3	0	0	0	1	
2/24	Mount St. Mary's*	6	2	2	5	0	0	2	0	0
2/25	Towson*	3	1	1	0	0	0	0	2	1
2/26	Mount St. Mary's*	3	0	1	1	1	0	0	0	0
2/28	UNC-Wilmington*	2	0	0	0	0	0	0	2	0
3/3	Purdue-Fort Wayne	* 3	0	1	1	1	0	0	1	0
3/5	Cornell*	4	0	0	0	0	0	0	0	0
3/7	at Coastal Carolina	* 2	0	0	0	0	0	0	0	0
3/11	at Duke*	3	0	0	0	0	0	0	0	0
3/11	at Duke*	1	0	0	0	0	0	0	0	0
3/18	Notre Dame	0	0	0	0	0	0	0	0	0
3/18	Notre Dame*	4	0	1	1	0	0	0	0	0
3/19	Notre Dame*	4	0	1	1	0	0	0	0	0
3/21	Elon	2	1	1	1	1	0	0	1	0
3/24	Miami (Fla.)*	3	0	1	0	0	0	0	0	0
3/26	Miami (Fla.)*	2	0	0	0	0	0	0	0	0
4/4	at Elon	2	1	0	0	0	0	0	1	0
4/9	NC State*	3	0	1	0	1	0	0	0	0
4/9	NC State*	4	0	0	0	0	0	0	0	0
4/11	at Appalachian St.	٠ 4	1	1	2	0	0	1	0	
4/14	at Louisville*	5	0	0	0	0	0	0	0	0
4/16	at Louisville*	2	0	0	0	0	0	0	0	0
4/22	at Pittsburgh	1	0	0	0	0	0	0	0	0
4/29	Wofford	1	0	1	0	1	0	0	0	0
4/30	High Point*	4	1	3	2	1	0	0	0	0
5/7	Boston College*	2	1	1	1	0	0	1	2	0
5/9	UNC-Greensboro*	4	2	2	3	0	0	1	0	0
5/12	at Florida State*	3	2	2	3	0	0	1	1	0
5/13	at Florida State*	3	1	1	0	0	0	0	1	0
5/14	at Florida State	2	0	1	0	1	0	0	0	0
5/16	at UNC-Wilmington	* 4	1	1	0	0	0	0	0	1
5/18	Virginia Tech*	3	0	2	1	0	0	0	0	0
5/19	Virginia Tech*	2	0	0	0	0	0	0	0	0
5/25	vs Pitt*	4	2	1	2	0	0	1	1	0
5/26	vs Notre Dame*	4	0	1	0	0	0	0	0	0
5/27	vs Miami (Fla.)*	3	1	0	0	0	0	0	1	0
6/3	vs Maryland*	5	1	2	6	0	0	1	0	0
6/4	vs George Mason*	3	2	2	4	0	0	2	1	0
6/10	vs Alabama*	4	1	1	1	0	0	1	0	0
6/11	vs Alabama*	6	3	3	6	ō	0	2	0	ō
6/17	vs Stanford*	4	0	1	2	Ō	0	0	0	Ō
6/19	vs LSU*	3	1	1	0	1	0	0	0	<u> </u>
6/21	vs LSU*	4	Ō	0	0	Ö	0	0	0	ō
6/22	vs LSU*	4	0	ō	ō	ō	0	0	0	
	Totals	151	29	43	45	10	0	13	15	2
							-			-

2022	(at Wake Forest)
Date	Opponent
2/18	Lafayette*

	Larayotto									
2/19	Georgetown*	3	0	1	1	1	0	0	1	0
2/22	UNC-Greensboro*	5	3	3	3	0	0	2	0	0
2/25	NJIT*	2	1	1	1	1	0	0	1	0
2/26	NJIT*	5	0	1	2	0	0	0	0	0
2/26	NJIT*	5	0	0	0	0	0	0	0	0
2/27	NJIT*	4	3	2	0	1	0	0	0	0
3/1	Elon*	3	1	1	2	0	0	0	0	0
3/4	UMass-Lowell*	2	1	1	0	0	0	0	1	0
3/5	Central Michigan*	3	0	0	0	0	0	0	0	0
3/8	at Coastal Carolina*	3	0	0	0	0	0	0	1	0
3/9	Georga Mason*	4	0	1	0	0	0	0	0	
3/11	Florida State*	4	2	3	6	0	0	2	0	0
3/13	Florida State*	4	0	0	0	0	0	0	0	0
3/13	Florida State*	4	0	0	0	0	0	0	0	0
3/15	Western Carolina*	4	0	0	0	0	0	0	0	0
3/18	at Georgia Tech*	4	0	0	0	0	0	0	0	
3/19	at Georgia Tech*	5	2	2	1	0	0	0	0	
3/20	at Georgia Tech*	2	0	0	1	0	0	0	2	0
3/22	at Liberty*	5	1	1	1	0	0	0	0	
3/25	Virginia*	3	0	0	0	0	0	0	1	0
3/27	Virginia	3	0	0	0	0	0	0	0	0
3/30	Coastal Carolina*	3	1	1	3	0	0	1	0	
4/1	Boston College*	5	0	0	1	0	0	0	0	0
4/2	Boston College*	3	3	1	1	0	1	0	2	0
4/3	Boston College*	4	0	1	1	0	0	0	0	
4/6	at Elon	2	0	0	0	0	0	0	0	
4/8	Duke*	4	0	1	0	0	0	0	0	0
4/9	Duke	0	0	0	1	0	0	0	0	
4/10	Duke*	4	1	1	1	0	0	0	1	0
4/12	at UNC-Greensboro*	5	0	2	2	0	1	0	0	0
4/15	Clemson*	3	0	1	0	0	0	0	0	
4/16	Clemson*	2	1	1	1	0	0	0	1	
4/22	at Notre Dame*	3	0	0	1	0	0	0	0	0
4/23	at Notre Dame*	3	0	0	0	0	0	0	1	
4/24	at Notre Dame	2	1	1	2	0	0	0	1	
4/26	at High Point*	3	0	1	1	1	0	0	1	0
4/27	at Gardner-Webb*	3	4	2	0	0	0	0	1	
4/30	Longwood	1	1	1	0	0	0	0	0	
4/30	Longwood*	4	1	2	1	0	0	0	0	0
5/3	Liberty*	3	1	1	1	0	0	0	1	
5/7	Louisville*	3	1	2	0	1	0	0	1	
5/7	Louisville	1	0	0	0	0	0	0	0	0
5/8	Louisville*	6	0	2	0	0	0	0	0	
5/11	High Point*	3	1	2	1	0	0	0	1	1
5/13	at North Carolina*	4	0	3	0	0	0	0	0	0
5/14	at North Carolina	1	0	0	ō	0	0	0	0	<u> </u>
5/15	at North Carolina*	4	Ō	2	Ō	Ō	Ō	0	Ō	ō
5/17	at Appalachian St.*	4	1	1	0	0	0	0	2	1

H RBI 2B 3B HR BB SB

PLAYER PROFILES

	•									•
2022 (continued)									
5/19	at NC State*	2	1	0	0	0	0	0	1	0
5/20	at NC State*	3	0	0	0	0	0	0	0	0
5/24	vs NC State*	4	0	1	2	1	0	0	0	
5/27	vs Miami*	3	0	0	0	0	0	0	1	0
6/3	vs UConn*	2	0	0	0	0	0	0	0	
6/4	vs Long Island*	2	0	0	0	0	0	0	0	
	Totals	180	32	48	39	7	1	5	22	2

CA	R	Ε	Ε	R	S.	TΑ	ıT	5

Totals	.263	116-102	376	64	99	18	1	18	88	44	5
2024	.178	13-13	45	3	8	1	0	0	4	7	1
2023*	.279	48-41	151	29	43	10	0	13	45	15	2
2022*	.267	55-48	180	32	48	7	1	5	39	22	2
YEAR	AVG	GP-GS	AB	R	Н	2B	3B	HR	RBI	BB	SB

* at Wake Forest



INF • FR. • R/R • GREENWOOD, IND.

NOTABLE

- Batted .419 with eight homers as a prep senior
- Earned IHSBCA Class 4A All-State honors in 2023
- · Led Center Grove to an Indiana Class 4A state runner-up finish

CAREER HIGHS

Hits: 3, vs CSU Bakersfield (2/22/24) **Doubles:** 1, vs NKU (3/2/24)

Triples: N/A

Home Runs: 1, vs CSU Bakersfield (2/21/24) RBI: 1, twice, last vs NKU (3/2/24)

Runs Scored: 3, vs NKU [3/2/24] Walks: 2, vs NKU (3/2/24) Stolen Bases: 2, vs NKU (3/1/24)

2024

	Totals	44	9	12	2	1	0	1	3	4
3/10	Purdue Fort Wayne	2	1	1	0	0	0	0	0	0
3/3	Northern Kentucky		1	0	0	0	0	0	0	0
3/2	Northern Kentucky	/* 4	3	1	1	1	0	0	2	0
3/1	Northern Kentucky	/* 3	0	1	0	0	0	0	0	2
2/27	SEMO*	3	0	0	0	0	0	0	0	0
2/24	at UC San Dlego*	5	2	2	0	0	0	0	0	0
2/24	at UC San Diego*	4	0	1	0	0	0	0	0	0
2/23	at San Diego State	* 4	0	2	0	0	0	0	0	1
2/22	vs CSU Bakersfield	l* 4	1	3	1	0	0	1	0	1
2/17	at Cal Poly*	5	0	0	0	0	0	0	0	0
2/16	at Cal Poly*	3	0	0	0	0	0	0	0	0
2/16	at Cal Poly*	3	1	1	0	0	0	0	1	0
Date	Opponent	AB	R	Н	RBI	2B	3B	HR	BB	SB
LULT										

T-4-1-	070	10 11	4.4		10	-		-	_		-
2024	.273	12-11	44	9	12	1	0	1	2	3	4
YEAR	AVG	GP-GS	AB	R	Н	2B	ЗВ	HR	RBI	BB	SB
OANEEN	01710										



CURRY

C • FR. • R/R • HARTLAND, WIS.

NOTABLE

- Helped the Warhawks to a conference championsip in 2023
- · Hit .437 over the duration of his senior season
- Ranked the No. 2 catcher and No. 9 Wisconsin recruit by PG

CAREER HIGHS

Hits: 3, vs NKU (3/3/24)

Doubles: 1, six times, last vs NKU [3/3/24]

Triples: N/A

Home Runs: 1, twice, last vs NKU [3/3/24]

RBI: 4, vs NKU [3/3/24] Runs Scored: 3, vs PFW (3/10/24) Walks: 2, three tims, last vs PFW (3/10/24)

Stolen Bases: N/A

2024

	Totals	46	15	14	14	6	п	2	10	п
3/10	Purdue Fort Wayn	e*1	3	1	1	0	0	0	2	0
3/9	Purdue Fort Wayn	e*4	1	1	3	1	0	0	0	0
3/9	Purdue Fort Wayn	e*3	2	1	0	1	0	0	2	0
3/8	Purdue Fort Wayn	e*4	0	1	1	1	0	0	0	0
3/3	Northern Kentuck	y* 5	3	3	4	1	0	1	0	0
3/2	Northern Kentuck	/* 3	2	0	0	0	0	0	1	0
3/1	Northern Kentuck	/* 3	0	1	0	0	0	0	1	0
2/24	at UC San Diego*	5	0	0	1	0	0	0	0	0
2/24	at UC San Diego*	5	0	2	0	0	0	0	0	0
2/23	at San Diego State	* 4	1	0	0	0	0	0	1	0
2/17	at Cal Poly*	4	2	1	2	1	0	0	0	0
2/16	at Cal Poly*	2	1	2	2	1	0	1	2	0
2/16	at Cal Poly*	3	0	1	0	0	0	0	1	0
Date	Opponent	AB	R	Н	RBI	2B	3В	HR	BB	SB



CAREER STATS GP-GS AB H 2B 3B HR RBI BB SB 2024 12-12 42 15 13 5 0 13 10 0 **Totals** .310 12-12 42 15 13 5 п 13 10 0



OF · SO. · R/R · CYPRESS, TEXAS

NOTABLE

- Made 17 appearances in his freshman campaing at Texas Tech
- · Made three starts and had a two-hit game agaisnt Air Force
- A top-200 recruit in the class of 2022

CAREER HIGHS

Hits: 3, at Cal Poly (2/17/24)

Doubles: 1, two times, last vs. CSU Bakersfield (2/22/24)

Triples: 1, at Cal Poly (2/17/24) Home Runs: N/A

RBI: 2, at UC San Diego (2/24/24) Runs Scored: 2, at Cal Poly (2/17/24) Walks: 1, four times, last vs NKU (3/1/24) Stolen Bases: 2, at UC San Diego (2/24/24)

2024

2/16 at Cal Poly* 4 0 0 0 0 0 2/16 at Cal Poly* 3 0 0 0 0 0 2/17 at Cal Poly* 4 2 3 1 1 1 0 2/22 vs CSU Bakersfield* 5 0 1 1 1 0 0 2/23 at San Diego State* 4 0 0 0 0 0 0 2/24 at UC San Diego* 4 0 2 2 0 0 0 2/24 at UC San Diego* 3 0 1 0 0 0 0 3/1 Northern Kentucky* 3 0 0 0 0 0 3/5 Lindenwood* 4 0 1 0 0 0		п	1	2		0	2	Totale 20	
2/16 at Cal Poly* 4 0 0 0 0 0 2/16 at Cal Poly* 3 0	0 0	0	0	0	0	0	0	Purdue Fort Wayne*4	3/8
2/16 at Cal Poly* 4 0 0 0 0 0 2/16 at Cal Poly* 3 0 0 0 0 0 2/17 at Cal Poly* 4 2 3 1 1 1 0 2/22 vs CSU Bakersfield*5 0 1 1 1 0 0 2/23 at San Diego State* 4 0 0 0 0 0 0 2/24 at UC San Diego* 4 0 2 2 0 0 2/24 at UC San Diego* 3 0 1 0 0 0	0 1	0	0	0	0	1	0	Lindenwood* 4	
2/16 at Cal Poly* 4 0 0 0 0 0 2/16 at Cal Poly* 3 0 0 0 0 0 2/17 at Cal Poly* 4 2 3 1 1 1 0 2/22 vs CSU Bakersfield* 5 0 1 1 1 0 0 2/23 at San Diego State* 4 0 0 0 0 0 2/24 at UC San Diego* 4 0 2 2 0 0	1 0	0	0	0	0	0	0	Northern Kentucky* 3	3/1
2/16 at Cal Poly* 4 0 0 0 0 0 2/16 at Cal Poly* 3 0 0 0 0 0 2/17 at Cal Poly* 4 2 3 1 1 1 0 2/22 vs CSU Bakersfield* 0 1 1 1 0 0 2/23 at San Diego State* 4 0 0 0 0 0	1 1	0	0	0	0	1	0	at UC San Diego* 3	
2/16 at Cal Poly* 4 0 0 0 0 0 2/16 at Cal Poly* 3 0 0 0 0 0 2/17 at Cal Poly* 4 2 3 1 1 1 0 2/22 vs CSU Bakersfield*5 0 1 1 1 0 0 2/23 at San Diego State* 4 0 0 0 0 0	0 2	0	0	0	2	2	0	at UC San Diego* 4	2/24
2/16 at Cal Poly* 4 0 0 0 0 0 2/16 at Cal Poly* 3 0 0 0 0 0 2/17 at Cal Poly* 4 2 3 1 1 1 0	0 0	0	0	0	0	0	0	at San Diego State* 4	
2/16 at Cal Poly* 4 0 0 0 0 0 0 2/16 at Cal Poly* 3 0 0 0 0 0 0	0 0	0	0	1	1	1	0	vs CSU Bakersfield* 5	2/22
2/16 at Cal Poly* 4 0 0 0 0 0 0 2/16 at Cal Poly* 3 0 0 0 0 0 0	1 1	0	1	1	1	3	2	at Cal Poly* 4	2/17
	0 0	0	0	0	0	0	0	at Cal Poly* 3	
Date Upponent AB R H RBI 2B 3B HR E	0 0	0	0	0	0	0	0	at Cal Poly* 4	2/16
	R BB SB	HR	3B	2B	RBI	Н	R	Opponent AB	Date

2023 (at Toyae Torh)

LOLUI	at ickas icciij									
Date	Opponent	AB	R	Н	RBI	2B	3B	HR	BB	SB
2/18	Gonzaga	1	0	0	0	0	0	0	0	0
2/19	Gonzaga	0	0	0	0	0	0	0	0	0
2/20	Gonzaga	0	0	0	0	0	0	0	0	0
2/25	Western Illinois	0	0	0	0	0	0	0	1	0
3/1	Air Force	2	0	2	1	0	0	0	0	0
3/3	vs Rice	0	0	0	0	0	0	0	0	0
3/5	vs Texas A&M	1	0	0	0	0	0	0	0	1
3/10	Iowa	1	0	0	1	0	0	0	0	0
3/12	Iowa	0	0	0	0	0	0	0	0	0
3/14	UT Arlington*	5	0	1	1	0	0	0	0	0
3/17	_Oklahoma_State	0	0	0	0	0	0	0	0	
3/18	Oklahoma State	1	0	0	0	0	0	0	0	0
3/25	at Texas	0	0	0	0	0	0	0	0	
3/26	at Texas	0	1	0	0	0	0	0	0	0
3/28	at New Mexico*	5	1	0	1	0	0	0	0	0
4/25	at Abilene Christian	* 0	0	0	0	0	0	0	0	0
5/5	Sam Houston	0	0	0	0	0	0	0	0	0
	Totals	16	2	3	4	0	0	0	1	1

CAREER STATS

Totals	.204	27-13	54	4	11	2	1	0	8	4	6
2024	.211	10-10	38	2	8	2	1	0	4	3	5
2023*	.188	17-3	16	2	3	0	0	0	4	1	1
YEAR	AVG	GP-GS	AΒ	R	Н	2B	3В	HR	RBI	BB	SB

* at Texas Tech



INF • SO. • L/R • ST. LOUIS, MO.

NOTABLE

- Made one appearance for the Tigers in 2023
- Batted .260 with 30 RBIs and 17 SBs in the Northwoods League
- · Spent the 2022 season at Oklahoma but did not see action

CAREER HIGHS

Hits: 1, twice, last vs PFW (3/10/24)

Doubles: N/A Triples: N/A

Home Runs: 1, vs PFW (3/10/24)

RBI: 3, vs PFW (3/10/24) **Runs Scored:** 1, twice, last vs PFW (3/10/24) Walks: 1, three times, last vs NKU (3/2/24)

Stolen Bases: N/A

	Totals	9	1	2	4	0	0	1	3	0
3/10	Purdue Fort Wayne	2	1	1	3	0	0	1	0	0
3/2	Northern Kentucky	1	0	0	0	0	0	0	1	0
2/27	SEMO*	2	0	0	1	0	0	0	1	0
2/24	at UC San Diego*	3	0	1	0	0	0	0	1	
2/28	at San Diego State	1	0	0	0	0	0	0	0	0
Date	Opponent	AB	R	Н	RBI	2B	3B	HR	BB	SB



CAREER STATS

OAILEIL	01710										
YEAR	AVG	GP-GS	AB	R	Н	2B	3B	HR	RBI	BB	SB
2023	.000	1-0	1	1	0	0	0	0	0	0	0
2024	.222	5-2	9	1	2	0	0	1	4	3	0

6-2 Totals .200 10 0



OF • JR. • L/L • LEE'S SUMMIT, MO.

NOTABLE

- Made 31 appearances for the Tigers, primarily pinch running
- Scored the game winning run vs Vanderbilt in 2023
 Named to the SEC's Spring Academic Honor Roll

CAREER HIGHS

Hits: 2, vs PFW [3/10/24] **Doubles:** 1, vs PFW (3/10/24) **Triples:** N/A

Home Runs: 1, vs CSU Bakersfield (2/21/24)

RBI: 3, vs PFW (3/10/24) **Runs Scored:** 1, 11 times, last vs PFW (3/10/24)

Walks: 2, vs SEMO (2/27/27)

Stolen Bases: N/A

2024

Date	Opponent	AB	R	Н	RBI	2B	3В	HR	BB	SB
2/21	vs CSU Bakersfield	*4	1	1	1	0	0	1	1	0
2/27	SEMO*	1	1	0	0	0	0	0	2	0
3/2	Northern Kentucky	1	1	0	0	0	0	0	1	0
3/3	Northern Kentucky	0	0	0	0	0	0	0	0	0
3/10	Purdue Fort Wayne	3	1	2	3	1	0	0	0	0
	Totals	9	4	3	4	1	0	1	4	0

2023

5053										
Date	Opponent	AB	R	Н	RBI	2B	3B	HR	BB	SB
2/28	Lindenwood	0	0	0	0	0	0	0	1	0
3/5	Texas Southern	0	0	0	0	0	0	0	0	0
3/7	Western Illinois	1	0	0	0	0	0	0	0	0
3/24	at South Carolina	1	1	0	0	0	0	0	0	0
3/25	at South Carolina	1	0	0	0	0	0	0	1	0
3/28	vs Illinois	0	0	0	0	0	0	0	0	0
4/1	at Kentucky	0	0	0	0	0	0	0	0	0
4/2 4/7	at Kentucky	0	0	0	0	0	0	0	0	0
4/7	Vanderbilt	0	1	0	0	0	0	0	0	0
4/13	at Texas A&M	0	0	0	0	0	0	0	0	0
4/22	Alabama	0	0	0	0	0	0	0	0	0
4/23	Alabama*	2	0	0	0	0	0	0	0	0
4/30	at Florida	0	1	0	0	0	0	0	0	0
5/2	Kansas	0	0	0	0	0	0	0	0	0
5/14	Georgia	0	1	0	0	0	0	0	0	0
5/19	at Auburn	0	0	0	0	0	0	0	0	0
5/20	at Auburn	0	1	0	0	0	0	0	0	0
5/23	vs Auburn	0	0	0	0	0	0	0	0	0
	Totals	5	5	0	0	0	0	0	2	0

2022

	Totalo	7	2	-	-	_	_	_	2	_
5/15	Florida	0	0	0	0	0	0	0	0	0
5/13	Florida	1	0	0	0	0	0	0	0	0
5/6	at Ole Miss	0	0	0	0	0	0	0	0	0
4/23	at LSU	0	0	0	0	0	0	0	0	0
4/12	Western Illinois	0	0	0	0	0	0	0	1	0
3/15	Saint Louis	1	1	0	0	0	0	0	0	0
3/6	Tarleton State	1	0	0	0	0	0	0	0	0
3/4	Tarleton State	1	0	0	0	0	0	0	0	0
2/23	at Southern	0	0	0	0	0	0	0	1	0
2/21	at Nicholls State	1	0	0	0	0	0	0	0	0
2/20	at Nicholls State	1	1	0	0	0	0	0	1	0
2/19	at Nicholls State	0	1	0	0	0	0	0	0	0
2/18	at Nicholls State	1	0	0	0	0	0	0	0	0
Date	Opponent	AB	R	Н	RBI	2B	38	HR	BB	SB

CAREER STATS

GAREER	JIMIJ										
YEAR	AVG	GP-GS	AB	R	Н	2B	3B	HR	RBI	BB	SB
2022	.000	13-0	7	3	0	0	0	0	0	3	0
2023	.000	18-1	5	5	0	0	0	0	0	2	
2024	.333	5-2	9	4	3	1	0	1	4	4	
Totals	.143	36-3	21	12	3	1	0	1	4	9	0



INF • GR. • S/R • ORLANDO, FLA.

NOTABLE

- Batted .240 with 31 hits in his first Tiger season
 Hit .326 with two out, the second best on the squad in 2023
- · Started all 75 games with 90 hits and 46 RBI in his two years with Bethune-Cookman

CAREER HIGHS

Hits: 4, vs Florida Gulf Coast (3/1/20)

Doubles: 2, vs Youngstown State (2/20/22)

Triples: 1, six times, last vs Mississippi Valley (4/23/22) Home Runs: 2, two times, last at Jackson State (5/7/22) **RBI:** 4, vs Alabama A&M (2/15/20)

Runs Scored: 3, two times, last at Jackson State [5/7/22]

Walks: 4, at Mississippi Valley (4/3/22) Stolen Bases: 1, 15 times, last vs PFW (3/8/24)

2024										
Date	Opponent	AB	R	Н	RBI	2B	3B	HR	BB	SB
3/2	Northern Kentuck	y O	0	0	0	0	0	0	0	0
3/5	Lindenwood*	3	2	2	0	0	0	0	0	1
3/8	Purdue Fort Wayn	e*4	2	1	0	0	0	0	1	1
3/9	Purdue Fort Wayn	e*5	1	1	3	1	0	0	0	0
3/9	Purdue Fort Wayn	e*4	0	0	0	0	0	0	1	0
3/10	Purdue Fort Wayn	e*5	1	3	3	0	0	0	0	0
	Totals	21	6	7	6	1	0	0	2	2

2023										
Date	Opponent	AB	R	Н	RBI	2B	3В	HR	BB	SB
2/17	vs Oklahoma State		0	0	0	0	0	0	1	0
2/18	vs Texas*	4	0	1	0	0	0	0	1	0
2/19	vs TCU*	6	0	1	1	0	0	0	0	0
2/23	at FIU*	3	0	0	0	0	0	0	0	0
2/25	at FIU*	3	1	0	0	0	0	0	2	0
2/26	at FIU*	5	1	2	3	0	0	1	0	0
2/28	Lindenwood	1	0	0	0	0	0	0	0	0
3/4	Texas Southern*	2	1	0	0	0	0	0	1	0
3/5	Texas Southern*	3	2	0	0	0	0	0	2	0
3/10	NJIT*	2	1	2	0	0	0	0	1	0
3/12	NJIT	0	1	0	0	0	0	0	0	0
3/15	Lamar	0	0	0	0	0	0	0	0	0
3/19	Tennessee	0	0	0	0	0	0	0	0	0
3/19	Tennessee*	3	0	0	0	0	0	0	0	0
3/22	vs Kansas	1	0	0	0	0	0	0	0	0
3/25	at South Carolina*	5	1	1	2	1	0	0	0	0
3/29	at Lindenwood	2	1	1	0	1_	0	0	0	0
3/31	at Kentucky*	3	0	0	0	0	0	0	0	0
4/1	at Kentucky*	2	0	0	0	0	0	0	1	0
4/6	Vanderbilt*	1	0	0	0	0	0	0	1	0
4/7	Vanderbilt*	4	0	1	2	0	0	0	0	0
4/8	Vanderbilt*	4	0	1	0	0	0	0	0	0
4/11	at Missouri State*	5	1	2	0	1_	0	0	0	0
4/13	at Texas A&M*	4	0	1	1	0	0	0	0	0
4/14	at Texas A&M*	3	0	0	0	0	0	0	0	0
4/15	at Texas A&M*	4	2	1	1	0	0	0	1	0
4/18	Missouri State	0	0	0	0	0	0	0	0	0
4/21	Alabama*	4	0	1	0	0	0	0	0	0
4/22	Alabama*	3	0	1	0	0	0	0	1	0
4/23	Alabama*	4	1	2	0	1	0	0	0	0
4/26	at SIUE*	4	1	3	3	1	0	0	0	1
4/28	at Florida*	2	0	0	0	0	0	0	0	0
4/30	at Florida*	3	2	1	2	0	0	0	0	0
5/2	Kansas*	3	1	1	1	0	0	0	1	0
5/4	Ole Miss*	4	1	1	2	0	0	1	0	0
5/5	Ole Miss*	4	0	1	1	1	0	0	0	0
5/6	Ole Miss*	4	2	1	1	0	0	1	1	0
5/12	Georgia*	4	0	0	0	0	0	0	0	0
5/13	Georgia*	3	2	2	3	1	0	1	0	0
5/14	Georgia*	2	0	0	0	0	0	0	1	0
5/19	at Auburn*	3	0	1	0	0	0	0	0	0
5/19	at Auburn*		0	2		0	0	0	1	0
5/20	at Auburn*	3	0		1	0	0	0	0	0
5/23	vs Auburn*	129	22	0 31			0	4	18	0 1
	Totals	129	22	31	24	/	U	4	18	- 1

2022 (at Bethune-Cookman)

-o (at bethane cooking	,								
Date	Opponent	AB	R	Н	RBI	2B	3B	HR	BB	SB
2/18	Youngstown State*	4	0	1	0	0	0	0	0	0
2/19	Youngstown State*	4	1	0	0	0	0	0	0	1
2/20	Youngstown State*	5	2	3	1	2	0	0	0	0
2/22	FIU*	5	0	2	3	1	1	0	0	0
2/25	FGCU*	4	0	2	2	0	1	0	0	0
2/26	FGCU*	4	1	2	0	0	0	0	0	1
2/27	FGCU*	4	0	1	0	0	0	0	0	0
3/2	Jacksonville*	4	1	1	1	1	0	0	0	1
3/5	vs Sacred Heart*	4	1	1	1	0	0	0	0	0
3/5	at Stetson*	3	1	2	0	0	0	0	0	1
3/6	vs Sacred Heart*	6	0	2	0	0	0	0	0	1
3/8	UCF*	3	0	1	1	0	1	0	1	0
3/11	at LSU*	4	0	2	3	1	0	0	0	0
3/12	at LSU*	4	0	0	0	0	0	0	0	0
3/13	at LSU*	3	0	1	0	0	0	0	0	0
3/16	at Florida State*	5	2	2	1	0	0	0	0	0
3/18	Jackson State*	3	1	1	0	0	1	0	0	0
3/19	Jackson State*	5	1	2	1	1	0	0	0	1
3/20	Jackson State*	5	П	1	Π	Π	П	П	П	$\overline{\Box}$

MUTIGERS.COM | 16 16 | MUTIGERS.COM

March 12 • at Kansas

2022 (continued)									
3/22	at Florida*	3	1	0	0	0	0	0	0	0
3/25	Alabama State*	5	0	1	0	0	0	0	0	0
3/26	Alabama State*	4	1	1	0	0	0	0	0	0
3/27	Alabama State*	4	0	0	0	0	0	0	1	0
4/1	at Miss. Valley*	6	0	2	0	0	0	0	0	1
4/2	at Miss. Valley*	4	0	0	0	0	0	0	1	<u>1</u>
4/3	at Miss. Valley*	2	3	0	0	0	0	0	4	0
4/8	Florida A&M*	3	0	0	0	0	0	0	1	0
4/9	Florida A&M*	5	2	2	2	0	0	2	0	0
4/10	Florida A&M*	6	0	1	0	0	0	0	0	0
4/12	at Stetson*	3	1	0	0	0	0	0	1	0
4/14	at Alabama A&M*	4	2	3	2	0	1	0	0	0
4/15	at Alabama A&M*	5	0	2	2	1	0	0	0	0
4/16	at Alabama A&M*	5	1	2	2	1	0	0	0	1
4/19	at Miami*	4	0	1	0	0	0	0	0	0
4/22	Mississippi Valley*	3	0	1	0	1	0	0	0	0
4/23	Mississippi Valley*	4	2	2	3	0	1	0	1	0
4/24	Mississippi Valley*	5	0	0	0	0	0	0	0	0
4/26	at FIU*	4	0	1	0	0	0	0	1	0
4/29	at Alabama State*	5	1	2	1	0	0	0	0	1
4/30	at Alabama State*	5	1	2	0	0	0	0	0	0
5/1	at Alabama State*	5	0	0	0	0	0	0	0	0
5/3	at Jacksonville*	3	0	0	0	0	0	0	0	0
5/6	at Jackson State*	5	0	0	0	0	0	0	0	0
5/7	at Jackson State*	5	3	3	3	0	0	2	0	0
5/8	at Jackson State*	4	1	2	2	0	0	0	1	1
5/10	at Florida*	4	0	1	0	0	0	0	0	0
5/13	Alabama A&M*	4	0	0	0	0	0	0	0	0
5/14	Alabama A&M*	4	1	1	0	0	0	0	1	1
5/15	Alabama A&M*	5	2	2	0	1	0	0	0	0
5/17	at UCF*	2	0	1	0	0	0	0	0	0
5/19	at Florida A&M*	4	0	2	2	0	0	0	1	0
5/20	at Florida A&M*	4	1	1	0	0	0	0	0	0
5/21	at Florida A&M*	5	1	2	0	1	0	0	0	0
5/25	vs Grambling State	* 4	1	2	0	0	0	0	0	0
5/27	vs Alabama State*	5	1	3	0	0	0	0	0	0
5/27	vs Grambling State	* 4	2	2	2	0	0	0	1	1
5/28	vs Alabama State*	4	0	2	1	1	0	0	0	0

2020 (at Bethune-Cookm	an)								
Date	Opponent	AB	R	Н	RBI	2B	3B	HR	BB	SB
2/14	Alabama A&M*	4	1	1	0	0	0	0	0	0
2/15	Alabama A&M*	3	1	2	4	0	0	1	0	0
2/16	Alabama A&M*	3	0	0	2	0	0	0	1	0
2/18	FIU*	4	0	0	0	0	0	0	0	0
2/21	Central Connecticut	t* 4	0	1	0	0	0	0	0	0
2/22	Central Connecticut	t* 4	0	0	0	0	0	0	0	0
2/23	Central Connecticut	t* 4	0	0	0	0	0	0	0	0
2/25	UCF*	3	0	0	0	0	0	0	0	0
2/26	Jacksonville*	4	1	2	0	0	0	0	0	0
2/28	FGCU*	4	0	0	0	0	0	0	0	0
2/29	FGCU*	6	1	2	0	1	0	0	1	0
3/1	FGCU*	4	2	4	2	1	0	0	0	0
3/4	Stetson*	3	0	0	0	0	0	0	0	0
3/6	at Texas State*	3	0	0	0	0	0	0	1	0
3/7	at Texas State*	3	1	1	0	0	0	0	1	0
3/8	at Texas State*	4	0	0	0	0	0	0	0	0
3/10	Fairfield College*	5	1	2	2	0	0	0	0	0
3/11	at FIU*	4	1	1	0	0	0	0	0	0
	Totals	69	9	16	10	2	0	1	4	0

239 39 74 36 12 6 4 15 12

CAREER	STATS										
YEAR	AVG	GP-GS	AB	R	Н	2B	3B	HR	RBI	BB	SB
2020*	.232	18-18	69	9	16	2	0	1	10	4	0
2022*	.310	57-57	239	39	74	12	6	4	36	15	12
2023	.240	44-37	129	22	31	7	0	4	24	18	1
2024	.333	6-5	21	6	7	1	0	0	6	2	2
Totals	.279	125-117	458	76	128	22	6	9	76	39	15

^{*} at Bethune Cookman

Totals



RHP • JR. • R/R • STONE MOUNTAIN, GA.

NOTABLE

- Made nine relief appearances for Vanderbilt in 2021
- Logged a 2.79 ERA with eight strikeouts over 9.2 innings
- · Helped the Commodores to a College World Series appearance

CAREER HIGHS

Innings: 6.1, vs Alabama (4/23/23) Hits: 7, at Florida (4/30/23) Runs: 6, vs Ole Miss (5/6/23) **Earned Runs:** 6, vs Ole Miss (5/6/23) **Walks:** 6, at Texas A&M (4/13/23)

Strikeouts: 9, two times, last vs Illinois (3/28/23)

2	024	
$\overline{}$	-4-	

Date	Opponent	Dec.	Score	ΙP	Н	R	ER	BB	K
2/27	SEMO	-	3-8	0.0	0	4	4	4	0
	Totals	0-0	-	0.0	0	4	4	4	0

2021									
Date	Opponent	Dec.	Score	ΙP	Н	R	ER	BB	K
2/24	Western Kentucky	-	12-1	1.0	0	0	0	1	1
2/27	Georgia State	W	5-4	0.2	1	0	0	0	1
3/5	Illinois-Chicago	-	15-0	1.0	0	0	0	0	1
3/9	Memphis	-	10-4	1.0	2	1	0	0	2
3/14	at Oklahoma State	-	6-10	1.1	0	0	0	0	1
3/16	Belmont	-	4-1	1.0	0	0	0	0	0
3/30	Tennessee Tech	-	12-5	1.0	1	1	1	0	1
4/3	at LSU	-	5-4	1.2	1	0	0	1	0
4/10	Georgia	-	1-9	1.0	3	3	2	0	1
	Totals	1-0	-	9.2	8	5	3	2	8

Totals	6.52	1-0	10	9.2	8	9	7	6	8	0	.216
2024	99.99	0-0	1	0.0	0	4	4	4	0	0	.000
2021	2.79	1-0	9	9.2	8	5	3	2	8	0	.216
YEAR	ERA	W-L	G	ΙP	Н	R	ER	BB	K	SV	BAA
CAREER	STATS										



NOTABLE

- Spent first two collegiate seasons at Seton HallStruck out just once every 10.7 at-bats in 2023
- · Made throws to catch 14 would-be base-stealers last spring

CAREER HIGHS

Hits: 3, seven times, last vs NKU (3/3/24) Doubles: 2, three times, last vs Xavier (5/24/23) Triples: N/A

Home Runs: 1, four times, last vs NKU (3/3/24)

RBI: 4, twice, last vs NKU (3/3/24)
Runs Scored: 3, twice, last vs PFW (3/10/24) Walks: 2, five times, last at UConn (5/5/23) Stolen Bases: 1, vs CSU Bakersfield (2/21/24)

2024										
Date	Opponent	AB	R	Н	RBI	2B	3B	HR	BB	SB
2/16	at Cal Poly*	4	0	0	1	0	0	0	0	0
2/16	at Cal Poly*	4	1	1	0	1	0	0	0	0
2/21	vs CSU Bakersfiel	d*3	1	1	1	1	0	0	1	1
2/24	a UC San Diego*	5	0	0	0	0	0	0	0	0
2/27	SEMO*	3	1	1	0	0	0	0	0	0
3/2	Northern Kentuck	y* 6	2	3	4	1	0	0	0	0
3/3	Northern Kentuck	y* 4	2	3	2	1	0	1	0	0
3/9	Purdue Fort Wayn	e*5	1	2	1	0	0	0	0	0
3/10	Purdue Fort Wayn	e*2	3	2	2	0	0	0	1	0

0, 10	i araab i bi c irajii	-	_	_	_	_		_		_
	Totals	36	11	13	11	4	0	1	2	1
2023	(at Seton Hall)									
Date	Opponent	AB	R	Н	RBI	2B	3B	HR	ВВ	SB
2/17	at North Carolina	5	2	2	0	1	0	0	0	0
2/18	at North Carolina	1	0	0	0	0	0	0	2	0
2/19	at North Carolina	4	0	1	0	0	0	0	0	0
2/24	vs Northwestern S	t. 2	0	0	0	0	0	0	2	
2/25	vs Houston Christia	n 2	0	2	2	0	0	0	2	0
2/26	vs New Mexico St.	1	0	0	0	0	0	0	1	0
3/9	at UCSB	4	0	0	0	0	0	0	0	0
3/15	Monmouth	5	0	2	0	2	0	0	0	0
3/18	Holy Cross	2	0	0	1	0	0	0	2	0
3/18	Holy Cross	4	0	1	0	1	0	0	0	0
3/19	Holy Cross	5	1	3	2	1	0	0	0	0
3/21	Saint Peter's	4	0	1	0	0	0	0	0	0
3/22	NJIT	4	1	1	2	0	0	0	0	0
3/24	Fordham	3	0	1	0	0	0	0	0	0
3/24	Fordham	4	0	1	1	0	0	0	1	0
3/26	at Fordham	4	1	2	0	0	0	0	1	0
3/29	Wagner	3	1	0	0	0	0	0	1	0
3/31	at ETSU	3	0	0	0	0	0	0	1	0
4/1	at ETSU	5	2	2	1	0	0	1	0	0
4/2	at ETSU	5	1	2	2	0	0	0	1	0
4/5	at Princeton	4	1	1	0	0	0	0	1	0
4/6	Georgetown	5	0	2	2	0	0	0	0	0
4/8	Georgetown	3	0	0	0	0	0	0	1	0
4/8	Georgetown	4	0	0	0	0	0	0	0	0
4/11	at Rutgers	3	0	0	0	0	0	0	1	0
4/12	NJIT	3	0	1	0	0	0	0	0	0
4/14	at St. John's	3	0	0	0	0	0	0	1	0
4/16	at St. John's	5	2	1	1	0	0	1	0	0
4/19	at Wagner	4	1	2	0	0	0	0	0	0
4/21	Butler	2	0	0	0	0	0	0	1	0
4/23	Butler	3	1	0	0	0	0	0	0	0
4/25	at Rider	2	1	1	0	0	0	0	1	0
4/26	Lafeyette	3	1	1	1	0	0	0	1	0
4/28	at Xavier	4	2	2	4	0	0	1	0	0
4/29	at Xavier	4	0	0	0	0	0	0	0	0
5/3	Manhattan	4	1	2	1	0	0	0	1	0
5/5	at UCONN	2	Π	П	0	О	Π	Ω	2	

at UCONN

Creighton Creighton

at Villanova at Villanova

vs Xavier

5/12 5/13

5/18 5/19 5/20

5/24

0 0 0 0 0

161 23 44 27 8 0 3 24

	Totals	126	12	33	15	7	0	0	5	
5/20	at Butler*	3	1	1	1	1	0	0	0	C
5/19	at Butler*	4	1	1	0	0	0	0	0	
5/15	Villanova*	2	0	0	0	0	0	0	1	
5/14	Villanova*	4	0	2	1	0	0	0	0	
5/13	Villanova*	4	0	2	1	0	0	0	0	
5/8	St. John's*	3	0	0	0	0	0	0	0	
5/8	St. John's*	3	1	0	0	0	0	0	0	
5/3	Rutgers*	1	0	0	0	0	0	0	0	
5/1	at Georgetown*	5	3	3	0	0	0	0	0	
4/29	at Georgetown*	3	0	0	0	0	0	0	0	
4/27	Lafayette*	4	1	2	0	0	0	0	0	(
4/24	at Creighton*	3	2	1	1	0	0	0	1	
4/22	at Creighton*									
	at Wagner*	4	0		2	0	0	0	0	
4/16		4	0	1	2	1	0	0	0	- [
4/16	UCONN*	3	0	0	0	0	0	0	_	
4/14	UCONN*	2	0	0	0	0	0	0	1	- [
4/12	at Monmouth* UCONN*	4	0	1	1	1	0	0	0	
4/10 4/12		4	0	2	1	0	0	n	1	
4/10	Xavier*	4	0	1	1	0	0	П	0	
4/6 4/8	Princeton* Xavier*	4	-	0	0	0	0	0	0	
		4	2	1	3	0	0	0	0	
4/2	Mercer*	4	0	2	0	0	0	0	0	- [
4/1	Mercer*	3	0	0	0	0	0	0	0	
3/29	Monmouth*	4	0	0	0	0	0	0	0	
3/26	Saint Joseph's*	2	0	0	0	0	0	0	0	- (
3/22	NJIT*	4	<u> </u>	1			0	n	0	- (
3/19	at Oklahoma State		1	1	1	1	0	0	1	
3/18	at Oklahoma State*		0	3	1	2	0	0	0	- (
3/12	at Florida*	2	0	0	0	0	Ö	0	0	- 0
3/8	vs FAU*	4	0	1	0	0	0	0	0	
3/6	at FGCU*	3	0	0	0	0	0	0	0	- (
3/5	at FGCU*	3	0	1			0	0	0	
3/4	at FGCU*	3	0	2	1	1	0	0	0	
2/27	at FIU*	1	0	0	0	0	0	0	0	(
2/25	at FIU*	4	0	n	0	0	0	n	0	(
2/25	vs Michigan*	4	0	3	0	0	0	0	0	
2/19	at North Carolina	3	0	1	0	0	0	0	0	- (
Date 2/18	Opponent at North Carolina*	AB 4	R	H	RBI O	2B 0	3B	HR O	BB O	٥١
										SE

CAREER STATS

2023 (continued)

vs Georgetown

Totals	.279	93-93	323	46	90	19	п	4	53	31	1
2024	.361	9-9	36	11	13	4	0	1	11	2	1
2023*	.273	46-46	161	23	44	8	0	3	27	24	0
2022*	.262	38-38	126	12	33	7	0	0	15	5	0
YEAR	AVG	GP-GS	AB	R	Н	2B	3B	HR	RBI	BB	SB

^{*} at Seton Hall



RHP • JR. • R/R • O'FALLON, MO.

NOTABLE

- Spent the past two seasons at two Missouri JUCO's
 Logged 11.36 K's per nine innings with St. Charles CC in 2023
- Registered 18 strikeouts in 11 innings at Jefferson College in 2022

CAREER HIGHS Innings: 1.0, vs. SEMO (2/27/24) **Hits:** 5, at San Diego State (2/23/24) Runs: 4, at San Diego State (2/23/24) Earned Runs: 4, at San Diego State (2/23/24) Strikeouts: 2, at San Diego State (2/23/24)

2024

	Totals	0-0	-	2.2	8	4	4	0	4
3/10	Purdue Fort Wayne	-	20-2	1.0	0	0	0	0	1
2/27	SEMO	-	3-8	1.0	3	0	0	0	1
2/23	at San Diego State	-	3-10	0.2	5	4	4	0	2
Date	Opponent	Dec.	Score	ΙP	Н	R	ER	BB	K

CAREER STATS

Totals	13.50	0-0	3	2.2	8	4	4	0	4	0	.533
2024	13.50	0-0	3	2.2	8	4	4	0	4	0	.533
YEAR	ERA	W-L	G	IΡ	Н	R	ER	BB	K	SV	BAA



28

OF • SO. • R/R • CHICAGO, ILL.

NOTABLE

- Played under Kerrick Jackson in 2023 at Memphis
- Hit .235 with a pair of homers, 18 RBIs and three steals
 Earned 2023 AAC All-Freshman and Academic Team honors

CAREER HIGHS

Hits: 3, at Southeastern (3/19/23)

Doubles: 1, eight times, last vs Wichita State (5/23/23)

Triples: N/A

Home Runs: 1, two times, last vs Youngstown State [2/24/23]

RBI: 4, vs Mississippi Valley (2/22/23)
Runs Scored: 2, two times, last vs Wichita State (5/23/23)
Walks: 2, two times, last vs Tulane (5/25/23)

Stolen Bases: 1, three times, last at UCF (4/16/23)

2024

	Tatala	-	1	1	1	-	_	_	_	_
3/10	Purdue Fort Wayne	e 1	0	1	0	0	0	0	0	0
3/8	Purdue Fort Wayne	e*4	0	0	0	0	0	0	0	0
3/2	Northern Kentucky	/ 0	1	0	1	0	0	0	0	0
Date	Opponent	AΒ	R	Н	RBI	2B	3В	HR	BB	SB

2023	(at Memphis)									
Date	Opponent	AB	R	Н	RBI	2B	3B	HR	BB	SB
2/17	Samford*	4	0	1	1	0	0	0	0	0
2/18	Samford*	5	1	1	0	0	0	0	0	
2/19	Samford	0	0	0	0	0	0	0	1	0
2/22	Mississippi Valley*	5	2	2	4	0	0	1	0	1
2/24	Youngstown State [*]		1	1	1	0	0	1	0	
2/25	Youngstown State [*]		1	2	1	0	0	0	0	
2/25	Youngstown State [*]		0	0	0	0	0	0	0	0
2/26	Youngstown State [*]		0	1	1	0	0	0	0	0
2/28	at Central Arkansas		1	1	0	0	0	0	0	
3/3	at Nicholls State*	4	0	2	1	0	0	0	0	0
3/4	at Nicholls State*	4	1	1	0	0	0	0	1	
3/5	at Nicholls State*	3	1	1	1	1	0	0	0	1
3/10	Indiana State*	3	1	1	0	0	0	0	0	0
3/11	Indiana State*	4	0	0	0	0	0	0	0	
3/14	at Little Rock*	2	0	1	1	0	0	0	1	0
3/17	at Southeastern*	3	0	1	0	1	0	0	1	0
3/18	at Southeastern*	3	0	0	0	0	0	0	1	0
3/19	at Southeastern*	4	1	3	0	1	0	0	1	0
3/21	Little Rock*	4	0	1	2	1	0	0	0	0
3/22	Arkansas State	1	0	0	0	0	0	0	1	
3/24	Oral Roberts*	2	0	0	0	0	0	0	0	0
3/25	Oral Roberts*	4	0	1	0	1	0	0	0	0
3/26	Oral Roberts*	2	1	1	0	0	0	0	1	0
4/1	at Tulane*	3	0	0	0	0	0	0	1	0
4/2	at Tulane*	3	0	1	0	0	0	0	0	0
4/14	at UCF	1	0	0	0	0	0	0	0	0
4/15	at UCF*	3	1	1	0	1	0	0	1	0
4/16	at UCF*	1	1	0	0	0	0	0	1	1
4/21	Houston*	4	0	0	0	0	0	0	0	0
4/22	Houston*	5	0	2	1	1	0	0	0	0
4/23	Houston*	2	0	1	0	0	0	0	1	0
4/25	UT-Martin*	4	1	1	0	0	0	0	0	0
4/28	at Wichita State*	3	0	0	1	0	0	0	1	0
4/29	at Wichita State*	4	0	0	0	0	0	0	0	0
5/7	USF*	2	0	1	1	0	0	0	0	0
5/12	at East Carolina*	3	0	0	0	0	0	0	1	0
5/13	at East Carolina*	4	0	1	0	0	0	0	0	0
5/14	at East Carolina*	3	0	0	0	0	0	0	0	0
5/18	Tulane*	3	0	0	0	0	0	0	2	0
5/19	Tulane*	3	1	1	1	0	0	0	1	0
5/20	Tulane*	1	1	0	1	0	0	0	1	0
5/23	vs Wichita State*	4	2	1	0	1	0	0	1	0
5/25	vs Tulane*	1	1	0	0	0	0	0	2	0
	Totals	136	19	32	18	8	0	2	21	3

CAREER STATS

Totals	.234	46-41	141	20	33	8	0	2	20	21	3
2024	.200	3-1	5	1	1	0	0	0	1	0	
2023*	.235	43-40	136	19	32	8	0	2	18	21	3
YEAR	AVG	GP-GS	AB	R	Н	2B	3B	HR	RBI	BB	SB
GAREER	JIMIJ										

^{*} at Memphis



LHP • SR. • L/L • ST. LOUIS, MO.

NOTABLE

- Logged 12 K's and a 4.38 ERA in 12.1 innings in 2023 before an iniury derailed his season
- Fanned 31 batters with an opposing BA of .171 in 2022
- · Did not allow a run in 12 relief appearances as a sophomore

CAREER HIGHS

Innings: 4.0, vs. Omaha (2/27/21) Hits: 5. vs PFW (3/8/24) **Runs:** 4, vs PFW (3/8/24) Earned Runs: 4, vs PFW (3/8/24) Walks: 4, vs. Texas (2/18/23)

Strikeouts: 7, at Saint Louis (3/10/21)

	Totals	0-1	-	8.1	9	8	8	4	8
3/8	Purdue Fort Wayne	L	7-9	2.0	5	4	4	1	2
3/3	Northern Kentucky	-	15-16	1.0	1	1	1	1	2
2/24	at UC San Diego	-	4-8	2.1	1	3	3	2	3
2/16	at Cal Poly	-	2-3	3.0	2	0	0	0	1
Date	Opponent	Dec.	Score	ΙP	Н	R	ER	BB	K
2024									

2023									
Date	Opponent	Dec.	Score	ΙP	Н	R	ER	BB	K
2/18	vs Texas*	-	6-5	3.2	2	3	2	4	4
2/24	at FIU*	-	5-2	2.1	1	0	0	0	2
3/10	NJIT*	L	1-2	2.0	2	2	2	1	0
3/15	Lamar*	-	10-8	2.0	1	0	0	2	2
3/19	Tennessee*	-	7-4	2.0	2	0	0	3	4
3/25	at South Carolina*	L	1-8	0.1	2	2	2	1	0
	Totals	0-2	-	12.1	10	7	6	11	12

	Totals	2-2	-	23.2	14	11	10	17	31
5/21	at Georgia	-	10-11	3.1	2	2	1	2	4
5/14	Florida	S	5-3	3.0	2	0	0	1	2
5/6	at Ole Miss	-	5-7	1.2	2	0	0	1	2
5/1	Mississippi State	W	7-6	2.2	1	0	0	1	
4/26	at Missouri State	L	2-3	0.2	3	3	3	1	2
4/22	at LSU	-	3-4	3.0	0	0	0	0	2
4/19	Missouri State	S	6-5	0.1	0	0	0	0	1
4/16	Kentucky	-	10-6	1.1	0	0	0	0	2
4/10	at Tennessee	-	3-4	0.0	0	0	0	1	0
4/8	at Tennessee	-	3-8	0.1	0	0	0	1	0
4/6	Kansas	-	14-6	0.2	1	1	1	0	1
4/2	South Carolina	-	8-7	0.2	1	2	2	3	0
3/26	Arkansas	W	7-5	2.1	1	0	0	1	4
3/20	at Vanderbilt	-	4-7	1.0	0	0	0	0	1
3/13	at Arizona State	S	6-4	1.0	0	0	0	2	1
3/9	Gonzaga	L	5-10	0.2	1	3	3	2	1
3/6	Tarleton State	-	11-6	1.0	0	0	0	1	2
Date	Opponent	Dec.	Score	IP	Н	R	ER	BB	K
2022									

Totals

2021										
Date	Opponent	Dec.	Score	ΙP	Н	R	ER	BB	K	
2/21	at Grand Canyon	-	3-10	2.1	3	2	2	1	3	
2/27	Omaha	S	10-1	4.0	1	1	1	2	6	
3/4	vs Dallas Baptist	L	2-3	2.1	3	3	3	1	3	
3/10	at Saint Louis	W	2-1	3.1	0	0	0	3	7	
3/14	at Illinois State	S	12-7	3.0	1	1	0	3	2	
3/20	at Kentucky	L	4-5	2.0	1	2	1	2	3	
3/27	Vanderbilt	-	1-3	3.0	2	1	1	0	4	
3/30	at Kansas	-	9-10	1.1	0	0	0	0	2	
1/2	Texas A&M	_	8-2	Π2	1	П	П	П	1	

22.0 12 10 8 12 31

Totals

CAREER S	TATS										
YEAR	ERA	W-L	G	ΙP	Н	R	ER	BB	K	SV	AVG
2021	3.27	1-2	9	22.0	12	10	8	12	31	2	.160
2022	3.80	2-2	17	23.2	14	11	10	17	31	3	.171
2023	4.38	0-2	6	12.1	10	7	6	11	12	0	.222
2024	8.64	0-1	4	8.1	9	8	8	4	8	0	.273

Totals 3-7 36 66.1 45 36 32 44 82 5 .191



RHP • JR. • R/R • HOUSTON, TEXAS

NOTABLE

- Played under Kerrick Jackson at Memphis at 2023
- Logged six strikeouts in six innings at Texas A&M in 2022
- Helped Mississippi State to a national championship in 2021

CAREER HIGHS

Innings: 2.0, at Vanderbilt (4/29/22) Hits: 2, two times, last at Vanderbilt (4/2/22)

Runs: 5, vs NKU (3/2/24) Earned Runs: 4, vs Washington State (3/4/22)

Walks: 4, vs NKU [3/2/24]

Strikeouts: 2, at Rice [3/22/22]

I	2024									
ı	Date	Opponent	Dec.	Score	ΙP	Н	R	ER	BB	ī
ı	3/2	Northern Kentucky	-	28-10	0.2	1	5	1	4	Τ
ı		Totals	0-0	-	0.0	1	5	1	4	

2022 (at Texas A&M)

Date	Opponent	Dec.	Score	ΙP	Н	R	ER	BB	K
2/18	Fordham	-	13-1	1.0	0	0	0	0	1
3/4	vs Washington St.	-	6-11	0.0	1	4	4	2	0
3/12	Santa Clara	-	5-16	1.0	1	1	1	0	1
3/22	at Rice	-	15-8	1.0	0	0	0	0	2
3/27	Auburn	-	9-13	0.1	0	1	1	1	0
4/3	at Alabama	-	4-8	0.2	1	1	1	2	1
4/29	at Vanderbilt	-	1-11	2.0	2	3	1	0	1
	Totals	0-0	-	6.0	5	10	8	5	6

2021 (at Mississinni State)

LOL: (c	at mississippi otatt	.,							
Date	Opponent	Dec.	Score	ΙP	Н	R	ER	BB	K
2/21	vs TCU	-	2-3	1.0	0	0	0	0	0
2/24	Jackson State	-	7-3	1.0	0	0	0	0	0
2/26	Tulane	-	3-7	0.1	2	3	2	1	0
3/9	Grambling State	-	10-0	1.0	0	0	0	0	1
3/16	Samford	-	10-2	0.2	1	1	1	0	0
3/24	North Alabama	-	18-1	0.0	0	0	0	1	0
	Totals	0-0	-	4.0	3	4	3	2	1

CAREER STATS

Totals	10.12	0-0	14	10.2	9	19	12	11	8	0	.205
2024	13.50	0-0	1	0.2	1	5	1	4	1	0	.250
2022^	12.00	0-0	7	6.0	5	10	8	5	6	0	.208
2021*	6.75	0-0	6	4.0	3	4	3	2	1	0	.188
YEAR	ERA	W-L	G	IΡ	Н	R	ER	BB	K	SV	BAA
CAREER 3	IIMIO										

* at Mississippi State; ^ at Texas A&M



18 JACKSON LOVICH

INF • SO. • R/R • OVERLAND PARK, KAN.

NOTABLE

- Hit .217 and posted a .321 on-base percentage as a freshman
- · Recorded hits in three of his first five collegiate appearances
- · Batted .294 at Taylor Stadium, including his lone home run

CAREER HIGHS

Hits: 3, twice, last vs PFW [3/9/24] Doubles: 1, six times, last vs PFW (3/8/24)

Triples: 1, twice, last vs PFW (3/8/24)

Home Runs: 1, five times, last vs PFW (3/10/24) RBI: 4, twice, last vs NKU (3/2/24) Runs Scored: 3, vs NKU (3/2/24) Walks: 3, at San Diego State (2/23/24)

Stolen Bases: 1, twice, last vs PFW (3/9/24)

2024

	Totals	61	18	23	19	4	1	5	9	3
3/10	Purdue Fort Wayn	e*4	2	1	2	0	0	1	2	0
3/9	Purdue Fort Wayn		2	3	0	1	0	0	0	0
3/9	Purdue Fort Wayn		0	2	1	1	0	0	1	1
3/8	Purdue Fort Wayn		2	1	1	0	1	0	1	0
3/5	Lindenwood*	3	1	1	0	0	0	0	0	0
3/3	Northern Kentuck	y* 4	2	1	3	0	0	1	1	0
3/2	Northern Kentuck	y* 4	3	2	4	0	0	1	0	0
3/1	Northern Kentuck	y*3	0	1	0	0	0	0	0	0
2/27	SEMO*	4	0	1	0	0	0	0	0	0
2/24	at UC San Diego*	6	0	2	2	0	0	0	0	0
2/24	at UC San Diego*	4	2	2	2	0	0	1	0	0
2/23	at San Diego State	e* 1	1	0	0	0	0	0	3	1
2/21	vs CSU Bakersfield	d* 5	1	1	0	0	0	0	0	1
2/17	at Cal Poly*	5	1	2	3	0	0	1	0	0
2/16	at Cal Poly*	3	1	1	1	1	0	0	1	0
2/16	at Cal Poly*	4	0	2	0	1	0	0	0	0
Date	Opponent	AB	R	Н	RBI	2B	3В	HR	BB	SB

2023										
Date	Opponent	AB	R	Н	RBI	2B	3B	HR	BB	SB
2/23	at FIU	0	0	0	0	0	0	0	0	0
2/25	at FIU	1	0	1	1	0	0	0	0	0
2/28	Lindenwood	2	0	0	0	0	0	0	0	0
3/5	Texas Southern*	5	1	3	4	1	0	1	1	0
3/7	Western Illinois*	2	0	1	2	1	0	0	2	0
3/10	NJIT*	2	0	0	0	0	0	0	1	0
3/15	Lamar*	3	0	0	0	0	0	0	0	0
3/25	at South Carolina*	3	0	0	0	0	0	0	1	0
3/28	vs Illinois*	5	0	1	0	0	0	0	0	0
3/29	at Lindenwood*	4	1	1	0	0	1	0	1	0
4/1	at Kentucky*	2	0	0	0	0	0	0	1	0
4/2	at Kentucky*	5	0	0	0	0	0	0	0	0
4/6	Vanderbilt	2	1	1	1	0	0	0	0	0
4/13	at Texas A&M	1	0	0	0	0	0	0	0	0
4/14	at Texas A&M	1	0	0	0	0	0	0	0	0
4/26	at SIUE*	3	1	1	0	0	0	0	0	1
4/30	at Florida*	3	0	1	0	0	0	0	0	0
5/2	Kansas	1	0	0	0	0	0	0	0	0
5/23	vs Auburn	1	0	0	0	0	0	0	0	0
	Totale	46	4	10	9	2	1	1	7	1

CAREER STATS GP-GS AB R 2B 3B HR RBI BB SB YEAR 2023 19-11 46 16-16 61 18 23 19 Totals .308 35-27 107 22 33 6 2 6 27 16 4



RHP • SO. • R/R • ST. ELIZABETH, MO.

NOTABLE

- Made 18 mound appearances as a true freshman in 2023
- Struck out seven over 4.1 innings in his first victory as a Tiger at Lindenwood (March 29)
- · Worked a hitless inning in each of Mizzou's two shutouts last season

CAREER HIGHS

Innings: 4.1, two times, last vs CSU Bakersfield (2/21/24)

Hits: 5, at South Carolina (3/25/23) Runs: 3, four times, last vs NKU [3/3/24]
Earned Runs: 3, four times, last vs NKU [3/3/24] Walks: 3, twice, last vs NKU (3/3/24) Strikeouts: 7, at Lindenwood (3/29/23)

	Totals	1-0	-	7.2	7	3	3	4	6
3/3	Northern Kentucky	-	15-16	1.2	3	3	3	3	1
2/21	vs CSU Bakersfield	W	6-3	4.1	3	0	0	1	4
2/16	at Cal Poly	S	12-8	1.2	1	0	0	0	1
Date	Opponent	Dec.	Score	ΙP	Н	R	ER	BB	K
LULT									

2023									
Date	Opponent	Dec.	Score	ΙP	Н	R	ER	BB	K
2/28	Lindenwood	-	17-2	0.1	3	2	2	1	1
3/4	Texas Southern	-	8-0	1.0	0	0	0	1	1
3/7	Western Illinois	-	6-0	1.0	0	0	0	0	2
3/25	at South Carolina	-	1-8	3.1	5	3	3	0	3
3/29	at Lindenwood	W	7-5	4.1	2	1	1	3	7
4/6	Vanderbilt	-	6-7	1.2	2	1	1	1	1
4/11	at Missouri State*	W	10-1	3.0	1	0	0	0	2
4/14	at Texas A&M	-	1-13	0.1	2	3	3	2	0
4/18	Missouri State	-	7-6	2.2	2	1	1	0	3
4/26	at SIUE	W	8-3	2.0	2	0	0	0	1
4/29	at Florida	-	7-11	0.2	2	2	2	0	0
5/2	Kansas	-	9-7	1.1	2	0	0	2	1
5/4	Ole Miss	-	11-9	1.1	3	2	2	1	0
5/12	Georgia	-	13-3	0.1	2	1	1	0	1
5/14	Georgia	-	5-4	1.0	0	0	0	0	0
5/19	at Auburn	-	0-4	0.2	0	0	0	1	0
5/20	at Auburn	-	7-9	2.0	1	0	0	0	0
5/23	vs Auburn	L	4-10	0.1	2	3	3	1	0
	Totals	3-1	-	27.1	31	19	19	13	23

CAREER STATS

Totals	5.66	4-1	21	35.0	38	22	22	17	29	0	.271
2024	3.52	1-0	3	7.2	7	3	3	4	6	0	.233
2023	6.26	3-1	18	27.1	31	19	19	13	23	0	.282
YEAR	ERA	W-L	G	IΡ	Н	R	ER	BB	K	SV	BAA



48 LOGAN LUNCEFORD

RHP • SO. • R/R • EDMOND, OKLA.

NOTABLE

- Made 13 appearances and 11 starts in his true freshman season
- · Logged three wins and 68 strikeouts in 54.0 innings
- · Led all SEC freshman pitchers in innings and strikeouts

CAREER HIGHS

Innings: 6.1. vs Alabama [4/23/23] Hits: 8, at Cal Poly (2/16/24) Runs: 7, vs NKU (3/3/24) Earned Runs: 7, vs NKU (3/3/24) Walks: 6, at Texas A&M (4/13/23)

Strikeouts: 9, two times, last vs Illinois (3/28/23)

	Totals	1-0	-	14.0	23	15	13	1	12
3/10	Purdue Fort Wayne	* W	20-2	5.0	3	0	0	0	1
3/3	Northern Kentucky	k _	15-16	1.1	7	7	7	1	3
2/24	at UC San Diego*	-	5-4	4.0	5	3	3	0	4
2/17	at Cal Poly*	-	12-8	3.2	8	5	3	0	4
Date	Opponent	Dec.	Score	ΙP	Н	R	ER	BB	K

2023

Date	Opponent	W-L	Score	ΙP	Н	R	ER	BB	K
2/25	at FIU	S	10-4	3.1	1	2	2	3	8
3/7	Western Illinois*	W	6-0	4.0	4	0	0	1	6
3/15	Lamar	W	10-8	4.0	3	1	1	2	4
3/22	vs Kansas*	-	8-3	6.0	2	0	0	2	9
3/28	vs Illinois*	W	6-5	5.0	4	4	4	3	9
4/6	Vanderbilt*	L	6-7	5.0	2	3	3	4	8
4/13	at Texas A&M*	L	5-13	2.0	1	5	5	6	2
4/18	Missouri State*	-	7-6	4.0	5	3	3	0	3

2023 (continued)

4/23	Alabama*	L	2-3	6.1	2	2	2	4	7
4/30	at Florida*	L	7-8	5.0	7	4	3	1	3
5/6	Ole Miss*	L	14-20	3.1	4	6	6	3	3
5/14	Georgia*	-	5-4	4.0	6	4	4	2	5
5/20	at Auburn*	-	7-9	2.0	4	3	3	1	1
	Totals	3-5	-	54.0	45	37	36	32	68

CAREER STATS

Totals	6.49	4-5	17	68.0	68	52	49	33	70	1	.262
2024	8.36	1-0	4	14.0	23	15	13	1	12	0	.365
2023	6.00	3-5	13	54.0	45	37	36	32	68	1	.228
YEAR	ERA	W-L	G	ΙP	Н	R	ER	BB	K	SV	BAA



'AN MAGDIC

LHP • SR. • L/L • BEAMSVILLE, ONTARIO

NOTABLE

- Native of Beamsville, Ontario
- Joins the Tigers after playing two seasons at Florida Southern
- · Earned Academic All-District honors in 2023 after hitting .295 with five homers

CAREER HIGHS

Innings: 2.0, four times, last vs PFW [3/9/24]

Hits: 3, vs NKU (3/3/24) Runs: 2, vs NKU (3/3/24) Earned Runs: 2, vs NKU (3/3/24) Walks: 2, at Cal Poly (2/16/24) Strikeouts: 4, at UC San Diego (2/24/24)

2024

	Totals	0-0	-	8.0	7	3	3	3	11
3/9	Purdue Fort Wayne	-	11-1	2.0	2	0	0	0	3
3/3	Northern Kentucky	-	15-16	2.0	3	2	2	0	1
2/24	at UC San Dlego	-	5-4	2.0	2	0	0	1	4
2/16	at Cal Poly	-	3-1	2.0	0	1	1	2	3
Date	Opponent	Dec.	Score	ΙP	Н	R	ER	BB	K

CAREER STATS

Totals	3.38	0-0	4	8.0	7	3	3	3	11	0	.233
2024	3.38	0-0	4	8.0	7	3	3	3	11	0	.233
YEAR	ERA	W-L	G	ΙP	Н	R	ER	BB	K	SV	BAA
OAKEEK	01/10										



RHP • JR. • R/R • MARTHASVILLE, MO.

NOTABLE

- Spent the 2021 and 2022 seasons at St. Charles CC
- Two-time All-MCCAC selection with 132 career punchouts
- · Named All-Appalachain League and Appy Pitcher of the Year in 2021

CAREER HIGHS

Innings: 6.0, vs PFW [3/8/24] Hits: 7, vs PFW (3/8/24)

Runs: 6, at San Diego State (2/23/24)
Earned Runs: 6, at San Diego State (2/23/24) Walks: 3, at Cal Poly (2/16/24)

Strikeouts: 8. vs PFW [3/8/24]

CAREER

	Totals	0-3	-	20.0	17	17	15	8	19
3/8	Purdue Fort Wayne	* -	7-9	6.0	7	5	5	1	8
3/1	Northern Kentucky	* L	1-3	5.0	2	3	2	2	6
2/23	at San Diego State*	L	3-10	5.0	4	6	6	2	5
2/16	at Cal Poly*	L	2-3	4.0	4	3	2	3	0
Date	Opponent	Dec.	Score	IΡ	Н	R	ER	BB	K

STATS											
FRA	W-I	G	IP	Н	R	FR	BB	K	SV	RAA	

YEAR 2024 4 20.0 17 17 15 8 19 0 .227 6.75 0-3 Totals 6 75 0-3 4 20.0 17 17 15 8 19 0 .227



54 JOSH MCDEVIT

RHP • FR. • R/R • EFFINGHAM, ILL.

NOTABLE

- · Named first-team IBCA All-State with an ERA of .061 as a senior
- Led Effingham to an Illinois Class 3A fourth-place finish in 2023 Fanned 140 batters over 80.1 innings in his final prep year

CAREER HIGHS

Innings: 1.0, five times, last vs PFW [3/8/24] Hits: 2, twice, last vs Lindenwood (3/5/24) Runs: 2, vs Lindenwood (3/5/24) Earned Runs: 2, vs Lindenwood (3/5/24) Walks: 1, twice, last vs PFW (3/8/24) Strikeouts: 3, at San Diego State (2/23/24)

	Totals	0-0	-	5.0	4	2	2	2	8
3/8	Purdue Fort Wayne	-	7-9	1.0	0	0	0	1	2
3/5	Lindenwood	-	5-4	1.0	2	2	2	0	2
3/2	Northern Kentucky	-	28-10	1.0	2	0	0	0	1
2/27	SEMO	-	3-8	1.0	0	0	0	0	0
2/23	at San Diego State	-	3-10	1.0	1	0	0	1	3
Date	Opponent	Dec.	Score	ΙP	Н	R	ER	BB	K
LULT									

CAREER STATS

Totals	3.60	0-0	5	5.0	5	2	2	2	8	п	.263
2024	3.60	0-0	5	5.0	5	2	2	2	8	0	.263
YEAR	ERA	W-L	G	ΙP	Н	R	ER	BB	Κ	SV	BAA



RHP • FR. • R/R • LOHMAN, MO.

NOTABLE

- Ranked by PBR as the No. 9 right-hander from Missouri
- Three-time MHSBCA All-State selection as a utility player
 Led the Indians to the 2022 Missouri Class 2 state title

CAREER HIGHS Innings: 1.1, vs SEMO (2/27/24) Hits: 2, at Cal Poly (2/16/24) Runs: 1, twice, last vs NKU (3/3/24) Earned Runs: 1, twice, last vs NKU (3/3/24)

Walks: 2, vs NKU [3/3/24] Strikeouts: 3, vs SEMO [2/27/24]

	Totals	0-0	-	5.1	5	2	2	4	9
3/5	Lindenwood	-	5-4	2.0	1	0	0	1	4
3/3	Northern Kentucky	-	15-16	0.1	1	1	1	2	1
3/2	Northern Kentucky	-	28-10	0.1	1	0	0	0	0
2/27	SEMO	-	3-8	1.1	0	0	0	0	3
2/24	at UC San Dlego	-	4-8	1.0	0	0	0	1	1
2/16	at Cal Poly	-	12-8	0.1	2	1	1	0	0
Date	Opponent	Dec.	Score	ΙP	Н	R	ER	BB	K

CAREER STATS

Totals	3.38	0-0	6	5.1	5	2	2	4	9	0	.263
2024	3.38	0-0	6	5.1	5	2	2	4	9	0	.263
YEAR	ERA	W-L	G	ΙP	Н	R	ER	BB	Κ	SV	BAA



C • RFR. • S/R • CASTLE ROCK, COLO.

NOTABLE

- · Redshirted his first season in Columbia in 2023
- Ranked by Perfect Game as a top-100 catcher recruit nationally The No. 12 prospect out of Colorado in the 2022 class by PG

CAREER HIGHS

Hits: 2, four times, last vs NKU (3/2/24) Doubles: 1, twice, last vs NKU (3/1/24) Triples: N/A Home Runs: 1, vs. SEMO (2/27/24) RBI: 1, three times, last vs SEMO (2/27/24) Runs Scored: 3, vs NKU (3/3/24) Walks: 2, at UC San Diego (2/24/24)

Stolen Bases: 1, at UC San Diego (2/24/24)

2024

Date	Opponent	AΒ	R	Н	RBI	2B	3В	HR	BB	SB
2/16	at Cal Poly*	4	0	2	0	1	0	0	0	0
2/16	at Cal Poly*	4	0	0	0	0	0	0	0	0
2/17	at Cal Poly*	4	2	1	0	0	0	0	0	
2/23	at San Diego State	* 3	1	2	1	0	0	0	0	0

2024 (continued)									
2/24	at UC San Diego*	4	1	0	0	0	0	0	1	1
2/24	at UC San Dlego*	4	2	1	1	0	0	0	2	0
2/27	SEMO*	4	1	2	1	0	0	1	0	0
3/1	Northern Kentucky*	4	1	1	0	1	0	0	0	0
3/2	Northern Kentucky*	4	2	2	0	0	0	0	0	0
3/3	Northern Kentucky*	5	3	1	0	0	0	0	1	0
3/5	Lindenwood*	5	0	0	0	0	0	0	0	0
3/8	Purdue Fort Wayne*	3	1	1	0	0	0	0	1	0
3/9	Purdue Fort Wayne*	3	0	1	1	0	0	0	2	1
3/9	Purdue Fort Wayne*	4	0	1	0	0	0	0	1	0
3/10	Purdue Fort Wayne*	3	1	1	0	1	0	0	0	0
	Totals !	58	15	16	4	3	0	1	8	2

CAREER	STATS										
YEAR	AVG	GP-GS	AB	R	Н	2B	3B	HR	RBI	BB	SB
2024	.300	13-13	50	14	15	3	0	1	4	7	2
Totals	.300	13-13	50	14	15	3	0	1	4	7	2



RHP • GR. • R/R • GREENVILLE, N.C.

NOTABLE

- Prior to Mizzou, played four seasons at Davidson
 Racked up 103 strikeouts in 49 career appearances
- Led Davidson to an Atlantic-10 regular-season title in 2022

CAREER HIGHS

Innings: 5.2, at George Washington (4/29/23)

Hits: 10, vs Dayton (5/25/23) **Runs:** 9, vs Dayton (5/25/23) Earned Runs: 8, vs Dayton (5/25/23) Walks: 4, vs NJIT (2/18/23) Strikeouts: 7, vs Dayton (4/9/21)

2024

	Totals	1-1	-	9.2	13	7	7	5	8
3/9	Purdue Fort Wayne	-	7-9	2.0	6	4	4	1	0
3/5	Lindenwood	S	5-4	1.0	2	1	1	1	2
3/3	Northern Kentucky	L	15-16	1.0	2	2	2	0	1
2/24	at UC San Diego	W	5-4	2.2	2	0	0	1	2
2/22	vs CSU Bakersfield	S	6-3	1.0	1	0	0	1	1
2/16	at Cal Poly	S	3-1	2.0	0	0	0	1	2
Date	Opponent	Dec.	Score	ΙP	Н	R	ER	BB	K

2023 (at Davidson)

	Tntale	1-2	-	39 N	63	42	38	20	36
5/25	vs Dayton*	L	4-15	4.0	10	9	8	2	3
5/20	at Richmond*	L	2-18	2.1	8	7	7	3	1
5/13	Saint Louis*	-	14-11	3.1	9	6	6	2	2
5/5	VCU*	-	4-9	5.0	6	4	4	3	
4/29	at Geo. Washington	* -	1-2	5.2	3	1	1	0	3
4/22	at Rhode Island*	-	15-9	2.1	6	3	3	1	3
4/16	Dayton*	W	8-3	4.0	3	1	1	0	4
4/9	at UMass*	-	14-6	3.0	6	2	1	1	3
4/2	Fordham*	-	4-6	3.0	1	0	0	1	4
3/26	Tennessee Tech*	-	6-5	0.2	1	0	0	1	2
3/5	at Coastal Carolina*	-	5-12	2.2	3	2	2	1	2
2/26	Lafayette	-	19-3	2.0	3	0	0	1	4
2/18	NJIT	-	4-12	1.0	4	7	5	4	2
Date	Upponent	Dec.	Score	IΡ	Н	R	ΕR	BB	K

2022 (at Davidson)

	Totals	0-0	-	12.2	17	12	11	6	14
5/19	Geoarge Mason	-	17-4	0.1	0	0	0	0	0
5/17	at Duke	-	2-11	2.1	2	2	2	2	1
5/7	UMass	-	28-0	1.0	0	0	0	1	2
5/4	Winthrop*	-	12-2	2.0	3	2	1	1	1
4/23	Rhode Island	-	23-12	1.0	2	1	1	0	1
4/12	at Radford	-	13-9	0.1	1	2	2	0	0
3/29	at N. Carolina A&T	-	2-3	0.1	0	0	0	0	0
3/15	William & Mary	-	11-4	1.0	1	0	0	0	0
3/12	Norfolk State	-	12-1	1.0	1	0	0	0	3
3/5	Columbia	-	6-7	1.0	2	1	1	0	1
2/22	Radford	-	6-4	0.1	1	0	0	1	1
2/20	Lehigh	-	9-6	2.0	4	4	4	1	4
Date	Opponent	Dec.	Score	IΡ	Н	R	ER	BB	K

2021 (a	at Davidson)								
Date	Opponent	Dec.	Score	ΙP	Н	R	ER	BB	Κ
2/27	Toledo	-	12-2	2.0	0	0	0	2	4
3/2	at Duke*	L	3-7	3.0	7	6	6	0	6
3/7	vs Miami (Ohio)	-	3-11	0.0	1	4	4	2	0
3/13	at The Citadel	-	0-19	2.0	3	2	2	2	4
3/19	Spring Hill	-	7-2	1.0	0	0	0	0	2
3/23	at Wofford	-	1-5	2.0	1	0	0	1	1
3/26	Seton Hall	-	6-5	2.1	2	0	0	1	4
3/30	vs Wofford	W	7-6	1.2	1	1	0	2	1
4/2	North Alabama	W	6-4	4.2	0	0	0	0	6
4/9	Dayton	W	10-8	3.1	5	4	4	1	7
4/17	at VCU	L	8-9	0.2	2	2	1	1	0
4/17	at VCU*	L	1-5	0.0	0	3	3	3	0
4/23	George Washingtor	ı L	2-4	1.0	4	3	1	1	1
4/25	George Washingtor	۱ -	5-4	0.2	1	2	2	1	1
4/27	at Wake Forest	L	12-17	2.2	2	4	0	2	5

2021 (continued)								
4/30	at Richmond	-	4-6	0.2	0	1	1	2	0
5/18	Duke*	-	2-18	1.0	0	0	0	0	
5/22	at Saint Louis	S	6-3	2.0	0	0	0	0	_2
	Totals	3-5	-	30.2	29	32	24	21	44

2020 (at Davidson)

Date	Opponent	Dec.	Score	IΡ	Н	R	ER	BB	K
2/15	Lehigh	S	5-4	0.2	0	0	0	1	1
2/16	Lehigh	W	10-3	1.2	0	0	0	1	3
2/21	Georgetown	S	5-0	2.0	0	0	0	1	3
3/1	Lafayette	-	7-5	0.2	2	2	2	3	1
3/3	at Charleston South	1	1-3	1.2	0	0	0	0	
3/8	Siena	-	12-7	1.0	2	3	3	1	1
	Totals	1-0	-	7.2	4	5	5	7	9

CAREER STATS

Totals	768	6-8	55	99.2	126	QQ.	85	59	111	6	.304
2024	6.52	1-1	6	9.2	13	7	7	5	8	3	.342
2023*	8.77	1-2	13	39.0	63	42	38	20	36	0	.360
2022*	7.82	0-0	12	12.2	17	12	11	6	14	0	.321
2021*	7.04	3-5	18	30.2	29	32	24	21	44	1	.236
2020*	5.87	1-0	6	7.2	4	5	5	7	9	2	.154
YEAR	ERA	W-L	G	IP	Н	R	ER	BB	K	SV	BAA



RHP • GR. • R/R • DULUTH, MINN,

NOTABLE

- Missed the past two seasons due to injury
- Worked a career-best 4.2 scoreless innings at Mississippi State (May 15, 2021)
- Selected by Baltimore in the 38th round of the 2019 MLB Draft

CAREER HIGHS

Innings: 4.2, at Mississippi State [5/15/21] Hits: 4, at Mississippi State (5/15/21) Runs: 4, at Grand Canyon (2/19/21)
Earned Runs: 4, at Grand Canyon (2/19/21)

Walks: 3, two times, last at Grand Canyon (2/19/21) Strikeouts: 2, three times, last at Mississippi State [5/15/21]

2024

	Totals	0-0	_	4 .П	2	1	1	1	2
3/9	Purdue Fort Wayne	-	7-9	1.2	1	1	1	1	1
3/3	Northern Kentucky	-	15-16	1.0	0	0	0	0	0
2/27	SEMO	-	3-8	1.0	0	0	0	0	1
2/24	at UC San Diego	-	4-8	0.1	1	0	0	0	0
Date	Opponent	Dec.	Score	IΡ	Н	R	ER	BB	K

2021									
Date	Opponent	Dec.	Score	ΙP	Н	R	ER	BB	K
2/19	at Grand Canyon	-	3-11	0.2	3	4	4	3	0
3/6	vs Oklahoma	-	6-16	1.2	1	1	1	1	2
3/30	at Kansas	L	9-10	0.0	3	3	3	1	0
4/27	at Kansas State	-	8-13	1.0	1	1	1	0	1
5/8	Tennessee	-	4-11	1.0	0	0	0	1	0
5/9	Tennessee	-	2-10	1.0	1	0	0	0	0
5/15	at Mississippi State	: W	16-8	4.2	4	0	0	1	2

	Iotalo					_	_	•	_
2020									
Date	Opponent	Dec.	Score	ΙP	Н	R	ER	BB	K
2/16	at Jacksonville St.	L	8-9	2.1	3	3	3	1	1
2/24	at Texas A&M-CC*	-	2-5	4.0	1	0	0	3	2
2/29	vs. Oklahoma	-	8-7	1.0	0	0	0	2	0
•									

100 12 0 0 7 5

7.1 4 3 3 6 3°

CAREER STATS

Totals

Totale

YEAR	ERA	W-L	G	IP	Н	R	ER	ВВ	Κ	SV	BAA
2020	3.68	0-1	3	7.1	4	3	3	6	3	0	.174
2021	8.10	1-1	7	10.0	13	9	9	7	5	0	.325
2024	2.25	0-0	4	4.0	2	1	1	1	2	0	.167
Totals	5.48	1-2	14	21.1	19	13	13	14	10	0	.253



20 KADEN PEER

OF/INF • FR. • L/R • CHESTERFIELD, MO.,

- Helped the Warhawks to a conference championsip in 2023
- Hit .437 over the duration of his senior season
- Ranked the No. 2 catcher and No. 9 Wisconsin recruit by PG

CAREER HIGHS

Hits: 3, vs PFW [3/10/24] **Doubles:** 1, vs SEMO (2/27/24)

RBI: 3, vs PFW (3/10/24) **Runs Scored:** 3, twice, last vs PFW (3/10/24) Walks: 3, vs NKU [3/2/24] Stolen Bases: 1, vs NKU [3/2/24]

	Totals	34	8	8	8	1	0	0	5	1
3/10	Purdue Fort Wayn	e*5	3	3	1	0	0	0	0	0
3/9	Purdue Fort Wayn	e*4	0	0	0	0	0	0	0	0
3/9	Purdue Fort Wayn	e*4	1	0	3	0	0	0	0	0
3/5	Lindenwood*	2	1	0	0	0	0	0	1	0
3/3	Northern Kentuck	y* 4	0	1	2	0	0	0	1	0
3/2	Northern Kentuck	y* 2	3	1	2	0	0	0	3	1
3/1	Northern Kentuck	y* 3	0	0	0	0	0	0	0	0
2/27	SEMO*	2	0	2	0	1	0	0	0	0
2/24	at UC San Dlego*	4	0	1	0	0	0	0	0	0
2/22	vs CSU Bakersfield	d* 4	0	0	0	0	0	0	0	0
Date	Opponent	AB	R	Н	RBI	2B	3B	HR	BB	SB
2024										

CAREER STATS

Totals	.250	9-9	32	7	8	1	П	П	8	4	1
2024	.250	9-9	32	7	8	1	0	0	8	4	1
YEAR	AVG	GP-GS	AB	R	Н	2B	3B	HR	RBI	BB	SB



LHP • JR. • L/L • KANE'OHE, HAWAI'I

NOTABLE

- Racked up 25 strikeouts in eight starts in his first season with the Tigers
- Helped Arizona to a super regional appearance in 2022
- Made 22 appearances with a 3.90 ERA in 30.0 innings at Arizona

CAREER HIGHS

Innings: 5.0, vs PFW (3/10/24) Hits: 6, at CSU Bakersfield (2/22/24) Runs: 6, vs Georgia (5/13/23) Earned Runs: 6, vs Georgia (5/13/23)

Walks: 4, vs TCU (2/19/23) Strikeouts: 7, vs PFW [3/10/24]

2024

Date	Opponent	Dec.	Score	ΙP	Н	R	ER	BB	K
2/22	at CSU Bakersfield*	-	6-3	3.2	6	3	3	0	5
3/1	Northern Kentucky	-	1-3	4.0	2	0	0	1	5
3/9	Purdue Fort Wayne	* -	7-9	5.0	5	2	1	1	7

Totals 0-0 - 12.2 13 5 4 2 17 2023 Opponent Dec. Score IP Date vs TCU* at FIU* 10-4 0. Alabama at SIUE* at Florida 4/2F 13-3 Georgia* at Auburn

vs Auburn* Totals 26.0 27 23 20 13 25

Dec. Score IP H R ER BB K

2022 (at Arizona) Opponent

	Totals	1-1	-	30.0	28	16	13	16	22
6/5	at Miami (Fla.)	-	4-3	2.0	1	0	0	2	2
6/4	vs Ole Miss	L	4-7	0.0	0	2	2	2	0
5/28	vs Stanford	-	4-5	2.1	3	1	0	0	4
5/25	vs Oregon	-	8-6	1.1	3	0	0	0	0
5/21	at Oregon	-	3-5	2.1	2	0	0	0	2
5/15	Oregon State	-	10-5	2.0	1	0	0	0	1
5/8	at USC	-	5-8	2.0	1	1	1	1	2
5/6	at USC	-	1-6	1.0	0	0	0	0	1
5/3	Grand Canyon	-	7-11	0.2	2	1	1	0	0
5/1	Nevada	-	8-2	1.0	1	0	0	0	0
4/24	Arizona State	-	14-4	1.0	3	1	1	1	0
4/19	at Creighton	-	3-1	2.0	1	0	0	1	1
4/15	at Utah	-	5-9	0.1	1	0	0	0	0
4/8	Washington State	-	5-11	2.0	3	2	2	2	4
4/5	at Arizona State	-	6-10	1.1	2	1	0	0	1
3/27	UCLA	-	3-7	0.2	0	1	1	2	1
3/23	at New Mexico	-	7-12	2.0	1	1	1	1	1
3/14	at Pacific	-	13-8	0.2	0	0	0	1	0
3/11	at Cal	-	8-9	0.0	1	0	0	1	0
3/8	New Mexico	W	12-5	2.0	0	0	0	0	0
2/26	Milwaukee	-	9-1	1.0	2	1	1	0	1
2/22	Grand Canyon	-	3-19	2.1	0	4	3	2	1

CAREER STATS

Totals	4.85	2-2	34	68.2	68	44	37	31	64	0	.255
2024	2.84	0-0	3	12.2	13	5	4	2	17	0	.265
2023	6.92	1-1	9	26.0	27	23	20	13	25	0	.267
2022*	3.90	1-1	22	30.0	28	16	13	16	22	0	.239
YEAR	ERA	W-L	G	ΙP	Н	R	ER	BB	K	SV	BAA

* at Arizona



40

RHP • JR. • R/R • O'FALLON, MO.

NOTABLE

- Played two seasons at Oregon State, prior to Mizzou
- Made 13 appearances for the Beavers in his time in Corvallis
- Logged a scoreless ninth in 2023 vs. Arizona State and Portland

CAREER HIGHS

Innings: 1.0, six times, last at San Diego State (2/23/24)

Hits: 2, four times, last at LSU (6/5/23) Runs: 3, vs Grand Canyon (3/16/22) Earned Runs: 3, vs Grand Canyon (3/16/22) Walks: 3, two times, last vs Nevada [3/15/23]

Strikeouts: 1, six times, last at San Diego State [2/23/24]

o	п	9	A	

Date	Opponent		Score			R	ER	BB	K
2/23	at San Diego State	-	3-10	1.0	1	0	0	0	1
2/27	SEMO	-	3-8	0.2	0	1	1	1	0
	Totals	0-0	-	1.2	1	1	1	1	1

2023 (at Oregon State)

	Totals	0-0	-	5.1	7	5	5	10	4
6/5	at LSU	-	7-13	1.0	2	1	1	1	1
6/2	vs Sam Houston	-	18-2	1.0	1	0	0	1	1
5/25	vs Arizona State	-	10-14	1.0	1	0	0	0	0
5/16	Portland	-	8-14	1.0	2	0	0	0	1
3/15	Nevada	-	12-1	0.1	1	1	1	3	0
3/7	San Diego	-	9-4	0.0	0	0	0	1	0
2/24	Coppin State	-	11-1	1.0	0	1	1	3	1
2/19	vs New Mexico	-	14-6	0.0	0	2	2	1	0
Date	Opponent	Dec.	Score	IΡ	Н	R	ER	BB	K

2022 (at Oregon State)

LOLL (at oregon etate,								
Date	Opponent	Dec.	Score	ΙP	Н	R	ER	BB	K
2/19	vs Gonzaga	-	13-5	0.2	2	2	2	0	0
3/16	Grand Canyon	-	7-13	0.1	2	3	3	1	0
4/16	Long Beach State	-	14-3	0.2	0	0	0	0	1
5/10	Portland	-	4-0	0.2	0	0	0	0	0
5/28	vs UCLA	-	22-25	0.0	0	1	1	1	0
	Totals	0-0	_	2.1	4	- Fi	6	2	1

CAREER STATS

Totals	11.57	0-0	15	9.1	12	12	12	13	6	0	.344
2024	5.40	0-0	2	1.2	1	1	1	1	1	0	.355
2023*	8.44	0-0	8	5.1	7	5	5	10	4	0	.333
2022*	23.14	0-0	5	2.1	4	6	6	2	1	0	.364
YEAR	ERA	W-L	Ŀ	IΡ	Н	К	ΕR	BB	K	SV	BAA

^{*} at Oregon State



30 CARTER RUSTAD

RHP • 5TH • R/R • O'FALLON, MO.

- Limited to one appearance in 2023 due to injury
 Posted a 2.77 ERA in 13 bullpen appearances in 2022
- Made 15 appearances and nine starts in two years at San Diego

CAREER HIGHS

Innings: 9.0, at Gonzaga (5/28/21) **Hits:** 8, twice (last vs. BYU (5/8/21) **Runs:** 9, at San Diego State (2/20/21) Earned Runs: 7, vs. BYU (5/8/21) Walks: 4, vs. Seattle [2/22/20] Strikeouts: 9, at Indiana [3/7/20]

2024

3/8	Purdue Fort Wayne		11-1	6.0	4	1	0	0	8
3/9	INDICITED IN NOTICE CRY	v v	20 10	7.0	_				
3/2	Northern Kentucky	· \//	28-10	4 N	2	2	2	-	1
2/24	at UC San Diego*	L	4-8	4.1	6	5	3	0	4
	at Cal Poly*	W	3-1	5.0	1	0	0	0	6
Date	Opponent	Dec.	Score	ΙP	Н	R	ER	BB	K

Date	Opponent	Dec.	Score	ΙP	Н	R	ER	BB	K
2/19	vs. TCU	-	9-8	1.0	1	1	0	0	1
	Totals	п-п	-	1 П	1	1	п	п	1

2022									
Date	Opponent	Dec.	Score	ΙP	Н	R	ER	BB	K
2/20	at Nicholls State*	-	8-9	4.0	6	6	6	2	3
2/27	at UL-Monroe	-	4-2	3.0	1	0	0	0	4
3/6	Tarleton State	W	11-6	4.1	5	4	4	2	5
3/13	at Arizona State	W	6-4	4.0	5	3	3	1	2
3/20	at Vanderbilt	-	4-7	1.0	1	1	0	1	1
3/26	Arkansas	-	7-5	2.2	2	1	1	0	3
4/1	South Carolina	-	1-4	1.1	0	0	0	0	2
4/3	South Carolina	S	10-3	2.0	0	0	0	0	0
4/8	at Tennessee	L	3-8	1.1	4	3	2	1	0

at Georgia*	-	10-11	2.2	3	5	5	3	0
i ioriaa		0 -	0.L	,				
Florida*	- 1	3-4	52	7	4	4	1	5
at Ole Miss	-	2-10	5.0	6	1	1	0	3
Mississippi State	-	7-6	4.1	6	1	1	1	3
at Missouri State	-	2-3	3.0	0	0	0	1	3
at LSU	-	3-5	2.1	1	0	0	0	3
Kentucky	W	10-6	4.2	3		0	2	5
	at LSU at Missouri State Mississippi State	at LSU - at Missouri State - Mississippi State -	at LSU - 3-5 at Missouri State - 2-3 Mississippi State - 7-6	at LSU - 3-5 2.1 at Missouri State - 2-3 3.0 Mississippi State - 7-6 4.1	at LSU - 3-5 2.1 1 at Missouri State - 2-3 3.0 0 Mississippi State - 7-6 4.1 6	at LSU - 3-5 2.1 1 0 at Missouri State - 2-3 3.0 0 0 Mississippi State - 7-6 4.1 6 1	at LSU - 3-5 2.1 1 0 0 at Missouri State - 2-3 3.0 0 0 0 Mississippi State - 7-6 4.1 6 1 1	at LSU - 3-5 2.1 1 0 0 0 at Missouri State - 2-3 3.0 0 0 0 1 Mississippi State - 7-6 4.1 6 1 1 1

2021 (at San Diego)

	Totals	5-1	-	53.2	61	31	28	20 -	46
5/28	at Gonzaga*	W	9-0	9.0	1	0	0	1	5
5/21	Portland*	-	4-3	3.2	6	2	2	2	5
5/8	BYU*	-	13-12	3.2	8	7	7	2	4
5/1	Pepperdine	W	7-6	4.0	3	0	0	0	4
4/25	at Santa Clara*	-	6-4	4.0	6	2	2	1	8
4/16	San Francisco*	L	1-12	1.2	5	5	5	3	0
4/10	at LMU*	W	6-0	5.0	8	0	0	1	3
4/2	at Cal State-Fullerto	n -	1-3	3.2	3	0	0	2	4
3/28	Pacific	W	5-1	2.1	2	0	0	1	0
3/23	at USC	W	6-5	3.0	0	0	0	0	0
3/20	Saint Mary's	-	3-4	2.0	2	0	0	0	1
3/14	UC-Riverside	-	5-4	2.1	2	0	0	0	2
3/5	at UC-San Diego*	-	15-10	3.0	6	5	5	3	4
2/27	Cal State-Fullerton'	-	6-5	5.0	4	1	1	1	5
2/20	at San Diego State*	-	18-19	1.1	5	9	6	3	1
Date	Opponent	Dec.	Score	ΙP	Н	R	ER	BB	K

2020	lar gan nicânî								
Date	Opponent	Dec.	Score	ΙP	Н	R	ER	BB	K
2/16	vs. Minnesota*	W	5.0	5.0	2	0	0	2	4
2/22	Seattle*	W	5.0	5.0	1	1	1	4	8
3/1	Monmouth*	W	5.0	5.0	0	0	0	1	3
3/7	at Indiana*	W	6.1	6.1	2	1	1	1	9
	Totals	4-N	-	211	5	2	2	8	24

CAREER STATS

YEAR	ERA	W-L	G	IΡ	Н	R	ER	BB	K	SV	BAA
2020*	0.84	4-0	4	21.1	5	2	2	8	24	0	.074
2021*	4.70	5-1	15	53.2	61	31	28	20	46	0	.289
2022	4.73	3-2	16	51.1	50	29	27	15	42	1	.255
2023	0.00	0-0	1	1.0	1	1	0	0	1	0	.250
2024	2.79	3-1	4	19.1	13	8	6	2	19	0	.176

3.80 15-4 20 146.2130 71 62 45 132 1 .235 Totals

* at San Diego



88 MATEO SERNA

C • FR. • S/R • DORAL, FLA.

- Batted .332 with 14 homers and 79 RBIs in three prep seasons
- · Hit seven home runs and 38 runs in his senior season
- · The fifth ranked catcher from the state of Florida by PBR

CAREER HIGHS

Hits: 1, two times, last at UC San Diego (2/24/24) Doubles: 1, two times, last at UC San Diego (2/24/24)

Triples: N/A Home Runs: N/A

RBI: 1, at Cal Poly [2/17/24]

Runs Scored: 1, two times, last at UC San Diego (2/24/24)

Walks: 1, at UC San Diego (2/24/24) Stolen Bases: N/A

2024

	Totals	27	3	5	6	2	0	1	1	0
3/9	Purdue Fort Wayne	e*4	1	1	1	0	0	1	0	0
3/8	Purdue Fort Wayne	e*4	0	1	1	0	0	0	0	0
3/5	Lindenwood*	4	0	1	3	0	0	0	0	0
3/3	Northern Kentucky	0	0	0	0	0	0	0	0	0
3/1	Northern Kentucky	* 4	0	0	0	0	0	0	0	0
2/24	at UC San Diego*	3	1	1	0	1	0	0	1	0
2/23	at San Diego State	* 4	0	0	0	0	0	0	0	0
2/17	at Cal Poly*	4	1	1	1	1	0	0	0	0
Date	Opponent	AB	R	Н	RBI	2B	38	HR	BB	SB

CAREER STATS

Totals	158	8-8	27	-	=	-	_	1	c	1	_
2024	.158	8-8	27	3	5	2	0	1	6	1	0
YEAR	AVG	GP-GS	AB	R	Н	2B	3B	HR	RBI	BB	SB

PLAYER PROFILES



RHP • FR. • R/R • SPRINGFIELD, MO.

NOTABLE

- Ranked as the No. 11 prospect from Missouri by PBR
 Two-time first-team all-state selection by the MBCA
- Fanned 80 hitters while posting a 2.30 ERA in his senior year

CAREER HIGHS

Innings: 1.0, vs PFW (3/10/24) **Hits:** 2, vs PFW (3/10/24) **Runs:** 2, vs PFW (3/10/24) Earned Runs: 2, vs PFW [3/10/24] Walks: N/A Strikeouts: N/A

2024

Date	Opponent	Dec.	Score	ΙP	Н	R	ER	BB	K
3/10	Purdue Fort Wayne	-	20-2	1.0	2	2	2	0	0
	Totals	0-0	-	1.0	2	2	2	0	0

CAREER S	TATS											
YEAR	ERA	W-L	G	ΙP	Н	R	ER	BB	Κ	SV	BAA	
0004	10.00	0	1	1.0	0	_	0	0		0	400	

Totals 18.00 0-0 1 1.0 2 2 2 0 0 0 .400



LHP • SO. • L/L • JAMESTOWN, TENN.

NOTABLE

- Made 15 appearances as a freshman last spring
- Notched a victory in his debut against Lindenwood (Feb. 28),
- allowing just one hit in 3.0 shutout innings

 Provided relief in a pair of key SEC victories against Ole Miss

CAREER HIGHS

Innings: 5.2, at Texas A&M (4/13/23) Hits: 8, vs Western Illinois (3/7/23) Runs: 4, at Lindenwood (3/29/23) Earned Runs: 4, at Lindenwood (3/29/23)

Walks: 3, at Texas A&M [4/13/23]

Strikeouts: 2, five times, last at Auburn (5/20/23)

2024

3/9	Purdue Fort Wayne Totals	n-n	7-9	0.1	1	2	2	2	3
3/3	Northern Kentucky	-	15-16	0.2	0	0	0	1	0
2/27	SEMO	-	3-8	1.0	2	2	2	1	1
2/24	at UC San Dlego	-	5-4	1.1	3	1	1	2	1
2/23	at San Diego State	-	3-10	0.1	0	0	0	0	1
2/16	at Cal Poly	-	2-3	1.0	1	0	0	0	0
Date	Opponent	Dec.	Score	ΙP	Н	R	ER	BB	K

2023

	Totals	1-0	-	27.1	34	19	16	15	17
5/23	vs Auburn	-	4-10	0.2	0	0	0	1	1
5/20	at Auburn	-	7-9	1.0	1	0	0	1	2
5/13	Georgia	-	14-12	0.2	1	1	1	2	1
5/5	Ole Miss	-	13-3	2.2	7	2	2	0	2
5/4	Ole Miss	-	11-9	0.1	0	0	0	0	1
5/2	Kansas*	-	9-7	1.0	3	3	3	1	2
4/28	at Florida	-	1-11	1.0	2	1	1	1	0
4/26	at SIUE	-	8-3	1.0	1	1	1	1	0
4/22	Alabama	-	4-10	2.1	4	2	2	0	2
4/13	at Texas A&M	-	5-13	5.2	3	3	0	3	1
4/11	at Missouri State	-	10-1	1.0	0	0	0	0	1
4/1	at Kentucky	-	0-10	2.2	2	2	2	2	2
3/29	at Lindenwood*	-	7-5	3.1	8	4	4	1	1
3/7	Western Illinois	-	6-0	1.0	1	0	0	1	1
2/28	Lindenwood*	W	17-2	3.0	1	0	0	1	0
Date	Opponent	Dec.	Score	IΡ	Н	R	ER	BB	K

CAREER	JIMIJ										
YEAR	ERA	W-L	G	ΙP	Н	R	ER	BB	K	SV	BAA
2023	5.27	1-0	15	27.1	34	19	16	15	17	0	.298
2024	9.64	0-1	6	4.2	7	5	5	6	3	0	.389

Totals 5.91 1-1 21 32.0 41 24 21 21 20 0 .311





NOTABLE

- Saw action in 30 games with 19 starts in 2023
- Smacked the decisive three-run homer against Texas Southern
 Hit .279 and slugged .605 in nonconference matchups

CAREER HIGHS

Hits: 2, five times, last vs Illinois (3/28/23) **Doubles:** 1, seven times, last vs Vanderbilt (4/7/23) Home Runs: 1, three times, last at Lindenwood (3/29/23) RBI: 4, vs Texas Southern (3/4/23)

Runs Scored: 2. vs Saint Louis (3/15/22)

Walks: 1, two times, last at South Carolina (3/24/23)
Stolen Bases: 1, two times, last vs CSU Bakersfield (2/22/24)

2024

	Totals	4	0	1	0	0	0	0	0	1
2/22	vs CSU Bakersfield	* 4	0	1	0	0	0	0	0	1
Date	Opponent	AB	R	Н	RBI	2B	3B	HR	BB	SB

2	0	2	3	

Date	Opponent	AB	R	Н	RBI	2B	3B	HR	ВВ	SB
2/19	vs TCU	5	0	1	1	0	0	0	0	0
2/23	at FIU*	4	0	1	0	1	0	0	0	0
2/25	at FIU	1	0	0	0	0	0	0	0	0
2/28	Lindenwood	2	1	1	0	0	0	0	0	0
3/4	Texas Southern*	3	1	2	4	1	0	1	0	0
3/7	Western Illinois*	4	0	1	0	0	0	0	0	0
3/10	NJIT*	3	0	1	1	1	0	0	0	0
3/10	NJIT*	2	0	0	0	0	0	0	0	0
3/12	NJIT*	3	0	1	1	1	0	0	0	0
3/15	Lamar*	4	1	1	1	0	0	1	0	0
3/17	Tennessee*	3	0	0	1	0	0	0	0	0
3/19	Tennessee*	2	0	0	0	0	0	0	0	0
3/22	vs Kansas*	4	0	0	0	0	0	0	0	0
3/24	at South Carolina*	4	0	2	0	0	0	0	1	0
3/25	at South Carolina*	4	0	0	0	0	0	0	0	0
3/25	at South Carolina	1	0	0	0	0	0	0	0	0
3/28	vs Illinois*	3	1	2	3	1	0	0	0	0
3/29	at Lindenwood*	5	1	1	2	0	0	1	0	0
3/31	at Kentucky*	3	0	0	0	0	0	0	0	0
4/1	at Kentucky*	3	0	1	0	1	0	0	0	0
4/6	Vanderbilt*	4	0	0	0	0	0	0	0	0
4/7	Vanderbilt*	3	0	1	1	1	0	0	0	0
4/8	Vanderbilt*	3	0	0	0	0	0	0	0	0
4/13	at Texas A&M	2	0	0	0	0	0	0	0	0
4/14	at Texas A&M	1	0	0	0	0	0	0	0	0
4/21	Alabama	1	0	0	0	0	0	0	0	0
4/23	Alabama	1	0	0	0	0	0	0	0	0
4/30	at Florida	0	0	0	0	0	0	0	0	0
5/4	Ole Miss*	2	0	0	0	0	0	0	0	0
5/19	at Auburn	1	0	0	0	0	0	0	0	0
	Totals	81	5	16	15	7	0	3	1	0

2022

	Totals	12	2	6	4	0	0	0	1	1
3/19	at Vanderbilt*	3	0	2	0	0	0	0	0	0
3/18	at Vanderbilt	1	0	0	0	0	0	0	0	0
3/15	Saint Louis	2	2	2	1	0	0	0	0	1
3/9	Gonzaga*	2	0	1	1	0	0	0	0	0
3/6	Tarleton State*	3	0	1	2	0	0	0	1	0
3/5	Tarleton State	1	0	0	0	0	0	0	0	0
Date	Opponent	AB	R	Н	RBI	2B	38	HR	BB	SB

CAREER STATS

Totala	227	26-22	02	7	22	7	_	0	10	0	1
2024	.000	0-0	0	0	0	0	0	0	0	0	0
2023	.198	30-19	81	5	16	7	0	3	15	1	0
2022	.500	6-3	12	2	6	0	0	0	4	1	1
YEAR	AVG	GP-GS	AB	R	Н	2B	3В	HR	RBI	BB	SB



LHP • SO. • L/L • O'FALLON, MO.

NOTABLE

- Made 20 relief appearances as a freshman in 2023
- Logged a 2-0 record with a save and 21 strikeouts in 22.0
- innings

 Turned 10 scoreless outings, including four of his last five

CAREER HIGHS

Innings: 3.1, at Cal Poly (2/17/24)

Hits: 5, at Cal Poly (2/17/24)
Runs: 5, two times, last at Texas A6M (4/13/23)
Earned Runs: 5, vs Lamar (3/15/23)

Walks: 4, at South Carolina (3/25/23) Strikeouts: 4, two times, last at South Carolina (3/25/23)

	Totals	2-1	-	121	14	7	7	2	12
3/5	Lindenwood*	W	5-4	5.0	3	1	1	1	5
3/2	Northern Kentucky	-	28-10	1.0	3	3	3	0	0
2/27	SEMO	L	3-8	2.0	2	1	1	0	3
2/24	at UC San Dlego	-	5-4	1.0	1	0	0	0	1
2/17	at Cal Poly	W	12-8	3.1	5	2	2	1	3
Date	Opponent	Dec.	Score	IΡ	Н	R	ER	BB	K
2024									

2023									
Date	Opponent	Dec.	Score	ΙP	Н	R	ER	BB	K
2/18	vs. TCU	-	6-5	1.1	0	0	0	2	0
2/24	at FIU	-	5-2	0.2	2	2	2	1	2
2/26	at FIU	W	9-5	1.1	1	2	2	1	0
2/28	Lindenwood	-	17-2	0.2	0	0	0	0	1
3/5	Texas Southern	-	15-7	2.0	1	0	0	0	4
3/15	Lamar	-	10-8	1.0	4	5	5	1	0
3/22	vs Kansas	W	8-3	1.2	0	0	0	1	2
3/25	at South Carolina	-	4-5	3.0	2	2	2	4	4
3/29	at Lindenwood	S	7-5	1.1	1	0	0	0	1
3/31	at Kentucky	-	2-12	1.0	0	0	0	0	0
4/1	at Kentucky	-	0-10	3.0	1	1	1	3	2
4/6	Vanderbilt	-	6-7	1.1	4	3	2	0	1
4/11	at Missouri State	-	10-1	0.2	1	1	1	0	2
4/13	at Texas A&M	-	5-13	0.1	4	5	4	1	1
4/22	Alabama	-	4-10	0.2	2	1	1	2	1
4/29	at Florida	-	7-11	0.1	0	0	0	0	0
5/5	Ole Miss	-	13-3	0.1	0	0	0	0	0
5/6	Ole Miss	-	14-20	0.0	2	1	1	1	0
5/12	Georgia	-	13-3	0.0	1	0	0	0	0
5/19	at Auburn	-	2-7	1.1	0	0	0	1	0
	Totals	2-0	-	22 N	26	23	21	18	21

CAREER STATS

Totals	7.34	4-1	25	34.1	4Π	30	28	20	33	1	.288
2024	5.11	2-1	5	12.1	14	7	7	2	12	0	.280
2023	8.59	2-0	20	22.0	26	23	21	18	21	1	.292
YEAR	ERA	W-L	APP	IΡ	Н	R	ER	BB	K	SV	AVG

MIZZOU INDIVIDUAL HITTER	March 12 • at Kansas	
6 + at bats:	MIZZOU INDIVIDUAL HITTER	
5+ runs scored:		rmann / Cornelius / Vierling at Texas A&M (March 30, 2019)
## hits:	8+ at bats:	
5- hits:		
8- hits:		
2- trevor Austin at Cal Poly (Feb. 17, 2024) 3- doubles:		
3-d cublels:		
4+ doubles:		
2+ home runs: 2, Trevor Austin vs. Purdue Fort Wayne (March 9, 2024) 3+ home runs: 3, Luke Mann at South Carolina (March 24, 2023) 4+ home runs: Jacob Priday vs. Texas (April 11, 2008) 4+ straight games w/home run: Luke Mann (B), (May 2-13, 2023) 7 straight games w/home run: Luke Mann (B), (May 2-13, 2023) 7 straight games w/home run: Luke Mann vs Die Miss (May 6, 2023) Pinch-hit grand slam: Luke Mann vs Die Miss (May 6, 2023) Pinch-hit grand slam: Shea McGahan at Southern (Feb. 23, 2022) 5+ RBI: Jackson Beaman vs. Northern Kentucky (March 2, 2024) 6+ RBI: 7, Jackson Beaman vs. Northern Kentucky (March 2, 2024) 6+ RBI: 7, Jackson Beaman vs. Northern Kentucky (March 2, 2024) 6+ RBI: 9, Brian Sharp vs. Northeastern (Feb. 24, 2018) 9+ RBI: 9, Brian Sharp vs. Northeastern (Feb. 24, 2018) 9+ RBI: 9, Brian Sharp vs. Northeastern (Feb. 24, 2018) 9+ RBI in 3-straight games: Fox Leum vs. South Carolina/Kansas (April 2-6 2022) 2+ stolen bases: 2, Drew Culbertson vs. Northern Kentucky (March 1, 2023) 3+ stolen bases: 3, Ross Lovich at Nicholls State (Feb. 18, 2022) 2+ stolen bases: 3, Ross Lovich at Nicholls State (Feb. 18, 2022) 1- Stole home: Ty Wilmsmeyer vs Western Illinois (March 7, 2022) 1- Stole home (straight steal): Brandt Belk at Alabama (May 2, 2023) 1- Led off game with home run: Luke Mann at FIU (Feb. 26, 2023) 1- Pinch hit home run: Luke Mann at FIU (Feb. 26, 2023) 1- Pinch hit home run: Cam Careswell vs. Texas South Carolina (April 2, 2023) 1- Walk-off hit (non home run): Cam Chick vs. Georgia (May 14, 2023) 1- Walk-off fise frice fity: Tre Morris vs. South Carolina (April 2, 2019) 1- Walk-off for sorrice in an inning: Disa home of the south Carolina (April 2, 2019) 1- Walk-off error by opposition to allow winning run: vs. Chicago State (March 15, 2017) 1- Will-by-pitch twice in an inning: Drive Michael Plassmeyer vs. Alabama (April 2, 2018) 1- Tossed a 7-Inning complete game shutout: Michael Plassmeyer vs. Alabama (April 7, 2018) 1- Tossed a no-hitter (team): Bryce Montes De Car (Giovanni Lopez / Nolan Gro		
2+ home runs: 2, Trevor Austin vs. Purdue Fort Wayne (March 9, 2024) 3+ home runs: 3, Luke Mann at South Carolina (March 24, 2023) 4+ home runs: Jacob Priday vs. Texas (April 11, 2008) 4+ straight games w/home run: Luke Mann (B), (May 2-13, 2023) 7 straight games w/home run: Luke Mann (B), (May 2-13, 2023) 7 straight games w/home run: Luke Mann vs Die Miss (May 6, 2023) Pinch-hit grand slam: Luke Mann vs Die Miss (May 6, 2023) Pinch-hit grand slam: Shea McGahan at Southern (Feb. 23, 2022) 5+ RBI: Jackson Beaman vs. Northern Kentucky (March 2, 2024) 6+ RBI: 7, Jackson Beaman vs. Northern Kentucky (March 2, 2024) 6+ RBI: 7, Jackson Beaman vs. Northern Kentucky (March 2, 2024) 6+ RBI: 9, Brian Sharp vs. Northeastern (Feb. 24, 2018) 9+ RBI: 9, Brian Sharp vs. Northeastern (Feb. 24, 2018) 9+ RBI: 9, Brian Sharp vs. Northeastern (Feb. 24, 2018) 9+ RBI in 3-straight games: Fox Leum vs. South Carolina/Kansas (April 2-6 2022) 2+ stolen bases: 2, Drew Culbertson vs. Northern Kentucky (March 1, 2023) 3+ stolen bases: 3, Ross Lovich at Nicholls State (Feb. 18, 2022) 2+ stolen bases: 3, Ross Lovich at Nicholls State (Feb. 18, 2022) 1- Stole home: Ty Wilmsmeyer vs Western Illinois (March 7, 2022) 1- Stole home (straight steal): Brandt Belk at Alabama (May 2, 2023) 1- Led off game with home run: Luke Mann at FIU (Feb. 26, 2023) 1- Pinch hit home run: Luke Mann at FIU (Feb. 26, 2023) 1- Pinch hit home run: Cam Careswell vs. Texas South Carolina (April 2, 2023) 1- Walk-off hit (non home run): Cam Chick vs. Georgia (May 14, 2023) 1- Walk-off fise frice fity: Tre Morris vs. South Carolina (April 2, 2019) 1- Walk-off for sorrice in an inning: Disa home of the south Carolina (April 2, 2019) 1- Walk-off error by opposition to allow winning run: vs. Chicago State (March 15, 2017) 1- Will-by-pitch twice in an inning: Drive Michael Plassmeyer vs. Alabama (April 2, 2018) 1- Tossed a 7-Inning complete game shutout: Michael Plassmeyer vs. Alabama (April 7, 2018) 1- Tossed a no-hitter (team): Bryce Montes De Car (Giovanni Lopez / Nolan Gro	2+ triples:	2 Hank Zoiglar at Miccouri State (April 11 2022)
3- home runs: 3. Luke Mann at South Earolina (March 24, 2023) 4+ straight games w/home run: Luke Mann vs Ole Miss (May 6, 2023) 7 straight games w/home run: Luke Mann vs Ole Miss (May 6, 2023) Pinch-hit grand slam: Luke Mann vs Ole Miss (May 6, 2023) Pinch-hit grand slam: Luke Mann vs Ole Miss (May 6, 2023) Pinch-hit grand slam: Luke Mann vs Ole Miss (May 6, 2023) Pinch-hit grand slam: Shea McGahan at Southern (Feb. 23, 2022) 5+ RBI: 5, Justin Colon vs. Northern Kentucky (March 2, 2024) 7+ RBI: 7, Jackson Beaman vs. Northern Kentucky (March 2, 2024) 7+ RBI: 9, Brian Sharp vs. Northeastern (Feb. 24, 2018) 9+ RBI: 9, Brian Sharp vs. Northeastern (Feb. 24, 2018) 9+ RBI: 9, Brian Sharp vs. Northeastern (Feb. 24, 2018) 9+ RBI: 9, Brian Sharp vs. Northeastern (Feb. 24, 2018) 9+ RBI: 9, Brian Sharp vs. Northeastern (Feb. 24, 2018) 9+ RBI: 9, Brian Sharp vs. Northeastern (Feb. 24, 2018) 9+ RBI: 9, Brian Sharp vs. Northeastern (Feb. 24, 2018) 9+ RBI: 9, Brian Sharp vs. Northeastern (Feb. 24, 2018) 9+ RBI: 9, Brian Sharp vs. Northeastern (Feb. 24, 2018) 9+ RBI: 9, Brian Sharp vs. Northeastern (Feb. 24, 2018) 9+ RBI: 9, Brian Sharp vs. Northeastern (Feb. 24, 2018) 9+ RBI: 9, Brian Sharp vs. Northeastern (Feb. 24, 2018) 9+ RBI: 9, Brian Sharp vs. Northeastern (Feb. 24, 2018) 9+ RBI: 9, Brian Sharp vs. Northeastern (Feb. 24, 2018) 9+ RBI: 9, Brian Sharp vs. Northeastern (Feb. 24, 2018) 9+ RBI: 9, Brian Sharp vs. Northeastern (Feb. 24, 2018) 9+ RBI: 9, Brian Sharp vs. Northeastern (Feb. 24, 2018) 9+ RBI: 9, Brian Sharp vs. Northeastern (Feb. 24, 2018) 9+ RBI: 9, Brian Sharp vs. Northeastern (Feb. 24, 2018) 9+ RBI: 9, Brian Sharp vs. Northeastern (Feb. 26, 2023) 9+ Stolen bases: 4, Conner Mach vs. La Moyre (March 1, 2023) 10- Stolen bases: 4, Conner Mach vs. La Moyre (March 1, 2023) 10- Stolen bases: 10, Wall-off game with home run: Cam Careswell vs. Tasks Southern (March 5, 2023) 10- Briand Belk at Alabama (May 2, 2023) 10- Briand Belk at Alabama (May 2, 2023) 10- Briand Belk at Alabama (May		
4+ straight games w/home run:	2+ home runs:	2, Trevor Austin vs. Purdue Fort Wayne (March 9, 2024)
4- straight games w/home run:		
Traight games w/home run:	4+ home runs:	Jacob Priday vs. Texas (April 11, 2008)
Care		
Shea McGahan at Southern (Feb. 23, 2022) Shear Rell:	/ straight games w/home run:	Griffin Moore (7), (March 22-29, 1997)
5 + RBI:		
Ber Bil:	_	
7- RBI:		
Be RB :		
9+ RBI:		
2+ stolen bases:		
3+ stolen bases:		
3+ stolen bases:	2+ stolen bases:2	. Orew Culbertson vs. Northern Kentucky (March 1, 2023)
4+ stolen base:		
Stole home:		
Led off game with home run:	Stole home:	Ty Wilmsmeyer vs Western Illinois (March 7, 2022)
Led off game with home run:	Stole home (straight steal):	Brandt Belk at Alabama (May 2, 2021)
Pinch hit home run:	Hit for cycle	Ross Lovich vs. Georgia (May 12, 2023)
Inside-the-park home run:	Led off game with home run:	Luke Mann at FIU (Feb. 26, 2023)
Walk-off hit (non home run):	Pinch hit home run:	Cam Careswell vs. Texas Southern (March 5, 2023)
Walk-off hit (non home run):	Inside-the-park home run:	Greg Folgia vs. Kansas (May 8, 2009)
Walk-off sacrifice fly:	Walk-off home run:	Dylan Leach vs Georgia (May 13, 2023)
Walk-off sacrifice fly:	Walk-off hit (non home run):	Cam Chick vs. Georgia (May 14, 2023)
Walk-off walk drawn:	-	
Walk-off error by opposition to allow winning run:		
MIZZOU INDIVIDUAL PITCHER Tossed a 7-inning complete game:		
Tossed a 7-inning complete game:	Hit-by-pitch twice in an inning:	Josh Day, 3rd vs. Kentucky (April 18, 2022)
Tossed a 9-inning complete game:Michael Plassmeyer vs. Alabama (April 7, 2018) Tossed a 7-inning complete game shutout:Max Scherzer vs. Oklahoma (May 26, 2006) Tossed a 9-inning complete game shutout:Michael Plassmeyer vs. Alabama (April 7, 2018) Tossed a 1-hitter (team):		
Tossed a 7-inning complete game shutout:		
Tossed a 9-inning complete game shutout:Michael Plassmeyer vs. Alabama (April 7, 2018) Tossed a 1-hitter (team):	3 . 3	, , , , ,
Tossed a no-hitter (team): Bryce Montes De Oca / Giovanni Lopez / Nolan Gromacki		
Tossed a no-hitter (team):	Tossed a 1-hitter (team):	
Tossed a no-hitter (solo):	Tossed a no-hitter (team):	Bryce Montes De Oca / Giovanni Lopez / Nolan Gromacki
Tossed an immaculate inning:	Tossed a no-hitter (solo):	
Tossed an immaculate inning:		
Tallied 10-plus strikeouts:	Tossed an immaculate inning	Tony Neuheck vs. Louisiana-Monroe (Feb. 25, 2022)
Tallied 11-plus strikeouts: 12, Spencer Miles at Georgia (May 19, 2022) Tallied 12-plus strikeouts: 12, Spencer Miles at Georgia (May 19, 2022) Tallied 13-plus strikeouts: 13, Michael Plassmeyer vs. Northeastern (Feb. 24, 2018) Tallied 14-plus strikeouts: 14, Tanner Houck vs. Vanderbilt (March 26, 2016) Tallied 15-plus strikeouts: 15, Kyle Gibson vs. Oklahoma (April 3, 2009) Tallied 20-plus strikeouts: 20, Jack Stroud vs. Colorado (April 19, 1963)	_	
Tallied 12-plus strikeouts: 12, Spencer Miles at Georgia (May 19, 2022) Tallied 13-plus strikeouts: 13, Michael Plassmeyer vs. Northeastern (Feb. 24, 2018) Tallied 14-plus strikeouts: 14, Tanner Houck vs. Vanderbilt (March 26, 2016) Tallied 15-plus strikeouts: 15, Kyle Gibson vs. Oklahoma (April 3, 2009) Tallied 20-plus strikeouts: 20, Jack Stroud vs. Colorado (April 19, 1963)		
Tallied 13-plus strikeouts:	Tallied 11-plus strikeouts:	12, Spencer Miles at Georgia (May 19, 2022)
Tallied 14-plus strikeouts:		
Tallied 15-plus strikeouts:		
Tallied 20-plus strikeouts:20, Jack Stroud vs. Colorado (April 19, 1963)		
BOLD denotes 2024 season	railied 20-plus strikeouts:	2U, Jack Stroud vs. Colorado (April 19, 1963)
	BOLD denotes 2024 season	

	THE LAST TIME
MIZZOU TEAM OFFENSE PRODUCED	•
	20 vs. Purdue Fort Wayne (March 10, 2024)
	20 vs. Purdue Fort Wayne (March 10, 2024)
	28 vs. Northern Kentucky (March 3, 2024)
30+ runs scureu:	31, vs. Texas (April 11, 2008)
15+ hits:	19 vs. Purdue Fort Wayne (March 10, 2024)
	26, vs. Texas (April 11, 2008)
29	25, 75, 75, 75, 75, 75, 75, 75, 75, 75, 7
6+ doubles:	7, at Southern (Feb. 23, 2022)
	7, at Southern (Feb. 23, 2022)
	8, vs. Missouri State (April 24, 2018)
io+ doubles:	10, vs. Rockhurst (March 28, 1997)
3+ triplee	vs. Florida (April 21, 2013)
	vs. Piorida (April 21, 2013)
	vs. Gilicago State (March 21, 2004)
	vs. Baylor (April 19, 2003)
0. (tibles	V3. Daylor (April 13, 2003)
4+ home runs:	4, vs. CSU Bakersfield (Feb. 22, 2024)
	5, vs. Georgia (May 13, 2023)
	6, vs. Ole Miss (May 6, 2023)
	7, vs. Texas (April 11, 2008)
7 · Home runs	
1Π+ walks:	
10 wanto	
4 hit hy nitches:	
	7, vs. Northern Kentucky (March 2, 2024)
7. Int by pitolicommunity	
5+ stolen hases:	5, at Missouri State (April 11, 2023)
6+ stolen bases:	
	7, vs. Arkansas State (March 12, 2019)
0. 3(0)011 90303	
7 runs scored in an inning:	7, vs Lindenwood (Feb. 28, 2023)
10+ runs scored in an inning:	
	,
MIZZOU TEAM PITCHING PRODUCED	
Shutout an opponent:	6-0, vs. Western Illinois (March 7, 2023)
	11-0, vs. South Carolina (April 27, 2019)
	at Tennessee (May 18-19, 2017)
10 strikeouts:	11, vs. Purdue Fort Wayne (March 9, 2024)
11 strikeouts:	
12 strikeouts:	12, at UC San Diego (Feb. 24, 2024)
14 strikeouts:	14, at South Carolina (March 25, 2023)
15 strikeouts:	15, at South Carolina (March 24, 2023)
16 strikeouts:	16, vs. NJIT (March 12, 2023)
17+ strikeouts:	19, at ULM (Feb. 25, 2022)
18+ strikeouts:	19, at ULM (Feb. 25, 2022)
19+ strikeouts:	19, at ULM (Feb. 25, 2022)
20+ strikeouts:	20, at Southern (Feb. 23, 2022)
	20, vs. Colorado (April 19, 1963)
MISCELLANEOUS	
Played to a tie:	2-2, at Texas A&M (March 31, 2019)
	0:43, vs. Southeast Missouri (Feb. 27, 2024)
_	8 inn., vs. Southeast Missouri (Feb. 27, 2024)
	at Cal Poly (Feb. 18, 2024)
	vs. Tennessee (March 18, 2023)
	11 innings, at at UC San Diego (Feb. 24, 2024)
Defeated a ranked opponent:	at No. 28 Texas A&M (April 15, 2023)
- W 101	
	vs. Georgia (May 12-14, 2023)
	vs. Georgia (May 12-14, 2023)
	vs. Iona (Feb. 13-14, 2015)
	vs. Tennessee (March 19, 2023)
	vs. No. 4 Tennessee (March 17-19, 2023)
	20-2, vs. Purdue Fort Wayne (March 10, 2024)
	vs. Alabama A&M (Feb. 28, 2018)
rurned 3+ double plays:	
	3 vs. Georgia (May 12, 2023)
Turned 5+ double plays:	3 vs. Georgia (May 12, 2023) 5 at Florida (April 26, 2014)
Turned 5+ double plays:	3 vs. Georgia (May 12, 2023) 5 at Florida (April 26, 2014) 5th inning vs. Purdue Fort Wayne (March 10, 2024)
Turned 5+ double plays:	3 vs. Georgia (May 12, 2023) 5 at Florida (April 26, 2014) 5th inning vs. Purdue Fort Wayne (March 10, 2024) vs. CSU Bakersfield (Feb. 22, 2024)
Turned 5+ double plays:	3 vs. Georgia (May 12, 2023) 5 at Florida (April 26, 2014) 5th inning vs. Purdue Fort Wayne (March 10, 2024)