

KANSAS BASEBALL

| 20246 | /HEBIH | .E & RESU | пте |
|-------|--------|-----------|-----|
| | | | |
| | | | |

| E | В | R | U | A | R | Y | (3 | -4 |) |
|---|---|---|---|---|---|---|----|----|---|
| | | | | | | | | | |

| Karbach Round Rock Classic | | | | | | | | | |
|----------------------------|----|------------------------|-----------------------|---------|--|--|--|--|--|
| Tue. | 20 | vs. A&M Corpus Christi | Corpus Christi, Texas | W, 13-7 | | | | | |
| Sun. | 18 | vs. Illinois-Chicago | Corpus Christi, Texas | W, 8-2 | | | | | |
| Sat. | 17 | vs. Illinois-Chicago | Corpus Christi, Texas | L, 6-13 | | | | | |
| Fri. | 16 | vs. Illinois-Chicago | Corpus Christi, Texas | L, 9-11 | | | | | |

| ļi ii. | 23 | vs. Iekas state | Roulla Rock, lexas | vv, /-4 | |
|--------|----|--------------------|--------------------|---------|--|
| Sat. | 24 | vs. Washington St. | Round Rock, Texas | L, 4-5 | |
| Sun. | 25 | vs. Kentucky | Round Rock, Texas | L, 5-8 | |

MARCH (6-1)

| 1 | TEXAS SOUTHERN | Lawrence, Kan. | W, 11-2 |
|----|---|--|---|
| 2 | TEXAS SOUTHERN | Lawrence, Kan. | W, 9-1 (7) |
| 2 | TEXAS SOUTHERN | Lawrence, Kan. | W, 10-3 |
| 3 | TEXAS SOUTHERN | Lawrence, Kan. | W, 11-1 (7) |
| 8 | #3 TCU* | Lawrence, Kan. | W, 3-1 |
| 9 | #3 TCU* | Lawrence, Kan. | W, 8-4 |
| 10 | #3 TCU* | Lawrence, Kan. | L, 4-13 |
| 12 | MISSOURI | Lawrence, Kan. | 6 p.m. |
| 15 | at Cincinnati* | Cincinnati, Ohio | 4 p.m. |
| 16 | at Cincinnati* | Cincinnati, Ohio | 1 p.m. |
| 17 | at Cincinnati* | Cincinnati, Ohio | 11 a.m. |
| 19 | vs. Missouri | Kansas City, Mo. | 6 p.m. |
| 22 | UCF* | Lawrence, Kan. | 6 p.m. |
| 23 | UCF* | Lawrence, Kan. | 2 p.m. |
| 24 | UCF* | Lawrence, Kan. | 1 p.m. |
| 26 | SAINT LOUIS | Lawrence, Kan. | 3 p.m. |
| 28 | at BYU* | Provo, Utah | 7 p.m. |
| 29 | at BYU* | Provo, Utah | 7 p.m. |
| 30 | at BYU* | Provo, Utah | 2 p.m. |
| | 2 2 3 8 9 10 12 15 16 17 19 22 23 24 26 28 29 | TEXAS SOUTHERN TEXAS SOUTHERN TEXAS SOUTHERN #3 TCU* #3 TCU* #3 TCU* MISSOURI at Cincinnati* at Cincinnati* at Cincinnati* ys. Missouri UCF* UCF* UCF* SAINT LOUIS at BYU* at BYU* | TEXAS SOUTHERN Lawrence, Kan. TEXAS SOUTHERN Lawrence, Kan. TEXAS SOUTHERN Lawrence, Kan. Harrence, Kan. Harrence, Kan. Lawrence, Kan. Cincinnati, Ohio Cincinnati, Ohio Cincinnati, Ohio Cincinnati, Chio Kansas City, Mo. Lawrence, Kan. |

APRIL (0-0)

| Wed. | 3 | at Wichita State | Wichita, Kan. | 6 p.m. |
|------|----|------------------|----------------|------------|
| Fri. | 5 | WEST VIRGINIA* | Lawrence, Kan. | 6 p.m. |
| Sat. | 6 | WEST VIRGINIA* | Lawrence, Kan. | 2 p.m. |
| Sun. | 7 | WEST VIRGINIA* | Lawrence, Kan. | 11:30 a.m. |
| Tue. | 9 | NEBRASKA | Lawrence, Kan. | 6 p.m. |
| Fri. | 12 | PACIFIC | Lawrence, Kan. | 5 p.m. |
| Sat. | 13 | PACIFIC | Lawrence, Kan. | 2 p.m. |
| Sun. | 14 | PACIFIC | Lawrence, Kan. | 1 p.m. |
| Tue. | 16 | at Omaha | Omaha, Neb. | 6:30 p.m. |
| Fri. | 19 | at Baylor* | Waco, Texas | 6:30 p.m. |
| Sat. | 20 | at Baylor* | Waco, Texas | 2 p.m. |
| Sun. | 21 | at Baylor* | Waco, Texas | 1 p.m. |
| Tue. | 23 | at Nebraska | Lincoln, Neb. | 6:05 p.m. |
| Fri. | 26 | TEXAS TECH* | Lawrence, Kan. | 6 p.m. |
| Sat. | 27 | TEXAS TECH* | Lawrence, Kan. | 2 p.m. |
| Sun. | 28 | TEXAS TECH* | Lawrence, Kan. | 1 p.m. |
| | | | | |

MAY (0-0)

| Wed. | 1 | WICHITA STATE | Lawrence, Kan. | 6 p.m. |
|------|----|------------------|-------------------|-----------|
| Fri. | 3 | at Kansas State* | Manhattan, Kan. | 6 p.m. |
| Sat. | 4 | at Kansas State* | Manhattan, Kan. | 4 p.m. |
| Sun. | 5 | at Kansas State* | Manhattan, Kan. | 1 p.m. |
| Tue. | 7 | vs. Omaha | Kansas City, Kan. | 7 p.m. |
| Fri. | 10 | HOUSTON* | Lawrence, Kan. | 6 p.m. |
| Sat. | 11 | HOUSTON* | Lawrence, Kan. | 2 p.m. |
| Sun. | 12 | HOUSTON* | Lawrence, Kan. | 1 p.m. |
| Thu. | 16 | at Texas* | Austin, Texas | 6:30 p.m. |
| Fri. | 17 | at Texas* | Austin, Texas | 6:30 p.m. |
| Sat. | 18 | at Texas* | Austin, Texas | 2:30 p.m. |
| | | | | |

BIG 12 BASEBALL CHAMPIONSHIP

May 21-25 TBD Arlington, Texas

*Big 12 Conference Game; All times Central. Home games in CAPS.

Missouri (8-8) vs. Kansas (9-5, 2-1 Big 12) March 12 • Game 15 • Lawrence, Kan. // Hoglund Ballpark

TV: Big 12 Now on ESPN+ // Radio: Jayhawk Sports Network

PROBABLE STARTING PITCHERS

| DATE | TIME | KANSAS PROJECTED STARTER | MISSOURI PROJECTED STARTER |
|-------------------|--------------|--------------------------------|------------------------------------|
| Tuesday, March 12 | 6:00 P.M. CT | LHP Evan Shaw (0-0, 11.81 ERA) | LHP Daniel Wissler (2-1, 5.11 ERA) |

FIRST PITCH

- · Kansas plays a midweek game against rival Missouri on Tuesday night at Hoglund Ballpark.
 - » The Jayhawks will be wrapping up an eight-game homestand.
 - Kansas is currently 6-1 on the homestand.
- Kansas won the series against #3 TCU this past weekend.
 - » The series win was the program's first series victory against a top-five ranked opponent since 2010 at #1 LSU and the first at home since 2009 vs. #1 Texas.
 - » Kansas won on Friday night and Saturday afternoon to capture its first conference opening series victory since 2014 at #10 Texas.
 - Kansas won its first conference opener since the 2015 season at #17 Texas Tech (W, 7-4).
 - » Kansas won its second series all-time against TCU, including its first in Lawrence. The other series win was in Fort Worth during the 2013 season.
- Kansas ranks in the top five of the Big 12 in several team statistics.
 - » 2nd Double plays turned (14)
 - » 4th Slugging percentage (.537), doubles (32), home runs (23) and opponent batting average (.242)
 - » 5th Batting average (.310), on-base percentage (.416) and WHIP (1.39)
- RHP Reese Dutton was named Big 12 Pitcher of the Week and Co-Newcomer of the Week on March 11. Dutton earned the win on Friday night against #3 TCU (W, 7.0 IP, 4 H, 1 R, 2 BB, 8 SO).
 - » Allowed his only run in the first inning and scattered four hits while throwing 94 pitches with 70 strikes.
 - » Has earned three consecutive wins and has back-toback quality starts.
 - Currently tied for second in the Big 12 in wins (3), is third in innings pitched (22.0), fourth in opponent batting average (.181) and fifth in ERA (2.05).

- OF Lenny Ashby, C Jake English and OF John Nett have reached base safely in all 14 games this season.
 - » Ashby, English and Nett are all seniors and each has a batting average over .300 for the season.
- The trio of RHP Reese Dutton, RHP Dominic Voegele and RHP Patrick Steitz have started all three weekends and have combined for a 1.78 ERA, earning seven wins in their 12 starts.
 - » Kansas is the only team with three pitchers ranked in the top 10 in ERA in the Big 12.
 - Steitz is third in the league and 18th nationally (0.96), while Dutton is fifth (2.05) and Voegele is seventh (2.25).
- OF Lenny Ashby was named Big 12 Co-Newcomer of the Week on March 4. Ashby hit .800/.875/1.300 (8-for-10), with two doubles, one home run, six RBIs, five runs scored, six walks and a 2.175 OPS in four games against Texas Southern (March 1-3) to earn the honor.
 - » He recorded multi-hit games in three of the four contests and posted multi-RBI efforts twice.
 - Ashby reached base in his final 10 plate appearances that weekend.
 - He is tied for third in the Big 12 in home runs (5) and eighth in slugging percentage (.729).
- C Jake English is tied for the most home runs (6) and runners caught stealing (6) in the Big 12. and is third in the conference in slugging percentage (.810).
 - » English has thrown out 6-of-16 (37.5%) of runners trying to steal this season.
 - Leads the team in RBIs (15), runs (18) and walks (12) this season.
 - English recorded his second multi-homer game of the season (3rd career) vs. Texas Southern on March 2.
 - English hit 10 HR in 2023 and led the team in walks (32).

| | PROJECTED STARTERS | | | | | | | | | | | | | | | | | |
|------|--------------------|------------------|-------|-----|------|-------|----|----|----|----|----|----|-----|----|-----|------|------|--------|
| Pos. | No. | Name | Yr. | B/T | Avg. | GP-GS | AB | R | Н | 2B | 3B | HR | RBI | BB | SO. | SLG | OBP | SB-ATT |
| С | 21 | Jake English | Sr. | R/R | .357 | 14-13 | 42 | 18 | 15 | 1 | 0 | 6 | 15 | 12 | 4 | .810 | .500 | 0-0 |
| 1B | 18 | Kodey Shojinaga | So. | R/R | .333 | 14-14 | 60 | 13 | 20 | 5 | 0 | 3 | 12 | 6 | 7 | .567 | .412 | 0-0 |
| 2B | 7 | Collier Cranford | R-Sr. | R/R | .309 | 14-14 | 55 | 10 | 17 | 2 | 1 | 1 | 8 | 3 | 9 | .436 | .371 | 1-1 |
| 3B | 6 | Michael Brooks | R-Jr. | R/R | .347 | 14-14 | 49 | 8 | 17 | 5 | 0 | 2 | 12 | 10 | 8 | .571 | .450 | 0-0 |
| SS | 8 | Chase Diggins | Jr. | R/R | .231 | 8-7 | 26 | 7 | 6 | 3 | 0 | 2 | 6 | 1 | 7 | .577 | .310 | 0-0 |
| LF | 2 | Mike Koszewski | R-Jr. | L/L | .450 | 13-5 | 20 | 6 | 9 | 2 | 0 | 0 | 3 | 3 | 2 | .550 | .522 | 3-3 |
| CF | 29 | John Nett | Sr. | R/R | .321 | 14-14 | 53 | 12 | 17 | 5 | 1 | 0 | 8 | 7 | 6 | .453 | .413 | 0-0 |
| RF | 52 | Lenny Ashby | Sr. | L/L | .375 | 14-14 | 48 | 12 | 18 | 2 | 0 | 5 | 13 | 10 | 7 | .729 | .492 | 0-0 |
| DH | 10 | Janson Reeder | Sr. | L/R | .208 | 14-13 | 53 | 9 | 11 | 3 | 0 | 1 | 12 | 5 | 16 | .321 | .295 | 1-1 |
| | | | | | | | | | | | | | | | | | | |

| Start | ing P | itcher | | | | | | | | | | | | | | | | |
|-------|-------|-----------|-----|-------|-----|---|----|----|----|----|---|---|----|----|----|----|-----|-----|
| Pos. | No. | Name | Yr. | ERA | W-L | G | GS | CG | SV | IP | Н | R | ER | BB | SO | HR | BAA | HBP |
| I HD | 57 | Evan Shaw | lr | 11 01 | 0-0 | 6 | Λ | Λ | Λ | 51 | 6 | 7 | 7 | 5 | 11 | 0 | 277 | 1 |



QUICK FACTS

| UNIVERSITY INFORMATION |
|--|
| Full Name University of Kansas |
| Location Lawrence, Kan |
| Founded |
| Enrollment 29,355 Nickname Jayhawks |
| School Colors Crimson (Pantone 186) & Blue (Pantone 293) |
| Stadium (Capacity) |
| Conference |
| Chancellor Douglas A. Giroc |
| Athletics Director |
| Deputy Athletics Director – Administration (BSB Admin.) Sean Lester |
| Athletics Website www.KUAthletics.com |
| Ticket Office Phone 1.800.34.HAWKS (42957) |
| STADIUM INFORMATION |
| Stadium Name Hoglund Ballpark |
| Capacity |
| Largest Crowd 2,639 (May 17, 2009 vs. Kansas State) |
| Surface |
| Dimensions (LF-CF-RF) |
| |
| TEAM HISTORY |
| First Season of Record |
| Seasons |
| All-Time Record (Entering 2024) |
| Conference Titles (Last) |
| Big 12 Titles (Last) |
| NCAA Regional Appearances (Last) 5 (2014) |
| NCAA Regional Titles (Last) |
| NCAA Regional Record |
| College World Series Appearances (Last) |
| College World Series Record |
| COACHING STAFF Head Coach Dan Fitzgerald (Minnesota, 2000) Season at Kansas 2nd in 2024 Record at Kansas entering 2024 (years) 25-32 (1 season) Division I Record entering 2024 (years) 25-32 (1 season) Assistant Coach Brandon Scott (Eastern Kentucky, 2006) Assistant Coach Tyler Hancock (Newman University, 2013) Assistant Coach Jon Coyne (North Texas, 2012) Director of Player Development Ryan Holland (Ole Miss, 2019) |
| Director of Player Development |
| Graduate Manager Scott Junck (Iowa, 2023) |
| Director of Sports Performance Luke Bradford (Emporia State, 2002) |
| Athletic Trainers Ken Wainwright, Ali Lea |
| 2023 IN REVIEW |
| Overall Record |
| Big 12 Record (Finish) 8-16 (8th) |
| Home Record |
| Road Record |
| Neutral Record |
| *************************************** |
| 2024 TEAM INFORMATION Players Deturning from 2027 |
| Players Returning from 2023 |
| NCWCOINCIS 101 2024 |
| COMMUNICATIONS |
| Primary Contact |
| Assistant Director, Athletics Communications |
| Cell Phone |
| Email bperel@ku.edu |
| Mailing Address Kansas Athletics Communications 1651 Naismith Drive, Parrott 1400 |
| Lawrence, KS 66045-406 |
| Twitter/Instagram |
| Facebook /KansasBasebal |
| |
| |

NUMERICAL ROSTER

| | FILMICAL MOS | , I E I V | | | | | |
|-----|-------------------|-----------|-----|-------|------|-----|--|
| No. | Player | Pos. | B/T | CI. | Ht. | Wt. | Hometown/Previous School |
| 1 | Ty Wisdom | INF | L/R | Fr. | 6-0 | 195 | Kansas City, Mo./Liberty North HS |
| 2 | Mike Koszewski | OF | L/L | R-Jr. | 5-11 | 180 | Oakbrook, III./Montini Catholic HS/Cincinnati/Wabash Valley College |
| 4 | Brady Blake | INF | R/R | Fr. | 6-2 | 180 | Indianola, Iowa/Indianola HS |
| 5 | Tyler Gerety | OF | R/R | Jr. | 6-0 | 200 | Seneca, Kan./Nemaha Central HS |
| 6 | Michael Brooks | INF | R/R | R-Jr. | 5-11 | 185 | Wellington, Fla./Palm Beach Central HS/Arkansas/UCF |
| 7 | Collier Cranford | INF | R/R | R-Sr. | 6-1 | 190 | Zachary, La./Zachary HS/LSU |
| 8 | Chase Diggins | INF | R/R | Jr. | 6-0 | 180 | Perth, Australia/Doshisha International School, Kyoto/Odessa College |
| 9 | Luke Leto | INF | L/R | Jr. | 6-3 | 215 | Portage, Mich./Portage Central HS/LSU |
| 10 | Janson Reeder | OF | L/R | Sr. | 6-1 | 215 | Edmond, Okla./Edmond North HS/Cowley Community College |
| 11 | Cooper Moore | RHP | R/R | Fr. | 5-11 | 175 | Bixby, Okla./Bixby HS |
| 12 | Dominic Voegele | RHP | R/R | Fr. | 6-2 | 180 | Columbia, III./Columbia HS |
| 14 | Cooper Combs | OF | R/R | Jr. | 5-10 | 205 | Springdale, Ark./Springdale HS/Johnson County CC |
| 15 | Thaniel Trumper | RHP | R/R | Sr. | 6-3 | 210 | Fort Collins, Colo./Fossil Ridge HS/Doane University |
| 16 | JJ Tylicki | RHP | L/R | Sr. | 6-2 | 250 | Shawnee, Kan./St. James Academy/Cowley CC |
| 17 | Mitchell Birdsall | C | R/R | R-Fr. | 6-3 | 200 | San Jose, Calif./Valley Christian HS |
| 18 | Kodey Shojinaga | INF/C | R/R | So. | 5-10 | 190 | Honolulu, Hawaii/Mid-Pacific Institute |
| 20 | Hunter Cashero | RHP | R/R | Sr. | 6-0 | 205 | Shawnee, Kan./St. James Academy/Kansas City Kansas CC |
| 21 | Jake English | C | R/R | Sr. | 6-2 | 210 | Olathe, Kan./Olathe South HS |
| 23 | JD Callahan | RHP | R/R | Gr. | 6-4 | 205 | Santa Clarita, Calif./West Ranch HS/UC Santa Barbara |
| 25 | Ben Hartl | C | R/R | Jr. | 5-11 | 210 | Springfield, III./Springfield HS/Heartland CC |
| 26 | Jackson Kline | OF | L/L | So. | 6-0 | 195 | Kansas City, Mo./Park Hill HS |
| 28 | Jake Baker | OF | L/L | R-Sr. | 6-4 | 215 | Lawrence, Kan./Free State HS |
| 29 | John Nett | OF | R/R | Sr. | 5-10 | 200 | Appleton, Wis./Kimberly HS/St. Cloud State |
| 30 | Colton Wemhoff | OF | R/R | Fr. | 6-2 | 205 | Gladstone, Mo./Rockhurst HS |
| 31 | Reese Dutton | RHP | R/R | Sr. | 6-2 | 210 | Kenosha, Wis./Kenosha Tremper HS/Heartland CC/USC Upstate |
| 32 | Hunter Cranton | RHP | R/R | R-Sr. | 6-3 | 210 | Newport Beach, Calif./JSerra Catholic HS/Saddleback/San Diego St. |
| 33 | Sam Hunt | INF | L/L | R-Jr. | 5-11 | 195 | Flower Mound, Texas/Marcus HS/Texas Tech |
| 34 | Kolby Dougan | RHP | R/R | Sr. | 5-10 | 185 | Topeka, Kan./Seaman HS/Cloud County CC |
| 35 | Ethan Bradford | LHP | L/L | Sr. | 6-4 | 210 | Lawrence, Kan./Free State HS/Nebraska |
| 36 | Patrick Steitz | RHP | R/R | Jr. | 6-8 | 200 | Peoria, Ariz./Liberty HS/Central Arizona College |
| 39 | Grant Adler | RHP | R/R | Sr. | 6-3 | 200 | Wichita, Kan./Derby HS/Cowley CC/Wichita State |
| 40 | Tegan Cain | RHP | L/R | Jr. | 6-0 | 200 | Ellis, Kan./Ellis HS/Barton Community College |
| 41 | Kasey Crawford | RHP | R/R | Fr. | 6-4 | 200 | Olathe, Kan./Olathe West HS |
| 42 | Chase Jans | OF | R/R | Jr. | 6-0 | 190 | Overland Park, Kan./Blue Valley HS |
| 44 | Sam Ireland | RHP | R/R | Sr. | 6-4 | 240 | Highlands Ranch, Colo./Mountain Vista HS/Minnesota |
| 45 | J'Briell Easley | RHP | R/R | R-Jr. | 6-2 | 245 | Shawnee, Okla./Shawnee HS/Cowley Community College |
| 46 | Gavin Brasosky | LHP | L/L | Jr. | 6-0 | 195 | Kalamazoo, Mich./Portage Central HS/Tennessee |
| 48 | Brigden Parker | LHP | L/L | Jr. | 6-2 | 195 | Holly, Colo./Holly HS/Cowley Community College |
| 50 | Ethan Lanthier | RHP | R/R | Jr. | 6-5 | 230 | Northfield, Minn./Northfield HS/St. Cloud State |
| 52 | Lenny Ashby | OF | L/L | Sr. | 5-7 | 215 | Oranjestad, Aruba/Maria College Mavo/Odessa College/New Mexico |
| 55 | Luke Metzker | RHP | R/R | R-Fr. | 6-0 | 180 | Reno, Nev./Bishop Manogue Catholic HS |
| 57 | Evan Shaw | LHP | L/L | Jr. | 6-4 | 205 | Fridley, Minn./Fridley HS/Minnesota State/Cochise College |

Head Coach:

Assistant Coach/Pitching Coach: Assistant Coach/Hitting Coach: Assistant Coach/Recruiting Coordinator: Director of Player Development: Director of Baseball Operations: Graduate Manager:

Athletic Trainer:

Director of Sports Performance: Athletic Trainer:

19 Dan Fitzgerald (Minnesota, 2000) – 2nd season 22 Brandon Scott (Eastern Kentucky, 2006) – 2nd season 24 Tyler Hancock (Newman University, 2013) – 2nd season

27 Jon Coyne (North Texas, 2012) – 2nd season Ryan Holland (Ole Miss, 2019) – 2nd season

Luke Marbach (Texas A&M-Corpus Christi, 2020) – 1st season

Scott Junck (Iowa, 2023) – 1st season

Luke Bradford (Emporia State, 2002) – 13th season Ken Wainwright (Nevada, 1998) - 20th season Ali Leal (Texas, 2021) – 1st season

PRONUNCIATIONS

| ASHBY, Lenny | ash-BEE |
|-------------------|--------------------|
| BRASOSKY, Gavin | bruh-SOW-ski |
| CASHERO, Hunter | KA-share-oh |
| Cranford, COLLIER | CALL-yer |
| DOUGAN, Kolby | DEW-gan |
| Easley, J'BRIELL | JAY-BRE-el |
| GERETY, Tyler | gare-uh-TEE |
| JANS, Chase | rhymes with "fans" |
| KOSZEWSKI, Mike | ka-Z00-ski |
| LETO, Luke | LEE-doe |
| Parker, BRIGDEN | BRIG-den |
| SHOJINAGA, Kodey | show-GEE-nah-ga |
| TYLICKI, JJ | tuh-lick-KEE |
| VOEGELE, Dominic | VAGUE-lee |



TEAM NOTES

DUTTON DEALING

RHP **Reese Dutton** was named to the National Collegiate Baseball Writers Association (NCBWA) Preseason All-America Second Team, the organization announced on Feb. 6.

Dutton, a senior transfer from USC Upstate, went 10-3 with a 3.29 ERA over 90.1 innings pitched in 2023 for the Spartans. He had 102 strikeouts compared to 30 walks in 15 starts. Dutton set the single-season program record at USC Upstate with his 102 strikeouts and tied the single-season program record with 10 wins. He was one of 22 Division I pitchers with 10 or more wins in 2023.

Dutton is the third Jayhawk in program history to receive NCBWA Preseason All-America honors. He joined Tony Thompson in 2010 and Jonah Ulane in 2022, who each were named to the second team.

Dutton has earned the win in three consecutive starts: vs. Texas State on Feb. 23 (5.0 IP, 4 H, 2 R, 1 ER, 1 BB, 5 SO) vs. Texas Southern on March 1 (W, 7.0 IP, 3 H, 2 R, 0 ER, 4 BB, 7 SO) vs. #3 TCU on March 8 (W, 7.0 IP, 4 H, 1 R, 2 BB, 8 SO)

Dutton is tied for second in the Big 12 in wins (3), is third in innings pitched (22.0), fourth in opponent batting average (.181) and fifth in ERA (2.05).

COLLEGE FIRST

Freshman RHP **Dominic Voegele** was drafted by the Arizona Diamondbacks in the 20th round of the 2023 MLB Draft this past summer. However, he decided to come play at KU instead of signing a pro contract.

Voegele was ranked the No. 5 pitcher in the state of Illinois, and the No. 9 overall prospect in the state according to Prep Baseball Report. He was an all-state selection in 2022 and 2023.

This season, Voegele has started on Saturday all four weekends and currently boasts an impressive 2.25 ERA as a true freshman. He has allowed two earned runs or less in each of his four starts. Voegele has the sixth most innings pitched in the Big 12 (20.0) and is seventh in ERA (2.25).

He earned his first career win vs. Texas Southern on March 2 as he allowed only one hit in 5.2 innings of work while striking out a careerhigh seven batters.

RICK STEEZ

Junior RHP **Patrick Steitz**, whose nickname is Rick Steez, is a 6'8" transfer from Central Arizona College. He spent the last two years at Central Arizona where he was named a NJCAA DI Third Team All-American in 2023.

Over his two seasons at Central Arizona, Steitz went 18-4 with a 2.17 ERA in 133.0 innings pitched with 165 strikeouts and a 0.93 WHIP in 28 appearances (25 starts).

Steitz currently ranks third in the Big 12 in ERA (0.96). He helped Kansas earn its first win of the season on Feb. 18 against Illinois-Chicago by tossing six scoreless innings, allowing only four hits and striking out five while walking none. He only allowed one of 21 batters

he faced to reach second base. Steitz earned his second win on March 3 against Texas Southern when he threw five scoreless innings and allowed only two hits.

KARBACH ROUND ROCK CLASSIC ALL-TOURNAMENT TEAM

Catcher Jake English, infielder Michael Brooks and outfielder Lenny Ashby were all named to the Karbach Round Rock Classic All-Tournament Team on Feb. 25.

English slashed .545/.615/.818 (6-for-11) with a home run, three RBIs, five runs scored and two walks in three games. Brooks hit .500/.462/.667 (6-for-12) with two doubles, four RBIs and a run scored in three starts at third base. Ashby had a pair of home runs on the weekend, drove in three RBIs, scored three runs and drew three walks.

BEST TRANSFER CLASS IN THE BIG 12

D1Baseball ranked the Kansas transfer class for this season as the No. 9 transfer class in the country and the best in the Big 12 on Jan. 9.

After receiving the No. 1-ranked junior college recruiting class in December 2022, Fitzgerald and his staff attacked the transfer portal following the 2023 season. With the combination of the five junior college transfers who received the No. 1 ranking and the eight transfers brought in this past summer, Kansas landed in the top 10 of D1Baseball's rankings.

| | D1BASEBALL'S NO. 9 RANKED TRANSFER CLASS |
|----------------|---|
| Grant Adler | RHP // Derby HS/Cowley County Community College/Wichita State |
| Lenny Ashby | OF // Maria College Mavo/Odessa College/New Mexico |
| Tegan Cain | RHP // Ellis HS/Barton Community College |
| JD Callahan | RHP // West Ranch HS/UC Santa Barbara |
| Cooper Combs | OF // Springdale HS/Johnson County Community College |
| Chase Diggins | SS // Doshisha International School, Kyoto/Odessa College |
| Reese Dutton | RHP // Kenosha Tremper HS/Heartland Community College/USC Upstate |
| Ben Hartl | C // Springfield HS/Heartland Community College |
| Ethan Lanthier | RHP // Northfield HS/St. Cloud State |
| John Nett | OF // Kimberly HS/St. Cloud State |
| Brigden Parker | LHP // Holly HS/Cowley County Community College |
| Evan Shaw | LHP // Fridley HS/Minnesota State/Cochise College |
| Patrick Steitz | RHP // Liberty HS/Central Arizona College |

PRESEASON ALL-BIG 12

The Kansas duo of sophomore **Kodey Shojinaga** and senior **Janson Reeder** were named to the Preseason All-Big 12 Baseball Team on Jan. 24 by the league's coaches.

Shojinaga, a freshman All-American and the Big 12 Co-Freshman of the Year in 2023, returns for his second season after setting a Kansas freshman record with a .378 batting average. He also posted a .418 batting average and recorded 41 hits in conference games, which were both a league best.

Reeder earned the preseason honor following a selection to the ABCA/Rawlings All-Central Region Second Team and All-Big 12 First Team as a designated hitter a season ago. He led the team in slugging percentage (.558) and hit by pitches (10) and was tied for the most doubles (16) and triples (2) on the team.



TEAM NOTES

HITS FOR TEACHERS

INF **Michael Brooks** started a campaign prior to the start of the 2023 season to personally donate \$20 for every hit he had this season to Lawrence Schools Foundation to provide school supplies for teachers and students. He finished the 2023 season with 59 hits, making his donation \$1,180.

Brooks has decided to continue that initiative for the 2024 season. He is donating \$20 for every hit and will make a \$40 donation for each home run. This season, he already has 17 hits, two of which are home runs, to bring his current donation total to \$380.

DIVISION II DUO

Senior OF **John Nett** and junior RHP **Ethan Lanthier** each transferred to Kansas from St. Cloud State for the 2024 season. Nett spent four years in the program and hit .394 with 228 hits in 148 career games. He was named a Third-Team All-American by ABCA/Rawlings and NCBWA in 2023. Lanthier was in the St. Cloud program for two years and posted a 7-2 record with a 3.67 ERA in 29 appearances. Last summer, Lanthier pitched in the Cape Cod League and was named an All-Star.

Nett has started all 14 games in center field and he has reached base safely in all 14 games. He is tied for the most multi-hit games on the team with six. Lanthier has made five appearances this season.

2024 ROSTER MAKEUP

The 2024 roster is comprised of 22 returners and 20 newcomers (14 transfers, six freshmen). There are five players remaining on the roster from the 2022 season (Jake Baker, Jake English, Kolby Dougan, Chase Jans, Tyler Gerety).

BIG 12 BASEBALL PRESEASON POLL

Kansas was picked to finish eighth in the Big 12 Preseason poll as voted on by the league's coaches.

1. TCU (11) - 143

2. Texas (2) - 131

3. Oklahoma State - 119

4. Texas Tech - 107

5. Kansas State - 98

T6. Oklahoma - 85

T6. West Virginia - 85

8. KANSAS - 67

9. Houston - 56

10. UCF - 45

11. Baylor - 36

T12. BYU - 21

T12. Cincinnati - 21

ALL ABOUT GETTING BETTER

Under first-year coaching staff Dan Fitzgerald, Brandon Scott, Tyler Hancock and Jon Coyne, Kansas saw improvement as a team and individually. The staff helped increase the team's win total by five games overall and doubled the team's win total in conference play. Below are team comparisons from 2022 to 2023.

Kansas posted a batting average of .277 with 544 hits in 2023, which were both the most since 2014 (.283 with 583 hits). The 116 doubles, 361 runs and 340 RBIs were all the most since 2010, while the 201

extra-base hits marked the most since 2009 (205).

Kansas lowered its ERA by 1.75 runs per game in 2023. That is the biggest decrease from one season to the next since lowering the ERA by 1.84 runs per game from 2016 to 2017.

Kansas tied for first in the Big 12 with 46 double plays turned during the regular season (Texas). That also ranked 25th in the nation.

| YEAR-BY-YEAR COMPARISON (TEAM) | | | | | | |
|--------------------------------|-------|-------|--|--|--|--|
| Team Statistic 2022 2023 | | | | | | |
| Record | 20-35 | 25-32 | | | | |
| Big 12 Record | 4-20 | 8-16 | | | | |
| Batting Average | .270 | .277 | | | | |
| On-Base % | .356 | .367 | | | | |
| Slugging % | .425 | .460 | | | | |
| Home Runs | 55 | 75 | | | | |
| ERA | 7.96 | 6.21 | | | | |

WHAT THEY'RE SAYING

Prior to the start of the season, Fitzgerald and his program have received praise on the national level. Below are comments from D1Baseball and Baseball America.

"What Fitz and his coaching staff are building in Lawrence is mighty impressive. Fitz earned a strong reputation as an elite recruiter before his time at KU, and he has only continued that process while at KU. Jon Coyne also does an excellent job of evaluating and hitting the JUCO ranks hard. With the team the Jayhawks should have in 2024, the future is obviously very bright for that program." – Kendall Rogers, D1Baseball

"I'm excited about this season of Kansas baseball. Coming off a solid first season under Dan Fitzgerald, the Jayhawks look like a team on the rise in a very competitive Big 12. With co-Big 12 Freshman of the Year Kodey Shojinaga and Chase Jans returning in the lineup and a bevy of talented newcomers joining the mix, this team is more than ready to take another step forward in 2024." – Teddy Cahill, Baseball America

KEEP YOUR EYE OUT

- D1Baseball Big 12 top 2024 MLB Draft Prospects: No. 16 RHP Ethan Lanthier, No. 19 INF Kodey Shojinaga, No. 41 LHP Evan Shaw, No. 47 OF Chase Jans
- D1Baseball Big 12 Impact Freshmen: No. 6 RHP **Dominic Voegele**
- Perfect Game Big 12 top 2024 MLB Draft prospects: No. 17 INF Kodey Shojinaga, No. 34 OF Chase Jans, No. 51 RHP Ethan Lanthier, No. 52 INF Michael Brooks
- D1Baseball Top 150 starting pitchers: No. 85 RHP Reese Dutton, No. 94 RHP Grant Adler, No. 120 Dominic Voegele
- D1Baseball Top 100 outfielders: No. 48 Lenny Ashby, No. 94 Chase Jans
- D1Baseball Top 50 Relievers: No. 34 RHP **Ethan Lanthier**
- D1Baseball Top 50 Second Basemen: No. 12 Kodey Shojinaga
- D1Baseball Top 50 Third Basemen: No. 41 Michael Brooks
- D1Baseball Top 130 Transfers: No. 50 RHP Ethan Lanthier, No. 80 Grant Adler, No. 123 Reese Dutton



TEAM NOTES

SHOJ TIME

INF **Kodey Shojinaga** posted the seventh-highest regular-season batting average (.378) amongst true freshman in Division I baseball in 2023. That helped him in being named a Collegiate Baseball Newspaper Freshman All-American, the Big 12 Co-Freshman of the Year, an All-Big 12 Second Team infielder and a Big 12 All-Freshman Team unanimous selection. He became the first Kansas player to be awarded Big 12 Freshman of the Year.

Shojinaga led the team in batting average (.378), hits (74), multi-hit games (20), on-base percentage (.421) and OPS (.947) in 2023, before earning an invite to training camp with USA Baseball's Collegiate National Team. He recorded a team-high 18-game hitting streak from April 16-May 18, 2023. Over the 18-game streak, he hit .418/.473/.519 with five doubles, one home run, nine RBIs, 21 runs and 10 walks.

SET TO LAUNCH

Kansas tied the program record with 75 home runs in 2023. The record was set in 2006. Kansas had four players with at least 10 home runs in 2023 (**Cole Elvis, Janson Reeder, Chase Jans, Jake English**). The last time Kansas had four players with double-digit home runs in a single season was 2003 (Casey Spanish, Travis Metcalf, Ryan Baty, Kevin Wheeler).

Kansas had 21 games with multiple home runs, which tied the program record from 2004. Kansas tied the program record for the most home runs hit in a game with seven on Feb. 26, 2023 vs. Oakland. The record was set in 1984.

MR. SPORTSCENTER

OF **Chase Jans** appeared on SportsCenter's Top 10 plays three separate times in 2023. Jans had the No. 2 play on April 14, 2023 vs. K-State, the No. 3 play on May 11, 2023 at Samford and the No. 7 play on May 24, 2023 vs. Texas.

Jans was selected to the All-Big 12 Second Team after a breakout 2023 season. The Overland Park, Kansas, native hit .314 with 13 doubles, 10 home runs and 50 RBIs. He finished second on the team in slugging percentage (.531), hits (65) and RBIs (50).

BACK-TO-BACK BIG 12 SERIES WINS

Kansas won back-to-back Big 12 series at #19 West Virginia (April 7-9, 2023) and vs. Baylor (March 31-April 2, 2023) for the first time since the 2017 season (vs. Oklahoma State/at #19 Oklahoma).

The series at #19 West Virginia marked the first Big 12 series win on the road since March 23-25, 2018 at Baylor when the Jayhawks won two out of three games. It was also the first series win against a ranked opponent since sweeping No. 20 St. John's in 2018 and the first on the road since taking two-of-three against No. 19 Oklahoma in Norman in 2017. The series win in Morgantown was only the second time the Jayhawks have won a series there (2015).

Kansas beat West Virginia in the first two games, which marked the first time with back-to-back wins against a ranked opponent since April 21-22, 2017, at #19 Oklahoma.

Kansas had a season-long seven-game winning streak during this

stretch from March 29-April 8, 2023. The sweep against Baylor was the first Big 12 series sweep since May 17-19, 2019 vs. K-State.

2023 POSTSEASON AWARD WINNERS

Kansas had five Jayhawks receive conference honors, including true freshman INF **Kodey Shojinaga** being named Big 12 Co-Freshman of the Year, the first in program history to receive the accolade.

- INF Kodey Shojinaga, Big 12 Co-Freshman of the Year, All-Big 12 Second Team, Big 12 All-Freshman Team
- DH Janson Reeder, ABCA/Rawlings All-Central Region Second Team, All-Big 12 First Team
- RHP Collin Baumgartner, All-Big 12 Second Team
- INF **Cole Elvis**, All-Big 12 Second Team
- OF Chase Jans, All-Big 12 Second Team

BACK-TO-BACK NO. 1 JUCO CLASSES

After receiving the first-ever No. 1-ranked junior college recruiting class in program history in November 2022, less than five months after Fitzgerald and his staff were hired, the staff assembled another No. 1 JUCO recruiting class in November 2023.

The class from November 2022 that made their Kansas debuts this season and include: **Cooper Combs** (Johnson County Community College), **Ben Hartl** (Heartland Community College), **Evan Shaw** (Cochise College) and **Patrick Steitz** (Central Arizona College).

The most recent No. 1-ranked class will join the team for the 2024-25 academic year. That group features Maddox Burkitt (Johnson County Community College), Ángel Cano Orozco (Western Oklahoma State College), Kannon Carr (Jefferson College), Derek Cerda (Western Oklahoma State College), Porter Conn (Lincoln Land Community College), Brian Hallum (Dodge City Community College), Naun Haro (College of Southern Nevada) and TJ Williams (Heartland Community College).

SETTING RECORDS IN THE CLASSROOM

The baseball program set a record with a 3.61 GPA this past fall 2023 semester.

GETTING THE JOB DONE

This season, Kansas is hitting .724 (21-for-29) with a runner on third and less than two outs. The Jayhawks also have a .316 batting average (48-for-152) with runners in scoring position.

SERIES HISTORY

Kansas and Missouri have a rivalry that dates back to 1894. The longstanding series favors Missouri 203-137-2. The Tigers have won the last three meetings, but Kansas won the last time the teams played in Lawrence on March 30, 2021. An eight-run seventh inning pushed Kansas to a 10-9 victory. That was the first game between the teams since 2012 when Missouri left the Big 12.

IID NEXT

Kansas will hit the road for its first conference series away from Lawrence. The Jayhawks will play a three-game series at Cincinnati this weekend, beginning on Friday March 15 at 4 p.m. CT.



SERIES INFORMATION, AWARDS, BIG 12 STANDINGS

| SERIES HISTORY vs. MISSOURI | | | | |
|---|---|--|---|--|
| Overall: Missouri leads, 203-137-2 | LAST FIVE M | MEETINGS (2-3) | | |
| In Lawrence: Missouri leads 78-56 In Columbia: Missouri leads 93-32-1 At Neutral Site: Kansas leads, 6-5 Streak: Missouri. 3 wins | 5/2/2023 3/22/2023 4/6/2022 5/18/2021 3/30/2021 | Missouri 9, Kansas 7 Missouri 8, Kansas 3 Missouri 14, Kansas 6 Kansas 9, Missouri 8 Kansas 10, Missouri 9 | Columbia, Mo. Kansas City, Mo. Columbia, Mo. Columbia, Mo. Lawrence, Kan. | |

| INDIVIDUAL SEASON AWARDS | | | |
|--------------------------|-----------------|--|--|
| Date | Name | Award | |
| Feb. 19 | Kodey Shojinaga | Big 12 Co-Player of the Week | |
| Feb. 25 | Jake English | Karbach Round Rock Classic All-Tournament Team | |
| Feb. 25 | Michael Brooks | Karbach Round Rock Classic All-Tournament Team | |
| Feb. 25 | Lenny Ashby | Karbach Round Rock Classic All-Tournament Team | |
| March 4 | Lenny Ashby | Big 12 Co-Newcomer of the Week | |
| March 11 | Reese Dutton | Big 12 Pitcher of the Week & Co-Newcomer of the Week | |

| | 2 | 024 NEWCOMERS (PITCHERS) | |
|------|-----|--|-------|
| Pos. | No. | Name (Previous School) | Yr. |
| RHP | 39 | Grant Adler (Wichita State) | Sr. |
| RHP | 40 | Tegan Cain (Barton Community College) | Jr. |
| RHP | 23 | JD Callahan (UC Santa Barbara) | Gr. |
| RHP | 41 | Kasey Crawford (Olathe West HS) | Fr. |
| RHP | 31 | Reese Dutton (USC Upstate) | Sr. |
| RHP | 45 | J'Briell Easley (Cowley CC) | R-Jr. |
| RHP | 50 | Ethan Lanthier (St. Cloud State) | Jr. |
| RHP | 11 | Cooper Moore (Bixby HS) | Fr. |
| LHP | 48 | Brigden Parker (Cowley CC) | Jr. |
| LHP | 57 | Evan Shaw (Cochise College) | Jr. |
| RHP | 36 | Patrick Steitz (Central Arizona College) | Jr. |
| RHP | 12 | Dominic Voegele (Columbia HS) | Fr. |

| | 208 | 24 NEWCOMERS (POSITION PLA | (YERS | |
|------|-----|----------------------------------|-------|-----|
| Pos. | No. | Name (Previous School) | Yr. | B/T |
| OF | 52 | Lenny Ashby (New Mexico) | Sr. | L/L |
| INF | 4 | Brady Blake (Indianola HS) | Fr. | R/R |
| OF | 14 | Cooper Combs (Johnson County CC) | Jr. | R/R |
| INF | 8 | Chase Diggins (Odessa College) | Jr. | R/R |
| С | 25 | Ben Hartl (Heartland CC) | Jr. | R/R |
| OF | 29 | John Nett (St. Cloud State) | Sr. | R/R |
| OF | 30 | Colton Wemhoff (Rockhurst HS) | Fr. | R/R |
| INF | 1 | Ty Wisdom (Liberty North HS) | Fr. | L/R |

| STATISTICAL COMPARISON | | | | | |
|------------------------|-------------------|----------|--|--|--|
| Kansas | OFFENSE | Missouri | | | |
| .310 | BATTING AVERAGE | .290 | | | |
| .416 | ON-BASE % | .408 | | | |
| .537 | SLUGGING % | .498 | | | |
| 7.71 | RUNS/GAME | 8.25 | | | |
| 10.21 | HITS/GAME | 9.75 | | | |
| 32 | DOUBLES | 34 | | | |
| 2 | TRIPLES | 3 | | | |
| 23 | HOME RUNS | 24 | | | |
| 5.0 | WALKS/GAME | 4.88 | | | |
| 5.93 | STRIKEOUTS/GAME | 8.5 | | | |
| 8-8 | STOLEN BASES-ATT. | 21-25 | | | |
| PITCHING/DEFENSE | | | | | |
| 4.39 | ERA | 5.72 | | | |
| 5.36 | RUNS ALLOWED/GAME | 6.20 | | | |
| 0 | COMPLETE GAMES | 0 | | | |
| 1 | SAVES | 4 | | | |
| 4.1 | WALKS/GAME | 3.31 | | | |
| 8.86 | STRIKEOUTS/GAME | 8.75 | | | |
| .242 | OPPONENT AVG. | .273 | | | |
| .967 | FIELDING % | .969 | | | |
| 17 | ERRORS | 17 | | | |
| 14 | DOUBLE PLAYS | 8 | | | |

BIG 12 STANDINGS

BIG 12

OVERALL

| | Record | % | Home | Away | Stk | Record | % | Home | Away | Neut | Stk |
|----------------|--------|-------|------|------|-----|--------|------|------|------|------|-----|
| Houston | 3-0 | 1.000 | 3-0 | 0-0 | W3 | 11-4 | .733 | 10-2 | 0-0 | 1-2 | W5 |
| Oklahoma | 3-0 | 1.000 | 3-0 | 0-0 | W3 | 9-5 | .643 | 7-1 | 0-1 | 2-3 | W4 |
| KANSAS | 2-1 | .667 | 2-1 | 0-0 | L1 | 9-5 | .643 | 6-1 | 1-0 | 2-4 | L1 |
| Kansas State | 2-1 | .667 | 2-1 | 0-0 | W1 | 9-6 | .600 | 7-2 | 0-3 | 2-1 | W1 |
| Texas | 2-1 | .667 | 0-0 | 2-1 | W1 | 9-6 | .600 | 7-2 | 2-1 | 0-3 | W1 |
| West Virginia | 2-1 | .667 | 2-1 | 0-0 | W1 | 9-7 | .562 | 3-1 | 6-6 | 0-0 | W1 |
| TCU | 1-2 | .333 | 0-0 | 1-2 | W1 | 14-2 | .875 | 10-0 | 1-2 | 3-0 | W1 |
| Texas Tech | 1-2 | .333 | 1-2 | 0-0 | L1 | 11-4 | .733 | 7-2 | 1-0 | 3-2 | L1 |
| Cincinnati | 1-2 | .333 | 0-0 | 1-2 | L1 | 9-7 | .562 | 6-1 | 1-6 | 2-0 | L1 |
| BYU | 1-2 | .333 | 0-0 | 1-2 | L1 | 7-7 | .500 | 3-0 | 3-5 | 1-2 | L1 |
| Oklahoma State | 0-0 | .000 | 0-0 | 0-0 | | 10-6 | .625 | 6-2 | 1-3 | 3-1 | W1 |
| UCF | 0-3 | .000 | 0-0 | 0-3 | L3 | 9-4 | .692 | 6-1 | 3-3 | 0-0 | L3 |
| Baylor | 0-3 | .000 | 0-0 | 0-3 | L3 | 4-11 | .267 | 4-5 | 0-3 | 0-3 | L4 |



COACH FITZGERALD



THE **FITZGERALD** FILE

| Position: | Head Coach |
|-------------|----------------------|
| Alma Mater: | Minnesota, 2000 |
| | Dallas Baptist, 2016 |
| Wife: | Kelly |
| Children: | Will, Max, Ben |

COACHING HISTORY

| 2022-Present | Kansas (Head Coach) |
|--------------|--|
| 2021-22 | LSU (Asst. Coach/Recruiting Coord.) |
| 2016-21 | Dallas Baptist (Assoc. Head Coach/Recruiting Coord.) |
| 2012-16 | Dallas Baptist (Asst. Coach/Recruiting Coord.) |
| 2008-12 | Des Moines Area Community College (Head Coach) |
| 2007-08 | Des Moines Area Community College (Asst. Coach) |
| 2004-06 | Flagler College (Asst. Coach) |
| 2003-04 | North Iowa Area Community College (Asst. Coach) |
| 2002 | Minnesota Twins (Scouting Intern) |
| 2000-01 | Iowa (Volunteer Asst. Coach) |
| | |

COACHING RECORD

| Career | 34-37 (2nd season) |
|-----------|--------------------|
| At Kansas | 34-37 (2nd season) |



DAN FITZGERALD,

an elite recruiter, player developer, coach and ascending figure in college baseball, was named the Kansas Baseball Head Coach on June 15, 2022. Fitzgerald enters his second season with the Jayhawks in 2024.

In his first year directing the program, Kansas doubled its conference win total and improved its overall win total by five games. The Jayhawks qualified for the Big 12 Championship for the first time since 2021 and won their first game in the tournament since 2019, knocking off No. 1 Texas.

Offensively, Kansas tied the program record with 75 home runs in 2023, with four players hitting at least 10 home runs for the first time since 2003. The Jayhawks also posted their highest batting average and most hits since 2014, while they also tallied their most doubles, runs and RBIs since 2010.

On the mound, Kansas lowered its ERA by 1.75 runs per game from 2022 to 2023. Defensively, Kansas tied for first in the Big 12 with 46 double plays turned during the regular season. That also ranked 25th in the nation.

Under Fitzgerald and his staff, Collin Baumgartner and Cole Elvis both went on to sign professional contracts following the 2023 season. Baumgartner and Elvis each transferred to Kansas to utilize their final year of eligibility.

Fitzgerald and his staff have had success on the recruiting trail since coming to Lawrence. In November 2022, less than five months after Fitzgerald and his staff were hired, they assembled the No. 1 JUCO recruiting class. The No. 1 ranking by Perfect Game was the Jayhawks' first-ever top ranked recruiting class. The staff followed that up by earning the No. 1 JUCO recruiting class for a second consecutive year in November 2023. An aggressive approach to the transfer portal also earned Kansas the No. 9-ranked transfer class and the best in the Big 12 by D1Baseball in January 2024.

Fitzgerald arrived at Kansas following one year at LSU in 2022, where he served as an assistant coach and recruiting coordinator, helping lead the Tigers to a 40-win season and an NCAA Regional final appearance. His time in Baton Rouge was preceded by a successful nine-year tenure at Dallas Baptist as both an assistant coach, associate head coach and recruiting coordinator.

At DBU, Fitzgerald had a major hand in bringing unprecedented success to the Patriots program. In his nine seasons with the program, Dallas Baptist played in seven NCAA Regionals, won three regular-season conference championships and won three conference tournaments.

Fitzgerald came to Lawrence with a sterling reputation in player development and recruiting, along with deep Midwestern ties, having served as a head coach at Des Moines Area Community College for five seasons and spending five seasons as an assistant in the region.

During his nine seasons at Dallas Baptist (2012-21), Fitzgerald played a major role in the Patriots developing and recruiting some of the top talent in the country. He helped recruit and develop 57 Major League Baseball Draft picks, 20 of those being Top-10 picks, nine All-Americans, eight freshman All-Americans, 80 all-conference selections and two conference players of the year.

Dallas Baptist tallied 270 victories from 2015-21, which was the fifth-most by a Division I baseball program during that span. The Patriots, known best for their explosive offense, ranked in the top 25 nationally in home runs in each season during Fitzgerald's time at Dallas Baptist. The team held a top 25 ranking in a total of 51 offensive categories across his nine seasons.

With the Patriots proving to be one of the top programs nationally, Fitzgerald was promoted from assistant coach to associate head coach in June 2016. Dallas Baptist posted a 341-168 (.670) record during his tenure with six seasons of at least 40 wins. Fitzgerald helped land some of the top prep players nationally, by being able to recruit throughout the country, thanks to his trusted relationships and proven track record, which he now brings to Kansas.

Fitzgerald has earned respect among his peers. In a survey of 90 head coaches conducted by Baseball America in 2020, Fitzgerald was rated No. 7 on a list of assistant coaches from across the nation that will one day make the best head coach. Baseball America also rated Fitzgerald as the No. 7 assistant coach in the nation in 2018, while D1Baseball ranked him as the 17th-best recruiter in the country in 2016.

Prior to his time at LSU and Dallas Baptist, Fitzgerald was the head coach at Des Moines Area Community College (2008-12). In his five years at DMACC, Fitzgerald was awarded Coach of the Year honors by 13 different publications. His team's won five consecutive conference championships and advanced to the Junior College World Series on four separate occasions.

Fitzgerald also had 36 players sign with Division I programs, nine student-athletes be named Junior College All-Americans, including the 2009 National Player of the Year. His program finished with at least 40 wins in every season and compiled a 249-73 (.773) record over the five-year stretch.

Fitzgerald's coaching career began in 2000 at lowa as a volunteer assistant coach. He then interned with the Minnesota Twins scouting department (2002) before returning to coaching as an assistant at North Iowa Area Community College (2003-04), Flagler College (2005-06) and Des Moines Area Community College (2007-08).

In addition to coaching at schools, Fitzgerald has spent time as a head coach in top summer leagues around the country. That includes a stint in 2004 as the Field Manager for Athletes in Action in Alaska, the sport ministry of Campus Crusade for Christ.

A native of Edina, Minnesota, Fitzgerald attended and played baseball at the University of St. Thomas in St. Paul, Minnesota, and the University of Wisconsin-River Falls before graduating with a degree in English from the University of Minnesota in 2000. Most recently, he earned a Masters of Education in Kinesiology from Dallas Baptist in 2016. Fitzgerald and his wife, Kelly, have three sons – Will, Max and Ben.



NEW ERA OF KANSAS BASEBALL

Head Coach Dan Fitzgerald was named the new leader of Kansas Baseball on June 15, 2022. Since taking over the program, Kansas has started to build a foundation for the future. Below is a timeline of program accomplishments under Fitzgerald and his coaching staff.

June 23, 2022

Brandon Scott (pitching), Tyler Hancock (hitting) and Jon Coyne (recruiting coordinator) are announced as assistant coaches.

August 24, 2022

Kansas announces the addition of 18 transfers.

August 31, 2022

Baseball America ranks Kansas with the No. 25 transfer class in the country.

November 17, 2022

Kansas signs 13 to its 2023 recruiting class (8 JUCO, 5 high school).

November 24, 2022

The JBB ranks Kansas with the No. 1 JUCO recruiting class. The group who make up the No. 1 ranking will join the team for the 2023-24 academic year and make their Kansas debuts for the 2024 season.

December 9, 2022

Perfect Game also ranks Kansas with the No. 1 JUCO recruiting class.

January 5, 2023

D1Baseball ranks Kansas with the No. 24 transfer class in the country for the 2023 season.

February 17, 2023

Kansas defeats Valparaiso 5-1 in its first game under Head Coach Dan Fitzgerald.

March 29 - April 8, 2023

Kansas goes on a season-long seven-game winning streak, which included a series win at No. 19 West Virginia.

May 23, 2023

Kodey Shojinaga is named Big 12 Co-Freshman of the Year, becoming the first Kansas player to win Big 12 Freshman of the Year in program history.

May 24, 2023

Kansas defeats No. 1-seeded and nationally ranked Texas in the first round of the Big 12 Championship.

May 26, 2023

Kansas finishes its first season under Fitzgerald with a 25-32 overall record and an 8-16 mark in conference play. The Jayhawks doubled their conference win total and improved their overall win total by five games. KU also tied the program record with 75 home runs.

August 28, 2023

Kansas makes nine additions to its roster, including the addition eight transfers.

November 20, 2023

The JBB ranks Kansas with the No. 1 JUCO recruiting class for the second consecutive year. The group who make up the No. 1 ranking will join the team for the 2024-25 academic year and make their Kansas debuts for the 2025 season.

December 29, 2023

Kansas sets a program record with a 3.61 GPA during the 2023 fall semester.

January 9, 2024

D1Baseball ranks Kansas with the No. 9 transfer class in the country and the best in the Big 12.

January 17, 2024

Kansas signs 12 to its 2024 recruiting class (8 JUCO, 4 high school).

March 9, 2024

Kansas clinches a series win against #3 TCU and stretches its winning streak to six games. The series win was the first against a top-five ranked opponent since the 2010 season. Also, the series victory was the first conference opening series win since 2014.

COACHING STAFF



BRANDON SCOTT Asst. Coach/Pitching Coach **Mound Visits**



TYLER HANCOCK Asst. Coach/Hitting Coach Third Base Coach



JON COYNE



RYAN HOLLAND Asst. Coach/Recruiting Coord. Director of Player Development



JAYHAWKS AS MANAGERS IN MLB





ROB THOMSON

2022-Present Sarnia, Ontario, Canada Philadelphia Phillies

KANSAS CAREER (1983-85)

- Played three seasons as a catcher at Kansas
- Highest single-season batting average in program history in 1984 (.443)
- Career .369 hitter (fifth-highest career batting average in program history)
- Career .570 slugging percentage (sixth-highest career slugging percentage in program history)
- Career .448 on-base percentage (ninth-highest career on-base percentage in program history)
- Led the team and Big Eight Conference in hits (70), doubles (18) and batting average (.443) in 1984
- Led the team in hits (58), doubles (16), batting average (.389), runs (41), home runs (9), RBI (43), slugging percentage (.678) in 1985
- Awarded the Gib Francis MVP Award in 1984 and 1985 as voted on by his teammates
- Honorable All-Big Eight Mention in 1984, missing the first team by one vote
- Played one year as St. Clair County Community College (Mich.) in 1982 before transferring to Kansas

COACHING/MANAGING CAREER (1988-Present)

- Led the Phillies to the 2022 World Series and the 2023 NLCS; National League Champions in 2022
- Interim tag removed from his title on October 10, 2022; given a two-year contract extension
- Named the interim manager for the Phillies on June 3, 2022 following the dismissal of Joe Girardi
- Named Phillies bench coach on December 5, 2017; also in charge of coordinating spring training
- Spent 28 years as member of the New York Yankees organization (1990-2017), including 10 on the major league coaching staff as the bench coach (2008, 2015-17) and 3rd base coach (2009-14)
- Stood in as manager for Girardi for three games in 2008, and was believed to be the first Canadian to manage or stand in to manage a major league game since 1934 (Pittsburgh's George "Mooney" Gibson)
- Went 1-2 in those games as manager, although the totals counted toward Girardi's managerial record
- Served as New York's major league field coordinator in 2007 after spending three seasons (2004-06) as a special assignment instructor
- Was named New York's director of player development in 2000, holding the position until his promotion to vice president of minor league development prior to 2003
- Moved into New York's front office as a field coordinator in 1998 after spending two seasons (1996-97) as 3rd base coach for Columbus (AAA)
- Spent the 1995 season as manager of Oneonta (A) in the New York-Penn League after spending five years (1990-94) as a coach in New York's minor league system
- Joined the New York Yankees organization in 1990 as a 3rd base coach for Fort Lauderdale (A)
- Represented Detorit at an MLB clinic in 1989
- Coached briefly in Detroit's minor league system during the 1988 season

MILB PLAYING CAREER (1985-88)

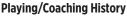
- Selected by Detroit in the 32nd round of the June 1985 draft
- Played four minor league seasons in Detroit's farm system from 1985-88
- Made it as high as Class A in the Tigers minor league system
- Played in 136 games as a catcher, 55 at 3rd base, four at 1st base and one each at 2nd base and pitcher

CANADA PLAYING CAREER

- Member of the 1984 Canadian Olympic team in Los Angeles
- Played for the Canadian National team in the 1981 World Friendship Series
- All-Canadian selection in 1980 and 1981



| | 183 Kansas 29 91 9 19 1 0 0 7 1 .209 184 Kansas 46 158 27 70 18 0 6 40 2 .443 | | | | | | | | | | | | | | |
|--|--|-----|-----|----|-----|-----|----|----|-----|----|------|--|--|--|--|
| YEAR | SCHOOL | G | AB | R | H | 2B | 3B | HR | RBI | SB | AVG | | | | |
| 1983 | | 29 | 91 | 9 | 19 | 1 | 0 | 0 | 7 | 1 | .209 | | | | |
| 1984 | Kansas | 46 | 158 | 27 | 70 | 18 | 0 | 6 | 40 | 2 | .443 | | | | |
| 1985 | | | | 41 | | 1.0 | 0 | 9 | | 2 | | | | | |
| | CAREER | 125 | 398 | 77 | 147 | 35 | 0 | 15 | 90 | 5 | .369 | | | | |
| | MILB (DETROIT TIGERS) | | | | | | | | | | | | | | |
| YEAR | TEAR CLUB G AB R H 2B 3B HR RBI SB AVG | | | | | | | | | | | | | | |
| 1985 | Bristol | 2 | 5 | 0 | 0 | 0 | 0 | 0 | 0 | 0 | .000 | | | | |
| | Gastonia | 39 | 123 | 7 | 23 | 5 | 0 | 1 | 10 | 0 | .187 | | | | |
| CAREER 125 398 77 147 35 0 15 90 5 .369 MILB (DETROIT TIGERS) YEAR CLUB G AB R H 2B 3B HR RBI SB AVG 1985 Bristol 2 5 0 | | | | | | | | | | | | | | | |
| | Lakeland | 8 | 22 | 2 | 4 | 1 | 0 | 1 | 4 | 0 | .182 | | | | |
| 1984 Kansas 46 158 27 70 18 0 6 40 2 443 1985 Kansas 50 149 41 58 16 0 9 43 2 3.89 125 398 77 147 35 0 15 90 5 3.369 128 125 | | | | | | | | | | | | | | | |
| 1988 | Lakeland | 2 | 7 | 0 | 0 | 0 | 0 | 0 | 0 | 0 | .000 | | | | |
| | CAREER | 216 | 661 | 72 | 149 | 29 | 1 | 7 | 74 | 3 | .225 | | | | |



1982 – St. Clair County Community College (Mich.)

1983-85 – University of Kansas

1985-88 - Detroit Tigers (player)

1988-89 - Detroit Tigers (coach)

1990-2017 – New York Yankees

2018-Present - Philadelphia Phillies





TY WISDOM

INF • Fr. • 6-0 • 195 • L/R • Kansas City, Mo. • Liberty North HS Twitter/X: @tywisdom3 • Instagram: @tywisdom3

| | SEASON HIGHS | CAREER HIGHS |
|--------------|---|---|
| HITS | 2, vs Washington State, 2/24/24 | 2, vs Washington State, 2/24/24 |
| DOUBLES | 1, 2x-last vs Washington State, 2/24/24 | 1, 2x-last vs Washington State, 2/24/24 |
| TRIPLES | | |
| HOME RUNS | | |
| RBI | 2, vs Washington State, 2/24/24 | 2, vs Washington State, 2/24/24 |
| RUNS | 1, vs Illinois Chicago, 2/16/24 | 1, vs Illinois Chicago, 2/16/24 |
| WALKS | | |
| STOLEN BASES | ; | |

NOTES

- First career start came at first base vs. Washington State 2/24/24 (2-for-4, 2B, 2 RBI)
- Pinch-hit double in his first career AB vs. UIC 2/16/23
- Played four years of baseball at Liberty North High School
- Ranked the No. 1 second baseman in the state of Missouri by Prep Baseball Report
- Ranked the No. 12 overall prospect in the state of Missouri and the No. 109 second baseman nationally by Perfect Game
- Helped lead Liberty North High School to a state championship, district championship and conference championship in 2022
- Named All-State First Team (Utility), All-Conference First Team (Infield), Conference Player of the Year, 810 ESPY for Missouri Male High School Athlete of the Year, Collegiate Baseball All-American Second Team (2B/RHP) in 2022
- Hit .398 with 18 doubles, one triple, two home runs, 38 RBIs, 35 runs and 28 walks in 2022
- On the mound went 7-0 with a 0.69 ERA, four saves and 34 strikeouts over 30.2 IP in 2022
- All-State First Team (Utility) and All-Conference First Team (Infield) in 2021
- Also won the conference championship in 2021
- Batted .402 with five doubles, three triples, two home runs, 21 RBIs, 39 runs and 21 walks in 2021
- Tossed 25.0 innings and went 5-0 with a 0.56 ERA, three saves and 39 strikeouts compared to only four walks in 2021
- Academic All-State in 2021 and 2022
- Played one year of basketball in addition to baseball at Liberty North High School
- Played club ball for the Kansas City Royals Scout team

GAME-BY-GAME

#1 Wisdom, Ty - 4 games (All games)

| Date | Opponent | Pos | AB | R | н | RBI | 2B | 3B | HR | ВВ | SB | CS | HBP | SAC | SF | GDP | K | PO | Α | Е | Avg |
|--------|---------------------|-------|----|---|-----|-----|-----|----|----|----|----|----|-----|-----|----|-----|---|----|---|---|-------|
| Feb 16 | vs Illinois-Chicago | ph | 1 | 1 | 1 | 0 | 1 | 0 | 0 | 0 | 0 | 0 | 0 | 0 | 0 | 0 | 0 | 0 | 0 | 0 | 1.000 |
| Feb 17 | vs Illinois-Chicago | ph/1b | 1 | 0 | 0 | 0 | 0 | 0 | 0 | 0 | 0 | 0 | 0 | 0 | 0 | 0 | 0 | 0 | 0 | 0 | .500 |
| Feb 24 | vs Washington State | *1b | 4 | 0 | 2 | 2 | - 1 | 0 | 0 | 0 | 0 | 0 | 0 | 0 | 0 | 0 | 1 | 9 | 0 | 0 | .500 |
| Feb 25 | vs Kentucky | *1b | 3 | 0 | 0 | 0 | 0 | 0 | 0 | 0 | 0 | 0 | 0 | 0 | 0 | 0 | 2 | 4 | 0 | 0 | .333 |
| Totals | • | 2as | 9 | 1 | - 3 | 2 | 2 | 0 | 0 | 0 | 0 | 0 | 0 | 0 | 0 | 0 | 3 | 13 | 0 | 0 | 333 |

On base pct. .333 • Slugging pct. .556

| | KANSAS CAREER STATS | | | | | | | | | | | | | | | | | | | | | | |
|-------|---------------------|-------|----|---|---|----|----|----|-----|----|------|----|-----|----|-----|------|----|----|--------|----|---|---|-------|
| Year | avg | gp-gs | ab | r | h | 2b | 3b | hr | rbi | tb | slg% | bb | hbp | so | gdp | ob% | sf | sh | sb-att | ро | а | е | fld% |
| 2024 | .333 | 4-2 | 9 | 1 | 3 | 2 | 0 | 0 | 2 | 5 | .556 | 0 | 0 | 3 | 0 | .333 | 0 | 0 | 0-0 | 13 | 0 | 0 | 1.000 |
| TOTAL | .333 | 4-2 | 9 | 1 | 3 | 2 | 0 | 0 | 2 | 5 | .556 | 0 | 0 | 3 | 0 | .333 | 0 | 0 | 0-0 | 13 | 0 | 0 | 1.000 |





MIKE KOSZEWSKI

OF • R-Jr. • 5-11 • 180 • L/L • Oakbrook, III. • Montini Catholic HS/Cincinnati/Wabash Valley College Twitter/X: @mikekoszewski • Instagram: @michael_kazooo

| | SEASON HIGHS | CAREER HIGHS |
|--------------|--------------------------------------|--------------------------------------|
| HITS | 2, 3x-last vs TCU, 3/9/24 | 3, 3x-last at Samford, 5/12/23 |
| DOUBLES | 1, 2x-last vs Texas Southern, 3/1/24 | 2, at Belmont, 3/4/23 |
| TRIPLES | | 1, 2x-last vs. Texas, 5/7/23 |
| HOME RUNS | | |
| RBI | 1, 3x-last vs TCU, 3/9/24 | 4, vs. Air Force, 4/18/23 |
| RUNS | 2, 2x-last vs Texas Southern, 3/2/24 | 3, vs. Kansas State, 4/16/23 |
| WALKS | 1, 3x-last vs Texas Southern, 3/3/24 | 3, 2x-last at Wichita State, 4/26/23 |
| STOLEN BASES | 2, vs Texas Southern, 3/3/24 | 2, 2x-last vs Texas Southern, 3/3/24 |

NOTES

- Hit safely in all five of his starts this season
- Appeared in 53 games (43 starts in CF) in 2023
- Second on the team in on-base percentage (.413) and walks (30), tied for the most stolen bases (7) and triples (2) on the team, tied for the fourth most doubles (13) in 2023
- Reached base safely in 21 consecutive starts 4/1-5/19/23
- 14 multi-hit games; seven multi-walk games in 2023
- Hit .349/.455/.458 (29-for-83), 5 2B, 2 3B, 11 RBI, 16 R, 14 BB in final 23 games of 2023; raised his batting average from .218 to .286
- Career-high 17-game on-base streak from 2/19-3/24/23
- Starting center fielder on Opening Day in 2023
- Spent one year in the Wabash Valley program (2022) and one year at Cincinnati (2021)
- Transferred to Kansas with three years of eligibility remaining
- No. 20 Impact JUCO Transfer by D1Baseball
- .420/.531/.571 (86-for-205), 16 2B, 3 3B, 3 HR, 56 RBI, 75 R, 26 SB in 67 games in 2022 at Wabash Valley
- Reached base safely in 60 of his 67 games
- Led the team in stolen bases (26); third on the team in doubles (16) and walks (42)
- Walked more times (42) than he struck out (26)
- Helped Wabash Valley finished in fourth place in the JUCO World Series
- Did not appear in a game at Cincinnati
- Threw a complete game to win the state championship as a junior in 2019
- Helped his team win a regional championship as a sophomore in 2018
- No. 11 outfielder and No. 62 overall prospect in the state of Illinois in 2020
- Also played four years of basketball

GAME-BY-GAME

#2 Koszewski, Mike - 13 games (All games)

| Date | Opponent | Pos | AB | R | н | RBI | 2B | 3B | HR | BB | SB | CS | HBP | SAC | SF | GDP | K | PO | Α | E | Ava |
|----------------|-----------------------|--------|----|---|---|-----|----|----|----|----|----|----|-----|-----|----|-----|---|----|---|---|-------|
| Date Feb 17 | vs Illinois-Chicago | of | 1 | 0 | 1 | 0 | 0 | 0 | 0 | 0 | 0 | 0 | 0 | 0 | 0 | 0 | 0 | Ó | 0 | 0 | 1.000 |
| Feb 18 | vs Illinois-Chicago | of | 1 | 0 | 0 | 0 | 0 | 0 | 0 | 0 | 0 | 0 | 0 | 0 | 0 | 0 | 1 | 1 | 0 | 0 | .500 |
| Feb 20 | vs A&M Corpus Christi | pr/of | 0 | 1 | 0 | 0 | 0 | 0 | 0 | 0 | 0 | 0 | 0 | 0 | 0 | 0 | 0 | 0 | 0 | 0 | .500 |
| Feb 23 | vs Texas State | *of/of | 4 | 0 | 1 | 0 | 1 | 0 | 0 | 0 | 0 | 0 | 0 | 0 | 0 | 0 | 0 | 2 | 0 | 0 | .333 |
| Feb 24 | vs Washington State | of | 0 | 0 | 0 | 0 | 0 | 0 | 0 | 0 | 0 | 0 | 0 | 0 | 0 | 0 | 0 | 0 | 0 | 0 | .333 |
| Feb 25 | vs Kentucky | of | 0 | 0 | 0 | 0 | 0 | 0 | 0 | 0 | 0 | 0 | 0 | 0 | 0 | 0 | 0 | 0 | 0 | 0 | .333 |
| Mar 01 | TEXAS SOUTHERN | *of/of | 4 | 2 | 2 | 1 | 1 | 0 | 0 | 1 | 0 | 0 | 0 | 0 | 0 | 0 | 1 | 4 | 0 | 0 | .400 |
| Mar 02 | TEXAS SOUTHERN-1 | pr/of | 0 | 2 | 0 | 0 | 0 | 0 | 0 | 1 | 0 | 0 | 0 | 0 | 0 | 0 | 0 | 0 | 0 | 0 | .400 |
| Mar 02 | TEXAS SOUTHERN-2 | *of/of | 4 | 0 | 2 | 0 | 0 | 0 | 0 | 0 | 0 | 0 | 0 | 0 | 0 | 0 | 0 | 2 | 0 | 0 | .429 |
| Mar 03 | TEXAS SOUTHERN | *of | 2 | 1 | 1 | 1 | 0 | 0 | 0 | 1 | 2 | 0 | 0 | 0 | 0 | 0 | 0 | 0 | 0 | 0 | .438 |
| Mar 08 | TCU | pr/of | 0 | 0 | 0 | 0 | 0 | 0 | 0 | 0 | 0 | 0 | 0 | 0 | 0 | 0 | 0 | 0 | 0 | 0 | .438 |
| Mar 09 | TCU | *of/of | 4 | 0 | 2 | 1 | 0 | 0 | 0 | 0 | 1 | 0 | 0 | 0 | 0 | 0 | 0 | 0 | 0 | 0 | .450 |
| Mar 10 | TĈŪ | of | 0 | 0 | 0 | 0 | 0 | 0 | 0 | 0 | 0 | 0 | 0 | 0 | 0 | 0 | 0 | 0 | 0 | 0 | .450 |
| Totals | | 5gs | 20 | 6 | 9 | 3 | 2 | 0 | 0 | 3 | 3 | 0 | 0 | 0 | 0 | 0 | 2 | 9 | 0 | 0 | .450 |
| | | | | | | | | | | | | | | | | | | | | | |

On base pct. .522 • Slugging pct. .550

| | KANSAS CAREER STATS | | | | | | | | | | | | | | | | | | | | | | |
|-------|---------------------|-------|-----|----|----|----|----|----|-----|----|------|----|-----|----|-----|------|----|----|--------|-----|---|---|-------|
| Year | avg | gp-gs | ab | r | h | 2b | 3b | hr | rbi | tb | slg% | bb | hbp | so | gdp | ob% | sf | sh | sb-att | ро | а | е | fld% |
| 2023 | .286 | 53-43 | 161 | 25 | 46 | 13 | 2 | 0 | 19 | 63 | .391 | 30 | 5 | 28 | 3 | .413 | 0 | 5 | 7-7 | 117 | 0 | 0 | 1.000 |
| 2024 | .450 | | 20 | 6 | 9 | 2 | 0 | 0 | 3 | 11 | .550 | 3 | 0 | 2 | 0 | | | • | 3-3 | 9 | 0 | 0 | 1.000 |
| TOTAL | .304 | 66-48 | 181 | 31 | 55 | 15 | 2 | 0 | 22 | 74 | .409 | 33 | 5 | 30 | 3 | .425 | 0 | 5 | 10-10 | 126 | 0 | 0 | 1.000 |





MICHAEL BROOKS

INF • R-Jr. • 5-11 • 185 • R/R • Wellington, Fla. • Palm Beach Central HS/Arkansas/UCF Twitter/X: @mkbrooks0225 • Instagram: @michael.brooks2

| | SEASON HIGHS | CAREER HIGHS |
|--------------|--|---|
| HITS | 3, vs Kentucky, 2/25/24 | 4, 2x-last vs. Air Force, 4/19/23 |
| DOUBLES | 1, 5x-last vs TCU, 3/9/24 | 2, 3x-last vs. Texas, 5/5/23 |
| TRIPLES | | 1, 3x-last at The Citadel, 3/19/23 |
| HOME RUNS | 1, 2x-last vs TCU, 3/9/24 | 2, vs. Air Force, 4/19/23 |
| RBI | 3, vs Texas State, 2/23/24 | 5, vs. Air Force, 4/19/23 |
| RUNS | 1, 8x-last vs TCU, 3/10/24 | 4, vs. Air Force, 4/19/23 |
| WALKS | 4, vs. Texas A&M Corpus Christi, 2/20/24 | 4, vs Texas A&M Corpus Christi, 2/20/24 |
| STOLEN BASES | | 1, 11x-last vs. Texas Southern, 4/12/23 |

NOTES

- Active 11-game on-base streak
- Tied for the most doubles (5) on the team; tied for second in walks (10) and multi-RBI games (4), second multi-hit games (5)
- Karbach Round Rock Classic All-Tournament Team (6for-12, 2 2B, 4 RBI)
- Current donation this season to Lawrence Schools Foundation: \$380 (\$20 for every hit & \$40 for each home run)
- Starting third baseman on Opening Day
- Started 54 games at third base in 2023
- Hit .387/.463/.774 (36-for-93), 12 2B, 8 HR, 23 RBI, 25 R, 11 BB over the final 23 games of 2023; raised his season batting average from .219 to .298
- All eight home runs came in his final 21 games
- Led the team in runs (42), third in doubles (15), walks (25) and on-base percentage (.392), fourth in hits (59), RBI (34) and OPS (.897) in 2023
- Career-high 17-game on-base streak from 4/9-5/5/23
- Hit a double in eight-straight games from 4/16-
- 4/28/23
 Had his first career multi-HR game vs. Air Force 4/19/23
- Personally donated \$20 for every hit in 2023 to Lawrence Schools Foundation to provide school supplies for teachers and students (total: \$1,180)
- 16 multi-hit games in 2023
- Starting third baseman on Opening Day in 2023
- Spent two years in the UCF program (Transferred to UCF after spending the fall of 2020 in the Arkansas program)
- Transferred to Kansas with three years of eligibility remaining
- Walked more times (33) than he struck out (27) in 2022
- \bullet Tied for fourth on the team with seven home runs in 2022
- Redshirted his freshman season at UCF due to transfer rules
- Helped his team win the district championship twice (2018, 2019) and reach the state final four (2019)
- Named All-District in 2019
- Ranked the No. 6 shortstop in Florida and the No. 23 shortstop nationally by Perfect Game in 2020
- Also played two years of football

GAME-BY-GAME #6 Brooks, Michael - 14 games (All games)

| | | | | | | | | | | • | - | | | | | | | | | | |
|----------------|---------------------------------|------------|-------------|---------------|--------|--------------|----------------|-----------------|-------------|-------------|-------------|---------|-----------------|----------|----------------|----------|---------------|----------------|---------------|--------|-------------|
| Date Feb 16 | Opponent vs Illinois-Chicago | Pos *3b | AB 3 | R 1 | н 1 | RBI 0 | 2B 1 | 3 B 0 | HR 0 | BB 2 | SB 0 | cs 0 | НВР 0 | SAC 0 | SF 0 | GDP 0 | K 1 | PO 0 | A 3 | E 1 | Avg .333 |
| Feb 17 | vs Illinois-Chicago | *3b | 3 | 0 | 0 | 0 | 0 | 0 | 0 | - 1 | 0 | 0 | 0 | 0 | 0 | 0 | 1 | 1 | 2 | 0 | .167 |
| Feb 18 | vs Illinois-Chicago | *3b | 4 | 0 | 0 | 0 | 0 | 0 | 0 | 0 | 0 | 0 | 0 | 0 | 0 | 0 | - 1 | 0 | 5 | 0 | .100 |
| Feb 20 | vs A&M Corpus Christi | *3b | 1 | 1 | 1 | 2 | 1 | 0 | 0 | 4 | 0 | 0 | 0 | 0 | 0 | 0 | 0 | 1 | 3 | 0 | .182 |
| Feb 23 | vs Texas State | *3b | 4 | 0 | 2 | 3 | - 1 | 0 | 0 | 0 | 0 | 0 | 0 | 0 | 0 | 0 | 1 | 0 | 2 | 0 | .267 |
| Feb 24 | vs Washington State | *3b | 4 | 0 | 1 | 0 | 0 | 0 | 0 | 0 | 0 | 0 | 0 | 0 | 0 | 0 | 1 | 0 | 1 | 1 | .263 |
| Feb 25 | vs Kentucky | *3b | 4 | 1 | 3 | 1 | - 1 | 0 | 0 | 0 | 0 | 0 | 0 | 0 | 1 | 0 | 0 | 2 | 3 | - 1 | .348 |
| Mar 01 | TEXAS SOUTHERN | *3b | 4 | 1 | - 1 | 0 | 0 | 0 | 0 | - 1 | 0 | 0 | 0 | 0 | 0 | 0 | 0 | 2 | 2 | 0 | .333 |
| Mar 02 | TEXAS SOUTHERN-1 | *3b | 2 | 1 | 0 | 0 | 0 | 0 | 0 | 2 | 0 | 0 | 0 | 0 | 0 | 0 | 0 | 1 | 0 | 0 | .310 |
| Mar 02 | TEXAS SOUTHERN-2 | *3b | 4 | 0 | 2 | 2 | 0 | 0 | 0 | 0 | 0 | 0 | 0 | 0 | 0 | 0 | 0 | 0 | 3 | 0 | .333 |
| Mar 03 | TEXAS SOUTHERN | *3b | 4 | 1 | 2 | 2 | 0 | 0 | 1 | 0 | 0 | 0 | 0 | 0 | 0 | 0 | 1 | 0 | 2 | 0 | .351 |
| Mar 08 | TCU | *3b | 4 | 0 | 2 | 0 | 1 | 0 | 0 | 0 | 0 | 0 | 0 | 0 | 0 | 0 | 0 | 0 | 4 | 0 | .366 |
| Mar 09 | TČŪ | *3b | 4 | 1 | - 1 | 1 | 0 | 0 | 1 | 0 | 0 | 0 | 0 | 0 | 0 | 0 | 1 | 1 | 3 | 0 | .356 |
| Mar 10 | TCU | *3b | 4 | 1 | - 1 | 1 | 0 | 0 | 0 | 0 | 0 | 0 | 0 | 0 | 0 | 0 | 1 | 2 | 2 | 0 | .347 |
| Totals | | 14qs | 49 | 8 | 17 | 12 | 5 | 0 | 2 | 10 | 0 | 0 | 0 | 0 | 1 | 0 | 8 | 10 | 35 | 3 | .347 |

On base pct. .450 • Slugging pct. .571

| | KANSAS & UCF CAREER STATS | | | | | | | | | | | | | | | | | | | | | | |
|-------|---|---------|-----|----|-----|----|---|----|----|-----|------|----|----|----|----|------|---|---|-------|----|-----|----|------|
| Year | rear avg gp-gs ab r h 2b 3b hr rbi tb slg% bb hbp so gdp ob% sf sh sb-att po a e fld% | | | | | | | | | | | | | | | | | | | | | | |
| 2022* | .261 | 58-52 | 176 | 40 | 46 | 6 | 2 | 7 | 37 | 77 | .438 | 33 | 4 | 27 | 7 | .384 | 3 | 2 | 9-12 | 41 | 98 | 8 | .946 |
| 2023 | .298 | 54-54 | 198 | 42 | 59 | 15 | 1 | 8 | 34 | 100 | .505 | 25 | 7 | 39 | 3 | .392 | 2 | 2 | 2-2 | 29 | 95 | 10 | .925 |
| 2024 | .347 | 14-14 | 49 | 8 | 17 | 5 | 0 | 2 | 12 | 28 | .571 | 10 | 0 | 8 | 0 | .450 | 1 | 0 | 0-0 | 10 | 35 | 3 | .938 |
| TOTAL | .308 | 68-68 | 247 | 50 | 76 | 20 | 1 | 10 | 46 | 128 | .518 | 35 | 7 | 47 | 3 | .404 | 3 | 2 | 2-2 | 39 | 130 | 13 | .929 |
| All* | .288 | 126-120 | 423 | 90 | 122 | 26 | 3 | 17 | 83 | 205 | .485 | 68 | 11 | 74 | 10 | .396 | 6 | 4 | 11-14 | 80 | 228 | 21 | .936 |

^{*} Statistics from prior team/school





COLLIER CRANFORD

INF • R-Sr. • 6-1 • 190 • R/R • Zachary, La. • Zachary HS/LSU Twitter/X: @colliercranford • Instagram: @colliercranford

| | SEASON HIGHS | CAREER HIGHS* |
|--------------|---|---|
| HITS | 4, vs Texas A&M Corpus Christi, 2/20/24 | 4, vs Texas A&M Corpus Christi, 2/20/24 |
| DOUBLES | 1, 2x-last vs TCU, 3/9/24 | 2, at Vanderbilt, 5/21/22 |
| TRIPLES | 1, vs TCU, 3/9/24 | 1, vs TCU, 3/9/24 |
| HOME RUNS | 1, vs Texas A&M Corpus Christi, 2/20/24 | 1, 7x-last vs Texas A&M Corpus Christi, 2/20/24 |
| RBI | 3, vs Texas A&M Corpus Christi, 2/20/24 | 3, 4x-last vs Texas A&M Corpus Christi, 2/20/24 |
| RUNS | 2, 2x-last vs TCU, 3/9/24 | 3, 2x-last at Vanderbilt, 5/21/22 |
| WALKS | 1, 3x-last vs TCU, 3/8/24 | 2, 4x-last vs. Texas, 5/5/23 |
| STOLEN BASES | 1, vs Texas Southern, 3/1/24 | 1, 5x-last vs Texas Southern, 3/1/24 |
| | | *at LSU and Kansas |

NOTES

- Tied for the most multi-hit games on the team (6)
- Four consecutive multi-hit games (2/20-2/25/24)
- Career high-four hits vs. TAMUCC 2/20/24; 4-for-5, HR, 3 RBI, 2 R
- Starting shortstop on Opening Day
- Made his first career appearance in left field 2/17/24
- Appeared in 50 games (49 starts; 45 starts at SS, 4 at DH) in 2023
- Hit safely in 10 of his final 12 games in 2023; hit .311 and slugged .489 with 2 2B, 2 HR, 9 RBI, 6 R
- Started the 2023 season by reaching base in 14 consecutive games and recording a hit in the first 6 games
- 11 multi-hit games; eight multi-RBI games in 2023
- His two triples were tied for the most on the team
- First career home run vs. Oakland 2/26/23
- Starting shortstop on Opening Day in 2023
- Spent three seasons in the LSU program
- Transferred to Kansas with two years of eligibility remaining
- 2022 SEC Academic Honor Roll
- Started 12 of LSU's final 16 games at third base in 2022
- All 12 starts came at second base in 2021
- All 11 starts came at shortstop in 2020
- Did not commit an error in 40 chances in 2020
- All-District and All-Metro First Team in 2018
- Helped lead Zachary to District 4 5A Champions all four years of high school
- Ranked as the No. 1 shortstop and No. 7 overall prospect in the state of Louisiana by Prep Baseball Report in 2019
- Batted .394 with 13 doubles, five triples, five homers,
 32 runs scored and 18 stolen bases in 2018 as a junior
- Teammates with Luke Leto at LSU in 2022

GAME-BY-GAME

| #7 | Cranford | Collier. | · 14 games | (ΔII | namae) |
|----|----------|----------|------------|------|--------|
| | | | | | |

| Date Feb 16 | Opponent vs Illinois-Chicago | Pos *SS | AB | R 1 | H 1 | RBI | 2B ∩ | 3B ∩ | HR ∩ | BB | SB ∩ | cs 0 | HBP 1 | SAC | SF 0 | GDP 0 | K ∩ | P0 | A 2 | E | Avg .250 |
|----------------|---------------------------------|------------|----|--------|--------|-----|---------|---------|---------|----|---------|---------|----------|-----|---------|----------|---------------|----|-----|---|-------------|
| Feb 17 | vs Illinois-Chicago | *2b/of | 3 | 1 | 1 | Ŏ | ŏ | ŏ | ŏ | 1 | ŏ | Ŏ | Ó | ŏ | Ŏ | ŏ | 1 | 2 | 2 | ŏ | .286 |
| Feb 18 | vs Illinois-Chicago | *ss | 4 | 0 | 0 | 0 | 0 | 0 | 0 | 0 | 0 | 0 | 0 | 0 | 0 | 0 | - 1 | 1 | 3 | 0 | .182 |
| Feb 20 | vs A&M Corpus Christi | *ss/2b | 5 | 2 | 4 | 3 | 0 | 0 | 1 | 0 | 0 | 0 | 0 | 0 | 0 | 0 | 1 | 4 | 0 | 1 | .375 |
| Feb 23 | vs Texas State | *2b | 3 | 1 | 2 | 1 | 1 | 0 | 0 | 0 | 0 | 0 | 1 | 0 | 0 | 0 | - 1 | 1 | 0 | 0 | .421 |
| Feb 24 | vs Washington State | *ss | 4 | 1 | 2 | 0 | 0 | 0 | 0 | 0 | 0 | 0 | 0 | 0 | 0 | 0 | 0 | 3 | 3 | 0 | .435 |
| Feb 25 | vs Kentucky | *ss | 5 | 0 | 2 | 0 | 0 | 0 | 0 | 0 | 0 | 0 | 0 | 0 | 0 | 0 | 1 | 1 | 1 | 0 | .429 |
| Mar 01 | TEXAS SOUTHERN | *ss | 4 | 0 | 1 | 2 | 0 | 0 | 0 | 1 | 1 | 0 | 0 | 0 | 1 | 0 | 0 | 1 | 3 | 1 | .406 |
| Mar 02 | TEXAS SOUTHERN-1 | *2b | 4 | 0 | 0 | 0 | 0 | 0 | 0 | 0 | 0 | 0 | 0 | 0 | 0 | 0 | 0 | 1 | 1 | 0 | .361 |
| Mar 02 | TEXAS SOUTHERN-2 | *ss | 5 | 0 | 0 | 0 | 0 | 0 | 0 | 0 | 0 | 0 | 0 | 0 | 0 | 1 | 1 | 0 | 6 | 1 | .317 |
| Mar 03 | TEXAS SOUTHERN | *2b | 3 | 1 | 0 | 0 | 0 | 0 | 0 | 0 | 0 | 0 | - 1 | 0 | 0 | 0 | - 1 | 2 | 6 | 0 | .295 |
| Mar 08 | TCU | *2b | 3 | 1 | 0 | 0 | 0 | 0 | 0 | 1 | 0 | 0 | 0 | 0 | 0 | 0 | 1 | 2 | 3 | 0 | .277 |
| Mar 09 | TCU | *2b | 4 | 2 | 2 | 0 | - 1 | 1 | 0 | 0 | 0 | 0 | 0 | 0 | 0 | 0 | - 1 | 0 | 4 | 0 | .294 |
| Mar 10 | TCU | *2b | 4 | 0 | 2 | 2 | 0 | 0 | 0 | 0 | 0 | 0 | 0 | 0 | 0 | 0 | 0 | 1 | 5 | 0 | .309 |
| Totals | | 14gs | 55 | 10 | 17 | 8 | 2 | 1 | 1 | 3 | 1 | 0 | 3 | 0 | 1 | 1 | 9 | 21 | 39 | 3 | .309 |

On base pct. .371 • Slugging pct. .436

| | | | | | | KA | NSA | S & | LSU | CAF | REER | STA | TS | | | | | | | | | | |
|-------|------|--------|-----|----|----|----|-----|------------|-----|-----|------|-----|-----|----|-----|------|----|----|--------|-----|-----|----|-------|
| Year | avg | gp-gs | ab | r | h | 2b | 3b | hr | rbi | tb | slg% | bb | hbp | so | gdp | ob% | sf | sh | sb-att | ро | а | е | fld% |
| 2020* | .286 | 15-11 | 28 | 5 | 8 | 2 | 0 | 0 | 6 | 10 | .357 | 2 | 3 | 7 | 1 | .394 | 0 | 5 | 0-1 | 13 | 27 | 0 | 1.000 |
| 2021* | .106 | 31-12 | 47 | 7 | 5 | 1 | 0 | 0 | 4 | 6 | .128 | 4 | 1 | 17 | 1 | .192 | 0 | 3 | 0-0 | 21 | 59 | 3 | .964 |
| 2022* | .133 | 31-13 | 45 | 15 | 6 | 2 | 1 | 0 | 6 | 10 | .222 | 7 | 6 | 16 | 0 | .328 | 0 | 2 | 0-0 | 10 | 29 | 5 | .886 |
| 2023 | .251 | 50-49 | 187 | 31 | 47 | 10 | 2 | 6 | 28 | 79 | .422 | 13 | 5 | 34 | 4 | .316 | 1 | 0 | 4-5 | 87 | 103 | 7 | .964 |
| 2024 | .309 | 14-14 | 55 | 10 | 17 | 2 | 1 | 1 | 8 | 24 | .436 | 3 | 3 | 9 | 1 | .371 | 1 | 0 | 1-1 | 21 | 39 | 3 | .952 |
| TOTAL | .264 | 64-63 | 242 | 41 | 64 | 12 | 3 | 7 | 36 | 103 | .426 | 16 | 8 | 43 | 5 | .328 | 2 | 0 | 5-6 | 108 | 142 | 10 | .962 |
| All* | .229 | 141-99 | 362 | 68 | 83 | 17 | 4 | 7 | 52 | 129 | .356 | 29 | 18 | 83 | 7 | .316 | 2 | 10 | 5-7 | 152 | 257 | 18 | .958 |

^{*} Statistics from prior team/school





CHASE DIGGINS

INF • Jr. • 6-0 • 180 • R/R • Perth, Australia • Doshisha International School, Kyoto/Odessa College Twitter/X: @ChaseDiggins6 • Instagram: @chasediggins_

| | SEASON HIGHS | CAREER HIGHS |
|--------------|--------------------------------------|--------------------------------------|
| HITS | 2, vs Texas Southern, 3/3/24 | 2, vs Texas Southern, 3/3/24 |
| DOUBLES | 1, 3x-last vs Texas Southern, 3/3/24 | 1, 3x-last vs Texas Southern, 3/3/24 |
| TRIPLES | | |
| HOME RUNS | 1, 2x-last vs TCU, 3/8/24 | 1, 2x-last vs TCU, 3/8/24 |
| RBI | 2, 3x-last vs TCU, 3/8/24 | 2, 3x-last vs TCU, 3/8/24 |
| RUNS | 2, 3x-last vs TCU, 3/8/24 | 2, 3x-last vs TCU, 3/8/24 |
| WALKS | 1, vs TCU, 3/8/24 | 1, vs TCU, 3/8/24 |
| STOLEN BASES | | |

NOTES

- Go-ahead 2-run HR vs. #3 TCU 3/8/24
- Hit his first home run as a Jayhawk vs. Texas Southern 3/3/24
- Hit safely in four of his five appearances
- Transferred to Kansas with two years of eligibility remaining
- Spent two years in the Odessa program
- All-WJCAC First Team in 2022 and 2023
- JBB Division I NJCAA All-American Honorable Mention in 2022
- Career: .418/.502/.653 (153-for-366), 32 2B, 12 3B, 10 HR, 99 RBI, 129 R, 47 BB, 39 SB in 99 games
- Walked more times (47) than he struck out (37) in his two years at Odessa
- 2023: .434/.544/.669 (63-for-145), 14 2B, 4 3B, 4 HR, 34 RBI, 54 R, 20 SB in 43 games
- Led the team in stolen bases (20) and was second on the team in batting average (.434), on-base percentage (.544), slugging percentage (.669)
- 2022: .407/.472/.643 (90-for-221), with 18 2B, 8 3B, 6 HR, 65 RBI, 75 R, 23 BB and 19 SB in 56 games
- Tallied 29 multi-hit games and 17 multi-RBI games
- Led the team in hits (90) and triples (8)
- Lived in Australia until he was 15 before moving to Japan to play high school baseball for three years

GAME-BY-GAME


#8 Diggins, Chase - 8 games (All games)

| Date | Opponent | Pos | AB | R | Н | RBI | 2B | 3B | HR | BB | SB | CS | HBP | SAC | SF | GDP | K | PO | Α | Е | Ava |
|--------|-----------------------|-------|----|---|---|-----|----|----|----|-----|----|----|-----|-----|----|-----|---|----|----|-----|------|
| Feb 17 | vs Illinois-Chicago | *ss | 4 | 0 | 1 | 2 | 1 | 0 | 0 | 0 | 0 | 0 | 0 | 0 | 0 | 0 | 1 | 1 | 0 | 2 | .250 |
| Feb 20 | vs A&M Corpus Christi | ph/ss | 3 | 1 | 1 | 0 | 0 | 0 | 0 | 0 | 0 | 0 | 0 | 0 | 0 | 1 | 1 | 0 | 1 | 1 | .286 |
| Feb 23 | vs Texas State | *ss | 4 | 0 | 0 | 0 | 0 | 0 | 0 | 0 | 0 | 0 | 0 | 0 | 0 | 0 | 2 | 0 | 2 | - 1 | .182 |
| Mar 02 | TEXAS SOUTHERN-1 | *ss | 2 | 2 | 1 | 0 | 1 | 0 | 0 | 0 | 0 | 0 | 1 | 0 | 0 | 0 | 0 | 1 | 2 | 0 | .231 |
| Mar 03 | TEXAS SOUTHERN | *ss | 4 | 2 | 2 | 2 | 1 | 0 | 1 | 0 | 0 | 0 | 0 | 0 | 0 | 0 | 1 | 1 | 2 | 0 | .294 |
| Mar 08 | TCU | *ss | 2 | 2 | 1 | 2 | 0 | 0 | 1 | - 1 | 0 | 0 | 0 | 0 | 0 | 0 | 1 | 1 | 0 | 0 | .316 |
| Mar 09 | TCU | *ss | 3 | 0 | 0 | 0 | 0 | 0 | 0 | 0 | 0 | 0 | 1 | 0 | 0 | 0 | 0 | 1 | 4 | 0 | .273 |
| Mar 10 | TCU | *ss | 4 | 0 | 0 | 0 | 0 | 0 | 0 | 0 | 0 | 0 | 0 | 0 | 0 | 1 | 1 | 2 | 2 | 0 | .231 |
| Totals | | 7as | 26 | 7 | 6 | 6 | 3 | 0 | 2 | 1 | 0 | 0 | 2 | 0 | 0 | 2 | 7 | 7 | 13 | 4 | 231 |

On base pct. .310 • Slugging pct. .577

| | | | | | | | KAN | ASA! | S CA | REE | R STA | TS | | | | | | | | | | | |
|-------|------|-------|----|---|---|----|-----|------|------|-----|-------|----|-----|----|-----|------|----|----|--------|----|----|---|------|
| Year | avg | gp-gs | ab | r | h | 2b | 3b | hr | rbi | tb | slg% | bb | hbp | so | gdp | ob% | sf | sh | sb-att | ро | а | е | fld% |
| 2024 | .231 | 8-7 | 26 | 7 | 6 | 3 | 0 | 2 | 6 | 15 | .577 | 1 | 2 | 7 | 2 | .310 | 0 | 0 | 0-0 | 7 | 13 | 4 | .833 |
| TOTAL | .231 | 8-7 | 26 | 7 | 6 | 3 | 0 | 2 | 6 | 15 | .577 | 1 | 2 | 7 | 2 | .310 | 0 | 0 | 0-0 | 7 | 13 | 4 | .833 |





LUKE LETO

INF • Jr. • 6-3 • 215 • L/R • Portage, Mich. • Portage Central HS/LSU Twitter/X: @LetoLuke • Instagram: @lukeleto9

| | SEASON HIGHS | CAREER HIGHS |
|--------------|------------------------------|---|
| HITS | 2, vs Texas Southern, 3/1/24 | 3, vs. Texas Southern, 4/12/23 |
| DOUBLES | 1, vs Texas Southern, 3/2/24 | 1, 5x-last vs Texas Southern, 3/2/24 |
| TRIPLES | | |
| HOME RUNS | 1, vs Texas Southern, 3/1/24 | 1, 5x-last vs Texas Southern, 3/1/24 |
| RBI | 3, vs Texas Southern, 3/1/24 | 3, 2x-last vs Texas Southern, 3/1/24 |
| RUNS | 3, vs Texas Southern, 3/1/24 | 3, vs Texas Southern, 3/1/24 |
| WALKS | 2, vs Texas Southern, 3/1/24 | 2, 3x-last vs Texas Southern, 3/1/24 |
| STOLEN BASES | 1, vs Texas Southern, 3/1/24 | 1, 2x-last 3, vs Texas Southern, 3/1/24 |

NOTES

- Tied his career high of 3 RBI vs. Texas Southern 3/1/24
- Appeared in 41 games (38 starts; 35 in RF, 2 at DH, 1 in CF) in 2023
- Four home runs in his final 10 games of 2023
- Career-high three hits and first career stolen base vs. Texas Southern 4/12/23
- Career-high three RBI vs. Missouri State 4/4/23; game-tying 2-run double in the 7th
- Had at least 1 RBI in five straight games 2/24-3/3/23
- HR in back-to-back games vs. Oakland 2/26-2/27/23
- 6-game hitting streak from 2/24-3/4/23
- Starting right fielder on Opening Day in 2023
- Transferred to Kansas with three years of eligibility remaining
- Spent one season in the LSU program
- Started at first base on 4/26/22 at New Orleans and drove in one run
- Attended Portage Central High School in Portage, Michigan
- Winner of the Michigan "Mr. Baseball" award in 2021
- Played in 84 career games at Portage Central High School
- Hit .491 with 35 RBI, 55 hits, 73 runs and 34 stolen bases as a senior in 2021
- Helped his team win a conference and regional championship
- Went 3-for-4 and pitched 1.2 innings in the state championship game
- No. 2 shortstop and No. 2 overall prospect in the state of Michigan by Prep Baseball Report in 2021
- Member of the USA Baseball 2019 17U National Team Development Program where he walked a team-high 11 times and finished third on the squad with 13 runs
- Teammates with Collier Cranford at LSU in 2022 and with Gavin Brasosky at Portage Central High School

GAME-BY-GAME

#9 Leto, Luke - 5 games (All games)

| Date | Opponent | Pos | AB | R | Н | RBI | 2B | 3B | HR | ВВ | SB | CS | HBP | SAC | SF | GDP | K | PO | Α | Ε | Avg |
|--------|------------------|-----|----|---|---|-----|-----|----|----|----|----|----|-----|-----|----|-----|---|----|---|---|------|
| Feb 25 | vs Kentuckv | 1b | 1 | 0 | 0 | 0 | 0 | 0 | 0 | 0 | 0 | 0 | 0 | 0 | 0 | 0 | 1 | 2 | 0 | 0 | .00Ŏ |
| Mar 01 | TEXAS SOUTHERN | *1b | 3 | 3 | 2 | 3 | 0 | 0 | 1 | 2 | 1 | 0 | 0 | 0 | 0 | 0 | 1 | 10 | 0 | 1 | .500 |
| Mar 02 | TEXAS SOUTHERN-2 | *1b | 4 | 1 | 1 | 2 | - 1 | 0 | 0 | 0 | 0 | 0 | 0 | 0 | 0 | 0 | 1 | 13 | 0 | 0 | .375 |
| Mar 03 | TEXAS SOUTHERN | of | 0 | 0 | 0 | 0 | 0 | 0 | 0 | 0 | 0 | 0 | 0 | 0 | 0 | 0 | 0 | 0 | 0 | 0 | .375 |
| Mar 10 | TCU | ph | 1 | 0 | 0 | Ó | 0 | 0 | 0 | 0 | 0 | 0 | 0 | 0 | 0 | 0 | 1 | 0 | 0 | 0 | .333 |
| Totals | | 2gs | 9 | 4 | 3 | 5 | 1 | 0 | 1 | 2 | 1 | 0 | 0 | 0 | 0 | 0 | 4 | 25 | 0 | 1 | .333 |

On base pct. .455 • Slugging pct. .778

| | | | | | | KA | NSA | S & | LSU | CAF | REER | STA | TS | | | | | | | | | | |
|-------|------|-------|-----|----|----|----|-----|------------|-----|-----|------|-----|-----|----|-----|------|----|----|--------|-----|---|---|-------|
| Year | avg | gp-gs | ab | r | h | 2b | 3b | hr | rbi | tb | slg% | bb | hbp | so | gdp | ob% | sf | sh | sb-att | ро | а | е | fld% |
| 2022* | .100 | 13-1 | 10 | 2 | 1 | 0 | 0 | 0 | 1 | 1 | .100 | 2 | 1 | 2 | 0 | .308 | 0 | 0 | 0-0 | 14 | 2 | 0 | 1.000 |
| 2023 | .233 | 41-38 | 133 | 24 | 31 | 4 | 0 | 8 | 22 | 59 | .444 | 16 | 2 | 54 | 0 | .320 | 2 | 0 | 1-1 | 63 | 2 | 3 | .956 |
| 2024 | .333 | 5-2 | 9 | 4 | 3 | 1 | 0 | 1 | 5 | 7 | .778 | 2 | 0 | 4 | 0 | .455 | 0 | 0 | 1-1 | 25 | 0 | 1 | .962 |
| TOTAL | .239 | 46-40 | 142 | 28 | 34 | 5 | 0 | 9 | 27 | 66 | .465 | 18 | 2 | 58 | 0 | .329 | 2 | 0 | 2-2 | 88 | 2 | 4 | .957 |
| All* | .230 | 59-41 | 152 | 30 | 35 | 5 | 0 | 9 | 28 | 67 | .441 | 20 | 3 | 60 | 0 | .328 | 2 | 0 | 2-2 | 102 | 4 | 4 | .964 |

^{*} Statistics from prior team/school



JANSON REEDER

OF • Sr. • 6-1 • 215 • L/R • Edmond, Okla. • Edmond North HS/Cowley Community College Instagram: @jreeder7

| | SEASON HIGHS | CAREER HIGHS |
|------------------|--------------------------------------|--------------------------------------|
| HITS | 3, vs Texas Southern, 3/2/24 | 3, 4x-last vs Texas Southern, 3/2/24 |
| DOUBLES | 1, 3x-last vs Texas Southern, 3/2/24 | 2, 2x-last at Oklahoma, 4/28/23 |
| TRIPLES | | 1, 2x-last vs. Air Force, 4/19/23 |
| HOME RUNS | 1, vs TCU, 3/9/24 | 1, 13x-last vs TCU, 3/9/24 |
| RBI | 4, vs Texas Southern, 3/2/24 | 4, 3x-last vs Texas Southern, 3/2/24 |
| RUNS | 2, vs Texas Southern, 3/2/24 | 3, 2x-last vs. Air Force, 4/18/23 |
| WALKS | 1, 5x-last vs TCU, 3/10/24 | 2, 5x-last vs. Texas, 5/7/23 |
| STOLEN BASES | 3 1, Texas Southern, 3/2/24 | 2, vs. Air Force, 4/19/23 |

NOTES

- Hit his first HR of the season vs. #3 TCU 3/9/24; went back-to-back with Michael Brooks in the 6th inning
- Matched his career highs of 3 hits and 4 RBI vs. Texas Southern
- Started at DH on Opening Day
- ABCA/Rawlings All-Central Region Second Team
 All-Big 12 First Team designated hitter in 2023
- Appeared in 54 games (52 starts; 48 at DH, 4 in RF) in 2023
- Go-ahead grand slam vs. Texas in Big 12 Championship 5/24/23
- Hit .351/.413/.596 (20-for-57), 5 2B, 3 HR, 13 RBI, 10 R, 3 BB in final 16 games of 2023; raised his batting average from .246 to .276
- Hit safely in 16 of 23 conference games; RBI in 12 of those games
- Led the team in slugging percentage (.558) and hit by pitches (10), tied for the most doubles (16) and triples (2), second in home runs (12), total bases (111) and OPS (.929), third in RBI (45) and stolen bases (6) and tied for third in runs (36) in 2023
- Homered in back-to-back games for the first time in his career at West Virginia 4/8-4/9/23
- 16 multi-hit games; 12 multi-RBI games in 2023
- Started at DH on Opening Day in 2023
- · No. 36 Impact JUCO Transfer by D1Baseball · Spent three years in the Cowley program
- · Transferred to Kansas with two years of eligibility remaining
- Named a Second Team NJCAA Division I Baseball All-American in 2021
- · All-Jayhawk Conference First Team in 2021 and 2022
- · All-Region First Team in 2021
- · All-Region Second Team in 2022
- · Career: .387/.485/.621 (192-for-496), 40 2B, 5 3B, 22 HR, 160 RBI, 165 R, 81 BB, 19 SB in 136 games
- · Walked more times (81) than he struck out (67) in his three years at Cowley
- 2022: .391/.495/.601 (91-for-233), 23 2B, 1 3B, 8 HR, 69 RBI, 73 R, 7 SB in 64 games
- · Helped lead Cowley to a conference championship, Region VI championship and a runner up finish in the JUCO World Series in
- Second on the team in hits (91), runs (73), doubles (23), total bases (140), batting average (.391) and slugging percentage (.601)
- Attended Wichita State in the fall of 2021 before deciding to return to Cowley for his sophomore season in 2022
- 2021: .415/.492/.682 (90-for-217), 16 2B, 3 3B, 12 HR, 80 RBI, 80 R, 10 SB in 56 games
- Tied for third nationally with 80 RBI in 2021
- Led Cowley in home runs (12) and hits (90), while tying for the highest batting average on the team (.415)
- Helped Cowley capture conference and region titles as well as place fifth at the JUCO World Series in 2021
- 2020: .239/.397/.435 (11-for-46), 1 2B, 1 3B, 2 HR, 11 RBI, 12 R, 5 BB, 2 SB in 16 games

GAME-BY-GAME

#10 Reeder, Janson - 14 games (All games)

| Date Feb 16 | Opponent vs Illinois-Chicago | Pos *dh | AB 5 | R 0 | H 1 | RBI 1 | 2B () | 3B () | HR () | BB 1 | SB | cs 0 | HBP () | SAC | SF () | GDP () | K 3 | PO | A 0 | E 0 | Avg .200 |
|----------------|---------------------------------|------------|---------|---------------|--------|----------|----------|----------|----------|---------|----|---------|-----------|-----|----------|-----------|---------------|-----------|---------------|--------|-------------|
| Feb 17 | vs Illinois-Chicago | *dh | 5 | ĭ | 1 | Ó | Ŏ | Ŏ | Ŏ | Ó | Ŏ | Ŏ | Ŏ | Ŏ | Ŏ | Ŏ | Ŏ | Ŏ | Ŏ | Ŏ | .200 |
| Feb 18 | vs Illinois-Chicago | *dh | 4 | 0 | 0 | 0 | 0 | 0 | 0 | 0 | 0 | 0 | 0 | 0 | 0 | 0 | - 1 | 0 | 0 | 0 | .143 |
| Feb 20 | vs A&M Corpus Christi | *dh | 4 | 1 | 1 | 0 | 0 | 0 | 0 | 1 | 0 | 0 | 0 | 0 | 0 | 0 | 1 | 0 | 0 | 0 | .167 |
| Feb 23 | vs Texas State | *dh | 4 | 1 | 1 | 0 | 1 | 0 | 0 | 0 | 0 | 0 | - 1 | 0 | 0 | 0 | 3 | 0 | 0 | 0 | .182 |
| Feb 24 | vs Washington State | *dh | 4 | 0 | 0 | 0 | 0 | 0 | 0 | 0 | 0 | 0 | 0 | 0 | 0 | 1 | 1 | 0 | 0 | 0 | .154 |
| Feb 25 | vs Kentucky | *dh | 4 | 1 | 1 | 0 | 0 | 0 | 0 | 1 | 0 | 0 | 0 | 0 | 0 | 0 | 2 | 0 | 0 | 0 | .167 |
| Mar 01 | TEXAS SOUTHERN | *dh | 4 | 1 | 1 | 2 | 1 | 0 | 0 | - 1 | 0 | 0 | 0 | 0 | 0 | 0 | 2 | 0 | 0 | 0 | .176 |
| Mar 02 | TEXAS SOUTHERN-1 | ph/dh | 1 | 0 | 1 | 3 | 1 | 0 | 0 | 0 | 0 | 0 | 0 | 0 | 0 | 0 | 0 | 0 | 0 | 0 | .200 |
| Mar 02 | TEXAS SOUTHERN-2 | *dh | 5 | 2 | 3 | 4 | 0 | 0 | 0 | 0 | 1 | 0 | 0 | 0 | 0 | 0 | 0 | 0 | 0 | 0 | .250 |
| Mar 03 | TEXAS SOUTHERN | *dh | 3 | 0 | 0 | 1 | 0 | 0 | 0 | 0 | 0 | 0 | 0 | 0 | 1 | 0 | - 1 | 0 | 0 | 0 | .233 |
| Mar 08 | TCU | *dh | 4 | 0 | 0 | 0 | 0 | 0 | 0 | 0 | 0 | 0 | 0 | 0 | 0 | 0 | 1 | 0 | 0 | 0 | .213 |
| Mar 09 | TCU | *dh | 4 | 1 | 1 | 1 | 0 | 0 | - 1 | 0 | 0 | 0 | 0 | 0 | 0 | 0 | 0 | 0 | 0 | 0 | .216 |
| Mar 10 | TCU | *dh | 2 | 1 | 0 | 0 | 0 | 0 | 0 | 1 | 0 | 0 | 1 | 0 | 0 | 1 | 1 | 0 | 0 | 0 | .208 |
| Totals | | 13gs | 53 | 9 | 11 | 12 | 3 | 0 | 1 | 5 | 1 | 0 | 2 | 0 | 1 | 2 | 16 | 0 | 0 | 0 | .208 |

On base pct. .295 • Slugging pct. .321

| | | | | | | | KAI | NSA: | S CA | REE | R STA | TS | | | | | | | | | | | |
|-------|------|-------|-----|----|----|----|-----|------|------|-----|-------|----|-----|----|-----|------|----|----|--------|----|---|---|-------|
| Year | avg | gp-gs | ab | r | h | 2b | 3b | hr | rbi | tb | slg% | bb | hbp | so | gdp | ob% | sf | sh | sb-att | ро | а | е | fld% |
| 2023 | .276 | 54-52 | 199 | 36 | 55 | 16 | 2 | 12 | 45 | 111 | .558 | 21 | 10 | 51 | 0 | .371 | 2 | 0 | 6-7 | 8 | 1 | 0 | 1.000 |
| 2024 | .208 | 14-13 | 53 | 9 | 11 | 3 | 0 | 1 | 12 | 17 | .321 | 5 | 2 | 16 | 2 | .295 | 1 | 0 | 1-1 | 0 | 0 | 0 | .000 |
| TOTAL | .262 | 68-65 | 252 | 45 | 66 | 19 | 2 | 13 | 57 | 128 | .508 | 26 | 12 | 67 | 2 | .355 | 3 | 0 | 7-8 | 8 | 1 | 0 | 1.000 |





COOPER MOORE

RHP • Fr. • 5-11 • 175 • R/R • Bixby, Okla. • Bixby HS Twitter/X: @coopermoore04 • Instagram: @coopermoore04

SEASON HIGHS INNINGS PITCHED 2.0, vs Illinois-Chicago, 2/18/24 STRIKEOUTS 2, vs Texas State, 2/23/24 2, vs Texas State, 2/23/24

WALKS ALLOWED

EARNED RUNS 2, vs TCU, 3/10/24

BATTERS FACED 6, vs Illinois-Chicago, 2/18/24

CAREER HIGHS 2.0, vs Illinois-Chicago, 2/18/24

2, vs TCU, 3/10/24

6, vs Illinois-Chicago, 2/18/24

NOTES

- His first career appearance was scoreless vs. Illinois-Chicago 2/16/24
- Played four years of baseball at Bixby High School
- Ranked the No. 1 catcher in the state of Oklahoma, and the No. 10 overall prospect in the state according to Prep Baseball Report
- No. 37 ranked catcher nationally by Prep Baseball Report
- Helped Bixby become Regional Champions in 2021 and 2022
- Made state two years in a row (2021 and 2022)
- Part of the 50-hit club which is 50 hits in a single season and only 11 players have ever done it at Bixby
- Played one year of football and one year of golf in addition to baseball at Bixby High School

GAME-BY-GAME

#11 Moore, Cooper - 6 appearances (All games)

| Date | Opponent | GS | IP | н | ĸ | EK | BB | 50 | ZB | 3B | HK | WP | RV | HBP | IBB | Score | W-L | 50 | EKA | NP | |
|--------|---------------------|----|-----|---|---|----|----|----|----|----|----|----|----|-----|-----|-------|-----|----|------|----|--|
| Feb 16 | vs Illinois-Chicago | | 0.2 | 0 | 0 | 0 | 0 | 0 | 0 | 0 | 0 | 0 | 0 | 0 | 0 | 9-11 | 0-0 | 0 | 0.00 | 7 | |
| Feb 18 | vs Illinois-Chicago | | 2.0 | 2 | 1 | 1 | 0 | 0 | 0 | 0 | 1 | 0 | 0 | 0 | 0 | 8-2 | 0-0 | 0 | 3.38 | 18 | |
| Feb 23 | vs Texas State | | 0.2 | 3 | 1 | 1 | 0 | 2 | 1 | 0 | 1 | 0 | 0 | 0 | 0 | 7-4 | 0-0 | 0 | 5.40 | 21 | |
| Mar 02 | TEXAS SOUTHERN-2 | | 1.0 | 0 | 0 | 0 | 0 | 1 | 0 | 0 | 0 | 0 | 0 | - 1 | 0 | 10-3 | 0-0 | 0 | 4.15 | 13 | |
| Mar 09 | TCU | | 1.0 | 1 | 1 | 1 | 0 | 0 | 0 | 0 | 1 | 0 | 0 | 0 | 0 | 8-4 | 0-0 | 0 | 5.06 | 13 | |
| Mar 10 | TCU | | 0.1 | 1 | 2 | 2 | 1 | 0 | 0 | 0 | 0 | 0 | 0 | 1 | 0 | 4-13 | 0-1 | 0 | 7.94 | 16 | |
| Totals | | 0 | 5.2 | 7 | 5 | 5 | 1 | 3 | 1 | 0 | 3 | 0 | 0 | 2 | 0 | 46-37 | 0-1 | 0 | 7.94 | - | |
| | | | | | | | | | | | | | | | | | | | | | |

| | | | | | | | KAN | SAS C | ARE | ER S | TAT | 'S | | | | | | | | | | | |
|-------|------|-----|-----|----|----|-----|-----|-------|-----|------|-----|----|----|----|----|----|----|------|----|-----|----|-----|-----|
| Year | era | w-l | арр | gs | cg | sho | sv | ip | h | r | er | bb | so | 2b | 3b | hr | bf | bavg | wp | hbp | bk | sfa | sha |
| 2024 | 7.94 | 0-1 | 6 | 0 | 0 | 0/0 | 0 | 5.2 | 7 | 5 | 5 | 1 | 3 | 1 | 0 | 3 | 24 | .333 | 0 | 2 | 0 | 0 | 0 |
| TOTAL | 7.94 | 0-1 | 6 | 0 | 0 | 0/0 | 0 | 5.2 | 7 | 5 | 5 | 1 | 3 | 1 | 0 | 3 | 24 | .333 | 0 | 2 | 0 | 0 | 0 |



DOMINIC VOEGELE

RHP • Fr. • 6-2 • 180 • R/R • Columbia, III. • Columbia HS
Twitter/X: @VoegeleDominic • Instagram: @voegele_dominic

SEASON HIGHS
INNINGS PITCHED 6, vs Washington State, 2/24/24
STRIKEOUTS 7, vs Texas Southern, 3/2/24
WALKS ALLOWED 3, 2x-last vs TCU, 3/9/24
EARNED RUNS 2, vs TCU, 3/9/24
BATTERS FACED 24, vs TCU, 3/9/24
CAREER HIGHS
6, vs Washington State, 2/24/24
7, vs Texas Southern, 3/2/24
3, 2x-last vs TCU, 3/9/24
2, vs TCU, 3/9/24
24, vs TCU, 3/9/24

NOTES

- Sixth most innings pitched in the Big 12 (20.0)
- 7th in the Big 12 in ERA (2.25); allowed only two earned runs or less in all four starts
- W, 5.0 IP, 3 H, 2 R, 3 BB, 5 SO vs. #3 TCU 3/9/24
- Earned his first career win vs. Texas Southern 3/2/24 (W, 5.2 IP, 1 H, 1 R, 3 BB, 7 SO)
- Tossed six innings of one-run baseball vs. Washington State 2/24/24 (6.0 IP, 6 H, 1 R, 1 BB, 4 SO)
- Made his first career start vs. Illinois-Chicago 2/17/24
- Drafted in the 20th round of the 2023 MLB Draft by the Arizona Diamondbacks
- Played three years of baseball at Columbia High School
- Ranked the No. 5 pitcher in the state of Illinois, and the No. 9 overall prospect in the state according to Prep Baseball Report
- Named Post-Dispatch All-Metro Player of the Year in 2023
- All-State selection in 2022 and 2023
- All-Conference in 2021, 2022 and 2023
- Helped Columbia finish second in Class 2A in 2023 and third in 2022
- Helped Columbia become Cahokia Conference Champions in 2022
- Finished his senior season with a record of 10-0 and a 1.04 ERA in 67.1 innings pitched, which included 111 strikeouts, five complete games, three shutouts, a 0.86 WHIP and a .176 batting average against in 11 starts
- Hit .488 with 20 doubles, 12 home runs, 51 RBIs, 57 runs, 23 stolen bases and a .961 slugging percentage as a senior
- Also played four years of football and three years of basketball
- All-Conference in football all four years

GAME-BY-GAME

#12 Voegele, Dominic - 4 appearances (All games)

| ate eb 17 | Opponent vs Illinois-Chicago | GŞ * | 1 P 3.1 | н 5 | R 3 | ER 1 | BB 2 | so 3 | 2B 0 | 3B 0 | HR 0 | WP | BK H | BP 1 | 1 BB | Score 6-13 | W-L 0-0 | Sv 0 | ERA 2.70 | NP 71 |
|--------------|---------------------------------|---------|-------------------|--------|---------------|---------|-------------|----------------|----------------|---------|---------|-----------|-------------|---------|-------------|---------------|-------------------|----------------|-----------------|-----------------|
| | vs Washington State | * | 6.0 | 6 | 1 | 1 | 1 | 4 | 0 | 0 | 1 | 0 | 0 | 0 | 0 | 4-5 | 0-0 | 0 | 1.93 | 80 |
| Mar 02 | TEXAS SOUTHERN-1 | * | 5.2 | 1 | 1 | 1 | 3 | 7 | 1 | 0 | 0 | 0 | 0 | 0 | 0 | 9-1 | 1-0 | 0 | 1.80 | 76 |
| Mar 09 | TCU | * | 5.0 | 3 | 2 | 2 | 3 | 5 | 0 | 0 | 1 | 0 | 0 | 2 | 0 | 8-4 | 2-0 | 0 | 2.25 | 98 |
| Totals | | 4 | 20.0 | 15 | 7 | 5 | 9 | 19 | 1 | 0 | 2 | 1 | 0 | 3 | 0 | 27-23 | 2-0 | 0 | 2.25 | _ |

| | | | | | | | KAN | ISAS C | ARE | ER S | TAT | 'S | | | | | | | | | | | |
|-------|------|-----|-----|----|----|-----|-----|--------|-----|------|-----|----|----|----|----|----|----|------|----|-----|----|-----|-----|
| Year | era | w-l | арр | gs | cg | sho | sv | ip | h | r | er | bb | so | 2b | 3b | hr | bf | bavg | wp | hbp | bk | sfa | sha |
| 2024 | 2.25 | 2-0 | 4 | 4 | 0 | 0/0 | 0 | 20.0 | 15 | 7 | 5 | 9 | 19 | 1 | 0 | 2 | 87 | .203 | 1 | 3 | 0 | 1 | 0 |
| TOTAL | 2.25 | 2-0 | 4 | 4 | 0 | 0/0 | 0 | 20.0 | 15 | 7 | 5 | 9 | 19 | 1 | 0 | 2 | 87 | .203 | 1 | 3 | 0 | 1 | 0 |





COOPER COMBS

OF • Jr. • 5-10 • 205 • R/R • Springdale, Ark. • Springdale HS/Johnson County Community College Twitter/X: @coop14combs • Instagram: @coop14combs

| | SEASON HIGHS | CAREER HIGHS |
|---------------------|---|---|
| HITS | 1, vs Texas A&M Corpus Christi, 2/20/24 | 1, vs Texas A&M Corpus Christi, 2/20/24 |
| DOUBLES | | |
| TRIPLES | | |
| HOME RUNS | | |
| RBI | 2, vs Kentucky, 2/25/24 | 2, vs Kentucky, 2/25/24 |
| RUNS | 1, vs Illinois-Chicago, 2/18/24 | 1, vs Illinois-Chicago, 2/18/24 |
| WALKS | 1, 2x-last vs TCU, 3/10/24 | 1, 2x-last vs TCU, 3/10/24 |
| STOLEN BASES | | |

NOTES

- Was hit by a pitch in his first four plate appearances this season
- Transferred to Kansas with two years of eligibility remaining
- Spent two years in the Johnson County program (2022-23)
- Selected Second Team All-KJCCC East Division at outfield in 2022 and 2023
- JBB Division I NJCAA Third Team All-American in 2022
- Career: .375/.497/.654 (143-for-381), 23 2B, 4 3B, 25 HR, 110 RBI, 127 R, 73 BB, 31 SB in 117 games
- Walked more times (73) than he struck out (54) in his two years at Johnson County
- 2023: .372/.472/.612 (70-for-188), 12 2B, 11 HR, 51 RBI, 58 R, 30 BB, 11 SB in 56 games
- Led the team with 11 home runs
- 2022: .378/.520/.694 (73-for-193), 11 2B, 4 3B, 14 HR, 59 RBI, 69 R, 43 BB, 20 SB in 61 games (all starts)
- Produced 21 multi-hit games and 17 multi-RBI games
- Led the team and tied for sixth in the conference in walks (43)
- Also, led the team and tied for seventh in the KJCCC in runs scored (69)
- Ranked 298th on the 2022 Perfect Game Top 500 JUCO Prospect List
- No. 5 ranked outfielder in the state of Arkansas, and the No. 13 overall prospect in the state according to Perfect Game in 2021
- Earned Arkansas All-State and 6A West All-Conference his senior year
- Was named the Hitter of the Year after batting .422 with 24 hits, five doubles, two triples, three home runs, 25 runs scored, 21 RBI and 22 stolen bases as a senior

GAME-BY-GAME

#14 Combs, Cooper - 6 games (All games)

| Date | Opponent | Pos | AB | R | Н | RBI | 2B | 3B | HR | BB | SB | CS | HBP | SAC | SF | GDP | K | PO | Α | Е | Avg |
|--------|-----------------------|-----|----|---|---|-----|----|----|----|----|----|----|-----|-----|----|-----|-----|----|---|---|------|
| Feb 17 | vs Illinois-Chicago | ph | 0 | 0 | 0 | 0 | 0 | 0 | 0 | 0 | 0 | 0 | 1 | 0 | 0 | 0 | 0 | 0 | 0 | 0 | .00ð |
| Feb 18 | vs Illinois-Chicago | *of | 1 | 1 | 0 | 0 | 0 | 0 | 0 | 0 | 0 | 0 | 3 | 0 | 0 | 0 | 0 | 0 | 0 | 0 | .000 |
| Feb 20 | vs A&M Corpus Christi | *of | 4 | 0 | 1 | 0 | 0 | 0 | 0 | 0 | 0 | 0 | 0 | 0 | 0 | 0 | - 1 | 1 | 1 | 0 | .200 |
| Feb 25 | vs Kentucky | *of | 2 | 0 | 0 | 2 | 0 | 0 | 0 | 0 | 0 | 0 | 0 | 0 | 2 | 0 | 0 | 4 | 0 | 0 | .143 |
| Mar 02 | TEXAS SOUTHERN-1 | *dh | 1 | 0 | 0 | 0 | 0 | 0 | 0 | 1 | 0 | 0 | 0 | 0 | 0 | 0 | 0 | 0 | 0 | 0 | .125 |
| Mar 10 | TCU | *of | 2 | 0 | 0 | 1 | 0 | 0 | 0 | 1 | 0 | 0 | 1 | 0 | 0 | 0 | 1 | 3 | 0 | 0 | .100 |
| Totals | | 5gs | 10 | 1 | 1 | 3 | 0 | 0 | 0 | 2 | 0 | 0 | 5 | 0 | 2 | 0 | 2 | 8 | 1 | 0 | .100 |

On base pct. .421 • Slugging pct. .100

| | | | | | | | KAI | ISAS | S CA | REE | R STA | TS | | | | | | | | | | | |
|-------|------|-------|----|---|---|----|-----|------|------|-----|-------|----|-----|----|-----|------|----|----|--------|----|---|---|-------|
| Year | avg | gp-gs | ab | r | h | 2b | 3b | hr | rbi | tb | slg% | bb | hbp | so | gdp | ob% | sf | sh | sb-att | ро | а | е | fld% |
| 2024 | .100 | 6-5 | 10 | 1 | 1 | 0 | 0 | 0 | 3 | 1 | .100 | 2 | 5 | 2 | 0 | .421 | 2 | 0 | 0-0 | 8 | 1 | 0 | 1.000 |
| TOTAL | .100 | 6-5 | 10 | 1 | 1 | 0 | 0 | 0 | 3 | 1 | .100 | 2 | 5 | 2 | 0 | .421 | 2 | 0 | 0-0 | 8 | 1 | 0 | 1.000 |





THANIEL TRUMPER

RHP • Sr. • 6-3 • 210 • R/R • Fort Collins, Colo. • Fossil Ridge HS/Doane University Twitter/X: @thanieltrumperr • Instagram: @thanieltrumperr

SEASON HIGHS
INNINGS PITCHED 1.0, 2x-last vs TCU, 3/10/24
STRIKEOUTS 1, 2x-last vs TCU, 3/10/24
WALKS ALLOWED 1, vs TCU, 3/10/24
EARNED RUNS 3, vs TCU, 3/10/24

BATTERS FACED 7, vs TCU, 3/10/24

CAREER HIGHS
4.2, vs. Creighton, 3/29/23
6, 3x-last vs. Kansas State, 4/14/23
4, vs. Oklahoma State, 4/21/23
4, vs. Oklahoma State, 4/21/23
18, vs. Oklahoma State, 4/21/23

NOTES

- Made his first appearance of the season vs. Texas Southern 3/3/24
- Appeared in 30 games out of the bullpen in 2023
- His 55.0 relief innings in the regular season were the seventh most in Division I in 2023
- Opponents hit .205 against in the regular season; 2nd lowest in the Big 12 in 2023
- Most appearances on the team (30); 2nd most in the Big 12 in the regular season in 2023
- His 1.22 WHIP was the sixth best in the Big 12 in the regular season in 2023
- Second on the team in ERA (4.47) and third in innings pitched (58.1) in 2023
- 20 relief appearances of more than 1.0 inning in 2023
- W, 4.2 IP, 2 H, 0 R, 1 BB, 2 SO in relief vs. Creighton 3/29/23; first career win and the 4.2 IP were a career high
- Earned his first career save vs. Oakland 2/24/23 (4.0 IP, 2 H, 0 R, 2 BB, 6 SO)
- Spent two years in the Doane program
- Transferred to Kansas with two years of eligibility remaining
- Named an NAIA All-American Honorable Mention in 2022
- Named the GPAC Pitcher of the Year in 2022
- GPAC All-Conference First Team selection in 2022
- Helped Doane become regular season champions in 2021 and 2022
- Career: 12-2, 3.21 ERA, 81.1 IP, 28 BB, 103 SO, 11 SV in 41 appearances (one start)
- 2022: 9-0, 1.15 ERA, 39.0 IP, 16 BB, 49 SO, 4 SV in 19 appearances
- One of 11 pitchers in the NAIA to go undefeated with at least nine decisions in 2022
- Opponents hit only .157 in 2022
- 2021: 3-2, 5.10 ERA, 42.1 IP, 12 BB, 54 SO, 7 SV in 22 appearances (one start)
- Posted 11.48 strikeouts per nine innings pitched in 2021


GAME-BY-GAME

| ¥15 | Trumper. | Thaniel - | 2 an | pearances | (AII | games) | |
|-----|----------|-----------|------|-----------|------|--------|--|
| | | | | | | | |

| Date | Opponent | GS | IP | Н | R | ER | BB | SO | 2B | 3B | HR | WP | BK | HBP | IBB | Score | W-L | Sv | ERA | NP |
|--------|----------------|----|-----|---|---|----|----|----|----|----|----|----|----|-----|-----|-------|-----|----|-------|----|
| Mar 03 | TËXAS SOUTHERN | | 1.0 | 1 | 1 | 1 | 0 | 1 | 0 | 0 | 1 | 0 | 0 | 0 | 0 | 11-1 | 0-0 | 0 | 9.00 | 13 |
| Mar 10 | TCU | | 1.0 | 2 | 4 | 3 | 1 | 1 | 0 | 0 | 0 | 0 | 0 | 0 | 0 | 4-13 | 0-0 | 0 | 18.00 | 28 |
| Totals | | 0 | 2.0 | 3 | 5 | 4 | 1 | 2 | 0 | 0 | 1 | 0 | 0 | 0 | 0 | 15-14 | 0-0 | 0 | 18.00 | _ |

| | | | | | | | KAN | ISAS (| ARE | ER: | STAT | S | | | | | | | | | | | |
|-------|-------|-----|-----|----|----|-----|-----|--------|-----|-----|------|----|----|----|----|----|-----|------|----|-----|----|-----|-----|
| Year | era | w-l | арр | gs | cg | sho | sv | ip | h | r | er | bb | so | 2b | 3b | hr | bf | bavg | wp | hbp | bk | sfa | sha |
| 2023 | 4.47 | 4-5 | 30 | 0 | 0 | 0/2 | 2 | 58.1 | 44 | 33 | 29 | 28 | 54 | 9 | 2 | 7 | 247 | .211 | 3 | 5 | 0 | 3 | 2 |
| 2024 | 18.00 | 0-0 | 2 | 0 | 0 | 0/0 | 0 | 2.0 | 3 | 5 | 4 | 1 | 2 | 0 | 0 | 1 | 11 | .333 | 0 | 0 | 0 | 0 | 1 |
| TOTAL | 4.92 | 4-5 | 32 | 0 | 0 | 0/2 | 2 | 60.1 | 47 | 38 | 33 | 29 | 56 | 9 | 2 | 8 | 258 | .216 | 3 | 5 | 0 | 3 | 3 |





KODEY SHOJINAGA

INF/C • So. • 5-10 • 190 • R/R • Honolulu, Hawaii • Mid-Pacific Institute Twitter/X: @kodeyshoj28 • Instagram: @kodeyshojinaga

| | SEASON HIGHS | CAREER HIGHS |
|--------------|---|--|
| HITS | 4, vs Illinois-Chicago, 2/16/24 | 4, 6x-last, vs Illinois-Chicago, 2/16/24 |
| DOUBLES | 2, vs TCU, 3/9/24 | 2, vs TCU, 3/9/24 |
| TRIPLES | | |
| HOME RUNS | 2, vs Illinois-Chicago, 2/16/24 | 2, vs Illinois-Chicago, 2/16/24 |
| RBI | 5, vs Illinois-Chicago, 2/16/24 | 5, vs Illinois-Chicago, 2/16/24 |
| RUNS | 2, 2x-last vs Texas A&M Corpus Christi, 2/20/24 | 4, vs. Baylor, 4/1/23 |
| WALKS | 1, 6x-last vs TCU, 3/10/24 | 2, 2x-last vs. Texas, 5/5/23 |
| STOLEN BASES | | |

NOTES

- · Active 7-game hitting streak
- 3 HR in the first four games of the season
- Big 12 Co-Player of the Week (Feb. 19)
- He hit .462/.533/1.077 (6-for-13), with two doubles, two home runs, five RBIs, four runs scored and a 1.610 OPS in three games against Illinois-Chicago opening weekend
- Went 4-for-6 with two home runs (first career multi-HR game), a double, five RBIs and two runs scored; his four hits, two home runs and five RBIs were all the most in a Kansas season opener since at least 2003
- Hit the first home run of the season for the Jayhawks in 2023 and 2024
- Starting second baseman on Opening Day
- USA Baseball Collegiate National Team training camp invitee
- Collegiate Baseball Newspaper Freshman All-American
- Big 12 Co-Freshman of the Year
- · All-Big 12 Second Team infield
- All-Freshman Team unanimous selection
- Appeared in 53 games (46 starts; 44 at second base, two at third base) in 2023
- Seventh highest regular season batting average amongst true freshman in Division I in 2023
- Set a Kansas freshman record with a .378 batting average in 2023
- Led the team in batting average (.378), hits (74), multi-hit games (20), on-base percentage (.421) and OPS (.947) in 2023
- Led all Big 12 players with a .418 batting average and 41 hits (conference games only) in 2023
- Team-high 18-game hitting streak from 4/16-5/18/23;
 418/.473/.519 (33-for-79), 5 2B, HR, 9 RBI, 21 R, 10 BB during the streak
- Hit safely in 32 of his final 35 games in 2023; slashed .397/.443/.523 (60-for-151), 10 2B, 3 HR, 20 RBI, 34 R, 14 BB during the stretch (since 3/29); raised his batting average from .311 to .378
- 11-game hitting streak from 3/29-4/14/23
- Homered in back-to-back games vs. Texas Southern 4/11-4/12/23
- Back-to-back career-high 4-hit games 3/31-4/1/23 vs. Baylor
- First career home run in first career start vs. Valparaiso 2/19/23
- Recruited as a catcher and converted to an infielder
- Attended Mid-Pacific Institute in Honolulu, Hawaii
- Named All-State First Team as a senior in 2022
- Named ILH First Team as a senior in 2022
- No. 3 catcher and No. 15 overall prospect in the state of Hawaii by Perfect Game in 2022

GAME-BY-GAME

#18 Shojinaga, Kodey - 14 games (All games)

| Date | Opponent | Pos | AB | R | Н | RBI | 2B | 3B | HR | BB | SB | CS | HBP | SAC | SF | GDP | K | PO | Α | Е | Avg |
|--------|-----------------------|--------|----|-----|-----|-----|----|----|----|----|----|----|-----|-----|----|-----|-----|-----|----|-----|------|
| Feb 16 | vs Illinois-Chicago | *2b | 6 | 2 | 4 | 5 | 1 | 0 | 2 | 0 | 0 | 0 | 0 | 0 | 0 | 1 | 0 | 4 | 1 | 0 | .667 |
| Feb 17 | vs Illinois-Chicago | *1b/2b | 4 | 1 | 1 | 0 | 0 | 0 | 0 | 1 | 0 | 0 | 0 | 0 | 0 | 0 | 0 | 2 | 2 | 0 | .500 |
| Feb 18 | vs Illinois-Chicago | *2b | 3 | 1 | - 1 | 0 | 1 | 0 | 0 | 1 | 0 | 0 | 0 | 0 | 0 | 0 | 0 | 5 | 3 | 0 | .462 |
| Feb 20 | vs A&M Corpus Christi | *2b/1b | 5 | 2 | 3 | 3 | 0 | 0 | 1 | 1 | 0 | 0 | 0 | 0 | 0 | 0 | 1 | 3 | 0 | 0 | .500 |
| Feb 23 | vs Texas State | *1b | 4 | 1 | 0 | 0 | 0 | 0 | 0 | 1 | 0 | 0 | 0 | 0 | 0 | 1 | 2 | 8 | 2 | 0 | .409 |
| Feb 24 | vs Washington State | *2b | 4 | 0 | - 1 | 0 | 0 | 0 | 0 | 0 | 0 | 0 | 0 | 0 | 0 | 1 | 0 | 3 | 4 | 0 | .385 |
| Feb 25 | vs Kentucky | *2b | 5 | 0 | 0 | 0 | 0 | 0 | 0 | 0 | 0 | 0 | 0 | 0 | 0 | 1 | - 1 | - 1 | 1 | 0 | .323 |
| Mar 01 | TEXAS SOUTHERN | *2b | 5 | - 1 | - 1 | 1 | 0 | 0 | 0 | 0 | 0 | 0 | 1 | 0 | 0 | 0 | 1 | 1 | 2 | 0 | .306 |
| Mar 02 | TEXAS SOUTHERN-1 | *c/1b | 3 | 1 | - 1 | 1 | 0 | 0 | 0 | 0 | 0 | 0 | - 1 | 0 | 0 | 0 | 0 | 6 | 1 | 0 | .308 |
| Mar 02 | TEXAS SOUTHERN-2 | *2b | 5 | 1 | 1 | 0 | 0 | 0 | 0 | 0 | 0 | 0 | 0 | 0 | 0 | 0 | 0 | 2 | 1 | 0 | .295 |
| Mar 03 | TEXAS SOUTHERN | *1b | 4 | 2 | - 1 | 0 | 0 | 0 | 0 | 0 | 0 | 0 | 0 | 0 | 0 | 0 | 0 | 11 | 1 | 0 | .292 |
| Mar 08 | TCU | *1b | 4 | 0 | 1 | 1 | 1 | 0 | 0 | 0 | 0 | 0 | 0 | 0 | 0 | 0 | 1 | 5 | 0 | 0 | .288 |
| Mar 09 | TČŪ | *1b | 4 | 1 | 3 | 1 | 2 | 0 | 0 | 1 | 0 | 0 | 0 | 0 | 0 | 0 | 0 | 13 | 1 | - 1 | .321 |
| Mar 10 | TCU | *1b | 4 | 0 | 2 | 0 | 0 | 0 | 0 | 1_ | 0 | 0 | 0 | 0 | 0 | 0 | 1_ | 10 | 0 | 2 | .333 |
| Totals | | 14qs | 60 | 13 | 20 | 12 | 5 | 0 | 3 | 6 | 0 | 0 | 2 | 0 | 0 | 4 | 7 | 74 | 19 | 3 | .333 |

On base pct. .412 • Slugging pct. .567

| | | | | | | | KAI | ISAS | S CA | REE | R STA | TS | | | | | | | | | | | |
|-------|------|-------|-----|----|----|----|-----|------|------|-----|-------|----|-----|----|-----|------|----|----|--------|-----|-----|---|------|
| Year | avg | gp-gs | ab | r | h | 2b | 3b | hr | rbi | tb | slg% | bb | hbp | so | gdp | ob% | sf | sh | sb-att | ро | а | е | fld% |
| 2023 | .378 | 53-46 | 196 | 41 | 74 | 11 | 0 | 6 | 32 | 103 | .526 | 16 | 1 | 25 | 6 | .421 | 3 | 1 | 0-0 | 67 | 100 | 6 | .965 |
| 2024 | .333 | 14-14 | 60 | 13 | 20 | 5 | 0 | 3 | 12 | 34 | .567 | 6 | 2 | 7 | 4 | .412 | 0 | 0 | 0-0 | 74 | 19 | 3 | .969 |
| TOTAL | .367 | 67-60 | 256 | 54 | 94 | 16 | 0 | 9 | 44 | 137 | .535 | 22 | 3 | 32 | 10 | .419 | 3 | 1 | 0-0 | 141 | 119 | 9 | .967 |





HUNTER CASHERO

RHP • Sr. • 6-0 • 205 • R/R • Shawnee, Kan. • St. James Academy/Kansas City Kansas Community College Twitter/X: @HunterCashero • Instagram: @huntercashero

 SEASON HIGHS
 CAREER HIGHS

 INNINGS PITCHED
 1.0, vs Illinois-Chicago, 2/18/24
 6.0, 2x-last vs. Air Force, 4/19/23

 STRIKEOUTS
 1, vs Illinois-Chicago, 2/18/24
 5, at Samford, 5/12/23

 WALKS ALLOWED
 1, vs TCU, 3/10/24
 2, 2x-last vs. Missouri, 3/22/23

 EARNED RUNS
 2, vs TCU, 3/10/24
 6, vs. Texas, 5/6/23

 BATTERS FACED
 5, vs. Illinois-Chicago, 2/18/24
 25, vs. Texas Southern, 4/12/23

NOTES

- His first appearance of the season was scoreless 2/18/24 vs. Illinois-Chicago
- Appeared in 16 games (eight starts) in 2023
- Starter: 3-1, 7.79 ERA, 32.1 IP, 1 BB, 17 SO, .358 BAA in 8 starts
- Reliever: 0-0, 5.40 ERA, 13.1 IP, 7 BB, 7 SO, .300 BAA in 8 apps
- His 1.58 BB/9 inn. led the team in 2023
- W, 5.0 IP, 5 H, 4 R, 0 BB, 5 SO at Samford 5/12/23
- W, 6.0 IP, 3 H, 2 R, 0 BB, 1 SO vs. Air Force 4/19/23
- Earned his first career win against Texas Southern 4/12/23 (W, 6.0 IP, 9 H, 3 R, 0 BB, 2 SO)
- Made his first career start against Missouri State 4/4/23
- Back-to-back multi-inning relief appearances 3/15 & 3/22/23
- Spent three years in the KCKCC program
- Transferred to Kansas with two years of eligibility remaining
- 2022 All-KJCCC Honorable Mention
- Career: 10-2, 4.38 ERA, 78.0 IP, 27 BB, 82 SO, 13 SV in 50 apps (2 starts) over three seasons
- 2022: 7-2, 4.58 ERA, 35.1 IP, 12 BB, 39 SO, 7 SV in 22 apps (1 start) as a sophomore
- Led KCKCC in wins (7) and saves (7) in 2022
- Recorded 9.93 strikeouts per nine innings pitched in 2022
- 2021: 3-0, 2.86 ERA, 34.2 IP, 11 BB, 35 SO, 6 SV in 21 apps (1 start)
- Led KCKCC in saves (6) and ERA (2.86) minimum 10 IP in 2021
- 2020: 0-0, 10.13 ERA, 8.0 IP, 4 BB, 8 SO in seven appearances

GAME-BY-GAME

| #20 | Cashero | Hunter | - 2 | appearances | (All | games' |
|-----|---------|--------|-----|-------------|------|--------|
|-----|---------|--------|-----|-------------|------|--------|

| Date | Opponent | GS | IP | Н | R | ER | BB | SO | 2B | 3B | HR | WP | BK | HBP | IBB | Score | W-L | Sv | ERA | NP |
|--------|---------------------|----|-----|---|---|----|----|----|----|----|----|----|----|-----|-----|-------|-----|----|-------|----|
| Feb 18 | vs Illinois-Chicago | | 1.0 | 2 | 0 | 0 | 0 | 1 | 1 | 0 | 0 | 0 | 0 | 0 | 0 | 8-2 | 0-0 | 0 | 0.00 | 20 |
| Mar 10 | TCU | | 0.0 | 1 | 2 | 2 | 1 | 0 | 0 | 0 | 0 | 0 | 0 | 0 | 0 | 4-13 | 0-0 | 0 | 18.00 | 9 |
| Totals | | 0 | 1.0 | 3 | 2 | 2 | 1 | 1 | 1 | 0 | 0 | 0 | 0 | 0 | 0 | 12-15 | 0-0 | 0 | 18.00 | _ |

| | | | | | | | KAN | ISAS (| ARE | ER: | STAT | 'S | | | | | | | | | | | |
|-------|-------|-----|----|---|---|-----|-----|--------|-----|-----|------|----|----|----|---|-----|-----|------|---|---|---|---|---|
| Year | | | | | | | | | | | | | | | | sfa | sha | | | | | | |
| 2023 | 7.09 | 3-1 | 16 | 8 | 0 | 0/0 | 0 | 45.2 | 63 | 39 | 36 | 8 | 24 | 13 | 6 | 7 | 203 | .342 | 2 | 6 | 0 | 3 | 2 |
| 2024 | 18.00 | 0-0 | 2 | 0 | 0 | 0/0 | 0 | 1.0 | 3 | 2 | 2 | 1 | 1 | 1 | 0 | 0 | 7 | .500 | 0 | 0 | 0 | 0 | 0 |
| TOTAL | 7.33 | 3-1 | 18 | 8 | 0 | 0/0 | 0 | 46.2 | 66 | 41 | 38 | 9 | 25 | 14 | 6 | 7 | 210 | .347 | 2 | 6 | 0 | 3 | 2 |





JAKE **ENGLISH**

C • Sr. • 6-2 • 210 • R/R • Olathe, Kan. • Olathe South HS Twitter/X: @JacobEnglish01 • Instagram: @jake.english24

| | SEASON HIGHS | CAREER HIGHS |
|--------------|---|---------------------------------------|
| HITS | 3, vs Texas State, 2/23/24 | 4, at Kansas State, 5/8/22 |
| DOUBLES | 1, vs Texas Southern, 3/3/24 | 1, 10x-last vs Texas Southern, 3/3/24 |
| TRIPLES | | 1, at The Citadel, 3/17/23 |
| HOME RUNS | 2, 2x-last vs Texas Southern, 3/2/24 | 2, 2x-last vs Texas Southern, 3/2/24 |
| RBI | 5, vs Illinois-Chicago, 2/18/24 | 5, vs Illinois-Chicago, 2/18/24 |
| RUNS | 3, vs Texas A&M Corpus Christi, 2/20/24 | 5, vs. Oakland, 2/26/23 |
| WALKS | 2, 3x-last vs Texas Southern, 3/3/24 | 3, vs. Baylor, 4/2/23 |
| STOLEN BASES | | |

NOTES

- Active 14-game on-base streak; reached base in every game
- Tied for the most home runs (6) and runners caught stealing (6) in the Big 12; third in slugging percentage (.810)
- Has caught 6 of 16 (37.5%) of runners trying to steal
- Leads the team in RBI (15), runs (18) and walks (12)
- Second multi-HR game of the season (3rd career) vs. Texas Southern 3/2/24
- Karbach Round Rock Classic All-Tournament Team
- Second career multi-HR game 2/18/24; career-high 5 RBI
- Starting catcher on Opening Day
- Appeared in 49 games (44 starts; 39 at catcher, 5 at first base) in 2023
- Led the team in walks (32) and tied for third in HR (10) in 2023
- Homered in back-to-back appearances three times in 2023 (Feb. 24-26 vs. Oakland + April 7-8 at West Virginia + May 25-26 vs. TCU/vs. K-State)
- Threw out 16 of 47 runners trying to steal (34.0%) in 2023; the 16 runners caught stealing were the most by a Kansas catcher since Ka'iana Eldredge
- 19-game on-base streak from 3/31-4/29/23
- Drew 15 walks in 12 games from 3/29-4/16/23
- First career multi-HR game vs. Oakland 2/26/23 (3-for-5, 2 HR, 4 RBI, 5 R, BB)
- Academic All-Big 12 First Team in 2022
- Appeared in 26 games (18 starts; all at catcher) in 2022
- 11-game on-base streak from 4/2/22-5/8/22
- Went 4-for-4 with a double and run scored at K-State 5/8/22
- First career multi-RBI game vs. Texas Southern 4/20/22
- No. 1 catcher in Kansas by Prep Baseball Report and Perfect Game
- Finished his junior year of high school with a .429 batting average with five doubles, four home runs and 22 RBI
- Father, Brandon English, played baseball at KU in 1994-95
- Threw out 60% of runners trying to steal a base as a junior

GAME-BY-GAME

| #21 | Engl | ish, J | ake - | 14 g | ames | (All | game | es) |
|-----|------|--------|-------|------|------|------|------|-----|
| ь | ш | DRI | 2R | 3B | HR | BB | SB | cs |

| Date | Opponent | Pos | AB | R | Н | RBI | 2B | 3B | HR | BB | SB | CS | HBP | SAC | SF | GDP | K | PO | Α | Е | Avg |
|--------|-----------------------|-------|-----|----|-----|-----|----|----|-----|-----|----|----|-----|-----|-----|-----|-----|-----|----|---|------|
| Feb 16 | vs Illinois-Chicago | *c | 2 | 1 | 1 | 0 | 0 | 0 | 0 | 2 | 0 | 0 | 0 | 0 | 0 | 0 | 0 | 9 | 1 | 0 | .500 |
| Feb 17 | vs Illinois-Chicago | С | - 1 | 1 | 0 | 0 | 0 | 0 | 0 | - 1 | 0 | 0 | 0 | 0 | 0 | 1 | 0 | 2 | 0 | 0 | .333 |
| Feb 18 | vs Illinois-Chicago | *c | 4 | 2 | 2 | 5 | 0 | 0 | 2 | 0 | 0 | 0 | 0 | 0 | 0 | 0 | 0 | 6 | 1 | 0 | .429 |
| Feb 20 | vs A&M Corpus Christi | *c | 2 | 3 | - 1 | 2 | 0 | 0 | - 1 | 2 | 0 | 0 | 0 | 0 | 1 | 0 | 0 | 11 | 1 | 0 | .444 |
| Feb 23 | vs Texas State | *c | 4 | 2 | 3 | 3 | 0 | 0 | - 1 | 0 | 0 | 0 | 0 | 0 | 0 | 0 | - 1 | 11 | 2 | 0 | .538 |
| Feb 24 | vs Washington State | *c | 3 | 2 | - 1 | 0 | 0 | 0 | 0 | - 1 | 0 | 0 | 0 | 0 | 0 | 0 | 0 | 4 | 4 | 0 | .500 |
| Feb 25 | vs Kentucky | *c | 4 | 1 | 2 | 0 | 0 | 0 | 0 | 1 | 0 | 0 | 0 | 0 | 0 | 0 | 0 | 9 | 2 | 0 | .500 |
| Mar 01 | TEXAS SOUTHERN | *c | 4 | 0 | 0 | 0 | 0 | 0 | 0 | 1 | 0 | 0 | 0 | 0 | 0 | 1 | 1 | 5 | 2 | 0 | .417 |
| Mar 02 | TEXAS SOUTHERN-1 | *1b/c | 4 | 2 | 2 | 4 | 0 | 0 | 2 | 0 | 0 | 0 | 0 | 0 | 0 | 0 | 0 | 6 | 1 | 0 | .429 |
| Mar 02 | TEXAS SOUTHERN-2 | *c | 3 | 2 | 0 | 0 | 0 | 0 | 0 | 0 | 0 | 0 | 2 | 0 | 0 | 0 | 0 | 9 | 2 | 0 | .387 |
| Mar 03 | TEXAS SOUTHERN | *c | 2 | 1 | - 1 | 0 | 1 | 0 | 0 | 2 | 0 | 0 | 0 | 0 | 0 | 0 | 0 | 4 | 1 | 0 | .394 |
| Mar 08 | TCU | *c | 3 | 0 | 1 | 0 | 0 | 0 | 0 | 1 | 0 | 0 | 0 | 0 | 0 | 0 | 0 | 14 | 0 | 0 | .389 |
| Mar 09 | TČÚ | *c | 2 | 0 | 0 | 1 | 0 | 0 | 0 | 1 | 0 | 0 | 0 | 0 | - 1 | 0 | - 1 | 8 | 0 | 0 | .368 |
| Mar 10 | TCU | *c | 4 | 1 | 1 | 0 | 0 | 0 | 0 | 0 | 0 | 0 | 0 | 0 | 0 | 0 | 1_ | 6 | 0 | 0 | .357 |
| Totals | | 13gs | 42 | 18 | 15 | 15 | 1 | 0 | 6 | 12 | 0 | 0 | 2 | 0 | 2 | 2 | 4 | 104 | 17 | 0 | .357 |

On base pct. .500 • Slugging pct. .810

| | | | | | | | KAI | ASA: | S CA | REE | R STA | TS | | | | | | | | | | | |
|-------|------|-------|-----|----|----|----|-----|------|------|-----|-------|----|-----|----|-----|------|----|----|--------|-----|----|---|-------|
| Year | avg | gp-gs | ab | r | h | 2b | 3b | hr | rbi | tb | slg% | bb | hbp | so | gdp | ob% | sf | sh | sb-att | ро | а | е | fld% |
| 2021 | .000 | 4-3 | 5 | 0 | 0 | 0 | 0 | 0 | 0 | 0 | .000 | 1 | 0 | 2 | 0 | .167 | 0 | 0 | 0-0 | 3 | 0 | 0 | 1.000 |
| 2022 | .254 | 26-18 | 71 | 6 | 18 | 5 | 0 | 0 | 7 | 23 | .324 | 8 | 0 | 12 | 4 | .325 | 1 | 0 | 0-0 | 145 | 17 | 1 | .994 |
| 2023 | .219 | 49-44 | 160 | 25 | 35 | 4 | 1 | 10 | 22 | 71 | .444 | 32 | 0 | 36 | 2 | .345 | 2 | 1 | 0-0 | 324 | 37 | 5 | .986 |
| 2024 | .357 | 14-13 | 42 | 18 | 15 | 1 | 0 | 6 | 15 | 34 | .810 | 12 | 2 | 4 | 2 | .500 | 2 | 0 | 0-0 | 104 | 17 | 0 | 1.000 |
| TOTAL | .245 | 93-78 | 278 | 49 | 68 | 10 | 1 | 16 | 44 | 128 | .460 | 53 | 2 | 54 | 8 | .364 | 5 | 1 | 0-0 | 576 | 71 | 6 | .991 |





BEN HARTL

C • Jr. • 5-11 • 210 • R/R • Springfield, III. • Springfield HS/Heartland Community College Twitter/X: @bhartl3 • Instagram: @benhartl3

| | SEASON HIGHS | CAREER HIGHS |
|------------------|--|--|
| HITS | 2, vs Illinois-Chicago, 2/18/24 | 2, vs Illinois-Chicago, 2/18/24 |
| DOUBLES | 1, vs Illinois-Chicago, 2/18/24 | 1, vs Illinois-Chicago, 2/18/24 |
| TRIPLES | | |
| HOME RUNS | 1, 2x-last, vs Illinois-Chicago, 2/18/24 | 1, 2x-last, vs Illinois-Chicago, 2/18/24 |
| RBI | 3, 2x-last, vs Illinois-Chicago, 2/18/24 | 3, 2x-last, vs Illinois-Chicago, 2/18/24 |
| RUNS | 2, vs Illinois-Chicago, 2/18/24 | 2, vs Illinois-Chicago, 2/18/24 |
| WALKS | 3, vs Illinois-Chicago, 2/16/24 | 3, vs Illinois-Chicago, 2/16/24 |
| STOLEN BASES | 5 | |

NOTES

- Hit a 3-run HR on back-to-back days 2/17-2/18/24
 vs. Illinois-Chicago
- Starting first baseman on Opening Day
- Transferred to Kansas with two years of eligibility remaining
- Spent two years in the Heartland program (2022-23)
- ABCA/Rawlings NJCAA Div. II All-America First Team catcher in 2022
- ABCA/Rawlings NJCAA Div. II All-America Second Team catcher in 2023
- JBB Division II NJCAA First Team All-American in 2022
- Career: .428/.582/.782 (151-for-353), 47 2B, 6 3B, 22 HR, 134 RBI, 186 R, 76 BB, 15 SB in 114 games
- Walked more times (76) than he struck out (64) in his two years at Heartland
- 2023: .420/.593/.722 (74-for-176), 22 2B, 2 3B, 9 HR, 66 RBI, 100 R, 41 BB, 11 SB in 57 games
- Helped Heartland capture its first national title in program history
- Selected to the postseason All-Tournament Team
- 2022: .435/.571/.842 (77-for-177), 25 2B, 4 3B, 13 HR, 68 RBI, 86 R, 35 BB, 4 SB in 57 games
- Led the team in doubles (25) and on-base percentage (.571)
- No. 2 ranked catcher in the state of Illinois, and the No. 14 overall prospect in the state according to Prep Baseball Report in 2021
- Helped Springfield High School win its first baseball state championship (3A) in 2021
- All-Conference First team selection as a freshman (2018) and senior (2021)
- All-Conference Honorable Mention as a sophomore (2019)
- Hit .355 in 96 games over three years in high school

GAME-BY-GAME

#25 Hartl, Ben - 5 games (All games)

| Date | Opponent | Pos | AB | R | Н | RBI | 2B | 3B | HR | ВВ | SB | CS | HBP | SAC | SF | GDP | K | PO | Α | Е | Avg |
|--------|-----------------------|-------|----|---|---|-----|----|----|-----|-----|----|----|-----|-----|----|-----|-----|----|-----|-----|------|
| Feb 16 | vs Illinois-Chicago | *1b | 2 | 0 | 0 | 0 | 0 | 0 | 0 | 3 | 0 | 0 | 0 | 0 | 0 | 0 | 0 | 7 | 0 | 1 | .00Ŏ |
| Feb 17 | vs Illinois-Chicago | *c/1b | 2 | 1 | 1 | 3 | 0 | 0 | 1 | 2 | 0 | 0 | 0 | 0 | 0 | 0 | 0 | 11 | 1 | 0 | .250 |
| Feb 18 | vs Illinois-Chicago | *1b | 3 | 2 | 2 | 3 | 1 | 0 | - 1 | - 1 | 0 | 0 | 0 | 0 | 0 | 0 | - 1 | 10 | - 1 | 0 | .429 |
| Feb 20 | vs A&M Corpus Christi | *1b | 2 | 0 | 0 | 0 | 0 | 0 | 0 | 0 | 0 | 0 | 0 | 0 | 0 | 0 | 0 | 3 | 1 | 0 | .333 |
| Mar 10 | TCU ' | ph | 0 | 0 | 0 | 0 | 0 | 0 | 0 | 1 | 0 | 0 | 0 | 0 | 0 | 0 | 0 | 0 | 0 | 0 | .333 |
| Totals | | 4gs | 9 | 3 | 3 | 6 | 1 | 0 | 2 | 7 | 0 | 0 | 0 | 0 | 0 | 0 | 1 | 31 | 3 | - 1 | .333 |

On base pct. .625 • Slugging pct. 1.111

| | | | | | | | KA | ASA! | S CA | REE | R STA | TS | | | | | | | | | | | |
|-------|------|-------|----|---|---|----|----|------|------|-----|-------|----|-----|----|-----|------|----|----|--------|----|---|---|------|
| Year | avg | gp-gs | ab | r | h | 2b | 3b | hr | rbi | tb | slg% | bb | hbp | so | gdp | ob% | sf | sh | sb-att | ро | а | е | fld% |
| 2024 | .333 | 5-4 | 9 | 3 | 3 | 1 | 0 | 2 | 6 | 10 | 1.111 | 7 | 0 | 1 | 0 | .625 | 0 | 0 | 0-0 | 31 | 3 | 1 | .971 |
| TOTAL | .333 | 5-4 | 9 | 3 | 3 | 1 | 0 | 2 | 6 | 10 | 1.111 | 7 | 0 | 1 | 0 | .625 | 0 | 0 | 0-0 | 31 | 3 | 1 | .971 |





JOHN NETT

OF • Sr. • 5-10 • 200 • R/R • Appleton, Wis. • Kimberly HS/St. Cloud State Instagram: @john_nett

| | SEASON HIGHS | CAREER HIGHS* |
|---------------------|--------------------------------------|--|
| HITS | 2, 6x-last vs vs TCU, 3/9/24 | 5, at Minnesota Duluth, 4/30/23 |
| DOUBLES | 1, 5x-last vs TCU, 3/8/24 | 2, 9x-last at Sioux Falls, 4/17/23 |
| TRIPLES | 1, vs TCU, 3/9/24 | 1, 11x-last vs TCU, 3/9/24 |
| HOME RUNS | | 1, 12x-last at Minnesota Duluth, 4/30/23 |
| RBI | 2, 2x-last vs Texas Southern, 3/2/24 | 6, at Sioux Falls, 4/17/23 |
| RUNS | 2, 2x-last vs TCU, 3/9/24 | 5, at Arkansas-Monticello, 2/12/23 |
| WALKS | 2, vs Texas Southern, 3/1/24 | 3, 6x-last at Bemidji State, 4/27/23 |
| STOLEN BASES | | 4, at Bemidji State, 4/27/23 |
| | | *at ' |

*at St. Cloud State

NOTES

- Active 14-game on-base streak; reached base in every game
- Tied for the most multi-hit games on the team (6)
- Starting center fielder on Opening Day
- Transferred to Kansas with one year of eligibility remaining
- Spent four years in the St. Cloud State program (2020-23)
- Slashed .394/.487/.575 with 228 hits, 49 doubles, 10 triples, 12 home runs, 120 RBIs, 172 runs and 92 walks in 148 career games (all starts)
- Tied the St. Cloud State single-season hits record in 2023 with 96 hits
- ABCA/Rawlings Third Team All-American (2023)
- NCBWA Third Team All-American (2023)
- Three-time All-NSIC First Team selection (2021, 2022, 2023)
- CSC Third Team Academic All-American (2023)
- CSC Academic All-District (2023)
- D2CCA First Team All-Central Region (2023)
- NCBWA First Team All-Central Region (2023)
- ABCA/Rawlings Central Region Gold Glove Outfielder (2023)
- NSIC Batting Champion (2023)
- NSIC Gold Glove Outfielder (2023)
- Helped the Huskies become 2023 NSIC Tournament Champions
- Three-time NSIC Player of the Week (April 18, 2022, Feb. 7, 2023, Feb. 14, 2023)
- NCBWA Central Region Player of the Week (Feb. 8, 2023)
- Three-time Academic All-NSIC (2021, 2022, 2023)
- Northwoods League Rawlings "Big Stick" (2022)
- Northwoods League Rawlings "Finest in the Field" (2022)
- Northwoods League Midseason All-Star (2022)
- Northwoods League Postseason All-Star (2022)
- St. Cloud Rox Player of the Year (2022)
- NSIC Academic Team of Excellence (2021)
- Teammates with Ethan Lanthier at St. Cloud State in 2022 and 2023

GAME-BY-GAME


| | #29 Nett, John - 14 games (All games) | | | | | | | | | | | | | | | | | | | | |
|----------------|---------------------------------------|------------|-------------|---------------|--------|----------|-----------------|----------|---------|---------|-----------------|---------|---------------|----------|-----------|-----------|---------------|---------|---------------|---------------|-------------|
| Date Feb 16 | Opponent vs Illinois-Chicago | Pos *Of | AB 5 | R 1 | H 1 | RBI 2 | 2B () | 3B () | HR 0 | BB 1 | SB () | cs 0 | HBP () | SAC 0 | SF | GDP () | K 0 | P0 3 | A 0 | E 0 | Avg .200 |
| Feb 17 | vs Illinois-Chicago | *of | 4 | Ó | 1 | 1 | Ō | Ō | Ō | Ó | Ō | Ō | - Ĭ | Ō | Ō | Ō | 1 | 4 | Ō | Ō | .222 |
| Feb 18 | vs Illinois-Chicago | *of | 3 | 1 | 0 | 0 | 0 | 0 | 0 | 1 | 0 | 0 | 0 | 0 | 0 | 0 | 0 | 3 | 0 | 0 | .167 |
| Feb 20 | vs A&M Corpus Christi | *of | 5 | 1 | 1 | 1 | 0 | 0 | 0 | 0 | 0 | 0 | 0 | 0 | - 1 | 0 | 1 | 1 | 0 | 0 | .176 |
| Feb 23 | vs Texas State | *of | 4 | 1 | 2 | 0 | 1 | 0 | 0 | 1 | 0 | 0 | 0 | 0 | 0 | 0 | 0 | 2 | 0 | 0 | .238 |
| Feb 24 | vs Washington State | *of | 4 | 0 | 1 | 0 | 0 | 0 | 0 | 0 | 0 | 0 | 0 | 0 | 0 | 0 | 0 | 1 | 0 | 0 | .240 |
| Feb 25 | vs Kentucky | *of | 4 | 0 | 2 | 0 | 1 | 0 | 0 | 0 | 0 | 0 | 0 | 0 | 0 | 1 | 1 | 2 | 0 | 0 | .276 |
| Mar 01 | TEXAS SOUTHERN | *of | 3 | 2 | 2 | 0 | 1 | 0 | 0 | 2 | 0 | 0 | 0 | 0 | 0 | 0 | 0 | 1 | 0 | 1 | .312 |
| Mar 02 | TEXAS SOUTHERN-1 | *of | 3 | - 1 | 0 | - 1 | 0 | 0 | 0 | 1 | 0 | 0 | 0 | 0 | 0 | 0 | 0 | 3 | - 1 | 0 | .286 |
| Mar 02 | TEXAS SOUTHERN-2 | *of | 4 | 1 | 2 | 2 | 1 | 0 | 0 | 0 | 0 | 0 | 0 | 0 | 0 | 0 | 0 | 1 | 0 | 0 | .308 |
| Mar 03 | TEXAS SOUTHERN | *of | 3 | - 1 | 0 | 0 | 0 | 0 | 0 | 0 | 0 | 0 | - 1 | 0 | 0 | 0 | 0 | 1 | 0 | 0 | .286 |
| Mar 08 | TCU | *of | 4 | 0 | 2 | 0 | 1 | 0 | 0 | 0 | 0 | 0 | 0 | 0 | 0 | 0 | 2 | 3 | 0 | 0 | .304 |
| Mar 09 | TCU | *of | 4 | 2 | 2 | - 1 | 0 | 1 | 0 | 0 | 0 | 0 | 0 | 1 | 0 | 0 | 0 | 3 | 0 | 0 | .320 |
| Mar 10 | TCU | *of | 3 | 1 | 1_ | 0 | 0 | 0 | 0 | 1_ | 0 | 0 | 0 | 0 | 0 | 0 | 1_ | 1 | 1 | 0 | .321 |
| Totals | | 14gs | 53 | 12 | 17 | 8 | 5 | 1 | 0 | 7 | 0 | 0 | 2 | 1 | - 1 | 1 | 6 | 29 | 2 | 1 | .321 |

On base pct. .413 • Slugging pct. .453

| | | | | | (AN | SAS | & ST | . CL | OUD | STA | TE CA | REE | R ST | ATS | | | | | | | | | |
|-------|------|---------|-----|-----|-----|-----|------|------|-----|-----|-------|-----|------|-----|-----|------|----|----|--------|-----|----|---|-------|
| Year | avg | gp-gs | ab | r | h | 2b | 3b | hr | rbi | tb | slg% | bb | hbp | so | gdp | ob% | sf | sh | sb-att | ро | а | е | fld% |
| 2020* | .357 | 8-8 | 28 | 7 | 10 | 2 | 0 | 0 | 3 | 12 | .429 | 4 | 1 | 6 | 0 | .455 | 0 | 0 | 3-4 | 16 | 1 | 1 | .944 |
| 2021* | .378 | 36-36 | 127 | 45 | 48 | 9 | 2 | 4 | 27 | 73 | .575 | 35 | 3 | 21 | 0 | .515 | 2 | 1 | 15-19 | 83 | 11 | 4 | .959 |
| 2022* | .359 | 50-50 | 206 | 58 | 74 | 17 | 5 | 4 | 37 | 113 | .549 | 20 | 4 | 34 | 2 | .426 | 0 | 1 | 15-23 | 90 | 3 | 2 | .979 |
| 2023* | .444 | 53-53 | 216 | 61 | 96 | 21 | 3 | 4 | 53 | 135 | .625 | 31 | 8 | 20 | 5 | .527 | 1 | 2 | 20-25 | 108 | 4 | 0 | 1.000 |
| 2024 | .321 | 14-14 | 53 | 12 | 17 | 5 | 1 | 0 | 8 | 24 | .453 | 7 | 2 | 6 | 1 | .413 | 1 | 1 | 0-0 | 29 | 2 | 1 | .969 |
| TOTAL | .321 | 14-14 | 53 | 12 | 17 | 5 | 1 | 0 | 8 | 24 | .453 | 7 | 2 | 6 | 1 | .413 | 1 | 1 | 0-0 | 29 | 2 | 1 | .969 |
| All* | .389 | 161-161 | 630 | 183 | 245 | 54 | 11 | 12 | 128 | 357 | .567 | 97 | 18 | 87 | 8 | .481 | 4 | 5 | 53-71 | 326 | 21 | 8 | .977 |

^{*} Statistics from prior team/school





REESE **DUTTON**

RHP • Sr. • 6-2 • 210 • R/R • Kenosha, Wis. • Kenosha Tremper HS/Heartland Community College/USC Upstate Twitter/X: @reesedutts • Instagram: @reesedutts

SEASON HIGHS CAREER HIGHS*
INNINGS PITCHED 7.0, 2x-last vs TCU, 3/8/24 8.0, vs. Winthrop, 3/31/23

STRIKEOUTS 8, vs TCU, 3/8/24

WALKS ALLOWED 4, vs Texas Southern, 3/1/24 **EARNED RUNS** 3, vs Illinois-Chicago, 2/16/24 **BATTERS FACED** 30, vs Texas State, 2/23/24

11, vs. Cincinnati, 3/16/23 4, 2x-last vs Texas Southern, 3/1/24 8, vs. Presbyterian, 4/28/23 32, at Winthrop, 5/25/23

*at USC Upstate and Kansas

NOTES

- Big 12 Pitcher of the Week & Co-Newcomer of the Week
- Earned the win in three consecutive starts; quality start in back-to-back outings
- Tied for second in the Big 12 in wins (3), is third in innings pitched (22.0), fourth in opponent batting average (181) and fifth in ERA (2.05)
- W. 7.0 IP. 4 H. 1 R. 2 BB. 8 SO vs. #3 TCU 3/8/24
- W, 7.0 IP, 3 H, 2 R, 0 ER, 4 BB, 7 SO vs. Texas Southern 3/1/24
- W, 5.0 IP, 4 H, 2 R, 1 ER, 1 BB, 5 SO vs. Texas State 2/23/24
- Starting pitcher on Opening Day
- Transferred to Kansas with one year of eligibility remaining
- Spent one year in the USC Upstate program (2023)
- 10-3, 3.29 ERA, 90.1 IP, 30 BB, 102 SO in 15 appearances (15 starts) in 2023
- All-Big South First Team in 2023
- Big South All-Tournament Team in 2023
- Set the single-season program record with 102 strikeouts and tied the single-season program record with 10 wins
- One of 22 Division I pitchers with 10 or more wins in 2023
- \bullet His 102 strikeouts were the 41st most in the country in 2023
- Named to the College Baseball Foundation Pitcher of the Year watch list in April 2023
- Spent three years in the Heartland program (2020-22)
- Went 16-1 with a 3.55 ERA in 134.1 innings pitched with 44 walks and 178 strikeouts in 26 career appearances (22 starts) at Heartland
- Posted a 10-0 record with a 1.51 ERA in 65.2 innings pitched with 23 walks and 91 strikeouts in 11 starts in 2022; opponents hit .174 against him
- NJCAA Division II Pitcher of the Year in 2022
- NJCAA First Team All-American in 2022
- NJCAA Region 24/Mid-West Athletic Conference Pitcher of the Year in 2022
- NJCAA Region 24/MWAC First Team in 2022
- Helped Heartland to the No. 3 Seed in the NJCAA DII JUCO World Series in 2022
- Helped Heartland to a NJCAA Region 24/Mid-West Athletic Conference Championship in 2022
- Named the 2019 Wisconsin Interscholastic Athletic Association Division I Southeast Conference Player of the Year

GAME-BY-GAME

#31 Dutton, Reese - 4 appearances (All games)

| Date | Opponent | GS | IP | Н | R | ER | BB | SO | 2B | 3B | HR | WP | BK | HBP | IBB | Score | W-L | Sv | ERA | NP |
|--|---------------------|----|------|----|---|----|----|----|----|----|----|----|----|-----|-----|-------|-----|----|------|-----|
| eb 16 | vs Illinois-Chicago | * | 3.0 | 4 | 3 | 3 | 2 | 3 | 1 | 1 | 0 | 0 | 0 | 0 | 0 | 9-11 | 0-1 | 0 | 9.00 | 56 |
| eb 23 | vs Texas State | * | 5.0 | 4 | 2 | 1 | 1 | 5 | 1 | 0 | 0 | 0 | 0 | 1 | 0 | 7-4 | 1-1 | 0 | 4.50 | 89 |
| // // // // // // // // // // // // // | TEXAS SOUTHERN | * | 7.0 | 3 | 2 | 0 | 4 | 7 | 0 | 0 | 0 | 1 | 0 | 0 | 0 | 11-2 | 2-1 | 0 | 2.40 | 105 |
| Mar 08 | TCU | * | 7.0 | 4 | 1 | 1 | 2 | 8 | 0 | 0 | 0 | 0 | 0 | 0 | 0 | 3-1 | 3-1 | 0 | 2.05 | 94 |
| Totals | | 4 | 22.0 | 15 | 8 | 5 | 9 | 23 | 2 | 1 | 0 | 1 | 0 | 1 | 0 | 30-18 | 3-1 | 0 | 2.05 | - |

| | | | | | K | ANS/ | 18 2 / | JSC UF | PSTA | TE C | ARE | ER: | STAT | S | | | | | | | | | |
|-------|------|------|-----|----|----|------|---------------|--------|------|------|-----|-----|------|----|----|----|-----|------|----|-----|----|-----|-----|
| Year | era | w-l | арр | gs | cg | sho | sv | ip | h | r | er | bb | so | 2b | 3b | hr | bf | bavg | wp | hbp | bk | sfa | sha |
| 2023* | 3.29 | 10-3 | 15 | 15 | 0 | 0/0 | 0 | 90.1 | 80 | 38 | 33 | 30 | 102 | 16 | 0 | 6 | 384 | .234 | 13 | 8 | 0 | 2 | 2 |
| 2024 | 2.05 | 3-1 | 4 | 4 | 0 | 0/0 | 0 | 22.0 | 15 | 8 | 5 | 9 | 23 | 2 | 1 | 0 | 93 | .181 | 1 | 1 | 0 | 0 | 0 |
| TOTAL | 2.05 | 3-1 | 4 | 4 | 0 | 0/0 | 0 | 22.0 | 15 | 8 | 5 | 9 | 23 | 2 | 1 | 0 | 93 | .181 | 1 | 1 | 0 | 0 | 0 |
| All* | 3.04 | 13-4 | 19 | 19 | 0 | 0/0 | 0 | 112.1 | 95 | 46 | 38 | 39 | 125 | 18 | 1 | 6 | 477 | .224 | 14 | 9 | 0 | 2 | 2 |

^{*} Statistics from prior team/school





HUNTER CRANTON

RHP • R-Sr. • 6-3 • 210 • R/R • Newport Beach, Calif. • JSerra Catholic HS/Saddleback College/San Diego St. Twitter/X: @HunterCranton54 • Instagram: @hunter.cran

| SEASON HIGHS | CAREER HIGHS |
|---|----------------------------|
| INNINGS PITCHED 1.1, Kentucky, 2/25/24 | 5.0, vs. Oakland, 2/26/23 |
| STRIKEOUTS 3, vs TCU, 3/8/24 | 5, vs. Valparaiso, 2/19/23 |
| WALKS ALLOWED 1, 3x-last vs Kentucky, 2/25/24 | 4, vs. Valparaiso, 2/19/23 |
| EARNED RUNS | 4, vs. Valparaiso, 2/19/23 |
| BATTERS FACED 7, vs Illinois-Chicago, 2/17/24 | 22, vs. Oakland, 2/26/23 |

NOTES

- Earned the team's first save of the season vs. #3 TCU 3/8/24
- Finished the game for KU in Friday & Saturday wins against #3 TCU
- Has not allowed an earned run in his first seven apps
- Leads the team in pitching appearances (7)
- His velo reached 100 mph vs. #3 TCU 3/9/24
- Appeared in 14 games (six starts) in 2023
- His first five games were starts before coming out of the bullpen eight of his last nine appearances in 2023
- Starter: 1-3, 11.78 ERA, 18.1 IP, 14 BB, 15 SO, .380 BAA in 6 starts
- Reliever: 2-1, 2.38 ERA, 11.1 IP, 2 BB, 8 SO, .256 BAA in 8 apps
- Spent one year at San Diego State and two years in the Saddleback program
- Transferred to Kansas with two years of eligibility remaining
- Opponents' batting average was only .216 in 2022 at SDSU
- Listed among the Top 612 MLB Draft prospects for the 2021 MLB Draft by Perfect Game
- 0-1, 12.60 ERA, 5.0 IP, 4 BB, 6 SO, 2 SV in five appearances as a freshman at Saddleback in 2021
- His 98 mph velocity was the fastest JUCO pitcher in California in 2021
- Ranked the No. 13 incoming JUCO freshman by Perfect Game in 2019
- Named Most Valuable Player of the Boras South Classic as a senior in 2019

GAME-BY-GAME

#32 Cranton, Hunter - 7 appearances (All games)

| Date | Opponent | GS | IP | Н | R | ER | BB | SO | 2B | 3B | HR | WP | BK | HBP | IBB | Score | W-L | Sv | ERA | NP |
|--------|-----------------------|----|-----|---|---|----|----|----|----|----|----|----|----|-----|-----|-------|-----|----|------|----|
| Feb 17 | vs Illinois-Chicago | | 1.0 | 3 | 3 | 0 | 1 | 1 | 0 | 0 | 0 | 0 | 0 | 0 | 0 | 6-13 | 0-0 | 0 | 0.00 | 27 |
| Feb 20 | vs A&M Corpus Christi | | 1.0 | 0 | 0 | 0 | 0 | 1 | 0 | 0 | 0 | 0 | 0 | 0 | 0 | 13-7 | 1-0 | 0 | 0.00 | 10 |
| Feb 23 | vs Texas State | | 1.0 | 1 | 0 | 0 | 1 | 2 | 0 | 0 | 0 | 0 | 0 | 0 | 0 | 7-4 | 1-0 | 0 | 0.00 | 21 |
| Feb 25 | vs Kentucky | | 1.1 | 0 | 0 | 0 | 1 | 1 | 0 | 0 | 0 | 0 | 0 | 0 | 0 | 5-8 | 1-0 | 0 | 0.00 | 18 |
| Mar 03 | TEXAS SOUTHERN | | 0.1 | 0 | 0 | 0 | 0 | 0 | 0 | 0 | 0 | 0 | 0 | 0 | 0 | 11-1 | 1-0 | 0 | 0.00 | 3 |
| Mar 08 | TCU | | 1.0 | 0 | 0 | 0 | 0 | 3 | 0 | 0 | 0 | 0 | 0 | 0 | 0 | 3-1 | 1-0 | 1 | 0.00 | 15 |
| Mar 09 | TCU | | 1.0 | 0 | 0 | 0 | 0 | 0 | 0 | 0 | 0 | 0 | 0 | 0 | 0 | 8-4 | 1-0 | 1 | 0.00 | 10 |
| Totals | | 0 | 6.2 | 4 | 3 | 0 | 3 | 8 | 0 | 0 | 0 | 0 | 0 | 0 | 0 | 53-38 | 1-0 | 1 | 0.00 | - |
| | | | | | | | | | | | | | | | | | | | | |

| | | | | | KA | NSA | S & S/ | AN DII | EGO | ST. | CAR | EER | STAT | TS | | | | | | | | | |
|-------|------|-----|-----|----|----|-----|--------|--------|-----|-----|-----|-----|------|----|----|----|-----|------|----|-----|----|-----|-----|
| Year | era | w-l | арр | gs | cg | sho | sv | ip | h | r | er | bb | so | 2b | 3b | hr | bf | bavg | wp | hbp | bk | sfa | sha |
| 2022* | 3.86 | 0-1 | 6 | 1 | 0 | 0/0 | 0 | 9.1 | 8 | 5 | 4 | 3 | 13 | 4 | 1 | 1 | 40 | .216 | 3 | 0 | 0 | 0 | 0 |
| 2023 | 8.19 | 3-4 | 14 | 6 | 0 | 0/0 | 0 | 29.2 | 41 | 30 | 27 | 16 | 23 | 10 | 0 | 6 | 141 | .336 | 2 | 2 | 0 | 1 | 0 |
| 2024 | 0.00 | 1-0 | 7 | 0 | 0 | 0/0 | 1 | 6.2 | 4 | 3 | 0 | 3 | 8 | 0 | 0 | 0 | 26 | .182 | 0 | 0 | 0 | 0 | 1 |
| TOTAL | 6.69 | 4-4 | 21 | 6 | 0 | 0/0 | 1 | 36.1 | 45 | 33 | 27 | 19 | 31 | 10 | 0 | 6 | 167 | .313 | 2 | 2 | 0 | 1 | 1 |
| All* | 6.11 | 4-5 | 27 | 7 | 0 | 0/0 | 1 | 45.2 | 53 | 38 | 31 | 22 | 44 | 14 | 1 | 7 | 207 | .293 | 5 | 2 | 0 | 1 | 1 |

^{*} Statistics from prior team/school





KOLBY DOUGAN

RHP • Sr. • 5-10 • 185 • R/R • Topeka, Kan. • Seaman HS/Cloud County Community College Twitter/X: @kolbydougan17 • Instagram: @kolbydougan13

| SEASON HIGHS | CAREER HIGHS |
|---|---------------------------------------|
| INNINGS PITCHED 1.0, 3x-last vs TCU, 3/10/24 | 3.1, at Belmont, 3/5/23 |
| STRIKEOUTS 2, vs Illinois-Chicago, 2/17/24 | 6, at New Orleans, 2/27/22 |
| WALKS ALLOWED 3, vs Illinois-Chicago, 2/17/24 | 5, at Oklahoma, 4/29/23 |
| EARNED RUNS 1, vs Illinois-Chicago, 2/17/24 | 6, at Missouri State, 3/16/22 |
| BATTERS FACED 6, vs Illinois-Chicago, 2/17/24 | 15, 2x-last vs. Kansas State, 5/26/23 |

NOTES

- His last two appearances have been scoreless
- Appeared in 24 games out of the bullpen in 2023
- Tied for the second most strikeouts on the team (54)
- His 12.68 SO/9 inn. led the team (min. 5.0 IP) and were the fourth most in a single season in program history
- Did not allow an earned run in seven of eight apps from 4/11-5/7/23
- At least 1 SO in 11 of his final 12 apps and 20 of 24 apps overall in 2023
- Multiple strikeouts in 15 of 24 appearances in 2023
- 12 of his appearances were more than 1.0 inning in
- Appeared in 27 games out of the bullpen in 2022
- Tied for the most regular season pitching apps in the Big 12 (27) in 2022
- Led the team in appearances (27); second on the team in strikeouts (44) in 2022
- At least one strikeout in 24 of his 27 appearances in 2022
- Earned his first career save at Kansas State 5/6/22
- Spent one year in the Cloud County program
- Transferred to Kansas with three years of eligibility remaining
- All-KJCCC West second team
- 8-5, 3.86 ERA, 70.0 IP, .215 BAA, 26 BB, 100 SO, 1.17 WHIP in 14 starts at Cloud County CC in 2021
- Went at least 5.0 innings in nine of his 14 starts

GAME-BY-GAME

#34 Dougan, Kolby - 3 appearances (All games)

| Date Feb 17 | Opponent vs Illinois-Chicago | GS | 1 P 1.0 | Н 0 | R 1 | ER 1 | BB 3 | so 2 | 2B 0 | 3 B 0 | HR 0 | WP 0 | BK 0 | HBP 0 | IBB 0 | Score 6-13 | W-L 0-1 | Sv 0 | ERA 9.00 | NP 32 |
|----------------|------------------------------|----|-------------------|--------|---------------|---------|-------------|---------|----------------|-----------------|---------|----------------|----------------|--------------|--------------|---------------|-------------------|----------------|-----------------|----------|
| Feb 25 | vs Kentucky | | 1.0 | 0 | 0 | 0 | 0 | 1 | 0 | 0 | 0 | 0 | 0 | 0 | 0 | 5-8 | 0-1 | 0 | 4.50 | 13 |
| Mar 10 | TCU | | 1.0 | 0 | 0 | 0 | 0 | 0 | 0 | 0 | 0 | 0 | 0 | 0 | 0 | 4-13 | 0-1 | 0 | 3.00 | - 8 |
| Totals | · | 0 | 3.0 | 0 | 1 | 1 | 3 | 3 | 0 | 0 | 0 | 0 | 0 | 0 | 0 | 15-34 | 0-1 | 0 | 3.00 | _ |

| | | | | | | | KAN | ISAS (| CAR | ER: | STAT | S | | | | | | | | | | | |
|-------|------|-----|-----|----|----|-----|-----|--------|-----|-----|------|----|-----|----|----|----|-----|------|----|-----|----|-----|-----|
| Year | era | w-l | арр | gs | cg | sho | sv | ip | h | r | er | bb | so | 2b | 3b | hr | bf | bavg | wp | hbp | bk | sfa | sha |
| 2022 | 7.75 | 1-3 | 27 | 0 | 0 | 0/0 | 1 | 38.1 | 44 | 37 | 33 | 26 | 44 | 10 | 1 | 11 | 185 | .282 | 3 | 2 | 2 | 1 | 0 |
| 2023 | 5.40 | 2-0 | 24 | 0 | 0 | 0/1 | 1 | 38.1 | 35 | 26 | 23 | 26 | 54 | 8 | 1 | 6 | 179 | .241 | 8 | 2 | 0 | 2 | 4 |
| 2024 | 3.00 | 0-1 | 3 | 0 | 0 | 0/0 | 0 | 3.0 | 0 | 1 | 1 | 3 | 3 | 0 | 0 | 0 | 11 | .000 | 0 | 0 | 0 | 0 | 0 |
| TOTAL | 6.44 | 3-4 | 54 | 0 | 0 | 0/1 | 2 | 79.2 | 79 | 64 | 57 | 55 | 101 | 18 | 2 | 17 | 375 | .256 | 11 | 4 | 2 | 3 | 4 |





ETHAN BRADFORD

LHP • Sr. • 6-4 • 210 • L/L • Lawrence, Kan. • Free State HS/Nebraska Twitter/X: @EthanBradford35 • Instagram: @ethanbradford35

 SEASON HIGHS
 CAREER HIGHS

 INNINGS PITCHED
 1.0, 3x-last vs TCU, 3/10/24
 5.1, vs. Wichita State, 3/8/23

 STRIKEOUTS
 3, vs Texas Southern, 3/2/24
 5, at Samford, 5/12/23

 WALKS ALLOWED
 2, vs TCU, 3/10/24
 3, 5x-last at Texas Tech, 5/19/23

 EARNED RUNS
 2, vs TCU, 3/10/24
 5, 2x-last at Oklahoma, 4/30/23

 BATTERS FACED
 8, vs TCU, 3/10/24
 21, vs. Texas, 5/6/23

NOTES

- Appeared in 18 games (eight starts) in 2023
- Starter: 2-4, 8.71 ERA, 20.2 IP, 12 BB, 15 SO, .329 BAA in 8 starts
- Reliever: 0-1, 3.63 ERA, 22.1 IP, 11 BB, 20 SO, .258 BAA in 10 apps
- Four of five relief apps were scoreless from 4/26-5/12/23
- Only Jayhawk in 2023 with 5.0 innings of scoreless relief vs. Texas 5/6/23
- First career save vs. Creighton 3/29/23 (1.0 IP, 1 H, 0 R, 0 BB, 1 SO)
- Lawrence kid; started home opener in 2023
- Spent three years in the Nebraska program
- Transferred to Kansas with two years of eligibility remaining
- No. 36 MLB Draft prospect for 2023 in the Big 12 by D1 Baseball
- Academic All-Big Ten selection twice (2021, 2022)
- Nebraska Scholar-Athlete Honor Roll (Fall 2019, 2020, 2021; Spring 2020, 2022)
- Attended Free State High School in Lawrence, Kansas
- Went 7-1 with a 0.56 ERA and 81 strikeouts to help the team to a regional title and runner-up finish at the state tournament as a senior in 2019
- First-team selection to the all-state team and All-Sunflower League Team
- Earned pitcher-of-the-year accolades for Class 6A and the Sunflower League in 2019
- Named PBR Kansas Baseball Player of the Year in addition to earning a spot on the Rawlings/ABCA All-Region team in 2019
- Threw a no-hitter against Jefferson City and a completegame shutout in the first game of the state tournament in 2019
- Went 8-2 with a 2.29 ERA and 39 strikeouts to help Free State to a regional championship as a junior in 2018

GAME-BY-GAME

#35 Bradford, Ethan - 4 appearances (All games)

| Date | Opponent | GS | IP | н | R | ER | BB | SO | 2B | 3B | HR | WP | BK | HBP | IBB | Score | W-L | Sv | ERA | NP |
|----------------|---------------------|----|-----|---|---|----|----|----|----|----|----|----|----|-----|-----|-------|-----|----|--------|----|
| Date Feb 18 | vs Illinois-Chicago | | 0.0 | 2 | 1 | 1 | 1 | 0 | 0 | 0 | 0 | 0 | 0 | 0 | 0 | 8-2 | 0-0 | 0 | 999.00 | 15 |
| Feb 25 | vs Kentucky | | 1.0 | 0 | 0 | 0 | 0 | 0 | 0 | 0 | 0 | 0 | 0 | 0 | 0 | 5-8 | 0-0 | 0 | 9.00 | 10 |
| Mar 02 | TEXAS SOUTHERN-2 | | 1.0 | 0 | 0 | Ó | 1 | 3 | 0 | 0 | 0 | 0 | 0 | 0 | 0 | 10-3 | 0-0 | 0 | 4.50 | 24 |
| Mar 10 | TCU | | 1.0 | 3 | 2 | 2 | 2 | 0 | 0 | 0 | 0 | 2 | 0 | 0 | 0 | 4-13 | 0-0 | 0 | 9.00 | 39 |
| Totals | | 0 | 3.0 | 5 | 3 | 3 | 4 | 3 | 0 | 0 | 0 | 2 | 0 | 0 | 0 | 27-26 | 0-0 | 0 | 9.00 | |

| | | | | | ŀ | (ANS | SAS & | NEBR | ASK | A C | AREE | R S | TATS | | | | | | | | | | |
|-------|------|-----|-----|----|----|------|-------|------|-----|-----|------|-----|------|----|----|----|-----|------|----|-----|----|-----|-----|
| Year | era | w-l | арр | gs | cg | sho | sv | ip | h | r | er | bb | so | 2b | 3b | hr | bf | bavg | wp | hbp | bk | sfa | sha |
| 2020* | 6.75 | 0-0 | 2 | 0 | 0 | 0/0 | 0 | 2.2 | 1 | 2 | 2 | 3 | 4 | 0 | 0 | 0 | 12 | .111 | 0 | 0 | 0 | 0 | 0 |
| 2021* | 0.00 | 0-0 | 3 | 0 | 0 | 0/0 | 0 | 3.1 | 1 | 2 | 0 | 6 | 3 | 0 | 0 | 0 | 17 | .100 | 1 | 0 | 0 | 1 | 0 |
| 2022* | 4.76 | 0-0 | 4 | 0 | 0 | 0/0 | 0 | 5.2 | 6 | 3 | 3 | 3 | 3 | 1 | 0 | 0 | 24 | .300 | 1 | 0 | 0 | 0 | 0 |
| 2023 | 6.07 | 2-5 | 18 | 8 | 0 | 0/1 | 2 | 43.0 | 49 | 30 | 29 | 23 | 35 | 6 | 3 | 0 | 204 | .292 | 2 | 8 | 0 | 2 | 3 |
| 2024 | 9.00 | 0-0 | 4 | 0 | 0 | 0/0 | 0 | 3.0 | 5 | 3 | 3 | 4 | 3 | 0 | 0 | 0 | 18 | .385 | 2 | 0 | 0 | 1 | 0 |
| TOTAL | 6.26 | 2-5 | 22 | 8 | 0 | 0/1 | 2 | 46.0 | 54 | 33 | 32 | 27 | 38 | 6 | 3 | 0 | 222 | .298 | 4 | 8 | 0 | 3 | 3 |
| All* | 5.77 | 2-5 | 31 | 8 | 0 | 0/1 | 2 | 57.2 | 62 | 40 | 37 | 39 | 48 | 7 | 3 | 0 | 275 | .282 | 6 | 8 | 0 | 4 | 3 |

^{*} Statistics from prior team/school



PATRICK **STEITZ**

RHP • Jr. • 6-8 • 200 • R/R • Peoria, Ariz. • Liberty HS/Central Arizona College Twitter/X: @Patricksteitz35 • Instagram: @_pattriick

| SEASON HIGHS | CAREER HIGHS |
|---|---|
| INNINGS PITCHED 6.0, vs Illinois-Chicago, 2/18/24 | 6.0, vs Illinois-Chicago, 2/18/24 |
| | 5, vs Illinois-Chicago, 2/18/24 |
| WALKS ALLOWED 2, 2x-last vs TCU, 3/10/24 | 2, 2x-last vs TCU, 3/10/24 |
| EARNED RUNS 1, 2x-last vs TCU, 3/10/24 | 1, 2x-last vs TCU, 3/10/24 |
| BATTERS FACED 22, vs Kentucky, 2/25/24 | 22, vs Kentucky, 2/25/24 |
| STRIKEOUTS 5, vs Illinois-Chicago, 2/18/24 WALKSALLOWED 2, 2x-last vs TCU, 3/10/24 EARNED RUNS 1, 2x-last vs TCU, 3/10/24 | 5, vs Illinois-Chicago, 2/18/24 2, 2x-last vs TCU, 3/10/24 1, 2x-last vs TCU, 3/10/24 |

NOTES

- Started on Sunday each of the first four weekends
- Ranks third in the Big 12 in ERA (0.96)
- W, 5.0 IP, 2 H, 0 R, 1 BB, 3 SO vs. Texas Southern 3/3/24; only allowed one of 17 BF to reach second hase
- W, 6.0 IP, 4 H, 0 R, 0 BB, 5 SO vs. Illinois-Chicago 2/18/24; only allowed one of 21 BF to reach second
- Transferred to Kansas with two years of eligibility remaining
- Spent two years in the Central Arizona program (2022-23)
- NJCAA DI Third Team All-American in 2023
- Career: 18-4, 2.17 ERA, 133.0 IP, 31 BB, 165 SO, 0.93 WHIP in 28 appearances (25 starts)
- 2023: 9-1, 1.06 ERA, 76.2 IP, 10 BB, 109 SO, 0.65 WHIP in 14 appearances (13 starts)
- 2022: 9-3, 3.67 ERA, 56.1 IP, 21 BB, 56 SO in 14 appearances (12 starts)
- Helped Central Arizona win the NJCAA Division I World Series in 2022
- Ranked 220th on the 2022 Perfect Game Top 500 JUCO Prospect List
- Played four years of baseball at Liberty High School in Peoria, Arizona
- Ranked the No. 3 ranked right-handed pitcher in the state of Arizona, and the No. 8 overall prospect in the state according to Perfect Game in 2021
- All-State selection
- All-West Valley Preps Second Team
- Helped his team win the 6A State Championship
- Threw a complete game in the semifinals of the state tournament
- Also played basketball for four years at Liberty

GAME-BY-GAME

#36 Steitz, Patrick - 4 appearances (All games)

| Date | Opponent | GS | IP | н | R | ER | BB | SO | 2B | 3B | HR | WP | BK | HBP | IBB | Score | W-L | Sv | ERA | NP |
|--------|---------------------|----|------|----|---|----|----|----|----|----|----|----|----|-----|-----|-------|-----|----|------|----|
| Feb 18 | vs Illinois-Chicago | * | 6.0 | 4 | 0 | 0 | 0 | 5 | 1 | 0 | 0 | 1 | 0 | 0 | 0 | 8-2 | 1-0 | 0 | 0.00 | 92 |
| Feb 25 | vs Kentucky | * | 3.2 | 7 | 7 | 1 | 2 | 3 | 0 | 1 | 1 | 1 | 0 | 1 | 0 | 5-8 | 1-1 | 0 | 0.93 | 91 |
| Mar 03 | TEXAS SOUTHERN | * | 5.0 | 2 | 0 | 0 | 1 | 3 | 0 | 0 | 0 | 0 | 0 | 1 | 0 | 11-1 | 2-1 | 0 | 0.61 | 62 |
| Mar 10 | TCU | * | 4.0 | 3 | 1 | 1 | 2 | 3 | 3 | 0 | 0 | 0 | 0 | 0 | 0 | 4-13 | 2-1 | 0 | 0.96 | 72 |
| Totals | | 4 | 18.2 | 16 | 8 | 2 | 5 | 14 | 4 | 1 | 1 | 2 | 0 | 2 | 0 | 28-24 | 2-1 | 0 | 0.96 | |

| | | | | | | | KAN | SAS C | ARE | ER S | TAT | S | | | | | | | | | | | |
|-------|------|-----|-----|----|----|-----|-----|-------|-----|------|-----|----|----|----|----|----|----|------|----|-----|----|-----|-----|
| Year | era | w-l | арр | gs | cg | sho | sv | ip | h | r | er | bb | so | 2b | 3b | hr | bf | bavg | wp | hbp | bk | sfa | sha |
| 2024 | 0.96 | 2-1 | 4 | 4 | 0 | 0/0 | 0 | 18.2 | 16 | 8 | 2 | 5 | 14 | 4 | 1 | 1 | 76 | .232 | 2 | 2 | 0 | 0 | 0 |
| TOTAL | 0.96 | 2-1 | 4 | 4 | 0 | 0/0 | 0 | 18.2 | 16 | 8 | 2 | 5 | 14 | 4 | 1 | 1 | 76 | .232 | 2 | 2 | 0 | 0 | 0 |





GRANT ADLER

RHP • Sr. • 6-3 • 200 • R/R • Wichita, Kan. • Derby HS/Cowley Community College/Wichita State Twitter/X: @adler_07 • Instagram: @grantadler_

| | SEASON HIGHS | CAREER HIGHS' |
|----------------------|--------------------------------------|---------------------------------|
| INNINGS PITCHED | 2.2, vs Illinois-Chicago, 2/17/24 | 9.0, vs. East Carolina, 4/23/23 |
| STRIKEOUTS | 4, 2x-last vs Texas Southern, 3/1/24 | 11, at Utah Tech, 2/25/23 |
| WALKS ALLOWED | 3, vs Illinois-Chicago, 2/17/24 | 4, at Tulane, 4/16/23 |
| EARNED RUNS | 3, vs Texas Southern, 3/2/24 | 5, at Long Beach State, 2/19/23 |
| BATTERS FACED | 14, vs Illinois-Chicago, 2/17/24 | 31, vs. East Carolina, 4/23/23 |

*at Wichita State

NOTES

- Made his first start of the season vs. Texas Southern 3/2/24
- Transferred to Kansas with one year of eligibility remaining
- Spent one year in the Wichita State program (2023)
- Named the American Athletic Conference (AAC) Newcomer Pitcher of the Year in 2023
- 5-4, 2.55 ERA, 77.2 IP, 23 BB, 75 SO in 14 appearances (14 starts)
- Led the AAC with a 2.55 ERA over 77.2 innings pitched in 2023
- Seven starts of at least six innings
- Tossed a complete game shutout against No. 7-ranked East Carolina on April 23, 2023
- Spent two years in the Cowley program (2021-22)
- All-Region VI First Team in 2022
- All-KJCCC First Team in 2022
- KJCCC East Division Pitcher of the Year in 2022
- All-KJCCC Second Team in 2021
- Career: 19-2, 3.35 ERA, 147.2 IP, 41 BB, 158 SO, 1.08 WHIP in 33 appearances (31 starts)
- 2022: 12-2, 3.18 ERA, 87.2 IP, 16 BB, 85 SO, 3 CG in 19 appearances (18 starts)
- Helped lead Cowley to a runner-up finish at the 2022 NJCAA Division I World Series
- 2021: 7-0, 3.60 ERA, 60.0 IP, 25 BB, 73 SO in 14 appearances (13 starts)
- Played four years of baseball at Derby High School in Derby, Kansas
- Also played football and basketball at Derby
- All-State selection in baseball and football
- All-Metro in baseball
- All-Conference in basketball
- · His cousin, Eric Adler is in the Chicago White Sox organization

GAME-BY-GAME


| ¥39 | Adler. | Grant - 4 | appearances | (All games) |
|-----|--------|-----------|-------------|-------------|

| Date | Opponent | GS | IΡ | Н | R | ER | BB | SO | 2B | 3B | HR | WP | BK | HBP | IBB | Score | W-L | Sv | ERA | NP |
|--------|-----------------------|----|-----|---|---|----|----|----|----|----|----|----|----|-----|-----|-------|-----|----|------|----|
| Feb 17 | vs Illinois-Chicago | | 2.2 | 3 | 2 | 2 | 3 | 4 | 0 | 0 | 0 | 0 | 0 | 0 | 0 | 6-13 | 0-0 | 0 | 6.75 | 59 |
| Feb 20 | vs A&M Corpus Christi | | 2.0 | 1 | 1 | 0 | 1 | 3 | 0 | 0 | 0 | 0 | 0 | 0 | 0 | 13-7 | 0-0 | 0 | 3.86 | 40 |
| Feb 24 | vs Washington State | | 0.2 | 1 | 1 | 1 | 0 | 0 | 0 | 0 | 1 | 0 | 0 | 0 | 0 | 4-5 | 0-1 | 0 | 5.06 | 17 |
| Mar 02 | TEXAS SOUTHERN-2 | * | 2.0 | 3 | 3 | 3 | 1 | 4 | 1 | 0 | 0 | 0 | 0 | 0 | 0 | 10-3 | 0-1 | 0 | 7.36 | 54 |
| Totals | | 1 | 7.1 | 8 | 7 | 6 | 5 | 11 | 1 | 0 | 1 | 0 | 0 | 0 | 0 | 33-28 | 0-1 | 0 | 7.36 | - |

| | | | | | KA | NSAS | S & W | ICHIT | A ST | ATE | CAR | EER | STA | TS | | | | | | | | | |
|-------|------|-----|-----|----|----|------|-------|-------|------|-----|-----|-----|-----|----|----|----|-----|------|----|-----|----|-----|-----|
| Year | era | w-l | арр | gs | cg | sho | sv | ip | h | r | er | bb | so | 2b | 3b | hr | bf | bavg | wp | hbp | bk | sfa | sha |
| 2023* | 2.55 | 5-4 | 14 | 14 | 1 | 1/0 | 0 | 77.2 | 75 | 36 | 22 | 23 | 75 | 11 | 1 | 5 | 334 | .248 | 6 | 6 | 0 | 1 | 2 |
| 2024 | 7.36 | 0-1 | 4 | 1 | 0 | 0/0 | 0 | 7.1 | 8 | 7 | 6 | 5 | 11 | 1 | 0 | 1 | 36 | .258 | 0 | 0 | 0 | 0 | 0 |
| TOTAL | 7.36 | 0-1 | 4 | 1 | 0 | 0/0 | 0 | 7.1 | 8 | 7 | 6 | 5 | 11 | 1 | 0 | 1 | 36 | .258 | 0 | 0 | 0 | 0 | 0 |
| All* | 2.96 | 5-5 | 18 | 15 | 1 | 1/0 | 0 | 85.0 | 83 | 43 | 28 | 28 | 86 | 12 | 1 | 6 | 370 | .249 | 6 | 6 | 0 | 1 | 2 |

^{*} Statistics from prior team/school





TEGAN CAIN

RHP • Jr. • 6-0 • 200 • L/R • Ellis, Kan. • Ellis HS/Barton Community College

Twitter/X: @TeganCain10 • Instagram: @tegan.cain9

SEASON HIGHS CAREER HIGHS

INNINGS PITCHED 2.0, vs Texas A&M Corpus Christi, 2/20/24

STRIKEOUTS 3, 3x-last vs TCU, 3/8/24 **WALKSALLOWED** 2, vs Illinois-Chicago, 2/16/24

EARNED RUNS 4, vs Texas A&M Corpus Christi, 2/20/24 **BATTERS FACED** 11, vs Texas A&M Corpus Christi, 2/20/24

2.0, vs Texas A&M Corpus Christi, 2/20/24

3, 3x-last vs TCU, 3/8/24 2, vs Illinois-Chicago, 2/16/24

4, vs Texas A&M Corpus Christi, 2/20/24

11, vs Texas A&M Corpus Christi, 2/20/24

NOTES

- His last four apps have been scoreless; pitched against #3 TCU on consecutive days and retired five of six batters via strikeout
- At least 1 SO in all six apps; multiple SO in five apps
- Made his first career start as a Jayhawk vs. TAMUCC 2/20/24
- Transferred to Kansas with two years of eligibility remaining
- Spent two years in the Barton program (2022-23)
- Second Team All-KJCCC West starting pitcher in 2023
- Career: 9-4, 4.31 ERA, 108.2 IP, 47 BB, 136 SO in 29 appearances (23 starts)
- 2023: 8-3, 3.82 ERA, 73.0 IP, 31 BB, 93 SO, 2 CG in 15 appearances (15 starts)
- His 93 strikeouts in 2023 were the fifth-most in a single season at Barton
- His eight wins were tied for ninth-most in a single season at Barton
- Struck out five or more hitters in 12 of his 15 starts, including a career-high nine on two separate occasions
- Held opponents to a .207 batting average in 2023
- Helped Barton become Jayhawk West Champions in 2022 and 2023
- 2022: 1-1, 5.30 ERA, 35.2 IP, 16 BB, 43 SO in 14 appearances (eight starts)
- Played four years of baseball at Ellis High School in Ellis Kansas
- Went 20-2 with a 2.12 ERA in 102.1 innings pitched with 50 walks and 203 strikeouts in his high school career
- Set single-season school records in 2021 in wins (9), strikeouts (108) and ERA (0.40)
- All-State First Team pitcher in 2019 and 2021
- All-State Second Team outfielder in 2018
- 2-1a Player of the Year in baseball in 2021
- Helped his team become Sub-State Champions in baseball in 2021

GAME-BY-GAME

#40 Cain, Tegan - 6 appearances (All games)

| Date | Opponent | GS | IP | н | R | ER | BB | so | 2B | 3B | HR | WP | BK | HBP | IBB | Score | W-L | Sv | ERA | NP |
|--------|-----------------------|----|-----|---|---|----|----|----|----|----|----|----|----|-----|-----|-------|-----|----|-------|----|
| Feb 16 | vs Illinois-Chicago | | 1.1 | 2 | 2 | 2 | 2 | 2 | 0 | 0 | 0 | 0 | 0 | 0 | 0 | 9-11 | 0-0 | 0 | 13.50 | 34 |
| Feb 20 | vs A&M Corpus Christi | * | 2.0 | 5 | 4 | 4 | 0 | 1 | 1 | 0 | 0 | 0 | 0 | 1 | 0 | 13-7 | 0-0 | 0 | 16.20 | 30 |
| Feb 25 | vs Kentucky | | 1.1 | 1 | 0 | 0 | 0 | 3 | 0 | 0 | 0 | 0 | 0 | 0 | 0 | 5-8 | 0-0 | 0 | 11.57 | 22 |
| Mar 02 | TEXAS SOUTHERN-1 | | 1.0 | 1 | 0 | 0 | 0 | 3 | 0 | 1 | 0 | 0 | 0 | 1 | 0 | 9-1 | 0-0 | 0 | 9.53 | 23 |
| Mar 08 | TCU | | 1.0 | 0 | 0 | 0 | 0 | 3 | 0 | 0 | 0 | 0 | 0 | 0 | 0 | 3-1 | 0-0 | 0 | 8.10 | 12 |
| Mar 09 | TCU | | 1.0 | 0 | 0 | 0 | 1 | 2 | 0 | 0 | 0 | 0 | 0 | 1 | 0 | 8-4 | 0-0 | 0 | 7.04 | 20 |
| Totals | | 1 | 7.2 | 9 | 6 | 6 | 3 | 14 | 1 | 1 | 0 | 0 | 0 | 3 | 0 | 47-32 | 0-0 | 0 | 7.04 | _ |
| | | | | | | | | | | | | | | | | | | | | |

| | KANSAS CAREER STATS | | | | | | | | | | | | | | | | | | | | | | |
|-------|---------------------|-----|-----|----|----|-----|----|-----|---|---|----|----|----|----|----|----|----|------|----|-----|----|-----|-----|
| Year | era | w-l | арр | gs | cg | sho | sv | ip | h | r | er | bb | so | 2b | 3b | hr | bf | bavg | wp | hbp | bk | sfa | sha |
| 2024 | 7.04 | 0-0 | 6 | 1 | 0 | 0/0 | 0 | 7.2 | 9 | 6 | 6 | 3 | 14 | 1 | 1 | 0 | 36 | .333 | 0 | 3 | 0 | 0 | 3 |
| TOTAL | 7.04 | 0-0 | 6 | 1 | 0 | 0/0 | 0 | 7.2 | 9 | 6 | 6 | 3 | 14 | 1 | 1 | 0 | 36 | .333 | 0 | 3 | 0 | 0 | 3 |





CHASE JANS

OF • Jr. • 6-0 • 190 • R/R • Overland Park, Kan. • Blue Valley HS Twitter/X: @ChaseJans • Instagram: @chasejans

| | SEASON HIGHS | CAREER HIGHS |
|--------------|---|--|
| HITS | 1, 3x-last vs Texas Southern, 3/2/24 | 5, vs. Kansas State, 4/16/23 |
| DOUBLES | | 2, vs. Missouri State, 4/4/23 |
| TRIPLES | | 1, 2x-last at The Citadel, 3/19/23 |
| HOME RUNS | | 2, at Charleston Southern, 3/9/22 |
| RBI | 1, vs Kentucky, 2/25/24 | 9, vs. Kansas State, 4/16/23 |
| RUNS | 2, vs Illinois-Chicago, 2/16/24 | 4, 2x-last vs. Kansas State, 4/16/23 |
| WALKS | 1, 2x-last vs Texas A&M Corpus Christi, 2/20/24 | 2, 4x-last vs. Texas Southern, 4/11/23 |
| STOLEN BASES | 2, vs Texas Southern, 3/2/24 | 2, vs Texas Southern, 3/2/24 |

NOTES

- Starting left fielder on Opening Day
- All-Big 12 Second Team outfield in 2023
- Appeared in 53 games (50 starts in LF) in 2023
- Tied for the most stolen bases on the team (7), second in batting average (.314), slugging percentage (.531), hits (65) and RBI (50), third in total bases (110) and OPS (.917), tied for third in home runs (10) and runs (36), fourth in walks (23) and tied for fourth in doubles (13) in 2023
- His batting average remained over .300 for his final 46 games in 2023
- Featured on SportsCenter for the third time with the No. 7 play 5/24/23
- Slugged .598 with 6 2B, 6 HR, 25 RBI, 18 R over the final 21 games in 2023
- Homered in back-to-back games for the first time in his career at Samford 5/11-5/12/23
- Had 10 HR in 2023 compared to 3 HR in 2022
- 15-game on-base streak from 4/16-5/12/23
- Featured on SportsCenter for the second time with the No. 3 play 5/11/23
- Tied the program record with 9 RBI vs. K-State 4/16/23; went 5-for-7 with a double, grand slam, and four runs scored (5 hits were a career high, 4 runs tied a career high, first career grand slam)
- \bullet Featured on SportsCenter's Top 10 plays with the No. 2 play 4/14/23
- Career-high 24-game on-base streak 2/19-4/7/23; longest by a Jayhawk since Tavian Josenberger had a 29-game on-base streak during the 2021 season
- 17 multi-hit games; 12 multi-RBI games in 2023
- Career-high 17-game hitting streak from 2/19-3/25/23
- \bullet Inside-the-park home run at Belmont 3/5/23
- Starting left fielder on Opening Day in 2023
- No. 17 MLB Draft prospect for 2024 in the Big 12 by Perfect Game
- • No. 29 MLB Draft prospect for 2024 in the Big 12 by D1 Baseball
- Appeared in 33 games (20 starts 16 in CF, four in RF) in 2022
- Hit two home runs in his first career start at Charleston Southern 3/9/22 (2-for-2, 2 HR, 2 RBI, 2 BB, 4 R)
- Singled in his first career at-bat vs. Illinois 2/19/22
- No.1 outfielder in Kansas by Perfect Game and Prep Baseball Report
- Played on the Kansas City Royals Scout Team
- Also played football in HS

GAME-BY-GAME

#42 Jans, Chase - 11 games (All games)

| Date | Opponent | Pos | AB | R | н | RBI | 2B | 3B | HR | BB | SB | CS | HBP | SAC | SF | GDP | K | PO | Α | Е | Avg |
|--------|-----------------------|-------|----|---|-----|-----|----|----|----|----|----|----|-----|-----|----|-----|-----|-----|---|----|------|
| Feb 16 | vs Illinois-Chicago | *of | 3 | 2 | 0 | 0 | 0 | 0 | 0 | 1 | 0 | 0 | 1 | 0 | 0 | 1 | 0 | 0 | 0 | 0 | .000 |
| Feb 17 | vs Illinois-Chicago | *of | 2 | 0 | 0 | 0 | 0 | 0 | 0 | 0 | 0 | 0 | 0 | 0 | 0 | 0 | 2 | 1 | 0 | 0 | .000 |
| Feb 20 | vs A&M Corpus Christi | of | 0 | 0 | 0 | 0 | 0 | 0 | 0 | 1 | 0 | 0 | 0 | 0 | 0 | 0 | 0 | 1 | 0 | 0 | .000 |
| Feb 23 | vs Texas State | pr/of | 0 | 1 | 0 | 0 | 0 | 0 | 0 | 0 | 0 | 0 | 0 | 0 | 0 | 0 | 0 | 0 | 0 | 0 | .000 |
| Feb 24 | vs Washington State | *of | 4 | 0 | 1 | 0 | 0 | 0 | 0 | 0 | 0 | 0 | 0 | 0 | 0 | 0 | 2 | 3 | 0 | 0 | .111 |
| Feb 25 | vs Kentucky | ph | 1 | 0 | - 1 | - 1 | 0 | 0 | 0 | 0 | 0 | 0 | 0 | 0 | 0 | 0 | 0 | 0 | 0 | 0 | .200 |
| Mar 01 | TEXAS SOUTHERN | of | 0 | 0 | 0 | 0 | 0 | 0 | 0 | 0 | 0 | 0 | 0 | 0 | 0 | 0 | 0 | 0 | 0 | 0 | .200 |
| Mar 02 | TEXAS SOUTHERN-1 | *of | 3 | 0 | 0 | 0 | 0 | 0 | 0 | 0 | 0 | 0 | 0 | 0 | 0 | 0 | 1 | 1 | 0 | 0 | .154 |
| Mar 02 | TEXAS SOUTHERN-2 | pr/of | 1 | 1 | 1 | 0 | 0 | 0 | 0 | 0 | 2 | 0 | 0 | 0 | 0 | 0 | 0 | 0 | 0 | 0 | .214 |
| Mar 08 | TCU | *of | 4 | 0 | 0 | 0 | 0 | 0 | 0 | 0 | 0 | 0 | 0 | 0 | 0 | 0 | - 1 | - 1 | 0 | 0 | .167 |
| Mar 09 | TCU | of | 1_ | 0 | 0 | 0 | 0 | 0 | 0 | 0 | 0 | 0 | 0 | 0 | 0 | 0 | 1_ | 0 | 0 | 0_ | .158 |
| Totals | | 5gs | 19 | 4 | 3 | - 1 | 0 | 0 | 0 | 2 | 2 | 0 | 1 | 0 | 0 | 1 | 7 | 7 | 0 | 0 | .158 |

On base pct. .273 • Slugging pct. .158

| | | | | | | | KAI | NSA: | S CA | REE | R STA | TS | | | | | | | | | | | |
|-------|------|-------|-----|----|----|----|-----|------|------|-----|-------|----|-----|----|-----|------|----|----|--------|-----|---|---|-------|
| Year | avg | gp-gs | ab | r | h | 2b | 3b | hr | rbi | tb | slg% | bb | hbp | so | gdp | ob% | sf | sh | sb-att | ро | а | е | fld% |
| 2022 | .194 | 33-20 | 62 | 10 | 12 | 0 | 1 | 3 | 5 | 23 | .371 | 3 | 0 | 18 | 1 | .231 | 0 | 0 | 3-3 | 35 | 0 | 1 | .972 |
| 2023 | .314 | 53-50 | 207 | 36 | 65 | 13 | 1 | 10 | 50 | 110 | .531 | 23 | 5 | 60 | 3 | .386 | 6 | 0 | 7-7 | 105 | 2 | 2 | .982 |
| 2024 | .158 | 11-5 | 19 | 4 | 3 | 0 | 0 | 0 | 1 | 3 | .158 | 2 | 1 | 7 | 1 | .273 | 0 | 0 | 2-2 | 7 | 0 | 0 | 1.000 |
| TOTAL | .278 | 97-75 | 288 | 50 | 80 | 13 | 2 | 13 | 56 | 136 | .472 | 28 | 6 | 85 | 5 | .348 | 6 | 0 | 12-12 | 147 | 2 | 3 | .980 |





J'BRIELL **EASLEY**

RHP • R-Jr. • 6-2 • 245 • R/R • Shawnee, Okla. • Shawnee HS/Cowley Community College Twitter/X: @jayeasley01 • Instagram: @jbrielleasley

| SEASON HIGHS | CAREER HIGHS |
|-----------------|--------------|
| INNINGS PITCHED | |
| STRIKEOUTS | |
| WALKSALLOWED | |
| EARNED RUNS | |
| BATTERS FACED | |
| | • |


NOTES

- Transferred to Kansas with two years of eligibility remaining
- Enrolled at Kansas in Jan. 2023 and missed the 2023 season with an injury
- Spent two and a half years in the Cowley program
- KJCCC East Pitcher of the Year in 2021
- All-KJCCC First Team starting pitcher in 2021
- Career: 13-1, 5.79 ERA, 87.0 IP, 46 BB, 113 SO, 3 CG in 28 appearances (22 starts)
- Threw a 7-inning complete game no-hitter on April 9, 2021 against Coffeyville Community College
- Helped Cowley win two conference championships, two regional championships and finish runner-up in the NJCAA DI Baseball World Series in 2022
- Played four years of baseball at Shawnee High School in Shawnee, Oklahoma
- Helped Shawnee win the baseball state championship in 2017
- Also played four years of basketball and two years of football at Shawnee

GAME-BY-GAME

KANSAS CAREER STATS





GAVIN BRASOSKY

LHP • Jr. • 6-0 • 195 • L/L • Kalamazoo, Mich. • Portage Central HS/Tennessee Twitter/X: @GavinBrasosky • Instagram: @gavinbrasosky

SEASON HIGHS
INNINGS PITCHED 4.0, vs Texas Southern, 3/2/24
STRIKEOUTS 2, 3x-last vs Texas Southern, 3/2/24
WALKS ALLOWED 2, vs Illinois-Chicago, 2/16/24
EARNED RUNS 3, vs Washington State, 2/25/24
BATTERS FACED 14, vs Texas Southern, 3/2/24

SEASON HIGHS
4.0, 5x-last vs Texas Southern, 3/2/24
6, vs. Valparaiso, 2/17/23
5, at Texas Tech, 5/20/23
7, at Texas Tech, 5/20/23
18, at Missouri, 5/2/23

NOTES

- His first four relief apps were more than 1.0 inning
- W, 4.0 IP, 2 H, 0 R, 0 BB, 2 SO vs. Texas Southern 3/2/24
- His first appearance of the season was scoreless 2/16/24
- Appeared in 23 games (two starts) in 2023
- Made his first career start vs. Air Force 4/18/23
- 12 of his 23 apps were at least 2.0 IP in 2023
- Did not allow a run in his first 10.0 IP (4 apps) in 2023
- Earned the save on Opening Day (4.0 IP, 1 H, 0 R, 1 BB, 6 SO)
- His first two apps were 4.0-inning saves (2/17/23 vs. Valpo & 2/25/23 vs. Oakland)
- Spent one year in the Tennessee program
- Transferred to Kansas with three years of eligibility remaining
- 2021-22 First-Year SEC Academic Honor Roll
- Appeared in five games out of the bullpen for Tennessee in 2021
- Earned first career win vs. Alabama A&M, throwing 1.1 perfect innings and striking out one 5/3/22
- Made his first-career appearance, pitching a shutout inning with three strikeouts in win over UNC Asheville 2/23/22
- Ranked the No. 10 overall player in Michigan by Perfect Game in 2021
- Three-time Perfect Game Preseason All-American (2019-21)
- 2021 MHSBCA Dream Team selection (All-State team for all classifications)
- 2021 MHSBCA Division 1 First Team All-State selection
- 2021 MHSBCA High School All-Star Game participant
- 2021 MLive Player of the Year
- 2021 First Team All-District and All-Conference selection
- Posted a perfect 10-0 record with a 0.84 ERA and 127 strikeouts in 66.2 innings pitched as a senior in 2021
- Capped his prep career with a 10-strikeout performance in a 5-1 victory to send his team to the state championship game
- Also played three years of ice hockey
- Teammates with Luke Leto at Portage Central High School

GAME-BY-GAME

#46 Brasosky, Gavin - 6 appearances (All games)

| Date | Opponent | GS | IP | Н | R | ER | BB | SO | 2B | 3B | HR | WP | BK | HBP | IBB | Score | W-L | Sv | ERA | NP |
|--------|-----------------------|----|------|----|---|----|----|----|----|----|----|----|----|-----|-----|-------|-----|----|------|----|
| Feb 16 | vs Illinois-Chicago | | 1.2 | 1 | 0 | 0 | 2 | 1 | 0 | 1 | 0 | 0 | 0 | 0 | 0 | 9-11 | 0-0 | 0 | 0.00 | 38 |
| Feb 20 | vs A&M Corpus Christi | | 2.0 | 3 | 2 | 2 | 1 | 2 | 0 | 0 | 0 | 0 | 0 | 0 | 0 | 13-7 | 0-0 | 0 | 4.91 | 29 |
| Feb 24 | vs Washington State | | 1.1 | 4 | 3 | 3 | 1 | 2 | 1 | 0 | 0 | 0 | 0 | 0 | 0 | 4-5 | 0-0 | 0 | 9.00 | 39 |
| Mar 02 | TEXAS SOUTHERN-2 | | 4.0 | 2 | 0 | 0 | 0 | 2 | 1 | 0 | 0 | 0 | 0 | 0 | 0 | 10-3 | 1-0 | 0 | 5.00 | 39 |
| Mar 09 | TCU | | 1.0 | 0 | 0 | 0 | 0 | 0 | 0 | 0 | 0 | 0 | 0 | 0 | 0 | 8-4 | 1-0 | 0 | 4.50 | 3 |
| Mar 10 | TCU | | 1.0 | 4 | 2 | 2 | 0 | 0 | 1 | 1 | 0 | 1 | 0 | 1 | 0 | 4-13 | 1-0 | 0 | 5.73 | 14 |
| Totals | | 0 | 11.0 | 14 | 7 | 7 | 4 | 7 | 3 | 2 | 0 | 1 | 0 | 1 | 0 | 48-43 | 1-0 | 0 | 5.73 | |
| | | | | | | | | | | | | | | | | | | | | |

| KANSAS & TENNESSEE CAREER STATS | | | | | | | | | | | | | | | | | | | | | | | |
|---------------------------------|------|-----|-----|----|----|-----|----|------|----|----|----|----|----|----|----|----|-----|------|----|-----|----|-----|-----|
| Year | era | w-l | арр | gs | cg | sho | sv | ip | h | r | er | bb | so | 2b | 3b | hr | bf | bavg | wp | hbp | bk | sfa | sha |
| 2022* | 0.00 | 1-0 | 5 | 0 | 0 | 0/0 | 0 | 4.1 | 2 | 0 | 0 | 3 | 6 | 0 | 0 | 0 | 18 | .133 | 1 | 0 | 0 | 0 | 0 |
| 2023 | 7.25 | 1-2 | 23 | 2 | 0 | 0/0 | 2 | 44.2 | 60 | 40 | 36 | 19 | 32 | 14 | 3 | 8 | 209 | .328 | 4 | 4 | 0 | 0 | 3 |
| 2024 | 5.73 | 1-0 | 6 | 0 | 0 | 0/0 | 0 | 11.0 | 14 | 7 | 7 | 4 | 7 | 3 | 2 | 0 | 49 | .318 | 1 | 1 | 0 | 0 | 0 |
| TOTAL | 6.95 | 2-2 | 29 | 2 | 0 | 0/0 | 2 | 55.2 | 74 | 47 | 43 | 23 | 39 | 17 | 5 | 8 | 258 | .326 | 5 | 5 | 0 | 0 | 3 |
| All* | 6.45 | 3-2 | 34 | 2 | 0 | 0/0 | 2 | 60.0 | 76 | 47 | 43 | 26 | 45 | 17 | 5 | 8 | 276 | .314 | 6 | 5 | 0 | 0 | 3 |

^{*} Statistics from prior team/school





ETHAN LANTHIER

RHP • Jr. • 6-5 • 230 • R/R • Northfield, Minn. • Northfield HS/St. Cloud State Twitter/X: @Ethan_Lanthier • Instagram: @ethan.lanthier

SEASON HIGHS

INNINGS PITCHED 1.0, 3x-last vs Texas State, 2/23/24 **STRIKEOUTS** 1, 3x-last, vs Texas Southern, 3/2/24

WALKS ALLOWED 2, vs TCU, 3/9/24

EARNED RUNS 4, vs Illinois-Chicago, 2/17/24 **BATTERS FACED** 8, vs Illinois-Chicago, 2/17/24

CAREER HIGHS*

5.0, 2x-last at Missouri Southern State, 2/3/23

8, vs. Sioux Falls, 4/3/22

6, at Nova Southeastern, 3/10/23

6, at Arkansas-Monticello, 2/11/23

23, at Nova Southeastern, 3/10/23

*at St. Cloud State

NOTES

- 2024 NCBWA Stopper of the Year Preseason Watch List
- Transferred to Kansas with two years of eligibility remaining
- Spent two years in the St. Cloud State program (2022-23)
- Cape Cod League All-Star in 2023
- NCBWA Preseason All-Central Region in 2023
- D2CCCA All-Region Second Team in 2022
- All-NSIC First Team in 2022
- Career: 7-2, 3.67 ERA, 68.2 IP, 39 BB, 92 SO, 2 SV in 29 appearances (six starts)
- 2023: 1-2, 4.84 ERA, 35.1 IP, 22 BB, 44 SO, 1 SV in 14 appearances (four starts)
- Helped the Huskies become 2023 NSIC Tournament Champions
- 2022: 6-0, 2.43 ERA, 33.1 IP, 17 BB, 48 SO, 1 SV in 15 appearances (two starts)
- Held opponents to a slash line of .138/.270/.207 as a freshman
- Struck out multiple batters in 12 of 15 appearances and punched out three or more on 11 occasions
- Played three years of baseball at Northfield High School in Northfield, Minnesota
- Earned Class AAA All-State honors as a senior
- All-Big 9 Conference honoree
- 2020-21 Northfield Men's Athlete of the Year
- As a senior worked 20.0 innings to a 1.05 ERA with 38 strikeouts
- Tossed a 7-inning no-hitter

GAME-BY-GAME

#50 Lanthier, Ethan - 5 appearances (All games)

| 26 00 21 |
|----------|
| 36.00 31 |
| 18.00 12 |
| 15.00 27 |
| 12.27 5 |
| 14.73 10 |
| 14.73 - |
| |

| KANSAS & ST. CLOUD STATE CAREER STATS | | | | | | | | | | | | | | | | | | | | | | | |
|---------------------------------------|-------|------|-----|----|----|-----|----|------|----|----|----|----|----|----|----|----|-----|------|----|-----|----|-----|-----|
| Year | era | w-l | арр | gs | cg | sho | sv | ip | h | r | er | bb | so | 2b | 3b | hr | bf | bavg | wp | hbp | bk | sfa | sha |
| 2022* | 2.43 | 55-0 | 15 | 2 | 0 | 0/0 | 1 | 33.1 | 16 | 11 | 9 | 17 | 48 | 5 | 0 | 1 | 137 | .138 | 3 | 4 | 0 | 0 | 0 |
| 2023* | 4.84 | 1-2 | 14 | 4 | 0 | 0/0 | 1 | 35.1 | 29 | 19 | 19 | 22 | 44 | 6 | 1 | 3 | 167 | .223 | 8 | 12 | 1 | 1 | 2 |
| 2024 | 14.73 | 0-0 | 5 | 0 | 0 | 0/0 | 0 | 3.2 | 5 | 6 | 6 | 4 | 3 | 0 | 0 | 2 | 22 | .313 | 0 | 2 | 0 | 0 | 0 |
| TOTAL | 14.73 | 0-0 | 5 | 0 | 0 | 0/0 | 0 | 3.2 | 5 | 6 | 6 | 4 | 3 | 0 | 0 | 2 | 22 | .313 | 0 | 2 | 0 | 0 | 0 |
| All* | 4.23 | 56-2 | 34 | 6 | 0 | 0/0 | 2 | 72.1 | 50 | 36 | 34 | 43 | 95 | 11 | 1 | 6 | 326 | .191 | 11 | 18 | 1 | 1 | 2 |

^{*} Statistics from prior team/school





LENNY ASHBY

OF • Sr. • 5-7 • 215 • L/L • Oranjestad, Aruba • Maria College Mavo/Odessa College/New Mexico Twitter/X: @AshbyLenin • Instagram: @ashbyj99

| | | SEASON HIGHS | CAKEEK HIGHS |
|-----|-------------------|--------------------------------------|-----------------------------------|
| HIT | rs | 3, vs Texas Southern, 3/3/24 | 4, 3x-last vs. Nevada, 5/12/23 |
| D0 | UBLES | 1, 2x-last vs Texas Southern, 3/3/24 | 2, vs. Air Force, 3/12/23 |
| TR | IPLES | | 1, vs. Air Force, 3/27/22 |
| H0 | ME RUNS | 1, 5x-last vs TCU, 3/9/24 | 2, vs. New Mexico State, 5/10/22 |
| RB | I | 4, vs Texas Southern, 3/3/24 | 5, vs. Northern Colorado, 2/25/23 |
| RU | NS | 2, 3x-last vs Texas Southern, 3/3/24 | 3, vs. San Jose State, 4/6/23 |
| WA | ALKS | 2, 3x-last vs Texas Southern, 3/2/24 | 3, vs. San Jose State, 4/6/23 |
| STO | OLEN BASES | | 1, at UNLV, 4/23/23 |

*at New Mexico

NOTES

- · Active 14-game on-base streak and 9-game hitting streak
- Ranks tied for third in the Big 12 in home runs (5) and eighth in slugging percentage (.729)
- Second on the team in home runs (5), RBI (13) and slugging percentage (.729)
- Big 12 Co-Newcomer of the Week (March 4)
- Hit .800/.875/1.300 (8-for-10), 2 2B, HR, 6 RBI, 5 R, 6 BB with a 2.175 OPS in four games against Texas Southern; recorded multi-hit games in three of the four contests and posted multi-RBI efforts twice
- Hit safely in 13 of 14 games this season
- Karbach Round Rock Classic All-Tournament Team
- Starting right fielder on Opening Day
- Transferred to Kansas with one year of eligibility remaining
- Spent two years in the New Mexico program (2022-23)
- All-Mountain West Second Team selection in 2022 and 2023
- New Mexico career: .361/.430/.632 (155-for-429), 36 2B, 13B, 26 HR, 110 RBI, 88 R, 47 BB in 105 games (105 starts)
- Led the team and ranked third in the Mountain West in hits (80) in 2023
- · Second on the team in batting average (.381), on-base percentage (.455), doubles (18) and walks (26) in 2023
- One of three New Mexico players to start all 54 games in 2023
- Made 28 starts in LF, 3 in RF, and 20 as DH in 2023
- · Led the Mountain West with 17 home runs and also led the team in RBI (59), OPS (1.073), doubles (18), slugging percentage (.667) on-base percentage (.406) and batting average (.342) in 2022
- Named Mountain West Player of the Week on March 14, 2022
- Only New Mexico player to start all 54 games in 2022
- · Had 26 multi-hit games and 17 multi-RBI games, including four 3-hit games and seven contests with three or more RBI in 2022
- Reached base in 21 consecutive games in 2022
- Spent two years in the Odessa program (2020-21)
- All-WJCAC selection in 2021
- NJCAA Second Team All-American in 2020
- 2021: .399/.495/.673 (67-for-168), 16 2B, 10 HR, 46 RBI, 49 R, 25 BB in 46 games
- Led the team in batting average (.399), home runs (10), slugging percentage (.673), OPS (1.068) and runs (49)
- 2020: .453/.549/.906 (29-for-64), 8 2B, 3 3B, 5 HR, 32 RBI, 26 R, 15 BB in 22 games
- · First person from the island of Aruba to compete at the Power Five level in any sport and the first position player to play at the Division I level

GAME-BY-GAME

#52 Ashby, Lenny - 14 games (All games)

| Date | Opponent | Pos | AB | R | H | RBI | 2B | 3B | HR | BB | SB | CS | HBP | SAC | SF | GDP | K | PO | A | Ē | Avg |
|--------|-----------------------|------|----|-----|-----|-----|----|----|----|----|----|----|-----|-----|----|-----|---|----|---|---|------|
| Feb 16 | vs Illinois-Chicago | *of | 5 | 0 | 1 | 0 | 0 | 0 | 0 | 0 | 0 | 0 | 0 | 0 | 0 | 0 | 0 | 2 | 0 | 0 | .200 |
| Feb 17 | vs Illinois-Chicago | *of | 4 | - 1 | - 1 | 0 | 0 | 0 | 0 | 0 | 0 | 0 | 0 | 0 | 0 | 0 | 0 | 1 | 0 | 0 | .222 |
| Feb 18 | vs Illinois-Chicago | *of | 3 | 1 | - 1 | 0 | 0 | 0 | 0 | 0 | 0 | 0 | 0 | 0 | 0 | 0 | 2 | 1 | 0 | 0 | .250 |
| Feb 20 | vs A&M Corpus Christi | *of | 4 | 1 | 1 | 2 | 0 | 0 | 1 | 1 | 0 | 0 | 0 | 0 | 0 | 0 | 0 | 1 | 0 | 0 | .250 |
| Feb 23 | vs Texas State | *of | 2 | 0 | 0 | 0 | 0 | 0 | 0 | 1 | 0 | 0 | 1 | 0 | 0 | 0 | 0 | 1 | 0 | 0 | .222 |
| Feb 24 | vs Washington State | *of | 4 | 1 | 1 | 2 | 0 | 0 | 1 | 0 | 0 | 0 | 0 | 0 | 0 | 0 | 0 | 1 | 0 | 0 | .227 |
| Feb 25 | vs Kentucky | *of | 3 | 2 | 2 | 1 | 0 | 0 | 1 | 2 | 0 | 0 | 0 | 0 | 0 | 0 | 0 | 2 | 0 | 0 | .280 |
| Mar 01 | TEXAS SOUTHERN | *of | 3 | 1 | 2 | 2 | 1 | 0 | 0 | 2 | 0 | 0 | 0 | 0 | 0 | 0 | 1 | 2 | 0 | 0 | .321 |
| Mar 02 | TEXAS SOUTHERN-1 | *of | 2 | 0 | 1 | 0 | 0 | 0 | 0 | 1 | 0 | 0 | 0 | 0 | 0 | 0 | 0 | 1 | 0 | 0 | .333 |
| Mar 02 | TEXAS SOUTHERN-2 | *of | 2 | 2 | 2 | 0 | 0 | 0 | 0 | 2 | 0 | 0 | 0 | 0 | 0 | 0 | 0 | 0 | 0 | 0 | .375 |
| Mar 03 | TEXAS SOUTHERN | *of | 3 | 2 | 3 | 4 | 1 | 0 | 1 | 1 | 0 | 0 | 0 | 0 | 0 | 0 | 0 | 0 | 0 | 0 | .429 |
| Mar 08 | TCU | *of | 4 | 0 | - 1 | 0 | 0 | 0 | 0 | 0 | 0 | 0 | 0 | 0 | 0 | 0 | 2 | 1 | 0 | 0 | .410 |
| Mar 09 | TCU | *of | 4 | 1 | - 1 | 2 | 0 | 0 | 1 | 0 | 0 | 0 | 0 | 0 | 0 | 0 | 1 | 1 | 0 | 0 | .395 |
| Mar 10 | TCU | *of | 5 | 0 | 1_ | 0 | 0 | 0 | 0 | 0 | 0 | 0 | 0 | 0 | 0 | 1_ | 1 | 2 | 0 | 0 | .375 |
| Totals | | 14gs | 48 | 12 | 18 | 13 | 2 | 0 | 5 | 10 | 0 | 0 | 1 | 0 | 0 | 1 | 7 | 16 | 0 | 0 | .375 |

On base pct. .492 • Slugging pct. .729

| | | | | | KA | NSA | S & I | NEW | / ME | XICC | CAR | EER | STA | TS | | | | | | | | | |
|-------|------|---------|-----|-----|-----|-----|-------|-----|------|------|------|-----|-----|----|-----|------|----|----|--------|-----|---|---|-------|
| Year | avg | gp-gs | ab | r | h | 2b | 3b | hr | rbi | tb | slg% | bb | hbp | so | gdp | ob% | sf | sh | sb-att | ро | а | е | fld% |
| 2022* | .342 | 54-54 | 219 | 42 | 75 | 18 | 1 | 17 | 59 | 146 | .667 | 21 | 6 | 35 | 2 | .406 | 5 | 0 | 3-3 | 87 | 1 | 1 | .989 |
| 2023* | .381 | 51-51 | 210 | 46 | 80 | 18 | 0 | 9 | 51 | 125 | .595 | 26 | 5 | 25 | 6 | .455 | 3 | 0 | 0-1 | 62 | 2 | 4 | .941 |
| 2024 | .375 | 14-14 | 48 | 12 | 18 | 2 | 0 | 5 | 13 | 35 | .729 | 10 | 1 | 7 | 1 | .492 | 0 | 0 | 0-0 | 16 | 0 | 0 | 1.000 |
| TOTAL | .375 | 14-14 | 48 | 12 | 18 | 2 | 0 | 5 | 13 | 35 | .729 | 10 | 1 | 7 | 1 | .492 | 0 | 0 | 0-0 | 16 | 0 | 0 | 1.000 |
| All* | .363 | 119-119 | 477 | 100 | 173 | 38 | 1 | 31 | 123 | 306 | .642 | 57 | 12 | 67 | 9 | .437 | 8 | 0 | 3-4 | 165 | 3 | 5 | .971 |

^{*} Statistics from prior team/school





EVAN SHAW

LHP • Jr. • 6-4 • 205 • L/L • Fridley, Minn. • Fridley HS/Minnesota State/Cochise College Twitter/X: @ejshaw57 • Instagram: @evan_shaw57

| SEASON HIGHS | CAREER HIGHS |
|---|--------------------------------------|
| INNINGS PITCHED 1.1, 2x-last vs Texas State, 2/23/24 | 1.1, 2x-last vs Texas State, 2/23/24 |
| STRIKEOUTS 3, 2x-last vs Texas State, 2/23/24 | 3, 2x-last vs Texas State, 2/23/24 |
| WALKS ALLOWED 3, vs Illinois-Chicago, 2/16/24 | 3, vs Illinois-Chicago, 2/16/24 |
| EARNED RUNS 6, vs Illinois-Chicago, 2/16/24 | 6, vs Illinois-Chicago, 2/16/24 |
| BATTERS FACED 10, vs Illinois-Chicago, 2/16/24 | 10, vs Illinois-Chicago, 2/16/24 |

NOTES

- First pitcher out of the bullpen on Opening Day
- Transferred to Kansas with two years of eligibility remaining
- Spent two years in the Cochise program (2022-23)
- All-ACCAC First Team in 2023
- NJCAA All-Region I First Team in 2023
- Career: 12-7, 2.93 ERA, 129.0 IP, 38 BB, 184 SO, 0.91 WHIP in 27 appearances (24 starts)
- Recorded 12.84 strikeouts per nine innings pitched
- 2023: 6-5, 2.52 ERA, 78.2 IP, 28 BB, 114 SO, 0.86 WHIP, 1 SV, 3 CG in 16 appearances (13 starts)
- Finished 2nd overall in the ACCAC in strikeouts and third in ERA
- 2022: 6-2, 3.58 ERA, 50.1 IP, 10 BB, 70 SO, 0.97 WHIP in 11 appearances (11 starts)
- Spent one year in the Minnesota State program (2020)
- Finished 1-0 with a 3.38 ERA, and seven strikeouts in 5.1 innings pitched over seven appearances before the season ended due to COVID-19

GAME-BY-GAME

#57 Shaw, Evan - 6 appearances (All games)

| Date | Opponent | GS | IΡ | Н | R | ER | BB | SO | 2B | 3B | HR | WP | BK | HBP | IBB | Score | W-L | Sv | ERA | NP |
|--------|-----------------------|----|-----|---|---|----|----|----|----|----|----|----|----|-----|-----|-------|-----|----|-------|----|
| Feb 16 | vs Illinois-Chicago | | 1.1 | 2 | 6 | 6 | 3 | 2 | 0 | 1 | 0 | 0 | 0 | 1 | 0 | 9-11 | 0-0 | 0 | 40.50 | 43 |
| Feb 20 | vs A&M Corpus Christi | | 1.0 | 1 | 0 | 0 | 0 | 3 | 0 | 0 | 0 | 0 | 0 | 0 | 0 | 13-7 | 0-0 | 0 | 23.14 | 15 |
| Feb 23 | vs Texas State | | 1.1 | 1 | 0 | 0 | 1 | 3 | 0 | 0 | 0 | 0 | 0 | 0 | 0 | 7-4 | 0-0 | 0 | 14.73 | 28 |
| Feb 25 | vs Kentucky | | 0.2 | 1 | 1 | 1 | 0 | 2 | 0 | 0 | 0 | 0 | 0 | 1 | 0 | 5-8 | 0-0 | 0 | 14.54 | 14 |
| Mar 02 | TEXAS SOUTHERN-1 | | 0.1 | 0 | 0 | 0 | 1 | 0 | 0 | 0 | 0 | 2 | 0 | 1 | 0 | 9-1 | 0-0 | 0 | 13.50 | 11 |
| Mar 10 | TCU | | 0.2 | 1 | 0 | 0 | 0 | 1 | 1 | 0 | 0 | 0 | 0 | 1 | 0 | 4-13 | 0-0 | 0 | 11.81 | 13 |
| Totals | | 0 | 5.1 | 6 | 7 | 7 | 5 | 11 | 1 | 1 | 0 | 2 | 0 | 4 | 0 | 47-44 | 0-0 | 0 | 11.81 | |

| | | | | | | | KAN | SAS C | ARE | ER S | TAT | 'S | | | | | | | | | | | |
|-------|-------|-----|-----|----|----|-----|-----|-------|-----|------|-----|----|----|----|----|----|----|------|----|-----|----|-----|-----|
| Year | era | w-l | арр | gs | cg | sho | sv | ip | h | r | er | bb | so | 2b | 3b | hr | bf | bavg | wp | hbp | bk | sfa | sha |
| 2024 | 11.81 | 0-0 | 6 | 0 | 0 | 0/0 | 0 | 5.1 | 6 | 7 | 7 | 5 | 11 | 1 | 1 | 0 | 31 | .273 | 2 | 4 | 0 | 0 | 0 |
| TOTAL | 11.81 | 0-0 | 6 | 0 | 0 | 0/0 | 0 | 5.1 | 6 | 7 | 7 | 5 | 11 | 1 | 1 | 0 | 31 | .273 | 2 | 4 | 0 | 0 | 0 |





BRADY BLAKE

INF • Fr. • 6-2 • 180 • R/R • Indianola, Iowa • Indianola HS Twitter/X: @brady_blake6 • Instagram: @_bradyblake_

- Played four years of baseball at Indianola High School
- Ranked the No. 2 shortstop in Iowa by Perfect Game and Prep Baseball Report
- No. 7 overall prospect in the state of lowa according to Prep Baseball Report
- No. 8 overall prospect in the state of Iowa according to Perfect Game
- 2023 Nationally ranked as a Top 500 player and 240th among shortstops by Perfect Game
- 2023 Iowa High School Baseball Coaches Association All Star Series selection
- 2023 Des Moines Register Elite Team All-State (All Classes)
- All-State First Team as a junior and senior (2022, 2023)
- All-State Third team as a sophomore in 2021
- All-District First Team as a sophomore, junior and senior (2021, 2022, 2023)
- Unanimous All-Conference First Team as a sophomore, junior and senior (2021, 2022, 2023)



TYLER **GERETY**

OF • Jr. • 6-0 • 200 • R/R • Seneca, Kan. • Nemaha Central HS Twitter/X: @27tygerety • Instagram: @ty.gerety

- Appeared in 22 games (six starts; two starts in LF, three starts in RF, one start at DH) in 2023
- 3-for-5, 2B, 3 RBI, 5 R, 2 BB vs. Air Force 4/18/23; career high hits, doubles, RBI and runs scored
- 10 of his 22 appearances in 2023 came as a pinch runner
- Academic All-Big 12 Rookie Team in 2022
- Appeared in 28 games (five starts 3 in LF, 2 in CF) in 2022
- Started his first career game vs. Wichita State 3/30/22; played CF and went 2-for-3, 3 R, BB
- First career hit at Missouri State 3/16/22
- No. 3 shortstop in Kansas and No. 10 overall player in Kansas by Prep Baseball Report
- Also played football and basketball in HS
- 2A State Football Champion in 2019



JJ TYLICKI

RHP • Sr. • 6-2 • 250 • L/R • Shawnee, Kan. • St. James Academy/Cowley Community College Twitter/X: @JJTylicki • Instagram: @jjtylicki

- Appeared in seven games out of the bullpen in 2023
- No. 35 MLB Draft prospect for 2023 in the Big 12 by D1 Baseball
- Spent two years in the Cowley program
- Transferred to Kansas with two years of eligibility remaining
- Career: 2-0, 4.07 ERA, 24.1 IP, 14 BB, 29 SO, 2 SV in 18 appearances (one start)
- 2022: 0-0, 3.18 ERA, 5.2 IP, 7 BB, 5 SO, 1 SV in four appearances (one start) 2021: 2-0, 4.34 ERA, 18.2 IP, 7 BB, 24 SO in 14 appearances
- Multiple strikeouts in eight of his 14 appearances in 2021
- Named to the Dean's Honor Roll for the fall 2021 semester
- Attended St. James Academy in Lenexa, Kansas
- Had been a catcher his whole life until he had Tommy John surgery in September 2019 and became a pitcher in college



MITCHELL BIRDSALL

C • R-Fr. • 6-3 • 200 • R/R • San Jose, Calif. • Valley Christian HS Twitter/X: @MBirdsall17 • Instagram: @mitchellbirdsall

- Made his first career appearance as a defensive substitution at catcher vs. Texas Southern 3/1/24
- Did not appear in a game in 2023
- Named All-League as a senior in 2022
- Ranked the No. 66 catcher in the state of California by Perfect Game in 2022
- Helped his team become CCS Champions as a junior in 2021
- Attended Valley Christian High School in San Jose, California
- Also played two years of football and hockey
- His dad, Ken Birdsall, played baseball at Long Beach State



JD CALLAHAN

RHP • Gr. • 6-4 • 205 • R/R • Santa Clarita, Calif. • West Ranch HS/UC Santa Barbara Twitter/X: @jdcalli23 • Instagram: @jdcalli23

- Transferred to Kansas with one year of eligibility remaining
- Spent four years in the UC Santa Barbara program
- Went 9-10 with a 4.98 ERA in 150.0 innings pitched with 57 walks and 142 strikeouts in 40 appearances (28 starts) at UCSB
- Big West Academic All-Conference in 2022 and 2023
- Helped UCSB become Big West Champions in 2022
- Worked three quality starts in 2023, at Pepperdine (April 18), versus UC Davis (April 30), and at UC Riverside (May 7)
- Recorded career highs for both innings pitched (7.0) and strikeouts (10) against UC Riverside on May 7, 2023
- Played four years of baseball at West Ranch High School in Stevenson Ranch, California



JACKSON KLINE

OF • So. • 6-0 • 195 • L/L • Kansas City, Mo. • Park Hill HS Twitter/X: @Jacksonkline1 • Instagram: @_jacksonkline_


- Appeared in 40 games (30 starts; 15 in RF, 11 in CF, 4 in LF) in 2023
- Tied for the fourth most walks on the team (23) in 2023
- Career-high 13-game on-base streak 3/15-4/9/23
- Drew 15 BB in 10 games from 3/19-4/7/23
- Made first career start in left field vs. Oakland 2/25/23
- Attended Park Hill High School in Kansas City, Missouri
- Helped his team win the conference championship as a junior in 2021
- Hit .382 with a .533 on-base percentage and a 1.033 OPS as a senior in 2022
- No. 2 outfielder in the state of Missouri by Prep Baseball Report in 2022
- No. 12 overall prospect in the state of Missouri by Perfect Game in 2022



JAKE BAKER

OF • R-Sr. • 6-4 • 215 • L/L • Lawrence, Kan. • Free State HS Twitter/X: @jakebaker28 • Instagram: @jakebaker207

- Fifth and final year in the program in 2024
- Appeared in seven games in 2023
- Reached base four times and scored every time in 2023
- Appeared in 20 games (one start) in 2022
- Academic All-Big 12 First Team in 2022
- First career start came as DH at Minnesota 3/5/22
- 1-for-3, RBI (first career) at Minnesota 3/5/22
- Academic All-Big 12 Rookie Team in 2020
- Four-time letterwinner in baseball and basketball at Lawrence Free State HS
- All-Sunflower League Utility first team and All-State Utility second team in 2018



COLTON WEMHOFF

OF • Fr. • 6-2 • 205 • R/R • Gladstone, Mo. • Rockhurst HS Twitter/X: @ColtonWemhoff • Instagram: @colton.wemhoff

- Played three years of baseball at Rockhurst High School
- Ranked the No. 2 outfielder in the state of Missouri, and the No. 15 overall prospect in the state according to Prep Baseball Report
- No. 196 ranked outfielder nationally by Perfect Game
- Named All-State and All-District as a sophomore after hitting .421 on the season
- Selected as All-District following his junior season at Rockhurst
- Also played four years of football and one year of basketball at Rockhurst





SAM HUNT

INF • R-Jr. • 5-11 • 195 • L/L • Flower Mound, Texas • Marcus HS/Texas Tech Twitter/X: @Samhunt34 • Instagram: @samhunt_34

- Appeared in 28 games (17 starts; 13 starts at first base, two starts in CF, one start in LF, one start at DH) in 2023
- Ended the 2023 season with a six-game on-base streak
- Drew a walk in four of his final five starts in 2023
- Starting first baseman on Opening Day in 2023
- Spent two years in the Texas Tech program
- Transferred to Kansas with three years of eligibility remaining
- Academic All-Big 12 First Team in 2022
- 2022: .348/.475/.457 (16-for-46), 5 2B, 13 RBIs, 12 R in 22 games (13 starts)
- Posted career highs in hits (4), RBI (4) and runs (4) at Kansas 4/2/22
- All 13 of his starts came in center field, which included 10 consecutive starts from 3/29/22 to 4/12/22
- Redshirted his freshman season



KASEY **CRAWFORD**

RHP • Fr. • 6-4 • 200 • R/R • Olathe, Kan. • Olathe West HS Twitter/X: @kccrawford09 • Instagram: @kccrawford9

- Last app: 1.0 IP, 0 H, 0 R, 0 BB, 0 SO vs. Texas Southern 3/2/24
- His first career appearance was scoreless vs. Illinois-Chicago 2/16/24
- Played four years of baseball at Olathe West High School in Olathe, Kansas
- Ranked as the No. 6 overall prospect and the No. 3 right-handed pitcher in the state of Kansas and a top-400 national prospect by Prep Baseball Report in 2023
- Rated the No. 3 right-handed pitcher in Kansas and the No. 5 overall prospect and a top-500 recruit nationally by Perfect Game in 2023
- Picked up All-State Second Team honors as a junior; Earned All-State First Team honors as a sophomore
- Helped his team win two regional championships
- Began his high school career at La Cueva High School in Albuquerque, New Mexico



SAM IRELAND

RHP • Sr. • 6-4 • 240 • R/R • Highlands Ranch, Colo. • Mountain Vista HS/Minnesota Twitter/X: @irelandsam44 • Instagram: @sam ireland 44

- His first appearance of the season was vs. Texas Southern 3/1/24 (2.0 IP, 1 H, 0 R, 0 BB, 1 SO)
- Started 14 games on the mound in 2023
- Second-most innings pitched on the team (65.1) in 2023
- Started a game on the weekend for the first 13 weeks of the 2023 season
- Complete game, 4-hit shutout at Belmont 3/4/23 (W, 9.0 IP, 4 H, 0 R, 1 BB, 5 SO)
- Spent three years in the Minnesota program (2020-22)
 Transferred to Kansas with two years of eligibility remaining
- No. 13 MLB Draft prospect for 2023 in the Big 12 by Perfect Game
- No. 22 MLB Draft prospect for 2023 in the Big 12 by D1 Baseball
- No. 14 senior prospect by Perfect Game
- No. 80 starting pitcher for 2023 by D1 Baseball
- No. 95 Impact Transfer by D1 Baseball
- Two-way player in both 2020 and 2021 before transitioning to only a pitcher in 2022
- Career: 4-9, 5.15 ERA, 117.0 IP, 62 BB, 125 SO, 2 SV in 26 appearances (20 starts) over three seasons at Minnesota
- Career: .242/.292/.323 (24-for-99), 8 2B, 3 RBI, 11 R, 7 BB in his first two seasons (2020, 2021) at Minnesota
- Friday night starter for Minnesota in 2022



OVERALL STATS

Record: 9-5 Home: 6-1 Away: 0-0 Neutral: 3-4 Big 12: 2-1

| Player | avg | gp-gs | ab | r | h | 2b | 3b | hr | rbi | tb | slg% | bb | hp | so | gdp | ob% | sf | sh | sb-att | ро | а | e 1 | fld% |
|------------------------|------|-------|-----|-----|-----|----|----|----|-----|-----|-------|----|----|-----|-----|------|----|----|--------|-----|-----|-----|-------|
| 52 Ashby, Lenny | .375 | 14-14 | 48 | 12 | 18 | 2 | 0 | 5 | 13 | 35 | .729 | 10 | 1 | 7 | 1 | .492 | 0 | 0 | 0-0 | 16 | 0 | 0 | 1.000 |
| 21 English, Jake | .357 | 14-13 | 42 | 18 | 15 | 1 | 0 | 6 | 15 | 34 | .810 | 12 | 2 | 4 | 2 | .500 | 2 | 0 | 0-0 | 104 | 17 | 0 | 1.000 |
| 6 Brooks, Michael | .347 | 14-14 | 49 | 8 | 17 | 5 | 0 | 2 | 12 | 28 | .571 | 10 | 0 | 8 | 0 | .450 | 1 | 0 | 0-0 | 10 | 35 | 3 | .938 |
| 18 Shojinaga, Kodey | .333 | 14-14 | 60 | 13 | 20 | 5 | 0 | 3 | 12 | 34 | .567 | 6 | 2 | 7 | 4 | .412 | 0 | 0 | 0-0 | 74 | 19 | 3 | .969 |
| 29 Nett, John | .321 | 14-14 | 53 | 12 | 17 | 5 | 1 | 0 | 8 | 24 | .453 | 7 | 2 | 6 | 1 | .413 | 1 | 1 | 0-0 | 29 | 2 | 1 | .969 |
| 7 Cranford, Collier | .309 | 14-14 | 55 | 10 | 17 | 2 | 1 | 1 | 8 | 24 | .436 | 3 | 3 | 9 | 1 | .371 | 1 | 0 | 1-1 | 21 | 39 | 3 | .952 |
| 10 Reeder, Janson | .208 | 14-13 | 53 | 9 | 11 | 3 | 0 | 1 | 12 | 17 | .321 | 5 | 2 | 16 | 2 | .295 | 1 | 0 | 1-1 | 0 | 0 | 0 | .000 |
| | | | | | | | | | | | | | | | | | | | | | | | |
| 2 Koszewski, Mike | .450 | 13-5 | 20 | 6 | 9 | 2 | 0 | 0 | 3 | 11 | .550 | 3 | 0 | 2 | 0 | .522 | 0 | 0 | 3-3 | 9 | 0 | 0 | 1.000 |
| 9 Leto, Luke | .333 | 5-2 | 9 | 4 | 3 | 1 | 0 | 1 | 5 | 7 | .778 | 2 | 0 | 4 | 0 | .455 | 0 | 0 | 1-1 | 25 | 0 | 1 | .962 |
| 1 Wisdom, Ty | .333 | 4-2 | 9 | 1 | 3 | 2 | 0 | 0 | 2 | 5 | .556 | 0 | 0 | 3 | 0 | .333 | 0 | 0 | 0-0 | 13 | 0 | 0 | 1.000 |
| 25 Hartl, Ben | .333 | 5-4 | 9 | 3 | 3 | 1 | 0 | 2 | 6 | 10 | 1.111 | 7 | 0 | 1 | 0 | .625 | 0 | 0 | 0-0 | 31 | 3 | 1 | .971 |
| 8 Diggins, Chase | .231 | 8-7 | 26 | 7 | 6 | 3 | 0 | 2 | 6 | 15 | .577 | 1 | 2 | 7 | 2 | .310 | 0 | 0 | 0-0 | 7 | 13 | 4 | .833 |
| 42 Jans, Chase | .158 | 11-5 | 19 | 4 | 3 | 0 | 0 | 0 | 1 | 3 | .158 | 2 | 1 | 7 | 1 | .273 | 0 | 0 | 2-2 | 7 | 0 | 0 | 1.000 |
| 14 Combs, Cooper | .100 | 6-5 | 10 | 1 | 1 | 0 | 0 | 0 | 3 | 1 | .100 | 2 | 5 | 2 | 0 | .421 | 2 | 0 | 0-0 | 8 | 1 | 0 | 1.000 |
| 17 Birdsalll, Mitchell | .000 | 1-0 | 0 | 0 | 0 | 0 | 0 | 0 | 0 | 0 | .000 | 0 | 0 | 0 | 0 | .000 | 0 | 0 | 0-0 | 1 | 0 | 0 | 1.000 |
| 5 Gerety, Tyler | .000 | 1-0 | 0 | 0 | 0 | 0 | 0 | 0 | 0 | 0 | .000 | 0 | 0 | 0 | 0 | .000 | 0 | 0 | 0-0 | 0 | 0 | 0 | .000 |
| Totals | .310 | 14 | 462 | 108 | 143 | 32 | 2 | 23 | 106 | 248 | .537 | 70 | 20 | 83 | 14 | .416 | 8 | 1 | 8-8 | 363 | 140 | 17 | .967 |
| Opponents | .242 | 14 | 458 | 75 | 111 | 16 | 6 | 10 | 68 | 169 | .369 | 57 | 18 | 124 | 12 | .348 | 2 | 5 | 11-17 | 339 | 105 | 7 | .984 |

LOB - Team (114), Opp (102). DPs turned - Team (14), Opp (14). IBB - Team (1), English, J. 1.

(All games Sorted by Earned run avg)

| Player | era | w-l | app gs | сg | sho | sv | ip | h | r | er | bb | so | 2b | 3b | hr | b/avg | wp | hp | bk s | sfa s | sha_ |
|---------------------|-------|-----|--------|----|-----|----|-------|-----|-----|-----|----|-----|----|----|----|-------|----|----|------|-------|------|
| 36 Steitz, Patrick | 0.96 | 2-1 | 4 4 | 0 | 0/0 | 0 | 18.2 | 16 | 8 | 2 | 5 | 14 | 4 | 1 | 1 | .232 | 2 | 2 | 0 | 0 | 0 |
| 31 Dutton, Reese | 2.05 | 3-1 | 4 4 | 0 | 0/0 | 0 | 22.0 | 15 | 8 | 5 | 9 | 23 | 2 | 1 | 0 | .181 | 1 | 1 | 0 | 0 | 0 |
| 12 Voegele, Dominic | 2.25 | 2-0 | 4 4 | 0 | 0/0 | 0 | 20.0 | 15 | 7 | 5 | 9 | 19 | 1 | 0 | 2 | .203 | 1 | 3 | 0 | 1 | 0 |
| | | | | | | | | | | | | | | | | | | | | | |
| 32 Cranton, Hunter | 0.00 | 1-0 | 7 0 | 0 | 0/0 | 1 | 6.2 | 4 | 3 | 0 | 3 | 8 | 0 | 0 | 0 | .182 | 0 | 0 | 0 | 0 | 1 |
| 41 Crawford, Kasey | 0.00 | 0-0 | 2 0 | 0 | 0/0 | 0 | 2.0 | 0 | 0 | 0 | 0 | 1 | 0 | 0 | 0 | .000 | 0 | 0 | 0 | 0 | 0 |
| 44 Ireland, Sam | 0.00 | 0-0 | 1 0 | 0 | 0/0 | 0 | 2.0 | 1 | 0 | 0 | 0 | 1 | 1 | 0 | 0 | .143 | 0 | 0 | 0 | 0 | 0 |
| 34 Dougan, Kolby | 3.00 | 0-1 | 3 0 | 0 | 0/0 | 0 | 3.0 | 0 | 1 | 1 | 3 | 3 | 0 | 0 | 0 | .000 | 0 | 0 | 0 | 0 | 0 |
| 46 Brasosky, Gavin | 5.73 | 1-0 | 6 0 | 0 | 0/0 | 0 | 11.0 | 14 | 7 | 7 | 4 | 7 | 3 | 2 | 0 | .318 | 1 | 1 | 0 | 0 | 0 |
| 40 Cain, Tegan | 7.04 | 0-0 | 6 1 | 0 | 0/0 | 0 | 7.2 | 9 | 6 | 6 | 3 | 14 | 1 | 1 | 0 | .333 | 0 | 3 | 0 | 0 | 3 |
| 39 Adler, Grant | 7.36 | 0-1 | 4 1 | 0 | 0/0 | 0 | 7.1 | 8 | 7 | 6 | 5 | 11 | 1 | 0 | 1 | .258 | 0 | 0 | 0 | 0 | 0 |
| 11 Moore, Cooper | 7.94 | 0-1 | 6 0 | 0 | 0/0 | 0 | 5.2 | 7 | 5 | 5 | 1 | 3 | 1 | 0 | 3 | .333 | 0 | 2 | 0 | 0 | 0 |
| 35 Bradford, Ethan | 9.00 | 0-0 | 4 0 | 0 | 0/0 | 0 | 3.0 | 5 | 3 | 3 | 4 | 3 | 0 | 0 | 0 | .385 | 2 | 0 | 0 | 1 | 0 |
| 57 Shaw, Evan | 11.81 | 0-0 | 6 0 | 0 | 0/0 | 0 | 5.1 | 6 | 7 | 7 | 5 | 11 | 1 | 1 | 0 | .273 | 2 | 4 | 0 | 0 | 0 |
| 50 Lanthier, Ethan | 14.73 | 0-0 | 5 0 | 0 | 0/0 | 0 | 3.2 | 5 | 6 | 6 | 4 | 3 | 0 | 0 | 2 | .313 | 0 | 2 | 0 | 0 | 0 |
| 15 Trumper, Thaniel | 18.00 | 0-0 | 2 0 | 0 | 0/0 | 0 | 2.0 | 3 | 5 | 4 | 1 | 2 | 0 | 0 | 1 | .333 | 0 | 0 | 0 | 0 | 1 |
| 20 Cashero, Hunter | 18.00 | 0-0 | 2 0 | 0 | 0/0 | 0 | 1.0 | 3 | 2 | 2 | 1 | 1 | 1 | 0 | 0 | .500 | 0 | 0 | 0 | 0 | 0 |
| Totals | 4.39 | 9-5 | 14 14 | 0 | 0/0 | 1 | 121.0 | 111 | 75 | 59 | 57 | 124 | 16 | 6 | 10 | .242 | 9 | 18 | 0 | 2 | 5 |
| Opponents | 8.44 | 5-9 | 14 14 | 0 | 0/0 | 0 | 113.0 | 143 | 108 | 106 | 70 | 83 | 32 | 2 | 23 | .310 | 8 | 20 | 3 | 8 | 1 |

PB - Team (0), Opp (1). Pickoffs - Team (1), English, J. 1. SBA/ATT - English, J. (10-16), Dutton, R. (1-3), Shaw, E. (3-3), Cain, T. (1-2), Voegele, D. (1-2), Lanthier, E. (1-1), Cranton, H. (0-1), Dougan, K. (1-1), Moore, C. (0-1), Steitz, P. (1-1), Bradford, E. (1-1), Adler, G. (1-1), Hartl, B. (1-1).



CONFERENCE STATS

Record: 2-1 Home: 2-1 Away: 0-0 Big 12: 2-1

| Player | avg | gp-gs | ab | r | h | 2b | 3b | hr | rbi | tb | slg% | bb | hp | so g | jdp | ob% | sf | sh | sb-att | ро | а | e fld% |
|---------------------|------|-------|----|----|----|----|----|----|-----|----|------|----|----|------|-----|-------|----|----|--------|----|----|---------|
| 18 Shojinaga, Kodey | .500 | 3-3 | 12 | 1 | 6 | 3 | 0 | 0 | 2 | 9 | .750 | 2 | 0 | 2 | 0 | .571 | 0 | 0 | 0-0 | 28 | 1 | 3 .906 |
| 29 Nett, John | .455 | 3-3 | 11 | 3 | 5 | 1 | 1 | 0 | 1 | 8 | .727 | 1 | 0 | 3 | 0 | .500 | 0 | 1 | 0-0 | 7 | 1 | 0 1.000 |
| 7 Cranford, Collier | .364 | 3-3 | 11 | 3 | 4 | 1 | 1 | 0 | 2 | 7 | .636 | 1 | 0 | 2 | 0 | .417 | 0 | 0 | 0-0 | 3 | 12 | 0 1.000 |
| 6 Brooks, Michael | .333 | 3-3 | 12 | 2 | 4 | 1 | 0 | 1 | 2 | 8 | .667 | 0 | 0 | 2 | 0 | .333 | 0 | 0 | 0-0 | 3 | 9 | 0 1.000 |
| 52 Ashby, Lenny | .231 | 3-3 | 13 | 1 | 3 | 0 | 0 | 1 | 2 | 6 | .462 | 0 | 0 | 4 | 1 | .231 | 0 | 0 | 0-0 | 4 | 0 | 0 1.000 |
| 21 English, Jake | .222 | 3-3 | 9 | 1 | 2 | 0 | 0 | 0 | 1 | 2 | .222 | 2 | 0 | 2 | 0 | .333 | 1 | 0 | 0-0 | 28 | 0 | 0 1.000 |
| 8 Diggins, Chase | .111 | 3-3 | 9 | 2 | 1 | 0 | 0 | 1 | 2 | 4 | .444 | 1 | 1 | 2 | 1 | .273 | 0 | 0 | 0-0 | 4 | 6 | 0 1.000 |
| 10 Reeder, Janson | .100 | 3-3 | 10 | 2 | 1 | 0 | 0 | 1 | 1 | 4 | .400 | 1 | 1 | 2 | 1 | .250 | 0 | 0 | 0-0 | 0 | 0 | 0 .000 |
| | | | | | | | | | | | | | | | | | | | | | | |
| 2 Koszewski, Mike | .500 | 3-1 | 4 | 0 | 2 | 0 | 0 | 0 | 1 | 2 | .500 | 0 | 0 | 0 | 0 | .500 | 0 | 0 | 1-1 | 0 | 0 | 0 .000 |
| 42 Jans, Chase | .000 | 2-1 | 5 | 0 | 0 | 0 | 0 | 0 | 0 | 0 | .000 | 0 | 0 | 2 | 0 | .000 | 0 | 0 | 0-0 | 1 | 0 | 0 1.000 |
| 14 Combs, Cooper | .000 | 1-1 | 2 | 0 | 0 | 0 | 0 | 0 | 1 | 0 | .000 | 1 | 1 | 1 | 0 | .500 | 0 | 0 | 0-0 | 3 | 0 | 0 1.000 |
| 9 Leto, Luke | .000 | 1-0 | 1 | 0 | 0 | 0 | 0 | 0 | 0 | 0 | .000 | 0 | 0 | 1 | 0 | .000 | 0 | 0 | 0-0 | 0 | 0 | 0 .000 |
| 5 Gerety, Tyler | .000 | 1-0 | 0 | 0 | 0 | 0 | 0 | 0 | 0 | 0 | .000 | 0 | 0 | 0 | 0 | .000 | 0 | 0 | 0-0 | 0 | 0 | 0 .000 |
| 25 Hartl, Ben | .000 | 1-0 | 0 | 0 | 0 | 0 | 0 | 0 | 0 | 0 | .000 | 1 | 0 | 0 | 0 | 1.000 | 0 | 0 | 0-0 | 0 | 0 | 0 .000 |
| Totals | .283 | 3 | 99 | 15 | 28 | 6 | 2 | 4 | 15 | 50 | .505 | 10 | 3 | 23 | 3 | .363 | 1 | 1 | 1-1 | 81 | 32 | 3 .974 |
| Opponents | .232 | 3 | 99 | 18 | 23 | 5 | 1 | 2 | 17 | 36 | .364 | 15 | 7 | 26 | 4 | .369 | 1 | 1 | 3-3 | 75 | 25 | 1 .990 |

LOB - Team (24), Opp (24). DPs turned - Team (4), Opp (3). IBB - Team (1), English, J. 1.

(Big 12 games only Sorted by Earned run avg)

| Player | era | w-l | app gs | сg | sho | sv | ip | h | r | er | bb | so | 2b | 3b | hr b/a | vg | wp | hp | bk s | fa s | <u>sha</u> |
|---------------------|-------|-----|--------|----|-----|----|------|----|----|----|----|----|----|----|--------|----|----|----|------|------|------------|
| 31 Dutton, Reese | 1.29 | 1-0 | 1 1 | 0 | 0/0 | 0 | 7.0 | 4 | 1 | 1 | 2 | 8 | 0 | 0 | 0 .1 | 50 | 0 | 0 | 0 | 0 | 0 |
| 36 Steitz, Patrick | 2.25 | 0-0 | 1 1 | 0 | 0/0 | 0 | 4.0 | 3 | 1 | 1 | 2 | 3 | 3 | 0 | 0 .2 | L4 | 0 | 0 | 0 | 0 | 0 |
| 12 Voegele, Dominic | 3.60 | 1-0 | 1 1 | 0 | 0/0 | 0 | 5.0 | 3 | 2 | 2 | 3 | 5 | 0 | 0 | 1 .1 | 58 | 0 | 2 | 0 | 0 | 0 |
| | ı | | | | | | | | | | | | | | | | | | | | |
| 40 Cain, Tegan | 0.00 | 0-0 | 2 0 | 0 | 0/0 | 0 | 2.0 | 0 | 0 | 0 | 1 | 5 | 0 | 0 | 0 .0 | 00 | 0 | 1 | 0 | 0 | 0 |
| 32 Cranton, Hunter | 0.00 | 0-0 | 2 0 | 0 | 0/0 | 1 | 2.0 | 0 | 0 | 0 | 0 | 3 | 0 | 0 | 0 .0 | 00 | 0 | 0 | 0 | 0 | 0 |
| 34 Dougan, Kolby | 0.00 | 0-0 | 1 0 | 0 | 0/0 | 0 | 1.0 | 0 | 0 | 0 | 0 | 0 | 0 | 0 | 0 .0 | 00 | 0 | 0 | 0 | 0 | 0 |
| 57 Shaw, Evan | 0.00 | 0-0 | 1 0 | 0 | 0/0 | 0 | 0.2 | 1 | 0 | 0 | 0 | 1 | 1 | 0 | 0 .3 | 33 | 0 | 1 | 0 | 0 | 0 |
| 46 Brasosky, Gavin | 9.00 | 0-0 | 2 0 | 0 | 0/0 | 0 | 2.0 | 4 | 2 | 2 | 0 | 0 | 1 | 1 | 0 .5 | 00 | 1 | 1 | 0 | 0 | 0 |
| 35 Bradford, Ethan | 18.00 | 0-0 | 1 0 | 0 | 0/0 | 0 | 1.0 | 3 | 2 | 2 | 2 | 0 | 0 | 0 | 0 .6 | 00 | 2 | 0 | 0 | 1 | 0 |
| 11 Moore, Cooper | 20.25 | 0-1 | 2 0 | 0 | 0/0 | 0 | 1.1 | 2 | 3 | 3 | 1 | 0 | 0 | 0 | 1 .3 | 33 | 0 | 1 | 0 | 0 | 0 |
| 15 Trumper, Thaniel | 27.00 | 0-0 | 1 0 | 0 | 0/0 | 0 | 1.0 | 2 | 4 | 3 | 1 | 1 | 0 | 0 | 0 .4 | 00 | 0 | 0 | 0 | 0 | 1 |
| 50 Lanthier, Ethan | 99.00 | 0-0 | 1 0 | 0 | 0/0 | 0 | 0.0 | 0 | 1 | 1 | 2 | 0 | 0 | 0 | 0 | | 0 | 1 | 0 | 0 | 0 |
| 20 Cashero, Hunter | 99.00 | 0-0 | 1 0 | 0 | 0/0 | 0 | 0.0 | 1 | 2 | 2 | 1 | 0 | 0 | 0 | 0 1.0 | 00 | 0 | 0 | 0 | 0 | 0 |
| Totals | 5.67 | 2-1 | 3 3 | 0 | 0/0 | 1 | 27.0 | 23 | 18 | 17 | 15 | 26 | 5 | 1 | 2 .2 | 32 | 3 | 7 | 0 | 1 | 1 |
| Opponents | 5.40 | 1-2 | 3 3 | 0 | 0/0 | 0 | 25.0 | 28 | 15 | 15 | 10 | 23 | 6 | 2 | 4 .2 | 83 | 3 | 3 | 0 | 1 | 1 |

SBA/ATT - English, J. (3-3), Voegele, D. (1-1), Dutton, R. (1-1), Bradford, E. (1-1).



TEAM SUMMARY

| Score by ir Kansas Opponents | nnings | | 1 17 7 | 2 17 4 | 3 5 9 | 4 11 14 | 5 15 3 | 6 12 10 | 7 14 2 | 8 13 13 | 9 4 13 | Total 108 75 | |
|------------------------------------|-------------------------|-----------------------------|---|--------------------------------|---|--------------------------------------|---------------------|----------------------|---------------------|---------------|--|-------------------------------------|---|
| Орропопа | | _ | | | J | | Ü | 10 | _ | 10 | 10 | 70 | |
| | | Non F A | Ord when Over Conferen Conferen Iome gam Away gam Neutral s Day gam Night gam Sight stars | rall ce ce es es ite es es ter | 9-5 2-1 7-4 6-1 0-0 3-4 7-5 2-0 2-2 | 1 1 1 0 1 5 0 2 | | | | | After 7 lea tra After 8 lea tra | ailing tied ading ailing tied ading | 8-1 0-4 1-0 7-1 0-3 0-1 7-0 0-5 0-0 |
| | | 1 2 5- | Right star -Run gam -Run gam ⊦Run gam Extra innin | es es es | 0-1 1-1 6-2 0-0 | 1 1 2 | | | | | lit 0 home 1 home 2+ home | e run | 1-1 3-3 5-1 |
| | | Scor | Shutouring 0-2 ru 3-5 ru | uts ns | 0-0 0-0 1-3 |) | | | 0 | | nt 0 home 1 home +2 | e run | 5-2 2-2 2-1 |
| | | | 6-9 ru 10+ ru | ns ns | 4-2 4-0 | <u>2</u>) | | | | | Made 0 e 1 2+ e | error | 4-0 3-2 2-3 |
| | | | ent 0-2 ru 3-5 ru 6-9 ru 10+ ru | ns ns | 5-0 3-1 1-1 0-3 | 1 1 | | | | | made 0 e 1 2+ e | error | 7-3 1-2 1-0 |
| | | Opp. s | in 1st inni scored in ' Scores fi scores fi | 1st rst | 4-1 3-2 6-2 3-3 | <u>2</u> | | | | | ut-hit oppo nit by oppo Hits are | onent | 8-2 1-3 0-0 |
| Record wh Runs W-L | en team s 0 0-0 | 1 0-0 | 2 0-0 | 3 1-0 | 4 0-2 | | 5 0-1 | 6 0- | | 7 1-0 | 8 2-0 | 9 1-1 | 10+ 4-0 |
| Record wh Runs W-L | en oppon 0 0-0 | ent scor 1 3-0 | es : 2 2-0 | 3 1-0 | 4 2-0 | | 5 0-1 | 6 0-0 | | 7 1-0 | 8 0-1 | 9 0-0 | 10+ 0-3 |
| Record who Inn. W-L | en leading 1 4-1 | g after: 2 7-3 | 3 7-2 | 4 6-2 | 5 9-2 | | 6 8-1 | 7 7- | | 8 7-0 | | | |
| Record who Inn. W-L | en trailing 1 2-2 | after: 2 1-1 | 3 1-2 | 4 2-3 | 5 0-3 | | 6 0-4 | 7 0-3 | | 8 0-5 | | | |
| Record who Inn. W-L | en tied aft 1 3-2 | ter: 2 1-1 | 3 1-1 | 4 1-0 | 5 0-0 | | 6 1-0 | 7 0- | | 8 0-0 | | | |
| Current losi | ng streak: | 1 | | | | | | | | | | | |

Current losing streak: 1 Longest winning streak: 6 Longest losing streak: 2

Home attendance: 5764 (7 dates avg = 823) Away attendance: 4577 (7 dates avg = 653) Total attendance: 10341 (14 dates avg = 738)



MISCELLANEOUS STATS

| Multiple Hit Games | 2 | 3 | 4 | 5+ | Total |
|---------------------|----|---|---|----|-------|
| 7 Cranford, Collier | 5 | - | 1 | - | 6 |
| 29 Nett, John | 6 | - | - | - | 6 |
| 6 Brooks, Michael | 4 | 1 | - | - | 5 |
| 18 Shojinaga, Kodey | 1 | 2 | 1 | - | 4 |
| 21 English, Jake | 3 | 1 | - | - | 4 |
| 52 Ashby, Lenny | 3 | 1 | - | - | 4 |
| 2 Koszewski, Mike | 3 | - | - | - | 3 |
| 8 Diggins, Chase | 1 | - | - | - | 1 |
| 9 Leto, Luke | 1 | - | - | - | 1 |
| 25 Hartl, Ben | 1 | - | - | - | 1 |
| 10 Reeder, Janson | - | 1 | - | - | 1 |
| 1 Wisdom, Ty | 1 | - | - | - | 1 |
| TEAM | 29 | 6 | 2 | 0 | 37 |

| Multiple RBI Games | 2 | 3 | 4 | 5+ | Total |
|---------------------|----|---|---|----|-------|
| 52 Ashby, Lenny | 4 | - | 1 | - | 5 |
| 21 English, Jake | 1 | 1 | 1 | 1 | 4 |
| 6 Brooks, Michael | 3 | 1 | - | - | 4 |
| 7 Cranford, Collier | 2 | 1 | - | - | 3 |
| 10 Reeder, Janson | 1 | 1 | 1 | - | 3 |
| 8 Diggins, Chase | 3 | - | - | - | 3 |
| 9 Leto, Luke | 1 | 1 | - | - | 2 |
| 25 Hartl, Ben | - | 2 | - | - | 2 |
| 18 Shojinaga, Kodey | - | 1 | - | 1 | 2 |
| 29 Nett, John | 2 | - | - | - | 2 |
| 14 Combs, Cooper | 1 | - | - | - | 1 |
| 1 Wisdom, Ty | 1 | - | - | - | 1 |
| TEAM | 19 | 8 | 3 | 2 | 32 |

| Hitting Streaks | Longest | Current |
|---------------------|---------|---------|
| 52 Ashby, Lenny | 9 | 9 |
| 18 Shojinaga, Kodey | 7 | 7 |
| 21 English, Jake | 5 | 1 |
| 6 Brooks, Michael | 5 | 5 |
| 2 Koszewski, Mike | 5 | 5 |
| 7 Cranford, Collier | 5 | 2 |
| 29 Nett, John | 5 | 3 |
| 10 Reeder, Janson | 4 | - |
| 8 Diggins, Chase | 3 | - |
| 25 Hartl, Ben | 2 | - |
| 9 Leto, Luke | 2 | - |
| 42 Jans, Chase | 2 | - |
| 14 Combs, Cooper | 1 | - |
| 1 Wisdom, Ty | 1 | - |

| Reached Base Streaks | Longest | Current |
|----------------------|---------|---------|
| 52 Ashby, Lenny | 14 | 14 |
| 21 English, Jake | 14 | 14 |
| 29 Nett, John | 14 | 14 |
| 6 Brooks, Michael | 11 | 11 |
| 18 Shojinaga, Kodey | 7 | 7 |
| 2 Koszewski, Mike | 6 | 6 |
| 7 Cranford, Collier | 5 | 4 |
| 10 Reeder, Janson | 4 | 2 |
| 8 Diggins, Chase | 4 | - |
| 14 Combs, Cooper | 3 | 2 |
| 25 Hartl, Ben | 3 | 1 |
| 42 Jans, Chase | 3 | - |
| 9 Leto, Luke | 2 | - |
| 1 Wisdom, Ty | 1 | - |



RECORDS BY POSITION/LINEUP

Starting Lineup By Position (Team W-L record when starter)

| PITCHER: 31 Dutton, Reese 36 Steitz, Patrick 12 Voegele, Dominic 39 Adler, Grant 40 Cain, Tegan CATCHER: | 4 4 4 1 | (3-1) (2-2) (2-2) (1-0) (1-0) |
|--|-----------------------|---|
| 21 English, Jake 25 Hartl, Ben 18 Shojinaga, Kodey FIRST BASE: | 12 1 1 | (8-4) (0-1) (1-0) |
| 18 Shojinaga, Kodey 25 Hartl, Ben 9 Leto, Luke 1 Wisdom, Ty 21 English, Jake SECOND BASE: | 6 3 2 2 1 | (4-2) (2-1) (2-0) (0-2) (1-0) |
| 7 Cranford, Collier 18 Shojinaga, Kodey THIRD BASE: | 7 7 | (5-2) (4-3) |
| 6 Brooks, Michael SHORTSTOP: | 14 | (9-5) |
| 7 Cranford, Collier 8 Diggins, Chase LEFT FIELD: | 7 7 | (4-3) (5-2) |
| 42 Jans, Chase 2 Koszewski, Mike 14 Combs, Cooper CENTER FIELD: | 5 5 4 | (2-3) (5-0) (2-2) |
| 29 Nett, John RIGHT FIELD: | 14 | (9-5) |
| 52 Ashby, Lenny DESIGNATED HITTER: | 14 | (9-5) |
| 10 Reeder, Janson 14 Combs, Cooper | 13 1 | (8-5) (1-0) |

Starting Lineup By Lineup Spot (Team W-L record when starter)

| LEADOFF: | | |
|---------------------|----------------------------|----------------------------------|
| 29 Nett, John | 10 | (6-4) |
| 7 Cranford, Collier | 4 | (3-1) |
| 2ND SPOT: | | (- / |
| 18 Shojinaga, Kodey | 14 | (9-5) |
| 3RD SPOT: | | , , |
| 52 Ashby, Lenny | 8 | (6-2) |
| 10 Reeder, Janson | 6 | (3-3) |
| CLEANUP: | | |
| 21 English, Jake | 10 | (7-3) |
| 25 Hartl, Ben | 4 | (2-2) |
| 5TH SPOT: | | |
| 10 Reeder, Janson | 6 | (5-1) |
| 52 Ashby, Lenny | 6 | (3-3) |
| 6 Brooks, Michael | 2 | (1-1) |
| 6TH SPOT: | | |
| 6 Brooks, Michael | 5 | (4-1) (2-2) |
| 7 Cranford, Collier | 4 | (2-2) |
| 29 Nett, John | 2 | (2-0) |
| 21 English, Jake | 1 | (1-0) |
| 42 Jans, Chase | 1 | (0-1) (0-1) |
| 10 Reeder, Janson | 1 | (0-1) |
| 7TH SPOT: | _ | (0.4) |
| 14 Combs, Cooper | 3 3 2 1 | (2-1) (1-2) |
| 6 Brooks, Michael | 3 | (1-2) |
| 7 Cranford, Collier | 3 | (2-1) (2-0) |
| 9 Leto, Luke | 2 | (2-0) |
| 8 Diggins, Chase | 1 | (1-0) |
| 42 Jans, Chase | 1 | (1-0) |
| 1 Wisdom, Ty | 1 | (0-1) |
| 8TH SPOT: | • | (0.4) |
| 7 Cranford, Collier | 3 2 2 2 2 1 | (2-1) (1-1) (1-1) (2-0) |
| 14 Combs, Cooper | 2 | (1-1) |
| 21 English, Jake | 2 | (1-1) |
| 8 Diggins, Chase | 2 | (2-0) |
| 6 Brooks, Michael | 2 | (1-1) |
| 29 Nett, John | 1 | (1-0) |
| 42 Jans, Chase | 1 | (1-0) |
| 1 Wisdom, Ty | 1 | (0-1) |
| 9TH SPOT: | - | (F. 0) |
| 2 Koszewski, Mike | 5 | (5-0) |
| 8 Diggins, Chase | 4 | (2-2) |
| 42 Jans, Chase | 2 | (0-2) |
| 6 Brooks, Michael | 4 2 2 1 | (2-0) |
| 29 Nett, John | 1 | (0-1) |



HITTING GAME-BY-GAME

| Date | Opponent | ab | r | h | rbi | 2b | 3b | hr | tb | bb | ibb | sb | cs | hbp | sac | sf | gdp | k | ро | а | е | lob | avg |
|---------|-----------------------|-----|-----|-----|-----|----|----|----|-----|----|-----|----|----|-----|-----|----|-----|----|-----|-----|----|-----|------|
| Feb 16 | vs Illinois-Chicago | 36 | 9 | 11 | 8 | 3 | 0 | 2 | 20 | 10 | 0 | 0 | 0 | 2 | 0 | 0 | 2 | 4 | 27 | 7 | 2 | 12 | .306 |
| Feb 17 | vs Illinois-Chicago | 34 | 6 | 8 | 6 | 1 | 0 | 1 | 12 | 6 | 0 | 0 | 0 | 2 | 0 | 0 | 1 | 6 | 27 | 8 | 3 | 9 | .271 |
| Feb 18 | vs Illinois-Chicago | 30 | 8 | 6 | 8 | 2 | 0 | 3 | 17 | 3 | 0 | 0 | 0 | 3 | 0 | 0 | 0 | 7 | 27 | 13 | 0 | 4 | .250 |
| Feb 20 | vs A&M Corpus Christi | 35 | 13 | 14 | 13 | 1 | 0 | 4 | 27 | 10 | 0 | 0 | 0 | 0 | 0 | 2 | 1 | 6 | 27 | 8 | 2 | 10 | .289 |
| Feb 23 | vs Texas State | 33 | 7 | 11 | 7 | 5 | 0 | 1 | 19 | 3 | 0 | 0 | 0 | 3 | 0 | 0 | 1 | 10 | 27 | 9 | 1 | 8 | .298 |
| Feb 24 | vs Washington State | 35 | 4 | 10 | 4 | 1 | 0 | 1 | 14 | 1 | 0 | 0 | 0 | 0 | 0 | 0 | 2 | 5 | 24 | 12 | 1 | 5 | .296 |
| Feb 25 | vs Kentucky | 36 | 5 | 13 | 5 | 2 | 0 | 1 | 18 | 4 | 0 | 0 | 0 | 0 | 0 | 3 | 2 | 8 | 27 | 7 | 1 | 11 | .305 |
| Mar 01 | TEXAS SOUTHERN | 34 | 11 | 12 | 11 | 4 | 0 | 1 | 19 | 11 | 0 | 2 | 0 | 1 | 0 | 1 | 1 | 7 | 27 | 12 | 3 | 12 | .311 |
| Mar 02 | TEXAS SOUTHERN | 25 | 9 | 6 | 9 | 2 | 0 | 2 | 14 | 6 | 0 | 0 | 0 | 2 | 0 | 0 | 0 | 1 | 21 | 6 | 0 | 6 | .305 |
| Mar 02 | TEXAS SOUTHERN | 37 | 10 | 14 | 10 | 2 | 0 | 0 | 16 | 2 | 0 | 3 | 0 | 2 | 0 | 0 | 1 | 2 | 27 | 12 | 1 | 7 | .313 |
| Mar 03 | TEXAS SOUTHERN | 28 | 11 | 10 | 10 | 3 | 0 | 3 | 22 | 4 | 0 | 2 | 0 | 2 | 0 | 1 | 0 | 4 | 21 | 14 | 0 | 6 | .317 |
| *Mar 08 | TCU | 32 | 3 | 8 | 3 | 3 | 0 | 1 | 14 | 3 | 1 | 0 | 0 | 0 | 0 | 0 | 0 | 9 | 27 | 7 | 0 | 8 | .311 |
| *Mar 09 | TCU | 34 | 8 | 12 | 8 | 3 | 2 | 3 | 28 | 2 | 0 | 1 | 0 | 1 | 1 | 1 | 0 | 5 | 27 | 14 | 1 | 7 | .315 |
| *Mar 10 | TCU | 33 | 4 | 8 | 4 | 0 | 0 | 0 | 8 | 5 | 0 | 0 | 0 | 2 | 0 | 0 | 3 | 9 | 27 | 11 | 2 | 9 | .310 |
| Totals | • | 462 | 108 | 143 | 106 | 32 | 2 | 23 | 248 | 70 | 1 | 8 | 0 | 20 | 1 | 8 | 14 | 83 | 363 | 140 | 17 | 114 | .310 |

PITCHING GAME-BY-GAME

| Date | Opponent | ip | h | r | er | bb | so | 2b | 3b | hr | wp | bk | hbp | dp | ibb | score | w-l | sv | era |
|---------|-----------------------|-------|-----|----|----|----|-----|----|----|----|----|----|-----|----|-----|--------|-----|----|-------|
| Feb 16 | vs Illinois-Chicago | 9.0 | 9 | 11 | 11 | 9 | 9 | 1 | 3 | 0 | 0 | 0 | 1 | 1 | 0 | 9-11 | 0-1 | 0 | 11.00 |
| Feb 17 | vs Illinois-Chicago | 9.0 | 15 | 13 | 8 | 9 | 10 | 0 | 0 | 1 | 1 | 0 | 2 | 0 | 0 | 6-13 | 0-2 | 0 | 9.50 |
| Feb 18 | vs Illinois-Chicago | 9.0 | 10 | 2 | 2 | 1 | 6 | 2 | 0 | 1 | 1 | 0 | 0 | 3 | 0 | 8-2 | 1-2 | 0 | 7.00 |
| Feb 20 | vs A&M Corpus Christi | 9.0 | 10 | 7 | 6 | 3 | 11 | 1 | 0 | 0 | 0 | 0 | 1 | 0 | 0 | 13-7 | 2-2 | 0 | 6.75 |
| Feb 23 | vs Texas State | 9.0 | 10 | 4 | 3 | 4 | 13 | 2 | 0 | 2 | 0 | 0 | 1 | 0 | 0 | 7-4 | 3-2 | 0 | 6.00 |
| Feb 24 | vs Washington State | 8.0 | 11 | 5 | 5 | 2 | 6 | 1 | 0 | 2 | 0 | 0 | 0 | 2 | 0 | 4-5 | 3-3 | 0 | 5.94 |
| Feb 25 | vs Kentucky | 9.0 | 9 | 8 | 2 | 3 | 10 | 0 | 1 | 1 | 1 | 0 | 2 | 0 | 0 | 5-8 | 3-4 | 0 | 5.37 |
| Mar 01 | TEXAS SOUTHERN | 9.0 | 4 | 2 | 0 | 4 | 8 | 1 | 0 | 0 | 1 | 0 | 0 | 0 | 0 | 11-2 | 4-4 | 0 | 4.69 |
| Mar 02 | TEXAS SOUTHERN | 7.0 | 2 | 1 | 1 | 4 | 10 | 1 | 1 | 0 | 2 | 0 | 2 | 1 | 0 | 9-1 | 5-4 | 0 | 4.38 |
| Mar 02 | TEXAS SOUTHERN | 9.0 | 5 | 3 | 3 | 2 | 10 | 2 | 0 | 0 | 0 | 0 | 1 | 1 | 0 | 10-3 | 6-4 | 0 | 4.24 |
| Mar 03 | TEXAS SOUTHERN | 7.0 | 3 | 1 | 1 | 1 | 5 | 0 | 0 | 1 | 0 | 0 | 1 | 2 | 0 | 11-1 | 7-4 | 0 | 4.02 |
| *Mar 08 | TCU | 9.0 | 4 | 1 | 1 | 2 | 14 | 0 | 0 | 0 | 0 | 0 | 0 | 0 | 0 | 3-1 | 8-4 | 1 | 3.76 |
| *Mar 09 | TCU | 9.0 | 4 | 4 | 4 | 6 | 7 | 0 | 0 | 2 | 0 | 0 | 4 | 1 | 0 | 8-4 | 9-4 | 1 | 3.78 |
| *Mar 10 | TCU | 9.0 | 15 | 13 | 12 | 7 | 5 | 5 | 1 | 0 | 3 | 0 | 3 | 3 | 0 | 4-13 | 9-5 | 1 | 4.39 |
| Totals | | 121.0 | 111 | 75 | 59 | 57 | 124 | 16 | 6 | 10 | 9 | 0 | 18 | 14 | 0 | 108-75 | 9-5 | 1 | 4.39 |



ILLINOIS-CHICAGO 11, KANSAS 9

Feb. 16, 2024 | Corpus Christi, Texas | Whataburger Field

Illinois-Chicago 11 (1-0)

Kansas 9 (0-1)

| Player | ab | r | h | rbi | bb | so | ро | а | lob | Player | ab | r | h | rbi | bb | so | ро | а | lob |
|----------------------|----|----|---|-----|----|----|----|----|-----|----------------------|----|---|----|-----|----|----|----|---|-----|
| COLON, Vidal dh | 5 | 2 | 1 | 1 | 1 | 0 | 0 | 0 | 0 | Nett, John cf | 5 | 1 | 1 | 2 | 1 | 0 | 3 | 0 | 1 |
| NAGELBACH, Ryan 2b | 4 | 2 | 1 | 0 | 1 | 0 | 4 | 3 | 0 | Shojinaga, Kodey 2b | 6 | 2 | 4 | 5 | 0 | 0 | 4 | 1 | 0 |
| PETERSEN, Rayth 3b | 3 | 2 | 2 | 0 | 2 | 1 | 0 | 2 | 0 | Reeder, Janson dh | 5 | 0 | 1 | 1 | 1 | 3 | 0 | 0 | 0 |
| HENKLE, AJ cf | 4 | 1 | 1 | 3 | 1 | 0 | 4 | 0 | 0 | Hartl, Ben 1b | 2 | 0 | 0 | 0 | 3 | 0 | 7 | 0 | 1 |
| EWELL, Kendall rf | 5 | 0 | 1 | 2 | 0 | 1 | 3 | 0 | 4 | Ashby, Lenny rf | 5 | 0 | 1 | 0 | 0 | 0 | 2 | 0 | 5 |
| ROBERTS, Carson If | 2 | 2 | 0 | 0 | 2 | 1 | 2 | 0 | 0 | Cranford, Collier ss | 4 | 1 | 1 | 0 | 0 | 0 | 2 | 2 | 2 |
| KAY, Garrett If | 0 | 0 | 0 | 0 | 0 | 0 | 0 | 0 | 0 | Brooks, Michael 3b | 3 | 1 | 1 | 0 | 2 | 1 | 0 | 3 | 0 |
| BESSETTE, Jackson c | 5 | 1 | 1 | 0 | 0 | 3 | 3 | 1 | 2 | English, Jake c | 2 | 1 | 1 | 0 | 2 | 0 | 9 | 1 | 0 |
| HARRIS, James 1b | 4 | 0 | 1 | 3 | 1 | 2 | 10 | 0 | 0 | Wisdom, Ty ph | 1 | 1 | 1 | 0 | 0 | 0 | 0 | 0 | 0 |
| ZIELINSKI, Zane ss | 4 | 1 | 1 | 2 | 1 | 1 | 1 | 5 | 2 | Jans, Chase If | 3 | 2 | 0 | 0 | 1 | 0 | 0 | 0 | 3 |
| SCHUELER, Dillon p | 0 | 0 | 0 | 0 | 0 | 0 | 0 | 0 | 0 | Dutton, Reese p | 0 | 0 | 0 | 0 | 0 | 0 | 0 | 0 | 0 |
| WACHOWIAK, Presley p | 0 | 0 | 0 | 0 | 0 | 0 | 0 | 0 | 0 | Shaw, Evan p | 0 | 0 | 0 | 0 | 0 | 0 | 0 | 0 | 0 |
| HAWKINS, Colin p | 0 | 0 | 0 | 0 | 0 | 0 | 0 | 0 | 0 | Brasosky, Gavin p | 0 | 0 | 0 | 0 | 0 | 0 | 0 | 0 | 0 |
| ZAHORA, Matt p | 0 | 0 | 0 | 0 | 0 | 0 | 0 | 0 | 0 | Cain, Tegan p | 0 | 0 | 0 | 0 | 0 | 0 | 0 | 0 | 0 |
| WHITE, Dylan p | 0 | 0 | 0 | 0 | 0 | 0 | 0 | 0 | 0 | Moore, Cooper p | 0 | 0 | 0 | 0 | 0 | 0 | 0 | 0 | 0 |
| LAWLER, Reece p | 0 | 0 | 0 | 0 | 0 | 0 | 0 | 0 | 0 | Crawford, Kasey p | 0 | 0 | 0 | 0 | 0 | 0 | 0 | 0 | 0 |
| Totals | 36 | 11 | 9 | 11 | 9 | 9 | 27 | 11 | 8 | Totals | 36 | 9 | 11 | 8 | 10 | 4 | 27 | 7 | 12 |

| Score by Innings | 1 | 2 | 3 | 4 | 5 | 6 | 7 | 8 | 9 | R | н | E |
|------------------|---|---|---|---|---|---|---|---|---|----|----|---|
| Illinois-Chicago | 1 | 0 | 2 | 3 | 3 | 0 | 0 | 2 | 0 | 11 | 9 | 0 |
| Kansas | 0 | 0 | 0 | 0 | 1 | 0 | 0 | 4 | 4 | 9 | 11 | 2 |

E - Hartl, B.; Brooks, M., DP - UIC 2; KU 1. LOB - UIC 8; KU 12. 2B - NAGELBACH; Shojinaga, K; Brooks, M.; . 3B - HENKLE; HARRIS; ZIELINSKI. HR - Shojinaga, K 2. HBP - ROBERTS; Cranford, C.; Jans, C.. SB -PETERSEN, CS - ZIELINSKI.

| Illinois-Chicago | ip | h | r | er | bb | so | ab | bf | n | P | Kansas ip | | h | r | er | bb | so | ab | bf | np |
|--------------------|-----|---|---|----|----|----|----|----|---|---|---------------------|---|---|---|----|----|----|----|----|----|
| SCHUELER, Dillon | 5.0 | 6 | 1 | 1 | 3 | 1 | 21 | 24 | 8 | 7 | Dutton, Reese 3.0 | 1 | 4 | 3 | 3 | 2 | 3 | 12 | 14 | 56 |
| WACHOWIAK, Presley | 1.0 | 1 | 0 | 0 | 1 | 0 | 3 | 4 | 1 | 8 | Shaw, Evan 1.1 | | 2 | 6 | 6 | 3 | 2 | 6 | 10 | 43 |
| HAWKINS, Colin | 1.0 | 0 | 0 | 0 | 1 | 1 | 3 | 4 | 1 | 9 | Brasosky, Gavin 1.2 | | 1 | 0 | 0 | 2 | 1 | 7 | 9 | 38 |
| ZAHORA, Matt | 0.0 | 0 | 4 | 4 | 2 | 0 | 0 | 4 | 1 | 6 | Cain, Tegan 1.1 | | 2 | 2 | 2 | 2 | 2 | 6 | 8 | 34 |
| WHITE, Dylan | 1.2 | 3 | 3 | 3 | 3 | 1 | 7 | 10 | 4 | 8 | Moore, Cooper 0.2 | | 0 | 0 | 0 | 0 | 0 | 2 | 2 | 7 |
| LAWLER, Reece | 0.1 | 1 | 1 | 1 | 0 | 1 | 2 | 2 | 1 | 0 | Crawford, Kasey 1.0 | | 0 | 0 | 0 | 0 | 1 | 3 | 3 | 14 |

Win - SCHUELER (1-0). Loss - Dutton, R. (0-1). Save - None.

WIN - ZAHORA. HBP - by Shaw, E. (ROBERTS); by ZAHORA (Cranford, C.); by ZAHORA (Jans, C.). Pitches/strikes: SCHUELER 87/58; WACHOWIAK 18/9; HAWKINS 19/10; ZAHORA 16/7; WHITE 48/26; LAWLER 10/7; Dutton, R. 56/33; Shaw, E. 43/23; Brasosky, G. 38/24; Cain, T. 34/20; Moore, C. 7/4; Crawford, K. 14/9.

Umpires - HP: Matt Stellges 1B: Javier Cantu 2B: Thomas Walkoviak 3B: Jared Higdon Start: 6:32 pm Time: 3:34 Attendance: 212 Weather: 63, overcast Brasosky, G. faced 1 batter in the 7th.

ZAHORA faced 4 batters in the 8th.

ILLINOIS-CHICAGO 13, KANSAS 6

Feb. 17, 2024 | Corpus Christi, Texas | Whataburger Field

Illinois-Chicago 13 (2-0)

Kansas 6 (0-2)

| Player | ab | r | h | rbi | bb | so | ро | а | lob |
|---------------------|----|----|----|-----|----|----|----|----|-----|
| COLON, Vidal dh | 5 | 2 | 2 | 0 | 1 | 1 | 0 | 0 | 0 |
| NAGELBACH, Ryan 2b | 4 | 1 | 2 | 2 | 1 | 0 | 2 | 5 | 0 |
| PETERSEN, Rayth 3b | 5 | 0 | 2 | 0 | 1 | 1 | 0 | 0 | 3 |
| HENKLE, AJ cf | 5 | 2 | 1 | 1 | 1 | 2 | 2 | 0 | 1 |
| EWELL, Kendall rf | 5 | 2 | 1 | 2 | 0 | 1 | 3 | 0 | 3 |
| ROBERTS, Carson If | 3 | 1 | 0 | 0 | 3 | 1 | 1 | 0 | 0 |
| BESSETTE, Jackson c | 6 | 2 | 3 | 2 | 0 | 2 | 6 | 0 | 4 |
| HARRIS, James 1b | 4 | 2 | 1 | 3 | 1 | 1 | 10 | 0 | 0 |
| ZIELINSKI, Zane ss | 5 | 1 | 3 | 2 | 1 | 1 | 2 | 7 | 3 |
| BAK, Brandon p | 0 | 0 | 0 | 0 | 0 | 0 | 1 | 0 | 0 |
| TRAPANI, Vincent p | 0 | 0 | 0 | 0 | 0 | 0 | 0 | 0 | 0 |
| LAWLER, Reece p | 0 | 0 | 0 | 0 | 0 | 0 | 0 | 0 | 0 |
| Totals | 42 | 13 | 15 | 12 | 9 | 10 | 27 | 12 | 15 |

| Player | ab | r | h | rbi | bb | so | ро | а | lob |
|-------------------------|----|---|---|-----|----|----|----|---|-----|
| Nett, John cf | 4 | 0 | 1 | 1 | 0 | 1 | 4 | 0 | 1 |
| Shojinaga, Kodey 1b/2b | 4 | 1 | 1 | 0 | 1 | 0 | 2 | 2 | 2 |
| Reeder, Janson dh | 5 | 1 | 1 | 0 | 0 | 0 | 0 | 0 | 0 |
| Hartl, Ben c/1b | 2 | 1 | 1 | 3 | 2 | 0 | 11 | 1 | 1 |
| Combs, Cooper ph | 0 | 0 | 0 | 0 | 0 | 0 | 0 | 0 | 0 |
| Ashby, Lenny rf | 4 | 1 | 1 | 0 | 0 | 0 | 1 | 0 | 3 |
| Koszewski, Mike rf | 1 | 0 | 1 | 0 | 0 | 0 | 0 | 0 | 0 |
| Jans, Chase If | 2 | 0 | 0 | 0 | 0 | 2 | 1 | 0 | 0 |
| Wisdom, Ty ph/1b | 1 | 0 | 0 | 0 | 0 | 0 | 0 | 0 | 0 |
| English, Jake c | 1 | 1 | 0 | 0 | 1 | 0 | 2 | 0 | 1 |
| Cranford, Collier 2b/lf | 3 | 1 | 1 | 0 | 1 | 1 | 2 | 2 | 0 |
| Brooks, Michael 3b | 3 | 0 | 0 | 0 | 1 | 1 | 1 | 2 | 0 |
| Diggins, Chase ss | 4 | 0 | 1 | 2 | 0 | 1 | 1 | 0 | 1 |
| Voegele, Dominic p | 0 | 0 | 0 | 0 | 0 | 0 | 1 | 0 | 0 |
| Adler, Grant p | 0 | 0 | 0 | 0 | 0 | 0 | 0 | 1 | 0 |
| Dougan, Kolby p | 0 | 0 | 0 | 0 | 0 | 0 | 0 | 0 | 0 |
| Lanthier, Ethan p | 0 | 0 | 0 | 0 | 0 | 0 | 1 | 0 | 0 |
| Cranton, Hunter p | 0 | 0 | 0 | 0 | 0 | 0 | 0 | 0 | 0 |
| Totals | 34 | 6 | 8 | 6 | 6 | 6 | 27 | 8 | 9 |
| | | | | | | | | | |

| Score by Innings | 1 | 2 | 3 | 4 | 5 | 6 | 7 | 8 | 9 | R | н | E |
|------------------|---|---|---|---|---|---|---|---|---|----|----|---|
| Illinois-Chicago | 0 | 0 | 2 | 1 | 0 | 2 | 0 | 5 | 3 | 13 | 15 | 0 |
| Kansas | 0 | 0 | 0 | 2 | 0 | 0 | 3 | 1 | 0 | 6 | 8 | 3 |

E - Diggins, C. 2: Voegele, D., DP - UIC 1, LOB - UIC 15: KU 9, 2B - Diggins, C., HR - HARRIS: Hartl, B., HBP -COLON; EWELL; Nett, J.; Combs, C., SH - HARRIS, SF - NAGELBACH, SB - ZIELINSKI 2

| Illinois-Chicago | ip | h | r | er | bb | so | ab | bf | np |
|------------------|-----|---|---|----|----|----|----|----|----|
| BAK, Brandon | 5.0 | 4 | 2 | 2 | 4 | 4 | 19 | 23 | 88 |
| TRAPANI, Vincent | 2.0 | 2 | 4 | 4 | 2 | 2 | 8 | 11 | 56 |
| LAWLER, Reece | 2.0 | 2 | 0 | 0 | 0 | 0 | 7 | 8 | 28 |
| | | | | | | | | | |

| Kansas | ip | h | r | er | bb | so | ab | bf | n |
|------------------|-----|---|---|----|----|----|----|----|----|
| Voegele, Dominic | 3.1 | 5 | 3 | 1 | 2 | 3 | 16 | 20 | 7: |
| Adler, Grant | 2.2 | 3 | 2 | 2 | 3 | 4 | 11 | 14 | 59 |
| Dougan, Kolby | 1.0 | 0 | 1 | 1 | 3 | 2 | 3 | 6 | 32 |
| Lanthier, Ethan | 1.0 | 4 | 4 | 4 | 0 | 0 | 7 | 8 | 3 |
| Cranton Hunter | 1.0 | 3 | 3 | Ω | 1 | 1 | 5 | 7 | 2" |

Win - TRAPANI (1-0). Loss - Dougan, K. (0-1). Save - None.

WP - TRAPANI; Voegele, D. . HBP - by Voegele, D. (COLON); by TRAPANI (Nett, J.); by Lanthier, E. (EWELL); by LAWLER (Combs, C.). Pitches/strikes: BAK, Brandon 88/48; TRAPANI 56/31; LAWLER 28/18; Voegele, D. 71/47; Adler, G. 59/38; Dougan, K. 32/16; Lanthier, E. 31/18; Cranton, H. 27/17.

Umpires - HP: Javier Cantu 1B: Thomas Walkoviak 2B: Jared Higdon 3B: Matt Stellges Start: 3:02 pm Time: 3:31 Attendance: 202 Weather: 47, overcast + windy Dougan, K. faced 1 batter in the 8th. TRAPANI faced 2 batters in the 8th.

KANSAS 8, ILLINOIS-CHICAGO 2

Feb. 18, 2024 | Corpus Christi, Texas | Whataburger Field

Illinois-Chicago 2 (2-1)

Kansas 8 (1-2)

| Player | ab | r | h | rbi | bb | so | ро | а | lob | Player | ab | r | h | rbi | bb | so | ро | а | lob |
|--------------------------|----|---|----|-----|----|----|----|---|-----|----------------------|----|---|---|-----|----|----|----|----|-----|
| COLON, Vidal dh | 3 | 0 | 0 | 0 | 0 | 2 | 0 | 0 | 0 | Nett, John cf | 3 | 1 | 0 | 0 | 1 | 0 | 3 | 0 | 1 |
| HEUSOHN, Marcus ph | 1 | 0 | 1 | 0 | 0 | 0 | 0 | 0 | 0 | Shojinaga, Kodey 2b | 3 | 1 | 1 | 0 | 1 | 0 | 5 | 3 | 0 |
| NAGELBACH, Ryan 2b/ss | 3 | 0 | 1 | 0 | 1 | 0 | 4 | 2 | 0 | Reeder, Janson dh | 4 | 0 | 0 | 0 | 0 | 1 | 0 | 0 | 0 |
| PETERSEN, Rayth 3b | 4 | 0 | 0 | 1 | 0 | 1 | 0 | 1 | 1 | Hartl, Ben 1b | 3 | 2 | 2 | 3 | 1 | 1 | 10 | 1 | 1 |
| HENKLE, AJ cf | 4 | 0 | 0 | 0 | 0 | 0 | 2 | 0 | 1 | Ashby, Lenny rf | 3 | 1 | 1 | 0 | 0 | 2 | 1 | 0 | 0 |
| EWELL, Kendall rf | 3 | 0 | 1 | 0 | 0 | 0 | 5 | 0 | 0 | Koszewski, Mike rf | 1 | 0 | 0 | 0 | 0 | 1 | 1 | 0 | 1 |
| SNYDER, Jack ph | 1 | 1 | 1 | 1 | 0 | 0 | 0 | 0 | 0 | Cranford, Collier ss | 4 | 0 | 0 | 0 | 0 | 1 | 1 | 3 | 0 |
| ROBERTS, Carson If | 2 | 0 | 1 | 0 | 0 | 0 | 1 | 0 | 0 | Combs, Cooper If | 1 | 1 | 0 | 0 | 0 | 0 | 0 | 0 | 0 |
| KAY, Garrett ph/lf | 2 | 0 | 0 | 0 | 0 | 1 | 1 | 0 | 0 | English, Jake c | 4 | 2 | 2 | 5 | 0 | 0 | 6 | 1 | 1 |
| BESSETTE, Jackson c | 4 | 0 | 3 | 0 | 0 | 0 | 7 | 0 | 1 | Brooks, Michael 3b | 4 | 0 | 0 | 0 | 0 | 1 | 0 | 5 | 0 |
| HARRIS, James 1b | 2 | 0 | 0 | 0 | 0 | 2 | 2 | 0 | 1 | Steitz, Patrick p | 0 | 0 | 0 | 0 | 0 | 0 | 0 | 0 | 0 |
| NICOLOUDES, Pambos ph/1b | 2 | 0 | 0 | 0 | 0 | 0 | 2 | 0 | 2 | Cashero, Hunter p | 0 | 0 | 0 | 0 | 0 | 0 | 0 | 0 | 0 |
| ZIELINSKI, Zane ss | 2 | 0 | 1 | 0 | 0 | 0 | 0 | 1 | 0 | Bradford, Ethan p | 0 | 0 | 0 | 0 | 0 | 0 | 0 | 0 | 0 |
| TAYLOR, AJ 2b | 1 | 1 | 1 | 0 | 0 | 0 | 0 | 0 | 0 | Moore, Cooper p | 0 | 0 | 0 | 0 | 0 | 0 | 0 | 0 | 0 |
| LYONS, Kendall p | 0 | 0 | 0 | 0 | 0 | 0 | 0 | 0 | 0 | Totals | 30 | 8 | 6 | 8 | 3 | 7 | 27 | 13 | 4 |
| VERCIGLIO, Rigel p | 0 | 0 | 0 | 0 | 0 | 0 | 0 | 0 | 0 | | | | | | | | | | |
| MILLSAP, Zack p | 0 | 0 | 0 | 0 | 0 | 0 | 0 | 0 | 0 | | | | | | | | | | |
| Totals | 34 | 2 | 10 | 2 | 1 | 6 | 24 | 4 | 6 | | | | | | | | | | |

| Score by Innings | 1 | 2 | 3 | - 4 | 5 | - 6 | | 8 | 9 | ĸ | н | Ŀ |
|------------------|---|---|---|-----|---|-----|---|---|---|---|----|---|
| Illinois-Chicago | 0 | 0 | 0 | 0 | 0 | 0 | 0 | 1 | 1 | 2 | 10 | 0 |
| Kansas | 0 | 0 | 0 | 4 | 3 | 0 | 0 | 1 | Х | 8 | 6 | 0 |

DP - KU 3. LOB - UIC 6; KU 4. 2B - BESSETTE(1); ZIELINSKI(1); Shojinaga, K(2); Hartl, B.(1). HR - SNYDER; Hartl, B.(2); English, J. 2(2), HBP - Combs, C. 3,

LYONS, Kendall VERCIGLIO, Rigel MILLSAP, Zack

| Kansas | ip | h | r | er | bb | so | ab | bf | np |
|-----------------|-----|---|---|----|----|----|----|----|----|
| Steitz, Patrick | 6.0 | 4 | 0 | 0 | 0 | 5 | 21 | 21 | 92 |
| Cashero, Hunter | 1.0 | 2 | 0 | 0 | 0 | 1 | 5 | 5 | 20 |
| Bradford, Ethan | 0.0 | 2 | 1 | 1 | 1 | 0 | 2 | 3 | 15 |
| Moore Cooper | 2.0 | 2 | 1 | 1 | Ω | Ω | 6 | 6 | 18 |

Win - Steitz, P. (1-0). Loss - LYONS (0-1). Save - None.

WP - Steitz, P., HBP - by LYONS (Combs, C.); by LYONS (Combs, C.); by VERCIGLIO (Combs, C.). Pitches/strikes:
78/50; VERCIGLIO 36/22; MILLSAP 8/7; Steitz, P. 92/61; Cashero, H. 20/12; Bradford, E. 15/7; Moore, C. 18/11.

Umpires - HP: Thomas Walkoviak 1B: Jared Higdon 2B: Matt Stellges 3B: Javier Cantu

Start: 1:03 pm Time: 2:33 Attendance: 218 Weather: 52, sunny Bradford, E. faced 3 batters in the 8th.

KANSAS 13, TEXAS A&M-CORPUS CHRISTI 7

Feb. 20, 2024 | Corpus Christi, Texas | Whataburger Field

A&M Corpus Christi 7 (2-3)

| Kansas | 13 | (2-2) |
|--------|----|-------|
|--------|----|-------|

| Player | ab | r | h | rbi | bb | so | ро | a | lob | Player | ab | r | h | rbi | bb | so | ро | а | lob |
|----------------------------|----|---|----|-----|----|----|----|---|-----|-------------------------|----|----|----|-----|----|----|----|---|-----|
| Webb, Issac ss | 3 | 1 | 2 | 0 | 1 | 1 | 2 | 1 | 0 | Nett, John cf | 5 | 1 | 1 | 1 | 0 | 1 | 1 | 0 | 4 |
| Cerr, Drake cf | 4 | 0 | 2 | 4 | 0 | 0 | 4 | 0 | 2 | Shojinaga, Kodey 2b/1b | 5 | 2 | 3 | 3 | 1 | 1 | 3 | 0 | 2 |
| Gruell, Garrett dh | 5 | 0 | 0 | 0 | 0 | 3 | 0 | 0 | 0 | Reeder, Janson dh | 4 | 1 | 1 | 0 | 1 | 1 | 0 | 0 | 0 |
| Sanchez, Cade 2b | 2 | 0 | 1 | 1 | 0 | 0 | 0 | 0 | 0 | Hartl, Ben 1b | 2 | 0 | 0 | 0 | 0 | 0 | 3 | 1 | 1 |
| Persons, Mason 2b | 3 | 0 | 0 | 0 | 0 | 1 | 1 | 2 | 1 | Diggins, Chase ph/ss | 3 | 1 | 1 | 0 | 0 | 1 | 0 | 1 | 2 |
| Hom, Stephen 1b | 4 | 0 | 0 | 0 | 0 | 3 | 2 | 1 | 1 | Ashby, Lenny rf | 4 | 1 | 1 | 2 | 1 | 0 | 1 | 0 | 0 |
| Enriquez, Jose 1b | 0 | 0 | 0 | 0 | 0 | 0 | 1 | 0 | 0 | Koszewski, Mike pr/rf | 0 | 1 | 0 | 0 | 0 | 0 | 0 | 0 | 0 |
| Blount, Josh If | 3 | 1 | 1 | 0 | 0 | 0 | 1 | 0 | 0 | English, Jake c | 2 | 3 | 1 | 2 | 2 | 0 | 11 | 1 | 0 |
| S-Johnson, Christian ph/lf | 1 | 0 | 0 | 0 | 0 | 1 | 1 | 0 | 0 | Cranford, Collier ss/2b | 5 | 2 | 4 | 3 | 0 | 1 | 4 | 0 | 0 |
| McEnroe, Tucker rf | 3 | 3 | 2 | 0 | 1 | 0 | 4 | 0 | 0 | Combs, Cooper If | 4 | 0 | 1 | 0 | 0 | 1 | 1 | 1 | 1 |
| Reisdorph, Chance c | 2 | 1 | 1 | 0 | 1 | 1 | 6 | 0 | 0 | Jans, Chase If | 0 | 0 | 0 | 0 | 1 | 0 | 1 | 0 | 0 |
| Trinidad, Sebastian 3b | 3 | 1 | 1 | 1 | 0 | 1 | 1 | 0 | 1 | Brooks, Michael 3b | 1 | 1 | 1 | 2 | 4 | 0 | 1 | 3 | 0 |
| Stuart, David p | 0 | 0 | 0 | 0 | 0 | 0 | 0 | 0 | 0 | Cain, Tegan p | 0 | 0 | 0 | 0 | 0 | 0 | 0 | 1 | 0 |
| Soliz, Cam p | 0 | 0 | 0 | 0 | 0 | 0 | 1 | 0 | 0 | Brasosky, Gavin p | 0 | 0 | 0 | 0 | 0 | 0 | 1 | 0 | 0 |
| Dean, Austin p | 0 | 0 | 0 | 0 | 0 | 0 | 0 | 0 | 0 | Adler, Grant p | 0 | 0 | 0 | 0 | 0 | 0 | 0 | 0 | 0 |
| Hill, Jack p | 0 | 0 | 0 | 0 | 0 | 0 | 0 | 0 | 0 | Cranton, Hunter p | 0 | 0 | 0 | 0 | 0 | 0 | 0 | 0 | 0 |
| Sendejas, Anthony p | 0 | 0 | 0 | 0 | 0 | 0 | 0 | 0 | 0 | Shaw, Evan p | 0 | 0 | 0 | 0 | 0 | 0 | 0 | 0 | 0 |
| Feltz, Samuel p | 0 | 0 | 0 | 0 | 0 | 0 | 0 | 0 | 0 | Lanthier, Ethan p | 0 | 0 | 0 | 0 | 0 | 0 | 0 | 0 | 0 |
| McTyre, Jaxon p | 0 | 0 | 0 | 0 | 0 | 0 | 0 | 0 | 0 | Totals | 35 | 13 | 14 | 13 | 10 | 6 | 27 | 8 | 10 |
| Totals | 33 | 7 | 10 | 6 | 3 | 11 | 24 | 4 | 6 | | | | | | | | | | |
| | | | | | | | | | | | | | | | | | | | |

| Score by Illinings | | | | | | _ | | _ 0_ | 9 | | | | |
|--------------------|---|---|---|---|---|---|---|------|---|----|----|---|--|
| A&M Corpus Christi | 1 | 3 | 0 | 2 | 0 | 1 | 0 | 0 | 0 | 7 | 10 | 0 | |
| Kansas | 0 | 5 | 1 | 0 | 1 | 0 | 1 | 5 | Х | 13 | 14 | 2 | |

E - Diggins, C.(3); Cranford, C.(1). DP - AMCC 1. LOB - AMCC 6; KU 10. 2B - Blount, J.(1); Brooks, M.(2). HR -Shotinaga, K(3): Ashby, L.(1): English, J.(3): Cranford, C.(1), HBP - Reisdorph, C. SH - Webb, I.(1): K D.(1); Trinidad, S.(1). SF - Nett, J.(1); English, J.(1). SB - Webb, I.(2); McEnroe, T.(1). CS - Kerr, D.(1).

| A&M Corpus Christi | ip | h | r | er | bb | so | ab | bf | np | |
|--------------------|-----|---|---|----|----|----|----|----|----|--|
| Stuart, David | 3.0 | 6 | 6 | 6 | 2 | 1 | 15 | 17 | 68 | |
| Soliz, Cam | 1.2 | 2 | 1 | 1 | 3 | 3 | 7 | 10 | 42 | |
| Dean, Austin | 1.2 | 2 | 1 | 1 | 1 | 1 | 6 | 7 | 28 | |
| Hill, Jack | 0.2 | 3 | 3 | 3 | 1 | 1 | 5 | 6 | 19 | |
| Sendejas, Anthony | 0.0 | 0 | 1 | 1 | 1 | 0 | 0 | 1 | 5 | |
| Feltz, Samuel | 0.1 | 1 | 1 | 1 | 0 | 0 | 1 | 2 | 5 | |
| McTyre, Jaxon | 0.2 | 0 | 0 | 0 | 2 | 0 | 1 | 4 | 19 | |

| Kansas | ip | h | r | er | bb | SO | ab | bf | np |
|-----------------|-----|---|---|----|----|----|----|----|----|
| Cain, Tegan | 2.0 | 5 | 4 | 4 | 0 | 1 | 7 | 11 | 30 |
| Brasosky, Gavin | 2.0 | 3 | 2 | 2 | 1 | 2 | 8 | 9 | 29 |
| Adler, Grant | 2.0 | 1 | 1 | 0 | 1 | 3 | 8 | 9 | 40 |
| Cranton, Hunter | 1.0 | 0 | 0 | 0 | 0 | 1 | 3 | 3 | 10 |
| Shaw, Evan | 1.0 | 1 | 0 | 0 | 0 | 3 | 4 | 4 | 15 |
| Lanthier, Ethan | 1.0 | 0 | 0 | 0 | 1 | 1 | 3 | 4 | 12 |
| | | | | | | | | | |

Win - Cranton, H. (1-0). Loss - Dean, A. (0-1). Save - None.

WP - Stuart, D.(2). HBP - by Cain, T. (Reisdorph, C). Pitches/strikes: Stuart, D. 68/40; Soliz, C. 42/18; Dean, A.

28/16; Hill, J 19/12; Sendejas, A. 5/1; Feltz, S. 5/3; McTyre, J. 19/6; Cain, T. 30/21; Brasosky, G. 29/21; Adler, G. 40/24; Cranton, H. 10/8; Shaw, E. 15/12; Lanthier, E. 12/7.

Umpires - HP: Randy Rosenberg 1B: Jared Higdon 2B: Javier Cantu 3B: Matthew Hanson Start: 6:01 pm Time: 3:03 Attendance: 376 Weather: 71, sunny Hill, J faced 3 batters in the 8th.

Sendeias, A. faced 1 batter in the 8th



KANSAS 7, TEXAS STATE 4

Feb. 23, 2024 | Round Rock, Texas | Dell Diamond

Texas State 4 (3-2)

Kansas 7 (3-2)

| Player | ab | r | h | rbi | bb | so | no | а | lob | Player | ab | | h | rbi | bb | so | ро | а | lob |
|----------------------|----|---|----|-----|----|----|----|---|-----|-----------------------|----|---|----|-----|----|----|----|---|-----|
| Farber, Ryne cf | 3 | 1 | 2 | 1 | 2 | 1 | 2 | 0 | 0 | Nett, John cf | 4 | 1 | 2 | 0 | 1 | 0 | 2 | 0 | 0 |
| Powell, Davis ss | 4 | 0 | 0 | 0 | 0 | 3 | 3 | 4 | 6 | Shojinaga, Kodey 1b | 4 | 1 | 0 | 0 | 1 | 2 | 8 | 2 | 0 |
| Patino, Alec 1b | 5 | 1 | 2 | 1 | 0 | 1 | 6 | 1 | 0 | Reeder, Janson dh | 4 | 1 | 1 | 0 | 0 | 3 | 0 | 0 | 1 |
| Galloway, Rashawn dh | 5 | 0 | 0 | 0 | 0 | 2 | 0 | 0 | 3 | English, Jake c | 4 | 2 | 3 | 3 | 0 | 1 | 11 | 2 | 0 |
| Mora, Chase 2b | 5 | 0 | 0 | 0 | 0 | 4 | 0 | 1 | 1 | Ashby, Lenny rf | 2 | 0 | 0 | 0 | 1 | 0 | 1 | 0 | 2 |
| Ramirez, August c | 4 | 1 | 3 | 1 | 1 | 0 | 9 | 2 | 0 | Jans, Chase pr/lf | 0 | 1 | 0 | 0 | 0 | 0 | 0 | 0 | 0 |
| Lugo, Aaron 3b | 5 | 0 | 0 | 0 | 0 | 1 | 1 | 0 | 1 | Cranford, Collier 2b | 3 | 1 | 2 | 1 | 0 | 1 | 1 | 0 | 0 |
| Pena, Daylan If | 4 | 0 | 2 | 0 | 0 | 0 | 2 | 0 | 1 | Brooks, Michael 3b | 4 | 0 | 2 | 3 | 0 | 1 | 0 | 2 | 0 |
| Manning, Cade rf | 3 | 1 | 1 | 0 | 1 | 1 | 0 | 1 | 0 | Diggins, Chase ss | 4 | 0 | 0 | 0 | 0 | 2 | 0 | 2 | 3 |
| Eaton, Austin p | 0 | 0 | 0 | 0 | 0 | 0 | 0 | 0 | 0 | Koszewski, Mike If/rf | 4 | 0 | 1 | 0 | 0 | 0 | 2 | 0 | 2 |
| Seay, Taylor p | 0 | 0 | 0 | 0 | 0 | 0 | 0 | 0 | 0 | Dutton, Reese p | 0 | 0 | 0 | 0 | 0 | 0 | 2 | 1 | 0 |
| Bush, Cameron p | 0 | 0 | 0 | 0 | 0 | 0 | 1 | 0 | 0 | Moore, Cooper p | 0 | 0 | 0 | 0 | 0 | 0 | 0 | 0 | 0 |
| Graham, Calen p | 0 | 0 | 0 | 0 | 0 | 0 | 0 | 0 | 0 | Shaw, Evan p | 0 | 0 | 0 | 0 | 0 | 0 | 0 | 0 | 0 |
| Wofford, Otto p | 0 | 0 | 0 | 0 | 0 | 0 | 0 | 0 | 0 | Cranton, Hunter p | 0 | 0 | 0 | 0 | 0 | 0 | 0 | 0 | 0 |
| Tippie, Matthew p | 0 | 0 | 0 | 0 | 0 | 0 | 0 | 0 | 0 | Lanthier, Ethan p | 0 | 0 | 0 | 0 | 0 | 0 | 0 | 0 | 0 |
| Holbook, Nicholas p | 0 | 0 | 0 | 0 | 0 | 0 | 0 | 0 | 0 | Totals | 33 | 7 | 11 | 7 | 3 | 10 | 27 | 9 | - 8 |
| Totals | 38 | 4 | 10 | 3 | 4 | 13 | 24 | 9 | 12 | | | | | | | | | | |

| Score by Innings | 1 | 2 | 3 | 4 | 5 | 6 | 7 | 8 | 9 | R | н | E |
|------------------|---|---|---|---|---|---|---|---|---|---|----|---|
| Texas State | 0 | 0 | 2 | 0 | 0 | 1 | 0 | 0 | 1 | 4 | 10 | - |
| Kansas | 4 | 0 | 1 | 1 | 0 | 0 | 1 | 0 | Х | 7 | 11 | 1 |

E - Diggins, C.(4). DP - BOBCATS 1. LOB - BOBCATS 12; JAYHAWKS 8. 2B - Farber, R.(4); Pena, D.(2); Nett, J.(1); Reeder, J.(1); Cranford, C.(1); Brooks, M.(3); Koszewski, M(1). HR - Patino, A.(1); Ramirez, A.(1); English, J.(4). HBP - Powell, D.; Reeder, J.; Ashby, L.; Cranford, C..

| Texas State | ip | h | r | er | bb | so | ab | bf | np |
|-------------------|-----|---|---|----|----|----|----|----|----|
| Eaton, Austin | 2.1 | 6 | 5 | 5 | 1 | 2 | 13 | 14 | 61 |
| Seay, Taylor | 0.2 | 0 | 0 | 0 | 0 | 2 | 2 | 3 | 22 |
| Bush, Cameron | 1.0 | 1 | 1 | 1 | 1 | 0 | 4 | 6 | 22 |
| Graham, Calen | 1.1 | 2 | 0 | 0 | 0 | 1 | 5 | 5 | 23 |
| Wofford, Otto | 0.2 | 0 | 0 | 0 | 0 | 2 | 2 | 2 | 8 |
| Tippie, Matthew | 1.0 | 2 | 1 | 1 | 0 | 2 | 5 | 6 | 24 |
| Holbook, Nicholas | 1.0 | 0 | 0 | 0 | 1 | 1 | 2 | 3 | 11 |
| | | | | | | | | | |

| | | | | | 50 | ab | bf | np | |
|-----|-------------------|-------------------------|-------------------------------|-------------------------------------|---|---|---|---|--|
| 5.0 | 4 | 2 | 1 | 1 | 5 | 20 | 22 | 89 | |
| 0.2 | 3 | 1 | 1 | 0 | 2 | 5 | 5 | 21 | |
| 1.1 | 1 | 0 | 0 | 1 | 3 | 5 | 6 | 28 | |
| 1.0 | 1 | 0 | 0 | 1 | 2 | 4 | 5 | 21 | |
| 1.0 | 1 | 1 | 1 | 1 | 1 | 4 | 5 | 27 | |
| | 0.2 1.1 1.0 | 0.2 3 1.1 1 1.0 1 | 0.2 3 1 1.1 1 0 1.0 1 0 | 0.2 3 1 1 1.1 1 0 0 1.0 1 0 0 | 0.2 3 1 1 0 1.1 1 0 0 1 1.0 1 0 0 1 | 0.2 3 1 1 0 2 1.1 1 0 0 1 3 1.0 1 0 0 1 2 | 0.2 3 1 1 0 2 5 1.1 1 0 0 1 3 5 1.0 1 0 0 1 2 4 | 0.2 3 1 1 0 2 5 5 1.1 1 0 0 1 3 5 6 1.0 1 0 0 1 2 4 5 | 0.2 3 1 1 0 2 5 5 21 1.1 1 0 0 1 3 5 6 28 1.0 1 0 0 1 2 4 5 21 |

Win - Dutton, R. (1-1), Loss - Eaton, A. (1-1), Save - None, Will - Dutton, K. [27]. Loss - Ladin, K. [27]. Sees - Tonle.

WP - Seay, T. [J. HBP - by Seay, T. (Cranford, C.); by Bush, C. (Reeder, J.); by Dutton, R. (Powell, D.); by Tipple, M. (Ashby, L.). Pitches/strikes: Eaton, A. 61/33; Seay, T. 22/14; Bush, C. 22/10; Graham, C. 23/12; Wolford, O. 8/6; Tipple, M. 24/14; Holbrook, N. 11/6; Dutton, R. 89/61; Moore, C. 21/18; Shaw, E. 28/17; Cranton, H. 21/13; Lanthier, E. 27/16.

Umpires - HP: Doug Williams 1B: Seth Buckminster 2B: Casey Moser 3B: Bobby Entrekin Start: 6:31 pm Time: 3:20 Attendance: 3569
Weather: Clear, 67F, wind NNE 5-10 mph

Game 2 - 2024 Karbach Round Rock Classic Shaw, E. faced 1 batter in the 8th.

WASHINGTON STATE 5, KANSAS 4

Feb. 24, 2024 | Round Rock, Texas | Dell Diamond

| Plaver | ab | r | h | rbi | bb | so | ро | а | lob | Plaver | ab | r | h | rbi | bb | so | ро | а | lob |
|----------------------|----|---|----|-----|----|----|----|----|-----|---------------------|----|---|----|-----|----|----|----|----|-----|
| Nett, John cf | 4 | 0 | 1 | 0 | 0 | 0 | 1 | 0 | 2 | Hartman, Max If | 4 | 0 | 1 | 0 | 0 | 2 | 1 | 0 | 0 |
| Shojinaga, Kodey 2b | 4 | 0 | 1 | 0 | 0 | 0 | 3 | 4 | 0 | Russell, Kyle ss | 3 | 1 | 1 | 0 | 1 | 1 | 2 | 3 | 0 |
| Reeder, Janson dh | 4 | 0 | 0 | 0 | 0 | 1 | 0 | 0 | 0 | Shibley, Alan rf | 4 | 1 | 2 | 1 | 0 | 1 | 1 | 0 | 0 |
| English, Jake c | 3 | 2 | 1 | 0 | 1 | 0 | 4 | 4 | 0 | Taggart, Casen dh | 4 | 1 | 1 | 0 | 0 | 2 | 0 | 0 | 0 |
| Ashby, Lenny rf | 4 | 1 | 1 | 2 | 0 | 0 | 1 | 0 | 0 | Kramer, Joey 1b | 4 | 1 | 2 | 3 | 0 | 0 | 10 | 1 | 0 |
| Koszewski, Mike rf | 0 | 0 | 0 | 0 | 0 | 0 | 0 | 0 | 0 | Cresswell, Will c | 4 | 1 | 2 | 0 | 0 | 0 | 5 | 0 | 0 |
| Cranford, Collier ss | 4 | 1 | 2 | 0 | 0 | 0 | 3 | 3 | 0 | Cramer, Cole 3b/2b | 4 | 0 | 1 | 0 | 0 | 0 | 0 | 1 | 0 |
| Brooks, Michael 3b | 4 | 0 | 1 | 0 | 0 | 1 | 0 | 1 | 0 | Swarts, Nate cf | 2 | 0 | 0 | 0 | 1 | 0 | 7 | 0 | 2 |
| Wisdom, Ty 1b | 4 | 0 | 2 | 2 | 0 | 1 | 9 | 0 | 0 | Parke, Crew 2b | 2 | 0 | 0 | 0 | 0 | 0 | 1 | 3 | 2 |
| Jans, Chase If | 4 | 0 | 1 | 0 | 0 | 2 | 3 | 0 | 3 | Morrow, Jacob ph | 1 | 0 | 1 | 1 | 0 | 0 | 0 | 0 | 0 |
| Voegele, Dominic p | 0 | 0 | 0 | 0 | 0 | 0 | 0 | 0 | 0 | Kennel, Ely pr | 0 | 0 | 0 | 0 | 0 | 0 | 0 | 0 | 0 |
| Brasosky, Gavin p | 0 | 0 | 0 | 0 | 0 | 0 | 0 | 0 | 0 | Weise, Jack 3b | 0 | 0 | 0 | 0 | 0 | 0 | 0 | 1 | 0 |
| Adler, Grant p | 0 | 0 | 0 | 0 | 0 | 0 | 0 | 0 | 0 | Wilford, Connor p | 0 | 0 | 0 | 0 | 0 | 0 | 0 | 1 | 0 |
| Totals | 35 | 4 | 10 | 4 | 1 | 5 | 24 | 12 | 5 | Wickersham, Kaden p | 0 | 0 | 0 | 0 | 0 | 0 | 0 | 0 | 0 |
| | | | | | | | | | | Totals | 32 | 5 | 11 | 5 | 2 | 6 | 27 | 10 | 5 |

 Score by Innings
 1
 2
 3
 4
 5
 6
 7
 8
 9
 R
 H
 E

 Kansas
 0
 2
 0
 0
 2
 0
 0
 0
 0
 0
 0
 0
 0
 0
 0
 0
 0
 0
 0
 0
 0
 0
 0
 0
 0
 0
 0
 0
 0
 0
 0
 0
 0
 0
 0
 0
 0
 0
 0
 0
 0
 0
 0
 0
 0
 0
 0
 0
 0
 0
 0
 0
 0
 0
 0
 0
 0
 0
 0
 0
 0
 0
 0
 0
 0
 0
 0
 0
 0
 0
 0
 0
 0
 0
 0
 0
 0
 0
 0
 0
 0
 0
 0
 0
 0
 0
 0
 0
 0
 0
 0

E - Brooks, M.(2). DP - JAYHAWKS 2; COUGARS 2. LOB - JAYHAWKS 5; COUGARS 5. 2B - Wisdom, T.(2); Cramer, C(4). HR - Ashby, L.(2); Shibley, A(3); Kramer, J(2). CS - Russell, K(1).

| Kansas | ip | h | r | er | bb | so | ab | bf | np | Washington State | ip | h | r | er | bb | so | a |
|------------------|-----|---|---|----|----|----|----|----|----|-------------------|-----|---|---|----|----|----|---|
| Voegele, Dominic | 6.0 | 6 | 1 | 1 | 1 | 4 | 22 | 23 | 80 | Wilford, Connor | 6.0 | 9 | 4 | 4 | 1 | 3 | 2 |
| Brasosky, Gavin | 1.1 | 4 | 3 | 3 | 1 | 2 | 7 | 8 | 39 | Wickersham, Kaden | 3.0 | 1 | 0 | 0 | 0 | 2 | |
| Adlar Crant | 0.2 | 1 | 1 | 1 | 0 | 0 | 2 | 2 | 17 | | | | | | | | |

Win - Wickersham, K (1-0). Loss - Adler, G. (0-1). Save - None.

Pitches/strikes: Voegele, D. 80/54; Brasosky, G. 39/29; Adler, G. 17/13; Wilford, C 97/64; Wickersham, K 36/24.

Umpires - HP: Christopher Griffin 1B: Rick Allen 2B: Bobby Entrekin 3B: Mike Morris Start: 12:00 pm Time: 2:26 Attendance: Weather: Clear, 75F, wind S 5-10 mph Game notes:
Game 3 - 2024 Karbach Round Rock Classic

Brasosky (KU) pitch count includes 1 auto-ball (Russell, 0-1, B8th).

KENTUCKY 8, KANSAS 5

Feb. 25, 2024 | Round Rock, Texas | Dell Diamond

Kentucky 8 (6-1)

| Kar | ısas 5 | (3-4) |
|-----|--------|-------|
|-----|--------|-------|

| Player | ab | r | h | rbi | bb | so | ро | а | lob | Player | ab | r | h | rbi | bb | so | ро | а | lob |
|---------------------|----|---|---|-----|----|----|----|---|-----|----------------------|----|---|----|-----|----|----|----|---|-----|
| Ryan Waldschmidt dh | 4 | 1 | 1 | 1 | 1 | 0 | 0 | 0 | 0 | Cranford, Collier ss | 5 | 0 | 2 | 0 | 0 | 1 | 1 | 1 | 1 |
| Patrick Herrera If | 5 | 1 | 1 | 3 | 0 | 0 | 1 | 0 | 0 | Shojinaga, Kodey 2b | 5 | 0 | 0 | 0 | 0 | 1 | 1 | 1 | 1 |
| Devin Burkes c | 4 | 1 | 1 | 1 | 1 | 1 | 9 | 0 | 0 | Ashby, Lenny rf | 3 | 2 | 2 | 1 | 2 | 0 | 2 | 0 | 0 |
| Emilien Pitre 2b | 4 | 1 | 2 | 3 | 1 | 0 | 2 | 4 | 1 | Koszewski, Mike rf | 0 | 0 | 0 | 0 | 0 | 0 | 0 | 0 | 0 |
| Mitchell Daly 3b | 5 | 0 | 1 | 0 | 0 | 1 | 0 | 1 | 3 | English, Jake c | 4 | 1 | 2 | 0 | 1 | 0 | 9 | 2 | 0 |
| Ryan Nicholson 1b | 4 | 0 | 0 | 0 | 0 | 1 | 7 | 0 | 1 | Reeder, Janson dh | 4 | 1 | 1 | 0 | 1 | 2 | 0 | 0 | 2 |
| Nolan McCarthy cf | 4 | 0 | 1 | 0 | 0 | 3 | 5 | 0 | 0 | Brooks, Michael 3b | 4 | 1 | 3 | 1 | 0 | 0 | 2 | 3 | 0 |
| James McCoy rf | 2 | 2 | 0 | 0 | 0 | 2 | 2 | 0 | 1 | Wisdom, Ty 1b | 3 | 0 | 0 | 0 | 0 | 2 | 4 | 0 | 5 |
| Grant Smith ss | 4 | 2 | 2 | 0 | 0 | 2 | 1 | 2 | 0 | Jans, Chase ph | 1 | 0 | 1 | 1 | 0 | 0 | 0 | 0 | 0 |
| Mason Moore p | 0 | 0 | 0 | 0 | 0 | 0 | 0 | 1 | 0 | Leto, Luke 1b | 1 | 0 | 0 | 0 | 0 | 1 | 2 | 0 | 1 |
| Cameron O'Brien p | 0 | 0 | 0 | 0 | 0 | 0 | 0 | 0 | 0 | Combs, Cooper If | 2 | 0 | 0 | 2 | 0 | 0 | 4 | 0 | 0 |
| Cooper Robinson p | 0 | 0 | 0 | 0 | 0 | 0 | 0 | 0 | 0 | Nett, John cf | 4 | 0 | 2 | 0 | 0 | 1 | 2 | 0 | 1 |
| Evan Byers p | 0 | 0 | 0 | 0 | 0 | 0 | 0 | 1 | 0 | Steitz, Patrick p | 0 | 0 | 0 | 0 | 0 | 0 | 0 | 0 | 0 |
| Totals | 36 | 8 | 9 | 8 | 3 | 10 | 27 | 9 | 6 | Cain, Tegan p | 0 | 0 | 0 | 0 | 0 | 0 | 0 | 0 | 0 |
| | | | | | | | | | | Bradford, Ethan p | 0 | 0 | 0 | 0 | 0 | 0 | 0 | 0 | 0 |
| | | | | | | | | | | Dougan, Kolby p | 0 | 0 | 0 | 0 | 0 | 0 | 0 | 0 | 0 |
| | | | | | | | | | | Shaw, Evan p | 0 | 0 | 0 | 0 | 0 | 0 | 0 | 0 | 0 |
| | | | | | | | | | | Cranton, Hunter p | 0 | 0 | 0 | 0 | 0 | 0 | 0 | 0 | 0 |
| | | | | | | | | | | Totals | 36 | 5 | 13 | 5 | 4 | 8 | 27 | 7 | 11 |

| Score by Innings | 1 | 2 | 3 | 4 | 5 | 6 | 7 | 8 | 9 | R | н | E |
|------------------|---|---|---|---|---|---|---|---|---|-----|----|---|
| Kentucky | 0 | 0 | 1 | 6 | 0 | 0 | 0 | 1 | 0 | 8 | 9 | 1 |
| Kansas | 0 | 1 | Λ | 0 | 1 | Ω | 3 | Λ | Λ | - 5 | 13 | 1 |

E - M. Daly(1); Brooks, M.(3). DP - WILDCATS 2. LOB - WILDCATS 6; JAYHAWKS 11. 2B - Brooks, M.(4); Nett, J.(2). 3B - P. Herrera(1). HR - E. Pitre(1); Ashby, L.(3). HBP - J. McCoy 2. SF - Brooks, M.(1); Combs, C. 2(2). SB - N. McCarthy(2); J. McCoy(2). CS - Waldschmidt(2).

| Kentucky | ip | h | r | er | bb | so | ab | bf | np | Kansas | ip | h | r | er | bb | so | ab | bf | np |
|-----------------|-----|---|---|----|----|----|----|----|----|-----------------|-----|---|---|----|----|----|----|----|----|
| Mason Moore | 4.1 | 6 | 2 | 2 | 3 | 5 | 19 | 23 | 95 | Steitz, Patrick | 3.2 | 7 | 7 | 1 | 2 | 3 | 19 | 22 | 91 |
| Cameron O'Brien | 0.2 | 0 | 0 | 0 | 0 | 1 | 1 | 2 | 9 | Cain, Tegan | 1.1 | 1 | 0 | 0 | 0 | 3 | 5 | 5 | 22 |
| Cooper Robinson | 1.0 | 4 | 3 | 3 | 1 | 0 | 6 | 7 | 25 | Bradford, Ethan | 1.0 | 0 | 0 | 0 | 0 | 0 | 3 | 3 | 10 |
| Evan Byers | 3.0 | 3 | 0 | 0 | 0 | 2 | 10 | 11 | 39 | Dougan, Kolby | 1.0 | 0 | 0 | 0 | 0 | 1 | 3 | 3 | 13 |
| | | | | | | | | | | Shaw, Evan | 0.2 | 1 | 1 | 1 | 0 | 2 | 3 | 4 | 14 |
| | | | | | | | | | | Cranton, Hunter | 1.1 | 0 | 0 | 0 | 1 | 1 | 3 | 4 | 18 |

Win - E. Byers (1-0). Loss - Steitz, P. (1-1). Save - None.

WP - Steitz, P.(2). HBP - by Steitz, P. (1. McCoy); by Shaw, E. (1. McCoy). Pitches/strikes: M. Moore 95/57; C. O'Bren 9/6; C. Robinson 25/16; E. Byers 39/28; Steitz, P. 91/54; Cain, T. 22/16; Bradford, E. 10/5; Dougan, K. 13/9; Shaw, E. 14/10; Cranton, H. 18/10.

Umpires - HP: Rick Allen 1B: Mike Morris 2B: Christopher Griffith 3B: Seth Buckminster Start: 12:02 pm Time: 3:13 Attendance: Weather: Clear, 76F, Wind SSW 17 mph C. Robinson faced 3 batters in the 7th.

KANSAS 11, TEXAS SOUTHERN 2

March 1, 2024 | Lawrence, Kan. | Hoglund Ballpark

Texas Southern 2 (4-6)

Kansas 11 (4-4)

| Player | ab | r | h | rbi | bb | so | ро | а | lob | Player |
|----------------------|----|---|---|-----|----|----|----|---|-----|-------------|
| Jesse Herrera III 2b | 5 | 0 | 0 | 0 | 0 | 2 | 1 | 1 | 2 | Cranford, C |
| CJ Castillo ss | 4 | 1 | 0 | 0 | 0 | 3 | 2 | 1 | 0 | Shojinaga, |
| Jason Lazo dh | 3 | 1 | 2 | 0 | 1 | 0 | 0 | 0 | 0 | Ashby, Len |
| Noah Butler pr | 0 | 0 | 0 | 0 | 0 | 0 | 0 | 0 | 0 | Jans, Cha |
| Jaden Jones 3b | 3 | 0 | 0 | 0 | 1 | 0 | 0 | 5 | 1 | English, Ja |
| Edmundo Alanis 1b | 4 | 0 | 0 | 0 | 0 | 1 | 6 | 1 | 1 | Birdsalll, |
| Chase Cromer cf | 4 | 0 | 0 | 0 | 0 | 0 | 2 | 0 | 1 | Reeder, Ja |
| Jose Villalobos rf | 2 | 0 | 0 | 0 | 1 | 0 | 3 | 0 | 0 | Brooks, Mi |
| Tyler Williams rf | 1 | 0 | 0 | 0 | 0 | 0 | 0 | 0 | 0 | Leto, Luke |
| Michael Goudeau c | 2 | 0 | 0 | 0 | 1 | 0 | 8 | 0 | 0 | Nett, John |
| Alex Diaz c | 0 | 0 | 0 | 0 | 0 | 0 | 0 | 0 | 0 | Koszewski, |
| Victor Molina c | 1 | 0 | 0 | 0 | 0 | 1 | 0 | 0 | 0 | Dutton, Re |
| Rafael Gross If | 3 | 0 | 1 | 0 | 0 | 1 | 1 | 0 | 3 | Ireland, S |
| Nin Burns II If | 1 | 0 | 1 | 0 | 0 | 0 | 0 | 0 | 0 | Totals |
| Dade Hensley p | 0 | 0 | 0 | 0 | 0 | 0 | 1 | 0 | 0 | |
| Justin Barnes p | 0 | 0 | 0 | 0 | 0 | 0 | 0 | 0 | 0 | |
| James Malone p | 0 | 0 | 0 | 0 | 0 | 0 | 0 | 0 | 0 | |
| Carlos Marquez p | 0 | 0 | 0 | 0 | 0 | 0 | 0 | 0 | 0 | |
| Totals | 33 | 2 | 4 | 0 | 4 | 8 | 24 | 8 | 8 | |
| | | | | | | | | | | |

| Cranford, Collier ss | 4 | 0 | 1 | 2 | 1 | 0 | 1 | 3 | 0 |
|-----------------------|----|----|----|----|----|---|----|----|----|
| Shojinaga, Kodey 2b | 5 | 1 | 1 | 1 | 0 | 1 | 1 | 2 | 4 |
| Ashby, Lenny rf | 3 | 1 | 2 | 2 | 2 | 1 | 2 | 0 | 0 |
| Jans, Chase If | 0 | 0 | 0 | 0 | 0 | 0 | 0 | 0 | 0 |
| English, Jake c | 4 | 0 | 0 | 0 | 1 | 1 | 5 | 2 | 4 |
| Birdsalll, Mitchell c | 0 | 0 | 0 | 0 | 0 | 0 | 1 | 0 | 0 |
| Reeder, Janson dh | 4 | 1 | 1 | 2 | 1 | 2 | 0 | 0 | 0 |
| Brooks, Michael 3b | 4 | 1 | 1 | 0 | 1 | 0 | 2 | 2 | 2 |
| Leto, Luke 1b | 3 | 3 | 2 | 3 | 2 | 1 | 10 | 0 | 0 |
| Nett, John cf | 3 | 2 | 2 | 0 | 2 | 0 | 1 | 0 | 0 |
| Koszewski, Mike If/rf | 4 | 2 | 2 | 1 | 1 | 1 | 4 | 0 | 2 |
| Dutton, Reese p | 0 | 0 | 0 | 0 | 0 | 0 | 0 | 2 | 0 |
| Ireland, Sam p | 0 | 0 | 0 | 0 | 0 | 0 | 0 | 1 | 0 |
| Totals | 34 | 11 | 12 | 11 | 11 | 7 | 27 | 12 | 12 |

ab r h rbi bb so po a lob

 1
 2
 3
 4
 5
 6
 7
 8
 9
 R
 H
 E

 0
 0
 0
 0
 0
 0
 0
 2
 4
 0

 0
 6
 2
 0
 0
 1
 0
 2
 X
 11
 12
 3

 $E - Cranford, C.(2); Leto, L.; Nett, J.(1). \ DP - TXSOB824 \ 1. \ LOB - TXSOB824 \ 8; KU \ 12. \ 2B - N. \ Burns \ II(2); Ashby, L.(1); Reeder, J.(2); Nett, J.(3); Koszewski, M(2). \ HR - Leto, L.(1). \ HBP - Shojinaga, K. SF - Cranford, C.(1). SB - Cranford, C.(1); Leto, L.(1). CS - N. Butler(1).$

| Texas Southern | ip | h | r | er | bb | so | ab | bf | np | Kansas ip | h | r | er | bb | so | ab | bf | np |
|----------------|-----|---|---|----|----|----|----|----|----|-------------------|---|---|----|----|----|----|----|-----|
| Dade Hensley | 3.0 | 8 | 8 | 8 | 4 | 2 | 16 | 22 | 73 | Dutton, Reese 7.0 | 3 | 2 | 0 | 4 | 7 | 26 | 30 | 105 |
| Justin Barnes | 2.2 | 1 | 1 | 1 | 7 | 3 | 8 | 15 | 62 | Ireland, Sam 2.0 | 1 | 0 | 0 | 0 | 1 | 7 | 7 | 28 |
| James Malone | 1.1 | 0 | 0 | 0 | 0 | 2 | 4 | 4 | 21 | | | | | | | | | |
| Carlos Marquez | 1.0 | 3 | 2 | 2 | 0 | 0 | 6 | 6 | 18 | | | | | | | | | |

Win - Dutton, R. (2-1). Loss - D. Hensley (1-1). Save - None. WP - Dutton, R.(1). HBP - by D. Hensley (S.1); Save Note and WP - Dutton, R.(1). HBP - by D. Hensley (Shojinaga, K), BK - J. Barnes (1). Pitches/strikes: D. Hensley 73/44; J. Barnes 62/27; J. Malone 21/13; C. Marquez 18/11; Dutton, R. 105/65; Ireland, S. 28/21.

Umpires - HP: Mark Wagers 1B: Josh Schepis 2B: Mark Hutchison 3B: Ben Harlow Start: 3:06 pm Time: 2:37 Attendance: 923 Weather: 55, mostly sunny



KANSAS 9, TEXAS SOUTHERN 1 (7 INN.)

March 2, 2024 | Lawrence, Kan. | Hoglund Ballpark

Texas Southern 1 (4-7)

Kansas 9 (5-4)

| Player | ab | r | h | rbi | bb | so | ро | а | lob | Player | ab | r | h | rbi | bb | so | ро | a l |
|----------------------|----|---|---|-----|----|----|----|---|-----|-----------------------|----|---|---|-----|----|----|----|-----|
| Jesse Herrera III 2b | 3 | 0 | 0 | 0 | 1 | 1 | 0 | 3 | 2 | Cranford, Collier 2b | 4 | 0 | 0 | 0 | 0 | 0 | 1 | 1 |
| CJ Castillo ss | 3 | 0 | 0 | 0 | 0 | 2 | 1 | 1 | 0 | Shojinaga, Kodey c/1b | 3 | 1 | 1 | 1 | 0 | 0 | 6 | 1 |
| Jason Lazo dh | 2 | 0 | 0 | 0 | 1 | 0 | 0 | 0 | 0 | Ashby, Lenny rf | 2 | 0 | 1 | 0 | 1 | 0 | 1 | 0 |
| Noah Butler pr | 0 | 0 | 0 | 0 | 0 | 0 | 0 | 0 | 0 | Koszewski, Mike pr/rf | 0 | 2 | 0 | 0 | 1 | 0 | 0 | 0 |
| Jose Villalobos rf | 2 | 0 | 0 | 0 | 0 | 2 | 4 | 0 | 0 | English, Jake 1b/c | 4 | 2 | 2 | 4 | 0 | 0 | 6 | 1 |
| Jaden Jones 3b | 3 | 0 | 1 | 0 | 0 | 0 | 1 | 1 | 3 | Brooks, Michael 3b | 2 | 1 | 0 | 0 | 2 | 0 | 1 | 0 |
| Nin Burns II cf | 2 | 0 | 0 | 0 | 1 | 2 | 4 | 0 | 0 | Nett, John cf | 3 | 1 | 0 | 1 | 1 | 0 | 3 | 1 |
| Edmundo Alanis 1b | 3 | 0 | 1 | 0 | 0 | 0 | 6 | 0 | 1 | Combs, Cooper dh | 1 | 0 | 0 | 0 | 1 | 0 | 0 | 0 |
| Michael Goudeau c | 1 | 0 | 0 | 0 | 0 | 1 | 0 | 0 | 0 | Reeder, Janson ph/dh | 1 | 0 | 1 | 3 | 0 | 0 | 0 | 0 |
| Alex Diaz c | 1 | 0 | 0 | 0 | 0 | 0 | 1 | 0 | 0 | Jans, Chase If | 3 | 0 | 0 | 0 | 0 | 1 | 1 | 0 |
| Victor Molina pr | 0 | 0 | 0 | 0 | 0 | 0 | 0 | 0 | 0 | Diggins, Chase ss | 2 | 2 | 1 | 0 | 0 | 0 | 1 | 2 |
| Rafael Gross If | 1 | 1 | 0 | 0 | 1 | 1 | 0 | 0 | 0 | Voegele, Dominic p | 0 | 0 | 0 | 0 | 0 | 0 | 0 | 0 |
| Tyler Williams ph | 1 | 0 | 0 | 0 | 0 | 1 | 0 | 0 | 0 | Shaw, Evan p | 0 | 0 | 0 | 0 | 0 | 0 | 1 | 0 |
| Domenic Martinez p | 0 | 0 | 0 | 0 | 0 | 0 | 0 | 1 | 0 | Cain, Tegan p | 0 | 0 | 0 | 0 | 0 | 0 | 0 | 0 |
| Kameron Walton p | 0 | 0 | 0 | 0 | 0 | 0 | 1 | 0 | 0 | Totals | 25 | 9 | 6 | 9 | 6 | 1 | 21 | 6 |
| Totals | 22 | 1 | 2 | 0 | 4 | 10 | 18 | 6 | 6 | | | | | | | | | |

 1
 2
 3
 4
 5
 6
 7
 R
 H
 E

 0
 0
 0
 0
 1
 0
 1
 2
 1

 0
 1
 1
 0
 4
 3
 X
 9
 6
 0
 Score by Innings Kansas

E - Herrera III. DP - KU 1. LOB - TXSOBB24 6; KU 6. 2B - J. Jones(1); Reeder, J.(3); Diggins, C.(2). 3B - E. Alanis(1). HR - English, J. 2(6). HBP - Villalobos; A. Diaz; Shojinaga, K; Diggins, C

| Texas Southern | ip | h | r | er | bb | so | ab | bf | np | ŀ |
|------------------|-----|---|---|----|----|----|----|----|----|---|
| Domenic Martinez | 4.0 | 3 | 2 | 2 | 2 | 0 | 16 | 18 | 71 | ١ |
| Kameron Walton | 2.0 | 3 | 7 | 7 | 4 | 1 | 9 | 15 | 58 | 5 |
| | | | | | | | | | | , |

| Kansas | ip | h | r | er | bb | so | ab | bf | np |
|------------------|-----|---|---|----|----|----|----|----|----|
| Voegele, Dominic | 5.2 | 1 | 1 | 1 | 3 | 7 | 17 | 20 | 76 |
| Shaw, Evan | 0.1 | 0 | 0 | 0 | 1 | 0 | 1 | 3 | 11 |
| Cain Tegan | 1.0 | 1 | Λ | Λ | Λ | 2 | 4 | 5 | 22 |

Win - Voegele, D. (1-0). Loss - D. Martinez (0-2). Save - None.

WP - Shaw, E. 2(2). HBP - by K. Walton (Shojinaga, K); by Shaw, E. (Villalobos); by K. Walton (Diggins, C.); by

Cain, T. (A. Diaz). Pitches/strikes: D. Martinez 71/41; K. Walton 58/29; Voegele, D. 76/45; Shaw, E. 11/4; Cain, T.

Umpires - HP: Josh Schepis 1B: Mark Hutchison 2B: Ben Harlow 3B: Mark Wagers Start: 11:04 am Time: 2:16 Attendance: 632 Weather: 59, sunny

KANSAS 10, TEXAS SOUTHERN 3

March 2, 2024 | Lawrence, Kan. | Hoglund Ballpark

| Player | ab | r | h | rbi | bb | so | ро | а | lob | Player | ab | r | h | rbi | bb | so | ро | а | lob |
|--------------------|----|---|---|-----|----|----|----|---|-----|-----------------------|----|----|----|-----|----|----|----|----|-----|
| Jordan Vidato cf | 4 | 1 | 1 | 0 | 0 | 2 | 4 | 0 | 1 | Cranford, Collier ss | 5 | 0 | 0 | 0 | 0 | 1 | 0 | 6 | 2 |
| Nasir Frederick rf | 2 | 1 | 0 | 0 | 1 | 1 | 3 | 0 | 0 | Shojinaga, Kodey 2b | 5 | 1 | 1 | 0 | 0 | 0 | 2 | 1 | 0 |
| Jason Lazo dh | 4 | 0 | 1 | 0 | 0 | 0 | 0 | 0 | 0 | Ashby, Lenny rf | 2 | 2 | 2 | 0 | 2 | 0 | 0 | 0 | 0 |
| Jaden Jones 3b | 4 | 1 | 1 | 2 | 0 | 1 | 1 | 0 | 0 | Jans, Chase pr/lf | 1 | 1 | 1 | 0 | 0 | 0 | 0 | 0 | 0 |
| Edmundo Alanis 1b | 4 | 0 | 2 | 1 | 0 | 0 | 5 | 1 | 0 | English, Jake c | 3 | 2 | 0 | 0 | 0 | 0 | 9 | 2 | 0 |
| Chase Cromer If | 4 | 0 | 0 | 0 | 0 | 1 | 5 | 0 | 1 | Reeder, Janson dh | 5 | 2 | 3 | 4 | 0 | 0 | 0 | 0 | 2 |
| CJ Castillo ss | 4 | 0 | 0 | 0 | 0 | 3 | 0 | 2 | 1 | Nett, John cf | 4 | 1 | 2 | 2 | 0 | 0 | 1 | 0 | 0 |
| Michael Goudeau c | 2 | 0 | 0 | 0 | 0 | 0 | 2 | 0 | 1 | Leto, Luke 1b | 4 | 1 | 1 | 2 | 0 | 1 | 13 | 0 | 2 |
| Victor Molina c | 1 | 0 | 0 | 0 | 0 | 1 | 0 | 0 | 0 | Brooks, Michael 3b | 4 | 0 | 2 | 2 | 0 | 0 | 0 | 3 | 0 |
| Shannon Martin 2b | 2 | 0 | 0 | 0 | 1 | 1 | 3 | 2 | 0 | Koszewski, Mike If/rf | 4 | 0 | 2 | 0 | 0 | 0 | 2 | 0 | 1 |
| Dalton Alford p | 0 | 0 | 0 | 0 | 0 | 0 | 0 | 0 | 0 | Adler, Grant p | 0 | 0 | 0 | 0 | 0 | 0 | 0 | 0 | 0 |
| Adolf Castillo p | 0 | 0 | 0 | 0 | 0 | 0 | 1 | 0 | 0 | Brasosky, Gavin p | 0 | 0 | 0 | 0 | 0 | 0 | 0 | 0 | 0 |
| Carlos Marquez p | 0 | 0 | 0 | 0 | 0 | 0 | 0 | 0 | 0 | Bradford, Ethan p | 0 | 0 | 0 | 0 | 0 | 0 | 0 | 0 | 0 |
| Totals | 31 | 3 | 5 | 3 | 2 | 10 | 24 | 5 | 4 | Moore, Cooper p | 0 | 0 | 0 | 0 | 0 | 0 | 0 | 0 | 0 |
| | | | | | | | | | | Crawford, Kasey p | 0 | 0 | 0 | 0 | 0 | 0 | 0 | 0 | 0 |
| | | | | | | | | | | Totals | 27 | 10 | 14 | 10 | 2 | 2 | 27 | 12 | |

E - Cranford, C.(3). DP - TXSOBB24 1; KU 1. LOB - TXSOBB24 4; KU 7. 2B - J. Jones(2); E. Alanis(1); Nett, J.(4); Leto, L.(1). HBP - N. Frederick; English, J. 2. SB - E. Alanis(1); Jans, C. 2(2); Reeder, J.(1). CS - N.

| Texas Southern | ip | h | r | er | bb | so | ab | bf | np |
|----------------|-----|---|---|----|----|----|----|----|----|
| Dalton Alford | 5.0 | 8 | 7 | 7 | 1 | 2 | 23 | 26 | 85 |
| Adolf Castillo | 2.0 | 5 | 3 | 3 | 1 | 0 | 10 | 11 | 35 |
| Carlos Marquez | 1.0 | 1 | 0 | 0 | 0 | 0 | 4 | 4 | 15 |

| Kansas | ip | h | r | er | bb | so | ab | bf | n |
|-----------------|-----|---|---|----|----|----|----|----|---|
| Adler, Grant | 2.0 | 3 | 3 | 3 | 1 | 4 | 9 | 10 | 5 |
| Brasosky, Gavin | 4.0 | 2 | 0 | 0 | 0 | 2 | 14 | 14 | 3 |
| Bradford, Ethan | 1.0 | 0 | 0 | 0 | 1 | 3 | 3 | 4 | 2 |
| Moore, Cooper | 1.0 | 0 | 0 | 0 | 0 | 1 | 2 | 3 | 1 |
| Crawford, Kasev | 1.0 | 0 | 0 | 0 | 0 | 0 | 3 | 3 | |

Win - Brasosky, G. (1-0). Loss - D. Alford (1-3). Save - None.

HBP - by D. Alford (English, J.); by D. Alford (English, J.); by Moore, C. (N. Frederick). BK - A. Castillo(1).

Pitches/strikes: D. Alford 85/53; A. Castillo 35/19; C. Marquez 15/8; Adler, G. S4/39; Brasosky, G. 39/28;

Bradford, E. 24/14; Moore, C. 13/7; Crawford, K. 9/5.

Umpires - HP: Mark Hutchison 1B: Ben Harlow 2B: Mark Wagers 3B: Josh Schepis Start: 2:10 pm Time: 2:26 Attendance: 842 Weather: 69, sunny

KANSAS 11, TEXAS SOUTHERN 1 (7 INN.)

March 3, 2024 | Lawrence, Kan. | Hoglund Ballpark

Texas Southern 1 (4-9)

Score by Innings

Kansas 11 (7-4)

| Player | ab | r | h | rbi | bb | so | ро | а | lob | Player | ab | r | h | rbi | bb | so | ро | а | lob |
|----------------------|----|---|---|-----|----|----|----|---|-----|----------------------|----|----|----|-----|----|----|----|----|-----|
| Jordan Vidato cf | 2 | 1 | 1 | 1 | 1 | 0 | 2 | 0 | 0 | Nett, John cf | 3 | 1 | 0 | 0 | 0 | 0 | 1 | 0 | 1 |
| Jesse Herrera III 2b | 3 | 0 | 0 | 0 | 0 | 1 | 1 | 0 | 1 | Shojinaga, Kodey 1b | 4 | 2 | 1 | 0 | 0 | 0 | 11 | 1 | 0 |
| Jason Lazo dh | 3 | 0 | 1 | 0 | 0 | 0 | 0 | 0 | 0 | Ashby, Lenny rf | 3 | 2 | 3 | 4 | 1 | 0 | 0 | 0 | 0 |
| Jaden Jones ss | 1 | 0 | 0 | 0 | 0 | 0 | 1 | 0 | 0 | Leto, Luke rf | 0 | 0 | 0 | 0 | 0 | 0 | 0 | 0 | 0 |
| Jonathan Trejo ss | 1 | 0 | 0 | 0 | 0 | 0 | 0 | 0 | 0 | English, Jake c | 2 | 1 | 1 | 0 | 2 | 0 | 4 | 1 | 0 |
| Edmundo Alanis 1b | 2 | 0 | 0 | 0 | 0 | 1 | 3 | 0 | 0 | Reeder, Janson dh | 3 | 0 | 0 | 1 | 0 | 1 | 0 | 0 | 3 |
| Jose Villalobos 1b | 1 | 0 | 0 | 0 | 0 | 1 | 1 | 0 | 0 | Brooks, Michael 3b | 4 | 1 | 2 | 2 | 0 | 1 | 0 | 2 | 0 |
| Chase Cromer If | 2 | 0 | 0 | 0 | 0 | 0 | 1 | 0 | 0 | Cranford, Collier 2b | 3 | 1 | 0 | 0 | 0 | 1 | 2 | 6 | 1 |
| Nin Burns II If | 1 | 0 | 0 | 0 | 0 | 0 | 0 | 0 | 0 | Diggins, Chase ss | 4 | 2 | 2 | 2 | 0 | 1 | 1 | 2 | 1 |
| Nasir Frederick rf | 2 | 0 | 0 | 0 | 0 | 1 | 3 | 0 | 1 | Koszewski, Mike If | 2 | 1 | 1 | 1 | 1 | 0 | 0 | 0 | 0 |
| Michael Goudeau c | 2 | 0 | 0 | 0 | 0 | 1 | 5 | 0 | 0 | Steitz, Patrick p | 0 | 0 | 0 | 0 | 0 | 0 | 2 | 2 | 0 |
| Dalton Alford 3b | 2 | 0 | 1 | 0 | 0 | 0 | 1 | 1 | 0 | Trumper, Thaniel p | 0 | 0 | 0 | 0 | 0 | 0 | 0 | 0 | 0 |
| Josiah Castro p | 0 | 0 | 0 | 0 | 0 | 0 | 0 | 0 | 0 | Lanthier, Ethan p | 0 | 0 | 0 | 0 | 0 | 0 | 0 | 0 | 0 |
| Isaac Garcia p | 0 | 0 | 0 | 0 | 0 | 0 | 0 | 1 | 0 | Cranton, Hunter p | 0 | 0 | 0 | 0 | 0 | 0 | 0 | 0 | 0 |
| Totals | 22 | 1 | 3 | 1 | 1 | 5 | 18 | 2 | 2 | Totals | 28 | 11 | 10 | 10 | 4 | 4 | 21 | 14 | 6 |

E - J. Vidato(2); C. Cromer(2); M. Goudeau(5); D. Alford(2). DP - KU 2. LOB - TXSOBB24 2; KU 6. 2B - Ashby, L. (2); English, (1.1); Diggins, C.(3). HR - J. Vidato(1); Ashby, L.(4); Foroks, M.(1); Diggins, C.(1). HBP - J. Jones; Nett, J.; Cranford, C.. SF - Reeder, J.(1). SB - Koszewski, M 2(2).

| Texas Southern | ip | h | r | er | bb | so | ab | bf | np |
|----------------|-----|---|---|----|----|----|----|----|----|
| Josiah Castro | 4.0 | 6 | 7 | 7 | 3 | 4 | 17 | 23 | 84 |
| Isaac Garcia | 2.0 | 4 | 4 | 2 | 1 | 0 | 11 | 12 | 33 |

| Kansas | ip | h | r | er | bb | so | ab | bf | np |
|------------------|-----|---|---|----|----|----|----|----|----|
| Steitz, Patrick | 5.0 | 2 | 0 | 0 | 1 | 3 | 15 | 17 | 62 |
| Trumper, Thaniel | 1.0 | 1 | 1 | 1 | 0 | 1 | 4 | 4 | 13 |
| Lanthier, Ethan | 0.2 | 0 | 0 | 0 | 0 | 1 | 2 | 2 | 5 |
| Cranton, Hunter | 0.1 | 0 | 0 | 0 | 0 | 0 | 1 | 1 | 3 |

Win - Steitz, P. (2-1). Loss - J. Castro (0-2). Save - None.

WP - J. Castro(3), HBP - by J. Castro (Nett, J.); by Steitz, P. (J. Jones); by J. Castro (Cranford, C.). BK - J.

Castro(1), PB - M. Goudeau(3). Pitches/strikes: J. Castro 84/49; I. Garcia 33/19; Steitz, P. 62/39; Trumper, T.

13/9; Lanthier, E. 5/4; Cranton, H. 3/2.

Umpires - HP: Ben Harlow 1B: Mark Wagers 2B: Josh Schepis 3B: Mark Hutchison Start: 12:04 pm Time: 1:55 Attendance: 785 Weather: 75, sunny + windy

KANSAS 3, #3 TCU 1

March 8, 2024 | Lawrence, Kan. | Hoglund Ballpark

TCU 1 (13-1,0-1 Big 12)

Kansas 3 (8-4,1-0 Big 12)

| Player | ab | r | h | rbi | bb | so | ро | а | lob | Player | ab | r | h | rbi | bb | so | ро | а | lob |
|-----------------------|----|---|---|-----|----|----|----|---|-----|-----------------------|----|---|---|-----|----|----|----|---|-----|
| Chatagnier, Peyton 2b | 4 | 1 | 1 | 0 | 0 | 1 | 1 | 2 | 0 | Nett, John cf | 4 | 0 | 2 | 0 | 0 | 2 | 3 | 0 | 0 |
| Myers, Sam If | 3 | 0 | 1 | 0 | 1 | 2 | 0 | 0 | 0 | Shojinaga, Kodey 1b | 4 | 0 | 1 | 1 | 0 | 1 | 5 | 0 | 1 |
| Byrne, Kurtis 1b | 4 | 0 | 0 | 0 | 0 | 1 | 6 | 0 | 0 | Ashby, Lenny rf | 4 | 0 | 1 | 0 | 0 | 2 | 1 | 0 | 0 |
| Maxwell, Logan dh | 4 | 0 | 1 | 1 | 0 | 2 | 0 | 0 | 0 | Koszewski, Mike pr/rf | 0 | 0 | 0 | 0 | 0 | 0 | 0 | 0 | 0 |
| Silva, Anthony ss | 3 | 0 | 0 | 0 | 1 | 1 | 0 | 1 | 3 | English, Jake c | 3 | 0 | 1 | 0 | 1 | 0 | 14 | 0 | 2 |
| Green, Brody 3b | 4 | 0 | 1 | 0 | 0 | 3 | 0 | 0 | 1 | Reeder, Janson dh | 4 | 0 | 0 | 0 | 0 | 1 | 0 | 0 | 2 |
| Bowen, Karson c | 3 | 0 | 0 | 0 | 0 | 1 | 8 | 1 | 0 | Brooks, Michael 3b | 4 | 0 | 2 | 0 | 0 | 0 | 0 | 4 | 0 |
| Boyers, Luke rf | 3 | 0 | 0 | 0 | 0 | 2 | 6 | 0 | 0 | Jans, Chase If | 4 | 0 | 0 | 0 | 0 | 1 | 1 | 0 | 2 |
| Brunson, Chase cf | 3 | 0 | 0 | 0 | 0 | 1 | 3 | 0 | 1 | Cranford, Collier 2b | 3 | 1 | 0 | 0 | 1 | 1 | 2 | 3 | 1 |
| Tolle, Payton p | 0 | 0 | 0 | 0 | 0 | 0 | 0 | 0 | 0 | Diggins, Chase ss | 2 | 2 | 1 | 2 | 1 | 1 | 1 | 0 | 0 |
| Abeldt, Ben p | 0 | 0 | 0 | 0 | 0 | 0 | 0 | 1 | 0 | Dutton, Reese p | 0 | 0 | 0 | 0 | 0 | 0 | 0 | 0 | 0 |
| Hodges, Hunter p | 0 | 0 | 0 | 0 | 0 | 0 | 0 | 0 | 0 | Cain, Tegan p | 0 | 0 | 0 | 0 | 0 | 0 | 0 | 0 | 0 |
| Hoover, Chase p | 0 | 0 | 0 | 0 | 0 | 0 | 0 | 0 | 0 | Cranton, Hunter p | 0 | 0 | 0 | 0 | 0 | 0 | 0 | 0 | 0 |
| Taylor, Colt p | 0 | 0 | 0 | 0 | 0 | 0 | 0 | 1 | 0 | Totals | 32 | 3 | 8 | 3 | 3 | 9 | 27 | 7 | 8 |
| Totals | 31 | 1 | 4 | 1 | 2 | 14 | 24 | 6 | 5 | | | | | | | | | | |

Score by Innings

LOB - TCU 5; KU 8. 2B - Nett, J.(5); Shojinaga, K(3); Brooks, M.(5). HR - Diggins, C.(2). SB - Chatagnier(8).

| TCU | ip | h | r | er | bb | so | ab | bf | np | Kansas | ip | ip h | ip h r | iphrer | iphrerbb | iphrerbbso | iphrerbbsoab | ip h rerbb so ab bf |
|----------------|-----|---|---|----|----|----|----|----|----|-----------------|-----|-------|---------|-----------|-------------|---------------|------------------|---------------------|
| Tolle, Payton | 4.0 | 5 | 2 | 2 | 1 | 6 | 17 | 18 | 73 | Dutton, Reese | 7.0 | 7.0 4 | 7.0 4 1 | 7.0 4 1 1 | 7.0 4 1 1 2 | 7.0 4 1 1 2 8 | 7.0 4 1 1 2 8 25 | 7.0 4 1 1 2 8 25 27 |
| Abeldt, Ben | 2.0 | 1 | 0 | 0 | 1 | 2 | 7 | 8 | 31 | Cain, Tegan | 1.0 | 1.0 0 | 1.0 0 0 | 1.0 0 0 0 | 1.0 0 0 0 0 | 1.0 0 0 0 0 3 | 1.0 0 0 0 0 3 3 | 1.0 0 0 0 0 3 3 3 |
| Hodges, Hunter | 0.2 | 1 | 1 | 1 | 1 | 1 | 3 | 4 | 21 | Cranton, Hunter | 1.0 | 1.0 0 | 1.0 0 0 | 1.0 0 0 0 | 1.0 0 0 0 0 | 1.0 0 0 0 0 3 | 1.0 0 0 0 0 3 3 | 1.0 0 0 0 0 3 3 3 |
| Hoover, Chase | 0.2 | 1 | 0 | 0 | 0 | 0 | 3 | 3 | 6 | | | | | | | | | |
| Tandan Calk | 0.2 | 0 | ^ | 0 | 0 | 0 | - | - | | | | | | | | | | |

Win - Dutton, R. (3-1). Loss - Tolle (1-1). Save - Cranton, H. (1).
WP - Hodges 2(3). Pitches/strikes: Tolle 73/50; Abeldt 31/19; Hodges 21/9; Hoover 6/4; Taylor 4/3; Dutton, R. 94/70; Cain, T. 12/10; Cranton, H. 15/11.

Umpires - HP: Matt Anderson 1B: Greg Stanzak 2B: Joe Brown 3B: Jason Blackburn Start: 5:05 pm Time: 2:33 Attendance: 564 Weather: 36, cloudy Tolle faced 2 batters in the 5th.



KANSAS 8, #3 TCU 4

March 9, 2024 | Lawrence, Kan. | Hoglund Ballpark

TCU 4 (13-2,0-2 Big 12)

Kansas 8 (9-4,2-0 Big 12)

| Player | ab | r | h | rbi | bb | so | ро | а | lob | Player | ab | r | h | rbi | bb | so | ро | а | lob |
|-----------------------|----|---|---|-----|----|----|----|----|-----|-----------------------|----|---|----|-----|----|----|----|----|-----|
| Chatagnier, Peyton 2b | 4 | 1 | 0 | 0 | 0 | 2 | 0 | 3 | 1 | Nett, John cf | 4 | 2 | 2 | 1 | 0 | 0 | 3 | 0 | 1 |
| Maxwell, Logan If | 3 | 0 | 1 | 0 | 2 | 0 | 0 | 0 | 0 | Shojinaga, Kodey 1b | 4 | 1 | 3 | 1 | 1 | 0 | 13 | 1 | 0 |
| Byrne, Kurtis 1b | 4 | 0 | 0 | 0 | 0 | 1 | 11 | 0 | 0 | Ashby, Lenny rf | 4 | 1 | 1 | 2 | 0 | 1 | 1 | 0 | 2 |
| Basseer, Jack dh | 4 | 0 | 0 | 0 | 0 | 2 | 0 | 0 | 0 | Jans, Chase If | 1 | 0 | 0 | 0 | 0 | 1 | 0 | 0 | 1 |
| Silva, Anthony ss | 2 | 0 | 0 | 1 | 1 | 0 | 0 | 3 | 2 | English, Jake c | 2 | 0 | 0 | 1 | 1 | 1 | 8 | 0 | 0 |
| Bowen, Karson c | 3 | 1 | 1 | 0 | 1 | 1 | 6 | 0 | 6 | Reeder, Janson dh | 4 | 1 | 1 | 1 | 0 | 0 | 0 | 0 | 1 |
| Myers, Sam rf | 4 | 1 | 1 | 2 | 0 | 0 | 3 | 0 | 0 | Brooks, Michael 3b | 4 | 1 | 1 | 1 | 0 | 1 | 1 | 3 | 0 |
| Brunson, Chase cf | 4 | 0 | 0 | 0 | 0 | 0 | 2 | 0 | 0 | Diggins, Chase ss | 3 | 0 | 0 | 0 | 0 | 0 | 1 | 4 | 0 |
| Robinson, Ryder 3b | 2 | 1 | 1 | 1 | 2 | 1 | 2 | 3 | 0 | Cranford, Collier 2b | 4 | 2 | 2 | 0 | 0 | 1 | 0 | 4 | 2 |
| Klecker, Kole p | 0 | 0 | 0 | 0 | 0 | 0 | 0 | 0 | 0 | Koszewski, Mike If/rf | 4 | 0 | 2 | 1 | 0 | 0 | 0 | 0 | 0 |
| Morris, Zack p | 0 | 0 | 0 | 0 | 0 | 0 | 0 | 0 | 0 | Voegele, Dominic p | 0 | 0 | 0 | 0 | 0 | 0 | 0 | 0 | 0 |
| Bixby, Mason p | 0 | 0 | 0 | 0 | 0 | 0 | 0 | 0 | 0 | Brasosky, Gavin p | 0 | 0 | 0 | 0 | 0 | 0 | 0 | 1 | 0 |
| Traeger, Jax p | 0 | 0 | 0 | 0 | 0 | 0 | 0 | 1 | 0 | Lanthier, Ethan p | 0 | 0 | 0 | 0 | 0 | 0 | 0 | 0 | 0 |
| Rodriguez, Louis p | 0 | 0 | 0 | 0 | 0 | 0 | 0 | 0 | 0 | Cain, Tegan p | 0 | 0 | 0 | 0 | 0 | 0 | 0 | 0 | 0 |
| Totals | 30 | 4 | 4 | 4 | 6 | 7 | 24 | 10 | 9 | Moore, Cooper p | 0 | 0 | 0 | 0 | 0 | 0 | 0 | 0 | 0 |
| | | | | | | | | | | Cranton, Hunter p | 0 | 0 | 0 | 0 | 0 | 0 | 0 | 1 | 0 |
| | | | | | | | | | | Totals | 34 | 8 | 12 | 8 | 2 | 5 | 27 | 14 | 7 |

| Score by Innings | 1 | 2 | 3 | 4 | 5 | 6 | 7 | 8 | 9 | R | н | |
|------------------|---|---|---|---|---|---|---|---|---|---|----|---|
| TCU | 0 | 0 | 0 | 2 | 0 | 0 | 1 | 1 | 0 | 4 | 4 | - |
| Kansas | 1 | 0 | 0 | 0 | 2 | 3 | 2 | 0 | х | 8 | 12 | 1 |

E - Shojinaga, K(1). DP - KU 1. LOB - TCU 9; KU 7. 2B - Shojinaga, K 2(5); Cranford, C.(2). 3B - Nett, J.(1); Cranford, C.(1). HR - Myers(1); Robinson(1); Ashby, L.(5); Reeder, J.(1); Brooks, M.(2). HBP - Chatagnier; Byrne; Basseer; Silva; Diggins, C.. SH - Nett, J.(1). SF - English, J.(2). SB - Maxwell(3); Koszewski, M(3).

| TCU | ip | h | r | er | bb | so | ab | bf | n | ıр | Kansas | ip | h | r | er | bb | so | ab | bf | n |
|------------------|-----|---|---|----|----|----|----|----|-----|----|------------------|-----|---|---|----|----|----|----|----|---|
| Klecker, Kole | 5.1 | 8 | 5 | 5 | 0 | 3 | 23 | 24 | 8 | 35 | Voegele, Dominic | 5.0 | 3 | 2 | 2 | 3 | 5 | 19 | 24 | 9 |
| Morris, Zack | 0.2 | 2 | 1 | 1 | 0 | 0 | 4 | 4 | | 8 | Brasosky, Gavin | 1.0 | 0 | 0 | 0 | 0 | 0 | 2 | 2 | |
| Bixby, Mason | 1.0 | 1 | 2 | 2 | 2 | 1 | 4 | 7 | - 2 | 25 | Lanthier, Ethan | 0.0 | 0 | 1 | 1 | 2 | 0 | 0 | 3 | 1 |
| Traeger, Jax | 0.1 | 1 | 0 | 0 | 0 | 0 | 1 | 2 | | 6 | Cain, Tegan | 1.0 | 0 | 0 | 0 | 1 | 2 | 2 | 4 | 2 |
| Rodriguez, Louis | 0.2 | 0 | 0 | 0 | 0 | 1 | 2 | 2 | | 7 | Moore, Cooper | 1.0 | 1 | 1 | 1 | 0 | 0 | 4 | 4 | 1 |
| | | | | | | | | | | | Cranton, Hunter | 1.0 | 0 | 0 | 0 | 0 | 0 | 3 | 3 | 1 |

Win - Voegele, D. (2-0). Loss - Klecker (0-1). Save - None.
HBP - by Voegele, D. (Silva); by Voegele, D. (Basseer); by Lanthier, E. (Chatagnier); by Cain, T. (Byrne); by Bixby
(Digqins, C.). Pitches/strikes: Kecker 85/57; Morris 8/6; Bixby 25/14; Traeger 6/5; Rodriguez 7/5; Voegele, D.
98/62; Brasosky, G. 3/2; Lanthier, E. 10/2; Cain, T. 20/12; Moore, C. 13/9; Cranton, H. 10/7.

Umpires - HP: Greg Stanzak 1B: Joe Brown 2B: Jason Blackburn 3B: Matt Anderson Start: 2.05 pm Time: 2:49 Attendance: 908 Weather: 53, sunny Voegele, D. faced I batter in the 6th.

Lanthier, E. faced 3 batters in the 7th

#3 TCU 13, KANSAS 4

March 10, 2024 | Lawrence, Kan. | Hoglund Ballpark

TCU 13 (14-2,1-2 Big 12)

Kansas 4 (9-5,2-1 Big 12)

| Player | ab | r | h | rbi | bb | so | ро | а | lob |
|-----------------------|----|----|----|-----|----|----|----|---|-----|
| Chatagnier, Peyton 2b | 3 | 1 | 0 | 1 | 1 | 2 | 3 | 3 | 0 |
| Myers, Sam If | 6 | 1 | 2 | 2 | 0 | 0 | 2 | 0 | 0 |
| Byrne, Kurtis c | 5 | 1 | 2 | 1 | 1 | 0 | 9 | 0 | 4 |
| Maxwell, Logan dh | 3 | 2 | 3 | 0 | 1 | 0 | 0 | 0 | 0 |
| Silva, Anthony ss | 5 | 2 | 1 | 2 | 1 | 0 | 1 | 3 | 5 |
| Kendrick, Micah ss | 0 | 0 | 0 | 0 | 0 | 0 | 1 | 1 | 0 |
| Robinson, Ryder 3b | 5 | 1 | 1 | 2 | 0 | 1 | 1 | 2 | 0 |
| Bowen, Karson 1b | 4 | 2 | 1 | 1 | 1 | 2 | 6 | 0 | 1 |
| Brunson, Chase cf | 2 | 3 | 1 | 0 | 2 | 0 | 2 | 0 | 0 |
| Boyers, Luke rf | 5 | 0 | 4 | 3 | 0 | 0 | 2 | 0 | 0 |
| Sloan, Braeden p | 0 | 0 | 0 | 0 | 0 | 0 | 0 | 0 | 0 |
| Cawyer, Zachary p | 0 | 0 | 0 | 0 | 0 | 0 | 0 | 0 | 0 |
| Abeldt, Ben p | 0 | 0 | 0 | 0 | 0 | 0 | 0 | 0 | 0 |
| Ayers, Kyle p | 0 | 0 | 0 | 0 | 0 | 0 | 0 | 0 | 0 |
| Totals | 38 | 13 | 15 | 12 | 7 | 5 | 27 | 9 | 10 |

| Player | ab | r | | rbi | | so | po | а | |
|----------------------|----|---|---|-----|---|----|----|----|---|
| Nett, John cf | 3 | 1 | 1 | 0 | 1 | 1 | 1 | 1 | 1 |
| Hartl, Ben ph | 0 | 0 | 0 | 0 | 1 | 0 | 0 | 0 | 0 |
| Gerety, Tyler pr | 0 | 0 | 0 | 0 | 0 | 0 | 0 | 0 | 0 |
| Shojinaga, Kodey 1b | 4 | 0 | 2 | 0 | 1 | 1 | 10 | 0 | 0 |
| Ashby, Lenny rf | 5 | 0 | 1 | 0 | 0 | 1 | 2 | 0 | 1 |
| English, Jake c | 4 | 1 | 1 | 0 | 0 | 1 | 6 | 0 | 0 |
| Leto, Luke ph | 1 | 0 | 0 | 0 | 0 | 1 | 0 | 0 | 3 |
| Brooks, Michael 3b | 4 | 1 | 1 | 1 | 0 | 1 | 2 | 2 | 0 |
| Reeder, Janson dh | 2 | 1 | 0 | 0 | 1 | 1 | 0 | 0 | 0 |
| Combs, Cooper If | 2 | 0 | 0 | 1 | 1 | 1 | 3 | 0 | 0 |
| Koszewski, Mike If | 0 | 0 | 0 | 0 | 0 | 0 | 0 | 0 | 0 |
| Cranford, Collier 2b | 4 | 0 | 2 | 2 | 0 | 0 | 1 | 5 | 2 |
| Diggins, Chase ss | 4 | 0 | 0 | 0 | 0 | 1 | 2 | 2 | 2 |
| Steitz, Patrick p | 0 | 0 | 0 | 0 | 0 | 0 | 0 | 1 | 0 |
| Brasosky, Gavin p | 0 | 0 | 0 | 0 | 0 | 0 | 0 | 0 | 0 |
| Moore, Cooper p | 0 | 0 | 0 | 0 | 0 | 0 | 0 | 0 | 0 |
| Shaw, Evan p | 0 | 0 | 0 | 0 | 0 | 0 | 0 | 0 | 0 |
| Dougan, Kolby p | 0 | 0 | 0 | 0 | 0 | 0 | 0 | 0 | 0 |
| Trumper, Thaniel p | 0 | 0 | 0 | 0 | 0 | 0 | 0 | 0 | 0 |
| Cashero, Hunter p | 0 | 0 | 0 | 0 | 0 | 0 | 0 | 0 | 0 |
| Bradford, Ethan p | 0 | 0 | 0 | 0 | 0 | 0 | 0 | 0 | 0 |
| Totals | 33 | 4 | 8 | 4 | 5 | 9 | 27 | 11 | 9 |

| Score by Innings | 1 | 2 | 3 | 4 | 5 | 6 | 7 | 8 | 9 | R | н | E |
|------------------|---|---|---|---|---|---|---|---|---|----|----|---|
| TCU | 0 | 1 | 0 | 0 | 0 | 4 | 0 | 0 | 8 | 13 | 15 | 1 |
| Kansas | 4 | 0 | 0 | 0 | 0 | 0 | 0 | 0 | 0 | 4 | 8 | 2 |

E - Silva(2); Shojinaga, K 2(3). DP - TCU 3; KU 3. LOB - TCU 10; KU 9. 2B - Myers(5); Maxwell 2(8); Silva(4); Boyers(1). 3B - Maxwell(1). HBP - Chatagnier; Maxwell; Brunson; Reeder, J.; Combs, C.. SH - Maxwell(1). SF - Chatagnier(3). SB - Boyers(2).

| TCU | ip | h | r | er | bb | so | ab | bf | np |
|-----------------|-----|---|---|----|----|----|----|----|----|
| Sloan, Braeden | 2.1 | 4 | 4 | 4 | 2 | 2 | 12 | 15 | 55 |
| Cawyer, Zachary | 2.2 | 1 | 0 | 0 | 2 | 0 | 7 | 10 | 38 |
| Abeldt, Ben | 3.0 | 0 | 0 | 0 | 0 | 6 | 9 | 9 | 36 |
| Ayers, Kyle | 1.0 | 3 | 0 | 0 | 1 | 1 | 5 | 6 | 19 |
| | | | | | | | | | |

| Kansas | ip | h | r | er | bb | so | ab | bf | np |
|------------------|-----|---|---|----|----|----|----|----|----|
| Steitz, Patrick | 4.0 | 3 | 1 | 1 | 2 | 3 | 14 | 16 | 72 |
| Brasosky, Gavin | 1.0 | 4 | 2 | 2 | 0 | 0 | 6 | 7 | 14 |
| Moore, Cooper | 0.1 | 1 | 2 | 2 | 1 | 0 | 2 | 4 | 16 |
| Shaw, Evan | 0.2 | 1 | 0 | 0 | 0 | 1 | 3 | 4 | 13 |
| Dougan, Kolby | 1.0 | 0 | 0 | 0 | 0 | 0 | 2 | 2 | 8 |
| Trumper, Thaniel | 1.0 | 2 | 4 | 3 | 1 | 1 | 5 | 7 | 28 |
| Cashero, Hunter | 0.0 | 1 | 2 | 2 | 1 | 0 | 1 | 2 | 9 |
| Bradford, Ethan | 1.0 | 3 | 2 | 2 | 2 | 0 | 5 | 8 | 39 |
| | | | | | | | | | |

Win - Cawyer (5-0). Loss - Moore, C. (0-1). Save - None.
WP - Sloan(3); Brasosky, G.(1); Bradford, E. 2(2). HBP - by Sloan (Reeder, J.); by Brasosky, G. (Chatagnier); by
Moore, C. (Brunson); by Cawyer (Combs, C.); by Shaw, E. (Maxwell). Pitches/strikes: Sloan 55/31; Cawyer 38/18;
Abelt 36/52; Ayers 19/12; Steller, 7.7/43; Brasosky, G. 14/11; Moore, C. 16/7; Shaw, E. 13/8; Dougan, K. 8/5;
Trumper, T. 28/14; Cashero, H. 9/5; Bradford, E. 39/22.

Umpires - HP: Joe Brown 1B: Jason Blackburn 2B: Matt Anderson 3B: Greg Stanzak Start: 12:05 pm Time: 3:38 Attendance: 1110 Weather: 54, sunny Brasosky, G. faced 2 batters in the 6th.

Cawyer faced 1 batter in the 6th. Shaw, E. faced 1 batter in the 7th.

Trumper, T. faced 4 batters in the 9th. Cashero, H. faced 2 batters in the 9th.



THE LAST TIME...

| A KU PLAYER | |
|--|--|
| 8 At-Bats in a Game: | Tucker Tharp vs. Wichita State, April 10, 2012 |
| 7 At-Bats in a Game: | Chase Jans vs. Kansas State, April 16, 2023 |
| 6 Hits in a Game: | Tavian Josenberger at Oklahoma, April 10, 2021 |
| 5 Hits in a Game: | Chase Jans vs. Kansas State, April 16, 2023 |
| 4 Hits in a Game: | Collier Cranford vs. Texas A&M-Corpus Christi, Feb. 20, 2024 |
| Back-to-back 4-hit games: | Michael Brooks vs. Air Force, April 18-19, 2023 |
| 3 Doubles in a Game: | Caleb Upshaw vs. West Virginia, April 30, 2022 |
| 2 Triples in a Game: | Brett Vosik at Furman, April 28, 2019 Nolan Metcalf at Air Force, April 27, 2022 |
| 4 Extra-Base Hits in a Game: Hit for the Cycle: | Connor McKay vs. K-State, May 10, 2013 |
| 9 RBIs in a Game: | Chase Jans vs. K-State, April 16, 2023 |
| 7 RBIs in a Game: | Ryne Price vs. Le Moyne, March 5, 2008 |
| 6 RBIs in a Game: | Nolan Metcalf at Air Force, April 27, 2022 |
| 5 RBIs in a Game: | Jake English vs Illinois-Chicago, Feb. 18, 2024 |
| 4 RBIs in a Game: | Lenny Ashby vs Texas Southern, Mar. 3, 2024 |
| 6 Runs in a Game: | Joel Benninghoff vs. NW Missouri State, March 16, 1993 |
| 5 Stolen Bases in a Game: | John Nelson vs. Texas-Pan American, May 13, 2001 |
| 4 Stolen Bases in a Game: | John Nelson vs. Texas-Pan American, May 13, 2001 Zach Hanna at Charleston Southern, Feb. 22, 2020 |
| 3 Stolen Bases in a Game: Back-to-Back HR: | Janson Reeder and Michael Brooks vs #3 TCU, March 9, 2024 |
| 2 HR in a Game: | Jake English vs Texas Southern, Mar. 2, 2024 |
| | se Jans and Tavian Josenberger at Charleston Southern, March 9, 2022 |
| 3 HR in a Game: | Justin Headley vs. Creighton, March 26, 1997 |
| Hit a Grand Slam: | Jake English vs. Illinois-Chicago, Feb. 18, 2024 |
| Pinch-Hit HR: | Tom Lichty vs. Sacramento State, April 28, 2021 |
| Pinch-Hit Grand Slam: | Ty Denzer at Samford, April 24, 2015 |
| Hit An Inside-The-Park HR: | Chase Jans at Belmont, March 5, 2023 |
| HR From Both Sides Of The Pla Led Off Game With HR: | |
| Hit A Walk-Off HR: | Dylan Ditzenberger vs. Kansas State, May 15, 2021 Cole Elvis vs. Air Force (8 inn.), April 19, 2023 |
| Hit A Walk-Off Hit: | Maui Ahuna vs. Baylor, April 18, 2021 |
| | cole Elvis vs. Air Force/vs. #24 Oklahoma State, April 19-23, 2023 |
| HR in Three Straight Games: | Cole Elvis at #19 West Virginia, April 7-9, 2023 |
| HR in Back-to-Back Games: | Ben Hartl vs. Illinois-Chicago, Feb. 17-18, 2023 |
| 5 Walks in a Game: | Pat Karlin vs. Oklahoma, May 6, 1988 |
| 4 Walks in a Game: | Michael Brooks, vs Texas A&M Corpus Christi, Feb. 20, 2024 |
| 3 Hit-by-Pitch in a Game: | Cooper Combs, Illinois-Chicago, Feb. 18, 2023 |
| 2 Hit-by-Pitch in Same Inning: Stole Home: | Rudy Karre, Texas Southern, May 5, 2017 Casey Burnham, Ball State, February 29, 2020 |
| A KU PITCHER | casey burnilani, bali state, i ebidary 23, 2020 |
| Pitched a Complete Game Shut | tout: Sam Ireland (9) at Belmont, March 4, 2023 |
| Pitched a Complete Game: | Sam Ireland (9) at Belmont, March 4, 2023 |
| Pitched a No-Hitter: | Eli Davis (7) vs. Kansas State, May 14, 2021 |
| Pitched a Combined No-Hitter | Scott Sharpe, Ryan Knippschild, Jacob Jean, Sean Land and |
| | Clint Schambach vs. Texas Southern, Feb. 1, 2004 |
| Pitched a 1-Hit Game (9 inning | s): Jordan Piche' at Baylor, April 25, 2014 |
| | -). Developtor Teves Dev American May 12, 2001 |
| Pitched a 1-Hit Game (7 inning | s): Doug Lantz vs. Texas-Pan American, May 12, 2001 |
| Pitched a 1-Hit Game (7 inning Pitched a Combined 1-Hitter (9 | s): Doug Lantz vs. Texas-Pan American, May 12, 2001 innings): Ryan Ralston, Casey Douglas, Chris Fearon, |
| Pitched a Combined 1-Hitter (| S): Doug Lantz vs. Texas-Pan American, May 12, 2001 Dinnings): Ryan Ralston, Casey Douglas, Chris Fearon, Jeremy Kravetz and Ty Stahl, Baker, March 23, 2016 |
| | s): Doug Lantz vs. Texas-Pan American, May 12, 2001 Dinnings): Ryan Ralston, Casey Douglas, Chris Fearon, Jeremy Kravetz and Ty Stahl, Baker, March 23, 2016 Ryan Cyr, Texas, May 4, 2019 |
| Pitched a 2-Hit Game (9 inning Pitched a 2-Hit Game (7 inning Pitched a 2-Hit Game (7 inning Pitched 5+ innings of scoreless | s): Doug Lantz vs. Texas-Pan American, May 12, 2001 Dinnings): Ryan Ralston, Casey Douglas, Chris Fearon, Jeremy Kravetz and Ty Stahl, Baker, March 23, 2016 IS): Ryan Cyr, Texas, May 4, 2019 IS): Kevin Wheeler vs. Hawaii-Hilo, Jan 26, 2003 Is relief: Ethan Bradford (5.0) vs. Texas, May 6, 2023 |
| Pitched a 2-Hit Game (9 inning Pitched a 2-Hit Game (7 inning Pitched a 2-Hit Game (7 inning Pitched 5+ innings of scoreless Recorded 10 Strikeouts: | s): Doug Lantz vs. Texas-Pan American, May 12, 2001 Pinnings): Ryan Ralston, Casey Douglas, Chris Fearon, Jeremy Kravetz and Ty Stahl, Baker, March 23, 2016 IS): Ryan Cyr, Texas, May 4, 2019 IS): Kevin Wheeler vs. Hawaii-Hilo, Jan 26, 2003 Is relief: Ethan Bradford (5.0) vs. Texas, May 6, 2023 Eli Davis, at TCU, April 25, 2021 |
| Pitched a 2-Hit Game (9 inning Pitched a 2-Hit Game (7 inning Pitched a 2-Hit Game (7 inning Pitched 5+ innings of scoreless Recorded 10 Strikeouts: Recorded 11 Strikeouts: | s): Doug Lantz vs. Texas-Pan American, May 12, 2001 Dinnings): Ryan Ralston, Casey Douglas, Chris Fearon, Jeremy Kravetz and Ty Stahl, Baker, March 23, 2016. Ryan Cyr, Texas, May 4, 2019 S): Kevin Wheeler vs. Hawaii-Hilo, Jan 26, 2003 Eli Davis, at TCU, April 25, 2021 Ryan Cyr, vs. South Dakota State, Feb. 21, 2021 |
| Pitched a 2-Hit Game (9 inning Pitched a 2-Hit Game (7 inning Pitched a 2-Hit Game (7 inning Pitched 5+ innings of scoreless Recorded 10 Strikeouts: Recorded 11 Strikeouts: Recorded 12 Strikeouts: | s): Doug Lantz vs. Texas-Pan American, May 12, 2001 Dinnings): Ryan Ralston, Casey Douglas, Chris Fearon, Jeremy Kravetz and Ty Stahl, Baker, March 23, 2016 S): Ryan Cyr, Texas, May 4, 2019 S): Kevin Wheeler vs. Hawaii-Hilo, Jan 26, 2003 Eli Davis, at TCU, April 25, 2021 Ryan Cyr, vs. South Dakota State, Feb. 21, 2021 Everhett Hazelwood, at Charleston Southern, Feb. 22, 2020 |
| Pitched a 2-Hit Game (9 inning Pitched a 2-Hit Game (7 inning Pitched a 2-Hit Game (7 inning Pitched 5+ innings of scoreless Recorded 10 Strikeouts: Recorded 11 Strikeouts: Recorded 12 Strikeouts: Recorded 13 Strikeouts: | s): Doug Lantz vs. Texas-Pan American, May 12, 2001 Dinnings): Ryan Ralston, Casey Douglas, Chris Fearon, Jeremy Kravetz and Ty Stahl, Baker, March 23, 2016 [s): Ryan Cyr, Texas, May 4, 2019 [s): Kevin Wheeler vs. Hawaii-Hilo, Jan 26, 2003 [s relief: Ethan Bradford (5.0) vs. Texas, May 6, 2023 [Eli Davis, at TCU, April 25, 2021 [Ryan Cyr, vs. South Dakota State, Feb. 21, 2021 [Everhett Hazelwood, at Charleston Southern, Feb. 22, 2020 [Jackson Goddard (13), Oklahoma State, April 15, 2017 |
| Pitched a 2-Hit Game (9 inning Pitched a 2-Hit Game (7 inning Pitched a 2-Hit Game (7 inning Pitched 5+ innings of scoreless Recorded 10 Strikeouts: Recorded 11 Strikeouts: Recorded 12 Strikeouts: Recorded 13 Strikeouts: Recorded 14 Strikeouts: | s): Doug Lantz vs. Texas-Pan American, May 12, 2001 Dinnings): Ryan Ralston, Casey Douglas, Chris Fearon, Jeremy Kravetz and Ty Stahl, Baker, March 23, 2016 [s): Ryan Cyr, Texas, May 4, 2019 [s): Kevin Wheeler vs. Hawaii-Hilo, Jan 26, 2003 [s]: Ethan Bradford (5.0) vs. Texas, May 6, 2023 [Eli Davis, at TCU, April 25, 2021 [Syan Cyr, vs. South Dakota State, Feb. 21, 2021 [Everhett Hazelwood, at Charleston Southern, Feb. 22, 2020 [Jackson Goddard (13), Oklahoma State, April 15, 2017 [Syan Zeferjahn (14), Oklahoma State, April 13, 2019] |
| Pitched a 2-Hit Game (9 inning Pitched a 2-Hit Game (7 inning Pitched a 2-Hit Game (7 inning Pitched 5+ innings of scoreless Recorded 10 Strikeouts: Recorded 11 Strikeouts: Recorded 12 Strikeouts: Recorded 13 Strikeouts: Recorded 14 Strikeouts: Recorded 14 Strikeouts: Picked off 2+ runners in same in Strikeouts: Picked off 2+ runners in Strikeouts: Picked off 2+ run | s): Doug Lantz vs. Texas-Pan American, May 12, 2001 Dinnings): Ryan Ralston, Casey Douglas, Chris Fearon, Jeremy Kravetz and Ty Stahl, Baker, March 23, 2016 S): Ryan Cyr, Texas, May 4, 2019 S): Kevin Wheeler vs. Hawaii-Hilo, Jan 26, 2003 Tellef: Ethan Bradford (5.0) vs. Texas, May 6, 2023 Eli Davis, at TCU, April 25, 2021 Ryan Cyr, vs. South Dakota State, Feb. 21, 2021 Everhett Hazelwood, at Charleston Southern, Feb. 22, 2020 Jackson Goddard (13), Oklahoma State, April 15, 2017 Ryan Zeferjahn (14), Oklahoma State, April 13, 2019 Inning: Tom Gorzelanny (2) vs. Oral Roberts, April 2, 2002 |
| Pitched a 2-Hit Game (9 inning Pitched a 2-Hit Game (9 inning Pitched a 2-Hit Game (7 inning Pitched 5+ innings of scoreless Recorded 10 Strikeouts: Recorded 11 Strikeouts: Recorded 12 Strikeouts: Recorded 13 Strikeouts: Recorded 14 Strikeouts: Picked off 2+ runners in same Picked off 3+ runners in a Gam | s): Doug Lantz vs. Texas-Pan American, May 12, 2001 Dinnings): Ryan Ralston, Casey Douglas, Chris Fearon, Jeremy Kravetz and Ty Stahl, Baker, March 23, 2016 S): Ryan Cyr, Texas, May 4, 2019 S): Kevin Wheeler vs. Hawaii-Hilo, Jan 26, 2003 Tellef: Ethan Bradford (5.0) vs. Texas, May 6, 2023 Eli Davis, at TCU, April 25, 2021 Ryan Cyr, vs. South Dakota State, Feb. 21, 2021 Everhett Hazelwood, at Charleston Southern, Feb. 22, 2020 Jackson Goddard (13), Oklahoma State, April 15, 2017 Ryan Zeferjahn (14), Oklahoma State, April 13, 2019 Inning: Tom Gorzelanny (2) vs. Oral Roberts, April 2, 2002 |
| Pitched a 2-Hit Game (9 inning Pitched a 2-Hit Game (7 inning Pitched a 2-Hit Game (7 inning Pitched 5+ innings of scoreless Recorded 10 Strikeouts: Recorded 11 Strikeouts: Recorded 12 Strikeouts: Recorded 13 Strikeouts: Recorded 14 Strikeouts: Picked off 2+ runners in same i Picked off 3+ runners in a Gam | s): Doug Lantz vs. Texas-Pan American, May 12, 2001 Dinnings): Ryan Ralston, Casey Douglas, Chris Fearon, Jeremy Kravetz and Ty Stahl, Baker, March 23, 2016 Is): Ryan Cyr, Texas, May 4, 2016 Is): Revin Wheeler vs. Hawaii-Hilo, Jan 26, 2003 Is relief: Ethan Bradford (5.0) vs. Texas, May 6, 2023 Eli Davis, at TCU, April 25, 2021 Ryan Cyr, vs. South Dakota State, Feb. 21, 2021 Everhett Hazelwood, at Charleston Southern, Feb. 22, 2020 Jackson Goddard (13), Oklahoma State, April 15, 2017 Ryan Zeferjahn (14), Oklahoma State, April 15, 2019 Inning: Tom Gorzelanny (2) vs. Oral Roberts, April 2, 2002 Ee: Jackson Goddard (3), Texas Southern, May 6, 2017 |
| Pitched a 2-Hit Game (9 inning Pitched a 2-Hit Game (9 inning Pitched a 2-Hit Game (7 inning Pitched 5+ innings of scoreless Recorded 10 Strikeouts: Recorded 11 Strikeouts: Recorded 12 Strikeouts: Recorded 13 Strikeouts: Recorded 14 Strikeouts: Picked off 2+ runners in same i Picked off 3+ runners in a Gam A KU TEAM Scored 25+Runs: | s): Doug Lantz vs. Texas-Pan American, May 12, 2001 Dinnings): Ryan Ralston, Casey Douglas, Chris Fearon, Jeremy Kravetz and Ty Stahl, Baker, March 23, 2016 Is): Ryan Cyr, Texas, May 4, 2019 Is): Kevin Wheeler vs. Hawaii-Hilo, Jan 26, 2003 Eli Davis, at TCU, April 25, 2021 Ryan Cyr, vs. South Dakota State, Feb. 21, 2021 Everhett Hazelwood, at Charleston Southern, Feb. 22, 2020 Jackson Goddard (13), Oklahoma State, April 15, 2017 Ryan Zeferjahn (14), Oklahoma State, April 13, 2019 Inning: Tom Gorzelanny (2) vs. Oral Roberts, April 2, 2002 e: Jackson Goddard (3), Texas Southern, May 6, 2017 |
| Pitched a 2-Hit Game (9 inning Pitched a 2-Hit Game (9 inning Pitched a 2-Hit Game (7 inning Pitched 5+ innings of scoreless Recorded 10 Strikeouts: Recorded 11 Strikeouts: Recorded 12 Strikeouts: Recorded 13 Strikeouts: Recorded 14 Strikeouts: Picked off 2+ runners in same i Picked off 3+ runners in a Gam A KU TEAM Scored 25+Runs: Scored 20+Runs: | s): Doug Lantz vs. Texas-Pan American, May 12, 2001 Dinnings): Ryan Ralston, Casey Douglas, Chris Fearon, Jeremy Kravetz and Ty Stahl, Baker, March 23, 2016 Is): Ryan Cyr, Texas, May 4, 2019 Is): Kevin Wheeler vs. Hawaii-Hilo, Jan 26, 2003 Eli Davis, at TCU, April 25, 2021 Ryan Cyr, vs. South Dakota State, Feb. 21, 2021 Everhett Hazelwood, at Charleston Southern, Feb. 22, 2020 Jackson Goddard (13), Oklahoma State, April 15, 2017 Ryan Zeferjahn (14), Oklahoma State, April 13, 2019 Inning: Tom Gorzelanny (2) vs. Oral Roberts, April 2, 2002 e: Jackson Goddard (3), Texas Southern, May 6, 2017 26 vs. Oakland, Feb. 26, 2023 20 at Lafayette, March 23, 2021 |
| Pitched a 2-Hit Game (9 inning Pitched a 2-Hit Game (9 inning Pitched a 2-Hit Game (7 inning Pitched 5+ innings of scoreless Recorded 5+ innings of scoreless Recorded 10 Strikeouts: Recorded 12 Strikeouts: Recorded 13 Strikeouts: Recorded 14 Strikeouts: Recorded 14 Strikeouts: Picked off 2+ runners in same i Picked off 3+ runners in a Gam A KU TEAM Scored 25+Runs: Scored 10+ Runs in an inning: | s): Doug Lantz vs. Texas-Pan American, May 12, 2001 Dinnings): Ryan Ralston, Casey Douglas, Chris Fearon, Jeremy Kravetz and Ty Stahl, Baker, March 23, 2016 Is): Ryan Cyr, Texas, May 4, 2019 Is): Kevin Wheeler vs. Hawaii-Hilo, Jan 26, 2003 Ieli Davis, at TCU, April 25, 2021 Ryan Cyr, vs. South Dakota State, Feb. 21, 2021 Everhett Hazelwood, at Charleston Southern, Feb. 22, 2020 Jackson Goddard (13), Oklahoma State, April 15, 2017 Ryan Zeferjahn (14), Oklahoma State, April 13, 2019 Inning: Tom Gorzelanny (2) vs. Oral Roberts, April 2, 2002 e: Jackson Goddard (3), Texas Southern, May 6, 2017 26 vs. Oakland, Feb. 26, 2023 20 at Lafayette, March 23, 2021 12 vs. Oakland (6th inn.), Feb. 26, 2023 |
| Pitched a 2-Hit Game (9 inning Pitched a 2-Hit Game (7 inning Pitched a 2-Hit Game (7 inning Pitched 5+ innings of scoreless Recorded 10 Strikeouts: Recorded 11 Strikeouts: Recorded 12 Strikeouts: Recorded 13 Strikeouts: Recorded 14 Strikeouts: Picked off 2+ runners in same i Picked off 3+ runners in a Gam A KU TEAM Scored 25+Runs: Scored 20+Runs: Scored 10+ Runs in an inning: Recorded 20+ Hits: | s): Doug Lantz vs. Texas-Pan American, May 12, 2001 Dinnings): Ryan Ralston, Casey Douglas, Chris Fearon, Jeremy Kravetz and Ty Stahl, Baker, March 23, 2016 [s): Ryan Cyr, Texas, May 4, 2019 [s): Kevin Wheeler vs. Hawaii-Hilo, Jan 26, 2003 [s]: Ethan Bradford (5.0) vs. Texas, May 6, 2023 [s]: Eli Davis, at TCU, April 25, 2021 [Everhett Hazelwood, at Charleston Southern, Feb. 22, 2020 [Jackson Goddard (13), Oklahoma State, April 15, 2017 [Ryan Zeferjahn (14), Oklahoma State, April 13, 2019 [Inning: Tom Gorzelanny (2) vs. Oral Roberts, April 2, 2002 [S]: Jackson Goddard (3), Texas Southern, May 6, 2017 [S]: 26 vs. Oakland, Feb. 26, 2023 [S]: 20 at Lafayette, March 23, 2021 [S]: 20 at Samford, May 12, 2023 [S]: 20 at Samford, May 12, 2023 |
| Pitched a 2-Hit Game (9 inning Pitched a 2-Hit Game (9 inning Pitched a 2-Hit Game (7 inning Pitched 5+ innings of scoreless Recorded 10 Strikeouts: Recorded 11 Strikeouts: Recorded 12 Strikeouts: Recorded 13 Strikeouts: Recorded 14 Strikeouts: Picked off 2+ runners in same i Picked off 3+ runners in a Gam A KU TEAM Scored 25+Runs: Scored 20+Runs: Scored 10+ Runs in an inning: Recorded 20+ Hits: Drew 10+ Walks: | s): Doug Lantz vs. Texas-Pan American, May 12, 2001 Dinnings): Ryan Ralston, Casey Douglas, Chris Fearon, Jeremy Kravetz and Ty Stahl, Baker, March 23, 2016 Is): Ryan Cyr, Texas, May 4, 2019 Is): Kevin Wheeler vs. Hawaii-Hilo, Jan 26, 2003 Eli Davis, at TCU, April 25, 2021 Ryan Cyr, vs. South Dakota State, Feb. 21, 2021 Everhett Hazelwood, at Charleston Southern, Feb. 22, 2020 Jackson Goddard (13), Oklahoma State, April 15, 2017 Ryan Zeferjahn (14), Oklahoma State, April 13, 2019 Inning: Tom Gorzelanny (2) vs. Oral Roberts, April 2, 2002 e: Jackson Goddard (3), Texas Southern, May 6, 2017 26 vs. Oakland, Feb. 26, 2023 20 at Lafayette, March 23, 2021 12 vs. Oakland (6th inn.), Feb. 26, 2023 (10) at Oklahoma, April 28, 2023 |
| Pitched a 2-Hit Game (9 inning Pitched a 2-Hit Game (9 inning Pitched a 2-Hit Game (7 inning Pitched 5+ innings of scoreless Recorded 10 Strikeouts: Recorded 11 Strikeouts: Recorded 12 Strikeouts: Recorded 13 Strikeouts: Recorded 14 Strikeouts: Picked off 2+ runners in same i Picked off 3+ runners in a Gam A KU TEAM Scored 25+Runs: Scored 20+Runs: Scored 10+ Runs in an inning: Recorded 20+ Hits: Drew 10+ Walks: | s): Doug Lantz vs. Texas-Pan American, May 12, 2001 Dinnings): Ryan Ralston, Casey Douglas, Chris Fearon, Jeremy Kravetz and Ty Stahl, Baker, March 23, 2016 Is): Ryan Cyr, Texas, May 4, 2016 Is): Ryan Cyr, Texas, May 4, 2016 Is): Kevin Wheeler vs. Hawaii-Hilo, Jan 26, 2003 Is relief: Ethan Bradford (5.0) vs. Texas, May 6, 2023 Eli Davis, at TCU, April 25, 2021 Ryan Cyr, vs. South Dakota State, Feb. 21, 2021 Everhett Hazelwood, at Charleston Southern, Feb. 22, 2020 Jackson Goddard (13), Oklahoma State, April 15, 2017 Ryan Zeferjahn (14), Oklahoma State, April 15, 2017 Inning: Tom Gorzelanny (2) vs. Oral Roberts, April 2, 2002 Everhett Hazelwood, at Charleston Southern, May 6, 2017 Inning: Tom Gorzelanny (2) vs. Oral Roberts, April 2, 2002 Everhett Hazelwood, at Charleston Southern, May 6, 2017 Inning: Tom Gorzelanny (2) vs. Oral Roberts, April 2, 2002 Everhett Hazelwood, at Charleston Southern, May 6, 2017 Inning: Tom Gorzelanny (2) vs. Oral Roberts, April 2, 2002 Everhett Hazelwood, at Charleston Southern, May 6, 2017 Inning: Tom Gorzelanny (2) vs. Oral Roberts, April 13, 2017 Inning: Tom Gorzelanny (2) vs. Oral Roberts, April 2, 2002 Everhett Hazelwood, at Charleston Southern, May 6, 2017 Inning: Tom Gorzelanny (2) vs. Oral Roberts, April 13, 2017 Inning: Tom Gorzelanny (2) vs. Oral Roberts, April 12, 2002 Everhett Hazelwood, at Charleston Southern, May 6, 2021 Everhett Hazelwood, at Charleston Southern, May 6, 2021 Inning: Tom Gorzelanny (2) vs. Oral Roberts, April 12, 2002 Everhett Hazelwood, at Charleston Southern, May 6, 2021 Inning: Tom Gorzelanny (2) vs. Oral Roberts, April 13, 2017 Inning: Tom Gorzelanny (2) vs. Oral Roberts, April 13, 2017 Inning: Tom Gorzelanny (2) vs. Oral Roberts, April 13, 2017 Inning: Tom Gorzelanny (2) vs. Oral Roberts, April 13, 2017 Inning: Tom Gorzelanny (2) vs. Oral Roberts, April 13, 2017 Inning: Tom Gorzelanny (2) vs. Oral Roberts, April 13, 2017 Inning: Tom Gorzelanny (2) vs. Oral Roberts, April 13, 2017 Inning: Tom Gorzelanny (2) vs. Oral Roberts, April 13, 2017 Inning: T |
| Pitched a 2-Hit Game (9 inning Pitched a 2-Hit Game (7 inning Pitched a 2-Hit Game (7 inning Pitched 5+ innings of scoreless Recorded 10 Strikeouts: Recorded 11 Strikeouts: Recorded 12 Strikeouts: Recorded 13 Strikeouts: Recorded 14 Strikeouts: Picked off 2+ runners in same i Picked off 3+ runners in a Gam A KU TEAM Scored 25+Runs: Scored 20+Runs: Scored 10+ Runs in an inning: Recorded 20+ Hits: Drew 10+ Walks: Did Not Draw a Walk: | s): Doug Lantz vs. Texas-Pan American, May 12, 2001 Dinnings): Ryan Ralston, Casey Douglas, Chris Fearon, Jeremy Kravetz and Ty Stahl, Baker, March 23, 2016 Is): Ryan Cyr, Texas, May 4, 2019 Is): Ryan Cyr, Texas, May 4, 2019 Is): Kevin Wheeler vs. Hawaii-Hilo, Jan 26, 2003 Eli Davis, at TCU, April 25, 2021 Ryan Cyr, vs. South Dakota State, Feb. 21, 2021 Everhett Hazelwood, at Charleston Southern, Feb. 22, 2020 Jackson Goddard (13), Oklahoma State, April 15, 2017 Ryan Zeferjahn (14), Oklahoma State, April 13, 2019 Inning: Tom Gorzelanny (2) vs. Oral Roberts, April 2, 2002 Ee: Jackson Goddard (3), Texas Southern, May 6, 2017 26 vs. Oakland, Feb. 26, 2023 20 at Lafayette, March 23, 2021 12 vs. Oakland (6th inn.), Feb. 26, 2023 20, at Samford, May 12, 2023 (10) at Oklahoma, April 28, 2023 at Wichita State, March 2, 2021 Texas Southern, March 2, 2018 vs. Oakland, Feb. 26, 2023 |
| Pitched a 2-Hit Game (9 inning Pitched a 2-Hit Game (9 inning Pitched a 2-Hit Game (7 inning Pitched 5+ innings of scoreless Recorded 10 Strikeouts: Recorded 11 Strikeouts: Recorded 12 Strikeouts: Recorded 13 Strikeouts: Recorded 13 Strikeouts: Recorded 14 Strikeouts: Picked off 2+ runners in same i Picked off 3+ runners in a Gam A KU TEAM Scored 25+Runs: Scored 20+Runs: Scored 10+ Runs in an inning: Recorded 20+ Hits: Drew 10+ Walks: Did Not Draw a Walk: Did Not Strikeout: Hit 7 HR Hit 6 HR: | s): Doug Lantz vs. Texas-Pan American, May 12, 2001 Dinnings): Ryan Ralston, Casey Douglas, Chris Fearon, Jeremy Kravetz and Ty Stahl, Baker, March 23, 2016 Is): Ryan Cyr, Texas, May 4, 2019 Is): Revin Wheeler vs. Hawaii-Hilo, Jan 26, 2003 Eli Davis, at TCU, April 25, 2021 Ryan Cyr, vs. South Dakota State, Feb. 21, 2021 Everhett Hazelwood, at Charleston Southern, Feb. 22, 2020 Jackson Goddard (13), Oklahoma State, April 15, 2017 Ryan Zeferjahn (14), Oklahoma State, April 15, 2017 Ryan Zeferjahn (14), Oklahoma State, April 13, 2019 Inning: Tom Gorzelanny (2) vs. Oral Roberts, April 2, 2002 e: Jackson Goddard (3), Texas Southern, May 6, 2017 26 vs. Oakland, Feb. 26, 2023 20 at Lafayette, March 23, 2021 12 vs. Oakland (6th inn.), Feb. 26, 2023 20, at Samford, May 12, 2023 (10) at Oklahoma, April 28, 2023 at Wichita State, March 23, 2021 Texas Southern, March 2, 2018 vs. Oakland, Feb. 26, 2023 at Samford, May 12, 2023 at Samford, May 12, 2023 |
| Pitched a 2-Hit Game (9 inning Pitched a 2-Hit Game (9 inning Pitched a 2-Hit Game (7 inning Pitched 5+ innings of scoreless Recorded 10 Strikeouts: Recorded 11 Strikeouts: Recorded 12 Strikeouts: Recorded 13 Strikeouts: Recorded 14 Strikeouts: Picked off 2+ runners in same i Picked off 3+ runners in a Gam A KU TEAM Scored 25+Runs: Scored 20+Runs: Scored 10+ Runs in an inning: Recorded 20+ Hits: Drew 10+ Walks: Did Not Draw a Walk: Did Not Strikeout: Hit 6 HR: Hit 5 HR: | s): Doug Lantz vs. Texas-Pan American, May 12, 2001 Dinnings): Ryan Ralston, Casey Douglas, Chris Fearon, Jeremy Kravetz and Ty Stahl, Baker, March 23, 2016 Is): Ryan Cyr, Texas, May 4, 2019 Is): Kevin Wheeler vs. Hawaii-Hilo, Jan 26, 2003 Eli Davis, at TCU, April 25, 2021 Ryan Cyr, vs. South Dakota State, Feb. 21, 2021 Everhett Hazelwood, at Charleston Southern, Feb. 22, 2020 Jackson Goddard (13), Oklahoma State, April 15, 2017 Ryan Zeferjahn (14), Oklahoma State, April 13, 2019 Inning: Tom Gorzelanny (2) vs. Oral Roberts, April 2, 2002 e: Jackson Goddard (3), Texas Southern, May 6, 2017 26 vs. Oakland, Feb. 26, 2023 20 at Lafayette, March 23, 2021 12 vs. Oakland (6th inn.), Feb. 26, 2023 20, at Samford, May 12, 2023 (10) at Oklahoma, April 28, 2023 at Wichita State, March 23, 2021 Texas Southern, March 2, 2018 vs. Oakland, Feb. 26, 2023 at Samford, May 12, 2023 at Charleston Southern, March 9, 2022 |
| Pitched a 2-Hit Game (9 inning Pitched a 2-Hit Game (9 inning Pitched a 2-Hit Game (7 inning Pitched 5+ innings of scoreless Recorded 10 Strikeouts: Recorded 11 Strikeouts: Recorded 12 Strikeouts: Recorded 13 Strikeouts: Recorded 14 Strikeouts: Picked off 2+ runners in same i Picked off 3+ runners in a Gam A KU TEAM Scored 25+Runs: Scored 20+Runs: Scored 10+ Runs in an inning: Recorded 20+ Hits: Drew 10+ Walks: Did Not Draw a Walk: Did Not Strikeout: Hit 6 HR: Hit 5 HR: | s): Doug Lantz vs. Texas-Pan American, May 12, 2001 Dinnings): Ryan Ralston, Casey Douglas, Chris Fearon, Jeremy Kravetz and Ty Stahl, Baker, March 23, 2016 Is): Ryan Cyr, Texas, May 4, 2019 Is): Revin Wheeler vs. Hawaii-Hilo, Jan 26, 2003 Eli Davis, at TCU, April 25, 2021 Ryan Cyr, vs. South Dakota State, Feb. 21, 2021 Everhett Hazelwood, at Charleston Southern, Feb. 22, 2020 Jackson Goddard (13), Oklahoma State, April 15, 2017 Ryan Zeferjahn (14), Oklahoma State, April 15, 2017 Ryan Zeferjahn (14), Oklahoma State, April 13, 2019 Inning: Tom Gorzelanny (2) vs. Oral Roberts, April 2, 2002 e: Jackson Goddard (3), Texas Southern, May 6, 2017 26 vs. Oakland, Feb. 26, 2023 20 at Lafayette, March 23, 2021 12 vs. Oakland (6th inn.), Feb. 26, 2023 20, at Samford, May 12, 2023 (10) at Oklahoma, April 28, 2023 at Wichita State, March 23, 2021 Texas Southern, March 2, 2018 vs. Oakland, Feb. 26, 2023 at Samford, May 12, 2023 at Samford, May 12, 2023 |

| Hit 2 HR in the Same Inning: | vs. Texas Southern, March 4, 2024 |
|---|--|
| Hit 3 HR in the Same Inning: | at Samford, May 12, 2023 |
| Hit 10+ extra-base hits: | at Samford (10), May 12, 2023 |
| Stole 6+ Bases: Was Shutout at Home: | vs. Seton Hall (6), March 13, 2019 |
| Was Shutout at Home. Was Shutout on the Road: | #24 Oklahoma State, (19-0), May 8, 2021 at #24 TCU, (0-14), March 26, 2023 |
| Was Shutout on a Neutral Field: | vs. North Dakota State, February 27, 2015 |
| Was Shutout in back-to-back games: | at #23 Stanford, Feb. 24-25, 2017 |
| Committed 6 Errors in a Game: | at Grand Canyon, March 21, 2018 |
| Committed 5 Errors in a Game: | at FGCU (5), Feb. 27, 2021 |
| Won Both Games of a Doubleheader: | vs. Texas Southern, March 2, 2024 |
| Lost Both Games of a Doubleheader: | at The Citadel, March 17, 2023 |
| Overcame a 5+ run deficit to win: | (6) vs. Missouri State, April 4, 2023 |
| Five-straight 10+ run games: | vs. Alabama A&M (4g)/at K-State, May 13-20, 2011 |
| | e/vs. Air Force (2g)/vs. #24 Oklahoma State, April 16-21, 2023 |
| Three-straight 10+ run games: Back-to-Back 10+ run games: | vs. BYU (2g)/vs. Northwestern, Feb. 15-21, 2014 vs. Texas Southern, March 2-3, 2023 |
| Received Three Intentional Walks: | vs. Creighton, March 4, 2020 |
| Turned a Triple Play: | vs. Texas, May 21, 2009 |
| Turned Four Double Plays: | TCU, April 14, 2018 |
| Recorded A Shutout (9 inn): | Wichita State, March 8, 2023 |
| Beat A No. 1 Ranked Team: | 4-3 at #1 TCU, Feb. 20, 2011 |
| Swept a No. 1 Ranked Team: | vs. #1 Texas, March 20-22, 2009 |
| Won a Series Against a Top 25 Team: | #3 TCU, March 8-10, 2024 |
| Swept a Top 25 Team: | #20 St. John's, March 9-11, 2018 |
| Won a Series Against a Top 25 Team on | |
| Won Back-to-Back Games Against a Top | p 25 Team: #3 TCU, March 8-9, 2024 at #19 West Virginia, April 7-9, 2023 |
| Won a Big 12 Series on the Road: Won Back-to-Back Big 12 Series: vs. | Baylor/at #19 West Virginia, March 31-April 9, 2023. |
| | Baylor/vs. Texas Tech/vs. West Virginia, April 25-May 11, 2014 |
| Swept a 3-game series: | vs. Baylor, March 31-April 2, 2023 |
| Swept a 3-game series on the road: | at Baylor, April 25-27, 2014 |
| Swept a 3-game series on the road agai | |
| Swept a 3-game Big 12 series: | vs. Baylor, March 31-April 2, 2023 |
| Played to a Tie: | Grand Canyon, April 26, 2016 |
| Walk-off Win: | vs. Air Force (8 inn.), April 19, 2023 |
| Won in Extra Innings: | at #25 Wichita State (10), April 26, 2023 |
| Lost in Extra Innings: | at Texas Tech (10), May 19, 2023 |
| Back-To-Back Extra-Inning Games: Played 11 Innings: | Morehead State, March 29-30, 2018 vs. K-State, May 23, 2019 (W, 15-14) |
| Played 12 Innings: | at St. Louis, March 7, 2021 (W, 13-14) |
| Played 13 Innings: | at Wichita State, March 20, 2019 (L, 2-3) |
| Played 14 Innings: | Oklahoma, April 23, 2022 (L, 6-7) |
| Played 15+ Innings: | at Wichita State (16), April 10, 2012 (L, 4-6) |
| AN OPPOSING PLAYER | |
| Hit 2+ HR in a Game: | 2, Hudson White (Texas Tech), May 20, 2023 |
| Hit 3+ HR in a Game: | 3, Kevin Bazzell (Texas Tech), May 20, 2023 |
| Hit A Grand Slam: | Hudson White (Texas Tech), May 20, 2023 |
| Hit An Inside-The-Park HR: | Greg Folgia (Missouri), May 8, 2009 |
| | |
| Hit a Walk-Off HR: | |
| Hit for the Cycle: | Gavin Kash (Texas Tech), May 19, 2023 C.J. Hinojosa (Texas), April 19, 2015 |
| Hit for the Cycle: Led Off Game With HR: | Gavin Kash (Texas Tech), May 19, 2023 C.J. Hinojosa (Texas), April 19, 2015 Dominic Johnson (Kansas State), May 7, 2022 |
| Hit for the Cycle: Led Off Game With HR: Stole Home: | Gavin Kash (Texas Tech), May 19, 2023 C.J. Hinojosa (Texas), April 19, 2015 Dominic Johnson (Kansas State), May 7, 2022 Jordan Fucci (Samford), March 25, 2017 |
| Hit for the Cycle: Led Off Game With HR: Stole Home: | Gavin Kash (Texas Tech), May 19, 2023 C.J. Hinojosa (Texas), April 19, 2015 Dominic Johnson (Kansas State), May 7, 2022 Jordan Fucci (Samford), March 25, 2017 Justin Campbell (Oklahoma State), May 8, 2021 |
| Hit for the Cycle: Led Off Game With HR: Stole Home: Pitched A No-Hitter: Pitched A Complete Game Shutout: | Gavin Kash (Texas Tech), May 19, 2023 C.J. Hinojosa (Texas), April 19, 2015 Dominic Johnson (Kansas State), May 7, 2022 Jordan Fucci (Samford), March 25, 2017 Justin Campbell (Oklahoma State), May 8, 2021 Justin Campbell (Oklahoma State), May 8, 2021 |
| Hit for the Cycle: Led Off Game With HR: Stole Home: Pitched A No-Hitter: Pitched A Complete Game Shutout: Pitched A Complete Game: | Gavin Kash (Texas Tech), May 19, 2023 C.J. Hinojosa (Texas), April 19, 2015 Dominic Johnson (Kansas State), May 7, 2022 Jordan Fucci (Samford), March 25, 2017 Justin Campbell (Oklahoma State), May 8, 2021 Justin Campbell (Oklahoma State), May 8, 2021 Cam Brown (7.0 IP, TCU), March 26, 2023 |
| Hit for the Cycle: Led Off Game With HR: Stole Home: Pitched A No-Hitter: Pitched A Complete Game Shutout: Pitched A Complete Game: A 1-Hit Game (9 innings): | Gavin Kash (Texas Tech), May 19, 2023 C.J. Hinojosa (Texas), April 19, 2015 Dominic Johnson (Kansas State), May 7, 2022 Jordan Fucci (Samford), March 25, 2017 Justin Campbell (Oklahoma State), May 8, 2021 Justin Campbell (Oklahoma State), May 8, 2021 Cam Brown (7.0 IP, TCU), March 26, 2023 Rene Recio (Oral Roberts), April 2, 2002 |
| Hit for the Cycle: Led Off Game With HR: Stole Home: Pitched A No-Hitter: Pitched A Complete Game Shutout: Pitched A Complete Game: A 1-Hit Game (9 innings): A 1-Hit Game (7 innings): | Gavin Kash (Texas Tech), May 19, 2023 C.J. Hinojosa (Texas), April 19, 2015 Dominic Johnson (Kansas State), May 7, 2022 Jordan Fucci (Samford), March 25, 2017 Justin Campbell (Oklahoma State), May 8, 2021 Justin Campbell (Oklahoma State), May 8, 2021 Cam Brown (7.0 IP, TCU), March 26, 2023 Rene Recio (Oral Roberts), April 2, 2002 Chase Mitchell (Kansas State), April 29, 2005 |
| Hit for the Cycle: Led Off Game With HR: Stole Home: Pitched A No-Hitter: Pitched A Complete Game Shutout: Pitched A Complete Game: A 1-Hit Game (9 innings): | Gavin Kash (Texas Tech), May 19, 2023 C.J. Hinojosa (Texas), April 19, 2015 Dominic Johnson (Kansas State), May 7, 2022 Jordan Fucci (Samford), March 25, 2017 Justin Campbell (Oklahoma State), May 8, 2021 Justin Campbell (Oklahoma State), May 8, 2021 Cam Brown (7.0 IP, TCU), March 26, 2023 Rene Recio (Oral Roberts), April 2, 2002 Chase Mitchell (Kansas State), April 29, 2005 Cam Brown (7.0 IP, TCU), March 26, 2023 |
| Hit for the Cycle: Led Off Game With HR: Stole Home: Pitched A No-Hitter: Pitched A Complete Game Shutout: Pitched A Complete Game: A 1-Hit Game (9 innings): A 1-Hit Game (7 innings): A 2-Hit Game: A Pitcher Recorded 10+ Strikeouts: | Gavin Kash (Texas Tech), May 19, 2023 C.J. Hinojosa (Texas), April 19, 2015 Dominic Johnson (Kansas State), May 7, 2022 Jordan Fucci (Samford), March 25, 2017 Justin Campbell (Oklahoma State), May 8, 2021 Justin Campbell (Oklahoma State), May 8, 2021 Cam Brown (7.0 IP, TCU), March 26, 2023 Rene Recio (Oral Roberts), April 2, 2002 Chase Mitchell (Kansas State), April 29, 2005 Cam Brown (7.0 IP, TCU), March 26, 2023 |
| Hit for the Cycle: Led Off Game With HR: Stole Home: Pitched A No-Hitter: Pitched A Complete Game Shutout: Pitched A Complete Game: A 1-Hit Game (9 innings): A 1-Hit Game (7 innings): A 2-Hit Game: A Pitcher Recorded 10+ Strikeouts: AN OPPOSING TEAM | Gavin Kash (Texas Tech), May 19, 2023 C.J. Hinojosa (Texas), April 19, 2015 Dominic Johnson (Kansas State), May 7, 2022 Jordan Fucci (Samford), March 25, 2017 Justin Campbell (Oklahoma State), May 8, 2021 Justin Campbell (Oklahoma State), May 8, 2021 Cam Brown (7.0 IP, TCU), March 26, 2023 Rene Recio (Oral Roberts), April 2, 2002 Chase Mitchell (Kansas State), April 29, 2005 Cam Brown (7.0 IP, TCU), March 26, 2023 13, Mason Molina (Texas Tech), May 18, 2023 |
| Hit for the Cycle: Led Off Game With HR: Stole Home: Pitched A No-Hitter: Pitched A Complete Game Shutout: Pitched A Complete Game: A 1-Hit Game (9 innings): A 1-Hit Game (7 innings): A 2-Hit Game: A Pitcher Recorded 10+ Strikeouts: AN OPPOSING TEAM Turned a Triple Play: | Gavin Kash (Texas Tech), May 19, 2023 C.J. Hinojosa (Texas), April 19, 2015 Dominic Johnson (Kansas State), May 7, 2022 Jordan Fucci (Samford), March 25, 2017 Justin Campbell (Oklahoma State), May 8, 2021 Justin Campbell (Oklahoma State), May 8, 2021 Cam Brown (7.0 IP, TCU), March 26, 2023 Rene Recio (Oral Roberts), April 2, 2005 Cam Brown (7.0 IP, TCU), March 26, 2023 13, Mason Molina (Texas Tech), May 18, 2023 |
| Hit for the Cycle: Led Off Game With HR: Stole Home: Pitched A No-Hitter: Pitched A Complete Game Shutout: Pitched A Complete Game: A 1-Hit Game (9 innings): A 1-Hit Game (7 innings): A 2-Hit Game: A Pitcher Recorded 10+ Strikeouts: AN OPPOSING TEAM Turned a Triple Play: Pitched a Combined 1-Hitter: | Gavin Kash (Texas Tech), May 19, 2023 C.J. Hinojosa (Texas), April 19, 2015 Dominic Johnson (Kansas State), May 7, 2022 Jordan Fucci (Samford), March 25, 2017 Justin Campbell (Oklahoma State), May 8, 2021 Justin Campbell (Oklahoma State), May 8, 2021 Cam Brown (7.0 IP, TCU), March 26, 2023 Rene Recio (Oral Roberts), April 2, 2002 Chase Mitchell (Kansas State), April 29, 2005 Cam Brown (7.0 IP, TCU), March 26, 2023 13, Mason Molina (Texas Tech), May 18, 2023 Texas Southern, April 19, 2022 at St. Louis, March 5, 2021 |
| Hit for the Cycle: Led Off Game With HR: Stole Home: Pitched A No-Hitter: Pitched A Complete Game Shutout: Pitched A Complete Game: A 1-Hit Game (9 innings): A 1-Hit Game (7 innings): A 2-Hit Game: A Pitcher Recorded 10+ Strikeouts: AN OPPOSING TEAM Turned a Triple Play: Pitched a Combined 1-Hitter: Hit 5+ HR In One Game: | Gavin Kash (Texas Tech), May 19, 2023 C.J. Hinojosa (Texas), April 19, 2015 Dominic Johnson (Kansas State), May 7, 2022 Jordan Fucci (Samford), March 25, 2017 Justin Campbell (Oklahoma State), May 8, 2021 Cam Brown (7.0 IP, TCU), March 26, 2023 Rene Recio (Oral Roberts), April 2, 2002 Chase Mitchell (Kansas State), April 29, 2005 Cam Brown (7.0 IP, TCU), March 26, 2023 13, Mason Molina (Texas Tech), May 18, 2023 Texas Southern, April 19, 2022 at St. Louis, March 5, 2021 (5) at Texas Tech, May 20, 2023 |
| Hit for the Cycle: Led Off Game With HR: Stole Home: Pitched A No-Hitter: Pitched A Complete Game Shutout: Pitched A Complete Game: A 1-Hit Game (9 innings): A 1-Hit Game (7 innings): A 2-Hit Game: A Pitcher Recorded 10+ Strikeouts: AN OPPOSING TEAM Turned a Triple Play: Pitched a Combined 1-Hitter: Hit 5+ HR In One Game: Hit Back-to-Back HR: | Gavin Kash (Texas Tech), May 19, 2023 C.J. Hinojosa (Texas), April 19, 2015 Dominic Johnson (Kansas State), May 7, 2022 Jordan Fucci (Samford), March 25, 2017 Justin Campbell (Oklahoma State), May 8, 2021 Cam Brown (7.0 IP, TCU), March 26, 2023 Rene Recio (Oral Roberts), April 2, 2002 Chase Mitchell (Kansas State), April 29, 2005 Cam Brown (7.0 IP, TCU), March 26, 2023 13, Mason Molina (Texas Tech), May 18, 2023 Texas Southern, April 19, 2022 at St. Louis, March 5, 2021 (5) at Texas Tech, May 20, 2023 at Texas, May 21, 2022 |
| Hit for the Cycle: Led Off Game With HR: Stole Home: Pitched A No-Hitter: Pitched A Complete Game Shutout: Pitched A Complete Game: A 1-Hit Game (9 innings): A 1-Hit Game (7 innings): A 2-Hit Game: A Pitcher Recorded 10+ Strikeouts: AN OPPOSING TEAM Turned a Triple Play: Pitched a Combined 1-Hitter: Hit 5+ HR In One Game: Hit Back-to-Back HR: | Gavin Kash (Texas Tech), May 19, 2023 C.J. Hinojosa (Texas), April 19, 2015 Dominic Johnson (Kansas State), May 7, 2022 Jordan Fucci (Samford), March 25, 2017 Justin Campbell (Oklahoma State), May 8, 2021 Cam Brown (7.0 IP, TCU), March 26, 2023 Rene Recio (Oral Roberts), April 29, 2005 Chase Mitchell (Kansas State), April 29, 2005 Cam Brown (7.0 IP, TCU), March 26, 2023 13, Mason Molina (Texas Tech), May 18, 2023 Texas Southern, April 19, 2022 at St. Louis, March 5, 2021 (5) at Texas Tech, May 20, 2023 at Texas, May 21, 2022 West Virginia, May 1, 2022 |
| Hit for the Cycle: Led Off Game With HR: Stole Home: Pitched A No-Hitter: Pitched A Complete Game Shutout: Pitched A Complete Game: A 1-Hit Game (9 innings): A 1-Hit Game (7 innings): A 2-Hit Game: A Pitcher Recorded 10+ Strikeouts: AN OPPOSING TEAM Turned a Triple Play: Pitched a Combined 1-Hitter: Hit 5+ HR In One Game: Hit Back-to-Back HR: | Gavin Kash (Texas Tech), May 19, 2023 C.J. Hinojosa (Texas), April 19, 2015 Dominic Johnson (Kansas State), May 7, 2022 Jordan Fucci (Samford), March 25, 2017 Justin Campbell (Oklahoma State), May 8, 2021 Cam Brown (7.0 IP, TCU), March 26, 2023 Rene Recio (Oral Roberts), April 2, 2002 Chase Mitchell (Kansas State), April 29, 2005 Cam Brown (7.0 IP, TCU), March 26, 2023 13, Mason Molina (Texas Tech), May 18, 2023 Texas Southern, April 19, 2022 at St. Louis, March 5, 2021 (5) at Texas Tech, May 20, 2023 at Texas, May 21, 2022 West Virginia, May 1, 2022 West Virginia, May 1, 2022 |
| Hit for the Cycle: Led Off Game With HR: Stole Home: Pitched A No-Hitter: Pitched A Complete Game Shutout: Pitched A Complete Game: A 1-Hit Game (9 innings): A 1-Hit Game (7 innings): A 2-Hit Game: A Pitcher Recorded 10+ Strikeouts: AN OPPOSING TEAM Turned a Triple Play: Pitched a Combined 1-Hitter: Hit 5+ HR In One Game: Hit Back-to-Back HR: Hit Back-to-Back HR: Hit Back-to-Back-to-Back HR: | Gavin Kash (Texas Tech), May 19, 2023 C.J. Hinojosa (Texas), April 19, 2015 Dominic Johnson (Kansas State), May 7, 2022 |



PHOTO ROSTER



TY WISDOM Kansas City, Mo



KOSZEWSKI OF • R-Jr. • 5-11 • 180 • L/L Oakbrook, III.



BRADY BLAKE INF • Fr. • 6-2 • 180 • R/R Indianola, Iowa



GERETY OF • Jr. • 6-0 • 200 • R/R Seneca, Kan.



MICHAEL **BROOKS** INF • R-Jr. • 5-11 • 185 • R/R Wellington, Fla.



COLLIER CRANFORD INF • R-Sr. • 6-1 • 190 • R/R Zachary, La.



CHASE DIGGINS INF • Jr. • 6-0 • 180 • R/R Perth, Australia



LUKE **LETO** INF • Jr. • 6-3 • 215 • L/R Portage, Mich.



JANSON REEDER 10 OF • Sr. • 6-1 • 215 • L/R Edmond, Okla.



COOPER MOORE RHP • Fr. • 5-11 • 175 • R/R Bixby, Okla.



DOMINI VOEGELE RHP • Fr. • 6-2 • 180 • R/R Columbia, III.



COOPER COMBS OF • Jr. • 5-10 • 205 • R/R Springdale, Ark.



THANIEL TRUMPER RHP • Sr. • 6-3 • 210 • R/R Fort Collins, Colo.



TYLICKI RHP • Sr. • 6-2 • 250 • L/R Shawnee, Kan



MITCHELL BIRDSALL C • R-Fr. • 6-3 • 200 • R/R San Jose, Calif.



KODEY 18 SHOJINAGA 5-10 • 190 • R/R Honolulu, Hawaii



HUNTER 20 CASHERO RHP • Sr. • 6-0 • 205 • R/R Shawnee, Kan



ENGLISH C • Sr. • 6-2 • 210 • R/R Olathe, Kan.



ID 23 CALLAHAN



BEN HARTL C • Jr. • 5-11 • 210 • R/R Springfield, III.



JACKSON KLINE OF • So. • 6-0 • 195 • L/L Kansas City, Mo.



JAKE BAKER OF • R-Sr. • 6-4 • 215 • L/L Lawrence, Kan.



JOHN 29



COLTON WEMHOFF OF • Fr. • 6-2 • 205 • R/R Gladstone, Mo.



REESE RHP • Sr. • 6-2 • 210 • R/R Kenosha, Wis.



HUNTER



SAM HUNT INF • R-Jr. • 5-11 • 195 • L/L Flower Mound, Texas



KOLBY DOUGAN RHP • Sr. • 5-10 • 185 • R/R Topeka, Kan.



35 ETHAN BRADFORD LHP • Sr. • 6-4 • 210 • L/L Lawrence, Kan.



PATRICK STEITZ RHP • Jr. • 6-8 • 200 • R/R Peoria, Ariz.



GRANT ADLER RHP • Sr. • 6-3 • 200 • R/R Wichita, Kan.



TEGAN
CAIN
RHP • Jr. •
6-0 • 200 • L/R
Ellis, Kan. 40



KASEY 41 CRAWFORD RHP • Fr. • 6-4 • 200 • R/R Olathe, Kan.



CHASE JANS OF • Jr. • 6-0 • 190 • R/R Overland Park, Kan.



44 IRELAND RHP • Sr. • 6-4 • 240 • R/R HighlandsRanch,Colo.



J'BRIELL EASLEY RHP • R-Jr. • 6-2 • 245 • R/R Shawnee, Okla.



GAVIN BRASOSKY LHP • Jr. • 6-0 • 195 • L/L Kalamazoo, Mich.



PARKER LHP • Jr. • 6-2 • 195 • L/L Holly, Colo.



ETHAN LANTHIER
RHP · Jr. ·
6-5 · 230 · R/R Northfield, Minn



LENNY ASHBY OF • Sr. • 5-7 • 215 • L/L Oraniestad, Aruba



LUKE METZKER RHP • R-Fr. • 6-0 • 180 • R/R



EVAN SHAW LHP • Jr. • 6-4 • 205 • L/L Fridley, Minn,



COACHING/SUPPORT STAFF



DAN 19 FITZGERALD



















Performance 13th Season



