

# MOUNTAINEER BASEBALL

PO BOX 877 // MORGANTOWN, WV 26507-0877 /

WVUSPORTS.COM 304.293.2821 PHONE

🚹 WVU Baseball

👩 @WVUBaseball

# GAMES 29-31 // WVU (16-12, 5-4) AT KANSAS (15-11, 7-5)

April 5-7, 2024	Hoglund Ballpark	Lawrence, Kai	n.
-----------------	------------------	---------------	----

Friday, April 5	7 p.n Big 12 Now on ESPN
Video	Big 12 Now on ESPN
Radio	Mountaineer Sports Netwo
Stats	WVUsports.co
Saturday April 6	3 n r
Saturday, April 6	<u>3 p.r</u> Big 12 Now on ESPN
Saturday, April 6 Video Radio	3 p.r Big 12 Now on ESPN
Radio	3 p.r Big 12 Now on ESPN Mountaineer Sports Netwo WVUsports.co

Sunday, April 7 12:30 p.m. Video......Big 12 Now on ESPN+ Radio.....Nountaineer Sports Network Stats.....WVUSports.com

# PROBABLE STARTING PITCHERS

	2024 Stats	
Aidan Major • RHP • Jr. 3-2, 3.64 ERA, 53 K, 16 BB, 42.0 IP	Friday	ТВА
Derek Clark • LHP • Sr. 2-0, 2.25 ERA, 24 K, 6 BB, 28.0 IP	Saturday	TBA
Tyler Switalski • LHP • Jr. 1-1, 6.46 ERA, 23 K, 18 BB, 23.2 IP	Sunday	TBA

#### QUICK HITS

- West Virginia is in its 129th season and 132nd year of baseball.
- Randy Mazey is in his 12th and final season at the helm in Morgantown. The veteran skipper is 352-262 with the Mountaineers and owns 538 career wins as a head coach.
- In the Big 12 Preseason Poll, the Mountaineers were picked sixth.
- Mazey has led West Virginia to a .500-or-better record in 10 of his 11 seasons on campus.
- The Mountaineers' 54-game schedule features 15 meetings with teams that reached the 2023 NCAA Tournament.
- The 2024 season will be the final for Mazey as he announced his impending retirement before the season. Associate Head Coach Steve Sabins is set to take over as the 20th head coach in program history in 2025.
- 2024 will be the 10th season the Mountaineers play at Wagener Field at Kendrick Family Ballpark at the Monongalia County Baseball Complex. The field was named after Rick and Jay Wagener on Aug. 30, 2021, following a major gift donation to the program. Rick Wagener was a standout pitcher at WVU from 1968-71. The ballpark was renamed after Ken Kendrick, owner of the Arizona Diamondbacks and WVU alum, on March 7, 2024 after a generous gift to the program.
- WVU is set to play 23 home games this spring. The squad has had a winning record at the facility for eight straight years and is coming off its best season at Kendrick Family Ballpark as the Mountaineers went 18-6 in Morgantown in 2023.
- The Mountaineers won a share of the Big 12 Regular Season title in 2023, the first in program history.
- Infielder JJ Wetherholt was named the Big 12 Player of the Year and a unanimous first team All-American. He enters this season as a top prospect for the upcoming 2024 MLB Draft.
- The Mountaineers are 16-12 on the season after going 1-2 against Oklahoma State, winning the final game of the series, 15-10.

# 2024 SCHEDULE

@WVUBaseball

Overall: 16-12	Big 12: 5-4	Non-Conference: 11-8
Home: 7-5	Away: 8-7	Neutral: 1-0
Fri., Feb. 16	at Stetson	W, 6-4
Sat., Feb. 17	at Stetson	L, 7-5 (11)
Mon., Feb. 19	at Stetson	L. 5-4
Mon., Feb. 19	at Stetson	W, 7-5
Fri., Feb. 23	at Charlotte	W, 12-8
Sat., Feb. 24	at Charlotte	W, 8-1
Sat. Feb. 24	at Charlotte	L, 3-2
Sun., Feb. 25	at Charlotte	L, 6-5
Wed., Feb. 28	Canisius	W, 10-3
Fri., March 1	at Western Kentucky	W, 4-0
Sat., March 2	at Western Kentucky	W, 8-3
Sat. March 2	at Western Kentucky	L, 7-6
Sun., March 3	at Western Kentucky	L, 4-3
Thu., March 7	BYU*	W, 10-4
Fri., March 8	BYU*	L, 4-1
Fri., March 8	BYU*	W, 2-0
Tue., March 12	vs. Marshall^	W, 11-2.
Fri., March 15	Ohio State	W, 5-2
Sat., March 16	Ohio State	L, 7-4
Sun., March 17	Ohio State	L, 26-11
Wed., March 20	Marshall	W, 15-0
Fri., March 22	at Oklahoma*	L, 13-0
Sat., March 23	at Oklahoma*	W, 9-5
Sat., March 23	at Oklahoma*	W, 8-3
Tue., March 26	Akron	W, 6-2
Fri., March 29	Oklahoma State*	L, 2-1
Sat., March 30	Oklahoma State*	L, 10-1 (11)
Sun., March 31	Oklahoma State*	1 p.m.
Fri., April 5	at Kansas*	7 p.m.
Sat., April 6	at Kansas*	3 p.m.
Sun., April 7	at Kansas*	12:30 p.m.
Wed., April 10	at Marshall	6 p.m.
Fri., April 12	UCF*	6:30 p.m.
Sat., April 13	UCF*	4 p.m.
Sun., April 14	UCF*	1 p.m.
Tue., April 16	Pitt	6:30 p.m.
Fri., April 19	at Texas Tech*	7:30 p.m.
Sat., April 20	at Texas Tech*	<u>3 p.m.</u>
Sun., April 21	at Texas Tech*	2 p.m.
Wed., April 24	at Penn State	5:30 p.m.
Fri., April 26	Baylor*	6:30 p.m.
Sat., April 27	Baylor*	4 p.m.
Sun., April 28	Baylor*	11 a.m.
Tue., April 30	vs. Pitt&	<u>6 p.m.</u>
Fri., May 3	at Cincinnati*	5 p.m.
Sat., May 4	at Cincinnati*	3 p.m.
Sun., May 5	at Cincinnati*	1 p.m.
Wed., May 8	Penn State	6:30 p.m.
Fri., May 10	Kansas State*	6:30 p.m.
Sat., May 11	Kansas State*	4 p.m.
Sun., May 12	Kansas State*	1 p.m.
Tue., May 14	TBA	TBA
Thu., May 16	at TCU*	7 p.m.
Fri., May 17	at TCU*	7:30 p.m.
Sat., May 18	at TCU*	5 p.m.
May 21-25	Big 12 Championship!	

\* - Big 12 Conference Game

^ - GoMart Ballpark, Charleston, W.Va.

& - PNC Park, Pittsburgh, Pa.

! - Phillips 66 Big 12 Baseball Championship, Arlington, Texas





# <u>QUICK FACTS</u>

#### General Information

Location
Founded
Nickname
Conference Big 12
Enrollment 29,107
Colors Old Gold (PMS 124) and Blue (295 C)
PresidentDr. E. Gordon Gee (Utah, '68)
Director of Athletics Wren Baker (SE Oklahoma St., '01)
Athletic Department Phone
Ticket Office Phone 1-800-WVU GAME

#### Coaches and Staff

Head Coach	Randy Mazey (12th Season)
Alma Mater	Clemson ('88)
WVU Record	
Career Record	538-422-2 (18th Season)
Associate Head Coach	Steve Sabins (9th Season)
Alma Mater	Embry-Riddle ('11)
Assistant Coach	Jacob Garcia (5th Season)
Alma Mater	Northern Colorado ('18)
Assistant Coach	Jimmy Roesinger
Alma Mater	Dayton ('10)
Pitching Coordinator	Justin Oney (2nd Season)
Director of Baseball Operations	Joey Cuomo (5th Season)
Strength Coach	Kelly Cosgrove (2nd Season)
Athletic Trainer	Steven Rosier (2nd Season)
Dir. of Player Development	Drew Hefner (1st season)

#### **Baseball History**

First Season
Seasons 129th Season (132 Years)
All-Time Record
All-Time Big 12 Record (Since 2013) 119-126
NCAA Tournaments (Record)
1955, 1961, 1962, 1963, 1964, 1967, 1982, 1985,
1987, 1994, 1996, 2017, 2019*, 2023
Conference Championships
Regular Season: 1955, 1961, 1962, 1963, 1964, 1967
(SoCon); 1981, 1982 (Eastern 8); 1984, 1985, 1986,
1987, 1988 (A-10); 1996 (Big East); 2023 (Big 12)
Tournament: 1982 (Eastern 8); 1985, 1987, 1994 (A-10);
1997 (Big East)

#### Wagener Field at Kendrick Family Ballpark

Capacity
Record Crowd
First Season
All-Time Record
Playing Surface
Dimensions

#### Team Information

Lettermen Returning/Lost 17/21
Starting Position Players Returning/Lost
Position Players Returning/Lost
Pitchers Returning/Lost
Newcomers
2023 Record (Big 12) 40-20 (15-9)
2023 Postseason NCAA Lexington Regional (1-2)



#### FOLLOWING THE MOUNTAINEERS

Website WVUsports.com
Twitter@WVUBaseball
Facebook /WVUBaseball
Instagram @WVUBaseball
Coach Mazey@CoachMazey

#### WVUsports.com

For official news, notes and more on the Mountaineer baseball team, visit WVUsports.com, the official website of the West Virginia University Mountaineers.

#### Social Media: @WVUBaseball

Don't miss a pitch this season by following and connecting with the Mountaineers on social media. By following @WVUBaseball on Twitter, Facebook and Instagram, fans will get official news and notes, behind-the-scenes updates and an exclusive look at the team both on and off the field.

#### MOUNTAINEERS ON THE RADIO

	Affiliates	
Market	Station	Frequency
Charleston	WJYP-AM	1300
Charleston	WMON-AM	1340
Charleston	WSCW-AM	1410
Clarksburg	WPDX-AM	750
Clarksburg	WPDX-FM	104.9
Fisher	WELD-FM	101.7
Fisher	WELD-AM	690
Fisher	WQWV-FM	103.7
Hinton	WMTD-FM	102.3
Martinsburg	WRNR-AM	740
Martinsburg	WRNR-FM	106.5
Morgantown	WZST-FM	100.9
Moundsville	WVLY-FM	97.7
Moundsville	WVLY-AM	1370
Richwood	WVAR-AM	600
Summersville	WVAR-FM	92.5
Sutton-Gassaway	WSGB-AM	1490
Sutton-Flatwoods	WSGB-FM	96.5
Wheeling	WKKX-FM	98.1
Wheeling	WKKX-AM	1600

#### **MEDIA INFORMATION**

#### The West Virginia University Athletics Communications Office will be available throughout the 2024 season to accommodate any media requests.

#### Interviews During the Week

Any member of the media wishing to interview a student-athlete or member of the coaching staff during the week are asked to contact WVU baseball SID Adam Grossman (adam.grossman@ mail.wvu.edu or 304-293-2821) at least 24 hours in advance.

#### Postgame Interviews

Postgame interviews for all home games with coaches and select student-athletes will take place on the field approx. 15-20 minutes following the conclusion of the game.

#### Big 12 Now on ESPN+

All 2024 home games will be featured live on Big 12 Now on ESPN+. The new digital home of the Big 12 Conference is available via the ESPN App, ESPN.com or ESPNPlus.com for just \$10.99 per month (or \$109.99 per year) and can be canceled at any time.

Subscribers can watch ESPN+ on the ESPN App via most major mobile and connected-TV platforms, including iPhone, iPad, AppleTV, Android devices, Roku, Chromecast, FireTV, XBOX, PlayStation, Oculus Go and Samsung-connected TVs. It is also available via ESPN.com on the web.

In the spring of 2019, the Big 12 Conference and ESPN agreed to significantly expand their existing rights agreement, which runs through 2024-25. Under the expanded agreement, hundreds of additional Big 12 sports events annually are distributed on the Big 12 Now on ESPN+ digital platform.

#### Radio

WVU baseball can be heard on the radio throughout the state on the Mountaineer Sports Network. Andrew Caridii will have the play-byplay call, while Jake Weghorst provides color commentary.

#### Radio Schedule

The 2024 radio schedule began on March 7, vs. BYU, and continues with every game through the end of the season, including the postseason.

#### Listen for Free Online and on Mobile

Fans can listen to every broadcast of Mountaineer baseball for free on the WVU Gameday App and the TuneIn App on their mobile device, as well as online at WVUsports.com.

#### Receiving Information

Media members may receive press releases, notes and more via e-mail. To be added to the e-mail list, please e-mail adam.grossman@mail.wvu.edu.

#### WVUsports.com

Visit WVUsports.com for player and coaching staff bios, the latest news, stories and updated stats and the WVU baseball media guide and record book.

#### Athletics Communications

Baseball SID	Adam Grossman
Office Phone	
Cell Phone	
E-mail a	dam.grossman@mail.wvu.edu
Fax	
Mailing Address	PO Box 0877
- 1	Morgantown, WV 26507-0877

2024 ALPHARFTICAL BOSTER

#### **2024 NUMERICAL ROSTER**

Pos.
RHP
1B
INF
RHP
LHP
INF
LHP
RHP
OF
С
RHP
LHP
LHP
INF
RHP
OF
RHP
1B
OF
OF
INF
INF
INF
RHP
RHP
UTL
RHP
RHP
OF
OF
RHP
С
RHP
LHP
С
RHP
INF
INF
UTL
LHP
٦

#### COACHES AND STAFF

Head Coach: Randy Mazey – 12th season Associate Head Coach: Steve Sabins – 9th season Assistant Coach: Jacob Garcia – 5th season Assistant Coach: Jimmy Roesinger – 1st season Director of Baseball Operations: Joey Cuomo Pitching Coordinator: Justin Oney Director of Player Development: Drew Hefner Strength & Conditioning Coach: Kelly Cosgrove Athletic Trainer: Steven Rosier

PRONUNCIATION GUIDE	
Nick Barone	Buh-rone
Tony Konopiots	Kuh-no-pē-its
Colé Fehrman	Ferr-man
Grant Hussey	Huss-ee
Alex Marot	Rhymes with carrot
Randy Mazey	May-zee
Jimmy Roesinger	Rays-inger
Steve Sabins	Say-bins
Logan Sauve	Saw-vay
Luke Szepek	Zee-peck
Maxx <b>Yehl</b>	Yale

# **ROSTER BREAKDOWN** By Class Sophomores 13 Redshirt Sophomores 2 Juniors 7 By Position By State/Province

# ❤ —

# THIS WEEK IN THE BIG 12...

MONDAY, APRIL 1

at Texas Tech 10, Stanford 9 (11 inn.)

#### TUESDAY, APRIL 2

at Texas Tech 15, Stanford 12 No. 25 UCF 14, at Bethune-Cookman 1 Oklahoma 11, at Wichita State 2 at Oklahoma State 9, Oral Roberts 0 at UT Arlington 6, TCU 4 at Texas 11, Abilene Christian 1 at Baylor 13, Houston Christian 5 at Houston 4, Rice 3

#### WEDNESDAY APRIL 3

at Wichita State 7, Kansas 6 Kansas State 8, at Missouri State 4

#### THURSDAY, APRIL 4 BYU at Texas

#### FRIDAY, APRIL 5

TCU at Čincinnati	5 p.m.
West Virginia at Kansas	7 p.m.
Oklahoma at Oklahoma State	7 p.m.
Kansas State at UCF	7 p.m.
Incarnate Word at Baylor	7:30 p.m.
Houston at Texas Tech	7:30 p.m.
BYU at Texas	8 p.m.
SATURDAY, APRIL 6 TCU at Cincinnati West Virginia at Kansas Oklahoma at Oklahoma State Kansas State at UCF Incarnate Word at Baylor Houston at Texas Tech BYU at Texas	2 p.m. 3 p.m. 7 p.m. 7 p.m. 3 p.m. 3 p.m. 3:30 p.m.
SUNDAY, APRIL 7	Noon
TCU at Cincinnati	12:30 p.m.
West Virginia at Kansas	2 p.m.
Oklahoma at Oklahoma State	2 p.m.
Kansas State at UCF	2 p.m.
Incarnate Word at Baylor	2 p.m.
Houston at Texas Tech	2 p.m.

#### 2024 BIG 12 STANDINGS

	Big 12		Overall	
Team	Record	Pct.	Record	Pct
Oklahoma	7-2	.778	16-12	.571
Kansas State	6-3	.667	19-8	.704
Texas	6-3	.667	18-11	.621
Kansas	7-5	.583	15-11	.577
Oklahoma Sta	ate 5-4	.556	19-10	.655
West Virginia	5-4	.556	16-12	.571
UCF	6-6	.500	19-7	.679
Cincinnati	4-5	.444	16-13	.552
TCU	5-7	.364	20-8	.714
Texas Tech	5-7	.364	21-9	.700
Baylor	5-7	.364	11-17	.379
Houston	4-8	.333	16-12	.571
BYU	4-8	.333	11-14	.440

#### **KEY TERM NOTES**

- Since debuting as a program in 1892, WVU has logged over 2,300 wins, produced 28 Major League Baseball players, 26 All-Americans and one United States Olympian.
- The 2024 campaign marks the 132nd year and 129th season of baseball at WVU. The Mountaineers are the secondoldest program in the Big 12.
- JJ Wetherholt was named the Big 12 Player of the Year in 2023, but the Mountaineers will have to replace five other players who earned spots on the first or second team - Carlson Reed, Ben Hampton, Landon Wallace, Blaine Traxel, and Braden Barry.
- Logan Sauve, Grant Hussey, Aidan Major, and David Hagaman all return after being earning All-Big 12 Honorable Mention a season ago.
- WVU returns 17 players from last season's squad, including five who started at least 35 games, and welcome 23
  newcomers to the mix this season made up of 14 freshmen and nine transfers.

#### THE MAZEY EFFECT

Coach Randy Mazey is in his 12th season at the helm in Morgantown and owns a 352-262 mark with the Mountaineers.

- Mazey was named the Big 12 Coach of the Year in 2023, the second time in his career, after leading West Virginia to its third NCAA Tournament appearance in the last six full years.
- In 2019, he became the first coach in WVU history to be selected for the Big 12's yearly honor, while also winning ABCA East Region Coach of the Year, his second in three seasons and the fourth ever for a WVU coach.
- Mazey's Mountaineer teams have won at least 30 games in six different campaigns and have finished .500 or better in 10 of his 11 seasons at the helm.
- Mazey's 2023 club won 40 games, the most in his WVU tenue and tied for the most in school history along with the 1994 squad.
- Now in his 18th season as a head coach, he is 538-422-2 in his career.

#### **HOMEGROWN TALENT**

Four West Virginia natives are featured on the 2024 roster, tied for the third-most of any state. Together, the group understands as well as anyone in the program about the honor and unique opportunity to represent the citizens of the Mountain State.

The group includes junior Grant Hussey (Parkersburg), junior Kyle West (Hedgesville), freshman Brody Dalton (Chapmanville), and Aaron Jamison (Morgantown).

#### COUNTRY ROADS, TAKE ME HOME

Along with the squad's four in-state products, WVU is represented by 16 total states this season plus Canada.

Pennsylvania leads the list with 10 representatives, ahead of New York (five), West Virginia (four), and Virginia (four). WVU has two players from Florida, New Jersey, South Carolina and Texas as well as one each from Delaware, Georgia, Illinois, Iowa, Maryland, Michigan, Ohio, Ontario, and Rhode Island

#### MOUNTAINEER BREAKDOWN

Take a look inside WVU's 40-man roster this spring:

- The roster is comprised of 14 freshmen, 13 sophomores, two redshirt-sophomores, seven juniors, three seniors, and one graduate student.
- The group consists of three catchers, 12 infielders, six outfielders, 13 RHPs and six LHPs.
- WVU also has a total of two players with the ability to play multiple positions in the field, including sophomore Sam White who will see time in the field this season in the outfield, infield, and at catcher.

#### **VETERAN ADDITIONS**

West Virginia stocked up with veteran talent over the offseason, adding six players with prior Division I experience in addition to a standout junior college player and two Division II transfers

- Right-handed pitcher Luke Lyman (Morehead State) and infielder Benjamin Lumsden (UT Arlington) transfer in as sophomores. Lyman went 1-1 with a 3.76 ERA in 25 appearances for the Eagles while Lumsden led the Mavericks with 11 home runs.
- Indfielders Brodie Kresser (Des Moines Area CC) and Kyle West (Charleston) as well as LHP Tyler Switalski (Gardner-Webb) all join the Mountaineers with two years of college baseball under their belt. Kresser was a standout junior college player while West was a Division II All-American. Switalski is a local product from Waynesburg who transfers in after two solid years with the Bulldogs.
- Pitchers Derek Clark (Northwood), Hayden Cooper (SIUE) and Hambleton Oliver (Baylor) and infielder Reed Chumley (Houston Christian) are the most experienced newcomers to WVU this year and all expected to play major roles for the Mountaineers.

#### **BRING IT ON**

Once again this season, the Mountaineers will endure several stiff tests in its non-conference slate, mixed in with the always competitive Big 12 Conference.

- WVU has five opponents on its schedule that played in the 2023 NCAA Tournament. That includes Charlotte, Oklahoma, Oklahoma State, Texas Tech, and TCU.
- TCU made it to Omaha and advanced to the national semfinals
- In all, West Virginia will play 15 of its 56 games against NCAA Tournament teams, including 12 away from home.





#### MOVIN' UP THE CHARTS

Take a look at which Mountaineers are on their way toward joining the program's all-time top 10 in each different category:

> JJ Wetherholt -- .379 career batting average (#8) -- Jedd Gyrko (2008-10) is No. 1 at .404 JJ Wetherholt -- .628 slugging percentage (#5) -- Darrell Whitmore (1989-90) is No. 1 at .678 JJ Wetherholt -- .465 on-base percentage (#6) -- Darrell Whitmore is No. 1 at .481 JJ Wetherholt -- 54 stolen bases (#8) -- one behind Braden Zarbnisky for No. 7

#### SPEED KILLS

Over the last six seasons, few have been better on the basepaths than the Mountaineers, According to the numbers, WVU's aggressive baserunning has become a part of the program's DNA.

- From 2018-21, West Virginia swiped 309 bases, good for No. 1 in the Big 12 Conference in that time.
- Additionally, the squad ranked No. 14 nationally and No. 1 among "Power 5" teams in stolen bases from 2018-21. In 2022, the Mountaineers were as aggressive as ever on the basepaths, ranking No. 2 nationally in the category with ٠ 156, most in program history
- Last season, the Mountaineers finished 11th in the nation with 128 stolen bases, led by JJ Wetherholt with 36

Mountaineer Stolen Bases (2018-present)

2024 -- 53 (28 games) -- No. 35 nationally 2023 -- 128 (60 games) -- No. 11 nationally 2022 -- 156 (55 games) -- No. 2 nationally 2021 -- 77 (52 games) -- No. 32 nationally 2020 -- 39 (16 games) -- No. 8 nationally 2019 -- 98 (60 games) -- No. 25 nationally 2018 -- 95 (56 games) -- No. 17 nationally

#### WAGENER FIELD AT KENDRICK FAMILY BALLPARK AT MONONGALIA COUNTY BASEBALL COMPLEX

Wagener Field at Kendrick Family Ballpark took on Rick and Jay Wagener's namesake on Aug. 30, 2021, following a major gift donation of \$1 million to the program. Rick Wagener was a standout pitcher at WVU from 1968-71.

- The donation will help with the maintenance and upkeep at Monongalia County Ballpark, as well as assist in the team's greatest needs.
- Rick Wagener, who is a 1971 graduate and first-ever freshman to play at the varsity level for the Mountaineers, serves as the managing partner and registered principal at Wagener-Lee, LLC, a financial and investment advisor located in Columbia, Maryland. His wife, Jay, also is a WVU grad.
- Wagener spent three seasons in the New York Mets organization from 1971-73, after being selected by the club in the second round of the 1971 January Secondary Draft.
- Prior to a game against Baylor April 9, 2022, the Mountaineers honored the Wageners with a field dedication ceremony.
- The ballpark was named after Ken Kendrick, owner of the Arizona Diamondbacks and WVU alum, on March 7, 2024 after a generous gift to the program.
- The gift also allows for upgrades to the Monongalia County Baseball Complex to add an indoor pitching and hitting facility that will be accessible to the Mountaineer baseball program year-round.
- The addition to the ballpark will add an 8,200 square-foot structure next to the current clubhouse and include two regulation-size pitching lanes, a soft toss area and two full-size batting lanes. Completion of the indoor hitting and pitching facility is scheduled for February 2025.

#### HOME, SWEET HOME

The 2024 season marks West Virginia's 10th at beautiful Kendrick Family Ballpark. With the help of Mountaineer Nation, the venue has become one of the greatest atmospheres in all of college baseball.

- WVU has tallied an impressive 131-68 mark at home since the ballpark opened in 2015. What's more, the club has never had a losing home record at the park and went 18-6 at the complex in 2023.
- The squad's 100th win at the stadium came in a 17-8 triumph over Marshall on April 6, 2022.
- The Mountaineers had a streak 22 consecutive midweek, home wins from May 16, 2017, to April 27, 2022. Still, WVU has won 36 of its last 39 midweek, home games in Morgantown.
- A then-record crowd of 4,355 packed the stands to watch WVU's NCAA Regional opener vs. Fordham on May 31,
- 2019 • Kendrick Family Ballpark was named BaseballParks.com's Ballpark of the Year in 2015.

#### FIRST CLASS

WVU has brought in some of its best talent in program history over the past six seasons, resulting in top-35 signing classes from 2018-24, according to Perfect Game. Year in and year out, the Mountaineers draw the attention of the nation's top players.

#### WVU's Signing Class Rankings (2018-24)

2024 No. 29	
2023 No. 35	
2022 No. 34	
2021 No. 31	
2020 No. 35	
2019 No. 26	
2018 No. 25	

#### WVII'S RECORD IN 2024 WHEN

MAO 2 RECORD IN SOS	4 WHEN	
	Overall	Rig 12
Home	7-5	Big 12 3-3
Road	8-7	2-1
Neutral	1-0	0-0
Day Games (before 5 p.m.)	10-10	2-2
Night Games (after 5 p.m.)	6-2	1-1
vs. Top 25	2-1	2-1
Following Win	8-7	1-3
Following Loss	7-5	3-1
WVU Scores First	11-6	3-1
Opponent Scores First	5-6	2-3
WVU Scores in the 1st	9-4	2-1
Opp. Scores in the 1st	4-6	1-1
vs. Right-Handed Starter	10-8	3-2
vs. Left-Handed Starter	6-4	2-2
Hitting One Home Run	6-10	3-3
Hitting 2+ Home Runs	7-0	1-0
Not Hitting a Home Run	3-2	1-1
Shutouts	3-1	1-1
Extra Innings	0-2	0-1
Out-Hit Opponent	14-2	5-0
Equal Number of Hits	2-0	0-0
Get Out Hit by Opponent	0-10	0-4
One-Run Games	0-6	0-1
Two-Run Games	3-1	2-0
Five+ Run Games	8-3	3-2
Leading After 6	15-2	5-1
Trailing After 6	1-9	0-3
Tied After 6	0-1	0-0
Leading After 7	14-1	5-0
Trailing After 7	0-8	0-8
Tied After 7	1-1	0-0
Leading After 8	14-0	5-0
Trailing After 8 Tied After 8	0-8	0-3
Ileu Alter o	1-5	0-1
Commit 0 Errors Commit 1 Error	8-4	4-1
Commit 2+ Errors	1-4	0-2
Score 0-2 Runs Score 3-5 Runs	1-5	1-4
Score 6-9 Runs	2-5 7-1	2-0
Score 10 or More Runs	6-1	2-0
Allow 0-2 Runs	7-1	1-1
Allow 3-5 Runs	7-4	3-1
Allow 6-9 Runs	1-4	0-0
Allow 10 or More Runs	1-3	1-2
February	5-4	0-0
March	11-8	5-4
April	0-0	0-0
May	0-0	0-0
Monday	1-1	0-0
Tuesday	2-0	0-0
Wednesday	2-0	0-0
Thursday	1-0	1-0
Friday	5-3	1-3
Saturday	4-5	2-1
Sunday	1-3	1-0



<b>SERIES HISTORY VS. KANSAS</b>	
All-Time	WVU leads, 19-14
Under Coach Mazey	WVU leads, 19-14
Last Meeting	April 9, 2023
In Morgantown	WVU leads, 11-7
In Lawrence	KU leads, 6-5
Neutral Site	WVU leads, 3-1

# **RECENT MEETINGS VS. KANSAS**

4/09/23*		W, 12-3
4/08/23*		L, 7-10
4/07/23*		L, 3-5
5/01/22^		W, 10-8
4/30/22^		W, 10-7
* - Morgantown	^ - Lawrence	

# STATISTICAL COMPARISON

(2024 NCAA/Conference Rankings in parentheses)

¥		<b>\$</b>
16-12 (5-4)	Record (Conf.)	15-10 (7-5)
7-5	Home	7-4
8-7 (1-0)	Road (Neutral)	4-2 (4-4)
.571	Win-Loss Pct.	.600

	HITTING STATISTICS	
.263 (200/10)	Batting Average	.286 (108/7)
246 (171/10)	Hits	251 (156/9)
179 (161/8)	Runs	176 (165/9)
6.4 (180/10)	Runs Per Game	6.8 (153/8)
44 (197/10)	Doubles	69 (13/3)
2 (258/13)	Triples	5 (129/8)
37 (67/5)	Home Runs	31 (111/7)
.362 (221/12)	On Base Pct.	.388 (128/6)
.433 (149/9)	Slugging Pct.	.482 (74/4)
129 (135/7)	Walks	126 (149/9)
53 (35/3)	Stolen Bases	14 (268/12)
15 (50/3)	Sacrifice Bunts	3 (270/12)
11 (152/9)	Sacrifice Flies	16 (44/5)
23 (266/12)	Hit by Pitch	31 (191/7)

	PITCHING STATISTICS	
5.01 (73/8)	ERA	4.01 (23/3)
1.98 (105/11)	K-to-BB Ratio	2.53 (38/6)
10.0 (46/6)	K per 9 Inn.	9.6 (63/7)
5.05 (175/13)	BB per 9 Inn.	3.78 (48/5)
8.09 (29/3)	Hits per 9 Inn.	8.50 (43/5)
1.46 (70/8)	WHIP	1.36 (32/3)
3 (7/1)	Shutouts	n/a

	FIELDING STATISTICS	
.978 (30/3)	Fielding Pct.	.966 (185/11)
12 (249/13)	Double Plays	22 (57/3)
n/a	Triple Plays	n/a
		(As of 4/4/24)

Mountaineers.

#### SCOUTING REPORT

- Led by head coach Dan Fitzgerald in his second year, Kansas is 15-10 in 2024.
- · The Jayhawks earned a sweep over BYU last weekend to improve to 7-5 in the Big 12.
- Kansas is second in the Big 12 in ERA (3.89), third in doubles (66) and WHIP (1.35), fourth in slugging percentage (.487) and double plays turned (21) and fifth in on-base percentage (.389).
- Jake English leads the Jayhawks with a .345 batting average and eight home runs.
- Dominic Voegele leads the pitching staff with a 1.89 ERA while Reese Dutton is 6-1 and has a team-high 43 strikeouts on the season

#### **RECORD VS. 2024 OPPONENTS**

Here's how the Mountaineers have stacked up against their 2024 opponents over the years:

Name	Last Played	Record
Stetson	1998	1-2
Charlotte	2022	4-5
Canisius	2023	13-5
Western Kentucky	2018	3-0
BYU	First Meeting	n/a
Marshall	2023	54-25
Ohio State	2022	11-17
Oklahoma	2023	15-20
Akron	2015	19-14
Oklahoma State	2023	16-26
Kansas	2023	19-14
UCF	1993	0-1
Pitt	2023	115-93
Texas Tech	2023	18-19
Penn State	2023	45-72
Baylor	2023	17-14
Cincinnati	2011	18-17
Kansas State	2023	18-13
TCU	2023	11-24

#### **DI BASEBALL POSITION RANKINGS**

Multiple Mountaineers earned spots on D1Baseball's Position Rankings

> **Grant Hussey** First Base - #49 (Preseason)

JJ Wetherholt Shortstop - #1 (Preseason) Shortstop - #4 (Midseason)

Aidan Major Starting Pitcher - #102 (Preseason) Starting Pitcher - #83 (Midseason)

**Reed Chumley** Third Base - #30 (Midseason)

**David Hagaman** Relief Pitcher - #32 (Midseason)

#### MAZEY'S FINAL YEAR

Head coach Randy Mazey has announced that the 2024 season will be his 12th and final with the Mountaineers. Associate head coach Steve Sabins is set to take over as the 20th head coach in program history in 2025.

#### MULTI HOMER GAMES

After having four instances in 2023 of players hitting multiple home runs, two Mountaineers have already accomplished matched it this season. Sophomore Ben Lumsden hit two on opening day against Stetson, sophomore Logan Sauve hit two in a win at Charlotte, sophomore Sam White hit a pair at Western Kentucky, and senior Reed Chumley had two against Marshall.

#### DC'S DEBUT

After being hit in the head with a line drive in an intrasquad

### IN THE POLLS

TH LUF	IULLJ				
Date	D1	BA	PG	USA	NCBWA
Pre	NR	NR	NR	RV	RV
2/19	NR	NR	NR	NP	RV
2/26	NR	NR	NR	NR	RV
3/4	NR	NR	NR	NR	NR
3/11	NR	NR	NR	NR	NR
3/18	NR	NR	NR	NR	NR
3/25	NR	NR	NR	NR	RV
4/1	NR	NR	NR	NR	NR

D1 = D1Baseball | BA = Baseball America | PG = Perfect Game | USA = USA Today Coaches | NCBWA = National Collegiate Baseball Writers Association

#### MOUNTAINEER HONORS

Take a look at all the accolades and acknowledgements gathered by members of the WVU baseball team during the 2023 season:

Braden Barry All-Big 12 Second Team CSC Academic All-District Big 12 Scholar Baseball Athlete of the Year

David Hagaman All-Big 12 Honorable Mention NCBWA Freshman All-American

Ben Hampton All-Big 12 First Team

Grant Hussey All-Big 12 Honorable Mention

Dayne Leonard All-Big 12 Honorable Mention

Aidan Major All-Big 12 Honorable Mention

Caleb McNeely All-Big 12 Honorable Mention

Logan Sauve All-Big 12 Honorable Mention

**Blaine Traxel** All-Big 12 Second Team 2x Big 12 Pitcher of the Week Big 12 Newcomer of the Week (May 2) NCBWA Co-Pitcher of the Week (April 29)

**Tevin Tucker** All-Big 12 Honorable Mention Big 12 Player of the Week (April 24)

Landon Wallace All-Big 12 Second Team

JJ Wetherholt Big 12 Player of the Year All-Big 12 First Team CSC Academic All-District CSC Academic All-Distinct CSC Academic All-America First Team 3x Big 12 Player fo the Week Perfect Game Player of the Week (May 15) Dick Howser Trophy Finalist Golden Spikes Award Semifinalist Bobby Bragan Award Finalist Ty First Loam All American 7x First Team All-American (Perfect Game, D1Baseball, NCBWA, Baseball America, College Baseball Foundation, ABCA, Collegiate Baseball News)

#### BIG 12'S BEST

Check out where the Mountaineers rank among the best of the Big 12 Conference in each category in 2023.

Category Complete Games	Name Derek Clark	Rank - Value 1st - 1
ERA	Derek Clark	6th - 2.25
Games Started	Aidan Major	3rd - 7
Games Started	Tyler Switalski	3rd - 7
Pitching Appearances	Maxx Yehl	5th - 13
Sacrifice Bunts	Ellis Garcia	3rd - 4
Sacrifice Flies	Grant Hussey	5th - 3
Sacrifice Flies	Spencer Barnett	5th - 3
Slugging Percentage	Reed Chumley	8th646
K/BB	Derek Clark	9th - 4.00
Strikeouts	Aidan Major	3rd - 53
Strikeouts	David Hagaman	10th - 40
К/9	David Hagaman	3rd - 12.71
К/9	Aidan Major	7th - 11.36
Toughest to K	Ellis Garcia	2nd - 9.5
Victories	Gavin Van Kempen	2nd - 5
WHIP	Derek Clark	7th - 1.07

#### Bold - Big 12 Leader

#### SHORT-CHANGED

West Virginia was placed sixth in the Preseason Big 12 Poll, which was voted on by the conference's 13 head coaches. However, WVU finished above its preseason ranking for the seventh time in the last 10 complete seasons inside the league. In fact, WVU set a program record for most Big 12 wins in one season, with 15, in 2023 en route to winning the Big 12 regular season title.

Year	Preseason Big 12 Rank	Final Big 12 Rank
2013	9th	4th
2014	7th	6th
2016	6th	4th
2017	5th	4th
2019	6th	4th
2022	8th	6th
2023	6th	1st

#### IN THE DRAFT

Since its first two selections in 1965, the West Virginia University baseball team has seen 102 players taken in the MLB Draft, including 34 in the Randy Mazey era (2013-present).

- WVU had at least two players drafted in 10 of the last 11 seasons, including two in 2023.
- The squad's 2023 draftees were: RHP Carlson Reed (4th round, 104th pick, Pittsburgh) and OF Braden Barry (8th round, 244th pick, Toronto).
- In all, the Mountaineers have had 11 players taken in the first five rounds of MLB Drafts over the years. Two of them were first rounders - Alek Manoah (2019, 11th overall, Toronto) and Chris Enochs (1997, 11th overall, Oakland).

#### JJ WETHERHOLT - THE MAN FROM MARS

This preseason, Wetherholt has garnered First-Team All-America honors from Perfect Game, Baseball America, NCBWA, and D1Baseball. The Mars, Pennsylvania native was also named the Big 12 Preseason Player of the Year and earned a spot on the Golden Spikes Preseason Wach List. Additionally, he is listed as the No. 1 prospect in the upcoming 2024 MLB Draft by Baseball America, Perfect Game, and MLB.com.

#### **PILING UP THE STRIKEOUTS**

Mountaineer pitching struck out 16 batters against Marshall on March 12, the most since striking out 17 against Texas on May 7, 2022. In its series against BYU, the Mountaineers struck out 38 batters, the most in a series since striking out 40 against Oklahoma in 2021.

#### **INJURY REPORT**

The Mountaineers are expected to get key pieces back for this series agianst the Jayhawks. Big 12 Preseason Player of the Year and porjected top-10 draft pick JJ Wetherholt is positioned to make his first appearance since injuring his hamstring against Stetson on the season-opening weekend while Logan Sauve is back after missing four weeks after getting hit in the knee at Western Kentucky.

#### **PRO MOUNTAINEERS**

Fomer Mountaineer outfielder Victor Scott (2020-22) made his MLB debut with the St. Louis Cardinals on Opening Day this year. He is the 29th Mountaineer to make it to the big leagues and joins Michael Grove (Dodgers) as former WVU players on active rosters to begin the 2024 season. Former Mountaineer pitchers Alek Manaoh (Blue Jays) and John Means (Orioles) are expected to be on their respective big-league clubs soon, but will start the season on the injured list.



# THE LAST TIME...

A Mountaineer Hitter Had:	
Seven At-Bats	Caleb McNeely, at UNC Greensboro, 3/18/23
Six Hits	Vince Belnome, Cincinnati, 5/10/09
Five Hits	JJ Wetherholt, at App State, 3/14/23
Four Hits Spe	encer Barnett, vs. Oklahoma State, 3/31/24
Five Runs	Grant Buckner, Notre Dame, 5/8/10
Four Runs	JJ Wetherholt, at Baylor, 4/30/23
Three Doubles	Austin Davis, at Texas Tech, 4/24/22
Two Triples	Victor Scott II, at Jacksonville, 2/15/20
Grand Slam	Aaron Jamison, vs. Ohio State, 3/17/24
Hit For the Cycle	Caleb McNeely, at Kansas State, 3/31/23
10 RBIs	Grant Buckner, Notre Dame, 5/8/10
Nine RBIs	Vince Belnome, Cincinnati, 5/10/09
Eight RBIs	Kevin Brophy, vs. Illinois, 2/24/18
Seven RBIs	Victor Scott II, Canisius, 3/1/22
Six RBIs	JJ Wetherholt, at App State, 3/14/23
<u>10+ Total Bases</u>	Reed Chumley, vs. Marshall, 3/20/24
Four Walks	Tevin Tucker, at Baylor, 4/29/23
Three Walks	Spencer Barnett, vs. BYU, 3/7/24
Four Strikeouts	Grant Hussey, vs. Texas Tech, 5/12/23
Stole Home	Aaron Jamison, vs. Akron, 3/26/24
Five Stolen Bases	Babe Barna, at St. Vincent, 5/22/37
Four Stolen Bases	Victor Scott II, Oklahoma State, 4/16/22
Three Stolen Bases	Skylar King, at Charlotte, 2/25/24
Three Home Runs	Kevin Brophy, vs. Illinois, 2/24/18
Two Home Runs	Reed Chumley, vs. Marshall, 3/20/24
Inside-The-Park Home Run	Nathan Blasick, Oklahoma, 5/7/21
Walk-Off Home Run	Mikey Kluska, Central Michigan, 3/13/21
Walk-Off Hit	JJ Wetherholt, vs. Xavier, 3/24/23
Pinch-Hit Home Run	Nick Barone, at Baylor, 4/30/23
HR in Both Games of DH	Grant Hussey, at UNC Greensboro, 3/18/23

#### A Mountaineer Pitcher Had:

A WVU Team:	
Scored 30+ Runs	30, New Jersey Tech, 3/8/09
Scored 25+ Runs	28, at UNC Greensboro, 3/18/23
Scored 20+ Runs	28, at UNC Greensboro, 3/18/23
Had 30+ Hits	32, New Jersey Tech, 3/8/09
Had 25+ Hits	29, at Coastal Carolina, 2/25/17
Had 20+ Hits	23, at UNC Greensboro, 3/18/23
Had 10+ Doubles	14, Coppin State, 4/21/98
Had 5+ Doubles	6, at Oklahoma State, 4/16/23
Had 3+ Triples	3, at Nicholls, 3/2/17
Had Seven Home Runs	Duquesne, 5/7/97
Had Six Home Runs	vs. Bryant, 2/28/21
Had Five Home Runs	at No. 17 Oklahoma, 3/23/24
Had 10+ Walks	10, at Baylor, 4/29/23
Stole 10+ Bases	10, vs. Pitt, 4/20/22
Stole 5+ Bases	7, vs. Akron, 3/26/24
Had Two or Fewer Hits	0, at No. 17 Oklahoma, 3/22/24
Was No-Hit (7 innings)	at Marietta, L 1-3, 3/20/82
Was No-Hit (9 innings)	at No. 17 Oklahoma, 3/22/24
Struck Out 15+ Batters	17, vs. Ohio State, 3/15/24
Walked 10+ Batters	12, at No. 17 Oklahoma, 3/22/24
Had a Shut Out	vs. Marshall, 3/20/24
Was Shut Out – Overall Was Shut Out – At Home	<u>at No. 17 Oklahoma, L 0-13, 3/22/24</u> Texas, L 0-11, 5/7/22
Was Shut Out – On the Road	at No. 17 Oklahoma, 3/22/24
Was Shut Out – On the Road Had 50+ At-Bats	at No. 17 Oklahoma, 3/22/24 55, at UNC Greensboro, 3/18/23
Was Shut Out – On the Road Had 50+ At-Bats Had 20+ RBIs	at No. 17 Oklahoma, 3/22/24 55, at UNC Greensboro, 3/18/23 21, 55, at UNC Greensboro, 3/18/23
Was Shut Out – On the Road Had 50+ At-Bats	at No. 17 Oklahoma, 3/22/24 55, at UNC Greensboro, 3/18/23

The Mountaineers:	
Beat a Top-5 Team	vs. #3 Oklahoma State, 5-2, 4/16/22
Beat a Top-10 Team	at #8 Texas Tech, 15-4, 4/24/22
Beat a Top-10 Team on the Road	at #8 Texas Tech, 15-4, 4/24/22
Beat a Top-25 Team	at #17 Oklahoma, 8-3, 3/23/24
Won Home Series vs. Top-10 Team	#3 TCU, 2-1, 4/14-16/17
Won Series at Top-10 Team	at #10 TCU, 2-1, 4/1-3/22
Won Home Series vs. Top-25 Team	#11 Texas Tech, 2-1, 4/12-14/19
Won Series at Top-25 Team	at #17 Oklahoma, 2-1, 3/22-23/24
Swept a Big 12 Opponent	at Baylor, 4/28-30/23
Swept by a Big 12 Opponent	at Texas, 5/18-20/23

# **4 RANDY MAZEY** HEAD COACH



#### Personal Hometown Johnstown, Pa. Alma Mater Clemson, 1988 (B.S.) Clemson, 1993 (M.S.) wife, Amanda; Family son, Weston; daughter, Sierra **Playing Experience** 1985-88 Clemson (NCAA) 1988 Burlington (Rookie) 1989 Miami (Class A) **Playing Honors** 1986 All-ACC First Team 1987 All-ACC First Team All-ACC Academic Team 1988 All-ACC Second Team All-ACC Academic Team Postseason Experience at Clemson 1990-93 NCAA Regional 1991 College World Series at Charleston Southern 1996 NCAA Regional at Tennessee NCAA Regional 2001 2001 NCAA Super Regional 2001 College World Series at East Carolina 2003-05 NCAA Regional 2004 NCAA Super Regional at TCU 2007-12 NCAA Regional 2009-10, '12 NCAA Super Regional College World Series 2010 at West Virginia 2017 NCAA Regional 2019 NCAA Regional

NCAA Regional

2023

Year	hing Record • <b>School</b>	Pos.	W-L	NCAA
1990	Clemson	AC	43-23	Regiona
1991	Clemson	AC	60-10	CW
1992	Clemson	AC	50-14	Regiona
1993	Clemson	AC	45-20	Regiona
1994	Char. Southern	HC	19-34	J
1995	Char. Southern	HC	17-36	
1996	Char. Southern	HC	30-24-1	Regiona
1997	Georgia	AC	28-27	2
1998	East Carolina	AC	30-29	
1999	Tennessee	AC	28-28	
2000	Tennessee	AC	40-23	
2001	Tennessee	AC	48-20	CW
2002	Tennessee	AC	27-28	
2003	East Carolina	HC	34-27-1	Regiona
2004	East Carolina	HC	51-13	S. Regiona
2005	East Carolina	HC	36-26	Regiona
2007	TCU	AC	48-14	Regiona
2008	TCU	AC	44-1	Regiona
2009	TCU	AC	40-18	S. Regiona
2010	TCU	AC	54-14	CW
2011	TCU	AC	43-19	Regiona
2012	TCU	AC	40-22	S. Regiona
2013	West Virginia	HC	33-26	
2014	West Virginia	HC	28-26	
2015	West Virginia	HC	27-27	
2016	West Virginia	HC	36-22	
2017	West Virginia	HC	36-26	Regiona
2018	West Virginia	HC	29-27	
2019	West Virginia	HC	38-22	Regiona
2020	West Virginia	HC	11-5	COVID-1
2021	West Virginia	HC	25-27	
2022	West Virginia	HC	33-22	
2023	West Virginia	HC	40-20	Regiona
2024	West Virginia	HC	16-12	
Total	Years – Coachi	ng		34t
	Years – Head (			18t
NCA	A Tournaments			1
Colle	ge World Series	5		
Recor	rd at WVU		352-	262 (.573
	Coaching Reco	1		22-2 (.560

Mountaineers

# **2024 RESULTS SUMMARY**





#### The Automated Scorebook Game Results for West Virginia (as of Mar 31, 2024) (All games)



Date	Opponent		Score	Inns	Overall	Big 12	Pitcher of record	Attend	Time
Feb 16, 2024	at Stetson	w	6-4	9	1-0-0	0-0-0	Oliver, H. (W 1-0)	1377	2:15
Feb 17, 2024	at Stetson	L	5-7	(11)	1-1-0	0-0-0	Van Kempen (L 0-1)	705	3:00
Feb 19, 2024	at Stetson-1	L	4-5	9	1-2-0	0-0-0	Oliver, H. (L 1-1)	767	2:00
Feb 19, 2024	at Stetson-2	W	7-5	9	2-2-0	0-0-0	Van Kempen (W 1-1)	884	3:00
Feb 23, 2024	at Charlotte	W	12-8	9	3-2-0	0-0-0	Major, A. (W 1-0)	910	3:21
Feb 24, 2024	at Charlotte-1	W	8-1	7	4-2-0	0-0-0	Switalski, T (W 1-0)	-	2:27
Feb 24, 2024	at Charlotte-2	L	2-3	7	4-3-0	0-0-0	Cooper, H. (L 0-1)	1194	2:05
Feb 25, 2024	at Charlotte	L	5-6	9	4-4-0	0-0-0	Hagaman, D. (L 0-1)	1142	2:48
Feb 28, 2024	CANISIUS	W	10-3	9	5-4-0	0-0-0	Van Kempen (W 2-1)	1509	2:40
Mar 1, 2024	at WKU	W	4-0	9	6-4-0	0-0-0	Major, A. (W 2-0)	217	2:20
Mar 02, 2024	at WKU-1	W	8-3	9	7-4-0	0-0-0	Oliver, H. (W 2-1)	423	2:55
Mar 02, 2024	at WKU-2	L	6-7	9	7-5-0	0-0-0	Cooper, H. (L 0-2)	479	2:54
Mar 03, 2024	at WKU	L	3-4	9	7-6-0	0-0-0	Estridge, C. (L 0-1)	356	2:33
* Mar 07, 2024	BYU	W	10-4	9	8-6-0	1-0-0	Major, A. (W 3-0)	1767	2:40
* Mar 08, 2024	BYU-1	L	1-4	9	8-7-0	1-1-0	Hagaman, D. (L 0-2)	2111	2:52
* Mar 08, 2024	BYU-2	W	2-0	9	9-7-0	2-1-0	Clark, D. (W 1-0)	2111	2:40
Mar 12, 2024	vs Marshall	W	11-2	9	10-7-0	2-1-0	Porco, R. (W 1-0)	5084	2:57
Mar 15, 2024	OHIO STATE	W	5-2	9	11-7-0	2-1-0	Van Kempen (W 3-1)	2641	2:38
Mar 16, 2024	OHIO STATE	L	4-7	9	11-8-0	2-1-0	Porco, R. (L 1-1)	2789	3:04
Mar 17, 2024	OHIO STATE	L	11-26	9	11-9-0	2-1-0	Switalski, T (L 1-1)	2879	3:55
Mar 20, 2024	MARSHALL	W	15-0	9	12-9-0	2-1-0	Van Kempen (W 4-1)	1951	2:40
* Mar 22, 2024	at #17 Oklahoma	L	0-13	9	12-10-0	2-2-0	Major, A. (L 1-2)	2107	2:55
* Mar 23, 2024	at #17 Oklahoma-1	W	9-5	9	13-10-0	3-2-0	Clark, D. (W 2-0)	-	2:44
* Mar 23, 2024	at #17 Oklahoma-2	W	8-3	9	14-10-0	4-2-0	Hagaman, D. (W 1-2)	1791	2:41
Mar 26, 2024	AKRON	W	6-2	9	15-10-0	4-2-0	Van Kempen (W 5-1)	1718	3:54
* Mar 29, 2024	OKLAHOMA STATE	L	1-2	9	15-11-0	4-3-0	Major, A. (L 3-2)	3088	2:45
* Mar 30, 2024	OKLAHOMA STATE	L	1-10	(11)	15-12-0	4-4-0	Hagaman, D. (L 1-3)	2778	3:20
* Mar 31, 2024	OKLAHOMA STATE	W	15-10	9	16-12-0	5-4-0	Yehl, M. (W 1-0)	2547	3:57

() extra inning game



# 2024 TEAM BATTING GAME-BY-GAME

Date	Opponent	ab	r	h	rbi	2b	3b	hr	tb	bb	ibb	sb	СS	hbp :	sac	sf	gdp	k	ро	а	е	lob	avg
Feb 16	at Stetson	37	6	11	5	1	0	2	18	3	1	3	0	0	0	0	1	7	27	4	0	7	.297
Feb 17	at Stetson	40	5	8	4	3	0	1	14	5	0	1	0	0	0	1	1	2	31	12	0	8	.247
Feb 19	at Stetson	34	4	7	2	2	0	1	12	2	0	3	0	1	0	0	1	4	26	10	1	6	.234
Feb 19	at Stetson	30	7	10	7	0	0	1	13	7	0	1	0	1	3	2	1	6	27	11	0	9	.255
Feb 23	at Charlotte	41	12	14	12	4	0	2	24	4	0	2	0	1	0	0	0	15	27	7	1	7	.275
Feb 24	at Charlotte	27	8	7	8	3	0	3	19	8	0	0	0	0	0	0	0	8	21	7	1	6	.273
Feb 24	at Charlotte	25	2	6	2	1	0	1	10	3	0	2	0	1	1	0	0	9	18	7	0	7	.269
Feb 25	at Charlotte	33	5	8	5	0	0	0	8	1	0	5	0	0	2	0	0	11	24	10	0	4	.266
Feb 28	CANISIUS	32	10	8	8	1	1	0	11	9	0	1	0	2	2	0	1	2	27	7	1	11	.264
Mar 1	at WKU	34	4	8	3	3	0	2	17	5	0	2	0	0	0	0	1	11	27	9	2	8	.261
Mar 02	at WKU	35	8	9	8	2	0	1	14	5	0	2	1	1	1	0	1	8	27	10	1	7	.261
Mar 02	at WKU	30	6	6	6	0	0	1	9	8	0	7	0	2	2	1	1	10	24	9	3	10	.256
Mar03	at WKU	34	3	9	3	0	0	1	12	4	0	1	1	0	0	0	1	9	24	10	1	8	.257
*Mar 07	BYU	36	10	13	7	1	0	1	17	8	0	4	1	1	0	0	1	7	27	5	0	11	.265
*Mar 08	BYU	32	1	6	1	2	0	1	11	3	0	0	1	0	0	0	0	10	27	5	2	7	.260
*Mar 08	BYU	26	2	8	2	0	0	0	8	6	1	1	1	0	2	1	0	6	27	9	0	9	.262
Mar 12	vs Marshall	36	11	13	11	4	0	2	23	5	0	2	0	0	0	1	0	10	27	6	0	7	.269
Mar 15	OHIO STATE	31	5	7	5	2	0	1	12	2	0	1	0	0	0	0	0	13	27	7	1	4	.266
Mar 16	OHIO STATE	34	4	10	3	1	0	1	14	3	0	2	1	2	0	0	2	3	27	13	2	8	.268
Mar 17	OHIO STATE	34	11	8	11	2	0	1	13	9	0	0	0	3	0	1	0	8	27	15	1	9	.266
Mar 20	MARSHALL	35	15	12	14	3	0	5	30	6	0	0	2	2	0	0	0	8	27	7	1	4	.270
*Mar 22	at Oklahoma	27	0	0	0	0	0	0	0	3	0	0	1	0	0	0	0	15	24	13	2	3	.260
*Mar 23	at Oklahoma	38	9	14	8	2	0	1	19	3	0	2	2	0	0	1	0	13	27	13	1	6	.265
*Mar 23	at Oklahoma	33	8	7	8	0	0	5	22	4	0	0	1	0	0	0	0	12	27	6	0	2	.263
Mar 26	AKRON	35	6	13	5	2	1	0	17	4	0	7	0	3	0	2	0	5	27	8	0	14	.268
*Mar 29	OKLAHOMA STATE	32	1	4	1	1	0	1	8	0	0	0	0	1	0	0	0	14	27	7	0	5	.262
*Mar 30	OKLAHOMA STATE	35	1	4	1	0	0	1	7	2	0	0	1	0	0	1	0	9	33	18	1	4	.257
*Mar 31	OKLAHOMA STATE	39	15	16	15	4	0	1	23	7	0	4	0	2	2	0	0	7	27	5	0	11	.263
Totals		935	179	246	165	44	2	37	405	129	2	53	13	23	15	11	12	242	738	250	22	202	.263

Mountaineers. 



# 2024 TEAM PITCHING GAME-BY-GAME

Date	Opponent	ip	h	r	er	bb	SO	2b	3b	hr	wp	bk	hbp	dp	ibb	score	W -	SV	era
Feb 16	at Stetson	9.0	4	4	4	4	11	2	0	2	0	0	0	0	0	6-4	1-0	0	4.00
Feb 17	at Stetson	10.1	9	7	7	4	6	1	0	1	1	0	4	1	0	5-7	1-1	0	5.12
Feb 19	at Stetson	8.2	11	5	5	4	3	7	0	0	1	0	0	0	0	4-5	1-2	0	5.14
Feb 19	at Stetson	9.0	5	5	5	5	8	0	0	1	1	0	2	0	0	7-5	2-2	0	5.11
Feb 23	at Charlotte	9.0	11	8	6	4	15	2	0	2	2	1	2	0	0	12-8	3-2	0	5.28
Feb 24	at Charlotte	7.0	7	1	1	4	8	0	0	1	1	0	2	0	0	8-1	4-2	0	4.75
Feb 24	at Charlotte	6.0	7	3	3	4	5	1	0	1	0	1	0	1	0	2-3	4-3	0	4.73
Feb 25	at Charlotte	8.0	7	6	6	5	5	1	1	0	1	0	2	1	0	5-6	4-4	0	4.97
Feb 28	CANISIUS	9.0	4	3	3	9	11	0	0	1	3	0	3	0	0	10-3	5-4	0	4.74
Mar 1	at WKU	9.0	3	0	0	2	7	0	0	0	1	0	1	1	0	4-0	6-4	0	4.24
Mar 02	at WKU	9.0	5	3	2	7	8	2	0	0	0	0	1	0	0	8-3	7-4	0	4.02
Mar 02	at WKU	8.0	8	7	5	5	5	1	0	1	1	0	0	0	0	6-7	7-5	0	4.15
Mar03	at WKU	8.0	7	4	4	4	9	0	0	1	0	0	2	0	0	3-4	7-6	0	4.17
*Mar 07	BYU	9.0	10	4	4	1	9	1	1	3	0	0	1	1	0	10-4	8-6	0	4.16
*Mar 08	BYU	9.0	8	4	3	5	15	1	0	0	2	0	2	1	1	1-4	8-7	0	4.08
*Mar 08	BYU	9.0	4	0	0	5	14	0	0	0	0	0	1	0	0	2-0	9-7	1	3.81
Mar 12	vs Marshall	9.0	4	2	2	3	16	3	0	0	0	0	1	1	0	11-2	10-7	1	3.70
Mar 15	OHIO STATE	9.0	7	2	1	5	17	1	0	0	1	0	0	0	0	5-2	11-7	2	3.54
Mar 16	OHIO STATE	9.0	14	7	6	3	5	2	0	1	0	0	1	0	0	4-7	11-8	2	3.68
Mar 17	OHIO STATE	9.0	17	26	26	12	7	1	0	2	1	0	7	1	0	11-26	11-9	2	4.84
Mar 20	MARSHALL	9.0	6	0	0	2	13	0	0	0	2	0	0	0	0	15-0	12-9	2	4.60
*Mar 22	at Oklahoma	8.0	10	13	13	12	8	4	0	0	2	0	0	1	0	0-13	12-10	2	5.02
*Mar 23	at Oklahoma	9.0	10	5	4	4	7	1	0	0	0	0	1	1	0	9-5	13-10	2	4.97
*Mar 23	at Oklahoma	9.0	6	3	3	2	14	0	0	0	2	0	1	0	0	8-3	14-10	2	4.89
Mar 26	AKRON	9.0	4	2	2	5	10	0	1	1	0	0	1	0	0	6-2	15-10	3	4.77
*Mar 29	OKLAHOMA STATE	9.0	8	2	2	1	14	3	0	1	0	0	0	1	0	1-2	15-11	3	4.66
*Mar 30	OKLAHOMA STATE	11.0	11	10	10	8	10	2	0	2	2	0	0	1	3	1-10	15-12	3	4.82
*Mar 31	OKLAHOMA STATE	9.0	14	10	10	9	13	2	0	3	4	0	1	0	0	15-10	16-12	4	5.01
Totals		246.0	221	146	137	138	273	38	3	24	28	2	36	12	4	179-146	16-12	4	5.01





#### The Automated Scorebook Overall Statistics for West Virginia (as of Mar 31, 2024) (All games Sorted by Batting avg)



Record: 16-12 Home: 7-5 Away: 8-7 Neutral: 1-0 Big 12: 5-4

1																							
Player	avg	gp-gs	ab	r	h	2b	<u>3b</u>	hr	rbi	tb	slg%	bb	hp	SO	gdp	ob%	sf	sh	sb-att	po	а	e	fld%
13 Chumley, Reed	.316	24-22	79	20	25	6	1	6	18	51	.646	12	0	26	0	.407	0	0	1-2	25	40	1	.985
11 White, Sam	.314	28-28	102	21	32	4	0	4	17	48	.471	13	4	20	3	.408	1	3	3-5	159	21	1	.994
33 Sauve, Logan	.310	13-12	42	15	13	3	0	3	9	25	.595	10	2	4	1	.463	0	0	2-2	77	5	0	1.000
18 Barnett, Spencer	.298	24-18	57	15	17	3	0	2	16	26	.456	12	0	21	0	.403	3	1	4-4	18	43	2	.968
9 Hussey, Grant	.276	25-22	76	14	21	5	0	6	16	44	.579	9	4	25	0	.370	3	1	4-4	136	9	0	1.000
23 Garcia, Ellis	.263	26-26	95	11	25	4	0	1	14	32	.337	7	1	10	1	.314	2	4	7-8	22	42	1	.985
39 West, Kyle	.261	27-25	92	16	24	5	0	4	18	41	.446	13	2	28	0	.364	0	0	5-5	75	3	3	.963
37 Lumsden, Benjamin	.253	28-28	99	17	25	6	0	4	16	43	.434	17	0	27	1	.359	1	2	2-2	45	3	1	.980
12 Kresser, Brodie	.244	15-11	45	6	11	2	0	1	7	16	.356	5	3	9	0	.358	0	0	1-1	23	20	2	.956
6 King, Skylar	.235	27-22	81	15	19	1	0	2	11	26	.321	11	2	15	2	.337	1	1	8-11	52	1	2	.964
41 Perazza, Michael	.229	17-11	48	3	11	3	0	1	7	17	.354	2	1	12	1	.275	0	0	0-2	12	1	0	1.000
27 Wetherholt, JJ	.308	4-4	13	5	4	1	0	0	0	5	.385	3	0	2	2	.438	0	0	3-3	2	5	0	1.000
4 Jamison, Aaron	.270	17-9	37	10	10	1	1	3	13	22	.595	4	1	16	0	.357	0	2	4-5	15	0	0	1.000
25 Cox, Tyler	.250	14-4	16	2	4	0	0	0	1	4	.250	4	1	5	0	.429	0	0	2-4	11	0	0	1.000
30 Szepek, Luke	.143	10-3	14	2	2	0	0	0	0	2	.143	1	1	2	0	.250	0	1	0-0	51	3	0	1.000
26 Barone, Nick	.087	15-5	23	2	2	0	0	0	2	2	.087	5	0	11	1	.250	0	0	0-1	0	0	0	.000
5 Guzman, Armani	.063	17-2	16	5	1	0	0	0	0	1	.063	1	1	9	0	.167	0	0	7-7	9	5	0	1.000
Totals	.263	28	935	179	246	44	2	37	165	405	.433	129	23	242	12	.362	11	15	53-66	738	250	22	.978
Opponents	.242	28	915	146	221	38	3	24	133	337	.368	138	36	273	8	.361	5	12	33-44	732	239	31	.969

LOB - Team (202), Opp (222). DPs turned - Team (12), Opp (14). IBB - Team (2), Wetherholt 1, West, K. 1, Opp (4). Picked off - Wetherholt 1, Guzman, A. 1, West, K. 1.

Player	era	w-I	app gs	cg	sho	sv	ip	h	r	er	bb	so	2b	3b	hr	b/avg	wp	hp	bk s	fa s	sha
2 Clark, Derek	2.25	2-0	4 4	1	0/1	0	28.0	24	9	7	6	24	3	0	0	.233	0	3	0	0	0
24 Major, Aidan	3.64	3-2	77	0	0/1	0	42.0	33	18	17	16	53	8	1	6	.216	3	2	0	0	1
16 Hagaman, David	6.04	1-3	10 1	0	0/1	1	28.1	24	20	19	15	40	3	1	2	.229	4	4	0	1	3
	2 00	0.0	<b>C</b> 0	0	0/1	ما	0.0	4	h	2	c	دا	0	0	0	1 4 0	0	2	0	^	-
17 Fredericks, Joseph	2.00	0-0	6 0	0	0/1	0	9.0	4	2	-	6	6	0	0	0	.148	0	-	0	0	1
42 Beam, Tommy	3.00	0-0	60	0	0/0	0	6.0	8	4	2	3	/	2	0	0	.308	0	2	0	1	0
15 Yehl, Maxx	3.38	1-0	13 0	0	0/1	0	16.0	13	7	6	14	21	3	0	1	.228	4	3	0	0	2
40 Estridge, Carson	3.54	0-1	83	0	0/1	1	20.1	15	8	8	8	24	1	1	2	.205	2	3	0	0	2
46 Oliver, Hambleton	3.98	2-1	90	0	0/1	2	20.1	16	9	9	11	21	2	0	3	.213	0	3	0	0	0
35 Van Kempen, Gavin	5.29	5-1	93	0	0/2	0	17.0	13	10	10	12	22	0	0	4	.210	3	3	0	0	0
43 Porco, Robby	5.40	1-1	4 0	0	0/1	0	3.1	3	2	2	6	3	1	0	1	.273	1	0	0	0	1
36 Amos, Bryce	6.00	0-0	30	0	0/0	0	3.0	3	2	2	2	3	0	0	0	.273	2	3	0	0	0
38 Switalski, Tyler	6.46	1-1	77	0	0/0	0	23.2	23	18	17	18	23	5	0	2	.261	4	5	0	1	1
10 Meyer, Chase	6.75	0-0	50	0	0/1	0	5.1	3	4	4	5	9	0	0	0	.167	1	0	0	0	0
54 Cooper, Hayden	7.71	0-2	73	0	0/1	0	18.2	29	17	16	6	8	8	0	2	.358	4	0	1	2	1
21 Fehrman, Cole	21.00	0-0	4 0	0	0/0	0	3.0	6	7	7	5	6	2	0	0	.400	0	1	0	0	0
20 Lyman, Luke	27.00	0-0	1 0	0	0/0	0	1.0	1	3	3	1	1	0	0	1	.250	0	1	1	0	0
52 Smith, Aidan	54.00	0-0	20	0	0/0	0	1.0	3	6	6	4	2	0	0	0	.500	0	1	0	0	0
Totals	5.01	16-12	28 28	1	3/3	4	246.0	221	146	137	138	273	38	3	24	.242	28	36	2	5	12
Opponents	5.64	12-16	28 28	0	1/1	6	244.0	246	179	153	129	242	44	2	37	.263	22	23	2	11	15

PB - Team (8), White, S. 7, Szepek, L. 1, Opp (4). Pickoffs - Team (8), Clark, D. 3, Van Kempen 1, Cooper, H. 1, Oliver, H. 1, White, S. 1, Major, A. 1, Opp (3). SBA/ATT - White, S. (18-21), Sauve, L. (13-16), Switalski, T (6-8), Yehl, M. (4-5), Estridge, C. (4-5), Van Kempen (2-4), Oliver, H. (3-4), Major, A. (2-3), Szepek, L. (2-3), Fehrman, C. (3-3), Clark, D. (2-3), Cooper, H. (2-2), Meyer, C. (1-2), Smith, A. (1-1), Fredericks (0-1), Amos, B. (1-1), Hagaman, D. (1-1), Porco, R. (1-1).

Mountaineers.

# 2024 HITTING & PITCHING STATISTICS (BIG 12)



**The Automated Scorebook** Conference statistics for West Virginia (as of Mar 31, 2024) (Big 12 games only Sorted by Batting avg)



Record: 5-4 Home: 3-3 Away: 2-1 Big 12: 5-4

1			I																	1		
Player	avg	gp-gs	ab	r	h	2b	3b	hr	rbi	tb	slg%	bb	hp	SO 9	gdp	ob%	sf	sh	sb-att	ро	а	e fld%
18 Barnett, Spencer	.375	9-7	24	7	9	2	0	2	10	17	.708	4	0	10	0	.448	1	0	2-2	7	17	0 1.000
11 White, Sam	.324	9-9	34	6	11	1	0	0	3	12	.353	5	0	10	0	.410	0	0	2-2	83	11	1 .989
6 King, Skylar	.273	9-6	22	3	6	0	0	0	1	6	.273	2	0	2	0	.320	1	0	1-3	9	0	0 1.000
41 Perazza, Michael	.269	8-7	26	1	7	1	0	1	3	11	.423	1	0	6	0	.296	0	0	0-1	9	1	0 1.000
9 Hussey, Grant	.250	8-6	24	4	6	0	0	2	5	12	.500	0	2	7	0	.296	1	0	1-1	50	1	0 1.000
13 Chumley, Reed	.227	6-6	22	4	5	1	0	2	4	12	.545	4	0	7	0	.346	0	0	0-1	9	16	0 1.000
12 Kresser, Brodie	.227	7-6	22	3	5	1	0	0	2	6	.273	2	2	6	0	.346	0	0	1-1	13	9	1 .957
4 Jamison, Aaron	.222	8-5	18	4	4	1	0	1	5	8	.444	2	0	8	0	.300	0	2	0-1	8	0	0 1.000
39 West, Kyle	.200	9-9	35	6	7	3	0	1	7	13	.371	4	0	14	0	.282	0	0	2-2	15	1	0 1.000
23 Garcia, Ellis	.182	7-7	22	3	4	0	0	1	2	7	.318	2	0	2	0	.250	0	1	1-1	4	3	0 1.000
37 Lumsden, Benjamin	.176	9-9	34	5	6	0	0	1	1	9	.265	5	0	12	1	.282	0	0	0-0	19	2	1 .955
25 Cox, Tyler	.500	2-2	4	1	2	0	0	0	0	2	.500	2	0	1	0	.667	0	0	1-3	2	0	0 1.000
30 Szepek, Luke	.000	4-1	4	0	0	0	0	0	0	0	.000	0	0	2	0	.000	0	1	0-0	17	0	0 1.000
26 Barone, Nick	.000	4-1	4	0	0	0	0	0	0	0	.000	3	0	4	0	.429	0	0	0-1	0	0	0 .000
5 Guzman, Armani	.000	3-0	2	0	0	0	0	0	0	0	.000	0	0	2	0	.000	0	0	0-0	0	1	0 1.000
33 Sauve, Logan	.000	1-0	1	0	0	0	0	0	0	0	.000	0	0	0	0	.000	0	0	0-0	0	0	0 .000
Totals	.242	9	298	47	72	10	0	11	43	115	.386	36	4	93	1	.328	3	4	11-19	246	81	6 .982
Opponents	.259	9	313	51	81	14	1	9	43	124	.396	47	7	104	3	.367	1	4	5-8	240	70	8 .975

LOB - Team (58), Opp (75). DPs turned - Team (6), Opp (1). IBB - Team (1), West, K. 1, Opp (4).

#### (Big 12 games only Sorted by Earned run avg)

Player	era	w-I	app gs	c	sho	sv	ip	h	r	er	bb	so	2b	Зb	hr	b/avg	wp	hn	hk s	fa e	sha
2 Clark, Derek	1.96	2-0	3 3			0	23.0	17	6	5	5	20	2	0	0	.210	0	2	0	0	0
24 Major, Aidan	5.50	1-2	3 3	(	0/0	0	18.0	16	11	11	8	23	5	1	4	.239	0	1	0	0	1
16 Hagaman, David	7.43	1-2	3 1	(	0/0	0	13.1	11	12	11	10	22	2	0	2	.229	4	1	0	1	2
36 Amos, Bryce	0.00	0-0	1 0	(	0/0	0	1.0	2	0	0	0	1	0	0	0	.500	0	0	0	0	0
10 Meyer, Chase	0.00	0-0	1 0	(	0/0	0	1.0	0	0	0	0	2	0	0	0	.000	0	0	0	0	0
43 Porco, Robby	0.00	0-0	2 0	(	0/1	0	0.2	0	0	0	3	0	0	0	0	.000	1	0	0	0	1
40 Estridge, Carson	1.80	0-0	2 0	(	0/0	1	5.0	3	1	1	2	9	0	0	0	.167	1	1	0	0	0
42 Beam, Tommy	2.45	0-0	3 0	(	0/0	0	3.2	5	1	1	3	4	0	0	0	.294	0	1	0	0	0
46 Oliver, Hambleton	6.00	0-0	2 0	(	0/1	1	3.0	7	2	2	3	5	1	0	1	.438	0	0	0	0	0
15 Yehl, Maxx	6.75	1-0	2 0	(	0/0	0	2.2	5	2	2	2	5	0	0	0	.385	2	0	0	0	0
38 Switalski, Tyler	7.94	0-0	22	(	0/0	0	5.2	5	5	5	3	8	1	0	1	.250	2	1	0	0	0
35 Van Kempen, Gavin	11.57	0-0	2 0	(	0/1	0	2.1	3	3	3	4	4	0	0	1	.300	0	0	0	0	0
54 Cooper, Hayden	18.00	0-0	1 0	(	0/0	0	2.0	6	4	4	0	0	2	0	0	.500	2	0	0	0	0
21 Fehrman, Cole	54.00	0-0	1 0	(	0/0	0	0.2	1	4	4	4	1	1	0	0	.333	0	0	0	0	0
Totals	5.38	5-4	9 9	:	1/1	2	82.0	81	51	49	47	104	14	1	9	.259	12	7	0	1	4
Opponents	4.50	4-5	9 9	(	1/1	2	80.0	72	47	40	36	93	10	0	11	.242	8	4	1	3	4

PB - Team (2), White, S. 2, Opp (1). Pickoffs - Team (3), Clark, D. 3. SBA/ATT - White, S. (5-7), Switalski, T (1-2), Clark, D. (1-2), Hagaman, D. (1-1), Cooper, H. (1-1), Estridge, C. (0-1), Major, A. (1-1).

@WVUBaseball



No.	Player	Gm#	Date	Opponent	Pitcher	On Base	Inn	Outs	Count	Score	Final
1	Ben Lumsden (1)	1	Feb. 16	Stetson	McAtee	0	2	1	2-2	2-0	6-4
2	Ben Lumsden (2)	1	Feb. 16	Stetson	DeFabbia	1	8	2	2-2	6-4	6-4
3	Brodie Kresser (1)	2	Feb. 17	Stetson	Van Dyke	1	8	2	1-0	5-5	5-7
4	Grant Hussey (1)>	3	Feb. 19	Stetson	Paret	0	5	0	1-1	1-3	4-5
5	Logan Sauve (1)>	4	Feb. 19	Stetson	Heyl	0	3	0	0-0	3-2	7-5
6	Skylar King (1)	5	Feb. 23	Charlotte	Okerholm	2	7	2	0-1	11-2	12-8
7	Grant Hussey (2)>	5	Feb. 23	Charlotte	DeCardenas	0	9	0	3-2	12-8	12-8
8	Logan Sauve (2)	6	Feb. 24	Charlotte	Reynolds	0	1	1	0-0	1-0	8-1
9	Grant Hussey (3)>	6	Feb. 24	Charlotte	Reynolds	0	2	0	0-1	2-0	8-1
10	Logan Sauve (3)	6	Feb. 24	Charlotte	Spolyar	0	4	2	2-2	5-0	8-1
11	Sam White (1)	7	Feb. 24	Charlotte	Hansen	1	1	1	1-2	2-0	2-3
12	Sam White (2)>	10	March 1	WKU	Bennett	0	4	0	0-1	1-0	4-0
13	Sam White (3)	10	March 1	WKU	Bennett	1	5	1	1-1	3-0	4-0
14	Grant Hussey (4)	11	March 2	WKU	Bimbi	0	2	2	0-1	1-1	8-3
15	Ben Lumsden (3)>	12	March 2	WKU	Marmo	0	9	0	1-2	6-7	6-7
16	Kyle West (1)>	13	March 3	WKU	Hall	0	2	0	0-0	1-0	3-4
17	Ellis Garcia (1)>	14	March 7	BYU	Gubler	0	7	0	2-0	7-1	10-4
18	Spencer Barnett (1)>	15	March 8	BYU	Robison	0	6	0	0-0	1-2	1-4
19	Reed Chumley (1)	17	March 12	Marshall	Heiner	2	3	2	1-2	6-2	11-2
20	Kyle West (2)	17	March 12	Marshall	Leon	0	8	2	0-1	11-2	11-2
21	Skylar King (2)	18	March 15	Ohio State	Wynk	2	7	1	1-1	5-2	5-2
22	Reed Chumley (2)	19	March 16	Ohio State	Purcell	1	4	2	1-0	3-3	4-7
23	Aaron Jamison (1)	20	March 17	Ohio State	Jones	3	9	2	1-1	11-26	11-26
24	Kyle West (3)	21	March 20	Marshall	Heiner	2	1	2	0-0	4-0	15-0
25	Reed Chumley (3)	21	March 20	Marshall	Heiner	0	1	2	0-1	5-0	15-0
26	Aaron Jamison (2)	21	March 20	Marshall	Washington	1	3	1	1-0	9-0	15-0
27	Sam White (4)	21	March 20	Marshall	Schofield	1	3	2	0-1	11-0	15-0
28	Reed Chumley (4)	21	March 20	Marshall	Schofield	0	4	2	3-2	12-0	15-0
29	Reed Chumley (5)	23	March 23	Oklahoma	Lodes	1	7	0	3-2	9-2	9-5
30	Ben Lumsden (4)	24	March 23	Oklahoma	Hitt	0	1	1	0-2	1-0	8-3
31	Grant Hussey (5)	24	March 23	Oklahoma	Hitt	2	1	1	1-2	4-0	8-3
32	Michael Perazza (1)	24	March 23	Oklahoma	Hitt	0	1	2	0-1	5-0	8-3
33	Spencer Barnett (2)>	24	March 23	Oklahoma	Hitt	0	2	0	3-2	6-0	8-3
34	Aaron Jamison (3)	24	March 23	Oklahoma	M. Witherspoon	1	9	2	1-2	8-3	8-3
35	Grant Hussey (6)	25	March 29	Oklahoma State		0	7	2	3-2	1-2	1-2
36	Reed Chumley (6)	26	March 30	Oklahoma State		0	1	2	3-2	1-0	1-10
37	Kyle West (4)>	27	March 31	Oklahoma State	Blake	0	4	0	1-2	10-3	15-10

> - leadoff home run ! - walk-off home run

# - pinch-hit home run \* - inside-the-park home run

Mountaineers.



# 2024 UNIFORM BREAKDOWN

_				CAD	DEC	IEDCEV	DEC	DANITO	DEC	
	DATE	OPPONENT	SCORE	CAP	REC.	JERSEY	REC.	PANTS	REC.	COMBO RECORD
Fri.	Feb. 16	Stetson	W, 6-4	All Blue	1-0	Gray	1-0	Gray	1-0	1-0
	Feb. 17	Stetson	L, 7-5 (11)	Blue/Gold Bill	0-1	Blue	0-1	Gray	1-1	0-1
	Feb. 19	Stetson	L, 5-4	Blue/Gold Bill	0-2	Gold	0-1	Gray	1-2	0-1
Mon.	Feb. 19	Stetson	W, 7-5	Blue/Gold Bill	1-2	Camo	1-0	Gray	2-2	1-0
Fri.	Feb. 23	Charlotte	W, 12-8	Blue/Gold Bill	2-2	Blue	1-1	Gray	3-2	1-1
Sat.	Feb. 24	Charlotte	W, 8-1	All Blue	2-0	Gray	2-0	Gray	4-2	2-0
Sat.	Feb. 24	Charlotte	L, 3-2	All Blue	2-1	Gray	2-1	Gray	4-3	2-1
Sun.	Feb. 25	Charlotte	L, 6-5	Blue/Gold Bill	2-3	Camo	1-1	Gray	4-4	2-0
Wed.	Feb. 28	Canisius	W, 10-3	Blue/Gold Bill	3-3	White	1-0	White	1-0	1-0
Fri.	March 1	WKU	W, 4-0	Blue/Gold Bill	4-3	Blue	2-1	Gray	5-4	2-1
Sat.	March 2	WKU	W, 8-3	All Blue	3-1	Gray	3-1	Gray	6-4	3-1
Sat.	March 2	WKU	L, 7-6	All Blue	3-2	Camo	1-2	Gray	6-5	0-1
Sun.	March 3	WKU	L, 4-3	Blue/Gold Bill	4-4	Gold	0-2	Gray	6-6	0-2
Thu.	March 7	BYU	W, 10-4	Blue/Gold Bill	5-4	White	2-0	White	2-0	2-0
Fri.	March 8	BYU	L, 4-1	Blue/Gold Bill	5-5	Blue	2-2	White	2-1	0-1
Fri.	March 8	BYU	W, 2-0	Blue/Gold Bill	6-5	Gold	1-2	White	3-1	1-0
Tue.	March 12	Marshall	W, 11-1	Blue/Gold Bill	7-5	Blue	3-2	White	4-1	1-1
Fri.	March 15	Ohio State	W, 5-2	Blue/Gold Bill	8-5	White	3-0	White	5-1	3-0
Sat.	March 16	Ohio State	L, 7-4	Blue/Gold Bill	8-6	Blue	3-3	White	5-2	1-2
Sun.	March 17	Ohio State	L, 26-11	Blue/Gold Bill	8-7	Camo	1-3	White	5-3	0-1
Wed.	March 20	Marshall	W, 15-0	All Blue	4-2	Blue	4-3	White	6-3	1-0
Fri.	March 22	Oklahoma	L, 13-0	Blue/Gold Bill	8-8	Gold	1-3	Gray	6-7	0-3
Sat.	March 23	Oklahoma	W, 9-5	All Blue	5-2	Gray	4-1	Gray	7-7	4-1
Sat.	March 23	Oklahoma	W, 8-3	All Blue	6-2	Gray	5-1	Gray	8-7	5-1
Tue.	March 26	Akron	W, 6-2	All Blue	7-2	White	4-0	White	7-3	1-0
Fri.	March 29	Oklahoma State	L, 2-1	All Blue	7-3	White	4-1	White	7-4	1-1
Sat.		Oklahoma State		Blue/Gold Bill	8-9	Blue	4-4	White	7-5	1-3
		Oklahoma State		Blue/Gold Bill	9-9	Camo	2-3	White	7-6	1-1
		2	,	2.36/00/00/00/01		201110				



# 2024 BATTING ORDER BY GAME

		IME
Leadoff	Games	Record
Skylar King	13	8-5
Brodie Kresser	7	4-3
Sam White	5 2	2-3
JJ Wetherholt		1-1
Michael Perazza	1	_ 1-0
2nd Spot	Games	Record
Logan Sauve	10	6-4
Sam White	7	5-2
Ben Lumsden	5	2-3
Skylar King	4	2-2
JJ Wetherholt	2	1-1 December
<b>3rd Spot</b> Sam White	Games 14	Record
Ben Lumsden	6	8-6 4-2
Reed Chumley		3-2
Logan Sauve	5 2	5-2 1-1
Ellis Garcia	1	0-1
	Games	Record
Ben Lumsden	13	8-5
Ellis Garcia	5	3-2
Kyle West	5	3-2
Grant Hussey	4	2-2
Sam White	1	0-1
5th Spot	Games	Record
Ellis Garcia	13	7-6
Grant Hussey	7	4-3
Kyle West	5	3-2
Sam White	1	1-0
Tyler Cox	1	0-1
Reed Chumley	1	1-0
6th Spot	Games	Record
Grant Hussey	10	6-4
Reed Chumley	5	4-1
Kyle West	4	2-2
Ellis Garcia	4	3-1
Brodie Kresser	4	1-3 0-1
Tyler Cox		• ·
<b>7th Spot</b> Kyle West	Games 10	Record
Reed Chumley	4	5-5 2-2
Michael Perazza		2-2
Tyler Cox	5 2	1-1
Ellis Garcia	2	2-0
Aaron Jamison	2	1-1
Ben Lumsden	1	1-0
Nick Barone	1	1-0
Grant Hussey	1	1-0
8th Spot	Games	Record
Reed Chumley	7	4-3
Aaron Jamison	6	6-0
Michael Perazza	4	2-2
Ben Lumsden	3	1-2
Nick Barone	3 3	2-1
Spencer Barnett		1-2
Ellis Garcia	1	0-1
Armani Guzman	1 Games	0-1 Becord
9th Spot Spencer Barnett	15	Record 10-5
Skylar King	5	2-3
Luke Szepek	3	3-0
Michael Perazza	1	0-1
Nick Barone	1	0-1
Armani Guzman	1	0-1
Aaron Jamison	1	0-1
Kyle West	1	1-0
-		

# 2024 GAME-WINNING RBI

Ma	Detter (#)	Dunner (41)	Dete	Orneret	Dune	Oute	Count	Inning	Final	Diau
No.	Batter (#)	Runner (#)	Date	Opponent	Runs	Outs	Count	Inning	Final	Play
1	Ben Lumsden (1)	Armani Guzman (1)	Feb. 16	Stetson	2	2	2-0	8	6-4	2-run HR
2	Ellis Garcia (1)	Armani Guzman (2)	Feb. 19	Stetson	2	1	1-0	9	7-5	2-run squeeze
3	Grant Hussey (1)	Brodie Kresser (1)	Feb. 23	Charlotte	2	2	1-0	1	12-8	2-run double
4	Logan Sauve (1)	Logan Sauve (1)	Feb. 24	Charlotte	1	1	0-0	1	8-1	Solo HR
5	Reed Chumley (1)	Ben Lumsden (1)	Feb. 29	Canisius	2	2	1-2	3	10-3	2-run triple
6	Sam White (1)	Sam White (1)	March 1	WKU	1	0	0-1	4	4-0	Solo HR
7	Nick Barone (1)	Kyle West (1)	March 2	WKU	2	2	0-1	6	8-3	2-run single
8	Ben Lumsden (2)*	Skylar King (1)	March 7	BYU	1	1	0-0	1	10-4	GIDP
9	Michael Perazza (1)	Kyle West (2)	March 8	BYU	1	1	2-2	2	2-0	Single
10	Ben Lumsden (3)	Sam White (2)	March 12	Marshall	1	1	0-1	3	11-2	Single
11	Skylar King (1)	Kyle West (3)	March 15	Ohio State	3	1	1-1	7	5-2	3-run HR
12	Grant Hussey (2)	Sam White (3)	March 20	Marshall	1	1	0-0	1	15-0	Double
13	Aaron Jamison (1)	Reed Chumley (1)	March 23	Oklahoma	2	1	1-0	4	9-5	2-run single
14	Ben Lumsden (4)	Ben Lumsden (2)	March 23	Oklahoma	1	1	0-2	1	8-3	Solo HR
15	Aaron Jamison (2)	Grant Hussey (1)	March 26	Akron	1	2	3-2	3	6-2	Triple
16	Spencer Barnett (1)	Ben Lumsden (3)	March 31	Oklahoma State	2					· · ·
-	DELLA MALIL (C									

\* - No RBI | ! - Walk-off

# **REACHED BASE STREAKS**

	Lon	gest	
Player	Career	2024	Current
JJ Wetherholt	54	4	8
Kyle West	49	12	1
Logan Sauve	15	10	0
Reed Chumley	15	10	2
Ben Lumsden	14	7	2
Sam White	10	6	1
Grant Hussey	10	7	1
Ellis Garcia	9	9	0
Skylar King	8	8	1
Aaron Jamison	8	8	1
Brodie Kresser	8	8	8
Spencer Barnett	4	4	1
Tyler Cox	3	3	3
Nick Barone	3	3	0
Michael Perazza	3	3	0
Luke Szepek	2	2	0
Armani Guzman	2	2	0

# HITTING STREAKS

	Long	gest	
Player	Career	2024	Current
JJ Wetherholt	13	3	3
Ben Lumsden	13	4	1
Kyle West	12	12	1
Ellis Garcia	9	9	1
Reed Chumley	9	6	2
Logan Sauve	8	3	0
Grant Hussey	6	6	1
Sam White	6	6	1
Aaron Jamison	4	4	1
Spencer Barnett	3	3	1
Skylar King	3	3	0
Michael Perazza	3	3	0
Tyler Cox	2	2	2
Brodie Kresser	2	2	2
Nick Barone	1	1	0
Armani Guzman	1	1	0
Luke Szepek	1	1	0

Mountaineers

L



# **2024 STARTER STATS**

Pitcher	Starts	IP	W-L	ERA	B/AV
Major	7	42.0	3-2	3.60	.216
Switalski	7	23.2	1-1	6.46	.261
Clark	3	28.0	2-0	2.25	.233
Van Kempen	3	10.0	3-0	3.60	.200
Cooper	3	12.0	0-2	8.25	.353
Estridge	3	10.1	0-1	6.10	.263
Hagaman	1	5.0	0-1	1.80	.176

#### **2024 RUN SUPPORT**

Pitcher	Starts	Total Runs	Avg.
Major	7	38	5.4
Switalski	7	65	9.3
Cooper	3	13	4.3
Estridge	3	15	5.0
Hagaman	1	1	1.0
Clark	4	16	4.0
Van Kempen	3	31	10.3

# PITCHER BREAKDOWN

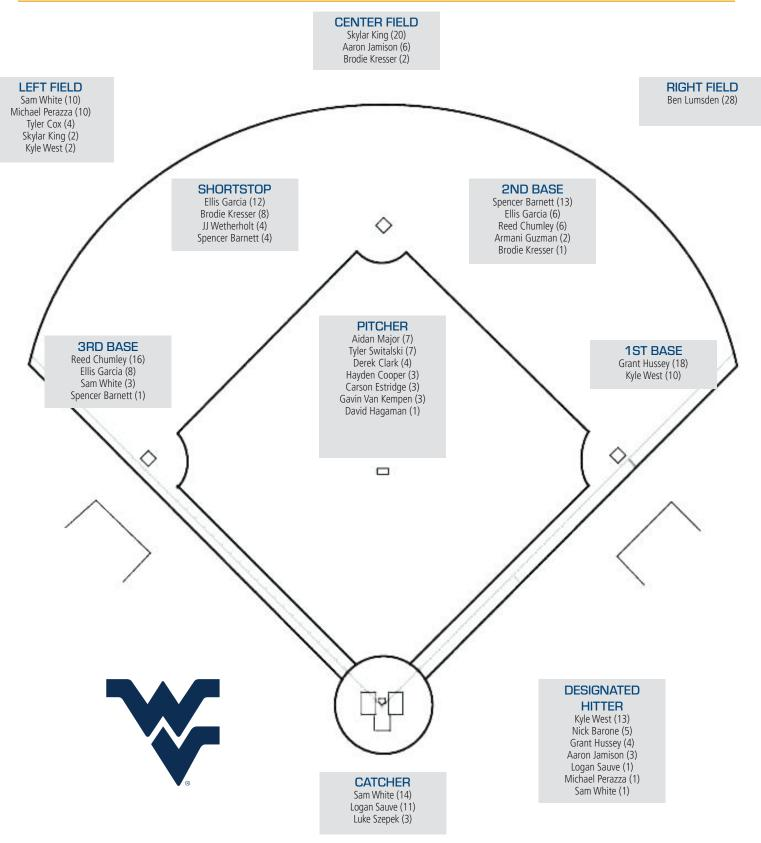
Player	Record	Saves	Quality
			Starts
Major	3-2		3
Switalski	1-1		
Cooper	0-2		
Estridge	0-1	1	
Oliver	2-1	2	
Van Kempen	5-1		
Hagaman	1-3	1	
Yehl	1-0		
Clark	2-0		
Porco	1-1		

# 2024 STARTER GAME-BY-GAME

											Score	Final
Pitcher	Date	Opponent	Dec.	IP	Н	R	ER	BB	SO	NP	When Left	Score
Aidan Major!	Feb. 16	Stetson	ND	6.0	3	3	3	3	7	94	4-3	6-4
Tyler Switalski	Feb. 17	Stetson	ND	5.0	3	3	3	2	2	85	2-1	5-7
Hayden Cooper	Feb. 19	Stetson	ND	4.0	5	3	3	2	0	81	1-3	4-5
Carson Estridge	Feb. 19	Stetson	ND	4.0	4	2	2	1	5	61	4-2	7-5
Aidan Major	Feb. 23	Charlotte	W	5.0	6	2	2	1	9	100	7-2	12-8
Tyler Switalski	Feb. 24	Charlotte	W	4.2	6	1	1	4	5	97	5-1	8-1
Hayden Cooper	Feb. 24	Charlotte	L	3.2	6	3	3	3	2	78	2-3	2-3
Carson Estridge	Feb. 25	Charlotte	ND	5.0	3	1	1	3	3	81	3-1	5-6
Gavin Van Kempen	Feb. 28	Canisius	W	4.0	2	2	2	3	4	69	6-2	10-3
Aidan Major!	March 1	WKU	W	7.0	2	0	0	1	5	109	4-0	4-0
Tyler Switalski	March 2	WKU	ND	4.1	5	3	2	4	3	83	3-3	8-3
Hayden Cooper	March 2	WKU	L	4.1	7	6	5	1	2	74	3-6	6-7
Carson Estridge	March 3	WKU	L	1.1	3	4	4	2	2	38	1-4	3-4
Aidan Major	March 7	BYU	W	8.0	8	4	4	1	8	119	10-4	10-4
David Hagaman	March 8	BYU	L	5.0	3	2	1	3	8	89	0-2	1-4
Derek Clark	March 8	BYU	W	5.0	1	0	0	0	7	68	1-0	2-0
Tyler Switalski	March 12	Marshall	ND	2.0	2	2	2	2	3	39	0-2	11-2
Aidan Major!	March 15	Ohio State	ND	6.0	6	2	1	3	9	106	1-2	5-2
Derek Clark	March 16	Ohio State	ND	5.0	7	3	2	1	4	90	4-3	4-7
Tyler Switalski	March 17	Ohio State	L	2.0	2	4	4	3	2	49	2-2	11-26
Gavin Van Kempen	March 20	Marshall	W	3.0	4	0	0	1	4	61	11-0	15-0
Aidan Major	March 22	No. 17 Oklahoma	L	2.0	2	5	5	6	2	61	0-2	0-13
Derek Clark>	March 23	No. 17 Oklahoma	W	9.0	10	5	4	4	7	127	n/a	9-5
Tyler Switalski	March 23	No. 17 Oklahoma	ND	2.1	2	2	2	1	4	38	6-0	8-3
Gavin Van Kempen	March 26	Akron	W	3.0	1	2	2	2	2	52	4-2	6-2
Aidan Major!	March 29	Oklahoma State	L	8.0	6	2	2	1	13	124	1-2	1-2
Derek Clark!	March 30	Oklahoma State	ND	9.0	6	1	1	1	6	117	1-1	1-10
Tyler Switalski	March 31	Oklahoma State	ND	3.1	3	3	3	2	4	53	9-2	15-10

- Complete Game! - Quality Start





Mountaineers.

# **2024 LINE SCORES**



Feb 16, 2024 at DeLand, Fla. 
 Score by Innings
 1
 2
 3
 4
 5
 6
 7
 8
 9
 R
 H
 E

 West Virginia
 1
 2
 0
 1
 0
 0
 2
 2
 6
 1
 0

 Stetson
 0
 1
 0
 0
 2
 1
 0
 4
 4
 2
 1
 1
 0
 4
 4
 2
 1
 1
 0
 0
 2
 1
 0
 4
 4
 2
 1
 0
 0
 2
 1
 0
 0
 2
 1
 0
 0
 2
 1
 0
 0
 2
 1
 0
 0
 2
 1
 0
 0
 2
 1
 0
 0
 2
 1
 0
 0
 2
 1
 0
 0
 1
 0
 0
 2
 1
 0
 0
 2
 1
 0
 0
 2
 Mar 07, 2024 at Morgantown, W.Va. 
 BYU
 0
 0
 0
 0
 0
 0
 1
 3
 6
 7
 8
 9
 R
 H
 E

 BYU
 0
 0
 0
 0
 0
 1
 3
 0
 4
 10
 2

 West Virginia
 1
 0
 0
 5
 0
 1
 X
 1
 10
 10
 0
 5
 0
 1
 X
 1
 1
 1
 X
 X
 1
 X
 1
 X
 X
 1
 X
 X
 X
 X
 1
 X
 X
 X
 X
 X
 X
 X
 X
 X
 X
 X
 X
 X
 X
 X
 X
 X
 X
 X
 X
 X
 X
 X
 X
 X
 X
 X
 X
 X
 X
 X
 X
 X
 X
 X
 X
 X
 X
 X
 X
 X
 X
 X
 X
 WP-Oliver, Hambleton (1-0) LP-Durgin, N (0-1) T-2:15 A-1377 HR WVU - Lumsden, Benjamin 2 HR STETSON - Hylton, J, Griffis, E HR WVU - Garcia, Ellis (1) Feb 17, 2024 at DeLand, Fla. 
 Score by Innings
 1
 2
 3
 4
 5
 6
 7
 8
 9
 10
 11
 R
 H
 E

 West Virginia
 2
 0
 0
 0
 0
 3
 0
 0
 5
 8
 0

 Stetson
 1
 0
 0
 0
 4
 0
 0
 0
 2
 7
 9
 2

 WP-Van Dyke, T (1-0)
 LP-Van Kempen, Gavin (0-1)
 T-3:00
 A-705
 Mar 08, 2024 at Morgantown, W.Va. 
 Bit No. 2014
 Core by Innings
 1
 2
 3
 4
 5
 6
 7
 8
 9
 R
 H
 E

 BYU
 0
 0
 1
 1
 0
 1
 1
 4
 8
 0

 West Virginia
 0
 0
 0
 0
 0
 0
 1
 6
 2

 WP-Robison, Bryce (2-1)
 Save-Olson, Mason(1)
 LP-Hagaman, David (0-2)
 T-2:52
 A-2111
 HR WVU - Kresser, Brodie (2) HR WVU - Barnett, Spencer (1) HR STETSON - Meola, L (2) Mar 08, 2024 at Morgantown, W.Va. Feb 19, 2024 at DeLand, Fla. 
 Score by Innings
 1
 2
 3
 4
 5
 6
 7
 8
 9
 R
 H
 E

 BYU
 0
 0
 0
 0
 0
 0
 0
 0
 0
 0
 0
 0
 0
 0
 0
 0
 0
 0
 0
 0
 0
 0
 0
 0
 0
 0
 0
 0
 0
 0
 0
 0
 0
 0
 0
 0
 0
 0
 0
 0
 0
 0
 0
 0
 0
 0
 0
 0
 0
 0
 0
 0
 0
 0
 0
 0
 0
 0
 0
 0
 0
 0
 0
 0
 0
 0
 0
 0
 0
 0
 0
 0
 0
 0
 0
 0
 0
 0
 0
 0
 0
 0
 0
 0
 0
 0
 0
 0
 0
 0
 0
 WP-Clark, Derek (1-0) Save-Oliver, Hambleton(1) LP-Clawson, Cutter (0-3) T-2:4 A-2111 A-2111 r HR WVU - Hussey, Grant (1) Mar 12, 2024 at Charleston, W.Va.  $\begin{array}{c|cccc} \text{Mar} 12, 2024 \text{ at Charlestolly, W.Va.} \\ \hline \text{Score by Innings} & 1 & 2 & 3 & 4 & 5 & 6 & 7 & 8 & 9 & \text{R} & \text{H} & \text{E} \\ \hline \text{Marshall} & 2 & 0 & 0 & 0 & 0 & 0 & 0 & 0 & 0 & 2 & 4 & 1 \\ \hline \text{West Virginia} & 0 & 0 & 6 & 1 & 1 & 2 & 0 & 1 & X - & 11 & 13 & 0 \\ \hline \text{WP-Porco, Robby (1-0) LP-Chad Heiner (1-2) T-2:57 A-5084} \\ \hline \text{HR WVU - West, Kyle (2), Chumley, Reed (1)} \\ \end{array}$ Feb 19, 2024 at DeLand, Fla. 

 Feb 19, 502+ at Declard, ita.
 2
 3
 4
 5
 6
 7
 8
 9
 R
 H
 E

 Score by Innings
 2
 0
 1
 1
 0
 0
 2
 7
 10
 0

 Stetson
 0
 2
 0
 0
 0
 3
 0
 5
 5
 1

 WP-Van Kempen, Gavin (1-1)
 LP-Garcia, D (0-1)
 T-3:00
 A-884

 HR WVU - Sauve, Logan (1)
 LP
 Stetson
 0
 0
 0
 1
 1
 0

 Mar 15, 2024 at Morgantown, W.Va. HR STETSON - Dessureault (1) Feb 23, 2024 at Charlotte, N.C. HR WVU - King, Skylar (2) Mar 16, 2024 at Morgantown, W.Va. Score by Innings 1 2 3 4 5 6 7 8 9 R H E Ohio State 3 0 0 0 0 2 2 0 0 - 7 14 0 West Virginia 0 0 0 3 1 0 0 0 0 - 4 10 2 WP-DeVooght, Gavin (2-1) Save-Eckhardt, Justin(4) LP-Porco, Robby (1-1) T-3:04 A-2789 A-2789 HR OSU1 - Thomas, Hank (1) Feb 24, 2024 at Charlotte, N.C. 
 Score by Innings
 1
 2
 3
 4
 5
 6
 7
 R
 H
 E

 West Virginia
 1
 3
 0
 1
 0
 3
 0
 8
 7
 1

 Charlotte
 0
 0
 0
 1
 0
 0
 1
 7
 0

 West virginia
 0
 0
 0
 0
 0
 0
 0
 1
 7
 0

 Charlotte
 0
 0
 0
 1
 0
 0
 1
 7
 0

 WP-Switalski, Tyler (1-0)
 LP-Reynolds (0-1)
 T-2:27
 A-0

 HR WVU - Sauve, Logan 2 (3), Hussey, Grant (3)
 HR CLT - Lastres (2)
 H
 HR WVU - Chumley, Reed (2) Mar 17, 2024 at Morgantown, W.Va. Feb 24, 2024 at Charlotte, N.C.  $\begin{array}{c|ccccc} \text{Figure 1} & 2 & 3 & 4 & 5 & 6 & 7 & \text{R} & \text{H} & \text{E} \\ \hline \text{West Virginia} & 2 & 0 & 0 & 0 & 0 & 0 & 0 & - 2 & 6 & 0 \\ \hline \text{Charlotte} & 0 & 1 & 0 & 2 & 0 & 0 & \text{X} - 3 & 7 & 0 \\ \hline \text{WP-Hansen} (1-0) & \text{Save-Rossi}(1) & \text{LP-Cooper, Hayden (0-1) T-2:05 A-1194} \\ \hline \text{HR WUV - White, Sam (1)} \\ \hline \text{HR CLT - Bayne (3)} \end{array}$ Mar 20, 2024 at Morgantown, W.Va. 

 Mar 20, 2024 at horganitown, w.v.a.

 Score by Innings
 1
 2
 3
 5
 6
 7
 8
 9
 R
 H
 E

 Marshall
 0
 0
 0
 0
 0
 0
 0
 0
 0
 0
 6
 2

 West Virginia
 5
 0
 6
 1
 3
 0
 0
 X
 15
 12
 1

 WP-Van Kempen, Gavin (4-1)
 LP-Chad Heiner (1-3)
 T-2:40
 A-1951

 HR WVU - White, Sam, West, Kyle, Chumley, Reed 2, Jamison, Aaron
 Aaron

 Feb 25, 2024 at Charlotte, N.C. 
 Score by Innings
 1
 2
 3
 4
 5
 6
 7
 8
 9
 R
 H
 E

 West Virginia
 0
 2
 0
 1
 0
 2
 0
 5
 8
 0

 Charlotte
 0
 0
 1
 0
 0
 5
 X
 6
 7
 0
 West Virginia
 VP-Taylor, J. (1-0)
 LP-Hagaman, David (0-1)
 T-2:48
 A-1142
 Mar 22, 2024 at Norman, OK 
 Score by Innings
 1
 2
 3
 4
 5
 6
 7
 8
 9
 R
 H
 E

 West Virginia
 0
 0
 0
 0
 0
 0
 0
 0
 0
 0
 0
 0
 0
 0
 0
 0
 0
 0
 0
 0
 0
 0
 0
 0
 0
 0
 0
 0
 0
 0
 0
 0
 0
 0
 0
 0
 0
 0
 0
 0
 0
 0
 0
 0
 0
 0
 0
 0
 0
 0
 0
 0
 0
 0
 0
 0
 0
 0
 0
 0
 0
 0
 0
 0
 0
 0
 0
 0
 0
 0
 0
 0
 0
 0
 0
 0
 0
 0
 0
 0
 0
 0
 0
 0
 0
 0
 0
 0
 0
 0
 0 Feb 28, 2024 at Morgantown, W.Va 
 Score by Innings
 1
 2
 3
 4
 5
 6
 7
 8
 9
 R
 H
 E

 Canisius
 0
 0
 2
 0
 0
 0
 1
 -3
 4
 3

 West Virginia
 1
 1
 2
 2
 0
 1
 0
 X
 10
 8
 1
 Mar 23, 2024 at Norman, OK WP-Van Kempen, Gavin (2-1) LP-Malec, Andrew (0-1) T-2:40 A-1509 HR CAN - Dick, Carlin (2) 

 Mar 23, 2024 at Norman, vs.

 Score by Innings
 1
 2
 3
 4
 5
 6
 7
 8
 9
 R
 H
 E

 West Virginia
 0
 1
 0
 2
 1
 3
 2
 0
 0
 9
 14
 1

 Oklahoma
 1
 0
 1
 0
 0
 0
 3
 5
 10
 1

 WP-Clark, Derek (2-0)
 LP-Girton, B. (0-1)
 T-2:44
 A-0
 HR WVU - Chumley, Reed (5)

 Mar 1, 2024 at Bowling Green, Ky. 
 Wait 1, 2024 at bowing Green, Ky.
 R
 H
 E
 R
 H
 E

 Score by Innings
 1
 2
 3
 5
 6
 7
 8
 9
 R
 H
 E

 West Virginia
 0
 0
 1
 2
 0
 1
 0
 0
 4
 8
 2

 WKU
 0
 0
 0
 0
 0
 0
 0
 0
 0
 3
 1

 WP-Major, Aidan (2-0)
 LP-Bennett, J. (0-1)
 T-2:20
 A-217
 HR
 WVU - White, Sam 2
 Mar 23, 2024 at Norman, OK Mar 02, 2024 at Bowling Green, Ky. 
 Wait 02, 2024 at bowing differit, Ny.
 Source by Innings
 1
 2
 3
 4
 5
 6
 7
 8
 9
 R
 H
 E

 West Virginia
 0
 1
 0
 2
 0
 3
 0
 2
 8
 9
 1
 1
 1
 1
 0
 0
 0
 0
 3
 5
 2

 WKU
 1
 0
 1
 0
 0
 0
 0
 3
 5
 2

 WP-Oliver, Hambleton (2-1)
 LP-Whalen, D. (1-1)
 T-2:55
 A-423
 3
 3
 3
 3
 3
 3
 3
 3
 3
 3
 3
 3
 3
 3
 3
 3
 3
 3
 3
 3
 3
 3
 3
 3
 3
 3
 3
 3
 3
 3
 3
 3
 3
 3
 3
 3
 3
 3
 3
 3
 3
 3
 3
 3
 3
 3
 3</t Mar 26, 2024 at Morgantown, W.Va. 

 Mar 20, 2024 at holigations, w.va.

 Score by Innings
 1
 2
 3
 6
 7
 8
 9
 R
 H
 E

 Akron
 0
 0
 2
 0
 0
 0
 0
 2
 4
 3

 West Virginia
 0
 0
 0
 0
 2
 X
 6
 13
 0

 WP-Van Kempen, Gavin (5-1)
 Save-Oliver, Hambleton(2)
 LP-E. Griffith (1-1)
 T-3:
 A-1718
 A-1718

 HR AKRON - F. Pyatt (2)
 Contract of the state of the st HR WVU - Hussey, Grant Mar 02, 2024 at Bowling Green, Ky. 
 Score by Innings
 1
 2
 3
 4
 5
 6
 7
 8
 9
 R
 H
 E

 West Virginia
 2
 0
 1
 0
 2
 0
 1
 -6
 6
 3

 WKU
 4
 0
 0
 2
 1
 0
 0
 X 7
 8
 1
 Mar 29, 2024 at Morgantown, W.Va. WP-Higgins, C. (1-0) Save-Burns, M.(1) LP-Cooper, Hayden (0-2) T-2:54 A-479 HR WVU - Lumsden, Benjamin HR WKU - Browning, B. Mar 03, 2024 at Bowling Green, Ky.  $\begin{array}{c|ccccc} \text{Hold boy, } p_{22} \text{ rate bounds of class responses} \\ \text{Score by Innings} & 1 & 2 & 3 & 4 & 5 & 6 & 7 & 8 & 9 & \text{R} & \text{H} & \text{E} \\ \hline \text{West Virginia} & 0 & 1 & 0 & 1 & 0 & 0 & 1 & 0 & 0 & - & \textbf{3} & \textbf{9} & \textbf{1} \\ \text{WKU} & 0 & 4 & 0 & 0 & 0 & 0 & 0 & \text{X} & - & \textbf{4} & \textbf{7} & \textbf{0} \\ \text{WP-Hall, D. (2-0) Save-Burns, M.(2) LP-Estridge, Carson (0-1) T-2:33 A-356} \\ \end{array}$ Mar 30, 2024 at Morgantown, W.Va. HR WVU - West, Kyle HR WKU - O'Connell, D





Mountaineers.

T



#### **Individual Career History**



								Ar	nos	, Br	yce													
Year	avo	ap-as	ab	r	h	2b	3b	hr	rbi	tb	slq%	bb	hbp	SO	qdp	ob%	sf	sh	sb-at	t	po	а	е	fld%
2024	.000	0-0	0	0	0		0	0	0	0	.000	0	0	0	0	.000	0	0	0-0		0	1		1.000
TOTAL	.000	0-0	0	0	0		0	0	0	0	.000	0	0	0	0	.000	0	0	0-0		0	1		1.000
Year	era	w - I	app	gs	сg	sho	SV	i	ip	h	r e	r bb	) SO	21	b 3b	hr	t	f	bavg	wp	hbp	bk	sfa	<u>a sha</u>
2024	6.00	0-0	3	0	0	0/0	0	3.	.0	3	2	2 2	2 3	(	0 0	0	1	6	.273	2	3	0	0	0 0
TOTAL	6.00	0-0	3	0	0	0/0	0	3.	.0	3	2 2	2 2	2 3	(	0 0	0	1	6	.273	2	3	0	0	0 0
								Barr	nett,	Sp	ence	r												
Year	avg	gp-gs	ab	r	h	2b	3b	hr	rbi	tb	slg%	bb	hbp	SO	gdp	ob%	sf	sh	sb-at	t	ро	а	e	fld%
2024	.298	24-18	57	15	17	3	0	2	16	26	.456	12	0	21	0	.403	3	1	4-4		18	43	2	.968
TOTAL	.298	24-18	57	15	17	3	0	2	16	26	.456	12	0	21	0	.403	3	1	4-4		18	43	2	.968
								Ba	aron	e, N	lick													
Year	avg	gp-gs	ab	r	h	2b	3b	hr	rbi	tb	slg%	bb	hbp	SO	gdp	ob%	sf	sh	sb-at	t	ро	а	e	fld%
2023	.250	7-1	8	3	2	0	0	2	7	8	1.000	2	0	1	0	.364	1	0	0-0		4	0	0	1.000
2024	.087	15-5	23	2	2	0	0	0	2	2	.087	5	0	11	1	.250	0	0	0-1		0	0	0	.000
TOTAL	.129	22-6	31	5	4	0	0	2	9	10	.323	7	0	12	1	.282	1	0	0-1		4	0	0	1.000
								Bea	am,	Tor	n m y													
Year	avg	gp-gs	ab	r	h	2b	3b	hr	rbi	tb	slg%	bb	hbp	SO	gdp	ob%	sf	sh	sb-at	t	ро	а	е	fld%
2024	.000	0-0	0	0	0	0	0	0	0	0	.000	0	0	0	0	.000	0	0	0-0		0	0	1	.000
TOTAL	.000	0-0	0	0	0	0	0	0	0	0	.000	0	0	0	0	.000	0	0	0-0		0	0	1	.000
Year	era	W -	app	gs	сg	sho	SV	i	ip	h	r e	r bb	) SO	21	b 3b	hr	t	f	bavg	wp	hbp	bk	sfa	<u>a sha</u>
2022	99.00	0-0	1	0	0	0/0	0	0.	.0	3	3	32	2 0		1 0	0		51	.000.	0	0	0	0	0 0
2023	0.00	0-0	1	0	0	0/0	0	1.		1		0 0			0 0				.250	1	0	0	0	0 0
2024	3.00	0-0	6	0	0	0/0	0	6.	.0	8		23			20		3	2	.308	0	2	0	1	1 0
TOTAL	6.43	0-0	8	0	0	0/0	0	7.	.0 1	2	7 !	5 5	59	÷	3 0	0	4	1	.364	1	2	0	1	1 0
							(	Calla	way	, A	ndrev	N												
Year	avg	gp-gs	ab	ſ	h	2b	3b	hr	rbi	tb	slg%	bb	hbp	SO	gdp	ob%	sf	sh	sb-at	t	ро	а	е	fld%
								Chu	umle	ey, F	Reed													
Year	avg	gp-gs	ab	r	h	2b	3b	hr	rbi	tb	slg%	bb	hbp	SO	gdp	ob%	sf	sh	sb-at	t	ро	а	е	fld%
2024			= 0		0.5	<u>^</u>	4	~								407					0.5	4.0		
	.316	24-22	79	20	25	6	1	6	18	51	.646	12	0	26	0	.407	0	0	1-2		25	40	1	.985







# Individual Career History



								Cla	ırk, E	Der	ek												
Year	avq	ap-as	ab	r	h	2b	3b	hr	rbi	tb	slg%	bb	hbp	SO	gdp	ob%	sf s	h sb-a	ıtt	po	а	e	fld%
2024	.000	0-0	0	0	0	0	0	0	0		.000	0	0	0	0	.000		0 0-0		0	13		.000
TOTAL	.000	0-0	0	0	0	0	0	0	0	0	.000	0	0	0	0	.000	0	0 0-0	)	0	13	01	.000
Year	era	W -	app	gs	сg	sho	SV	ip	h		r er	bb	S O	2b	) 3b	hr	bf	bavg	wp	hbp	bk	sfa	sha
2024	2.25	2-0	4	4	1	0/1	0	28.0		ę	97	6	24	3		0	112		0	3	0	0	0
TOTAL	2.25	2-0	4	4	1	0/1	0	28.0	24	ć	97	6	24	3	8 0	0	112	.233	0	3	0	0	0
								Соор	oer, H	Hay	/den												
Year	avg	gp-gs	ab	r	h		3b				slg%		hbp		gdp	ob%	sf s	h sb-a	tt	ро	а		fld%
2024	.000	0-0	0	0	0		0	0	0	0	.000.	0	0	0	0	.000		0 0-0	)	0	4		.571
TOTAL	.000	0-0	0	0	0	0	0	0	0	0	.000	0	0	0	0	.000	0	0 0-0	)	0	4	3	.571
Year	era	W -	app	gs	сg	sho	SV	ip			r er		S O	2b			bf			hbp	bk		sha
2024	7.71	0-2	7	3	0	0/1	0	18.2		17		6	8	8			90	.358	4	0	1	2	1
TOTAL	7.71	0-2	7	3	0	0/1	0	18.2	29	17	7 16	6	8	8	8 0	2	90	.358	4	0	1	2	1
								C	эх, Т	_yle	er												
Year	avg	gp-gs	ab	٢	h	2b	3b	hr	rbi	tb	slg%	bb	hbp	SO	gdp	ob%	sf s	h sb-a	ıtt	po	а	е	fld%
2022	.086	31-3	35	5	3		0	0	1		.114	5	0	12	0	.195		0 4-6		12	0		.923
2023	.077	25-1	13	3	1		0	0	1		.154	4	0	6	0	.294		0 3-4		5	0		.000
2024	.250	14-4	16	2	4		0	0	1	4	.250	4	1	5	0	.429		0 2-4		11	0		.000
TOTAL	.125	70-8	64	10	8	2	0	0			.156	13	1	23	0	.278	1	0 9-1	4	28	0	1	.966
								Dali	ion,	Brc	ody												
Year	avg	gp-gs	ab	r	h	2b	3b	hr	rbi	tb	slg%	bb	hbp	SO	gdp	ob%	sf s	h sb-a	tt	ро	а	e	fld%
								Estric	dge,	Са	rson												
Year	avg	gp-gs	ab	r	h		3b		rbi		slg%	bb			gdp	ob%	sf s			po	a		fld%
2023 2024	.000 .000	0-0 0-0	0 0	0 0	0 0		0 0	0 0	0 0	0 0	.000 .000	0 0	0 0	0 0	0 0	.000 .000		0 0-0 0 0-0		0 2	3 3		.750 .833
TOTAL	.000	0-0	0	0	0		0	0	0		.000	0	0	0	0	.000		0 0-0		2	6		.800
Year	era	W -	app	gs	сg	sho	SV	ip	h		r er	bb	SO	2b	) 3b	hr	bf	bavg	wp	hbp	bk	sfa	sha
2023	4.91	3-1	11	5	0	0/1	1	25.2	33	16	6 14	9	35	6	5 0	2	123	.300	0	2	0	0	1
2024	3.54	0-1	8	3	0	0/1	1	20.1	15	8	88	8	24	1	1	2	86	.205	2	3	0	0	2
TOTAL	4.30	3-2	19	8	0	0/2	2	46.0	48	24	4 22	17	59	7	' 1	4	209	.262	2	5	0	0	3
								Fehr	rmar	п, С	Cole												
Year	avg	gp-gs	ab	r	h	2b	3b	hr	rbi	tb	slg%	bb	hbp	SO	gdp	ob%	sf s	h sb-a	itt	ро	а	e	fld%
2024	.000	0-0	0	0	0		0	0	0	0	.000.	0	0	0	0	.000		0 0-0	)	0	2	01	.000.
TOTAL	.000	0-0	0	0	0	0	0	0	0	0	.000	0	0	0	0	.000	0	0 0-0	)	0	2	01	.000
Year	era	W -	app	gs		sho	SV	ip			r er		<u>so</u>	2b				bavg		hbp	bk		<u>sha</u>
2023	0.00		7	0	0	0/0	0	3.0			3 0		3	0			19		2		1	0	0
2024	21.00		4	0	0	0/0	0	3.0			77		6	2			21		0		0	0	0
TOTAL	10.50	0-1	11	0	0	0/0	0	6.0	10	1(	07	11	9	2	2 0	0	40	.357	2	1	1	0	0

Mountaineers.





# **Individual Career History**



Yoar         avo         app as         abs         i         n         20         3b         n         in         in <t< th=""><th></th><th></th><th></th><th></th><th></th><th></th><th></th><th>F</th><th>rede</th><th>ericl</th><th>KS,J</th><th>Josep</th><th>h</th><th></th><th></th><th>l</th><th></th><th></th><th></th><th></th><th></th><th></th><th></th><th></th></t<>								F	rede	ericl	KS,J	Josep	h			l									
TOTAL         .000         0-0         0 <th0< th=""><th>Year</th><th>avo</th><th>ap-as</th><th>ab</th><th>r</th><th>h</th><th>2b</th><th>3b</th><th>hr</th><th>rbi</th><th>tb</th><th>slq%</th><th>bb</th><th>hbp</th><th>SO</th><th>qdp</th><th>ob%</th><th>sf</th><th>sh</th><th>sb-att</th><th>po</th><th>а</th><th>e</th><th>fld%</th></th0<>	Year	avo	ap-as	ab	r	h	2b	3b	hr	rbi	tb	slq%	bb	hbp	SO	qdp	ob%	sf	sh	sb-att	po	а	e	fld%	
Year         era art         mp         as         c         sh         h         r         b         h         r         b         h         y         b         h         r         b         h         b         h         y         b         h         r         b         h         b         h         y         b         h         y         b         h         y         b         h         y         h         y         h         y         h         y         b         h         y         h         h         y         h         <		.000		0	0	0	0	0	0		0	.000			0						1		0		
2024 TOTAL         200         0-0         6         0         0         011         0         9.0         4         2         2         6         6         0         0         0         1           TOTAL         2.00         0-0         6         0         0         0         1         0         9.0         4         2         2         6         6         0         0         0         36         148         0         2         0         0         1           Garcia, Ellis	TOTAL	.000	0-0	0	0	0	0	0	0	0	0	.000	0	0	0	0	.000	0	0	0-0	1	2	0	1.000	
TOTAL       2.00       0.0       6       0       0       0       1       0       9.0       4       2       2       6       6       0       0       36       148       0       2       0       0       1         Garcia, Ellis       Start       avg       apg       ab       r       h       2b       3b       hr       r/b       b       bl sigk       bb       hbp       so       ndp       ab       sigh       a       n       ndp       ab       sigh       ab       fill       b       bigk       sigh       bb       hbp       so       ndp       ab       sigh       a       a       fill       a       a       a       fill       a       a       fill       bit       bit       sigh       bb       bit	Year	era	ı w-l	app	gs	сg	sho	SV		ip	h	r er	r bb	) SO	2	b 3t	) hr	t	of	bavg	wp hb	p bl	k sf	a sha	
Garcia, Ellis           Year         avg         np-gs         ab         r         hi         lb         sigs         bb         so         ndp         obs         si	2024	2.00	0-0	6	0	0	0/1	0	9	.0	4	2 2	2 6	6		0 0	0 0	3	6	.148	0	2 (	)	0 1	
Year         avg gp-gs         ab         r         h         20         3b         hr         r         h         bit         h         sight         bb         hbp         so gdp         obt         sf         sh         sh-att         po         a         c         fidt           2023         260         53.45         168         24         44         12         0         3         277         65         385         23         6         20         3         367         1         0         3.4         23         84         10         915           2024         .263         26.26         95         11         25         4         0         1         14         32.37         7         1         10         1.314         2.4         7.8         22         42         1         .985           TOTAL         .261         79.71         264         35         69         10         1         10         1         10         0         1         9.5         1         160         1         1         9         0         167         0         7.7         9         5         0         1.000	TOTAL	2.00	0-0	6	0	0	0/1	0	9	.0	4	2 2	2 6	6 6		0 (	) 0	3	6	.148	0	2 (	)	0 1	
2023       260       53.45       169       24       44       12       0       3       27       65       385       23       6       20       3       367       1       0       3.4       23       84       10       915         2024       .263       26.26       95       11       25       4       0       1       14       32       37       7       1       10       1.4       4       7.8       22       42       1       .985         TOTAL       .261       79.71       264       35       69       16       0       4       197       .367       30       7       30       4       .349       3       4       10-12       45       126       11       .940         Guzman, Armani         Guzman, Armani         Q04       .063       17-2       16       5       1       0       0       1       .063       1       1       9       .167       0       0       7.7       9       5       0       1.000         Total       .063       17-2       16       5       1       0       0       0 </td <td></td> <td></td> <td></td> <td></td> <td></td> <td></td> <td></td> <td></td> <td>G</td> <td>arci</td> <td>ia, E</td> <td>Illis</td> <td></td>									G	arci	ia, E	Illis													
2024       263       26-26       95       11       25       4       0       1       14       32       337       7       1       10       1       314       2       4       7-8       22       42       1       985         TOTAL       261       79-71       264       35       69       16       0       4       41       97       30       7       30       4       349       3       4       10-12       45       126       11       940         Glasscock, JJ           Year       avg op-gs       ab       r       h       2b       3b       hr       h       b       gla b       h       10       10       10       1       b       10       10       1       b       10       10       10       10       10       10       10       10       10       10 <th colsp<="" td=""><td>Year</td><td>avç</td><td>gp-gs</td><td>ab</td><td>r</td><td>h</td><td>2b</td><td>3b</td><td>hr</td><td>rbi</td><td>tb</td><td>slg%</td><td>bb</td><td>hbp</td><td>SO</td><td>gdp</td><td>ob%</td><td>sf</td><td>sh</td><td>sb-att</td><td>po</td><td>а</td><td>e</td><td>fld%</td></th>	<td>Year</td> <td>avç</td> <td>gp-gs</td> <td>ab</td> <td>r</td> <td>h</td> <td>2b</td> <td>3b</td> <td>hr</td> <td>rbi</td> <td>tb</td> <td>slg%</td> <td>bb</td> <td>hbp</td> <td>SO</td> <td>gdp</td> <td>ob%</td> <td>sf</td> <td>sh</td> <td>sb-att</td> <td>po</td> <td>а</td> <td>e</td> <td>fld%</td>	Year	avç	gp-gs	ab	r	h	2b	3b	hr	rbi	tb	slg%	bb	hbp	SO	gdp	ob%	sf	sh	sb-att	po	а	e	fld%
TOTAL       261       79-71       264       35       69       16       0       4       19       3.67       30       7       30       4       34       3       4       10-12       45       12.6       11       .940         Glasscock, JJ         Year       avg gp-gs       ab       r       h       b       b       h       b       h       b       h       h       b       h	2023	.260	53-45	169	24	44	12	0	3	27	65	.385	23	6	20	3	.367	1	0	3-4	23	84	10	.915	
Glasscock, JJ           Year         avg pp-gs ab r         h         2b         3b         hr         rbl         bl         so         gdg ob%         si sh         sb         r         h         2b         3b         hr         rbl         sign ddp         ob%         si sh         sb         r         h         2b         3b         hr         rbl         sign ddp         ob%         sign ddp	2024	.263	26-26	95	11	25	4	0	1	14	32	.337	7	1		1	.314		4	7-8	22	42	1	.985	
Year         avg gp-gs         ab         r         h         2b         3b         hr         rbi         lb         slo         hbp         so         gdp         ob%         sf         sh         sb-all         po         a         e         fid%           Guzman, Armani           2024         .063         17-2         16         5         1         0         0         0         1         .063         1         1         9         0         .167         0         0         7.7         9         5         0         0         0         1         .063         1         1         9         0         .167         0         0         7.7         9         5         0         1.000           Hagaman, David           Year         avg         gp-gs         ab         r         h         2b         3b         hr         rh         2b         3b         hr         rh         2b         3b         hr         rh         2b         3b         hr         rh         rh         b         slo         0         0         0         0         0         0         0         0	TOTAL	.261	79-71	264	35	69	16	0	4	41	97	.367	30	7	30	4	.349	3	4	10-12	45	126	11	.940	
Guzman, Armani           Year         avg qp-gs         ab         r         h         2b         3b         hr         rbi         tb         slg%         bb         hbp         so         gdp         ob%         sf         sh         sb-all         po         a         e         fld%           2024         .063         17-2         16         5         1         0         0         0         1         .063         1         1         9         0         .167         0         0         7.7         9         5         0         1.000           Hagaman, David           Year         avg qp-gs         ab         r         h         2b         3b         hr         rbi         bl slg%         bb         hbp         so         gdp         ob         .0         0 <th< td=""><td></td><td></td><td></td><td></td><td></td><td></td><td></td><td></td><td>Glá</td><td>asso</td><td>cocł</td><td>k, JJ</td><td></td><td></td><td></td><td></td><td></td><td></td><td></td><td></td><td></td><td></td><td></td><td></td></th<>									Glá	asso	cocł	k, JJ													
Year         avg gp gs         ab         r         h         2b         3b         hr         rbi<         1b<         sig%         bb         hbp         so         gdp         ob%         sf         sh         sb-alt         po         a         e         fld%           2024         .063         17-2         16         5         1         0         0         0         1         .063         1         1         9         0         .167         0         0         7-7         9         5         0         1.000           Upp         ab         r         h         2b         3b         hr         rbi         tb         slg%         bb         hbp         so         gdp         ob%         sf         sh         sb-alt         po         a         e         fld%           2023         .000         0-0         0	Year	avo	gp-gs	ab	r	h	2b	3b	hr	rbi	tb	slg%	bb	hbp	SO	gdp	ob%	sf	sh	sb-att	po	а	e	fld%	
Year         avg gp gs         ab         r         h         2b         3b         hr         rbi<         1b<         sig%         bb         hbp         so         gdp         ob%         sf         sh         sb-alt         po         a         e         fld%           2024         .063         17-2         16         5         1         0         0         0         1         .063         1         1         9         0         .167         0         0         7-7         9         5         0         1.000           Upp         ab         r         h         2b         3b         hr         rbi         tb         slg%         bb         hbp         so         gdp         ob%         sf         sh         sb-alt         po         a         e         fld%           2023         .000         0-0         0									Guz	mar	ηΔ	rmani	i			1									
2024       .063       17-2       16       5       1       0       0       0       1       .063       1       1       9       0       .167       0       0       7-7       9       5       0       1.000         Hagaman, David         Year       avg qp-gs       ab       r       h       2b       3b       hr       rbit       tb       sig%       bb       hbp       so       qdp       ob       0									Ouz	mai	1, 1	IIIIaIII	I			I									
TOTAL       .063       17-2       16       5       1       0       0       0       1       .063       1       1       9       0       .167       0       0       7-7       9       5       0       1.000         Hagaman, David         Year       avg gp-gs       ab       r        2b       3b       hr       risi       b       sige bit help so gdp ob% sf sh sb-alt       po       a       e fid%         2023       .000       .00       0 <td></td> <td></td> <td></td> <td></td> <td>r</td> <td></td>					r																				
Hagaman, David           Year         avg qp-qs         ab         r         h         2b         3b         hr         rbi         b         sig%         bb         hbp         so         qdp         ob%         sf         sh         sb-att         po         a         c         fld%           2023         .000         0-0         0							-	-	-	-			-			-			-						
Year         avq         gp-qs         ab         r         h         2b         3b         hr         rbi         tb         slg%         bb         hbp         so         qdp         ob%         sf         sh         sb-alt         po         a         e         fl/4           2023         .000         0-0         0	TOTAL	.063	17-2	16	5	1	0	0	0	0	1	.063	1	1	9	0	.167	0	0	1-1	9	5	0	1.000	
2023       .000       0.0       0									Hag	ama	an, I	David				l									
2024 TOTAL       .000       0-0       0	Year	avç	gp-gs	ab	r	h	2b	3b	hr	rbi	tb	slg%	bb	hbp	SO	gdp	ob%	sf	sh	sb-att	po	а	e	fld%	
TOTAL       .000       0-0       0	2023	.000	0-0	0	0	0	0	0	0	0	0	.000	0	0	0	0	.000	0	0	0-0	2	3	2	.714	
Year         era         w-l         app         gs         cq         sho         ip         r         er         bb         so         2b         3b         hr         bf         bavg         wp         hbb         bk         sfa         sha           2023         3.52         1-2         22         1         0         0/0         0         38.1         23         17         15         18         40         3         1         2         156         .174         4         2         0         3         1           2024         6.04         1-3         10         1         0         0/1         1         28.1         24         20         19         15         40         3         1         2         128         .229         4         4         0         1         3           TOTAL         4.59         2-5         32         2         0         0/1         1         66.2         47         37         34         33         80         6         2         4         284         .991           2022         .244         54.54         176         34         43         10         0 </td <td>2024</td> <td>.000</td> <td>0-0</td> <td>0</td> <td></td> <td></td> <td>0</td> <td>0</td> <td>0</td> <td>0</td> <td>0</td> <td>.000</td> <td>0</td> <td>0</td> <td>0</td> <td>0</td> <td>.000</td> <td>0</td> <td>0</td> <td>0-0</td> <td>1</td> <td>5</td> <td></td> <td></td>	2024	.000	0-0	0			0	0	0	0	0	.000	0	0	0	0	.000	0	0	0-0	1	5			
2023       3.52       1-2       22       1       0       0/0       0       38.1       23       17       15       18       40       3       1       2       156       .174       4       2       0       3       1         2024       6.04       1-3       10       1       0       0/1       1       28.1       24       20       19       15       40       3       1       2       128       .229       4       4       0       1       3         TOTAL       4.59       2-5       32       2       0       0/1       1       66.2       47       37       34       33       80       6       2       4       284       .198       8       6       0       4       4         Hussey, Grant           2022     .244     54-54     176       34       43       10       0       11       35       86       .489       30       10       69       2       .379       3       1       1-3       434       28       4       .991         2023       .254       55-51       181       36       46 <td< td=""><td>TOTAL</td><td>.000</td><td>0-0</td><td>0</td><td>0</td><td>0</td><td>0</td><td>0</td><td>0</td><td>0</td><td>0</td><td>.000</td><td>0</td><td>0</td><td>0</td><td>0</td><td>.000</td><td>0</td><td>0</td><td>0-0</td><td>3</td><td>8</td><td>2</td><td>.846</td></td<>	TOTAL	.000	0-0	0	0	0	0	0	0	0	0	.000	0	0	0	0	.000	0	0	0-0	3	8	2	.846	
2024       6.04       1-3       10       1       0       0/1       1       28.1       24       20       19       15       40       3       1       2       128       .229       4       4       0       1       3         TOTAL       4.59       2-5       32       2       0       0/1       1       66.2       47       37       34       33       80       6       2       4       284       .198       8       6       0       4       4         Hussey, Grant           Year       avg qp-qs       ab       r       h       2b       3b       hr       rbi       tb       slg%       bb       hbp       so       gdp       ob%       sf       sh       sb-att       po       a       e       fld%         2022       .244       54-54       176       34       43       10       0       11       35       86       .489       30       10       69       2       .379       3       1       1-3       434       28       4       .991         2023       .254       55-51       181       36 <td>Year</td> <td>era</td> <td>1 w - I</td> <td>app</td> <td>gs</td> <td>сg</td> <td>sho</td> <td>SV</td> <td></td> <td>ip</td> <td>h</td> <td>r er</td> <td>r bb</td> <td>) SO</td> <td>2</td> <td>b 3k</td> <td><u>hr</u></td> <td>t</td> <td>of</td> <td>bavg</td> <td>wp hb</td> <td>p bl</td> <td>&lt; sf</td> <td>a sha</td>	Year	era	1 w - I	app	gs	сg	sho	SV		ip	h	r er	r bb	) SO	2	b 3k	<u>hr</u>	t	of	bavg	wp hb	p bl	< sf	a sha	
TOTAL       4.59       2-5       32       2       0       0/1       1       66.2       47       37       34       33       80       6       2       4       284       .198       8       6       0       4       4         Hussey, Grant         Year       avg qp-qs       ab       r       h       2b       3b       hr       rbi       tb       slg%       bb       hbp       so       qdp       ob%       sf       sh       sb-att       po       a       e       fld%         2022       .244       54-54       176       34       43       10       0       11       35       86       .489       30       10       69       2       .379       3       1       1-3       434       28       4       .991         2023       .254       55-51       181       36       46       12       0       14       46       100       .552       31       11       72       2       .393       1       0       0-0       410       19       8       .982         2024       .276       25-22       76       1	2023	3.52	1-2	22	1	0	0/0	0	38	.1 :	23	17 15	5 18	40		<b>3</b> 1	12	15	6	.174	4	2 (	)	31	
Hussey, Grant         Year       avg gp-gs       ab       r       h       2b       3b       hr       rbi       tb       slg%       bb       hbp       so       gdp       ob%       sf       sh       sb-att       po       a       e       fld%         2022       .244       54-54       176       34       43       10       0       11       35       86       .489       30       10       69       2       .379       3       1       1-3       434       28       4       .991         2023       .254       55-51       181       36       46       12       0       14       46       100       .552       31       11       72       2       .393       1       0       0-0       410       19       8       .982         2024       .276       25-22       76       14       21       5       0       6       16       44       .579       9       4       25       0       .370       3       1       4-4       136       9       0       1.000         Jamison, Aaron         Jamison, Aaron <th c<="" td=""><td>2024</td><td>6.04</td><td>1-3</td><td>10</td><td>1</td><td>0</td><td>0/1</td><td>1</td><td>28</td><td>.1 :</td><td>24</td><td>20 19</td><td>9 15</td><td>5 40</td><td></td><td></td><td></td><td>12</td><td>8</td><td>.229</td><td>4 4</td><td>4 (</td><td>)</td><td></td></th>	<td>2024</td> <td>6.04</td> <td>1-3</td> <td>10</td> <td>1</td> <td>0</td> <td>0/1</td> <td>1</td> <td>28</td> <td>.1 :</td> <td>24</td> <td>20 19</td> <td>9 15</td> <td>5 40</td> <td></td> <td></td> <td></td> <td>12</td> <td>8</td> <td>.229</td> <td>4 4</td> <td>4 (</td> <td>)</td> <td></td>	2024	6.04	1-3	10	1	0	0/1	1	28	.1 :	24	20 19	9 15	5 40				12	8	.229	4 4	4 (	)	
Year         avg qp-qs         ab         r         h         2b         3b         hr         rbi<         tb         slg%         bb         hbp         so         qdp         ob%         sf         sh         sb-att         po         a         e         fld%           2022         .244         54-54         176         34         43         10         0         11         35         86         .489         30         10         69         2         .379         3         1         1-3         434         28         4         .991           2023         .254         55-51         181         36         46         12         0         14         46         100         .552         31         11         72         2         .393         1         0         0-0         410         19         8         .982           2024         .276         25-22         76         14         21         5         0         6         16         44         .579         9         4         25         0         .370         3         1         4-4         136         9         0         1.000	TOTAL	4.59	2-5	32	2	0	0/1	1	66	.2	47	37 34	1 33	80		6 2	2 4	28	4	.198	8	6 (	)	4 4	
2022       .244       54-54       176       34       43       10       0       11       35       86       .489       30       10       69       2       .379       3       1       1-3       434       28       4       .991         2023       .254       55-51       181       36       46       12       0       14       46       100       .552       31       11       72       2       .393       1       0       0-0       410       19       8       .982         2024       .276       25-22       76       14       21       5       0       6       16       44       .579       9       4       25       0       .370       3       1       4-4       136       9       0       1.000         TOTAL       .254       134-127       433       84       110       27       0       31       97       230       .531       70       25       166       4       .383       7       2       5-7       980       56       12       .989         Jamison, Aaron         Year       avg qp-qs       ab       r <td< td=""><td></td><td></td><td></td><td></td><td></td><td></td><td></td><td></td><td>Нu</td><td>sse</td><td>y, G</td><td>irant</td><td></td><td></td><td></td><td>l</td><td></td><td></td><td></td><td></td><td></td><td></td><td></td><td></td></td<>									Нu	sse	y, G	irant				l									
2022       .244       54-54       176       34       43       10       0       11       35       86       .489       30       10       69       2       .379       3       1       1-3       434       28       4       .991         2023       .254       55-51       181       36       46       12       0       14       46       100       .552       31       11       72       2       .393       1       0       0-0       410       19       8       .982         2024       .276       25-22       76       14       21       5       0       6       16       44       .579       9       4       25       0       .370       3       1       4-4       136       9       0       1.000         TOTAL       .254       134-127       433       84       110       27       0       31       97       230       .531       70       25       166       4       .383       7       2       5-7       980       56       12       .989         Jamison, Aaron         Year       avg qp-qs       ab       r <td< td=""><td>Year</td><td>avo</td><td>ap-as</td><td>ab</td><td>r</td><td>h</td><td>2b</td><td>3b</td><td>hr</td><td>rbi</td><td>tb</td><td>sla%</td><td>bb</td><td>hbp</td><td>SO</td><td>adp</td><td>ob%</td><td>sf</td><td>sh</td><td>sb-att</td><td>na</td><td>а</td><td>e</td><td>fld%</td></td<>	Year	avo	ap-as	ab	r	h	2b	3b	hr	rbi	tb	sla%	bb	hbp	SO	adp	ob%	sf	sh	sb-att	na	а	e	fld%	
2023       .254       55-51       181       36       46       12       0       14       46       100       .552       31       11       72       2       .393       1       0       0-0       410       19       8       .982         2024       .276       25-22       76       14       21       5       0       6       16       44       .579       9       4       25       0       .370       3       1       4-4       136       9       0       1.000         TOTAL       .254       134-127       433       84       110       27       0       31       97       230       .531       70       25       166       4       .383       7       2       5-7       980       56       12       .989         Jamison, Aaron         Year       avg gp-gs       ab       r       h       2b       3b       hr       r       h       2b       3b       hr       r       h       2b       3b       hr       h					-																				
2024       .276       25-22       76       14       21       5       0       6       16       44       .579       9       4       25       0       .370       3       1       4-4       136       9       0       1.000         TOTAL       .254       134-127       433       84       110       27       0       31       97       230       .531       70       25       166       4       .383       7       2       5-7       980       56       12       .989         Year       avg gp-gs       ab       r       h       2b       3b       hr       rbit       tb       slg%       bb       hbp       so       gdp       ob%       sf       sh       sb-att       po       a       e       fld%         2024       .270       17-9       37       10       10       1       1       3       13       22       .595       4       1       16       0       .357       0       2       4-5       15       0       0       1.000																									
Year       avg qp-qs       ab       r       h       2b       3b       hr       rbi<       tb       slg%       bb       hbp       so       gdp       ob%       sf       sh       sb-att       po       a       e       fld%         2024       .270       17-9       37       10       10       1       1       3       13       22       .595       4       1       16       0       .357       0       2       4-5       15       0       0       1.000																									
Year         avg qp-qs         ab         r         h         rbi         tb         slg%         bb         hbp         so         gdp         ob         st         st         st         po         a         e         fld%           2024         .270         17-9         37         10         1         1         3         13         22         .595         4         1         16         0         .357         0         2         4-5         15         0         0         1.000					84		27	0	31	97	230		70	25		4			2	5-7		56			
2024         .270         17-9         37         10         10         1         3         13         22         .595         4         1         16         0         .357         0         2         4-5         15         0         0         1.000									Jan	niso	n, A	aron													
2024         .270         17-9         37         10         10         1         3         13         22         .595         4         1         16         0         .357         0         2         4-5         15         0         0         1.000	Year	avo	00-05	ah	r	h	2b	3b	hr	rbi	th	sla%	bb	hbp	50	adp	ob%	sf	sh	sb-att	po	а	ρ	fld%	
					10													-							
													-												





# **Individual Career History**



							Vá	an K	emp	ben	, Ga	vin												
Year	avo	ap-as	ab	r	h	2b	3b	hr	rbi	tb	slq9	5 bb	hbp	50	adp	ob%	sf s	h sb	o-att		po	а	е	fld%
2023	.000	0-0	0	0	0	0	0	0	0	0				0	0	.000			)-0		0	2	1	.667
2024	.000	0-0	0	0	0	0	0	0	0	0	.000			0	0	.000			)-0		1	4	1	.833
TOTAL	.000	0-0	0	0	0	0	0	0	0	0	.000	) 0	0	0	0	.000	0	0 0	0-0		1	6	2	.778
Year	era	W -	app	gs	сg	sho	SV		іp	h	r	er b	b so	) 2t	) 3b	hr	bf	bav	g	wp	hbp	bk	sfa	a sha
2023	5.13	3-0	12	4	0	0/1	1	26	1 2	3	16	15 1	3 2	5	5 C	3	119	.23		1	5	1	0	1
2024	5.29	5-1	9	3	0	0/2	0	17.			10		2 22	2 (	) (	) 4	77	.21	0	3	3	0	0	0 (
TOTAL	5.19	8-1	21	7	0	0/3	1	43	1 3	6	26	25 2	5 43	3 5	5 C	) 7	196	.22	2	4	8	1	0	) 1
								Ki	ng,	Sky	ylar													
Year	avg	gp-gs	ab	r	h	2b	3b	hr	rbi	tb	slg9	5 bb	hbp	SO	gdp	ob%	sf s	h sb	o-att		ро	а	е	fld%
2023	.227	17-2	22	4	5	1	0	0	3	6	.273	30	0	2	0	.227	0	0 0	)-0		10	0	0 -	1.000
2024	.235	27-22	81	15	19	1	0	2	11	26	.32	I 11	2	15	2	.337	1	1 8	-11		52	1	2	.964
TOTAL	.233	44-24	103	19	24	2	0	2	14	32	.31	11	2	17	2	.316	1	1 8	-11		62	1	2	.969
								Kon	opic	ots,	Ton	у												
Year	avg	gp-gs	ab	٢	h	2b	3b	hr	rbi	tb	slg%	5 bb	hbp	SO	gdp	ob%	sf s	h sb	o-att		ро	а	е	fld%
								Kre	sser	, В	rodi	e												
Year	avq	ap-as	ab	r	h	2b	3b	hr	rbi	th	slq9	5 hh	hbp	5.0	qdp	ob%	sfs	h sb	n-att		ро	а	P	fld%
2024		15-11	45	6	11	2	0	1	7	16				9	0	.358			-1		23	20		.956
TOTAL		15-11	45	6	11	2	0	1	7	16				9	0	.358			-1		23	20		.956
							Lu	ıms	den.	, B€	enjar	nin												
Year	avq	ap-as	ab	r	h	2b	3b	hr	rbi	tb	slq9	5 bb	hbp	SO	adp	ob%	sf s	h sb	)-att		po	а	e	fld%
2024	253	28-28	99	17	25	6	0	4	16	43	.434	17	0	27	1	.359	1	2 2	2-2		45	3		.980
TOTAL		28-28	99	17	25	6	0	4	16	43				27	1	.359			2-2		45	3		.980
								Ly	mar	ı, L	uke													
Year	avg	gp-gs	ab	٢	h	2b	3b	hr	rbi	tb	slg9	5 bb	hbp	SO	gdp	ob%	sf s	h sb	o-att		ро	а	e	fld%
Year	era	w -l	app	qs	са	sho	SV		ip	h	r	er b	b so	) 2t	) 3b	) hr	bf	bav	a	gw	hhp	bk	sfa	a sha
2024	27.00	0-0	1	0	0	0/0	0	1.	1	1	3		1 1				6	.25	0	0	1	1	0	
TOTAL	27.00		1	0	0	0/0	0	1		1	3		1				6	.25		0	1	1	0	

Mountaineers.



# Individual Career History



**>** 

Year         avg gp-gs         ab         r         h         20         3b         h         rb         1b         5b         bb         <									Ma	jor, <i>i</i>	٩id	an													
2022       .000       0-0       0	Year	avo	ap-as	ab	r	h	2b	3b	hr	rbi	tb	sla%	bb	hbp	SO	adp	ob%	sf sh	ı sb-at	tt	DO	а	е	fld%	
2024       .000       0.0       0					0																				
TOTAL       .000       0.0       0	2023	.000	0-0	0	0	0	0	0	0	0	0	.000	0	0	0	0	.000	0 0	0-0		4	5	01	.000	
Year         or         or         or         or         or         or         or         b         so         2b         hr         b         to         to <thto< th="">         to         to         to<!--</td--><td>2024</td><td>.000</td><td>0-0</td><td>0</td><td>0</td><td>0</td><td>0</td><td></td><td>0</td><td>0</td><td>0</td><td>.000</td><td>0</td><td>0</td><td>0</td><td>0</td><td>.000</td><td>0 0</td><td>0-0</td><td></td><td>1</td><td>6</td><td>1</td><td>.875</td></thto<>	2024	.000	0-0	0	0	0	0		0	0	0	.000	0	0	0	0	.000	0 0	0-0		1	6	1	.875	
2022       3 49       3-0       11       5       0       0/1       0       28.1       17       12       11       21       31       5       1       4       120       .175       3       1       0       0       1         2023       4.88       4.2       21       3       0       00       2       48.0       44       31       16       15       6       172       212       3       0       0       2       18.1       1       16       53       8       1       7       20       0       1       0       6       172       11       10       1       0       0       0       0       0       0       1       0 </td <td>TOTAL</td> <td>.000</td> <td>0-0</td> <td>0</td> <td>0</td> <td>0</td> <td>0</td> <td>0</td> <td>0</td> <td>0</td> <td>0</td> <td>.000</td> <td>0</td> <td>0</td> <td>0</td> <td>0</td> <td>.000</td> <td>0 0</td> <td>0-0</td> <td></td> <td>6</td> <td>16</td> <td>1</td> <td>.957</td>	TOTAL	.000	0-0	0	0	0	0	0	0	0	0	.000	0	0	0	0	.000	0 0	0-0		6	16	1	.957	
2023       4.88       4-2       21       3       0       0/0       2       4.80       44       31       26       14       59       8       1       7       207       244       5       7       1       0       6         2024       3.64       3.2       7       7       0       0/1       0       42.0       33       18       17       16       53       8       1       6       172       2.16       3       2       0       0       1         TOTAL       4.11       10-4       39       15       0       0/2       2       118.1       94       61       54       51       143       21       3       17       499       2.19       11       10       1       0       8         Marcit, Alex         Meyer, Chase         Year       avg gp-gs       ab       r       h <r></r> r       b       h <r r="">       r       er       bb       h       r       er       hd%       b       hbp       so       gdp       ob%       sf       sh       sh       sh       sh       sh       fd%       fb       hb<!--</td--><td>Year</td><td>era</td><td>W - I</td><td>app</td><td>gs</td><td>сg</td><td>sho</td><td>SV</td><td>iŗ</td><td>o h</td><td></td><td>r er</td><td>bb</td><td>S O</td><td>2b</td><td>3b</td><td>hr</td><td>bf</td><td>bavg</td><td>wp</td><td>hbp</td><td>bk</td><td>sfa</td><td>sha</td></r>	Year	era	W - I	app	gs	сg	sho	SV	iŗ	o h		r er	bb	S O	2b	3b	hr	bf	bavg	wp	hbp	bk	sfa	sha	
2024       3.64       3.2       7       7       7       0       0/1       0       42.0       33       18       17       16       53       8       1       6       172       216       3       2       0       0       1         TOTAL       4.11       10.4       39       15       0       0/2       2       118.1       94       61       53       8       1       6       172       216       3       2       0       0       1       0       8         Marc1. Alex                 Year       avg gp.gs       ab       r       h       2b       3b       hr <rbody>       rb       slg%       bb       hbp       so       gdp       ob%       sf       sh       sb       a       e       fld%         Year       era       w-1       app       gs       cg       sho       sv       ip       h       r       er       erb       so       gp       0       0       0       0       0       0       0       0       0       0       0       0       0       0       0       0       0</rbody>		3.49	3-0	11	5	0	0/1	0	28.7	1 17	1	2 11	21	31	5	1	4	120	.175	3	1	0	0	1	
TOTAL       4.11       10.4       39       15       0       0/2       2       118.1       94       61       54       51       143       21       3       17       499       2.19       11       10       1       0       8         Year       avg gp-gs       ab       r       h       2b       3b       hr       rbi       tb       sig%       bb       hbp       so       gdp ob%       sf sh       sb-ait       po       a       e       fid%         Year       avg gp-gs       ab       r       h       2b       3b       hr       rbi       tb       sig%       bb       hbp       so       gdp ob%       sf sh       sb-ait       po       a       e       fid%         Year       avg gp-gs       ab       r       h       2b       3b       hr       rbi       tb       sig%       bb       hbp       so       gdp ob%       sf sh       sb-ait       po       a       e       fid%       bb       hbp       so       gdp ob%       sf sh       sb-ait       po       a       e       fid%       bb       hbp       so       gdp ob%       sf sh       sb-ait <thp< td=""><td></td><td>4.88</td><td></td><td></td><td></td><td></td><td></td><td></td><td></td><td></td><td></td><td></td><td></td><td></td><td></td><td></td><td></td><td></td><td></td><td></td><td></td><td></td><td></td><td></td></thp<>		4.88																							
Year         avg gp-gs         ab         r         h         2b         3b         hr         rbi         tb         slg%         bb         hbp         so         gdp         ob%         sf         sh         sb-att         po         a         e         fld%           Year         avg         gp-gs         ab         r         h         2b         3b         hr         rbi         tb         slg%         bb         hbp         so         gdp         ob%         sf         sh         sb-att         po         a         e         fld%           Year         avg         gp-gs         ab         r         h         r         er         bb         so         gdp         ob         hs         fs         sh         sh         tf         fs         sh         st         st         fs         sh																									
Year         avg gp-gs         ab         r         h         2b         3b         hr         rbi         tb         slg%         bb         bb         so         gdp         ob%         sf         sh         sb-att         po         a         e         fld%           Year         avg         gp-gs         ab         r         h         2b         3b         hr         rbi         tb         slg%         bb         hbp         so         gdp         ob%         sf         sh         sb-att         po         a         e         fld%           Year         era         w-4         app         gs         cg         sho         r         er         bb         so         2b         3b         hr         bf         bavg         wp         hbp         bk         sf         sha           2024         6.75         0.0         5         0	TOTAL	4.11	10-4	39	15	0	0/2	2	118.1	1 94	6	1 54	51	143	21	3	17	499	.219	11	10	1	0	8	
Year         avg qp-gs         ab         r         h         2b         3b         hr         rbi         tb         slg%         bb         hbp         so         gdp         obs         sf         sh         sb-att         po         a         e         fld%           Year         era         w-l         app         qs         cg         sho         sv         ip         h         r         er         bb         so         2b         3b         hr         bf         bavg         wp         hbp         bb         hbp         so         2b         3b         hr         bf         bavg         wp         hbp         bk         sf         sh									Ma	arot,	Ale	ЭX													
Year         avg         gp-gs         ab         r         h         2b         3b         hr         rbi<         tb         slg%         bb         hbp         so         gdp         ob%         sf         sh         sb-att         po         a         e         fld%           Year         era         w-l         app         gs         cg         sh         st         r         r         er         eb         so         gdp         obs         st         st </td <td>Year</td> <td>avg</td> <td>gp-gs</td> <td>ab</td> <td>r</td> <td>h</td> <td>2b</td> <td>3b</td> <td>hr</td> <td>rbi</td> <td>tb</td> <td>slg%</td> <td>bb</td> <td>hbp</td> <td>SO</td> <td>gdp</td> <td>ob%</td> <td>sf st</td> <td>ı sb-at</td> <td>tt</td> <td>ро</td> <td>а</td> <td>е</td> <td>fld%</td>	Year	avg	gp-gs	ab	r	h	2b	3b	hr	rbi	tb	slg%	bb	hbp	SO	gdp	ob%	sf st	ı sb-at	tt	ро	а	е	fld%	
Year         era         w-l         app         gs         cg         sho         sv         ip         n         r         er         bb         so         2b         3b         hr         bf         bavg         wp         hbp         bk         sfa         sha           2024         6.75         0.0         5         0         0         0/1         0         5.1         3         4         4         5         9         0         0         23         .167         1         0 <t< td=""><td></td><td></td><td></td><td></td><td></td><td></td><td></td><td></td><td>Me</td><td>yer, (</td><td>Cha</td><td>ase</td><td></td><td></td><td></td><td></td><td></td><td></td><td></td><td></td><td></td><td></td><td></td><td></td></t<>									Me	yer, (	Cha	ase													
2024       6.75       0-0       5       0       0/1       0       5.1       3       4       4       5       9       0       0       23       .167       1       0       0       0       0         OTTAL       6.75       0-0       5       0       0/1       0       5.1       3       4       4       5       9       0       0       23       .167       1       0	Year	avg	gp-gs	ab	ſ	h	2b	3b	hr	rbi	tb	slg%	bb	hbp	SO	gdp	ob%	sf st	ı sb-at	tt	ро	а	е	fld%	
TOTAL       6.75       0-0       5       0       0       01       0       5.1       3       4       4       5       9       0       0       23       .167       1       0       0       0       0         Year       avg qp-qs       ab       r       h       2b       3b       hr       rbi       tb       slq%       bb       hbp       so qdp       ob%       sf       sh       sh       at       a       e       fld%         2024       .000       0-0       0	Year	era	W -	app	qs	сq	sho	SV	iţ	o h		r er	bb	SO	2b	3b	hr	bf	bavg	wp	hbp	bk	sfa	sha	
TOTAL       6.75       0-0       5       0       0       01       0       5.1       3       4       4       5       9       0       0       23       .167       1       0       0       0       0         Year       avg qp-qs       ab       r       h       2b       3b       hr       rbi       tb       slq%       bb       hbp       so qdp       ob%       sf       sh       sh       at       a       e       fld%         2024       .000       0-0       0								0														0			
Year         avg qp-qs         ab         r         h         2b         3b         hr         rbi<         tb         slq%         bb         hbp         so         qdp         ob%         sf         sh         sb-att         po         a         e         fld%           2024         .000         0-0         0 <t< td=""><td></td><td></td><td></td><td></td><td></td><td></td><td></td><td></td><td></td><td></td><td></td><td></td><td></td><td></td><td></td><td></td><td></td><td></td><td></td><td></td><td></td><td></td><td></td><td></td></t<>																									
2024       .000       0-0       0								C	Dlive	r, Ha	m b	letor	l												
TOTAL       .000       0-0       0	Year	avg	gp-gs	ab	r	h	2b	3b	hr	rbi	tb	slg%	bb	hbp	SO	gdp	ob%	sf sh	ı sb-at	tt	ро	а	е	fld%	
Year       era       w-l       app       qs       cq       sho       sv       ip       h       r       er       bb       so       2b       3b       hr       bf       bavq       wp       hbb       bk       sfa       sha         2024       3.98       2-1       9       0       0       0/1       2       20.1       16       9       9       11       21       2       0       3       89       .213       0       3       0 <td>2024</td> <td>.000</td> <td>0-0</td> <td>0</td> <td>0</td> <td>0</td> <td>0</td> <td>0</td> <td>0</td> <td>0</td> <td>0</td> <td>.000</td> <td>0</td> <td>0</td> <td>0</td> <td>0</td> <td>.000</td> <td>0 0</td> <td>0-0</td> <td></td> <td>0</td> <td>4</td> <td>01</td> <td>.000</td>	2024	.000	0-0	0	0	0	0	0	0	0	0	.000	0	0	0	0	.000	0 0	0-0		0	4	01	.000	
2024       3.98       2-1       9       0       0.0/1       2       20.1       16       9       9       11       21       2       0       3       89       .213       0       3       0       0       0         TOTAL       3.98       2-1       9       0       0       0/1       2       20.1       16       9       9       11       21       2       0       3       89       .213       0       3       0       0       0       0         Year       avq       gp-gs       ab       r       h       2b       3b       hr       rbi       tb       slg%       bb       hbp       so       gdp       ob%       sf       sh       sb-att       po       a       e fid%         Year       avq       gp-gs       ab       r       h       2b       3b       hr       rbi       tb       slg%       bb       hbp       so       gdp       ob%       sf       sh       sb-att       po       a       e fid%         Year       avq       gp-gs       ab       r       h       2b       3b       hr       rbi       slg%       b	TOTAL	.000	0-0	0	0	0	0	0	0	0	0	.000.	0	0	0	0	.000	0 0	0-0		0	4	01	.000	
TOTAL       3.98       2-1       9       0       0 /1       2       20.1       16       9       9       11       21       2       0       3       89       .213       0       3       0       0       0         Pack, Lincoln         Year       avq gp-gs       ab       r       h       2b       3b       hr       r       pack, Lincoln         Year       avq gp-gs       ab       r       h       2b       3b       hr       r       h       a       efficit         Year       avq gp-gs       ab       r       b       b       hb       b       b       b       a       a       a <th col<="" td=""><td>Year</td><td>era</td><td>w -1</td><td>app</td><td>gs</td><td>сg</td><td>sho</td><td>SV</td><td>i</td><td>o h</td><td></td><td>r er</td><td>bb</td><td>SO</td><td>2b</td><td>3b</td><td>hr</td><td>bf</td><td>bavg</td><td>wp</td><td>hbp</td><td>bk</td><td>sfa</td><td>sha</td></th>	<td>Year</td> <td>era</td> <td>w -1</td> <td>app</td> <td>gs</td> <td>сg</td> <td>sho</td> <td>SV</td> <td>i</td> <td>o h</td> <td></td> <td>r er</td> <td>bb</td> <td>SO</td> <td>2b</td> <td>3b</td> <td>hr</td> <td>bf</td> <td>bavg</td> <td>wp</td> <td>hbp</td> <td>bk</td> <td>sfa</td> <td>sha</td>	Year	era	w -1	app	gs	сg	sho	SV	i	o h		r er	bb	SO	2b	3b	hr	bf	bavg	wp	hbp	bk	sfa	sha
Pack, Lincoln         Year       avg gp-gs ab r h 2b 3b hr rbi tb slg% bb hbp so gdp ob% sf sh sb-att po a e fld%         Perazza, Michael         Year       avg gp-gs ab r h 2b 3b hr rbi tb slg% bb hbp so gdp ob% sf sh sb-att po a e fld%         Year       avg gp-gs ab r h 2b 3b hr rbi tb slg% bb hbp so gdp ob% sf sh sb-att po a e fld%         2024       .229 17-11       48 3 11 3 0 1 7 17 .354 2 1 12 1 .275 0 0 0.221 12 1 0.1.000	2024	3.98	2-1	9	0	0	0/1	2	20.1	1 16	1	99	11	21	2	0	3	89	.213	0	3	0	0	0	
Year       avg gp-gs       ab       r       h       2b       3b       hr       rbi       tb       slg%       bb       hbp       so       gdp       ob%       sf       sh       sb-att       po       a       e       fld%         Perazza, Michael         Year       avg       gp-gs       ab       r       h       2b       3b       hr       rbi       tb       slg%       bb       hbp       so       gdp       ob%       sf       sh       sb-att       po       a       e       fld%         2024       .229       17-11       48       3       11       3       0       1       7       17       .354       2       1       12       1       .275       0       0       0-2       12       1       01.000	TOTAL	3.98	2-1	9	0	0	0/1	2	20.7	1 16	1	99	11	21	2	0	3	89	.213	0	3	0	0	0	
Year         avg gp-gs         ab         r         h         2b         3b         hr         rbi         tb         slg%         bb         hbp         so         gdp         ob         statt         po         a         e         fild%           2024         .229         17-11         48         3         11         3         0         1         7         17         .354         2         1         12         1         .275         0         0         0-2         12         1         0         1.000									Pac	ck, L	inc	oln													
Year         avq qp-qs         ab         r         hr         rbi         tb         slq%         bb         hbp         so         gdp         obs         st         sb-att         po         a         e         fld%           2024         .229         17-11         48         3         11         3         0         1         7         17         .354         2         1         12         1         .275         0         0         0-2         12         1         0         1.000	Year	avg	gp-gs	ab	r	h	2b	3b	hr	rbi	tb	slg%	bb	hbp	SO	gdp	ob%	sf sh	ı sb-at	tt	ро	а	е	fld%	
2024         .229 17-11         48         3         11         3         0         1         7         17         .354         2         1         12         1         .275         0         0         0-2         12         1         0         1.000									Pera	zza,	Mic	hael													
2024         .229 17-11         48         3         11         3         0         1         7         17         .354         2         1         12         1         .275         0         0         0-2         12         1         0         1.000	Year	avo	ap-as	ab	r	h	2b	3b	hr	rbi	tb	sla%	bb	hbp	so	adp	ob%	sf sh	ı sb-at	tt	po	а	е	fld%	
					3																· · · · ·				
		.229	17-11	48					1	7	17			1		1		0 0	0-2			1			



**Individual Career History** 



								Po	rco	, R	obk	су												
Year	avq	qp-qs	ab	r	h	2b	3b	hr	rbi	tk	) S	la%	bb	hhn	SO	qdp	ob%	sf sl	n sb-a	++	po	а	ρ	fld%
2023	.000	<u>99 93</u> 0-0	0	0	0		0	0	0			000	0	0	0	0	.000		0 0-0		2	2		1.000
TOTAL	.000	0-0	0	0	0	0	0	0	0	(	). C	000	0	0	0	0	.000	0	0-0	1	2	2	01	000.1
Year	era	W -	app	gs	сg	sho	SV	i	р	h	r	er	bb	SO	21	5 3b	hr	bf	bavg	wp	hbp	bk	sfa	sha
2023	7.50	4-1	16	7	0	0/1	0	36.	0	34	32	30	29	44	7	7 0	7	172	.239	3	1	0	0	0
2024	5.40	1-1	4	0	0	0/1	0	3.		3	2	2	6	3				18	.273	1	0	0	0	
TOTAL	7.32	5-2	20	7	0	0/2	0	39.	1	37	34	32	35	47	8	3 C	8	190	.242	4	1	0	0	1
								Sai	uv€	e, Lo	oga	an												
Year	avg	gp-gs	ab	r	h	2b	3b	hr	rbi	tk	) S	lg%	bb	hbp	SO	gdp	ob%	sf sl	n sb-a	tt	ро	а	е	fld%
2023		52-43	146	31	39	9	0	4	24			411	23	10	40	5	.400		1 2-2		119	9		.977
2024		13-12	42	15	13	3	0	3	9			595	10	2	4	1	.463		0 2-2		77	5		1.000
TOTAL	.277	65-55	188	46	52	12	0	7	33	85	5.4	452	33	12	44	6	.415	1	1 4-4		196	14	3	.986
								Sm	nith	1, A	ida	in												
Year	avg	gp-gs	ab	٢	h	2b	3b	hr	rbi	tk	) S	lg%	bb	hbp	SO	gdp	ob%	sf sl	n sb-a	tt	ро	а	e	fld%
Year	era	w-I	app	gs	сg	sho	SV	i	р	h	r	er	bb	SO	2t	5 3b	hr	bf	bavg	wp	hbp	bk	sfa	sha
2024	54.00	0-0	2	0	0	0/0	0	1.	0	3	6	6	4	2	(	) (	0	11	.500	0	1	0	0	0
TOTAL	54.00	0-0	2	0	0	0/0	0	1.	0	3	6	6	4	2	(	) (	0	11	.500	0	1	0	0	0
								Swi	tal	ski,	Тy	ler												
Year	avg	gp-gs	ab	r	h	2b	3b	hr	rbi	tk	) S	lg%	bb	hbp	SO	gdp	ob%	sf sl	n sb-a	tt	ро	а	e	fld%
2024	.000	0-0	0	0	0	0	0	0	0	(	). (	000	0	0	0	0	.000	0 0	0-0		0	2	1	.667
TOTAL	.000	0-0	0	0	0	0	0	0	0	(	). (	000	0	0	0	0	.000	0 (	0-0		0	2	1	.667
Year	era	W -	app	gs	сg	sho	SV	i	р	h	r	er	bb	SO	21	5 3b	hr	bf	bavg	wp	hbp	bk	sfa	sha
2024	6.46	1-1	7	7	0	0/0	0	23.		23	18	17	18		Ę			113	.261	4	5	0	1	1
TOTAL	6.46	1-1	7	7	0	0/0	0	23.	2	23	18	17	18	23	Ę	5 0	2	113	.261	4	5	0	1	1
								Sz	epe	ek, I	Luk	ke												
Year	avg	gp-gs	ab	Г	h	2b	3b	hr	rbi	tk	) S	lg%	bb	hbp	SO	gdp	ob%	sf sl	n sb-a	tt	ро	а	e	fld%
2024	.143	10-3	14	2	2	0	0	0	0	2	2.	143	1	1	2	0	.250	0	1 0-0		51	3	01	000.1
TOTAL	.143	10-3	14	2	2	0	0	0	0	2	2.′	143	1	1	2	0	.250	0	1 0-0		51	3	01	000.1
								N	/es	t, K	уlе	j												
Year	avg	gp-gs	ab	Г	h	2b	3b	hr	rbi	tk	) S	lg%	bb	hbp	SO	gdp	ob%	sf sl	h sb-a	tt	ро	а	e	fld%
2024	.261	27-25	92	16	24	5	0	4	18	41	1.4	446	13	2	28	0	.364	0 0	0 5-5		75	3	3	.963
TOTAL	.261	27-25	92	16	24	5	0	4	18	4 '	1.4	446	13	2	28	0	.364	0 0	0 5-5	i	75	3	3	.963

Mountaineers.



Individual Career History

Wetherholt, JJ



Year	avg	gp-gs	ab	Γ	h	2b	3b	hr	rbi	tb	slg%	bb	hbp	SO	gdp	ob%	sf	sh	sb-att	po	а	e	fld%
2022	.308	54-53	208	51	64	17	1	5	39	98	.471	26	11	43	3	.411	1	0	15-23	45	82	11	.920
2023	.449	55-54	225	67	101	24	2	16	60	177	.787	26	11	22	2	.517	5	1	36-44	100	149	7	.973
2024	.308	4-4	13	5	4	1	0	0	0	5	.385	3	0	2	2	.438	0	0	3-3	2	5	0	1.000
TOTAL	.379	113-111	446	123	169	42	3	21	99	280	.628	55	22	67	7	.465	6	1	54-70	147	236	18	.955
								W	hit∈	e, Sa	am												
Year	avq	ap-as	ab	r	h	2b	3b	hr	rbi	tb	slg%	bb	hbp	SO	qdp	ob%	sf	sh	sb-att	po	а	e	fld %
				23	34	7	1					20					<u> </u>	1			-	6	
2023		50-38	138				1	4	23	55	.399		4	36	5	.354	2	1	0-0	87	54	0	
2024		28-28	102	21	32	4	0	4	17	48	.471	13	4	20	3	.408	1	3	3-5	159	21	1	.994
TOTAL	.275	78-66	240	44	66	11	1	8	40	103	.429	33	8	56	8	.377	3	4	3-5	246	75	7	.979
								Y	ehl,	Ма	ХХ												
									,														
Year	avg	gp-gs	ab	г	h	2b	3b	hr	rbi	tb	slg%	bb	hbp	SO	gdp	ob%	sf	sh	sb-att	ро	а	e	fld%
2023	.000	0-0	0	0	0	0	0	0	0	0	.000	0	0	0	0	.000	0	0	0-0	0	4	0	1.000
2024	.000	0-0	0	0	0	0	0	0	0	0	.000	0	0	0	0	.000	0	0	0-0	0	3	1	.750
TOTAL	.000	0-0	0	0	0	0	0	0	0	0	.000	0	0	0	0	.000	0	0	0-0	0	7	1	.875
Year	era	W - I	app	gs	сg	sho	SV	i	р	h	r er	bb	) so	2b	5 3t	o hr		bf	bavg	wp hb	p bl	k sf	<u>a sha</u>
2023	3.54	1-0	17	0	0	0/0	0	28.	0 2	3 ′	11 11	15	5 19	3	3 1	13	11	7	.235	1	1 2	2	12
2024	3.38	1-0	13	0	0	0/1	0	16.	0 1	3	76	14	1 21	3	3 (	) 1	7	6	.228	4	3 (	) (	) 2
TOTAL	3.48	2-0	30	0	0	0/1	0	44.	0 3	6	18 17	29	9 40	6	6 1	1 4	19	)3	.232	5 4	4 2	2	1 4

🚹 WVU Baseball







JJ Glasscock #1 | RHP | Fr. Fluvanna, Va.



Grant Hussey #9 | 1B | Jr.




Spencer Barnett #18 | INF | Fr. Pittsburgh, Pa.

Luke Szepek

#30 | C | Fr.

Albany, N.Y.



Derek Clark #2 | LHP | Sr. Petersburg, Mich.



Chase Meyer #10 | RHP | Fr.

Luke Lyman

#20 | RHP | So. Berryville, Va.

Alex Marot

#31 | INF | Fr.

Johnston, R.I.

Michael Perazza

#41 | OF | Fr. Naples, Fla.



#3 | LHP | Fr.





Cole Fehrman Ellis Garcia #21 | LHP | So. #23 | INF | So. Doylestown, Pa. Elmwood Park, N.J.

#12 | INF | Jr.



Armani Guzman #4 | OF | Fr, #5 | UTL | Fr. Morgantown, W.Va. New York, N.Y.



Reed Chumley #13 | INF | Sr. Cypress, Texas





Bryce Amos #36 | RHP | R-Fr.








Justin Oney Pitching Coordinator 2nd Season



Tony Konopiots #6 | OF | So. Columbia, S.C. #7 | INF | Fr.



David Hagaman #16 | RHP | R-So. #15 | LHP | So. Portville, N.Y. Egg Harbor City, N.J.



Tyler Cox #25 | OF | Jr. #26 | 1B | So. Westbury, N.Y.





Aidan Smith #52 | RHP | Fr. Silver Spring, Md.



Director of Ops. 5th Season



Brody Dalton #8 | C | Fr. Downers Grove, Ill. Chapmanville, W.Va.



Joseph Fredericks #17 | LHP | Fr. Virginia Beach, Va.



JJ Wetherholt #27 | INF | Jr. Mars, Pa.



Kyle West #39 | INF | Jr. Hedgesville, W.Va.



Hayden Cooper #56 | RHP | Sr. Richmond Hill, Ga.



Steven Rosier Athletic Trainer 2nd Season



Carson Estridge #40 | RHP | So. Haymarket, Va.



Randy Mazey Head Coach 12th Season









Robby Porco #42 | RHP | R-So. #43 | ŔHP | So. Warrington, Pa.

Gibsonia, Pa.

5th Season



Jimmy Roesinger Assistant Coach Assistant Coach 1st Season

















Drew Hefner Dir. of Player Dev. 1st Season

















